State of Iowa

2024

REPORT OF THE

INSURANCE DIVISION OF IOWA



HONORABLE KIM REYNOLDS

Governor

Doug Ommen

Commissioner of Insurance

Business of 2023 from Reports of December 31, 2023

Published by the STATE OF IOWA Des Moines



GOVERNOR KIM REYNOLDS

DOUG OMMEN. INSURANCE COMMISSIONER

August 2024

The Honorable Kim Reynolds Governor of the State of Iowa State Capitol Building Des Moines, Iowa 50319

Dear Governor Reynolds:

I have the honor to present to you the 154th Annual Report of the Insurance Division, pursuant to sections 505.12 and 505.13 of the Code of Iowa.

The preliminary material outlines Insurance Division activities generally. The statistical tables reflect in detail the financial condition of all insurance companies licensed to do business in Iowa, based on their sworn annual statements covering the twelve-month period beginning January 1, 2023, and ending December 31, 2023, filed with the Division.

I wish to express my deepest appreciation for the opportunity to serve both you and the people of Iowa as Insurance Commissioner, and to report that the statutory functions of the Insurance Division have been administered consistent with applicable law.

Respectfully submitted,

Doug Ommen

Commissioner of Insurance

AUDITORS OF STATE -- EX OFFICIO COMMISSIONERS OF INSURANCE

		Date of First	
	County from	Election or	Years
Name	Which Chosen	Appointment	Served
John Patte	Bremer	July 4, 1857	1857-1859
Jonathan W. Cattell	Cedar	October 12, 1858	1859-1865
John A. Elliott	Mitchell	November 8, 1864	1965-1871
John Russell	Jones	October 11, 1870	1871-1875
Buren R. Sherman	Benton	October 13, 1874	1875-1881
William V. Lucas	Cerro Gordo	November 2, 1880	1881-1883
John L. Brown	Lucas	October 7, 1882	1883-1885
Jonathan W. Cattell	Cedar	March 9, 1885	1885-1886
John L. Brown	Lucas	January 23, 1886	1886
Charles Beardsley	Des Moines	April 13, 1886	1886
John L. Brown	Lucas	July 14, 1886	1886-1887
James A. Lyon	Guthrie	November 2, 1886	1887-1893
Cornelius G. McCarthy	Story	November 8, 1892	1893-1899
Frank F. Merrimam	Delaware	November 8, 1898	1899-1903
Beryl F. Carroll	Davis	November 3, 1902	1903-1909
John L. Bleakley	Ida	November 3, 1908	1909-1914

COMMISSIONERS OF INSURANCE

Chap 146, Laws of 35th G.A. Created Officer of Commissioner of Insurance

		Date of First	
	County from	Election or	Years
Name	Which Chosen	Appointment	Served
Emany H. English	Dalk	June 29, 1914	1914-1918
	. Polk . Polk	•	1918-1919
		January 16, 1918	
•	Adair	February 3, 1919	1919-1923
	. Lee	February 1, 1923	1923-1926
	Johnson	March 1, 1923	1926-1931
_	Cerro Gordo	June 23, 1931	1931-1935
Ray Murphy	. Ida	July 1, 1935	1935-1938
Maurice V. Pew	Linn	February 15, 1938	1938-1939
Chas. R. Fischer	. Monona	February 11, 1939	1939-1947
Sterling Alexander	. Hamilton	July 1, 1947	1947-1951
Chas. R. Fischer	. Monona	July 1, 1951	1951-1955
Oliver P. Bennett	Monona	October 12, 1955	1955-1959
William E. Timmons	. Dubuque	July 1, 1959	1959-1966
Lorne R. Worthington	Decatur	January 1, 1967	1967-1971
William H. Huff, III	. Polk	July 1, 1971	1971-1976
Herbert W. Anderson	. Polk	June 17, 1976	1976-1979
Richard S. Baldwin	. Dallas	October 8, 1979	1979-1980
Bruce W. Foudree	Polk	February 11, 1980	1980-1986
Fred M. Haskins	Polk	May 19, 1986	1986-1986
William D. Hager	Polk	July 1, 1986	1986-1990
•	. Polk	May 29, 1990	1990-1994
	. Polk	August 1, 1994	1994-2004
-	. Polk	January 1, 2005	2005-2013
	Polk	February 1, 2013	2013-2016
	Polk	December 24, 2016	2016-
Doug Onlinen	. 1 OIK	December 24, 2010	2010-

COMPANIES ADMITTED AND/OR LICENSED DURING PERIOD OF REPORT

<u>LIFE</u> Non-lowa

American Century Life Insurance Company admitted June 1, 2023
Delaware Life and Annuity Company admitted September 7, 2023
DentaQuest USA Insurance Company, Inc. admitted October 27, 2023
Farmers Life Insurance Company admitted March 15, 2023
National Security Insurance Company admitted November 16, 2023
Omaha Supplemental Insurance Company admitted April 6, 2023
Pan-American Assurance Company admitted September 5, 2023
RGA Life and Annuity Insurance Company admitted April 6, 2023
TruSpire Retirement Insurance Company admitted December 19, 2023

CASUALTY Non-lowa

American Builders Insurance Company admitted January 4, 2023
American Underwriters Insurance Company admitted June 1, 2023
Fidelity Security Assurance Company admitted June 1, 2023
National Builders Insurance Company admitted January 4, 2023
Obsidian Pacific Insurance Company admitted July 20, 2023
Park National Insurance Company admitted June 20, 2023
Physicians Select Insurance Company admitted April 26, 2023
Point Specialty Insurance Company admitted June 1, 2023
QPIC Insurance Company admitted June 28, 2023
Republic Fire and Casualty Insurance Company admitted July 13, 2023
Rochdale Insurance Company admitted June 7, 2023
TRM Specialty Insurance Company admitted September 20, 2023
West River Insurance Company admitted December 19, 2023
Westguard Insurance Company admitted July 13, 2023
XLNT Insurance Company admitted September 20, 2023

FRATERNAL Non-lowa

Catholic Life Insurance admitted July 20, 2023

<u>HEALTH ORGANIZATION</u> <u>Non-lowa</u>

Medica Health Plans admitted February 10, 2023 Medical Associates Clinic Health Plan of Wisconsin admitted February 10, 2023

> RECIPROCAL EXCHANGE Non-lowa

Noblr Reciprocal Exchange admitted June 1, 2023

CHANGES OTHER THAN ADMISSIONS DURING PERIOD OF REPORT

<u>LIFE</u> Non-lowa

Amerigroup Insurance Company name changed to Wellpoint Insurance Company effective August 9, 2023
Care Improvement Plus of Texas Insurance Company surrendered Certificate of Authority effective December 31, 2023
Harken Health Insurance Company surrendered Certificate of Authority effective December 31, 2023
Langhorne Reinsurance (Arizona) Ltd., name changed to Entrada Life Insurance Company effective February 1, 2023
Ohio National Life Assurance Corporation name changed to Augustar Life Assurance Corporation effective October 2, 2023
Ohio National Life Insurance Company name changed to Augustar Life Insurance Company effective October 2, 2023
Pavonia Life Insurance Company name changed to Revol One Insurance Company effective January 24, 2023
Sterling National Life Insurance Company, Inc. name changed to Independent Life Insurance Company effective December 29, 2023
UniCARE Life & Health Insurance Company name changed to Wellpoint Life and Health Insurance Company effective September 11, 2023

CASUALTY lowa

Toyota Motor Insurance Company redomesticated from Iowa to Arizona effective September 28, 2023

Non-Iowa

American Country Insurance Company name changed to Curative Insurance Company of Illinois effective May 19, 2023

American Insurance Company name changed to Pie Insurance Company effective March 21, 2023

American Service Insurance Company, Inc. name changed to OnStar National Insurance Company effective March 9, 2023

AXA Insurance Company merged into Coliseum Reinsurance Company effective October 23, 2023

Cameron Mutual Insurance Company suspended effective August 22, 2023

Discover Property & Casualty Company name changed to TravCo Personal Insurance Company effective August 1, 2023

Frankenmuth Mutual Insurance Company name changed to Frankenmuth Insurance Company effective January 1, 2023

Go Insurance Company suspended effective September 21, 2023
Kin Interinsurance Nexus name changed to Kin Interinsurance Nexus Exchange effective January 9, 2023
Nationwide Mutual Fire Insurance Company merged into Nationwide Mutual Insurance Company effective January 1, 2023

Omni Indemnity Company surrendered Certificate of Authority effective November 1, 2023

Omni Insurance Company surrendered Certificate of Authority effective November 1, 2023

Peachtree Casualty Insurance Company name changed to Go Insurance Company effective February 1, 2023 ProAssurance Casualty Company merged into ProAssurance Indemnity Company, Inc. effective December 31, 2023

FRATERNAL Non-lowa

Catholic Holy Family Society name changed to Catholic Fraternal Life effective July 1, 2023

RECIPROCAL EXCHANGE Non-lowa

MutualAid eXchange, MII Management Group, Inc. Atty-in-fact suspended effective August 31, 2023

STATE MUTUAL

Iowa River Mutual Insurance Association merged into Heritage Mutual Insurance Association effective January 1, 2023

HMO lowa

Amerigroup Iowa, Inc. name changed to Wellpoint Iowa, Inc. effective July 28, 2023
HarvestPlains Health of Iowa surrendered Certificate of Authority effective December 31, 2023

ANNUAL FEES -- COMPANIES

	Application for Certificate of Authority	Certificate of Authority	
Life Companies	\$50	\$50	
Fire, Casualty and Multiple Line Companies	50	50	
Fraternal Beneficiary Societies	50	50	
Reciprocal Exchanges State and County Mutual	50	50	
Insurance Associations	50	50	

PREMIUM TAX

Through December 31, 2023 these facts are operative:

Premium tax reports from all insurers are to be filed electronically with the lowa Insurance Division on or before March 1 each year, together with the tax remittance submitted electronically for deposit with "lowa Department of Revenue."

If tax for the previous year was \$1,000 or more prepayments are due in Iowa. A prepayment of one-half of the previous year's tax is due on or before June 1 and a second prepayment of one-half of the previous year's tax is due on or before August 15.

Life -- Stock and Mutuals:

One percent of direct premiums excluding consideration for annuities.

Mutual Hospital Service Corporations:

One percent of direct premiums.

Fraternals:

No tax on domestic and foreign fraternals.

Fire, Casualty, Multiple line, Reciprocals -- Stocks and Mutuals:

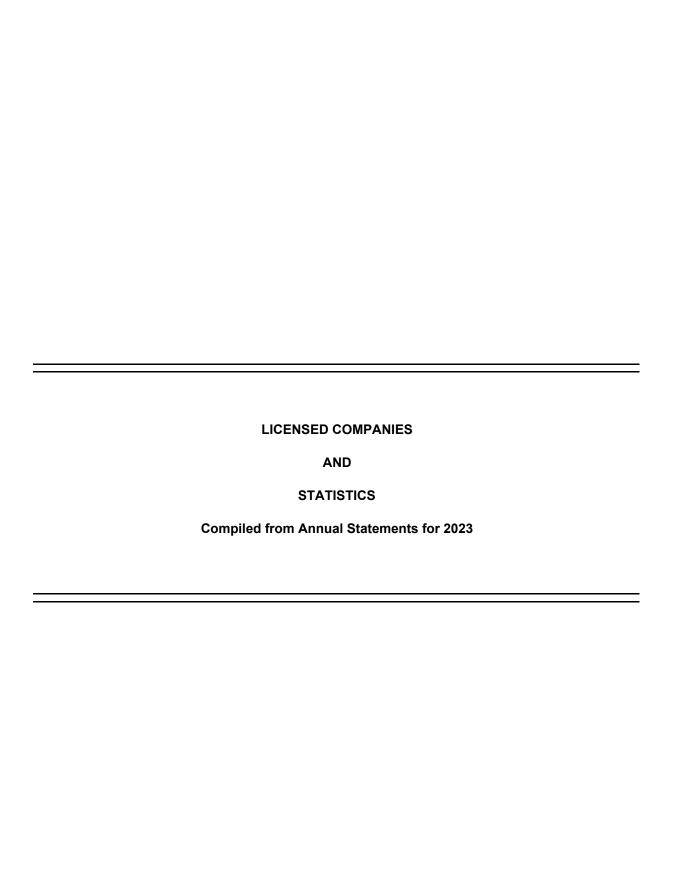
One percent of the direct premiums excluding ocean marine premiums and less dividends paid or credited to policyholders. Ocean marine business is taxed at the rate of 6 1/2 percent on the average profit of the three preceding years.

SECTION 505.14 -- Code of Iowa

When by the laws of any other state a premium or income or other taxes, or fees, fines, penalties, licenses, deposit requirements or other obligations, prohibitions or restrictions are imposed upon lowa insurance companies actually doing business in the other state, or upon the agents of the lowa companies, which in the aggregate are in excess of the aggregate of the taxes, fees, fines, penalties, licenses, deposit requirements or other obligations, prohibitions or restrictions directly imposed upon insurance companies of the other state under the statutes or this state, the same obligations, prohibitions or restrictions of whatever kind are in the same manner and for the same purpose imposed upon insurance companies of the other state doing business in lowa. Insurance premium taxes paid which were not paid under protest shall not be refunded if the refund claim is based upon an alleged error or mistake of law or erroneous interpretation of statute regarding the validity or legality of this section under the laws or constitutions of the United States or this state. For the purpose of this section, an alien insurer is deemed domiciled in a state designated by it wherein it has (1) established its principal office or agency in the United States, or (2) maintains the largest amount of its assets held in trust or on deposit for the security of its policyholders or policyholders and creditors in the United States, or (3) in which it was admitted to do business in the United States. This section does not apply to ad valorem taxes on real or personal property or to personal income taxes.

INSURANCE DIVISION STATEMENT OF APPROPRIATIONS, RECEIPTS, DISBURSEMENTS AND BALANCES FISCAL YEAR ENDING JUNE 30, 2023

ANNUAL FUNDS AVAILABLE	
Total Spending Authorization	\$14,915,243
DIODUDOFMENTO	
DISBURSEMENTS	* 40.400.500
Personal Services	\$12,120,502
Travel	\$104,203
Office Supplies	\$286,598
Communications	\$75,515
Rentals	\$612,676
Intra Transfer	\$106,457
Outside Services	\$142,581
Outside Repairs/Service	\$1,283
Data Processing	\$280,454
Attorney General Reimbursement	\$136,508
Reimbursement to Other Agencies	\$654,583
Office Equipment	\$18,773
Professional Services	\$375,111
Total Disbursement	\$14,915,243
DIVISION FEES AND PREMIUM TAXES COLLECTED	
Agents' Licenses and Appointments	\$3,703,020
Securities Bureau Fees Collected	\$16,766,953
Insurance Examinations	\$2,611,430
Fines and Penalties	\$307,431
Surplus Lines and Risk Retention Premium Taxes	\$7,181,571
Premium Taxes and Annual Fees	\$176,381,093
Total	\$206,951,498



Schedule 1-1 - Iowa Fire, Casualty and Multiple Line Companies - Assets - 2023

Name of Company	Bonds	Stocks	Mortgage Loans on Real Estate	Real Estate	Cash & Short Term Investments	Interest Dividends and Real Estate Income Due or Accrued
lowa Casualty Companies						
Acadia Insurance Company	33,714,958				4,776,900	194,40
Addison Insurance Company	115,033,300				402,734	908,75
Agri General Insurance Company	42,032,630				25,157,832	288,67
Allied Property and Casualty Ins Co AMCO Insurance Company	60,943,296 191,319,431				828,586 18,139,469	252,01 ¹ 1,722,56
ANOO Insurance Company	191,019,401					1,722,30
ARAG Insurance Company	121,429,201	23,917,489			4,845,433	1,062,91
Berkley Assurance Company Berkley Casualty Company	55,985,674 29,057,619				5,931,876 6,027,413	205,22 165,00
Berkley National Insurance Company	83,800,979				4,658,360	380,44
Berkley Prestige Insurance Company	48,453,192				7,153,654	218,16
Berkley Regional Insurance Company	368,814,253	395,761,055			84,092,484	2,890,82
BHHC Special Risks Insurance Company	30,596,205				20,038,137	173,76
BITCO General Insurance Corporation	833,467,203	162,133,700			(5,432,722)	8,164,12
BITCO National Insurance Company	130,149,243	52,888,700			7,254,160	1,338,22
Carolina Casualty Insurance Company	117,192,806				15,644,783	658,64
Chiron Insurance Company	15,534,484				963,289	129,90
Clermont Insurance Company	25,398,920				884,038	113,56
Continental Western Insurance Company	99,913,185	9,030			12,940,757	606,23
CUMIS Insurance Society, Inc. CUMIS Specialty Insurance Company, Inc.	2,077,208,027 53,016,811	160,358,454			10,133,774 18,464,575	21,763,23° 604,09°
						,
Depositors Insurance Company	40,121,219	 F24 600			775,878	212,78
EMC Property & Casualty Company EMC Reinsurance Company	18,102,672 388,902,826	531,600 1,253,000			287,723 146,160,660	225,55 3,416,91
EMCASCO Insurance Company	157,848,402	4,484,676			3,452,154	1,182,63
Employers Mutual Casualty Company	2,326,386,235	1,612,940,683		137,947,934	113,845,575	20,037,95
Farm Bureau Property & Casualty Ins Co	1,800,728,347	533,921,237	81,030,858	19,748,672	13,094,755	14,965,56
Farmers Mutual Hail Ins Co of Iowa	144,915,266	214,503,448		14,402,911	11,784,836	957,60
Fidelity and Guaranty Insurance Co	16,112,896				1,719,952	129,11
FMH Ag Risk Insurance Company	84,268,327	524,656			21,310,063	633,83
Great Plains Casualty, Inc.	20,584,399	12,079,706			3,370,405	138,55
Grinnell Compass, Inc.					2,637,088	7,31
Grinnell Mutual Reinsurance Company	967,491,798	153,710,913		12,380,253	21,828,790	12,170,57
Grinnell Select Insurance Company	44.507.050				5,767,498	9,40
GuideOne America Insurance Company GuideOne Elite Insurance Company	14,537,652 26,058,173				1,096,309 1,934,783	113,27 187,41
Suido Ono Incurence Company	E04 E4E 600	274 450 404	54,529,846	8,459,991	239,954,228	4.096.78
GuideOne Insurance Company GuideOne National Insurance Company	594,545,692 48,897,964	274,459,191	34,329,640	0,459,991	9,750,056	362,40
GuideOne Property & Casualty Ins Co	253,136,607	95,331,224	28,525,518		23,997,597	2,037,64
GuideOne Specialty Insurance Company	174,164,805	14,845,947	18,167,742		16,074,544	1,353,82
Ilinois EMCASCO Insurance Company	112,832,424	3,462,700			2,630,533	904,82
MT Insurance Company	257,110,930	29,033,465		30,951,280	8,438,075	1,760,13
ntrepid Casualty Company	29,470,936			, , , , , , , , , , , , , , , , , , ,	950,362	51,46
ntrepid Insurance Company	34,512,577				2,622,387	208,23
ntrepid Specialty Insurance Company owa Medical Mutual Insurance Company	45,871,818 22,600,108				6,962,827 4,011,811	163,27 39,81
. ,						
Key Risk Insurance Company	31,900,607	70 127 500		14 226 004	8,001,233	137,49
Merchants Bonding Company (Mutual) Merchants National Bonding, Inc.	266,658,576 45,039,852	79,137,586 10,519,227		11,336,981	33,996,939 8,162,091	1,776,75 271,34
MFS Mutual Insurance Company	1.137.647	1,604,898		434,065	264.974	9,78
Midwest Family Advantage Insurance Co	9,603,757				4,084,465	84,83
Midwest Family Mutual Insurance Company	300,503,683	60,572,279			6,708,350	2,546,96
Milbank Insurance Company	10,800,667				28,797,827	(148,18
National Indemnity Company of Mid-America		307,744,000			110,473,638	49,27
National Indemnity Company of the South Nationwide Agribusiness Insurance Co	63,069 885,709,382	308,532,310			241,409,599 5,198,999	116,66 6,869,08
· ·						
NCMIC Insurance Company	607,892,820	88,446,524			16,529,325	3,480,67
Northfield Insurance Company	128,922,605	07.000.074			3,665,302	1,302,14
Petroleum Marketers Management Ins Co Pharmacists Mutual Insurance Company	12,470,512 248,000,398	37,860,671 29,776,636		23,200,454	2,593,973 637,678	96,82 2,113,93
Plaza Insurance Company	13,269,956	20,110,000		25,200,454	7,320,479	98,33

Agents'	Reinsurance	Funds Held by		Receivable from		
Balances	Recoverable	or Deposited	Net	Parent		T-4-1
or Uncollected Premiums	on Loss Payments	with Ceding Reinsurers	Deferred Tax Asset	Subsidiaries and Affiliates	Miscellaneous Assets	Total Assets
Fremiums	rayments	Remsurers	Tax Asset	and Anniates	Assets	Assets
160,399,571			418,617		8,795,155	208,299,606
3,512,099	5,651,711		1,483,692	8,402	662,541	127,663,228
(14,393)	81,891				335,448,384	402,995,022
94,993,948 195,335,189	22,311,875 33,079,856	155,549 41,249	199,039	15,099,184 209,646,161	5,926,945 10,364,059	200,710,439 659,647,977
5,549,582		170,717	397,537	2,364,371	3,504,613	163,241,860
151,165,569			19,527		66,897	213,374,766
78,061,135			647,245		177,801	114,136,217
138,674,669			650,189		879,433	229,044,075
1,285,277			127,304		17	57,237,606
69,095,999 (39,717)	(3,087,144) 6,061	3,222,562	3,645,349	 76,430	26,479,284	950,914,663 50,850,881
111,991,616	25,621,158		3,175,423	14,606,941	1,747,321	1,155,474,765
466,423 168,564,975	55,872		2,172,896	434,208 	522,762 1,854,386	193,109,590 306,088,495
4,262,510	685,527		195,000	1,187,547	711,284	23,669,546
2,319,550					1,173,007	29,889,077
86,124,045			405,848	605,317	987,814	201,592,231
309,587,661	2,655,676		45,048,315	31,846,029	144,421,349	2,803,022,523
24,164,156	3,454,550		734,494	158,530		100,597,209
100,806,584	25,694,487	807	138,648 29,184	15,083,328	7,619,124 1,360,631	190,452,856 20,537,362
1,410,144			1,269,474		44,169,213	586,582,234
				59,572	4,726,946	171,754,385
756,674,446	40,713,322	8,290,976	72,810,482	4,615,031	235,886,799	5,330,149,439
560,655,743	6,579,677	57,294	142,650,358	9,493,545	380,364,174	3,563,290,225
79,568,550	131,453,993 20,093,406	113,874	4,738,374	4,013,511 6,613,114	551,915,398 489,509	1,158,367,764 45,157,994
9,900,541	5,777,207		1,586,373	0,013,114	409,309	124,001,002
1,191,357	44,019			6,219	710,644	38,125,306
10,975,128	5,722,970		9,053	2,124,256		21,475,813
139,684,520	26,230,890	21,172		70,645	27,708,561	1,361,298,121
16,383,315	12,702,111		31,185	3,406,045		38,299,562
	66,316 1,172,074			3,403,571	195,305 488,268	16,008,856 33,244,281
163,244,601	58,801,170	3,472,325	42,297,483	25.220.043	64,604,540	1,533,685,892
153,660	36,547,704		42,237,400 	20,220,040	732,399	96,444,188
50,857,984	5,671,814	1,085,101	9,807,261	6,222,389	18,507,508	495,180,647
40,686,388	6,648,820	868,081	5,062,757	7,458,377	11,145,559	296,476,848
					8,646,855	128,477,334
79,093,992 100,907	3,293,822		7,500,151	571,265	69,084,348 228,611	486,837,460 30,802,277
65,493,146			55,432		228,451	103,120,231
20,636,385			27,342		31,913	73,693,564
						26,651,733
50,686,106			438,344		(183,631)	90,980,155
26,275,962	4,169,563		2,137,431	8,277,307	16,521,545	450,288,648
12,414,022	1,029,847		330,990		356,641	78,124,013
249,406 3,033,994	295,850		121,000 37,391	 1,109,948	7,072 6,510	3,828,842 18,256,753
70,582,776	2,224,354		7,775,731		3,514,511	454,428,648
64,705	50,805,221		220,000	34,302,277	6,286	124,848,798
1,449,576	(1,647)			385,326		420,100,171
2,762,130	1,549			3,381,379	218,692	556,485,395
515,820,744	76,798,185	1,406,244	10,095,746	81,686,631	36,980,186	1,620,565,206
85,163,044	1,208,047		7,292,339	187,543	79,668,046	889,868,361
	10,351,827			13,078,829 18,970	3,882,601 310,209	161,203,303 53,485,581
13/1/126				10,510	510,209	JJ,+0J,J0 I
134,425 52,095,075	4,930,419		11,201,000	892,252	30,190,105	403,037,952

Schedule 1-1 - Iowa Fire, Casualty and Multiple Line Companies - Assets - 2023

Name of Company	Bonds	Stocks	Mortgage Loans on Real Estate	Real Estate	Cash & Short Term Investments	Interest Dividends and Real Estate Income Due or Accrued
Professional Solutions Insurance Company	19,802,456				3,985,115	108,008
Riverport Insurance Company	47,411,763				4,601,760	196,386
StarNet Insurance Company	119,963,471				4,661,165	698,708
State Auto Property & Casualty Ins Co	61,186,769	687,300			63,506,244	(946,069)
Transamerica Casualty Insurance Company	9,148,738				4,145,824	92,479
Tri-State Insurance Company of Minnesota	47,145,630				5,518,573	230,394
UFG Specialty Insurance Company	26,842,864				2,092,343	220,020
Union Insurance Company	43,860,079				5,926,503	152,889
Union Insurance Company of Providence	13,618,721	1,001,200			251,613	162,093
United Fire & Casualty Company	780,057,261	385,310,556	45,420,129	39,821,051	49,088,946	7,585,605
Wadena Insurance Company	5,383,911				524,115	47,345
Western Agricultural Insurance Company	3,013,454	3,126,804			(6,032,007)	,
Total Iowa Casualty Companies	15,851,672,138	5,060,470,865	227,674,093	298,683,592	1,523,479,487	134,565,919

REPORT OF IOWA INSURANCE DIVISION

Agents' Balances or Uncollected Premiums	Reinsurance Recoverable on Loss Payments	Funds Held by or Deposited with Ceding Reinsurers	Net Deferred Tax Asset	Receivable from Parent Subsidiaries and Affiliates	Miscellaneous Assets	Total Assets
8,964,543	2,432,078			3,273	126,130	35,421,603
59,707,004			264,365	240,997	1,686,765	114,109,040
147,845,337	261,353		2,006,625	240,132	1,176,630	276,853,422
726,884	88,435,580		1,106,000	115,147,310	14,124,767	343,974,785
180	1,177,299			96,166	1,660,772	16,321,458
255,156,264			2,276,970		127,394	310,455,225
878,025	76,162		436,578		3,599,627	34,145,619
150,752,300			225,991		1,917,394	202,835,156
			19,426		360,631	15,413,684
344,360,341	65,553,114	14,039,775	22,653,587	5,291,752	212,003,197	1,971,185,314
18,751				364,892		6,339,014
257,676	904,823	40,060		12,948,563	543,770	14,807,579
5,492,441,655	793,157,442	32,985,786	415,973,546	647,209,205	2,382,101,344	32,860,415,074

Schedule 1-2 - Fire, Casualty and Multiple Line Companies - Liabilities - 2023

Name of Company	Losses	Loss Adjustment Expense	Other Expenses	Taxes Including Licenses & Fees Fed & Foreign Income & Net Deferred Tax Liability	Unearned Premiums	Dividends Declared and Unpaid
lowa Casualty Companies						
Acadia Insurance Company Addison Insurance Company Agri General Insurance Company Allied Property and Casualty Ins Co AMCO Insurance Company	46,757,532 	8,760,438 	767,404 	5,991,710 197,050 117,008 385,433 7,919,294	19,635,879 	
ARAG Insurance Company Berkley Assurance Company Berkley Casualty Company Berkley National Insurance Company Berkley Prestige Insurance Company	40,882,000 	1,841,877 	481,636 9,573,748 188,881 	375,375 61,942 3,282,396 3,569,437 172,368	96,757 	 255,401
Berkley Regional Insurance Company BHHC Special Risks Insurance Company BITCO General Insurance Corporation BITCO National Insurance Company Carolina Casualty Insurance Company	535,998,322 67,008,575	256,352 140,664,280 10,007,971	134,507 7,336 254,188 50,000 213,844	2,295,775 549,643 3,552,763 4,392,017 12,312,935	132,167,839 16,625,358	25,000 1,558,786 110,764
Chiron Insurance Company Clermont Insurance Company Continental Western Insurance Company CUMIS Insurance Society, Inc. CUMIS Specialty Insurance Company, Inc.	1,315,687 544,773,342 	316,491 52,991,807 	1,084 (1) 1,970,233 915,434	215,627 734,652 1,387,626 2,867,844 27,274	5,428,387 743,548,009 	1,062,722
Depositors Insurance Company EMC Property & Casualty Company EMC Reinsurance Company EMCASCO Insurance Company Employers Mutual Casualty Company	387,346,715 2,030,389,850	8,700,181 392,916,208	1,944 401,479 2,838 55,130,604	267,864 262,756 144,782 3,042,550 15,001,557	 10,517,412 983,725,028	 454,384
Farm Bureau Property & Casualty Ins Co Farmers Mutual Hail Ins Co of Iowa Fidelity and Guaranty Insurance Co FMH Ag Risk Insurance Company Great Plains Casualty, Inc.	869,438,597 306,012,598 2,518,976	106,067,999 8,971,489 221,844	31,134,019 976,062 3,057 664,154	8,422,785 771,980 61,307 6,495 923,595	955,825,158 40,285,111 720,966	
Grinnell Compass, Inc. Grinnell Mutual Reinsurance Company Grinnell Select Insurance Company GuideOne America Insurance Company GuideOne Elite Insurance Company	435,684,149 	69,525,903 	9,373,587 	770,530 245,914 98,220 153,223 248,730	249,978,174 	588,408 103,026
GuideOne Insurance Company GuideOne National Insurance Company GuideOne Property & Casualty Ins Co GuideOne Specialty Insurance Company Illinois EMCASCO Insurance Company	483,143,965 150,982,489 120,785,991 	45,342,266 14,169,458 11,335,567 	35,452,394 4,440,521 3,552,417 1,953	5,770,656 509,027 897,718 718,175 2,744,694	228,071,484 71,272,339 57,017,871 	8,396
IMT Insurance Company Intrepid Casualty Company Intrepid Insurance Company Intrepid Specialty Insurance Company Iowa Medical Mutual Insurance Company	118,459,544 1,000,100	23,424,041 	3,654,613 289,755	1,330,714 361,071 3,636,631 2,699,788	150,479,001 	 2,853,940
Key Risk Insurance Company Merchants Bonding Company (Mutual) Merchants National Bonding, Inc. MFS Mutual Insurance Company Midwest Family Advantage Insurance Co	27,229,765 3,713,150 73,864 792,210	12,568,349 1,713,866 18,000 184,821	7,812,128 1,153,603 17,530 66,802	3,415,795 1,946,319 127,547 17,592 899,101	90,095,669 12,285,773 795,298 453,453	2,236,055 8,269,672 1,127,683
Midwest Family Mutual Insurance Company Milbank Insurance Company National Indemnity Company of Mid-America National Indemnity Company of the South Nationwide Agribusiness Insurance Co	151,627,892 19,488,821 79,939,145 435,953,622	36,478,196 3,863,729 23,655,635 98,672,809	(917,103) 16,586 75,755 7,930,933	929,120 2,046,163 57,448,425 50,274,619 2,599,120	119,057,480 3,240,773 27,957,493 254,653,893	221,508 120,551
NCMIC Insurance Company Northfield Insurance Company Petroleum Marketers Management Ins Co Pharmacists Mutual Insurance Company Plaza Insurance Company	252,757,653 3,344,968 155,045,804 	110,583,842 594,566 36,342,902 	135,950 19,946 302,184 6,840,060	4,703,780 857,416 4,512,658 1,098,632	69,345,444 2,880,266 65,889,306 	3,696,000 243,653

Payable to Parent Subsidiaries	Other	Total	Capital Paid Up or Guaranty	Paid in and Contributed	Unassigned Funds	
and Affiliates	Liabilities	Liabilities	Fund	Surplus	(Surplus)	Totals
				5 tt. p 1 tt.	(
1,000	143,906,152	149,898,862	5,000,000	48,301,000	5,099,743	208,299,606
	10,074,149	86,192,452	2,500,000	10,608,723	28,362,053	127,663,228
144,564	41,860	303,432	16,837,810	35,775,437	350,078,343	402,995,022
20,412,816	117,727,661	138,525,910	3,000,000	44,206,348	14,978,181	200,710,439
208,830,977	243,493,330	460,243,601	3,000,000	177,486,674	18,917,702	659,647,977
	2,618,764	46,296,409	4,644,633	7,767,975	104,532,843	163,241,860
	141,807,515	151,443,205	3,510,000	50,417,701	8,003,860	213,374,766
39,695	79,797,261	83,374,753	4,750,000	14,729,992	11,281,472	114,136,217
4,700,248	131,240,020	139,698,586	5,500,000	65,551,990	18,293,499	229,044,075
190,012	3,128,430	3,490,810	3,500,000	48,000,000	2,246,796	57,237,606
3,676,997	72,373,198	78,505,477	4,000,000	353,327,848	515,081,338	950,914,663
15	(27,972)	785,374	2,500,000	42,500,000	5,065,507	50,850,881
7,135,061	5,847,516	827,178,755	8,000,000	102,700,140	217,595,870	1,155,474,765
785,479	5,975,412	104,955,577	5,000,000	40,000,000	43,154,013	193,109,590
892	177,778,467	190,306,136	3,686,551	150,967,851	(38,872,043)	306,088,495
680,970	661,678	8,619,924	3,750,000	11,400,000	(100,378)	23,669,546
	3,048,083	3,782,735	4,200,000	13,500,000	8,406,342	29,889,077
2	91,065,961	93,516,310	5,000,000	30,653,727	72,422,193	201,592,229
21,340,111	331,859,920	1,699,351,265	5,831,488	63,352,015	1,034,487,756	2,803,022,525
2,542,487	28,188,360	31,673,555	5,000,000	61,596,349	2,327,307	100,597,211
21,000,468	126,998,783	148,267,115	3,000,000	19,345,600	19,840,141	190,452,856
42,042	2,844	309,586	3,300,000	2,146,542	14,781,234	20,537,362
2,296,156	15,395,118	424,801,842	2,500,080	41,000,080	118,280,232	586,582,234
	3,575	3,048,963	3,300,000	24,082,794	141,322,628	171,754,385
	282,188,342	3,759,805,972			1,570,343,467	5,330,149,439
18,170,968	140,626,383	2,129,685,909	5,000,000		1,428,604,316	3,563,290,225
	329,870,354	686,887,592			471,480,172	1,158,367,764
	26,123,495	26,187,859	5,000,000	8,600,000	5,370,134	45,157,994
3,771,636	9,929,384	13,707,514	3,750,000	103,604,154	2,939,334	124,001,002
1,926	260,764	5,312,225	3,000,000	5,286,808	24,526,273	38,125,306
	10,581,214	11,351,744	2,500,000	7,500,000	124,069	21,475,813
5,530,301	57,076,597	828,003,034			533,295,086	1,361,298,121
	20,737,497	20,938,742	2,500,000	2,500,000	12,360,821	38,299,562
290,623	(208,991)	234,855	3,000,000	17,768,043	(4,994,042)	16,008,856
	4,692,122	4,940,852	5,037,810	1,709,308	21,556,311	33,244,281
17,086,082	186,635,124	1,001,510,367	5,000,000	191,730,002	335,445,523	1,533,685,892
24,725,464	20,955,344	46,189,835	1,000,000	50,050,000	(795,647)	96,444,188
	36,614,421	278,376,946	105,071,600	22,582,568	89,149,533	495,180,647
	33,729,872	227,139,893	5,000,000	2,500,000	61,836,955	296,476,848
102,768		2,849,415	2,000,000	19,745,679	103,882,240	128,477,334
377,771	30,709,334	328,435,018	2,500,000	30,963,250	124,939,192	486,837,460
	280,556	641,627	3,500,000	25,000,000	1,660,650	30,802,277
	66,298,532	69,935,163	10,000,000	20,000,000	3,185,068	103,120,231
1,220	18,007,029	20,708,038	3,500,000	47,000,000	2,485,526	73,693,564
	180,635	4,324,430			22,327,303	26,651,733
140	49,822,364	55,474,353	4,500,000	20,750,000	10,255,802	90,980,155
	31,422,948	179,344,850			270,943,798	450,288,648
8,277,307	15,761,288	44,160,217	3,000,000	6,088,655	24,875,141	78,124,013
	172,541	1,094,825	F 000 000	F 000 000	2,734,017	3,828,842
	1,033,678	3,430,064	5,000,000	5,000,000	4,826,689	18,256,753
1,109,948	19,031,584	327,538,625			126,890,023	454,428,648
828,990	47,723,542	50,598,695	3,000,000	41,951,226	29,298,877	124,848,798
1,720,508	254,818	86,033,660	3,000,000	8,967,801	322,098,710	420,100,171
5,064,936	1,787,534	188,755,117	5,000,000	2,000,000	360,730,279	556,485,396
85,625,426	519,935,699	1,405,492,053	5,689,976	270,250,018	(60,866,841)	1,620,565,206
846,648	60,393,154	502,462,472	5,000,000	8,000,000	374,405,889	889,868,361
	27,348,815	28,226,177	3,500,000	18,350,000	111,127,126	161,203,303
133,278	4,979,538	16,747,458	5,919,797		30,818,326	53,485,581
1,187,547	33,901,224	300,549,128	4 500 000	40.050.405	102,488,824	403,037,952
4,333,890	3,505,834	7,839,725	4,500,000	18,959,165	77,309	31,376,199

Schedule 1-2 - Fire, Casualty and Multiple Line Companies - Liabilities - 2023

Name of Company	Losses	Loss Adjustment Expense	Other Expenses	Taxes Including Licenses & Fees Fed & Foreign Income & Net Deferred Tax Liability	Unearned Premiums	Dividends Declared and Unpaid
Professional Solutions Insurance Company Riverport Insurance Company StarNet Insurance Company State Auto Property & Casualty Ins Co Transamerica Casualty Insurance Company	7,350,235 11,449,332	3,772,790 442,631	40,619 	237,919 12,171 8,606,859 9,772,101 457,560	1,886,136 9,563	446,332
Tri-State Insurance Company of Minnesota UFG Specialty Insurance Company Union Insurance Company Union Insurance Company of Providence United Fire & Casualty Company Wadena Insurance Company	11,689,382 748,120,555	2,190,109 140,167,017	2,070 191,851 222 1,875 12,912,554	7,784,758 49,262 3,112,404 205,475 3,746,083	4,908,973 314,174,089	
Western Agricultural Insurance Company Total Iowa Casualty Companies	8,051,074,830	1,366,763,434	774 196,242,030	1,184,596 265,577,560	4,633,028,382	23,382,281

REPORT OF IOWA INSURANCE DIVISION

Payable to Parent Subsidiaries and Affiliates	Other Liabilities	Total Liabilities	Capital Paid Up or Guaranty Fund	Paid in and Contributed Surplus	Unassigned Funds (Surplus)	Totals
404,815 50,114 20,565,314	12,528,110 57,690,818 139,806,663 127,982,841	26,220,624 58,149,322 148,463,637 158,320,255	5,000,000 3,500,000 6,000,000 5,077,200	9,021,076 27,500,000 88,950,611 144,184,034	(4,820,097) 24,959,718 33,439,175 36,393,295	35,421,603 114,109,040 276,853,422 343,974,785
1,916,702 15,193 	(9,600,617) 255,457,695 5,640,238 148,256,837	2,758,469 265,161,226 24,685,008 151,369,464	8,724,386 5,000,000 3,000,033 5,000,000	3,217,106 21,677,508 5,000,000 22,009,385	1,621,497 18,616,492 1,460,578 24,456,307	16,321,458 310,455,225 34,145,619 202,835,156
32,607 4,847	 116,590,713 18,408	239,957 1,335,711,011 56,409	5,280,000 7,000,000 2,500,000	2,988,375 206,986,808 	6,905,352 421,487,495 3,782,605	15,413,684 1,971,185,314 6,339,013
495,996,961	3,458,800 4,683,199,160	4,644,170 19,715,264,635	2,808,650	6,184,704 2,953,995,070	1,170,055 9,805,485,357	14,807,579 32,860,415,076

Schedule 1-3 - Iowa Fire, Casualty and Multiple Line Companies - Underwriting and Investment Exhibit - 2023

Name of Company	Premiums Earned	Losses Incurred	Loss Expenses Incurred	Other Underwriting Expenses Incurred	Net Underwriting Gain or (Loss)
Iowa Casualty Companies					
Acadia Insurance Company					
Addison Insurance Company	39,355,788	26,537,987	3,852,887	14,788,595	(5,823,681)
Agri General Insurance Company Allied Property and Casualty Ins Co					
AMCO Insurance Company					
ARAG Insurance Company	162 100 640	77 604 514	2 220 201	42,629,010	20 456 725
Berkley Assurance Company	163,108,648	77,694,514 	3,328,391 	42,029,010	39,456,735
Berkley Casualty Company					
Berkley National Insurance Company Berkley Prestige Insurance Company					
Delkiey Frestige insulance Company					
Berkley Regional Insurance Company			 25,934	(242.277)	
BHHC Special Risks Insurance Company BITCO General Insurance Corporation	327,911,304	157,118,817	45,681,059	(313,277) 109,928,902	287,343 15,182,525
BITCO National Insurance Company	35,256,328	10,299,662	57,955	15,927,485	8,971,226
Carolina Casualty Insurance Company		-			
Chiron Insurance Company	1,010,330	1,093,141	466,554	(144,503)	(404,862)
Clermont Insurance Company					
Continental Western Insurance Company CUMIS Insurance Society, Inc.	 1,186,391,884	755,545,210	62,307,808	360,578,428	7,960,438
CUMIS Specialty Insurance Company, Inc.					
Depositors Insurance Company					
EMC Property & Casualty Company					
EMC Reinsurance Company	89,584,703	111,575,076	7,336,512	23,111,050	(52,437,935)
EMCASCO Insurance Company Employers Mutual Casualty Company	2,067,485,754	1,274,351,781	252,562,901	721,866,912	 (181,295,840)
Farm Bureau Property & Casualty Ins Co	1,774,480,496	1,608,107,985	131,074,058	524,114,502	(488,816,049)
Farmers Mutual Hail Ins Co of Iowa	650,044,642	566,043,001	33,645,702	76,495,046	(26,139,107)
Fidelity and Guaranty Insurance Co FMH Ag Risk Insurance Company					
Great Plains Casualty, Inc.	6,811,469	2,776,598	612,834	2,405,243	1,016,794
Grinnell Compass, Inc.					
Grinnell Mutual Reinsurance Company	824,442,553	738,720,716	48,767,238	211,497,439	(174,542,840)
Grinnell Select Insurance Company GuideOne America Insurance Company					
GuideOne Elite Insurance Company					
CuideOne Incurrence Comment	441.271.283	308.528.390	45 200 000	141.861.916	(54 507 004)
GuideOne Insurance Company GuideOne National Insurance Company	441,271,203	308,528,390	45,388,008 	141,001,910	(54,507,031)
GuideOne Property & Casualty Ins Co	137,897,276	96,415,122	14,183,753	44,871,199	(17,572,798)
GuideOne Specialty Insurance Company Illinois EMCASCO Insurance Company	110,317,820	77,132,097	11,347,002	35,896,959	(14,058,238)
IMT Insurance Company Intrepid Casualty Company	287,552,871	214,804,883	25,207,129	98,055,848	(50,514,988)
Intrepid Insurance Company					
Intrepid Specialty Insurance Company	4 4 4 0 4 5 4	4 000 400			0.704.007
lowa Medical Mutual Insurance Company	4,113,154	1,000,100		351,757	2,761,297
Key Risk Insurance Company			4 404 455		
Merchants Bonding Company (Mutual) Merchants National Bonding, Inc.	187,835,602 25,613,946	28,700,448 3,913,697	4,161,496 567,432	133,757,587 18,238,252	21,216,071 2,894,565
MFS Mutual Insurance Company	1,138,254	434,409	197,172	757,280	(250,607)
Midwest Family Advantage Insurance Co	1,091,899	672,460	324,046	(1,784,586)	1,879,979
Midwest Family Mutual Insurance Company Milbank Insurance Company	204,007,135	146,138,081	25,771,463	52,621,750 	(20,524,159)
National Indemnity Company of Mid-America	5,799,979	5,038,753	541,607	2,083,902	(1,864,283)
National Indemnity Company of the South	60,287,096	26,186,278	9,400,100	14,959,056	9,741,662
Nationwide Agribusiness Insurance Co	584,791,242	418,499,876	58,187,404	181,939,315	(73,835,353)
NCMIC Insurance Company Northfield Insurance Company	136,367,635 	53,813,115 	19,257,215 	33,049,207 	30,248,098
Petroleum Marketers Management Ins Co	6,581,462	1,167,284	686,310	3,012,169	1,715,699
Pharmacists Mutual Insurance Company Plaza Insurance Company	142,029,390	115,752,654	13,101,312 	52,130,467 	(38,955,043)

Net Investment Income Earned	Net Realized Capital Gain or (Loss)	Gain or (Loss) From Other Income	Deduct Dividends to Policyholders	Deduct Federal and Foreign Income Taxes Incurred	Net Income
1,779,828 3,677,669 2,213,259 1,319,956	64,202 20,435 374,260	91,699 6,951 40,197	102,277 	335,107 (635,393) 319,601 371,816	1,444,722 (1,456,994) 1,921,044 1,362,597
5,362,111	1,995,450	91,711		1,762,373	5,686,899
5,058,347 2,504,250 1,375,488 3,701,923 2,750,359	3,894,859 1,483 (9,045) (128,965) 11,074	 	- - -	9,320,185 493,043 271,381 770,710 574,370	39,089,756 2,012,690 1,095,062 2,802,248 2,187,063
32,517,268 1,605,339 37,330,921 6,111,335 4,803,273	(2,624,453) (5,502,225) (1,133,600) (102,315)	(51) (43,989) 	 5,586,150 587,672 	3,627,321 398,902 8,759,660 2,481,353 850,978	26,265,494 1,493,729 32,621,423 10,879,936 3,849,980
366,593 118,905 4,592,397 85,566,107	(3,038) 21,831 (5,224,108) (48,243)	248,013 (3,468,928)	 	17,551 880,624 18,090,599 300,121	206,706 101,354 3,733,604 66,742,910
1,879,040 869,364 1,086,595 20,308,952 6,912,517	(18,213) 271,420 10,258 (9,278,425) (315,552)	(24,411) (1) 1,926,460 25,082		266,757 241,560 (7,524,217) 1,554,845	1,560,706 849,616 855,292 (31,956,731) 5,067,202
154,555,564	4,508,470	4,772,300	23,508,962	(5,615,281)	(35,353,187)
92,012,068 8,552,435 532,794 3,094,141 778,847	36,992,246 1,457,259 1,762 (309,143) 1,217,614	2,395,278 (4,961,942) (93,534) (119,551)	 	(41,982,999) (4,192,125) 19,273 88,672 198,232	(315,433,458) (16,899,231) 421,749 2,576,775 2,815,023
76,820 49,460,908 99,344 444,173	3,729,425 	(109,983) 	606,696 	13,870 (42,094) 31,481 84,634	62,950 (122,027,092) 67,863 359,539
694,069	4 500 545			142,852	551,217
11,498,772 1,452,651 9,341,299 5,766,797 4,805,796	1,529,545 (7,540) 1,318,082 (2,392,884) (218,103)	65,335,471 (326,723) (265,778) (1)	6,482 	2,875,477 286,521 (1,673,126) (2,373,224) 1,034,902	20,974,798 1,158,590 (5,567,014) (8,576,879) 3,552,790
8,089,691 18,523	6,926,251 6,502	1,007,805	1,348,353	(3,773,505) 7,851	(32,066,089) 17,175
1,408,986 2,264,742 18,531	16,952 20,207 	 	 2,853,940	208,894 477,672 	1,217,044 1,807,277 (74,112)
1,606,186 9,465,724 1,688,716 107,158 273,282	7,344 (323,658) (45,315) 51,618 (2,724)	2,033,406 (8,805) 115,572 34,706	4,889,946 666,811 6,124	326,101 7,795,424 897,031 492,071	1,287,429 19,706,173 2,965,319 23,741 1,687,047
5,496,071 2,960,522 11,595,605 16,574,308 23,177,995	1,558,617 (12,696,207) 10,914,664 2,106,679 (711,938)	398,201 (38,139) (305) 43,898 4,823,913	711,620 147,187	(959,333) 222,974 1,456,067 5,187,643 (8,170,386)	(12,823,558) (9,996,797) 19,189,614 23,278,904 (38,522,184)
22,444,300 3,752,025 974,514 4,284,204	235,633 (368,575) 250,795 5,590,091	84,289 1 332,691 (97,028)	3,700,109 550,321	9,533,523 839,109 562,457 (121,616)	39,778,688 2,544,342 2,711,242 (29,606,481)
639,121	(296,559)			114,915	223,610

Schedule 1-3 - Iowa Fire, Casualty and Multiple Line Companies - Underwriting and Investment Exhibit - 2023

Name of Company	Premiums Earned	Losses Incurred	Loss Expenses Incurred	Other Underwriting Expenses Incurred	Net Underwriting Gain or (Loss)
Professional Solutions Insurance Company Riverport Insurance Company StarNet Insurance Company State Auto Property & Casualty Ins Co Transamerica Casualty Insurance Company	3,311,828 446,030	1,587,147 (487,185)	981,837 6,810	2,111,957 1,156,609	(1,369,113) (230,204)
Tri-State Insurance Company of Minnesota UFG Specialty Insurance Company Union Insurance Company Union Insurance Company of Providence United Fire & Casualty Company	9,838,941 629,692,530	6,634,496 424,607,791	963,222 61,646,187	3,697,149 236,617,539	(1,455,926) (93,178,987)
Wadena Insurance Company Western Agricultural Insurance Company					
Total Iowa Casualty Companies	10,145,869,272	7,260,404,384	881,639,338	3,158,270,164	(1,154,444,612)

REPORT OF IOWA INSURANCE DIVISION

Net Investment Income Earned	Net Realized Capital Gain or (Loss)	Gain or (Loss) From Other Income	Deduct Dividends to Policyholders	Deduct Federal and Foreign Income Taxes Incurred	Net Income
571,998 2,106,345 5,112,434 7,242,018 553,353 2,018,993 1,026,693 2,097,900 702,190 26,495,927 170,655 31,636	22,502 (65,502) (57,170,349) (71,209) (4,869) (104,234) (16,367) (15,078) 44,170,716	31,195 (2,055) (497,530) 1 2,489,807		(170,124) 428,848 1,038,457 4,075,181 (88,705) 405,834 (122,598) 418,812 107,722 (10,904,529) 31,943 47,017	(595,796) 1,699,999 4,008,475 (54,005,568) (156,885) 1,608,290 (410,869) 1,662,721 579,391 (11,123,349) 138,141 (15,381)
741,948,620	30,137,482	76,265,855	47,277,991	2,791,062	(356,161,706)

Schedule 1-4 - Iowa Fire, Casualty and Multiple Line Companies - Underwriting and Investment Exhibit - 2023

Name of Company	Surplus Dec. 31, 2022	Net Income	Net Unrealized Capital Gains or Losses	Change in Net Deferred Income Tax	Change in Non-Admitted Assets	Change in Provision for Reinsurance
Iowa Casualty Companies						
Acadia Insurance Company Addison Insurance Company Agri General Insurance Company Allied Property and Casualty Ins Co AMCO Insurance Company	57,116,595 42,418,861 321,853,539 60,453,097 192,421,119	1,444,722 (1,456,994) 1,921,044 1,362,597 5,686,899	 (45,049) 79,043,520 446,225 2,388,717	5,564 58,865 (136,543) (302,266) (531,136)	(157,806) (60,252) 10,030 314,062 (4,782,603)	 8,000 (350,200)
ARAG Insurance Company Berkley Assurance Company Berkley Casualty Company Berkley National Insurance Company Berkley Prestige Insurance Company	111,271,510 59,933,282 30,511,654 86,697,104 51,503,332	39,089,756 2,012,690 1,095,062 2,802,248 2,187,063	(1,525,548) 	137,605 (9,780) 203,457 167,920 127,304	(27,787) 34,282 (1,018,999) (810,070) (592,027)	
Berkley Regional Insurance Company BHHC Special Risks Insurance Company BITCO General Insurance Corporation BITCO National Insurance Company Carolina Casualty Insurance Company	831,736,379 48,570,328 329,204,236 92,683,077 115,357,347	26,265,494 1,493,729 32,621,423 10,879,936 3,849,980	12,684,063 (5,072,899) (904,908) (60,340)	193,346 1,450 205,184 (260,805) 942,588	(636,685) (1,600,331) (10,287) (4,891,995)	218,003 (61,602)
Chiron Insurance Company Clermont Insurance Company Continental Western Insurance Company CUMIS Insurance Society, Inc. CUMIS Specialty Insurance Company, Inc.	14,901,722 25,639,994 104,150,812 1,100,794,068 57,640,786	206,706 101,354 3,733,604 66,742,910 1,560,706	348,742 28,094 14,106,274	(35,000) 5,759 90,640 4,018,223 98,226	(23,806) (26,341) (576,620) (1,774,084) 624,008	 (1,064,000)
Depositors Insurance Company EMC Property & Casualty Company EMC Reinsurance Company EMCASCO Insurance Company Employers Mutual Casualty Company	41,029,604 32,367,986 209,914,122 184,693,328 1,610,131,772	849,616 855,292 (31,956,731) 5,067,202 (35,353,187)	400,692 149,577 (981,538) 542,960 (42,684,241)	(248,899) (2,829) 2,799,590 235,987 25,250,383	529,049 (1,060,921) 81,245 (7,038,316)	 4,088,000
Farm Bureau Property & Casualty Ins Co Farmers Mutual Hail Ins Co of Iowa Fidelity and Guaranty Insurance Co FMH Ag Risk Insurance Company Great Plains Casualty, Inc.	1,689,118,992 478,743,531 18,892,004 110,989,272 30,001,472	(315,433,458) (16,899,231) 421,749 2,576,775 2,815,023	(33,914,839) 3,163,525 19,478 861,493	48,734,666 1,463,972 (43,619) (580,677) (305,522)	42,659,955 4,940,984 788,641 (559,385)	(2,000) (635,310)
Grinnell Compass, Inc. Grinnell Mutual Reinsurance Company Grinnell Select Insurance Company GuideOne America Insurance Company GuideOne Elite Insurance Company	10,057,405 674,750,574 19,771,596 15,422,325 27,755,337	62,950 (122,027,092) 67,863 359,539 551,217	 4,005,612 (710) (1,775)	3,714 26,512,297 149 (7,896) 774	(51,010,169) 21,213 743 (2,124)	483,825
GuideOne Insurance Company GuideOne National Insurance Company GuideOne Property & Casualty Ins Co GuideOne Specialty Insurance Company Illinois EMCASCO Insurance Company	389,435,677 50,940,709 228,244,050 74,230,002 139,657,626	20,974,798 1,158,590 (5,567,014) (8,576,879) 3,552,790	(15,643,674) (192,094) (4,457,187) 2,243,345 251,933	(1,961,994) 156,795 285,311 284,557 137,570	25,546,606 (1,001,647) (1,701,459) 1,155,930	(2,226,000) (6,158,000)
IMT Insurance Company Intrepid Casualty Company Intrepid Insurance Company Intrepid Specialty Insurance Company Iowa Medical Mutual Insurance Company	161,045,180 29,623,197 31,922,923 51,199,557 22,411,676	(32,066,089) 17,175 1,217,044 1,807,277 (74,112)	(3,459,482) 518,962 3,125 	5,169,509 1,317 8,893 (13,953)	(2,286,676) (6,275) (57,814) 66,444 (10,260)	
Key Risk Insurance Company Merchants Bonding Company (Mutual) Merchants National Bonding, Inc. MFS Mutual Insurance Company Midwest Family Advantage Insurance Co	34,805,155 241,908,056 31,164,668 2,719,048 13,176,505	1,287,429 19,706,173 2,965,319 23,741 1,687,047	28,067 8,191,609 1,179,272 (10,804) 	217,354 2,407,631 257,270 32,545	(1,043,303) (1,269,671) (714,351) 2,305 (69,408)	
Midwest Family Mutual Insurance Company Milbank Insurance Company National Indemnity Company of Mid-America National Indemnity Company of the South Nationwide Agribusiness Insurance Co	131,362,969 159,905,192 303,576,906 326,902,927 196,466,810	(12,823,558) (9,996,797) 19,189,614 23,278,904 (38,522,184)	4,729,776 112,480 12,680,062 19,535,359 3,382,279	2,231,445 (1,003,962) (1,379,743) (1,935,251) 734,989	136,680 (251,810) 174 340 (4,901,607)	(15,000) (502) (52,000)
NCMIC Insurance Company Northfield Insurance Company Petroleum Marketers Management Ins Co Pharmacists Mutual Insurance Company Plaza Insurance Company	346,415,558 129,715,651 31,290,407 133,988,531 26,215,548	39,778,688 2,544,342 2,711,242 (29,606,481) 223,610	4,747,363 4,738,240 (1,946,516) 28,192	(754,781) 717,133 (71,884) 6,244,000 (6,492)	1,961,034 270,118 (4,910,803) 5,000	(2,040) (1,305,282) (173,000)

-				Increase	
Comital	Comples	Dividends	Misc. Gain	or	Complete
Capital Changes	Surplus Adjustments	to Stockholders	or Loss	Decrease in Surplus	Surplus Dec. 31, 2023
			(8,332)	1,284,148	58,400,744
			555,345	(948,085)	41,470,776
			(97,186)	80,838,051 1,731,432	402,691,590 62,184,529
			4,571,580	6,983,257	199,404,376
		(32,000,085)		5,673,941	116,945,451
			(38,912)	1,998,280	61,931,561
			(29,710)	249,809	30,761,463
			488,287 521,125	2,648,385 2,243,464	89,345,489 53,746,796
	182,609		1 765 077	40 672 807	972 400 195
	102,009		1,765,977	40,672,807 1,495,179	872,409,185 50,065,507
		(27,000,000)		(908,226)	328,296,010
		(14,233,000)	 584,779	(4,529,064) 425,011	88,154,013
			304,779	425,011	115,782,358
			 36,834	147,900 466,348	15,049,622 26,106,342
			649,389	3,925,107	108,075,920
		(80,000,000)	847,871	2,877,195	1,103,671,262
	9,000,000		(75)	11,282,865	68,923,651
			(374,321)	1,156,137	42,185,741
		(13,142,250)	 (16,934,130)	(12,140,210) (48,133,730)	20,227,776 161,780,392
		(21,915,300)	(10,304,100)	(15,987,906)	168,705,422
			15,949,056	(39,788,305)	1,570,343,467
			2,441,000	(255,514,676)	1,433,604,316
		(300,000)	702,700	(7,263,360)	471,480,172
		(300,000) (3,500,000)		78,130 (695,784)	18,970,134 110,293,488
				2,811,609	32,813,081
				66,664	10,124,069
		(2.500.000)	580,034	(141,455,491)	533,295,083
		(2,500,000)		(2,410,776) 351,676	17,360,820 15,774,001
				548,092	28,303,429
	115,000,000		1,050,112	142,739,848	532,175,525
	5,350,000			(686,356)	50,254,353
				(11,440,349) (4,893,047)	216,803,701 69,336,955
		(17,972,000)		(14,029,707)	125,627,919
			30,000,000	(2,642,737)	158,402,443
			6,275	537,453	30,160,650
			90,899 (73,799)	1,262,146 1,785,970	33,185,068 52,985,526
			(13,199)	(84,372)	22,327,304
			211,100	700,646	35,505,802
				29,035,742	270,943,798
		(888,382)	(070)	2,799,128	33,963,796
			(273)	14,969 1,650,185	2,734,017 14,826,689
_	[1,252,710	(4,472,946)	126,890,023
		(74,500,000)	1,232,710	(85,655,089)	74,250,103
				30,489,605	334,066,511
	60,000,000		 (2,087,134)	40,827,352 18,606,343	367,730,279 215,073,153
	,,,	/= aaa a			
		(5,000,000)	260,066	40,990,331 3,261,475	387,405,889 132,977,126
(329,835)	(1,870,165)			5,447,716	36,738,123
		(2,756,383)	25,375 	(31,499,707) (2,679,073)	102,488,824 23,536,475
		(2,130,363)		(2,019,013)	23,330,475

Schedule 1-4 - Iowa Fire, Casualty and Multiple Line Companies - Underwriting and Investment Exhibit - 2023

Name of Company	Surplus Dec. 31, 2022	Net Income	Net Unrealized Capital Gains or Losses	Change in Net Deferred Income Tax	Change in Non-Admitted Assets	Change in Provision for Reinsurance
Professional Solutions Insurance Company Riverport Insurance Company	7,910,821 53,007,635	(595,796) 1,699,999	 32,547	(303,474)	(114,046) 1,402,533	
StarNet Insurance Company	125,119,241	4,008,475	25,732	353,654	(1,796,640)	
State Auto Property & Casualty Ins Co	621,099,295	(54,005,568)	, ,	1,395,933	(5,082,530)	(15,000)
Transamerica Casualty Insurance Company	13,587,656	(156,885)	176	36,042		96,000
Tri-State Insurance Company of Minnesota	36,165,151	1,608,290	11,369	(106,023)	469,138	
UFG Specialty Insurance Company	8,588,043	(410,869)		(226,882)	1,371,483	
Union Insurance Company	50,088,217	1,662,721	20,283	63,143	(369,638)	
Union Insurance Company of Providence	20,611,397	579,391	57,768	(2,829)		
United Fire & Casualty Company	717,708,543	(11,123,349)	(54,832,383)	3,277,506	(41,061,788)	21,697
Wadena Insurance Company	6,144,107	138,141		89	268	
Western Agricultural Insurance Company	9,992,980	(15,381)	132,647	36,913	16,250	
Total Iowa Casualty Companies	13,846,845,776	(356,161,706)	17,881,465	125,075,022	(60,901,819)	(7,144,411)

REPORT OF IOWA INSURANCE DIVISION

Capital Changes	Surplus Adjustments	Dividends to Stockholders	Misc. Gain or Loss	Increase or Decrease in Surplus	Surplus Dec. 31, 2023
	2,000,000			1,290,158	9,200,979
			120,479	2,952,083	55,959,718
			679,324	3,270,545	128,389,786
		(385,000,000)	4,486,506	(435,444,764)	185,654,530
				(24,667)	13,562,989
	7,000,000		146,075	9,128,849	45,294,000
			138,836	872,569	9,460,611
			966	1,377,475	51,465,692
		(6,072,000)		(5,437,670)	15,173,727
	886,507	(13,200,000)	33,797,570	(82,234,240)	635,474,303
				138,498	6,282,605
				170,429	10,163,409
(329,835)	197,548,951	(699,979,400)	82,316,399	(701,695,335)	13,145,150,437

Table 2 - Fire, Casualty and Multiple Line Companies - December 31, 2023

Name of Company	Admitted Assets	Liabilities	Capital Stock	Paid in and Contributed Surplus	Unassigned Funds (Surplus)	Net Premiums Written
Iowa Casualty Companies						
iowa Gasuary Gompanies						
Acadia Insurance Company	208,299,606	149,898,862	5,000,000	48,301,000	5,099,743	
Addison Insurance Company	127,663,228	86,192,452	2,500,000	10,608,723	28,362,053	41,360,223
Agri General Insurance Company	402,995,022	303,432	16,837,810	35,775,437	350,078,343	
Allied Property and Casualty Ins Co	200,710,439	138,525,910	3,000,000	44,206,348	14,978,181	
AMCO Insurance Company	659,647,977	460,243,601	3,000,000	177,486,674	18,917,702	
ARAG Insurance Company	163,241,860	46,296,409	4,644,633	7,767,975	104,532,843	163,103,609
Berkley Assurance Company	213,374,766	151,443,205	3,510,000	50,417,701	8,003,860	
Berkley Casualty Company	114,136,217	83,374,753	4,750,000	14,729,992	11,281,472	
Berkley National Insurance Company	229,044,075	139,698,586	5,500,000	65,551,990	18,293,499	
Berkley Prestige Insurance Company	57,237,606	3,490,810	3,500,000	48,000,000	2,246,796	
Berkley Regional Insurance Company	950,914,663	78,505,477	4,000,000	353,327,848	515,081,338	
BHHC Special Risks Insurance Company	50,850,881	785,374	2,500,000	42,500,000	5,065,507	
BITCO General Insurance Corporation	1,155,474,765	827,178,755	8,000,000	102,700,140	217,595,870	341,287,092
BITCO National Insurance Company	193,109,590	104,955,577	5,000,000	40,000,000	43,154,013	38,165,887
Carolina Casualty Insurance Company	306,088,495	190,306,136	3,686,551	150,967,851	(38,872,043)	
	00.000.71	0.010.001	0 === 000	44 400 00-	//22 25-1	
Chiron Insurance Company	23,669,546	8,619,924	3,750,000	11,400,000	(100,378)	2,045,579
Clermont Insurance Company	29,889,077	3,782,735	4,200,000	13,500,000 30.653,727	8,406,342	
Continental Western Insurance Company CUMIS Insurance Society, Inc.	201,592,231 2,803,022,523	93,516,310 1,699,351,265	5,000,000 5,831,488	63,352,015	72,422,193 1,034,487,756	1,229,969,626
CUMIS Specialty Insurance Company, Inc.	100,597,209	31,673,555	5,000,000	61,596,349	2,327,307	1,229,909,020
		, ,	, ,	, ,	, ,	()
Depositors Insurance Company	190,452,856	148,267,115	3,000,000	19,345,600	19,840,141	
EMC Property & Casualty Company	20,537,362	309,586	3,300,000	2,146,542	14,781,234	
EMC Reinsurance Company	586,582,234	424,801,842	2,500,080	41,000,080	118,280,232	84,442,807
EMCASCO Insurance Company	171,754,385	3,048,963	3,300,000	24,082,794	141,322,628	0 400 700 050
Employers Mutual Casualty Company	5,330,149,439	3,759,805,972			1,570,343,467	2,138,793,352
Farm Bureau Property & Casualty Ins Co	3,563,290,225	2,129,685,909	5,000,000		1,428,604,316	1,919,213,553
Farmers Mutual Hail Ins Co of Iowa	1,158,367,764	686,887,592			471,480,172	657,046,345
Fidelity and Guaranty Insurance Co	45,157,994	26,187,859	5,000,000	8,600,000	5,370,134	
FMH Ag Risk Insurance Company	124,001,002	13,707,514	3,750,000	103,604,154	2,939,334	
Great Plains Casualty, Inc.	38,125,306	5,312,225	3,000,000	5,286,808	24,526,273	7,532,435
Grinnell Compass, Inc.	21,475,813	11,351,744	2,500,000	7,500,000	124,069	
Grinnell Mutual Reinsurance Company	1,361,298,121	828,003,034			533,295,086	825,354,417
Grinnell Select Insurance Company	38,299,562	20,938,742	2,500,000	2,500,000	12,360,821	
GuideOne America Insurance Company	16,008,856	234,855	3,000,000	17,768,043	(4,994,042)	
GuideOne Elite Insurance Company	33,244,281	4,940,852	5,037,810	1,709,308	21,556,311	
GuideOne Insurance Company	1,533,685,892	1,001,510,367	5,000,000	191,730,002	335,445,523	417,687,716
GuideOne National Insurance Company	96,444,188	46,189,835	1,000,000	50,050,002	(795,647)	417,007,710
GuideOne Property & Casualty Ins Co	495,180,647	278,376,946	105,071,600	22,582,568	89,149,533	130,527,411
GuideOne Specialty Insurance Company	296,476,848	227,139,893	5,000,000	2,500,000	61,836,955	104,421,929
Illinois EMCASCO Insurance Company	128,477,334	2,849,415	2,000,000	19,745,679	103,882,240	
IMT becomes as Os	100.00= 100	000 105 313	0.500.000	22 222 275	404.000.400	000 001 15:
IMT Insurance Company	486,837,460	328,435,018	2,500,000	30,963,250	124,939,192	302,284,464
Intrepid Casualty Company Intrepid Insurance Company	30,802,277 103,120,231	641,627 69,935,163	3,500,000 10,000,000	25,000,000 20,000,000	1,660,650 3,185,068	
Intrepid insurance Company Intrepid Specialty Insurance Company	73,693,564	20,708,038	3,500,000	47,000,000	2,485,526	
lowa Medical Mutual Insurance Company	26,651,733	4,324,430	3,300,000	47,000,000	22,327,303	4,113,154
, ,		, ,			, ,	, ,
Key Risk Insurance Company	90,980,155	55,474,353	4,500,000	20,750,000	10,255,802	
Merchants Bonding Company (Mutual)	450,288,648	179,344,850			270,943,798	206,558,291
Merchants National Bonding, Inc.	78,124,013	44,160,217	3,000,000	6,088,655	24,875,141	28,167,040
MFS Mutual Insurance Company Midwest Family Advantage Insurance Co	3,828,842 18,256,753	1,094,825 3,430,064	5,000,000	5,000,000	2,734,017 4,826,689	1,229,998 1,134,488
Midwest Family Advantage insurance of	10,230,730	0,400,004	3,000,000	0,000,000	4,020,003	1,104,400
Midwest Family Mutual Insurance Company	454,428,648	327,538,625			126,890,023	208,736,846
Milbank Insurance Company	124,848,798	50,598,695	3,000,000	41,951,226	29,298,877	
National Indemnity Company of Mid-America	420,100,171	86,033,660	3,000,000	8,967,801	322,098,710	6,763,883
National Indemnity Company of the South	556,485,395	188,755,117	5,000,000	2,000,000	360,730,279	61,444,537
Nationwide Agribusiness Insurance Co	1,620,565,206	1,405,492,053	5,689,976	270,250,018	(60,866,841)	572,267,830
NCMIC Insurance Company	889,868,361	502,462,472	5,000,000	8,000,000	374,405,889	136,142,603
Northfield Insurance Company	161,203,303	28,226,177	3,500,000	18,350,000	111,127,126	
Petroleum Marketers Management Ins Co	53,485,581	16,747,458	5,919,797		30,818,326	6,501,277
Pharmacists Mutual Insurance Company	403,037,952	300,549,128			102,488,824	131,753,992
Plaza Insurance Company	31,376,199	7,839,725	4,500,000	18,959,165	77,309	

Table 2 - Fire, Casualty and Multiple Line Companies - December 31, 2023

Name of Company	Admitted Assets	Liabilities	Capital Stock	Paid in and Contributed Surplus	Unassigned Funds (Surplus)	Net Premiums Written
Professional Solutions Insurance Company	35,421,603	26,220,624	5,000,000	9,021,076	(4,820,097)	3,312,624
Riverport Insurance Company	114,109,040	58,149,322	3,500,000	27,500,000	24,959,718	
StarNet Insurance Company	276,853,422	148,463,637	6,000,000	88,950,611	33,439,175	
State Auto Property & Casualty Ins Co	343,974,785	158,320,255	5,077,200	144,184,034	36,393,295	
Transamerica Casualty Insurance Company	16,321,458	2,758,469	8,724,386	3,217,106	1,621,497	430,144
Tri-State Insurance Company of Minnesota	310,455,225	265,161,226	5,000,000	21,677,508	18,616,492	
UFG Specialty Insurance Company	34,145,619	24,685,008	3,000,033	5,000,000	1,460,578	10,340,052
Union Insurance Company	202,835,156	151,369,464	5,000,000	22,009,385	24,456,307	
Union Insurance Company of Providence	15,413,684	239,957	5,280,000	2,988,375	6,905,352	
United Fire & Casualty Company	1,971,185,314	1,335,711,011	7,000,000	206,986,808	421,487,495	661,763,537
Wadena Insurance Company	6,339,014	56,409	2,500,000		3,782,605	
Western Agricultural Insurance Company	14,807,579	4,644,170	2,808,650	6,184,704	1,170,055	
Total Iowa Casualty Companies	32,860,415,074	19,715,264,635	385,670,014	2,953,995,070	9,805,485,357	10,443,896,740

Table 2 - Fire, Casualty and Multiple Line Companies - December 31, 2023

Name of Company	Admitted Assets	Liabilities	Capital Stock	Paid in and Contributed Surplus	Unassigned Funds (Surplus)	Net Premiums Written
Non-lowa Casualty Companies						
21st Century Casualty Company	19,542,945	6,363,985	3,300,000	79,940,622	(70,061,662)	
21st Century Casualty Company 21st Century Centennial Insurance Company	237,904,159	7,931,654	4,200,000	139,646,136	86,126,369	
21st Century Indemnity Insurance Company	16,181,606	7,599,388	5,000,000	3,761,560	(179,342)	6,385,994
21st Century Insurance Company	1,224,563,695	51,887,119	3,000,000	487,322,625	682,353,951	
21st Century North America Insurance Co	690,230,655	35,423,704	5,000,000	133,800,000	516,006,951	
21st Century Premier Insurance Company	118,408,325	6,532,831	4,200,000	65,117,603	42,557,891	
Accelerant National Insurance Company	179,603,793	137,275,523	4,200,665	60,510,187	(22,382,582)	25,573,120
Accident Fund General Insurance Company	321,054,448	203,236,669	4,500,000	72,000,000	41,317,779	
Accident Fund Insurance Company of America	5,420,570,419	3,584,557,439	3,000,000	134,000,000	1,699,012,980	1,796,165,648
Accident Fund National Insurance Company	168,772,693	78,737,429	3,000,000	37,000,000	50,035,264	
Accredited Surety and Casualty Company, Inc.	565,468,716	496,069,559	4,209,000	49,384,311	15,805,846	26,803,383
ACE American Insurance Company	31,104,172,796	25,764,932,402	5,000,000	4,356,093,651	978,146,743	6,449,699,230
ACE Fire Underwriters Insurance Company	126,504,463	38,297,935	4,250,000	8,529,527	75,427,001	
ACE Property and Casualty Insurance Company	16,233,079,944	12,557,789,940	10,000,000	1,561,674,995	2,103,615,009	5,159,759,405
ACIG Insurance Company	645,788,656	443,783,918	4,000,000	42,550,890	155,453,848	159,264,263
ACSTAR Insurance Company	42,166,431	22,815,367	3,500,000	9,627,003	6,224,061	1,061,525
ACUITY, A Mutual Insurance Company	6,498,874,604	3,596,668,670			2,902,205,934	2,482,182,757
Admiral Indemnity Company	73,679,300	25,283,475	3,506,250	17,600,000	27,289,575	
Aegis Security Insurance Company	176,273,361	131,459,010	4,200,000	20,266,827	20,347,524	100,251,945
Affiliated FM Insurance Company	5,142,574,575	1,837,895,154	11,250,000	270,210,661	3,023,218,760	859,930,973
Affirmative Direct Insurance Company	49,521,484	38,163,814	2,500,000	2,689,624	6,168,046	27,004,755
AGCS Marine Insurance Company	289,920,186	114,348,456	4,200,000	142,249,784	29,121,946	
Agraria Insurance Company	176,229,704	94,277,374	1,000		81,951,330	97,481,455
AIG Assurance Company	34,624,260	2,839,523	5,040,000	1,175,000	25,569,736	
AIG Property Casualty Company	65,793,578	13,177,476	5,000,000	42,518,409	5,097,693	
AIU Insurance Company	96,727,377	19,319,383	5,627,800	13,985,059	57,795,135	
Alamance Insurance Company	595,609,785	153,959,692	3,500,000	109,543,307	328,606,786	70,780,462
Alaska National Insurance Company	1,200,053,161	651,210,230	25,000,000	25,000,000	498,842,931	312,305,964
Alea North America Insurance Company All America Insurance Company	80,683,378 373,045,993	34,320,743 189,957,464	13,924,900 5,250,000	88,817,013 9,302,000	(56,379,278) 168,536,529	50 137,776,782
7 M 7 M 10 M 20	070,040,000	100,007,404	0,200,000	0,002,000	100,000,020	101,110,102
Allegheny Casualty Company	56,036,288	24,629,417	4,700,000	1,669,529	25,037,342	51,836,401
Allianz Global Risks US Insurance Company	10,473,313,310	8,237,118,041	34,286,900	1,945,112,919	256,795,450	3,299,208,326
Allianz Reinsurance America, Inc.	2,435,020,644	2,229,410,114	3,921,500	201,633,647	55,383	152,497,501
Allied Eastern Indemnity Company	108,345,983	92,889,212	2,501,250	758,750	12,196,771	23,530,565
Allied Insurance Company of America	49,151,961	32,030,766	4,200,000	10,000,000	2,921,195	
Allied World Insurance Company	5,572,056,134	3,116,253,876	5,000,000	1,516,432,717	934,369,541	1,401,352,796
Allied World National Assurance Company	1,041,751,533	758,983,986	10,000,000	198,726,036	74,041,511	311,411,733
Allied World Specialty Insurance Company	2,657,876,708	1,692,709,596	4,200,000	424,048,905	536,918,207	778,529,329
Allmerica Financial Alliance Insurance Co	28,950,215	35,770	5,000,000	14,000,000	9,914,445	
Allmerica Financial Benefit Ins Company	93,776,489	58,621	4,200,000	69,998,909	19,518,959	
Allstate Fire and Casualty Insurance Company	118,903,662	8,562,218	7,000,000	102,642,634	698,810	
Allstate Indemnity Company	112,708,031	11,428,373	4,200,000	96,559,468	520,190	
Allstate Insurance Company	62,230,990,455	50,242,732,466	3,882,000	3,284,769,264	8,699,606,725	45,454,127,109
Allstate North American Insurance Company Allstate Northbrook Indemnity Company	18,833,670 55,465,221	124,858 331,174	7,000,000 4,200,000	10,900,000 50,116,136	808,812 817,911	
Allstate Property and Casualty Ins Company	111,093,843	12,424,069	4,200,000	94,036,208	433,566	
Allstate Vehicle and Property Insurance Co	79,035,071	26,963,446	4,375,000	45,742,676	1,953,949	
Alpha Property & Casualty Insurance Company ALPS Property & Casualty Insurance Company	19,955,369 172,661,213	4,652,075 113,623,308	4,200,000 5,000,000	8,100,000 5,500,652	3,003,294 48,537,253	 42,862,495
AMBAC Assurance Corporation	1,668,842,353	771,603,021	86,596,000	67,968,894	742,674,438	6,986,819
American Access Costally Commen	472 460 000	240.000.004	4 000 000	05 400 240	22 205 020	007 500 704
American Acress Casualty Company	473,160,980	340,286,001	4,900,000	95,169,340	32,805,639	287,532,704
American Agri-Business Insurance Company American Agricultural Insurance Company	2,434,221,275 1,873,722,656	2,352,169,681 1,161,346,370	2,700,000 51,816,000	55,221,888 13,385,086	24,129,706 647,175,200	486,445,169
American Alternative Insurance Company American Alternative Insurance Corporation	568,422,186	372,132,317	5,120,000	8,611,387	182,558,482	
American Automobile Insurance Company	252,497,480	166,027,595	3,500,000	5,956,803	77,013,082	
American Bankers Insurance Co of Florida	2,457,587,206	1,999,602,234	5,083,164	262,826,791	190,075,017	1,179,435,629
American Builders Insurance Company	175,573,414	106,674,536	2,500,000	14,600,000	51,798,878	17,331,236
Am Business & Mercantile Ins. Mut, Inc.	82,161,348	19,666,771	_,,		62,494,577	711,404
American Cas Co of Reading, Pennsylvania	96,585,817	34,459	4,200,000	64,242,834	28,108,524	
American Commerce Insurance Company	352,460,596	239,111,661	3,226,140	67,714,462	42,408,333	209,619,929

Table 2 - Fire, Casualty and Multiple Line Companies - December 31, 2023

Name of Company	Admitted Assets	Liabilities	Capital Stock	Paid in and Contributed Surplus	Unassigned Funds (Surplus)	Net Premiums Written
Non-lowa Casualty Companies						
American Compensation Insurance Company	37,381,569	9,711,994	3,500,000	23,818,808	350,767	
American Contractors Indemnity Company	438,230,915	312,656,647	2,520,000	32,063,473	90,990,795	21,924,819
American Economy Insurance Company	21,139,766	799,637	5,000,000	11,330,548	4,009,581	1
American Empire Insurance Company	21,487,391	878	3,100,000	16,100,000	2,286,512	
American Equity Specialty Insurance Company	29,901,903	387,441	3,500,000	21,000,000	5,014,462	
American European Insurance Company	261,163,173	200,704,460	4,000,000	34,158,045	22,300,668	122,083,284
American Family Connect Insurance Company	14,382,864	246,831	8,000,000	5,523,218	612,815	
American Family Connect Prop and Cas Ins Co	1,469,369,877	900,241,623	5,000,000	533,903,241	30,225,014	
American Family Home Insurance Company	339,316,682	250,051,536	4,200,000	22,550,000	62,515,146	197,572,728
American Family Insurance Company	109,922,330	80,406,624	3,000,000	7,241,333	19,274,373	
American Family Mutual Insurance Co, S.I.	29,790,842,754	22,769,296,648	3,000,000	1,879,738,092	5,138,808,014	16,491,664,390
American Fire and Casualty Company	48,095,906	3,332,094	3,500,001	13,648,270	27,615,541	
American Guarantee & Liability Ins Company	299,796,369	118,594,582	5,000,027	172,270,401	3,931,359	
American Hallmark Insurance Company of Texas	568,547,160	482,690,453	4,000,000	154,910,865	(73,054,158)	222,014,653
American Home Assurance Company	20,945,316,197	13,834,392,330	27,356,520	5,783,363,016	1,300,204,331	4,219,433,998
American Interstate Insurance Company	937,871,942	683,016,339	3,001,000	53,497,855	198,356,748	216,270,750
American Interstate Ins. Company of Texas	72,509,890	43,264,302	5,000,000	5,750,000	18,495,588	13,098,050
American Liberty Insurance Company	18,009,237	11,608,191	2,504,473	5,508,121	(1,611,548)	
American Mercury Insurance Company	207,572,836	65,744,186	3,750,000	52,236,280	85,842,370	
American Modern Home Insurance Company	1,060,556,744	845,050,421	5,000,000	103,771,315	106,735,008	169,205,748
American Modern Property & Casualty Ins Co	548,487,245	442,823,018	5,000,000	125,700,000	(25,035,773)	198,540,139
American Modern Select Insurance Company	130,229,999	79,983,534	3,000,000	4,525,000	42,721,465	105,102,788
American National General Insurance Company	143,836,498	86,771,761	2,500,000	12,500,000	42,064,737	79,874,507
American National Property & Casualty Co	2,121,062,479	1,380,592,115	4,200,000	153,507,864	582,762,501	1,230,298,830
American Pet Insurance Company	524,691,629	325,078,444	4,800,000	31,885,072	162,928,113	969,627,182
American Reliable Insurance Company	24,816,675	8,454,466	4,200,000	86,354,767	(74,192,559)	
American Road Insurance Company	866,474,128	434,297,124	3,000,000	65,000,000	364,177,004	120,745,422
American Security Insurance Company	1,854,697,801	1,298,466,980	5,052,500	151,367,386	399,810,934	1,204,036,656
American Select Insurance Company	329,720,171	189,805,860	3,000,000	11,046,134	125,868,177	130,386,607
American Sentinel Insurance Company	16,663,475	4,368	4,000,000	9,509,000	3,150,107	
American Southern Home Insurance Company	108,058,516	88,079,302	3,500,000	3,300,000	13,179,214	45,808,197
American Standard Ins Co of Wisconsin	403,122,344	79,650,974	3,000,000	3,000,000	317,471,370	
American States Insurance Company	54,563,997	8,570,127	5,000,000	29,693,486	11,300,384	1
American States Insurance Co of Texas	10,703,406	1,109,560	5,000,000	1,025,000	3,568,846	
American States Preferred Insurance Co	15,748,235	601,893	5,000,000	8,525,805	1,620,537	
American Strategic Insurance Corp.	2,941,296,719	2,182,977,908	5,000,000	906,415,031	(153,096,220)	2,028,603,437
American Summit Insurance Company	129,264,542	50,025,554	4,200,000	84,051,452	(9,012,463)	22,157,412
American Surety Company	11,283,743	3,749,030	2,500,000	2,650,000	2,384,713	9,969,949
American Underwriters Insurance Company	18,902,764	293,438	3,500,000	14,326,785	782,541	
American Zurich Insurance Company	290,951,215	88,113,954	5,000,000	192,140,590	5,696,671	
Amerisure Insurance Company	972,068,184	742,432,706	12,500,000	26,000,000	191,135,478	269,722,312
Amerisure Mutual Insurance Company	2,766,718,803	1,610,299,262	5,000,000	75,000,001	1,076,419,540	602,379,829
Amerisure Partners Insurance Company	125,208,367	78,054,243	5,000,000	39,890,652	2,263,472	26,972,232
AMEX Assurance Company AmFed Advantage Insurance Company	221,921,057 14,862,638	56,050,929 302,185	4,597,875 2,500,000	111,712,628 11,596,000	49,559,623 464,453	179,471,160
				, ,		
AmFed Casualty Insurance Company	38,887,235	11,588,455	2,500,000	24,196,000	602,780	
AmFed National Insurance Company	121,936,293	56,630,997	2,500,000	44,925,698	17,879,598	36,529,189
AmGUARD Insurance Company	2,068,407,016	1,746,789,009 2,866,765,138	5,328,000	32,114,745	284,175,262	362,823,236
Amica Mutual Insurance Company AmTrust Insurance Company	5,593,711,475 69,275,040	3,906,610	4,000,022	15,700,000	2,726,946,337 45,668,408	2,615,733,925
Apour America Incurance Company	161 050 460	104 020 406	15 000 000	1F 000 000	27.040.000	77 207 220
Ansur America Insurance Company Applied Undwrtrs Captive Risk Assur Co, Inc	161,950,466 237,730,361	104,930,496 198,186,146	15,000,000 14,200,000	15,000,000 39,493,782	27,019,969 (14,149,567)	77,397,330
Arch Indemnity Insurance Company	261,650,466	171,321,011	5,000,000	15,173,541	70,155,914	2,528,923
Arch Insurance Company	9,966,865,873	7,524,472,985	5,000,000	1,704,073,836	733,319,052	3,238,045,743
Arch Property Casualty Insurance Company	130,219,310	418,302	5,000,000	43,994,298	80,806,710	
Arch Reinsurance Company	5,955,914,917	2,662,833,082	5,000,000	2,057,712,615	1,230,369,220	1,792,775,163
Argonaut Great Central Insurance Company	36,657,900	7,222,690	4,318,130	16,347,084	8,769,996	
Argonaut Insurance Company	2,693,738,271	1,404,389,193	4,500,000	805,920,936	478,928,141	415,242,580
Argonaut-Midwest Insurance Company	23,897,254	5,837,553	3,750,000	1,175,000	13,134,700	
ARI Insurance Company	41,188,241	1,716,815	4,201,800	29,898,200	5,371,426	

Table 2 - Fire, Casualty and Multiple Line Companies - December 31, 2023

Name of Company	Admitted Assets	Liabilities	Capital Stock	Paid in and Contributed Surplus	Unassigned Funds (Surplus)	Net Premiums Written
Non-lowa Casualty Companies						
Artisan and Truckers Casualty Company	991,603,803	798,691,686	2,000,000	83,466,197	107,445,920	139,605,338
Ascot Insurance Company	1,081,594,914	471,982,911	4,200,000	725,019,538	(119,607,535)	213,968,091
Ascot Surety & Casualty Company	502,175,483	15,623,175	2,500,000	461,420,117	22,632,191	18,315,182
Aspen American Insurance Company	2,278,625,870	1,215,543,599	4,200,000	1,068,043,991	(9,161,720)	642,284,667
Association Casualty Insurance Company	48,275,201	28,376,189	2,500,000	6,649,159	10,749,853	20,342,708
Assured Guaranty Corp.	2,393,783,298	743,209,999	15,000,480	427,464,846	1,208,107,973	66,476,159
Assured Guaranty Municipal Corp.	5,438,772,330	2,792,527,830	15,000,000	384,078,832	2,247,165,668	135,249,502
Atain Insurance Company	108,814,300	40,439,569	4,500,000	22,600,000	41,274,731	14,405,197
AtHome Insurance Company Atlantic Specialty Insurance Company	16,032,457 4,215,546,381	68,009 3,334,794,932	4,200,000 9,000,546	12,560,000 570,784,011	(795,552) 300,966,892	 1,635,706,123
Atlantic States Insurance Company	1,172,094,640	898,468,500	4,230,000	102,094,807	167,301,333	576,795,921
Atradius Trade Credit Insurance, Inc. Austin Mutual Insurance Company	242,606,557 89,378,003	86,561,990 17,636,260	6,000,000	34,002,000	116,042,567 71,741,743	41,775,943
Auto Club Group Insurance Company	409,581,829	285,275,241	1,000,000	26.000.000	97,306,587	180,714,519
Auto Club Property-Casualty Insurance Co	112,482,192	81,697,025	2,500,000	1,210,000	27,075,166	51,632,720
Automobile Ins Company of Hartford CT	1,279,272,973	974,484,691	6,000,000	98,351,325	200,436,957	487,545,310
Auto-Owners Insurance Company	24,140,090,124	10,296,583,477			13,843,506,648	7,516,206,309
Auto-Owners Specialty Insurance Company	30,463,310	173,891	3,000,000	26,000,000	1,289,419	
AVEMCO Insurance Company	85,382,991	45,492,010	3,003,000	18,049,240	18,838,741	50,441,704
AXIS Insurance Company	1,873,120,599	1,282,296,045	4,968,600	621,049,564	(35,193,611)	313,992,020
AXIS Reinsurance Company	4,228,451,793	3,165,012,086	5,000,000	930,349,476	128,090,231	601,574,176
Badger Mutual Insurance Company	182,143,014	146,767,902			35,375,112	126,322,039
Bankers Insurance Company	115,006,614	70,403,190	4,500,000	41,286,963	(1,183,538)	49,631,157
Bankers Standard Insurance Company Bar Plan Mutual Insurance Company	317,635,926 35,431,209	93,902,003 20,019,396	3,500,000	62,419,922	157,814,001 15,411,813	 8,748,931
Bai Fian Mutual Insurance Company	33,431,209	20,019,390			15,411,615	6,746,931
BCS Insurance Company Bearing Midwest Casualty Company	311,676,537 8,423,289	168,837,033 1,729,069	3,000,000 2,750,000	36,484,581 3,050,000	103,354,923 894,220	112,483,973
Beazley America Insurance Company, Inc.	16,529,824	9,496,454	4,200,000	5,550,000	(2,716,631)	12,883,586
Beazley Insurance Company, Inc.	1,142,560,706	813,731,742	4,200,000	237,308,456	87,320,508	319,617,720
Benchmark Insurance Company	1,119,581,449	906,271,785	5,005,000	63,977,567	144,327,097	363,549,164
Berkley Insurance Company	29,299,652,694	20,523,514,428	43,010,000	2,980,072,381	5,753,055,884	9,902,320,192
Berkshire Hathaway Assurance Corporation	1,755,801,163	261,361,662	15,000,000	990,000,000	489,439,501	159,439
Berkshire Hathaway Direct Insurance Company	645,192,261	433,938,615	6,000,000	262,986,752	(57,733,105)	51,497,595
Berkshire Hathaway Homestate Insurance Co	4,125,069,254	1,840,379,154	4,000,000	146,240,599	2,134,449,501	638,359,855
Berkshire Hathaway Specialty Insurance Co	7,597,610,091	3,671,513,861	5,000,000	2,774,937,900	1,146,158,330	1,127,929,806
Blackboard Insurance Company	69,699,529	44,963,777	5,000,000	104,752,637	(85,016,884)	
BlueShore Insurance Company	187,468,452	116,922,606	3,500,000	34,597,962	32,447,884	4,739,440
Bondsman Insurance Company	7,674,912	418,478	3,000,000	50,500,000	(46,243,566)	
BrickStreet Mutual Insurance Company Bristol West Insurance Company	2,699,710,245 255,703,040	1,552,016,398 186,042,546	2,500,000 6,000,000	12,319,535 39,000,000	1,132,874,311 24,660,494	619,100,210
Brotherhood Mutual Insurance Company	4 400 402 647	801,761,467			207 402 450	050 070 054
Buckeye State Mutual Insurance Company	1,109,163,617 54,756,123	33,924,607			307,402,150 20,831,516	650,270,854 36,682,882
Build America Mutual Assurance Company	500,022,375	230,693,566			269,328,809	8,993,269
Bureau Veritas Inspection & Insurance Co	13,984,804	4,497,745	3,000,000	7,385,600	(898,541)	
California Casualty & Fire Insurance Company	16,662,886	12,678,110	2,600,000	22,411,492	(21,026,716)	11,063,456
California Casualty General Ins Co of OR	54,039,547	47,259,861	2,602,000	21,659,219	(17,481,534)	13,276,145
California Casualty Insurance Company	27,943,689	1,211,763	2,600,000	31,231,166	(7,099,240)	8,850,763
California Insurance Company	1,550,726,261	918,842,854	4,000,000	54,060,000	573,823,407	584,310,130
Cameron National Insurance Company	2,995,577	5,413	1,420,000	1,109,290	460,874	22 504 700
CAMICO Mutual Insurance Company	109,298,222	62,261,738			47,036,484	33,504,790
CampMed Casualty & Indemnity Company, Inc.	20,252,002	20,952	3,000,000	7,000,000	10,231,050	
Canal Insurance Company	1,207,046,756	709,096,411	15,000,000	1,262,468	481,687,877	475,470,136
Capitol Indemnity Corporation	686,418,404	409,544,041	4,201,416	103,923,753	168,749,194	53,715,532
Caterpillar Insurance Company Catlin Insurance Company, Inc.	1,254,444,265 80,348,323	636,534,929 10,211,143	3,500,000 5,000,000	92,170,000 82,472,540	522,239,336 (17,335,360)	279,262,163
Cedar Insurance Company	17,253,814	3,697,226	4,210,000	9,846,023	(499,435)	4,730,394
Celina Mutual Insurance Company	111,977,034	65,698,440	4,210,000	3,040,023	46,278,594	60,013,350
Censtat Casualty Company	28,902,642	4,276,447	3,500,000	8,000,000	13,126,194	2,166,943
Central Mutual Insurance Company	2,082,250,390	1,037,235,162			1,045,015,229	723,328,099
Central States Indemnity Co. of Omaha	789,388,231	100,330,898	2,600,002	2,589,582	683,867,752	10,579,207

Table 2 - Fire, Casualty and Multiple Line Companies - December 31, 2023

Name of Company	Admitted Assets	Liabilities	Capital Stock	Paid in and Contributed Surplus	Unassigned Funds (Surplus)	Net Premiums Written
Non-lowa Casualty Companies						
Centre Insurance Company	24,461,786	14,072,284	5,000,000	5,238,396	151,106	
Centurion Casualty Company	10,471,490	1,220,183	3,000,000	5,500,000	751,307	2,445,82
Century Indemnity Company	631,916,287	606,916,287	4,250,000	1,902,098,055	(1,881,348,055)	-, ,
Century-National Insurance Company	97,987,436	55,546,553	5,000,000	24,135,420	13,305,463	
Cerity Insurance Company	161,998,572	104,547,170	6,000,000	13,000,000	38,451,402	38,031,75
Charter Oak Fire Insurance Company	1,204,444,165	956,373,549	4,200,000	80,200,080	163,670,536	451,959,06
Cherokee Insurance Company	843,346,518	488,660,208	3,000,000	30,078,782	321,607,528	238,125,83
Chicago Insurance Company	80,783,607	4,795,030	3,600,000	38,305,853	34,082,724	
Chubb Indemnity Insurance Company	292,131,088	105,616,720	3,500,000	13,032,725	169,981,643	
Chubb National Insurance Company	318,366,538	118,926,213	4,500,000	11,000,000	183,940,325	
Church Insurance Company	20,060,151	12,968,984	12,790,500	39,309,500	(45,008,833)	
Church Mutual Insurance Company, S.I.	2,158,859,137	1,844,414,819	5,000,000	8,875,000	300,569,318	1,122,787,47
CIM Insurance Corporation	17,257,998	154,542	2,500,000	2,000,000	12,603,455	
Cimarron Insurance Company, Inc.	55,917,184	37,836,780	3,300,516	24,724,722	(9,944,834)	30,169,43
Cincinnati Casualty Company	631,571,128	114,204,273	3,750,000	18,000,000	495,616,856	
Cincinnati Indemnity Company	183,224,735	53,249,536	3,600,000	21,600,000	104,775,199	
Cincinnati Insurance Company	19,791,935,858	12,497,981,859	3,586,355	363,410,416	6,926,957,228	7,200,671,19
Citizens Insurance Company of America	1,818,759,114	1,220,028,429	3,400,000	150,844,600	444,486,085	1,037,217,71
City National Insurance Company	36,377,166	15,333,416	4,200,000	2,699,583	14,144,167	12,967,39
Clarendon National Insurance Company	768,337,299	523,165,112	4,800,000	657,780,019	(417,407,832)	94,458,328
Clear Blue Insurance Company	312,116,265	142,909,419	4,500,000	149,414,013	15,292,833	(1,426,80
Clear Spring Property and Casualty Company	658,474,855	463,558,517	3,500,000	230,189,208	(38,772,871)	35,689,85
Clearcover Insurance Company	149,099,206	123,057,294	3,000,000	125,600,000	(102,558,088)	68,536,01
CM Regent Insurance Company	154,828,619	26,211,786	5,000,000	24,025,000	99,591,832	(52,16
CM Select Insurance Company	46,972,707	17,612,783	4,000,000	24,000,000	1,359,924	
Coalition Insurance Company	73,817,810	22,989,101	5,013,800	41,918,010	3,896,899	4,907,05
Coface North America Insurance Company	179,735,090	113,390,847	2,600,000	43,485,310	20,258,933	62,236,32
Coliseum Reinsurance Company	254,514,599	92,938,486	26,503,260	844,928,978	(709,856,125)	578,42
Colonial American Casualty & Surety Co Colonial Surety Company	18,889,333 108,269,487	1,045,202 38,345,071	5,000,000 4,000,000	5,000,000 1,000,000	7,844,130 64,924,417	 19,155,19
, , ,						, ,
Colony Specialty Insurance Company	96,762,138	70,448,052	3,500,000	8,002,700	14,811,386	
Columbia Insurance Company	47,827,322,347	7,993,084,387	3,030,006	8,568,798,300	31,262,409,654	1,073,572,53
Columbia Mutual Insurance Company	449,722,707	234,533,268	2.900.000	40,000,004	215,189,439	167,262,27
Columbia National Insurance Company Commerce and Industry Insurance Company	94,224,322 1,867,132,850	53,589,907 1,398,641,946	5,125,000	12,806,281 270,965,618	24,928,134 192,400,286	38,425,11 393,371,46
	4 505 040	4 000 000	507.000	07.000.000	(0.4.000.4.40)	
Compass Insurance Company	4,507,042	1,632,298	527,900	27,039,986	(24,693,142)	
Concert Insurance Company	54,374,827	23,346,361 1,789,393	4,500,000	22,197,989	4,330,477	
Consolidated Insurance Company Consolidated National Insurance Company	15,306,065 15,752,110	7,638,687	1,600,000 3,000,000	4,400,000 1,504,950	7,516,672 3,608,473	6,385,99
Constitution Insurance Company	39,446,390	17,787,654	4,200,002	9,059,495	8,399,239	14,777,58
Consumers Insurance USA, Inc.	94,718,712	55,742,204	3,000,000	18,246,000	17,730,508	24,404,36
Continental Casualty Company	47,813,336,050	36,867,097,809	35,632,565	5,684,824,266	5,225,781,410	8,515,244,93
Continental Heritage Insurance Company	37,738,480	12,687,434	3,000,040	20,870,438	1,180,568	7,441,59
Continental Indemnity Company	739,782,656	622,173,103	4,000,002	45,031,446	68,578,105	125,209,31
Continental Insurance Company	2,108,308,726	156,699,899	53,566,360	1,423,436,994	474,605,473	
Contractors Bonding and Insurance Co	261,796,126	142,970,658	3,000,000	2,510,250	113,315,218	80,108,01
COPIC Insurance Company	663,366,354	382,327,798	5,200,000		275,838,556	140,567,52
CorePointe Insurance Company	28,662,849	1,930,360	5,000,000	32,445,487	(10,712,998)	
Country Casualty Insurance Company	91,101,773	17,184,999	3,000,000	7,500,000	63,416,774	
Country Mutual Insurance Company	6,881,572,024	3,411,207,081			3,470,364,942	3,068,832,28
Country Preferred Insurance Company	351,559,762	256,452,732	3,000,000	30,721,578	61,385,452	
Courtesy Insurance Company	1,275,884,527	634,352,795	3,000,000	1,650,000	636,881,733	159,297,38
Crestbrook Insurance Company	271,705,308	191,857,339	4,500,000	54,080,796	21,267,173	
Cronus Insurance Company	61,409,626	12,061,445	5,000,000	15,000,000	29,348,181	5,768,30
Crum & Forster Indemnity Company	93,969,885	65,310,529	3,500,000	2,750,000	22,409,356	39,047,61
Crum and Forster Insurance Company	92,504,778	62,785,877	4,200,000	3,068,000	22,450,901	39,047,60
Curative Insurance Company of Illinois	6,661,843	2,352,321	3,000,000	3,799,887	(2,490,365)	
Dairyland Insurance Company	1,723,565,436	1,263,267,275	4,012,000	12,466,221	443,819,940	621,428,31
Dairyland National Insurance Company Dealers Assurance Company	16,038,710	278,167	3,000,000	12,000,000	760,543	
	330,512,023	201,639,539	4,200,990	9,732,810	114,938,684	45,152,37

Table 2 - Fire, Casualty and Multiple Line Companies - December 31, 2023

Name of Company	Admitted Assets	Liabilities	Capital Stock	Paid in and Contributed Surplus	Unassigned Funds (Surplus)	Net Premiums Written
Non-lowa Casualty Companies						
Tion to the Guerra Companies						
Dentists Insurance Company	382,576,253	198,697,965	5,000,000	1,000,000	177,878,289	84,321,934
Developers Surety and Indemnity Co	738,831,904	577,883,029	3,100,000	88,003,432	69,845,444	255,126,672
Diamond Insurance Company	70,217,325	43,574,029	2,500,000	7,200,000	16,943,296	31,097,193
Diamond State Insurance Company	236,041,712	165,621,957	5,000,000	48,999,623	16,420,132	67,884,241
Digital Advantage Insurance Company	223,854,271	181,654,337	3,500,000	27,000,000	11,699,934	
Direct National Insurance Company	8,678,036	3,020,429	2,500,000	3,420,296	(262,689)	
Donegal Mutual Insurance Company	712,768,798	348,606,195			364,162,603	157,481,772
Dorinco Reinsurance Company	1,934,550,344	1,276,405,352	5,000,000	221,000,000	432,144,992	395,303,690
Eastern Advantage Assurance Company	69,759,605	56,969,152	2,501,250	5,898,750	4,390,453	20,393,972
Eastern Alliance Insurance Company	316,571,495	238,950,185	4,200,000	27,960,920	45,460,390	116,256,981
Eastern Atlantic Insurance Company	98,632,562	52,896,016	4,155,552	10,519,432	31,061,562	28,142,275
EastGUARD Insurance Company	382,181,726	279,277,115	5,000,000	5,000,000	92,904,611	103,663,782
Economy Fire & Casualty Company	427,711,174	87,876,810	3,000,000	193,117,787	143,716,577	
Economy Preferred Insurance Company	43,896,696	19,838,355	3,000,000	11,200,000	9,858,341	
Economy Premier Assurance Company	67,928,952	20,588,715	3,000,000	23,800,000	20,540,237	
Electric Insurance Company	919,461,013	583,336,303	3,500,000	99,941,000	232,683,709	269,692,342
Elephant Insurance Company	254,687,463	201,251,171	28,950,000	260,550,000	(236,063,708)	48,554,331
Empire Fire and Marine Insurance Company	47,509,519	9,011,616	4,000,000	33,713,721	784,182	
Employers Assurance Company	809,737,248	585,222,881	2,500,000	135,440,053	86,574,314	228,190,546
Employers Compensation Insurance Company	605,608,995	386,737,404	3,000,000	94,000,000	121,871,591	152,127,032
Employers Insurance Company of Nevada	359,788,299	109,382,866	2,500,000	375,000	247,530,433	38,031,758
Employers Insurance Company of Wausau	8,698,430,361	6,863,906,238	5,000,000	340,000,000	1,489,524,123	3,237,987,578
Employers Preferred Insurance Company	1,123,774,570	891,611,354	2,500,000	375,000	229,288,216	304,254,062
Enact Financial Assurance Corporation	10,260,999	53,926	2,500,000	6,267,727	1,439,346	
Encompass Indemnity Company	10,612,722	2,275,268	3,021,700	5,542,324	(226,570)	
Encompass Insurance Company	13,866,710	5,656,627	4,500,000	3,554,387	155,696	
Encompass Insurance Company of America	8,530,587	394,071	5,000,000	3,000,483	136,033	
Endurance American Insurance Company	1,324,174,131	220,949,626	6,000,000	1,130,153,297	(32,928,792)	
Endurance Assurance Corporation	17,439,061,397	13,049,163,803	5,000,000	3,480,137,280	904,760,314	5,076,331,105
Equity Insurance Company	169,291,764	135,550,866	5,500,000		28,240,898	59,696,288
Essentia Insurance Company	158,391,097	124,098,257	5,000,000	30,730,000	(1,437,160)	
Esurance Insurance Company	204,325,655	47,794,624	3,500,000	144,679,996	8,351,035	
Esurance Insurance Company of New Jersey	23,564,189	11,654,971	2,800,000	7,897,441	1,211,777	
Esurance Property and Casualty Ins Company	168,651,424	139,927,745	3,003,000	22,919,093	2,801,586	
Euler Hermes North America Insurance Company	1,116,165,939	780,191,133	2,500,000	13,166,690	320,308,116	370,601,080
Everest Denali Insurance Company	192,134,150	175,875,312	12,500,000	12,500,000	(8,741,162)	
Everest National Insurance Company	1,561,100,320	1,356,326,460	5,000,000	126,890,677	72,883,183	
Everest Premier Insurance Company	247,660,745	225,143,593	12,500,000	12,500,000	(2,482,848)	
Everest Reinsurance Company Everett Cash Mutual Insurance Co.	26,275,868,394 244,929,290	19,312,504,745 141,516,119	10,000,000	4,100,821,734	2,852,541,914 103,413,171	9,272,810,732 140,873,021
Everett Cash Mutual Insulance Co.	244,929,290	141,510,119			103,413,171	140,673,021
Evergreen National Indemnity Company	66,919,444	21,644,065	3,018,004	25,841,820	16,415,555	17,708,774
Everspan Insurance Company	97,739,885	42,818,698	15,000,000	163,166,969	(123,245,782)	23,947,472
Excess Share Insurance Corporation	90,581,568	64,817,829	2,500,000	4,200,000	19,063,739	2,994,527
Executive Risk Indemnity Inc. Explorer Insurance Company	7,571,259,941 864,249,711	5,720,528,778 632,124,283	5,000,000 4,500,000	516,957,352 8,070,835	1,328,773,811 219,554,593	2,579,879,711 351,840,889
Explorer indurance company	004,240,711	002,124,200	4,000,000	0,070,000	210,004,000	001,040,000
Factory Mutual Insurance Company	29,272,851,760	7,932,752,023			21,340,099,737	5,524,432,889
Fair American Insurance and Reinsurance Co Fairmont Farmers Mutual Insurance Company	299,566,643 48,344,183	88,856,073 27,783,048	5,000,000	88,227,719	117,482,851 20,561,135	15,026,520 31,775,966
Falls Lake National Insurance Company	2,221,881,446	1,988,582,957	4,200,000	150,558,551	78,539,938	48,573,091
Farmers Alliance Mutual Insurance Company	422,648,811	211,273,918	4,200,000		211,374,891	215,788,429
Formers Consists Incurence Consists	104 000 505	20 000 022	2 000 000	40 000 540	24 002 072	
Farmers Casualty Insurance Company Farmers Direct Property & Casualty Ins Co	104,982,525 76,140,535	28,829,033 22,611,336	3,000,000 3,000,000	48,329,518 31,620,722	24,823,973 18,908,476	
Farmers Group Property & Casualty Ins Co	325,550,271	37,387,207	3,000,000	192,546,568	92,616,496	
Farmers Insurance Company, Inc.	310,467,365	204,477,366	2,600,000	41,213,162	62,176,837	133,848,249
Farmers Mutual Insurance Co of Nebraska	875,811,731	526,283,118			349,528,613	530,303,753
Farmers Property & Casualty Ins Company	5,095,753,396	2,711,272,006	4,200,000	1,099,902,428	1,280,378,962	
Farmington Casualty Company	1,328,820,685	1,039,587,173	6,000,000	126,174,589	157,058,924	526,692,483
FCCI Insurance Company	2,734,456,608	1,826,031,504	5,000,000	41,328,355	862,096,749	1,064,866,964
Federal Insurance Company	20,116,355,300	15,304,683,334	20,980,068	2,711,473,553	2,079,218,345	6,449,699,272
y	. , , ,	. , , ,	,,	, , 0,000	, , 0, 0 . 0	., , ,

Table 2 - Fire, Casualty and Multiple Line Companies - December 31, 2023

Name of Company	Admitted Assets	Liabilities	Capital Stock	Paid in and Contributed Surplus	Unassigned Funds (Surplus)	Net Premiums Written
Non-lowa Casualty Companies						
Federated Reserve Insurance Company	175,467,598	99,807,335	6,000,000	47,000,000	22,660,263	48,928,72
Federated Service Insurance Company	638,615,831	299,644,615	3,500,000	69,500,000	265,971,215	146,786,17
Fidelity and Deposit Company of Maryland	300,750,002	80,115,362	5,000,000	146,842,402	68,792,239	
Fidelity & Guaranty Ins Underwriters, Inc	171,526,251	76,755,961	13,434,900	72,016,120	9,319,270	35,587,64
Fidelity Security Assurance Company	15,666,849	180,819	8,400,000	6,700,000	386,029	789,12
Financial Casualty & Surety, Inc.	42,209,585	17,780,551	2,600,000	5,577,115	16,251,919	19,227,15
Financial Pacific Insurance Company	254,190,203	165,997,497	3,003,000	28,513,974	56,675,732	82,720,44
Finial Reinsurance Company	1,134,537,496	427,016,103	3,500,000	343,253,763	360,767,629	826,11
Fireman's Fund Insurance Company	2,130,423,493	747,295,785	4,200,000	924,300,173	454,627,535	
Firemen's Insurance Co of Washington, D.C.	118,847,271	81,110,566	3,500,000	19,717,835	14,518,869	
First Acceptance Insurance Company, Inc.	341,946,935	220,753,005	3,000,000	100,632,418	17,561,512	269,385,73
First American Property & Casualty Ins Co	32,452,501	12,083,685	5,000,000	27,765,000	(12,396,184)	(10
First Chicago Insurance Company	254,651,095	184,406,926	4,200,000	9,648,719	56,395,446	181,970,74
First Colonial Insurance Company	296,319,967	164,018,675	2,500,000	126,261,672	3,539,620	44,884,87
First Dakota Indemnity Company	107,078,093	65,622,290	1,250,000	4,629,024	35,576,779	41,351,20
First Financial Insurance Company	742,549,040	191,801,960	3,000,000	132,833,441	414,913,639	52,890,25
First Guard Insurance Company	53,675,550	5,069,630	3,000,000	8,479,295	37,126,625	36,917,16
First Liberty Insurance Corporation	20,778,026	568,228	3,600,000	7,400,000	9,209,798	
First National Ins Company of America	65,174,236	865,238	5,000,000	1,181,836	58,127,162	
FirstComp Insurance Company	264,813,018	196,535,010	1,500,000	21,940,121	44,837,887	124,984,35
Fletcher Reinsurance Company	8,006,261	82,768	4,000,000	36,983,304	(33,059,811)	
Florida Casualty Insurance Company	10,263,967	104,350	5,007,000	14,193,631	(9,041,014)	1,71
Florists' Mutual Insurance Company	160,233,383	123,117,859			37,115,525	35,510,18
Foremost Insurance Company Grand Rapids, MI	3,730,435,621	1,764,372,647	4,800,000	185,056,352	1,776,206,622	
Foremost Property and Casualty Ins Company	78,209,828	57,987,120	3,525,000	6,881,737	9,815,971	
Foremost Signature Insurance Company	34,293,460	13,037,395	3,600,000	7,790,000	9,866,065	
Forge Insurance Company	60,145,685	23,694,883	3,000,000	9,340,485	24,110,316	18,948,97
Fortitude Casualty Insurance Company	8,090,451	10,671	2,942,436	4,880,088	257,256	
Fortress Insurance Company Fortuity Insurance Company	167,802,951 62,871,705	85,007,910 39,069,374	19,046,430 5,000,000	34,046,430 5,000,000	29,702,181 13,802,332	26,796,71 29,023,99
Founders Insurance Company	241,260,430	120 001 424	4 700 777	28,470,000	69 400 220	77,999,68
Frank Winston Crum Insurance Company	252,114,132	139,881,424 191,406,981	4,799,777 3,000,000	24,000,000	68,109,229 33,707,151	55,991,14
Frankenmuth Insurance Company	1,835,584,935	1,040,624,397	100,000,000	2,300,100	692,660,439	754,624,01
Freedom Specialty Insurance Company	85,419,811	59,752,106	3,504,000	9,000,000	13,163,705	
Fremont Insurance Company	189,454,862	143,996,504	60,000	7,979,918	37,418,440	77,449,08
Garrison Property and Casualty Insurance Co	4,838,321,802	3.406.436.481	4,200,000	841,288,269	586,397,052	3,609,101,32
Gateway Insurance Company	65,908,623	62,843,162	4,200,000	34,325,691	(35,460,230)	25,664,04
GEICO Advantage Insurance Company	165,634,293	590,571	10,000,000	535,000,000	(379,956,277)	(1,857,523,19
GEICO Casualty Company	328,689,114	6,463,520	3,010,000	8,000,000	311,215,592	(3,998,469,37
GEICO Choice Insurance Company	135,991,998	268,521	10,000,000	1,000,000	124,723,477	(777,302,26
GEICO General Insurance Company	20,142,316,023	10,737,959,118	4,200,000	9,536,487,779	(136,330,875)	3,151,643,08
GEICO Indemnity Company	6,203,908,128	1,008,656,260	3,000,000	443,354,309	4,748,897,558	(4,231,725,55
GEICO Marine Insurance Company	40,919,941	18,448,523	3,500,000	10,718,575	8,252,843	
GEICO Secure Insurance Company General Automobile Insurance Company, Inc.	72,344,893 110,068,549	9,746,152 97,268,998	10,000,000 3,000,000	51,000,000 9,786,532	1,598,741 13,019	(1,666,905,20
		, ,				
General Casualty Company of Wisconsin	1,778,213,702	1,446,965,205	4,000,000	355,013,169	(27,764,672)	751,746,33
General Casualty Insurance Company	9,573,220	450,667	3,000,000	1,125,000	4,997,553	
General Insurance Company of America General Reinsurance Corporation	131,719,330 24,059,009,282	24,645,284 9,589,879,896	5,000,000 11,000,000	89,980,833 2,797,435,590	12,093,213 11,660,693,796	2,557,603,13
General Security National Insurance Company	335,480,365	144,223,524	5,000,000	168,907,324	17,349,517	(18,433,97
One and Oten National Incom	044 005 70	00 044 400	4 000 000	00 107 505	70 507 070	45.070.00
General Star National Insurance Company	211,285,784	68,641,120	4,000,000	60,107,585	78,537,079	15,379,94
Generali (United States Branch) Genesis Insurance Company	765,683,941 168,277,747	520,715,486 72,983,248	3,500,000	70,500,000	244,968,455 21,294,499	826,219,52 8,739,99
Genesis insurance Company GeoVera Insurance Company	170,221,998	130,658,040	5,000,000	10,000,000	24,563,958	61,450,46
Geovera insurance Company Glencar Insurance Company	215,723,562	154,792,799	4,000,000	96,206,385	(39,275,622)	72,046,55
GLOBAL Reinsurance Corporation of America	136,130,911	65,752,030	13,061,641	63,094,222	(5,776,982)	
Government Employees Insurance Company	75,608,881,897	28,576,886,381	33,436,758	12,753,986,360	34,244,572,399	26,338,717,69
Grain Dealers Mutual Insurance Company	28,744,474	10,529,138			18,215,336	20,550,717,05
Grange Indemnity Insurance Company	66,614,338	527,689	2,000,000	5,000,000	59,086,649	
	3,128,172,440	1,889,423,625	5,000,000	151,175,000		1,468,402,11

Table 2 - Fire, Casualty and Multiple Line Companies - December 31, 2023

lame of Company	Admitted Assets	Liabilities	Capital Stock	Paid in and Contributed Surplus	Unassigned Funds (Surplus)	Net Premiums Written
Non-lowa Casualty Companies						
	100 000 000	400 400 007	5 000 000	0.500.000	45 404 004	40,000 7
Granite Re, Inc.	160,828,090	102,193,227	5,000,000	8,500,000	45,134,864	48,928,7
Granite State Insurance Company	34,604,918	3,028,016	5,000,000	1,353,878	25,223,025	77,000,00
Graphic Arts Mutual Insurance Company	229,776,354	138,847,975		400 000 044	90,928,379	77,999,68
Gray Casualty & Surety Company	160,461,151	44,046,409	3,000,000	100,930,011	12,484,730	47,396,4
Gray Insurance Company	511,846,489	293,773,670	5,000,000	1,000,000	212,072,819	132,914,5
Great American Alliance Insurance Company	30,918,662	16,858	3,501,000	18,489,979	8,910,825	
Great American Assurance Company	25,800,035	19,489	3,510,000	13,716,521	8,554,025	-
Great American Insurance Company	12,791,459,387	9,604,213,759	15,440,600	903,529,318	2,268,275,710	4,750,570,5
Great American Insurance Company of New York	258,359,806	112	3,800,000	205,250,000	49,309,694	
Great American Security Insurance Company	16,541,661	24,248	3,504,000	8,696,000	4,317,413	-
Creat American Spirit Incurence Company	19,259,216	20,876	3,504,000	8,546,000	7 100 240	
Great American Spirit Insurance Company				, ,	7,188,340	-
Great Divide Insurance Company	235,670,575	115,922,529	6,000,000	64,894,980	48,853,067	-
Great Midwest Insurance Company	537,055,142	228,386,879	4,550,000	296,893,312	7,224,950	191,956,5
Great Northern Insurance Company	630,992,160	197,195,485	4,166,675	83,700,350	345,929,650	-
Great Northwest Insurance Company	31,812,267	21,576,471	3,000,000	13,141,848	(5,906,052)	
Great West Casualty Company	2,872,645,882	2,063,677,708	2,500,000	56,130,928	750,337,247	1,381,519,9
Greater New York Mutual Insurance Co	2,492,336,758	1,648,323,942			844,012,816	874,272,8
Greenwich Insurance Company	14,397,437,385	10,759,094,345	3.558.100	2,872,899,962	761,884,978	3,229,294,5
Greystone Insurance Company	115,171,282	4,671,344	15,318,711	308,861,586	(213,680,359)	5,2
Guarantee Company of North America USA	20,207,093	67,765	4,000,008	15,579,515	559,805	
Hallmark Insurance Company	250,555,310	224 202 204	2 500 000	12,161,449		(04.400 =
. ,	' '	234,893,861	3,500,000	, ,		(21,129,7
Hallmark National Insurance Company	73,862,320	66,239,772	2,400,000	5,222,548	45.000.707	(7,228,6
Hanover American Insurance Company	39,685,964	22,257	5,000,000	19,600,000	15,063,707	4 770 070
Hanover Insurance Company	10,605,804,054	7,973,082,364	5,000,000	146,230,870	2,481,490,820	4,773,370,4
Harco National Insurance Company	1,464,270,412	608,791,740	3,500,004	670,781,834	181,196,834	318,638,8
Harleysville Insurance Company	132,729,443	81,239,751	2,612,500	14,400,207	34,476,985	-
Harleysville Lake States Insurance Company	23,315,221	1,880,497	9,270,410	10,049,112	2,115,202	
Harleysville Preferred Insurance Company	74,010,617	22,069,780	4,230,000	21,925,835	25,785,002	-
Harleysville Worcester Insurance Company	103,409,192	46,889,327	3,500,000	27,500,000	25,519,865	_
Hartford Accident and Indemnity Company	13,432,465,620	10,041,160,732	40,000,000	582,242,572	2,769,062,316	4,226,270,1
Hartford Casualty Insurance Company	2,600,178,701	1,687,299,849	4,800,000	351,468,871	556,609,981	711,058,0
Hartford Fire Insurance Company	26,682,417,633	14,696,352,969	55,320,000	4,725,765,317	7,204,979,347	5,365,255,8
Hartford Insurance Company of the Midwest	601,350,019	153,332,273	4,200,000	159,820,459	283,997,287	64,641,6
Hartford Steam Boiler Inspection & Ins Co	2,231,158,473	1,437,960,481	10,000,000	681,608,776	101,589,216	1,669,626,8
Hartford Steam Boiler Inspection & Ins Co	15,691,122	2,339,652	3,000,000	5,453,787	4,897,683	1,009,020,0
·						
Hartford Underwriters Insurance Company	1,838,277,060	1,225,457,338	6,504,000	87,930,207	518,385,515	517,133,0
Hastings Mutual Insurance Company	1,061,213,047	519,766,405			541,446,642	390,300,2
Haulers Insurance Company, Inc.	79,389,046	40,179,588	3,000,000	2,882,872	33,326,586	39,981,
Hawkeye-Security Insurance Company	15,777,386	1,366,052	2,000,000	7,784,101	4,627,233	-
HDI Global Insurance Company	965,030,639	579,910,280	5,000,000	115,191,919	264,928,440	216,188,6
Heritage Indemnity Company	20,507,159	61,682	3,000,000	25,784,907	(8,339,430)	
Hiscox Insurance Company Inc.	1,787,363,617	1,289,195,912	4,242,000	413,223,144	80,702,561	630,253,4
Home-Owners Insurance Company	2,442,168,582	869,003,974	9,030,000	260,270,388	1,303,864,219	319,782,2
Homeowners of America Insurance Company	333,148,188	281,451,543	3,000,000	98,907,056	(50,210,622)	239,319,8
Homesite Insurance Company	490,764,438	412,706,300	4,540,000	55,210,000	18,308,138	-
Iomesite Insurance Company of the Midwest	1,354,957,366	1,248,696,876	3,500,200	64,591,916	38,168,374	
. ,	503,282,870					270 550
Horace Mann Broporty & Cosualty Insurance Co		327,016,830	3,582,010	133,851,269	38,832,761	279,559,
Horace Mann Property & Casualty Insurance Co	313,516,963 6,959,315	200,282,198 936,186	3,000,000 2,500,000	59,512,613 3,100,000	50,722,152	180,009,
lorizon Midwest Casualty Company lornbeam Insurance Company	15,317,731	4,410,932	3,000,000	18,280,000	423,128 (10,373,201)	8,819,
	10,017,701	7,710,302	5,555,000	10,200,000	(10,070,201)	0,019,
lousing Authority Property Ins, A Mutual Co	300,470,800	98,276,279		11,081,389	191,113,132	73,664,
Housing Enterprise Insurance Company, Inc.	159,994,021	102,102,192	20,000,000	29,000,000	8,891,828	66,898,
Hudson Insurance Company	2,372,912,991	1,693,025,036	7,500,238	293,480,097	378,907,620	321,166,
llinois Casualty Company	192,987,563	130,112,635	3,000,000	17,376,742	42,498,186	82,642,
llinois Insurance Company	86,265,377	69,729,084	3,420,000	22,275,228	(9,158,935)	41,736,
Ilinois National Insurance Co.	50,357,720	11,200,275	5,000,000	1,050,000	33,107,445	
	741,414,034	410,952,860	4,200,000	332,068,856	(5,807,682)	222,162,
mnerium Insurance Company		710.302.000	7,200,000	002,000,000	(3,007,002)	۷۷۷, ۱۷۷,
			3 500 000	62 502 640	15 792 064	176 050
mperium Insurance Company ncline Casualty Company ndemnity Insurance Company of North America	334,509,564 405,936,115	252,632,951 234,697,138	3,500,000 4,501,500	62,593,649 42,250,750	15,782,964 124,486,727	176,059,

Table 2 - Fire, Casualty and Multiple Line Companies - December 31, 2023

Name of Company	Admitted Assets	Liabilities	Capital Stock	Paid in and Contributed Surplus	Unassigned Funds (Surplus)	Net Premiums Written
Non-lowa Casualty Companies						
Independence American Insurance Company	361,956,687	114,072,119	3,000,000	223,070,445	21,814,123	579,093,132
Indiana Insurance Company	27,114,694	5,045,096	4,000,000	14,097,596	3,972,002	1
Indiana Lumbermens Insurance Company	9,102,249	3,703	3,700,000	1,125,000	4,273,546	(5,063,436
Infinity Insurance Company	937,704,000	912,461,932	3,000,000	97,000,000	(74,757,932)	
Inland Insurance Company	403,960,196	56,834,605	1,250,000	1,519,270	344,356,321	831,392
Insurance Company of Illinois	20,660,042	1,213,701	3,000,000	13,500,000	2,946,341	
Insurance Company of North America	89,559,115	12,475,324	11,357,109	87,241,671	(21,514,989)	
Insurance Company of the South	126,666,789	80,055,925	3,000,000	13,900,000	29,710,865	25,909,18
Insurance Co of the State of Pennsylvania	128,988,911	88,900,410	5,005,500	17,320,615	17,762,386	4 007 000 05
Insurance Company of the West	5,426,926,062	3,856,910,242	4,200,000	140,481,658	1,425,334,162	1,887,808,358
Integon Indemnity Corporation	725,766,376	605,654,261	3,000,000	55,864,950	61,247,165	
Integon National Insurance Company	3,310,854,874	3,130,899,346	3,500,000	172,593,683	3,861,845	
Integrity Insurance Company	131,956,666	74,071,263	5,000,000		52,885,403	61,183,42
Integrity Property & Casualty Insurance Co	20,905,477	4,633,034	2,000,000	4,000,000	10,272,443	
Integrity Select Insurance Company	5,492,357	20,195	2,000,000	3,000,000	472,162	
International Fidelity Insurance Company	143,316,242	54,942,436	3,600,000	375,000	84,398,806	6,155,224
Inverin Insurance Company	7,866,328	89,206	3,000,000	4,594,785	182,338	
Iowa American Insurance Company	10,479,296	847,835	1,000,000	5,000,000	3,631,461	
Iowa Mutual Insurance Company	102,242,230	61,113,051	5,000,000	3,000,000	33,129,179	24,404,36
Ironshore Indemnity Inc.	251,475,481	147,173,429	5,000,000	97,165,381	2,136,671	5
ISMIE Mutual Insurance Company	1,485,686,964	852,719,279			632,967,685	275,405,96
Jefferson Insurance Company	804,841,313	427,802,782	4,181,500	335,425,248	37,431,783	248,633,91
Jet Insurance Company	25,827,402	13,229,275	5,000,000	6,000,000	1,598,127	12,016,54
Jewelers Mutual Insurance Company, SI	769,414,068	316,831,230	10,000,000	600,000	441,982,837	372,436,02
JM Specialty Insurance Company	17,286,699	313,068	3,500,000	12,725,565	748,066	
Kin Interinsurance Nexus Exchange	22,200,307	6,152,911			16,047,396	5,001,11
KnightBrook Insurance Company	240,458,734	105,177,513	4,218,200	114,331,396	16,731,625	43,028,99
Lafayette Insurance Company	217,536,641	143,751,414	1,080,000	3,940,000	68,765,227	72,380,388
Lancer Insurance Company	742,418,238	501,492,760	4,200,500	27,438,609	209,286,369	274,880,270
Lemonade Insurance Company	522,547,700	387,235,121	3,500,000	222,409,511	(90,596,932)	268,189,689
Lexington National Insurance Corporation	137,238,237	117,251,713	3,033,940	450,000	16,502,584	24,769,09
Lexon Insurance Company	529,958,344	455,448,803	4,213,226	37,309,523	32,986,792	
Liberty Insurance Corporation	218,753,732	9,285,411	3,500,000	156,162,500	49,805,821	•
Liberty Insurance Underwriters Inc.	291,094,318	185,652,060	3,500,000	69,386,705	32,555,553	
Liberty Mutual Fire Insurance Company	8,646,079,383	6,927,150,286	10,000,010	509,999,990	1,198,929,098	3,237,987,582
Liberty Mutual Insurance Company	70,891,553,520	47,428,064,364	10,000,075	13,209,595,772	10.243.893.309	20,237,422,368
Liberty Mutual Personal Insurance Company	16,532,955	802,093	7,000,000	7,100,000	1,630,862	
Liberty Personal Insurance Company	24,016,820	6,680,408	2,500,000	14,137,040	699,372	
Lio Insurance Company	159,447,692	55,291,089	3,504,000	119,679,623	(19,027,020)	62,833,71
LM General Insurance Company	47,010,276	32,143,706	3,500,000	12,711,632	(1,345,062)	
LM Insurance Corporation	123,325,754	2,400,827	3,600,000	106,897,997	10,426,930	
LM Property and Casualty Insurance Company	56,219,384	15,947,414	4,400,000	32,539,064	3,332,906	
Lyndon Southern Insurance Company	861,525,998	680,621,534	4,200,000	79,902,155	96,802,309	403,627,73
MAG Mutual Insurance Company	2,754,124,906	1,745,748,987	2,000,000	2,231,053	1,004,144,866	524,476,55
Mainsail Insurance Company	17,935,551	133,933	5,000,000	12,200,000	601,618	
Manufacturers Alliance Insurance Company	298,248,682	219,999,702	5,970,000	43,692,500	28,586,480	73,342,74
Many Insurance Company	17,851,657	50,000	3,500,000	14,950,000	(648,343)	
Mapfre Insurance Company	81,112,125	59,839,722	5,100,000	7,150,000	9,022,403	49,024,01
Markel American Insurance Company	1,957,758,794	1,390,422,836	5,000,100	186,542,362	375,793,496	486,229,13
Markel Global Reinsurance Company	6,377,019,098	4,394,091,300	5,000,000	1,063,588,270	914,339,528	1,478,482,39
Markel Insurance Company	5,384,978,005	2,722,660,220	4,200,000	1,586,071,667	1,072,046,118	820,797,23
Massachusetts Bay Insurance Company	81,278,635	99,652	5,000,000	44,000,000	32,178,983	
Maxum Casualty Insurance Company	23,273,552	3,761,271	3,500,000	8,700,000	7,312,281	
MBIA Insurance Corporation	210,204,506	63,702,678	17,759,349	1,055,941,259	(927,198,780)	8,226,32
Medical Mutual Ins Company of North Carolina	742,819,571	414,605,963	2,500,000	800,000	324,913,608	121,424,69
Medical Protective Company	5,612,187,822	2,030,774,013	4,800,000	69,721,700	3,506,892,109	368,851,13
Medicus Insurance Company	6,955,891	465,724	2,500,000	375,000	3,615,166	
MEDMARC Casualty Insurance Company	158,522,574	98,355,299	3,000,000	28,197,766	28,969,509	30,163,13
MemberSelect Insurance Company	634,975,962	477,905,570	5,000,000	5,700,000	146,370,392	232,347,23
MEMIC Casualty Company	188,599,717	140,526,693	3,000,000	46,183,951	(1,110,927)	51,851,475

Table 2 - Fire, Casualty and Multiple Line Companies - December 31, 2023

Name of Company	Admitted Assets	Liabilities	Capital Stock	Paid in and Contributed Surplus	Unassigned Funds (Surplus)	Net Premiums Written
Non-lowa Casualty Companies						
MEMIC Indemnity Company	625,735,672	441,988,469	3,000,000	126,000,000	54,747,203	167,802,708
Mendakota Insurance Company	23,156,246	13,558,876	3,000,000	4,535,373	2,061,997	
Mendota Insurance Company	128,656,820	104,846,976	2,442,452	30,064,304	(8,696,913)	72,124,123
Merastar Insurance Company	89,837,452	62,004,755	3,000,000	68,463,845	(43,631,148)	
Meridian Security Insurance Company	137,608,122	105,405,733	5,000,000	25,609,636	1,592,753	
Metromile Insurance Company	119,958,620	89,948,874	4,046,965	198,239,636	(172,276,855)	52,355,220
Metropolitan General Insurance Company	348,219,732	142,080,863	153,800,000	22,573,499	29,765,370	278,206,800
MGA Insurance Company, Inc.	352,763,948	254,499,693	12,000,000	93,575,158	(7,310,903)	365,490,23
MGIC Assurance Corporation	300,918,734	26,167,538	3,500,000	244,947,305	26,303,891	12,874,323
Miami Mutual Insurance Company	85,227,568	47,164,845			38,062,723	50,011,126
MIC General Insurance Corporation	58,567,514	24,699,697	5,000,000	17,000,000	11,867,817	
MIC Property and Casualty Insurance Corp	101,547,382	47,447,756	5,000,000	29,750,000	19,349,626	
Michigan Millers Mutual Insurance Company	332,315,747	223,848,309			108,467,437	139,960,148
MICO Insurance Company	124,883,960	89,772,012	2,252,000	21,126,000	11,733,949	21,835,485
Mid-American Fire & Casualty Co.	5,479,114	211,416	2,500,000	2,399,069	368,629	
Mid-Century Insurance Company	7,798,699,620	3,521,478,040	4,800,000	3,053,036,112	1,219,385,468	2,855,429,329
Mid-Continent Casualty Company	604,021,689	386,022,513	3,506,250	187,239,291	27,253,637	174,068,633
Middlesex Insurance Company	991,453,963	746,070,486	4,200,000	11,953,299	229,230,178	355,101,89
Midvale Indemnity Company	251,532,004	239,357,041	3,500,000	179,897,967	(171,223,004)	
Midwest Builders' Casualty Mutual Company	168,075,659	106,273,425			61,802,248	65,216,923
Midwest Employers Casualty Company	194,526,844	63,436,544	3,531,000	45,331,212	82,228,088	
Midwest Insurance Company	165,828,134	91,237,821	6,000,000	5,357,506	63,232,807	43,995,439
Midwestern Indemnity Company	11,699,443	310,547	3,500,000	6,656,163	1,232,733	
Milford Casualty Insurance Company	29,817,668	3,475,720	4,200,000	6,497,829	15,644,119	
Minnesota Lawyers Mutual Insurance Co	256,869,422	97,674,071			159,195,351	40,263,465
Mitaui Sumitama Ingurance Company of America	2 220 406 040	1 016 400 490	E 000 000	1 000 452 711	114 222 810	414 704 05
Mitsui Sumitomo Insurance Company of America Mitsui Sumitomo Insurance USA Inc.	2,228,186,019 171,908,105	1,016,409,489 127,457,333	5,000,000 5,000,000	1,092,453,711 27,000,000	114,322,819 12,450,772	414,794,054 51,849,257
MMIC Insurance, Inc.	729,852,537	453,341,853	2,500,000	7,158,210	266,852,473	227,669,434
Mobilitas General Insurance Company	180,726,786	154,820,620	3,000,000	15,500,000	7,406,166	
Monroe Guaranty Insurance Company	62,916,153	1,675,811	3,000,000	31,200,000	27,040,342	
Motorists Commercial Mutual Insurance Co	979,434,096	685,051,605	5,000,000	53,840,486	235,542,005	172,114,996
Motors Insurance Corporation	2,318,517,021	1,268,227,150	5,000,000	99,735,174	945,554,697	549,522,57
MTAW Insurance Company	8.943.950	374,933	3,500,000	4,992,390	76,627	
Munich Reinsurance America, Inc.	21,450,895,648	16,291,671,285	8,235,771	6,026,998,348	(876,009,756)	6,124,429,412
National American Insurance Company	410,609,697	303,496,343	5,000,000	32,700,000	69,413,354	176,706,272
National Builders Insurance Company	115,576,204	73,730,278	2,500,000	5,000,000	34,345,926	19,400,176
National Casualty Company	985,032,476	782,646,206	5,000,000	106,686,670	90,699,600	190,755,942
National Continental Insurance Company	149,243,464	49,130,808	6,429,075	29,542,156	64,141,425	20,901,894
National Farmers Union Prop & Cas Co	77,401,881	30,883,040	4,200,000	34,454,298	7,864,543	
National Fire Insurance Company of Hartford	83,279,606	64,981	5,000,000	47,200,000	31,014,625	
National General Assurance Company	46,549,522	28,533,978	2,500,000	13,500,000	2,015,544	
National General Insurance Company	80,477,358	53,058,146	4,500,000	2,044,039	20,875,173	
National General Insurance Online, Inc.	23.237.977	10,787,802	4,000,000	6,000,000	2,450,175	
National Indemnity Company	381,239,887,460	155,657,005,732	5,500,000	19,236,158,303	206,341,223,425	49,230,473,583
National Interstate Insurance Company	1,777,220,561	1,296,714,332	3,000,000	83,731,614	393,774,615	467,783,351
National Liability & Fire Insurance Company	5,020,630,930	3,129,604,619	5,000,000	95,822,263	1,790,204,048	1,245,085,187
National Mutual Insurance Company	119,133,055	72,792,123	3,000,000	93,022,203	46,340,932	56,679,276
National Public Finance Guarantee Corp	1,469,938,895	706,540,020	15,000,000	574,441,225	173,957,650	9,946,938
National Specialty Insurance Company	168,260,828	91,763,143	3,500,000	28,850,000	44,147,686	38,902,17
National Summit Insurance Company	183,460,693	122,344,194	4,200,000	28,232,969	28,683,530	66,472,237
National Surety Corporation	123,853,375	39,453,783	3,500,077	65,658,698	15,240,817	
National Trust Insurance Company	42,601,211	576,990	2,500,000	29,290,293	10,233,928	
National Union Fire Ins Co of Pittsburgh, PA	21,420,677,496	15,912,146,233	4,478,750	3,909,878,052	1,594,174,461	4,589,328,670
Nationwide Affinity Insurance Co of America	122,396,492	112,452,071	5,000,000	6,372,729	(1,428,308)	.,555,525,07
Nationwide Assurance Company	249,146,821	187,296,209	3,500,000	55,687,983	2,662,629	
Nationwide General Incurance Company	1 229 570 060	040 476 462	4 200 000	200 760 074	(6 550 267)	100 755 04
Nationwide General Insurance Company Nationwide Insurance Company of America	1,228,579,069	940,176,462 883,256,819	4,200,000	290,760,974	(6,558,367) 12,545,068	190,755,94 190,755,94
Nationwide Insurance Company of America Nationwide Mutual Insurance Company	1,138,193,279 50,182,865,004	31,216,621,708	3,500,010	238,891,382	18,966,243,296	17,931,058,65
Nationwide Property and Casualty Ins Co	468,053,231	431,700,561	4,200,000	24,000,000	8,152,670	
I roporty and Oddudity III3 OU	700,000,201	-101,700,001	7,200,000	۷,٥٥٥,٥٥٥	0,102,010	

Table 2 - Fire, Casualty and Multiple Line Companies - December 31, 2023

Name of Company	Admitted Assets	Liabilities	Capital Stock	Paid in and Contributed Surplus	Unassigned Funds (Surplus)	Net Premiums Written
Non-lowa Casualty Companies						
Novinctor Income Comment	0.077.500.700	4 020 400 004	5 000 000	740,000,054	4 004 400 400	0.400.074.47
Navigators Insurance Company Netherlands Insurance Company	6,877,590,728 26,383,491	4,939,128,684 3,591,554	5,000,000 3,600,000	712,038,851 14,247,212	1,221,423,193 4,944,725	2,126,071,17
New England Insurance Company	16,324,857	1,903,718	7,200,000	1,150,000	6,071,138	
New England Reinsurance Corporation	26,079,421	1,729,765	4,200,000	240,111,709	(219,962,053)	
New Hampshire Insurance Company	114,476,530	54,283,912	5,325,065	57,495,029	(2,627,476)	
New York Marine and General Ins Company	2,347,787,553	1,755,714,267	8,827,889	533,254,805	49,990,592	670,236,22
NGM Insurance Company	713,976,744	97,590,382	5,250,000	101,889,635	509,246,727	
NLC Mutual Insurance Company	499,603,824	257,399,112		20,334,865	221,869,847	49,410,03
NORCAL Insurance Company	1,577,461,124	1,044,500,605	2,617,920	248,811,876	281,530,724	226,876,49
NorGUARD Insurance Company	2,357,712,250	1,910,652,154	5,250,000	36,400,000	405,410,096	466,487,01
North Pointe Insurance Company	21,518,827	3,547,188	4,200,000	1,321,842	12,449,797	
North River Insurance Company	1,879,357,788	1,375,266,745	4,200,000	162,599,823	337,291,220	859,047,46
North Star Mutual Insurance Company	1,119,434,073	515,966,194			603,467,879	645,706,72
Northland Insurance Company	1,449,789,066	906,216,426	3,500,000	167,835,993	372,236,646	434,164,43
NorthStone Insurance Company	125,176,659	98,389,439	2,500,000	21,100,200	3,187,020	16,697,72
NOVA Casualty Company	101,533,622	2,819,135	4,200,000	82,917,091	11,597,396	
Nutmeg Insurance Company	526,479,821	217,542,414	4,200,000	58,011,061	246,726,346	90,498,29
Oak River Insurance Company	1,221,588,316	538,012,063	3,000,000	4,767,500	675,808,753	144,213,89
Oakwood Insurance Company	40,360,874	317,964	3,163,338	36,730,427	149,145	
OBI America Insurance Company	15,531,231	31,621	4,500,000	10,500,000	499,610	
OBI National Insurance Company	13,513,276	37,672	4,500,000	8,500,000	475,604	
Obsidian Insurance Company	74,236,621	36,355,813	3,591,990	23,408,012	10,880,806	4,494,65
Obsidian Pacific Insurance Company	35,057,478	2,903,449	4,200,000	19,588,772	8,365,257	2,482,07
Occidental Fire & Casualty Company of NC	450,299,730	206,274,253	2,600,000	119,464,146	121,961,331	132,997,09
Odyssey Reinsurance Company	15,504,935,292	10,528,370,141	7,512,617	1,315,306,835	3,653,745,699	4,665,181,04
Ohio Casualty Insurance Company	9,290,245,183	6,698,077,808	4,500,000	738,183,897	1,849,483,478	3,237,987,57
Ohio Farmers Insurance Company	3,598,259,569	826,277,599			2,771,981,970	495,469,11
Ohio Indemnity Company	223,574,401	157,584,690	3,000,746	8,199,503	54,789,462	135,879,12
Ohio Security Insurance Company Old Guard Insurance Company	29,943,614 593,540,120	13,780,672 338,975,290	3,500,430 2,500,000	3,099,570 31,870,941	9,562,942 220,193,889	 234,695,89
Old Republic General Insurance Corporation	2,473,086,877	1,785,611,247	4,200,000	216,883,687	466,391,943	380,787,21
Old Republic Insurance Company	4,334,336,176	2,926,606,880	3,800,004	103,869,422	1,300,059,870	655,346,68
Old Republic Security Assurance Company	708,880,925	492,853,642 99,141,191	5,000,000	176,127,819	34,899,464 69,379,439	(6,038,48
Old Republic Surety Company Old United Casualty Company	187,954,666 1,117,621,165	580,930,715	2,900,000 3,000,000	16,534,036 1,000,000	532,690,452	110,733,32 210,750,85
Omaha National Insurance Company	229,938,148	159,989,386	3,000,000	67,500,000	(551,238)	79,462,78
OnStar National Insurance Company	66,020,447	16,635,545	3,000,000	68,397,705	(22,012,803)	803,40
Openly Insurance Company	32,415,351	16,015,790	2,500,000	17,595,351	(3,695,790)	23,601,64
Owners Insurance Company	5,646,336,970	3,772,933,046	6,500,000	220,998,592	1,645,905,332	2,705,602,56
Pacific Employers Insurance Company	966,399,399	52,430,860	6,000,000	334,229,512	573,739,027	
Pacific Indemnity Company	16,140,952,276	11,507,455,287	5,535,000	520,019,566	4,107,942,423	5,159,759,40
Pacific Specialty Insurance Company	327,240,550	186,094,932	3,500,000	15,359,109	122,286,509	177,455,78
Pacific Star Insurance Company	19,454,932	9,865,563	3,000,000	5,500,000	1,089,369	9,317,23
Palomar Specialty Insurance Company Park National Insurance Company	1,088,299,662 20,999,461	649,035,515 1,464,968	5,000,000 5,000,000	233,589,014 41,100,525	200,675,133 (26,566,032)	409,791,32
			, ,			
Partner Reinsurance Company of the U.S.	7,663,500,476	5,481,837,466	4,800,000	1,384,171,686	792,691,324	2,210,705,75
PartnerRe America Insurance Company	333,782,127	279,608,085	3,000,000	13,065,713	38,108,329	18,678,44
Partners Mutual Insurance Company	57,493,524 27,411,632	42,712,287	4 000 000	4 500 000	14,781,237	17,635,05
Patriot General Insurance Company Peak Property and Casualty Ins Corporation	70,764,945	2,094,980 7,771,690	4,000,000 3,500,000	4,500,000 33,447,823	16,816,653 26,045,432	
Poorlogs Indomnity Insurance Co	405 949 999	04 474 470	3 500 000	4EE 400 700	4E GEO 700	
Peerless Indemnity Insurance Company	195,818,008	21,171,478	3,500,000	155,493,792	15,652,738	0 004 069 04
Peerless Insurance Company Pekin Insurance Company	22,238,039,310 315,272,032	16,727,244,455 204,350,927	8,848,635 2,012,500	2,066,113,364	3,435,832,856 108,908,605	8,094,968,94 126,266,42
Рекіп Insurance Company Pekin Select Insurance Company	8,053,207	204,350,927	1,000,000	7,000,000	26,451	120,200,42
Peninsula Indemnity Company	19,132,217	11,778,934	2,300,000	1,700,000	3,353,283	9,657,83
Peninsula Insurance Company	119,278,250	68,879,847	2,500,000	15,809,200	32,089,203	54,984,85
Penn Millers Insurance Company	108,900,571	59,147,364	5,000,000	30,000,000	14,753,207	
Penn-America Insurance Company	196,372,093	70,510,160	3,000,000	65,199,660	57,662,273	27,952,33
Pennsylvania Insurance Company	133,729,030	83,138,572	6,300,000	61,128,848	(16,838,390)	41,736,43
Pennsylvania Lumbermens Mutual Ins Co	680,791,373	486,462,008		9,733,956	184,595,410	253,914,40

Table 2 - Fire, Casualty and Multiple Line Companies - December 31, 2023

Name of Company	Admitted Assets	Liabilities	Capital Stock	Paid in and Contributed Surplus	Unassigned Funds (Surplus)	Net Premiums Written
Non-lowa Casualty Companies						
Pennsylvania Manufacturers' Assoc Ins Co	1,397,243,879	1,072,415,958	6,116,300	55,679,814	263,031,807	220,028,242
Pennsylvania Manufacturers Indemnity Company	311,518,279	223,008,836	4,600,000	60,103,139	23,806,304	73,342,747
Pennsylvania National Mutual Cas Ins Co	1,570,020,683	760,520,524			809,500,159	432,058,804
Permanent General Assurance Corporation	720,401,804	598,796,334	5,000,000	86,965,951	29,639,519	
Permanent General Assurance Corp of Ohio	189,455,622	143,565,400	3,000,000	41,277,103	1,613,119	
Petroleum Casualty Company	30,328,472	7,896,092	2,500,000	900,000	19,032,380	820,353
Philadelphia Indemnity Insurance Company	12,194,622,610	8,365,455,336	4,500,000	386,071,167	3,438,596,107	3,727,819,920
Phoenix Insurance Company	5,351,348,572	3,484,452,040	10,000,000	126,369,748	1,730,526,783	1,779,767,444
Pie Casualty Insurance Company	129,297,614	92,181,761	4,200,000	55,395,000	(22,479,147)	26,773,925
Pie Insurance Company	240,812,084	147,552,279	10,501,770	99,173,983	(16,415,948)	86,563,097
Pinnacle National Insurance Company	46,006,688	26,058,938	4,200,000	8,447,763	7,299,987	12,967,390
PinnaclePoint Insurance Company	184,092,255	148,355,479	2,500,000	24,000,000	9,236,776	21,835,485
Pioneer Specialty Insurance Company	177,728,937	130,983,078	3,056,311	1,476,003	42,213,544	42,308,507
Plateau Casualty Insurance Company	68,947,415	34,266,320	4,200,000	7,129,032	23,352,063	41,164,157
Platte River Insurance Company	166,861,756	114,315,997	4,800,000	30,739,907	17,005,852	11,510,471
Plymouth Rock Assurance Preferred Corp	222,420,582	185,148,824	3,000,000	26,309,332	7,962,426	46,793,685
Point Specialty Insurance Company	12,150,562	211,854	4,200,000	10,614,746	(2,876,038)	
Praetorian Insurance Company	508,677,459	375,066,921	8,500,000	133,283,618	(8,173,080)	187,936,585
Preferred Employers Insurance Company	104,712,779	52,089,230	3,500,000	7,500,000	41,623,548	
Preferred Professional Insurance Company	182,110,836	87,946,072	5,000,000	43,353,304	45,811,460	
Prescient National Insurance Company	121,608,084	50,678,626	2,500,000	4,350,000	64,079,458	27,939,181
Previsor Insurance Company	19,366,741	11,952,913	3,200,000	18,263,721	(14,049,892)	4,106,623
ProAssurance Indemnity Company, Inc.	2,163,284,178	1,600,087,374	12,034,574	493,399,995	57,762,235	393,264,763
ProAssurance Insurance Company of America	319,171,072	236,358,969	5,000,000	42,100,533	35,711,578	69,914,236
ProCentury Insurance Company	43,088,568	2,255,120	3,601,000	31,172,620	6,059,828	
Producers Agriculture Insurance Company	717,955,941	659,754,285	3,000,000	37,069,958	18,131,698	
Professionals Advocate Insurance Company	173,046,231	24,631,600	4,379,000	11,371,000	132,664,631	3,169,553
Progressive Advanced Insurance Company	1,269,863,802	724,636,818	3,000,000	262,425,602	279,801,382	862,101,473
Progressive Casualty Insurance Company Progressive Classic Insurance Company	19,161,228,590 1,017,880,064	14,473,236,823 732,879,655	3,000,000 3,008,000	1,506,185,840 27,273,779	3,178,805,927 254,718,630	13,812,724,360 845,677,002
Tregressive classic incarance company	1,011,000,001	. 02,0. 0,000	5,555,555	21,210,110	20 1,7 10,000	0.0,0,002
Progressive Commercial Casualty Company	8,968,639	65,784	3,000,000	4,200,000	1,702,855	
Progressive Direct Insurance Company	17,582,707,124	12,195,114,024	3,000,480	1,124,645,775	4,259,946,845	16,595,453,342
Progressive Max Insurance Company	1,308,057,314 4,170,861,627	887,177,896	3,604,824	42,166,521	375,108,073	1,293,152,209
Progressive Northern Insurance Company Progressive Northwestern Insurance Company	4,170,861,627	3,039,866,941 2,939,091,366	3,008,000 3,000,025	239,551,402 151,299,975	888,435,284 981,921,828	3,382,708,007 3,382,708,007
, ,						
Progressive Preferred Insurance Company	2,123,414,859	1,557,262,368	3,003,300	62,712,474	500,436,717	1,691,354,003
Progressive Specialty Insurance Company	2,440,983,890	1,776,703,295 668.639.326	3,500,000	244,116,535	416,664,060	1,973,246,337
Progressive Universal Insurance Company Property and Casualty Ins Co of Hartford	1,008,068,627 565,509,016	256,902,153	2,502,500 4,200,000	51,818,551 142,113,912	285,108,250 162,292,951	862,101,472 64,641,640
Property-Owners Insurance Company	493,502,281	210,349,986	1,500,000	3,520,000	278,132,295	196,884,004
D 0.1.11	40.004.700	00 707 404	0.000.000	40,000,004	(00.700.004)	
ProSelect Insurance Company Protective Insurance Company	48,604,739 1,278,397,352	32,797,101 928,911,501	3,000,000 7,650,000	49,600,661 45,426,678	(36,793,024) 296,409,173	521,856,298
Protective Insurance Company Protective Property & Casualty Insurance Co	443.019.711	228,784,458	4,000,000	81,942,999	128,292,254	88,750,326
Providence Washington Insurance Company	13.215.172	261,207	5,021,200	8,007,843	(75,078)	
QBE Insurance Corporation	3,905,322,643	3,126,557,990	4,887,500	924,331,668	(150,454,515)	1,616,254,627
QBE Reinsurance Corporation	1,235,968,100	364,743,144	30,000,000	953,380,036	(112,155,080)	187,936,585
QPIC Insurance Company	7,752,194	104,190	3,300,000	4,450,000	(101,996)	167,930,363
R.V.I. America Insurance Company	109,646,027	22,414,050	2,772,000	50,208,022	34,251,955	3,998,101
Radnor Specialty Insurance Company	84,084,467	15,141,546	4,200,000	54,500,000	10,242,922	5,555,028
Redwood Fire and Casualty Insurance Company	2,869,470,628	1,434,385,764	3,750,000	2,921,500	1,428,413,364	369,332,408
Regent Insurance Company	54,304,065	31,353,916	4,000,000	1,100,000	17,850,150	
Renaissance Reinsurance U.S. Inc.	5,236,534,040	4,192,523,652	5,000,000	389,237,485	649,772,903	1,091,496,602
Republic Fire and Casualty Insurance Company	15,379,738	2,559,712	4,200,000	7,000,000	1,620,026	
Republic Indemnity Company of America	157,506,138	20,223,410	3,500,000	36,848,453	96,934,276	
Republic Indemnity Company of California	34,959,012	8,388,593	3,525,000	11,395,000	11,650,418	
Repwest Insurance Company	426,636,746	84,611,089	3,300,000	70,607,419	268,118,239	76,098,658
Response Insurance Company	29,029,088	210,892	5,000,000	71,483,242	(47,665,046)	
Response Worldwide Direct Auto Insurance Co	12,224,004	3,600	2,625,000	44,140,164	(34,544,760)	
Response Worldwide Insurance Company	15,801,674	18,240	3,000,000	42,344,057	(29,560,623)	
RLI Insurance Company	3,146,510,713	1,626,375,321	10,000,375	242,451,084	1,267,683,933	773,656,108

Table 2 - Fire, Casualty and Multiple Line Companies - December 31, 2023

Name of Company	Admitted Assets	Liabilities	Capital Stock	Paid in and Contributed Surplus	Unassigned Funds (Surplus)	Net Premiums Written
Non-lowa Casualty Companies						
Rochdale Insurance Company	28,266,153	2,083,266	4,000,000	19,617,004	2,565,883	
Roche Surety and Casualty Company, Inc.	30,240,220	19,171,847	2,500,000	1,010,046	7,558,327	2,691,891
Rock Ridge Insurance Company	116,742,667	93,365,689	4,500,000	15,104,445	3,772,533	(544,500)
Rockford Mutual Insurance Company	107,294,729	71,574,204			35,720,525	81,043,679
Rockwood Casualty Insurance Company	335,808,581	214,795,385	3,845,000	5,479,500	111,688,696	103,572,172
Root Insurance Company	444,262,416	384,140,915	4,500,000	709,330,379	(653,708,879)	116,285,894
Root Property & Casualty Insurance Company	103,504,732	82,264,158	4,200,000	158,207,611	(141,167,037)	29,071,474
RSUI Indemnity Company	4,142,331,010	2,318,465,130	4,800,000	665,816,004	1,153,249,876	(534,606,287)
Rural Community Insurance Company	3,253,598,478	3,078,019,249	3,000,000	168,029,758	4,549,471	42 044 740
Rural Trust Insurance Company	42,468,592	30,782,295	2,500,000	7,248,963	1,937,334	13,214,710
SAFECO Insurance Company of America	7,256,669,930	5,012,606,450	5,000,000	733,869,024	1,505,194,456	2,428,490,695
SAFECO Insurance Company of Illinois	179,473,962	4,717,670	2,500,000	85,428,035	86,828,257	1
SAFECO Insurance Company of Indiana	17,368,943	76,907	3,300,000	26,365,185	(12,373,149)	
Safeco National Insurance Company	7,352,621	315,187	2,500,000	3,225,705	1,311,729	
SafePort Insurance Company	156,935,549	78,049,778	3,000,000	62,938,360	12,947,411	18,189,875
Safety First Insurance Company	111,140,060	40,646,048	3,000,000	57,000,000	10,494,012	13,424,102
Safety National Casualty Corporation	13,462,217,565	9,358,563,897	30,000,000	401,649,399	3,672,004,269	1,548,161,829
Safeway Insurance Company	760,041,619	317,659,877	3,000,000	3,000,000	436,381,742	259,389,179
Sagamore Insurance Company	224,515,990	61,092,921	7,500,000	24,559,612	131,363,457	19,073,175
Samsung Fire & Marine Ins Co., Ltd. (USB)	168,406,911	70,949,076			97,457,834	20,175,792
Scor Reinsurance Company	5,888,496,989	4,451,826,352	5,000,000	1,430,597,757	1,072,880	1,516,233,297
Scottsdale Indemnity Company	68,489,467	31,029,597	3,500,040	22,365,344	11,594,486	
SECURA Insurance Company	1,820,405,985	1,242,600,020	3,000,000	1,175,000	573,630,965	924,434,187
SECURA Supreme Insurance Company	206,885,678	129,987,172	6,000,000	11,960,000	58,938,506	102,714,897
Securian Casualty Company	644,417,933	430,588,905	3,000,000	60,989,586	149,839,442	404,295,115
Security First Insurance Company	211,100,654	134,132,049	5,000,000	136,458,482	(64,489,877)	128,639,657
Security National Insurance Company	1,120,685,862	834,351,072	4,000,000	224,495,310	57,839,481	382,690,007
Select Insurance Company	81,143,633	64,051	3,000,000	26,305,239	51,774,343	
Selective Insurance Company of America Selective Insurance Co of South Carolina	3,715,312,415 1,012,506,404	2,776,547,237 776,953,993	4,400,000 5,000,000	160,813,867 29,231,209	773,551,311 201,321,203	1,323,050,274 372,107,889
Colordina Incomerce Constitute Constitute	000 000 000	000 000 404	2 050 000	22 025 022	455.070.000	000 447 047
Selective Insurance Co of the Southeast Seneca Insurance Company, Inc.	802,892,992 523,269,235	620,238,101 358,963,971	3,650,000 4,800,000	23,925,682 26,275,566	155,079,209 133,229,698	289,417,247
Sentinel Insurance Company, Ltd.	356,537,248	92,591,229	4,200,000	15,787,500	243,958,519	38,784,980
Sentruity Casualty Company	563,770,727	472,330,390	4,100,000	23,532,501	63,807,836	52,645,523
Sentry Casualty Company	429,011,804	356,175,571	4,700,000	31,415,641	36,720,591	88,775,473
Sentry Insurance Company	12,386,622,817	4,435,896,944	10,000,000	28,900,111	7,911,825,762	1,917,550,223
Sentry Select Insurance Company	1,056,848,326	823,611,522	5,000,000	26,850,000	201,386,805	355,101,893
Sequoia Insurance Company	53,566,530	3,696,194	4,200,000	75,100,129	(29,429,793)	
Service American Indemnity Company	232,143,949	200,439,015	5,040,000	31,640,826	(4,975,892)	16,998,873
Service Lloyds Insurance Company	429,402,269	262,870,420	4,200,000	23,500,000	138,831,849	149,955,311
SFM Mutual Insurance Company	957,222,910	627,060,962			330,161,948	243,547,290
SFM Safe Insurance Company	12,500,652	6,833,685	1,000,000	4,000,000	666,967	
SFM Select Insurance Company	9,399,427	5,590,385	1,000,000	1,614,008	1,195,034	
Shelter General Insurance Company Shelter Mutual Insurance Company	168,000,910 4,152,083,803	102,346,424 1,988,739,739	1,250,000	76,500,000	(12,095,516) 2,163,344,063	78,485,197 2,302,972,840
, ,			,			
Shelter Reinsurance Company	648,773,321	191,735,763	15,000,000	70,000,000	372,037,559	162,965,530
Silver Oak Casualty, Inc. SiriusPoint America Insurance Company	192,821,771 2,499,762,360	122,928,009 1,872,888,556	5,000,000 5,000,000	37,800,000 554,465,844	27,093,762 67,407,960	39,365,343 1,107,919,371
Society Insurance, a mutual company	554,859,722	375,581,724	3,000,000	334,403,044	179,277,998	253,320,924
Sompo America Fire & Marine Insurance Co	48,197,281	27,012,293	5,000,000	14,947,291	1,237,696	
Sompo America Insurance Company	741,874,072	195,638,990	13,742,750	325,017,772	207,474,560	
Southern General Insurance Company	46,319,487	33,404,124	2,633,312	27,880,342	(17,598,291)	36,972,793
Southern Insurance Company	37,502,345	5,088,204	4,200,000	23,350,000	4,864,141	(1,015,227)
Southwest Marine and General Insurance Co	313,848,328	237,496,840	3,500,000	55,857,248	16,994,240	41,889,764
SPARTA Insurance Company	71,710,111	57,957,624	4,500,000	281,444,389	(272,191,902)	821,789
Specialty Risk of America	25,354,171	17,179,756	1,200,000	6,200,000	774,415	10,200,016
Spinnaker Insurance Company	499,061,002	308,095,798	4,200,000	96,000,187	90,765,017	13,710,354
St. Paul Fire and Marine Insurance Company	24,770,810,624	17,862,359,229	20,000,000	3,238,382,533	3,650,068,862	8,858,785,932
St. Paul Maraya Insurance Company	96,043,156	73,616,366	4,200,000	11,000,000	7,226,789	35,587,349
St. Paul Mercury Insurance Company	392,908,767	280,392,063	4,230,000	99,230,274	9,056,430	142,349,395

Table 2 - Fire, Casualty and Multiple Line Companies - December 31, 2023

Name of Company	Admitted Assets	Liabilities	Capital Stock	Paid in and Contributed Surplus	Unassigned Funds (Surplus)	Net Premiums Written
Non-lowa Casualty Companies						
St. Paul Protective Insurance Company	647,224,343	426,799,485	4,200,000	201,201,337	15,023,521	206,506,94
Standard Fire Insurance Company	5,002,220,455	3,592,969,857	5,000,000	623,472,070	780,778,528	1,722,428,34
Standard Guaranty Insurance Company	436,232,816	265,052,699	3,547,500	33,339,575	134,293,042	272,660,39
Standard Property and Casualty Insurance Co	7,671,563	278,830	1,000,000	13,144	6,379,589	40.007.70
Star Casualty Insurance Company	59,459,734	50,414,532	1,005,000	1,407,325	6,632,877	18,607,70
Star Insurance Company	2,246,039,120	1,608,519,543	5,040,000	392,153,691	240,325,886	739,909,48
Starr Indemnity & Liability Company	9,187,855,535	5,876,998,519	5,000,000	2,006,660,366	1,299,196,650	2,761,397,53
Starr Specialty Insurance Company	126,875,123	80,624,387	5,000,000	36,100,000	5,150,736	
StarStone National Insurance Company	1,476,729,793	977,796,503	4,200,000	509,242,333	(14,509,043)	1,273,419,16
State Automobile Mutual Insurance Co	813,715,714	285,137,196	5,000,000	75,000,000	448,578,518	
State Farm Classic Insurance Company	13,927,766	1,125,849	4,000,000	29,000,000	(20,198,083)	856,81
State Farm Fire and Casualty Company	54,817,312,019	31,845,490,746	10,000,000	3,060,786,638	19,901,034,635	23,597,484,76
State Farm General Insurance Company	7,060,131,191	5,717,902,545	10,000,000	687,500,000	644,728,645	2,786,794,34
State Farm Mutual Automobile Ins Co	220,788,078,184	86,036,223,003			134,751,855,181	60,807,431,7
State National Insurance Company, Inc.	1,298,216,263	724,551,522	3,500,000	276,645,992	293,518,749	77,804,34
State Volunteer Mutual Insurance Company	1,473,577,157	652,501,607			821,075,550	128,979,17
Stillwater Insurance Company	641,734,767	421,044,795	3,250,000	124,493,824	92,946,148	403,518,7
Stillwater Property and Casualty Ins Company	177,345,889	57,889,745	3,465,564	2,384,436	113,606,145	4,499,10
Stonetrust Commercial Insurance Company	253,554,239	104,030,702	2,500,000	32,500,000	114,523,537	52,428,8
Stonewood Insurance Company	384,117,143	302,175,602	4,200,000	49,800,000	27,941,541	97,146,18
	40.740.005	0.074.000	0.500.000	04 000 445	(0.040.450)	
Stonington Insurance Company	18,742,925	2,274,936	3,500,000	21,208,445	(8,240,456)	
Stratford Insurance Company SU Insurance Company	1,390,482,912 33,762,782	1,309,351,973 18,482,440	4,200,000 5,000,000	12,100,000 2,183,925	64,830,939 8,096,417	1,8 25,310,6
SummitPoint Insurance Company	106,196,897	71,871,171	2,500,000	24,000,000	7,825,726	21,835,4
Sun Surety Insurance Company	26,101,755	13,797,318	2,500,225	1,071,450	8,732,762	3,837,1
, , ,		, ,	, ,	, ,	, ,	
Sunz Insurance Company	775,045,520	593,739,167	3,000,000	117,589,493	60,716,860	147,608,1
SureTec Insurance Company	690,525,942	547,048,788	5,000,000	10,000,000	128,477,154	249,968,7
Sutton National Insurance Company Swiss Re Corporate Solutions America Ins Corp	140,393,689 3,221,218,304	91,139,283 2,014,817,590	4,500,000 4,800,000	46,050,000 1,021,471,505	(1,295,594) 180,129,209	28,716,9 1,068,800,4
Swiss Re Corporate Solutuions Elite Ins Corp	469,389,769	371,827,280	3,500,000	86,500,000	7,562,489	243,15
Swiss Re Corp Solutions Premier Ins Corp	77,920,571	9,792,259	4,200,000	3,825,000	60,103,311	0.400.405.0
Swiss Reinsurance America Corporation	18,148,080,370	14,394,123,850	10,432,000	2,429,130,611	1,314,393,909	2,468,495,2
Syncora Guarantee Inc. T.H.E. Insurance Company	391,664,755 71.858.979	84,895,845 16,715,279	215,000,000 4,500,888	38,862,500	91,768,910 11,780,312	645,5
FDC National Assurance Company	501,510,754	330,786,457	7,500,000	13,750,000	149,474,297	39,328,5
	,,,,,,		,,	,,	, , ,	,-
Teachers Insurance Company	382,400,246	240,260,033	3,000,000	68,371,022	70,769,191	222,283,94
Technology Insurance Company, Inc.	6,775,126,853	5,298,421,393	4,500,000	1,147,092,631	325,112,829	1,860,374,4
Fesla Insurance Company	41,260,007	1,209,350	4,250,000	62,500,386	(26,699,729)	04.704.0
Fesla Property & Casualty, Inc. FIG Insurance Company	87,525,655 1,551,276,511	63,109,945 1,128,650,016	5,640,000 4,387,448	38,547,919 1,791,631,185	(19,772,209) (1,373,392,138)	81,704,0 (450,9
10 modrance company	1,001,270,011	1,120,030,010	4,007,440	1,731,001,100	(1,070,002,100)	(400,5
NUS Insurance Company	71,222,536	4,835,860	5,000,000	4,900,000	56,486,676	
Toa Reinsurance Company of America	2,275,974,208	1,679,918,019	4,000,000	266,352,611	325,703,578	444,025,5
Toggle Insurance Company	91,546,760	16,782,816	5,000,000	13,500,000	56,263,943	
Tokio Marine America Insurance Company	1,430,444,575	936,591,727	5,000,100	185,609,648	303,243,100	326,397,1 55,682,1
opa Insurance Company	204,295,894	158,583,888	5,000,000	61,639,733	(20,927,727)	55,082,1
oyota Motor Insurance Company	876,631,231	477,666,242	3,000,000	54,690,000	341,274,989	140,606,9
raders Insurance Company	134,965,890	87,803,837	1,205,000	5,706,011	40,251,041	99,707,0
Frans Pacific Insurance Company	74,347,024	13,211,169	5,000,000	22,000,000	34,135,856	9
ransatlantic Reinsurance Company	12,096,076,610	7,378,668,554	6,041,655	1,133,965,415	3,577,400,987	(2,108,364,1
ransGuard Ins Company of America, Inc.	665,750,213	414,882,089	5,000,000	139,077,500	106,790,624	308,941,1
ransportation Insurance Company	71,433,261	56,304	4,200,000	65,200,000	1,976,957	_
Fransverse Insurance Company	147,904,856	110,484,279	4,200,000	30,746,452	2,474,125	24,727,9
FravCo Insurance Company	282,625,086	217,442,786	6,000,000	39,000,000	20,182,300	96,085,5
FravCo Personal Insurance Company	160,439,955	97,966,962	6,300,000	52,332,417	3,840,576	49,822,1
Fravelers Casualty and Surety Company	22,327,643,925	14,185,706,553	25,000,000	2,660,159,287	5,456,778,086	7,245,595,1
Travelers Casualty and Surety Co of America	5,747,936,058	3,429,701,342	6,480,000	433,803,760	1,877,950,956	2,303,552,0
Fravelers Casualty and Surety Co of America	263,044,160	203,625,898	3,500,000	19,812,365	36,105,896	2,303,552,0
Fravelers Casualty Company of Connecticut	419,038,786	326,643,319	6,000,000	36,135,855	50,259,612	167,260,0
Fravelers Casualty Insurance Co of America	2,435,772,978	1,902,558,467	6,000,000	125,632,050	401,582,461	971,534,0
Travelers Commercial Casualty Company	419,568,304	327,348,942	4,500,000	45,262,270	42,457,092	167,260,0

Table 2 - Fire, Casualty and Multiple Line Companies - December 31, 2023

lame of Company	Admitted Assets	Liabilities	Capital Stock	Paid in and Contributed Surplus	Unassigned Funds (Surplus)	Net Premiums Written
Non-lowa Casualty Companies						
Travelers Commercial Insurance Company	453,901,466	350,542,037	6,000,000	36,157,638	61,201,791	167,260,07
Travelers Constitution State Ins Company	260,715,337	201,417,447	3,500,000	16,812,294	38,985,596	103,203,02
Travelers Home & Marine Insurance Company	384,224,916	278,469,017	5,000,000	77,500,000	23,255,899	96,085,5
Travelers Indemnity Company	28,426,398,791	20,998,066,800	10,790,700	4,234,154,921	3,183,386,370	8,969,318,7
Fravelers Indemnity Company of America	818,865,114	634,921,785	5,250,000	47,400,000	131,293,329	274,022,5
Fravelers Indemnity Company of Connecticut	1,360,355,158	1,030,895,392	5,000,000	4,862,470	319,597,295	487,546,6
Fravelers Personal Insurance Company	523,831,318	457,474,596	3,500,000	36,859,553	25,997,170	96,085,5
Travelers Personal Security Insurance Co	262,832,901	200,074,063	3,500,000	38,366,715	20,892,123	96,085,5
ravelers Property Casualty Co of America	1,038,376,166	561,463,056	5,040,000	378,052,652	93,820,459	128,115,8
Fravelers Property Casualty Insurance Co	365,093,531	282,624,562	3,000,000	35,605,931	43,863,038	106,761,7
Frenwick America Reinsurance Corporation	33,331,478	18,393,981	25,000,000	316,997,100	(327,059,603)	-
Friangle Insurance Company, Inc.	234,829,826	152,689,906	17,028,945	34,000,000	31,110,975	124,402,5
Frinity Universal Insurance Company	5,211,304,544	3,780,217,069	3,250,000	1,557,770,493	(129,933,018)	3,538,087,1
Frisura Insurance Company	393,214,957	203,504,370	4,200,000	218,123,947	(32,613,360)	32,747,5
Friton Insurance Company	730,895,170	551,075,763	3,400,000	425,000	175,994,407	201,652,4
Friumnhe Casualty Company	113,799,690	87.407.451	3,000,000	6,500,000	16,892,239	13,365,2
FRM Specialty Incurance Company		- , - , -				
FRM Specialty Insurance Company	53,153,304	36,844,297	4,200,000	10,870,000	1,239,007	4,121,3
Fruntaged Insurance Company	306,940,056	156,317,099	4,000,000	34,547,544	112,075,413	64,641,6
Frustgard Insurance Company Fwin City Fire Insurance Company	85,333,402 745,727,470	2,137,685 461,024,165	2,500,000 4,200,000	4,657,724 43,562,074	76,037,993 236,941,231	- 193,924,9
, , ,		, ,				
yptap Insurance Company	392,951,508	300,492,613	2,500,000	157,148,092	(67,189,197)	232,318,3
J.S. Specialty Insurance Company	2,482,008,062	1,857,134,250	4,200,000	190,085,811	430,588,001	799,220,9
J.S. Underwriters Insurance Company	195,261,954	45,567,092	4,200,000	14,000,000	131,494,862	25,024,5
Inited Casualty and Surety Insurance Company	49,912,908	28,047,172	2,600,000	17,364,311	1,901,425	15,519,0
Jnited Financial Casualty Company	10,702,120,949	8,613,482,760	3,008,000	336,373,432	1,749,256,757	6,436,651,3
Inited Guaranty Residential Ins Co of NC	14,100,151	2,388,883	2,500,000	375,000	8,836,268	-
Jnited States Fidelity and Guaranty Company	3,951,196,848	3,104,350,871	35,214,075	236,805,261	574,826,641	1,569,401,
Jnited States Fire Insurance Company	7,218,664,454	4,936,790,383	18,780,000	1,502,074,940	761,019,131	2,967,618,5
Jnited States Liability Insurance Company	2,065,980,191	637,282,456	4,100,000	33,865,582	1,390,732,153	375,596,4
Jnited Wisconsin Insurance Company	210,401,153	81,821,698	3,000,000	40,820,098	84,759,357	
Unitrin Auto and Home Insurance Company	49,726,232	14,256,613	4,225,000	23,201,887	8,042,732	_
Jnitrin Direct Insurance Company	9,724,798	1,677,334	2,500,000	17,305,401	(11,757,937)	_
Jnitrin Preferred Insurance Company	14,559,430	5,246,207	3,900,000	2,526,285	2,886,938	_
Jnitrin Safeguard Insurance Company	36,406,828	26,761,952	3,000,000	6,721,267	(76,391)	_
Jniversal Fire & Casualty Insurance Company	106,202,996	46,935,967	4,200,000	49,406,884	5,660,145	35,581,8
	4 004 000 000	4 540 007 070	0.000.000	540,450,004	(405,000,000)	4 040 004 5
Jniversal Property & Casualty Insurance Co	1,864,600,622	1,513,667,676	3,000,000	543,156,834	(195,223,888)	1,312,664,5
Jniversal Surety Company	305,377,625	45,352,621	3,679,600	4 000 000	256,345,404	3,853,7
Jniversal Surety of America	10,102,621	29,954	4,200,000	1,000,000	4,872,667	-
Jniversal Underwriters Insurance Company Jniversal Underwriters of Texas Insurance Co	337,077,584 11,080,934	(16,481,034) 27,735	14,960,700 4,500,000	310,872,945 3,900,000	27,724,973 2,653,199	-
	, ,		1,202,000	2,223,232	_,,	
JSAA Casualty Insurance Company	15,484,928,432	9,507,460,490	4,700,000	79,906,963	5,892,860,979	10,027,552,8
JSAA General Indemnity Company	8,600,547,736	5,855,233,769	4,500,000	1,198,375,097	1,542,438,870	6,415,360,6
JSPlate Glass Insurance Company	54,967,206	8,069,618	2,500,000	300,000	44,097,588	8,488,4
Utica Mutual Insurance Company	3,813,481,110	2,338,784,384	(17,993)		1,474,714,718	1,310,394,7
/alley Forge Insurance Company	54,992,071	47,278	4,200,000	32,810,097	17,934,696	-
/anliner Insurance Company	722,678,896	493,761,089	3,000,000	4,089,931	221,827,876	173,748,
/antage Risk Assurance Company	218,869,818	121,508,095	3,000,000	106,096,780	(11,735,057)	108,629,9
/antapro Specialty Insurance Company	71,851,086	48,512,499	4,210,524	18,789,476	338,588	-
erlan Fire Insurance Company	25,942,910	25,938	5,000,000	500,000	20,416,972	-
/ictoria Fire & Casualty Company	44,416,408	675,495	4,208,327	37,156,590	2,375,996	-
/igilant Insurance Company	503,053,448	122,205,690	4,500,000	25,168,845	351,178,913	-
/iking Insurance Company of Wisconsin	598,864,372	393,692,028	3,000,000	179,336,765	22,835,579	177,550,9
/irginia Surety Company, Inc.	1,842,658,934	1,482,411,898	5,000,000	182,156,569	173,090,467	606,155,7
Varner Insurance Company	18,590,843	290,018	3,000,000	30,013,466	(14,712,641)	
Vatford Insurance Company	44,479,702	19,910,340	4,500,000	29,242,725	(9,173,363)	1,993,
	35,872,578	3,226,750	10,900,000	14,900,000	6,845,828	-
Valleau Business Incurance Company	32 0/7 2/8	3.440.730	10,900,000	14,900,000	0,040,828	
			4 500 000	E4 400 004	04 040 700	
Vausau Underwriters Insurance Company	122,617,803	45,068,736	4,500,000	51,102,304	21,946,763	
Wausau Business Insurance Company Wausau Underwriters Insurance Company WCF National Insurance Company WCF Select Insurance Company			4,500,000 3,300,000 3,500,000	51,102,304 205,350,000 13,005,856	21,946,763 20,325,106 11,941,154	- - -

Table 2 - Fire, Casualty and Multiple Line Companies - December 31, 2023

Name of Company	Admitted Assets	Liabilities	Capital Stock	Paid in and Contributed Surplus	Unassigned Funds (Surplus)	Net Premiums Written
Non-lowa Casualty Companies						
Wellfleet New York Insurance Company	178,293,820	147,473,512	3,001,981	64,900,003	(37,081,676)	42,364,485
Wesco Insurance Company	2,227,056,326	1,627,612,416	5,000,000	615,077,660	(20,633,750)	701,598,351
West American Insurance Company	55,477,323	3,954,738	3,100,000	13,446,873	34,975,712	
West Bend Mutual Insurance Company	4,296,289,137	2,822,880,532			1,473,408,605	1,998,533,096
West River Insurance Company	25,275,860	5,464,883	1,165,000	2,500,000	16,145,977	3,471,575
Westchester Fire Insurance Company	258,365,404	204,011,618	5,000,100	40,959,563	8,394,123	
Western National Assurance Company	169,161,039	121,901,533	3,000,000	· · ·	44,259,506	42,308,507
Western National Mutual Insurance Company	2,027,670,594	1,147,663,454			880,007,139	685,397,813
Western Surety Company	2,126,616,005	653,365,853	4,000,000	286,896,195	1,182,353,957	476,805,807
Westfield Champion Insurance Company	8,505,912	84,462	3,000,000	4,500,000	921,450	
Westfield Insurance Company	3,331,213,510	2,124,194,469	8,220,000	67,267,015	1,131,532,026	1,408,175,378
Westfield National Insurance Company	853,672,116	495,139,357	3,000,000	3,000,000	352,532,759	339,005,183
Westfield Premier Insurance Company	8,415,094	52,043	3,000,000	4,500,000	863,051	
Westfield Select Insurance Company	28,380,409	48,350	5,000,000	22,500,000	832,059	
Westfield Superior Insurance Company	8,557,587	88,197	3,000,000	4,500,000	969,390	
Westfield Touchstone Insurance Company	8,384,605	37,600	3,000,000	4,500,000	847,005	
WestGUARD Insurance Company	1,358,592,895	236,590,164	4,200,000	415,978,291	701,824,440	51,831,891
Westport Insurance Corporation	1,050,574,101	893,079,361	6,345,000	99,481,815	51,667,925	(1,166,867,938)
White Pine Insurance Company	42,281,566	34,787,747	4,500,000	57,547,938	(54,554,119)	27,642,495
Williamsburg National Insurance Company	20,613,505	1,388,835	3,000,000	14,989,655	1,235,015	
Wilshire Insurance Company	458,744,668	315,761,670	4,200,000	34,931,424	103,851,574	228,588,763
Work First Casualty Company	112,759,462	62,242,336	3,056,820	9,179,146	38,281,160	30,241,185
Wright National Flood Insurance Company	53,147,466	14,037,047	3,500,000	11,983,176	23,627,243	21,175
XL Insurance America, Inc.	608,329,980	456,552,532	5,000,000	133,193,818	13,583,630	
XL Insurance Company of New York, Inc.	41,384,036	1,304,070	6,000,000	39,087,133	(5,007,167)	
XL Reinsurance America Inc.	2,720,571,417	1,822,633,753	5,000,000	3,337,164,553	(2,444,226,889)	607,264,930
XL Specialty Insurance Company	3,789,994,263	3,055,129,415	5,812,500	609,192,647	119,859,701	807,323,646
XLNT Insurance Company	8,154,761	20,749	3,250,000	4,727,430	156,582	
YCI, Inc.	7,381,945	272,958	3,000,000	20,614,195	(16,505,210)	
Yosemite Insurance Company	442,828,408	270,137,178	5,000,000	122,500,000	45,191,231	1,505,008
Zale Indemnity Company	14,071,044	1,517,489	3,000,000	3,508,167	6,045,388	1,842,831
Zenith Insurance Company	1,937,016,124	1,202,890,403	4,200,000	318,910,645	411,015,076	734,332,981
ZNAT Insurance Company	47,153,402	26,229,623	3,120,000	1,175,000	16,628,779	14,986,387
ZPIC Insurance Company	7,777,202	120,322	3,300,000	4,850,000	(493,120)	
Zurich American Insurance Company	30,727,812,410	24,649,204,804	5,000,000	4,393,771,330	1,679,836,276	5,804,337,573
Zurich American Insurance Co of Illinois	53,520,731	19,338,350	5,000,000	28,295,295	887,086	
Total Non-lowa Casualty Companies	2,440,043,231,155	1,403,669,382,060	4,794,269,642	260,250,271,069	771,329,308,176	672,444,316,136
Total Casualty Companies	2,472,903,646,229	1,423,384,646,695	5,179,939,656	263,204,266,139	781,134,793,533	682,888,212,876




Table 3 - Fire, Casualty and Multiple Line Companies - Direct Premiums Written by Classification - Iowa Business - 2023

Name of Company	Fire	Allied Lines	Farm Owners	Home Owners	Commercial	Ocean Marine	Inland Marine	Financial Guaranty	Medical Malpractice	Earthquake
Iowa Casualty Companies										
Acadia Insurance Company	14,123	5,219	115,791		3,188,018		2,155			
Addison Insurance Company	1,229,603	2,242,172			650,446		728,345			1,732
Agri General Insurance Company Allied Property and Casualty Ins Co		64,767,260		41,469,419	109,900		495,093			78,387
AMCO Insurance Company	1,116,449	3,389,215		30,811,175	8,234,925		1,787,813			150,964
ARAG Insurance Company										
Berkley Assurance Company										
Berkley Casualty Company Berkley National Insurance Company	21,775	441,209			3,253,524		88,089 1,458,219			
Berkley Prestige Insurance Company										
Berkley Regional Insurance Company BHHC Special Risks Insurance Company	88,937 	63,849			1,384,347					
BITCO General Insurance Corporation	50,661	63,961			2,152,489		903,943			1,011
BITCO National Insurance Company					612,945		368,209			
Carolina Casualty Insurance Company							5,321			
Chiron Insurance Company										
Clermont Insurance Company Continental Western Insurance Company		3,485	 536		3,763,960		 12,474			
CUMIS Insurance Society, Inc.		848			538,541		24,874			
CUMIS Specialty Insurance Company, Inc.		62,728								
Depositors Insurance Company	20,388	(24,667)		55,603,846	1,707,516		833,480			78,751
EMC Property & Casualty Company	5,530,185	10,626,173			205,165					125,976
EMC Reinsurance Company EMCASCO Insurance Company	4,102,252	6,509,431			 1,184,597					85,517
Employers Mutual Casualty Company	19,225,098	31,755,956			2,632,354		6,883,494			353,030
Farm Bureau Property & Casualty Ins Co			144,885,352	95,797,920	17,772,256		3,245,742			
Farmers Mutual Hail Ins Co of Iowa	7,081,401	221,968,855		257,334			71,784			5,790
Fidelity and Guaranty Insurance Co	5,288	15,962			883,524		610			
FMH Ag Risk Insurance Company Great Plains Casualty, Inc.		15,853,671					2,998			
Grinnell Compass, Inc.							13,520			
Grinnell Mutual Reinsurance Company	236,191	4,024,547		51,069	23,311,264		5,454,853			19,168
Grinnell Select Insurance Company							39,862			
GuideOne America Insurance Company					62,676					
GuideOne Elite Insurance Company		73			533,931					
GuideOne Insurance Company	7,555 11,286	42,206 54,636			3,823,082		1,140			
GuideOne National Insurance Company GuideOne Property & Casualty Ins Co	11,200	54,636								
GuideOne Specialty Insurance Company					196,798					
Illinois EMCASCO Insurance Company										
IMT Insurance Company	2,849,026	4,307,888		19,662,927			2,647,723			
Intrepid Casualty Company Intrepid Insurance Company					655.862					
Intrepid Insurance Company					055,802					
Iowa Medical Mutual Insurance Company									4,113,154	
Key Risk Insurance Company										
Merchants Bonding Company (Mutual)										
Merchants National Bonding, Inc. MFS Mutual Insurance Company	 386,796		285,562	1,320,963						
Midwest Family Advantage Insurance Co			200,002							
Midwest Family Mutual Insurance Company		1,275		1,611,029	6,423,617		57,235			6,238
Milbank Insurance Company	86,732	320,856		3,496,248		100	15,691			667
National Indemnity Company of the South							74,713			
National Indemnity Company of the South Nationwide Agribusiness Insurance Co	712,225	738,667	61,312,255	6,001,600	15,375,836		1,365,504			23,840
NCMIC Insurance Company									1,703,732	
Northfield Insurance Company										
Petroleum Marketers Management Ins Co										
Pharmacists Mutual Insurance Company				72,540	1,196,350		7,192		688,119	1,716
Plaza Insurance Company										

	Group A & H	Other A & H	Workers Compen- sation	Other Liability	Auto Liability	Auto Physical Damage	Aircraft	Fidelity and Surety	Burglary and Theft	Boiler and Machinery	Credit	Misc.	Totals	Dividends
			070.057	200 244	055.000	100 110				74 700			0.404.000	40.040
- 1 1457.652 3.079.696 7.225.118 10.919.917 - 1.1700 - 5.43.24.286				,										16,046 11,688
- 1.457.652 3.075.650 7.525.118 10.919.917 400.600 - 60.203700 19.9152 - 1.915.051 19.9152 - 1.915.051 19.9152 - 1.915.051 19.9152 - 1.915.051 19.9152 - 1.915.051 19.9152 - 1.915.051 19.9152 - 1.915.051 19.9152 - 1.915.051 19.9152 - 1.915.051 19.9													64,767,260	
														413
												4.044.450	4.044.450	
- 149,182 1,533,133 832,500 602,786 1,014 80,553 8,476,376 .													1,941,152	
			·											
			257.051	726 500	122 450	07 122		47 440	2 000	4.067			2 904 054	
								,						
1,289,419 67,056 1,316,271 5,488				1,400,045	1,926,862									85,806
				67,056	 1,316,271									687
			450.074		44.405	00.040							000 110	
													•	
														157,796
				, ,				-						
			4 400 000		00 000 074	05 704 440				070 745				400.040
			, ,							,				188,246
								,		,				171,714 4,402,427
2,490								2,000,111	00,022	2,072,007				1,102,121
1														
3.975 - 28.886													932,420	
	0,570			20,000										
														 157,231
														77,209
			 151 979											
													000,000	
					*									
														160,931
					6,697								1,168,178	
317,319 214,753 141,018 673,090 32,861 9,575,395 9,608,256 114,132 4,441,178 2,462,736 203,700 1,530,939 982,373 3,549,899 3,493,561 203,700 5,737 645,154 896,860 5,520,046 13,244 4,016,980 1,526,609 5,631,546 7,911,618 12,717,108 39,061,517 40,836,563 26,310 2,522 805,037 186,890,602 18														 3,780,018
32,861 9,575,395 9,608,256 114,132 2,462,736 1,530,939 982,373 3,549,899 3,493,561 203,700 17,859,866 57,737 645,154 896,860 5,631,546 7,911,618 12,717,108 39,061,517 40,836,563 26,310 2,522 805,037 186,890,602 18 5,458,686														0,7 00,0 10
1,530,939 982,373 3,549,899 3,493,561 203,700 17,859,866 5,631,546 7,911,618 12,717,108 39,061,517 40,836,563 5,458,686 5,458,686 5,458,686 5,458,686														
2,462,736 2,462,736 2,462,736 2,462,736														
1,530,939 982,373 3,549,899 3,493,561 203,700 17,859,866 2 57,737 645,154 896,860 5,520,046 13,244 4,016,980 1,526,609				· ·										 1,133
57,737 645,154 896,860 5,520,046 5,631,546 5,631,546 5,631,546														·
13,244 4,016,980 1,526,609 5,631,546 5,631,546 5,631,546 186,890,602 18 7,911,618 12,717,108 39,061,517 40,836,563 26,310 2,522 805,037 186,890,602 18														23,061
7,911,618 12,717,108 39,061,517 40,836,563 26,310 2,522 805,037 186,890,602 18 5,458,686 5,458,686														
1,703,732 10 5,458,686 5,458,686														 188,989
5,458,686 5,458,686			1,511,018	12,111,108	39,001,317	40,030,303		20,310	2,522	000,007				
5,458,686 5,458,686														101,242
				5,458,686									5,458,686	

Table 3 - Fire, Casualty and Multiple Line Companies - Direct Premiums Written by Classification - Iowa Business - 2023

Name of Company	Fire	Allied Lines	Farm Owners	Home Owners	Commercial	Ocean Marine	Inland Marine	Financial Guaranty	Medical Malpractice	Earthquake
Professional Solutions Insurance Company									290,236	
Riverport Insurance Company					343,348					
StarNet Insurance Company	5,185	5,610			1,630,948	24,514	525,417			
State Auto Property & Casualty Ins Co	334,489	486,903		702,883	294,093		53,308			4,104
Transamerica Casualty Insurance Company										
Tri-State Insurance Company of Minnesota					374,140					
UFG Specialty Insurance Company										
Union Insurance Company		6,978			4,801,292		632			
Union Insurance Company of Providence	922,933	1,464,885			141,801					37,069
United Fire & Casualty Company	2,668,245	5,211,450			2,869,530	40,041	4,720,320			11,490
Wadena Insurance Company				24,135,403	13,135,165		1,074,521			
Western Agricultural Insurance Company		58,718,798	6,664,527	9,427,018	15,842,092		296,158			
Total Iowa Casualty Companies	46,706,823	433,130,099	213,264,023	290,421,374	139,286,332	64,655	33,260,432		6,795,241	985,450

REPORT OF IOWA INSURANCE DIVISION

Group A & H	Other A & H	Workers Compen- sation	Other Liability	Auto Liability	Auto Physical Damage	Aircraft	Fidelity and Surety	Burglary and Theft	Boiler and Machinery	Credit	Misc.	Totals	Dividends
			646,507								8,731	945,474	
		18,342	2,142	454,381	1,109,451				8,479			1,936,144	
		(2,254)	108,830	142,237	184,443		30,000	440	3,450			2,658,820	
		164,030	513,643	102,889	68,393		5,530	168	21,348			2,751,780	
	88										366	454	
 	 	548,822 1,372,643	12,838 1,277,805	16,155 2,112,235	11,882 1,075,381	 	 153	 5,662	4,792 150,907	 	 	968,629 10,803,688	 113,014
		1,315,832	82,292	161,627	84,128				217,688			4,428,255	252,624
		7,423,523	13,042,694	6,620,771	5,447,499		5,749,323	88,768	383,180			54,276,834	317,152
		1,278,170	236,759	28,471,334	48,152,373							116,483,726	116,955
		9,548,589	1,625,805	5,924,265	9,201,038		1		-		-	117,248,290	
3,975	2,578	122,529,288	168,693,659	289,609,492	374,829,986		23,601,424	217,045	6,616,489		1,950,249	2,151,968,614	10,324,382

Table 3 - Fire, Casualty and Multiple Line Companies - Direct Premiums Written by Classification - Iowa Business - 2023

Name of Company	Fire	Allied Lines	Farm Owners	Home Owners	Commercial	Ocean Marine	Inland Marine	Financial Guaranty	Medical Malpractice	Earthquake
Non-lowa Casualty Companies										
21st Century Casualty Company										
21st Century Centennial Insurance Company										
21st Century Indemnity Insurance Company										
21st Century Insurance Company										
21st Century North America Insurance Co										
21st Century Premier Insurance Company										
Accelerant National Insurance Company							1,416,087			
Accident Fund General Insurance Company Accident Fund Insurance Company of America										
Accident Fund National Insurance Company						-				
Accredited Surety and Casualty Company, Inc.					114,741	710	192,019			
ACE American Insurance Company	29,346	1,132,063			4,813,673	119,866	1,794,253		190,053	21,907
ACE Fire Underwriters Insurance Company					159,440		1,565			
ACE Property and Casualty Insurance Company		238,592,581			449,477		78,992			
ACIG Insurance Company		-				-				
ACSTAR Insurance Company										
ACUITY, A Mutual Insurance Company Admiral Indemnity Company	5,053,172	5,477,634		6,061,918	7,224,666		3,171,273			
Aegis Security Insurance Company							(734)			
Affiliated FM Insurance Company	1,685,720	3,014,981		-		1,000	1,310,050			_
Affirmative Direct Insurance Company										
AGCS Marine Insurance Company					1,223,560	1,328,247	5,751,870			
Agraria Insurance Company										
AIG Assurance Company										
AIG Property Casualty Company		14,343		795,759		118,232	229,886			7,960
AIU Insurance Company		_								
Alamance Insurance Company										
Alaska National Insurance Company Alea North America Insurance Company										
All America Insurance Company										
Allegheny Casualty Company										
Allianz Global Risks US Insurance Company	17,181,212	660,383					13,599			339,853
Allianz Reinsurance America, Inc.										
Allied Eastern Indemnity Company										
Allied Insurance Company of America					102,497	-				47
Allied World Insurance Company		-			691,215				66,224	
Allied World National Assurance Company										
Allied World Specialty Insurance Company Allmerica Financial Alliance Insurance Co					4,721					
Allmerica Financial Benefit Ins Company	851	3,071			199,558		44,727			547
Allstate Fire and Casualty Insurance Company										
Allstate Indemnity Company				4,127,355	1,539,221		36,592			
Allstate Insurance Company		115,296		1,512,889	212,724		82,086			
Allstate North American Insurance Company				31,813						
Allstate Northbrook Indemnity Company										
Allstate Property and Casualty Ins Company				4,740,577			278,643			
Allstate Vehicle and Property Insurance Co				30,990,516			220,656			
Alpha Property & Casualty Insurance Company ALPS Property & Casualty Insurance Company										
AMBAC Assurance Corporation								63,946		
American Access Casualty Company										
American Agri-Business Insurance Company		165,957,477								
American Agricultural Insurance Company		6,943,345								
American Alternative Insurance Corporation	1,329				(440)		1,193		99	
American Automobile Insurance Company										
American Bankers Insurance Co of Florida		1,109,931		2,240,743			12,934,399			
American Builders Insurance Company										
Am Business & Mercantile Ins. Mut, Inc.	 50 106	 27 321			880 042				1 511 720	 435
American Cas Co of Reading, Pennsylvania American Commerce Insurance Company	50,106	27,321 			889,942 				1,511,729	435
	1				ı				ı	

Group A & H	Other A & H	Workers Compen- sation	Other Liability	Auto Liability	Auto Physical Damage	Aircraft	Fidelity and Surety	Burglary and Theft	Boiler and Machinery	Credit	Misc.	Totals	Dividends
												4.500.000	
		 16,528,510	51,771 				95,029 					1,562,888 16,528,510	 47,404
		9,926,874										9,926,874	100,104
		4,597,332										4,597,332	42,216
		61,740	55,631	823,747								1,248,588	
	482,901 	6,251,894 421	11,245,645 265,205	3,316,775 9,558	242,212	1,532,665	119,166 	11,079 3	4,127 15,821	230,995	8,453 	31,547,073 452,013	
	1,921,250	88,964	13,590,592	1,329,390	70,812				42,229			256,164,287	
		(44,693)										(44,693)	
							103,973					103,973	
		13,045,423	9,160,884	16,971,802 	13,780,152		38,584	9,857	670,932 			80,666,297	417,815
31,445			231	(163)	272							31,051	
									519,470			6,531,221	
												8,303,677	
		43,473	176,361	78,898	289,546							1,754,458	
		5,639,481										5,639,481	
		 3,315	 55									3,370	
							465,434					465,434	
			4,887,947			496,676 	26,566		46,742 			23,652,978	
		1,484										1,484	
				65,958	33,209				2,102			203,813	
			323,824									1,081,263	
			1,455,477 1,320,441	93,610	42,690		13,935			 175,500		1,455,477 1,650,897	
		68,501										68,501	
		367,422	42,291	563	7		6,384	6,666				672,087	
				37,448,547	37,014,874							74,463,421	
			1,460,346 108,292	1,560,645 872,090	989,740 2,270,492				 4,354		6,484 1,446	9,720,383 5,179,669	
												31,813	
			83,992	1,138,619	2,138,157						4,706	8,384,694	
			5,577								18,399 	31,235,148	
			145,588									145,588	
												63,946	
					_								
												165,957,477 6,943,345	
			18,690	7,934		852,707	181,080					1,062,593	
		168,740		250,656	138,313							557,709	
	128		10,986,006	2,792	13,626		19,552			15,978	6,785	27,329,940	
		 (225)										 (225)	
		1,763,130	132,693	233,161	147,050		1,984	507	(1,740)			4,756,317	12,355
			430,153			145,041						575,194	

Table 3 - Fire, Casualty and Multiple Line Companies - Direct Premiums Written by Classification - Iowa Business - 2023

								1		
Name of Company	Fire	Allied Lines	Farm Owners	Home Owners	Commercial	Ocean Marine	Inland Marine	Financial Guaranty	Medical Malpractice	Earthquake
Non-lowa Casualty Companies										
American Compensation Insurance Company										
American Contractors Indemnity Company										
American Economy Insurance Company				6,159,133			36,882			58
American Empire Insurance Company										
American Equity Specialty Insurance Company										
American European Insurance Company										
American Family Connect Insurance Company										
American Family Connect Prop and Cas Ins Co American Family Home Insurance Company				1,265,102	 356,412		 14,675			
American Family Insurance Company American Family Insurance Company			3,677,441	40,262,732	14,908,883		668,977			36,969
American Family Mutual Insurance Co, S.I.	16,794	456,153	5,512,508	50,932,282	671,684		468,465			48,799
American Fire and Casualty Company			229,817		346,298					13
American Guarantee & Liability Ins Company	1,178,914	1,153,384			83,479		79,256			15,698
American Hallmark Insurance Company of Texas					189,419					
American Home Assurance Company	755,980	138,406			103,454					
American Interstate Insurance Company										
American Interstate Ins. Company of Texas										
American Liberty Insurance Company										
American Mercury Insurance Company American Modern Home Insurance Company	432,060	 278,388		198,496	(5,273)		1,064,901			
	2 542 472	2 402 705					47.664			
American Modern Property & Casualty Ins Co American Modern Select Insurance Company	3,512,173	3,193,785		4,630,387			47,664			
American National General Insurance Company				(1,006)						
American National Property & Casualty Co	256,968	1,790,770		5,238,483	631,144		268,075			5,902
American Pet Insurance Company							4,155,332			
American Reliable Insurance Company	36,332	25,476	199,430	13,665	606,252		100,655			
American Road Insurance Company										
American Security Insurance Company	669	176,126		21,402			723,268			
American Select Insurance Company American Sentinel Insurance Company	10,245	64,872	581,266 	10,320,328	1,150,076 		317,351			26,612
					400 400					
American Southern Home Insurance Company American Standard Ins Co of Wisconsin					432,426					
American States Insurance Company										
American States Insurance Co of Texas										
American States Preferred Insurance Co										
American Strategic Insurance Corp.	230,048	372,998		27,915,621			133,820			
American Summit Insurance Company										
American Surety Company										
American Underwriters Insurance Company American Zurich Insurance Company					476,050		3,432,460			
American Zurion insurance Company					470,030		3,432,400			
Amerisure Insurance Company					924,362					
Amerisure Mutual Insurance Company					814,120		8,085			
Amerisure Partners Insurance Company					478,686 		135,751			
AMEX Assurance Company AmFed Advantage Insurance Company							133,731			
AmEnd Coqualty Incurance Company										
AmFed Casualty Insurance Company AmFed National Insurance Company										
Amguard Insurance Company	190	1,064			2,060,152		49,800			
Amica Mutual Insurance Company	13,590	50,601		2,393,686		5,626	13,650			3,280
AmTrust Insurance Company										
Ansur America Insurance Company										
Applied Undwrtrs Captive Risk Assur Co, Inc										
Arch Indemnity Insurance Company										
Arch Insurance Company Arch Property Casualty Insurance Company	117,657	85,326 			295,643		2,540,814			1,489
Arch Reinsurance Company Argonaut Great Central Insurance Company										
Argonaut Insurance Company Argonaut Insurance Company					56,601	 (187,841)	531,394			
Argonaut-Midwest Insurance Company										
ARI Insurance Company										

Group A & H	Other A & H	Workers Compen- sation	Other Liability	Auto Liability	Auto Physical Damage	Aircraft	Fidelity and Surety	Burglary and Theft	Boiler and Machinery	Credit	Misc.	Totals	Dividends
		330,031										330,031	
							225,856					225,856	
			13,817									6,209,890	
													-
			40,549 68,067	840,561 237,845	1,033,791 563,279							3,180,004 1,240,277	
		55,605	316,761	28,839,463	38,831,745							127,598,575	
	927,164	466,260	4,380,820	25,546,118	31,118,950			4,067				120,550,064	
	327,104	160,748	3,000	25,789	18,880			4,007				784,545	
		814,172	2,303,365	475,543	240,420			530	115,661			6,460,422	3,761
	 1,438	 24,958	17,185 101	40,709 14	34,257 (6)				 13,531			281,570 1,037,876	
	1,436	24,936	101	14	(0)				13,331			1,037,070	
		6,546,765										6,546,765	
		45,050										45,050 	
											8,060	8,060	
			916	19,356	55,639							2,044,483	
			505,500	162,961	396,159							12,448,630	
				(907)	(956)							(2,869)	
		252,863	447,560 	2,876,313	2,791,317	81,175 				963,904		15,604,474 4,155,332	
												4,100,002	
			83,973	21,229	17,415							1,104,427	
			 157,725	949	_						1,569,784	1,570,733 1,079,190	
		610,768	278,246	4,069,076	6,910,478		370	397	115,009			24,455,094	
			5,426	31,848	17,326							487,027	
				966,121	584,279							1,550,400	
							6,825					6,825	
			389,451 									29,041,939	
							21,863					21,863	
		7,489,199	77,493	131,443	89,974		243	589				11,697,451	3,598
		1,308,690	70,324	197,449	123,320							2,624,145	111,044
		1,612,718	623,394	303,485	170,877		515,822					4,048,501	91,190
	 71,271	775,937 	2,893	57,249 	33,127							1,347,892 207,022	36,247
		503,131	91,339	312,609	202,594							3,220,879	
		 77,452	112,405 637	783,991 114	1,285,593							4,662,422 78,203	224,595
		11,452	037	114	-							10,203	
		2,538,374								 8,280		2,546,654	
	34,736	5,541,474	7,421,470	2,925,768	1,487,344		589,281	2,722	3,805	1,123,844		22,171,373	
-													
		240,302	963,810	9,036	8,647		408,148					2,030,097	
		6,133 	9,975 	153,941	97,816 							267,865	
!									ı I				

Table 3 - Fire, Casualty and Multiple Line Companies - Direct Premiums Written by Classification - Iowa Business - 2023

Name of Company	Fire	Allied Lines	Farm Owners	Home Owners	Commercial	Ocean Marine	Inland Marine	Financial Guaranty	Medical Malpractice	Earthquake
Non-lowa Casualty Companies										
Artisan and Truckers Casualty Company										
Ascot Insurance Company					30,509	308,935	27,202			
Ascot Surety & Casualty Company										
Aspen American Insurance Company	404	210			711,317	135,427	469,478		880,706	7,266
Association Casualty Insurance Company	1,506	1,901			1,127,636		305			290
Assured Guaranty Corp.										
Assured Guaranty Municipal Corp.								2,229,109		
Atain Insurance Company						22,759				
AtHome Insurance Company										
Atlantic Specialty Insurance Company	73,702	230,800			485,451	205,673	1,469,563			5,907
Atlantic States Insurance Company	10,943	(827)		(85,118)	5,215,663		56,368			1,344
Atradius Trade Credit Insurance, Inc.	6,808	6,279			744 700		6,325			 448
Austin Mutual Insurance Company Auto Club Group Insurance Company	0,000	6,279			744,722		0,323			440
Auto Club Property-Casualty Insurance Co										
Automobile Ins Company of Hartford CT	48,516	34,103	(942)	14,653	22 079 127		2 756 664			100 641
Auto-Owners Insurance Company Auto-Owners Specialty Insurance Company	33,073,046	2,275,578	(843)	77,351,902	22,978,137		3,756,664			199,641
AVEMCO Insurance Company							424,391			
AXIS Insurance Company	127,445	90,667		_	13	105,696	794,251			207
AXIS Reinsurance Company										
Badger Mutual Insurance Company	24,595	15,721		2,053,441	2,150,161					
Bankers Insurance Company		13,026								
Bankers Standard Insurance Company										
Bar Plan Mutual Insurance Company										
BCS Insurance Company					884,710		799,672			
Bearing Midwest Casualty Company										
Beazley America Insurance Company, Inc.										
Beazley Insurance Company, Inc.						75,362	64,776		10,711	
Benchmark Insurance Company					86,131					
Berkley Insurance Company										
Berkshire Hathaway Assurance Corporation										
Berkshire Hathaway Direct Insurance Company	214,742	438,500			471,363		970			8,673
Berkshire Hathaway Homestate Insurance Co Berkshire Hathaway Specialty Insurance Co	158,606	362,276			1,475,532 304,963		103,616 1,643,839		85,783	
, , ,					,,,,,,		,,			
Blackboard Insurance Company										
BlueShore Insurance Company										
Bondsman Insurance Company BrickStreet Mutual Insurance Company										
Bristol West Insurance Company										
Brotherhood Mutual Insurance Company					9,393,944					
Buckeye State Mutual Insurance Company Build America Mutual Assurance Company								347,000		
Bureau Veritas Inspection & Insurance Co										
California Casualty & Fire Insurance Company										
California Casualty General Ins Co of OR				292,425			1,536			
California Casualty Insurance Company				292,425			1,556			
California Insurance Company										
Cameron National Insurance Company										
CAMICO Mutual Insurance Company				_						_
CampMed Casualty & Indemnity Company, Inc.										
Canal Insurance Company							217,861			
Capitol Indemnity Corporation										
Cattin Insurance Company							47,102			
Catlin Insurance Company, Inc.										
Cedar Insurance Company										
Celina Mutual Insurance Company	31,797	36,707	483,220	109,859	368,365		34,298			264
Central Mutual Incurrence Company										
Central Mutual Insurance Company Central States Indemnity Co. of Omaha							403,205			
Contrat Cialco macrilling Co. of Offidia							400,200			

Group A & H	Other A & H	Workers Compen- sation	Other Liability	Auto Liability	Auto Physical Damage	Aircraft	Fidelity and Surety	Burglary and Theft	Boiler and Machinery	Credit	Misc.	Totals	Dividends
		18,929 	629,010				72,967					1,014,585 72,967	
			571,268				72,907		39,572			2,815,648	
		389,223	119,489	538,350	397,999				22			2,576,721	
												2,229,109	
												22,759	
		96,806	2,277,427	423,641	77,936		786,389	23,522	50,145	216,482		6,423,444	
		2,484,101	991,285	1,907,773	1,475,872			6,971	96,450			12,160,825	142,120
			 979	 (20 EE2)	(40.051)				 E00	130,333		130,333	
			979	(38,553) 4,940,219	(40,051) 6,818,326				528 			687,485 11,758,544	
		 6,815,440	328,059 7,583,300	 15,975,491	 18,729,848		330,427	9,908				425,386 189,078,539	
		0,615,440	7,363,300	15,975,491	16,729,646		330,427	9,906				109,070,559	
						469,849						894,240	
	372,370		2,638,513	186,331	106,036		206,333		4,244			4,632,105	
			65,349		_							65,349	
		180,529	28,638	900,512	1,199,120							6,552,717	
			13,424				79,657					106,107	
		947,708	109,040									1,056,748	
							139					139	
	629,655		281,538									2,595,575	
		744,019										744,019	
			212,085									212,085	
936,539 231,752	45,995 	 562,753	1,225,273 167,045	 85,911	(1,050)		226,565 950					2,585,221 1,133,491	
201,702		002,700	107,040	00,011	(1,000)		000					1,100,401	
			1,781,935				263,813	30,207				2,075,955	
		603,689	 514,272	21,562	 17,149				7,020			2,297,940	
		4,633,780	27,938	2,916,412	1,024,019							10,702,179	
	2,541,839		1,736,013	29,084	18,424		655,650					7,015,595	
		2,758,880										2,758,880	52,669
				4,560,350	2,531,923							7,092,273	
		1,345,575	275,516	228,191	158,289				415,485			11,816,999	
												347,000	
				302,951	462,854							1,059,766	
			52,818									52,818	
			 50,413	 2,719,819	 1,114,074							4,102,167	
			99,619	2,7 19,619	1,114,074		152,912					252,531	
			4,694,549									4,741,651	
		157,643	41,077	149,801	132,449			204				1,545,684	
			292,692									292,692	
	4 040 770												
	1,610,770										306,117	2,320,091	

Table 3 - Fire, Casualty and Multiple Line Companies - Direct Premiums Written by Classification - Iowa Business - 2023

	1 1				1	-			1	
Name of Company	Fire	Allied Lines	Farm Owners	Home Owners	Commercial	Ocean Marine	Inland Marine	Financial Guaranty	Medical Malpractice	Earthquake
Non-lowa Casualty Companies										
Centre Insurance Company										
Centurion Casualty Company							19,515			
Century Indemnity Company										
Century-National Insurance Company				45,241						
Cerity Insurance Company										
Charter Oak Fire Insurance Company	205,683	148,470	168,064		10,461,441		485,266			426
Cherokee Insurance Company										
Chicago Insurance Company										
Chubb Indemnity Insurance Company				521 127	409,533	540 300	10,005			
Chubb National Insurance Company				127	666,349	300	10,005			
Church Insurance Company										
Church Mutual Insurance Company, S.I.	(1,250)	599,033			7,857,941		5,882		132,439	
CIM Insurance Corporation										
Cimarron Insurance Company, Inc. Cincinnati Casualty Company	97,939	99,889		2,098,291	2,104,526		130.500		10,891	 8,482
Ontominati Casaatty Company	31,309	·		2,030,231			130,300		10,091	0,402
Cincinnati Indemnity Company	422,989	611,627			2,581,163		176,903		22,313	1,156
Cincinnati Insurance Company	1,257,967	1,878,545		5,698,355	19,591,091		2,712,683		313,175	138,207
Citizens Insurance Company of America	13,916	31,598			403,273					2,549
City National Insurance Company Clarendon National Insurance Company										
Olarendon National Insurance Company										
Clear Blue Insurance Company	265,052						49,478			
Clear Spring Property and Casualty Company										
Clearcover Insurance Company										
CM Regent Insurance Company CM Select Insurance Company					889,784					
Coalition Insurance Company Coface North America Insurance Company										
Coliseum Reinsurance Company	2,718						10,305			
Colonial American Casualty & Surety Co	2,710						10,303			
Colonial Surety Company										
Colony Specialty Insurance Company		1,645					87,314			
Columbia Insurance Company										
Columbia Mutual Insurance Company	133	2,177			1,988,425		25,622			77
Columbia National Insurance Company	1,076	3,749			819,621		3,573			88
Commerce and Industry Insurance Company										
Compass Insurance Company										
Concert Insurance Company										
Consolidated Insurance Company										
Consolidated National Insurance Company										
Constitution Insurance Company										
Consumers Insurance USA, Inc.										
Continental Casualty Company	775,788	745,383			1,265,908		7,175,280			2,039
Continental Heritage Insurance Company										
Continental Indemnity Company Continental Insurance Company	11,830	 8,342			 727,151	 464,197	422,095 10,251			 (16)
	,	5,5 .=			,,	,				(1-)
Contractors Bonding and Insurance Co							1,210			
COPIC Insurance Company									11,536,586	
CorePointe Insurance Company Country Casualty Insurance Company	452,526	 301,684								
Country Mutual Insurance Company	2,394	35,489	4,040	18,090,925	2,080,194		194,841			
Country Preferred Insurance Company				4,836,225			33,005			
Courtesy Insurance Company				4,030,223						
Crestbrook Insurance Company		3,456	(987)	844,618	5,558,508		186,819			8,732
Cronus Insurance Company										
Crum & Forster Indemnity Company	9,514	13,456			158,690		64			
Crum and Forster Insurance Company										
Curative Insurance Company of Illinois										
Dairyland Insurance Company										
Dairyland National Insurance Company										
Dealers Assurance Company										

Group A & H	Other A & H	Workers Compen- sation	Other Liability	Auto Liability	Auto Physical Damage	Aircraft	Fidelity and Surety	Burglary and Theft	Boiler and Machinery	Credit	Misc.	Totals	Dividends
												40.545	
												19,515 	
												45,241	
		4,374,898	871,482	2,851,518	1,573,004		1,809		14,138			21,156,199	86,423
		454,689 										454,689 	
		1,381,832	94,310		_		2,453	18	34,024			1,923,231	
		461,231	92,167				3,312		52,487			1,285,978	
		1,426,733	200,191	330,913	269,217 							10,821,099	47,873
		150,217										150,217	
		2,168,877	556,984	945,254	1,223,809			2,569	16,688			9,464,699	
		2,957,074	1,204,368	808,454	669,154			28,488	55,389			9,539,078	
		1,655,415	15,735,067	5,405,347	4,748,922		539,737	498,499	2,004,481			62,177,490	190,298
		72,279 	24,179 	_	_				4,013 			551,807 	
			131,351	18,770	21,627							486,276	
		1,244,552	21,864									1,266,416	
				786	230							890,800	
			272 050									272.050	
			273,859							972,291		273,859 972,291	
												13,023	
			23,555				95,206					 118,761	
			125,000									213,959	
		901,743	428,776	512,799	395,280		646		59			4,255,737	52,462
		60,143 694,851	625,687 273,700	46,451 	40,184	 2,539,145			599 			1,601,171 3,507,696	9,187
		00 1,00 1	2.0,.00			2,000,110						0,001,000	
			 25,783									 25,783	
	 4,084,553	 1,588,412	 17,979,129	 1,115,891	 396,091		 788,540	 105,482	 155,206		 496,058	 36,673,758	 230,907
	4,004,555	1,500,412		1,115,691	390,091		6,568	105,462	155,206		490,056	6,568	230,907
		1,044,004		240 400	404 405	717,984			(040)			2,184,083	
		2,098,285	6,209,572	318,109	194,135		261,363		(818)			10,302,401	28,395
			42,522				36,532					80,264	
		 23,537	152,811 	 161,463	 1,579,804		12,069					11,689,397 1,776,873	
				584,625	500,189							1,839,024	
			471,676	3,370,179	3,821,963			381				28,072,083	
				7,277,284	9,648,691							21,795,205	
		 2,794,590	 2,815,786	 1,050,821	 830,767		 10,235	 1,198	 74,173		80,664	80,664 14,178,716	
		53,548	612	58,418	35,563		30,068					359,933	
				 68 530	 42 627							 111 166	
				68,539	42,627 							111,166	
			90,437								1,494,327	1,584,764	

Table 3 - Fire, Casualty and Multiple Line Companies - Direct Premiums Written by Classification - Iowa Business - 2023

Name of Company	Fire	Allied Lines	Farm Owners	Home Owners	Commercial	Ocean Marine	Inland Marine	Financial Guaranty	Medical Malpractice	Earthquake
Non-lowa Casualty Companies										
Dentists Insurance Company										
Developers Surety and Indemnity Co										
Diamond Insurance Company										
Diamond State Insurance Company					251,832					
Digital Advantage Insurance Company						_	(139)			
Direct National Insurance Company										
Donegal Mutual Insurance Company					73,126					
Dorinco Reinsurance Company										
Eastern Advantage Assurance Company										
Eastern Alliance Insurance Company										
Eastern Atlantic Insurance Company										
EastGUARD Insurance Company										
Economy Fire & Casualty Company										
Economy Preferred Insurance Company										
Economy Premier Assurance Company				648,615			49,891			10,654
Electric Insurance Company										
Elephant Insurance Company				(4.762)			 E7 E00			
Employers Assurance Company				(1,763)			57,592 			
Employers Assurance Company Employers Compensation Insurance Company										
Employers Insurance Company of Nevada										
Employers Insurance Company of Wausau	1,161,223	285,536								9,732
Employers Preferred Insurance Company										
Enact Financial Assurance Corporation										
Encompass Indemnity Company	184,105			10,268,291	310		36,809			
Encompass Insurance Company			_							
Encompass Insurance Company of America										
Endurance American Insurance Company					6,372	403,532	180,247			
Endurance Assurance Corporation Equity Insurance Company						_				
Econtia Incurance Company							4,453,076			
Essentia Insurance Company Esurance Insurance Company				1,282,483			2,808			
Esurance Insurance Company of New Jersey				1,202,403			2,000			
Esurance Property and Casualty Ins Company				62,439						
Euler Hermes North America Insurance Company										_
Everest Denali Insurance Company										
Everest National Insurance Company	(4,263)	(1,023)			1,109,007		44,421			
Everest Premier Insurance Company	(',===)									
Everest Reinsurance Company										
Everett Cash Mutual Insurance Co.					542,300					
Evergreen National Indemnity Company										
Everspan Insurance Company										
Excess Share Insurance Corporation										
Executive Risk Indemnity Inc. Explorer Insurance Company				85 						
	10 704 515	24 004 500					0 704 500			000 000
Factory Mutual Insurance Company Fair American Insurance and Reinsurance Co	13,701,515	31,684,566					8,701,596		 68 866	630,086
Fair American insurance and Reinsurance Co Fairmont Farmers Mutual Insurance Company	304,555	757,772							68,866	
Falls Lake National Insurance Company	229,634	630,873					25,871			
Farmers Alliance Mutual Insurance Company										
Farmers Casualty Insurance Company										
Farmers Direct Property & Casualty Ins Co				485,771			6,601			664
Farmers Group Property & Casualty Ins Co				1,285,566			8,833			259
Farmers Insurance Company, Inc.		107,985		3,188,695	309,418		24,667			1,665
Farmers Mutual Insurance Co of Nebraska										
Farmers Property & Casualty Ins Company		59,375	_	3,171,201		-	51,102			3,025
Farmington Casualty Company					183,706					
FCCI Insurance Company	223,935			794,093	 15,742,994	400,804	1,979,772			6,207
Federal Insurance Company Federated Mutual Insurance Company	1,867,345	1,886,581		794,093	2,771,759	400,804	1,979,772			12,189
. Sasiated material insurance Company	1,007,040	1,000,001			2,111,100		1,170,204		ı	12,109

Group A & H	Other A & H	Workers Compen- sation	Other Liability	Auto Liability	Auto Physical Damage	Aircraft	Fidelity and Surety	Burglary and Theft	Boiler and Machinery	Credit	Misc.	Totals	Dividends
		 520 011					117,130					117,130	
		530,811	20,506									530,811 272,338	
			2,927									2,788	
		2,270,522	400	 137,493	 102,141				 1,650			2,585,332	53,807
					102,141							2,303,332	
		6,482										6,482	
-		(2,110)										(2,110)	
		124,457										124,457	
												4.500.050	
			40,544	639,328 153,638	892,925 278,696							1,532,253 1,182,038	
			40,014	100,000	270,000							1,102,000	
		254,112	130,466	105,351			300					490,229	
			242		204.005							1,239,396	
		 175,617	342	889,129 	294,095							1,239,396	
		251,006										251,006	
		E 765										E 76E	
		5,765 2,190,672	 312,542	 81,970	36,128				 153,494			5,765 4,231,297	469
		1,676,722										1,676,722	1,083
			64,105	2,939,859	4,550,759						47,946	18,092,183	
			4,450,865			1,466,038	2,477					6,509,531	
			3,486,927				194,067 					3,680,994	
				1,471,112								5,924,188	
			200									1,285,491	
				 2,781,591	2,664,397							5,508,427	
							686,120			936,301		1,622,422	
		758,349 626,924	32,621 4,441,688	98,306 463,233	43,492 39,722			7.070				932,767	
		346,537	8,666	1,414,777	410			7,079				6,726,787 1,770,390	
	215,353											215,352	
			6,600	3,994	533							553,427	
							185,476					185,476	
			1,016				3,510					4,526	
											41,488	41,488	
		19,944	147,076								3,887	170,992	
		2,934,062										2,934,062	1,069
									7,913,862			62,631,625	
2,781,062			5,000				1,394					2,856,322	
			28,478 810,271	 2,145,071	 273,237	 221,861		62,190	 107,076			1,090,805 4,506,084	
			810,271	2,145,071	2/3,23/	221,861		62,190	107,076			4,506,084	
-				11,228	14,252							25,480	
				 842,740	 1,477,254							493,036 3,614,652	
				8,859,600	8,352,355							20,844,385	
			98,476	688,497	1,140,193							5,211,869	
			98,476	688,497	1,140,193		393,780					5,211,869	
							24,147					24,147	
	2,005,242	3,543,133	18,189,991	1,092,537	737,812		2,264,906	821,684	1,812,190			49,615,300	
		5,743,224	5,546,562	2,898,107	2,009,159		138,314	17,424	408,493			25,044,411	142,275

Table 3 - Fire, Casualty and Multiple Line Companies - Direct Premiums Written by Classification - Iowa Business - 2023

Name of Company	Fire	Allied Lines	Farm Owners	Home Owners	Commercial	Ocean Marine	Inland Marine	Financial Guaranty	Medical Malpractice	Earthquake
Non-lowa Casualty Companies										
Federated Reserve Insurance Company	658,448	628,201					387,450			1,462
Federated Service Insurance Company	209,193	191,650			380,598		342,994			5,697
Fidelity and Deposit Company of Maryland					48,788		3,572			6,943
Fidelity & Guaranty Ins Underwriters, Inc										
Fidelity Security Assurance Company			-					-	-	
Financial Casualty & Surety, Inc.										
Financial Pacific Insurance Company										
Finial Reinsurance Company										
Fireman's Fund Insurance Company	558,725	38,729			1,384,177		9,650			9,286
Firemen's Insurance Co of Washington, D.C.		256			1,738,567					
First Acceptance Insurance Company, Inc.										
First American Property & Casualty Ins Co										
First Chicago Insurance Company				2,315						
First Colonial Insurance Company										
First Dakota Indemnity Company										
First Financial Insurance Company							15,181			
First Guard Insurance Company							4.500			
First Liberty Insurance Corporation	921	9		631,676			4,562			237
First National Ins Company of America										
FirstComp Insurance Company										
Fletcher Reinsurance Company										
Florida Casualty Insurance Company		450 470								
Florists' Mutual Insurance Company Foremost Insurance Company Grand Rapids, MI	146,986 10,501,545	452,178 4,231,645		7,561,905		219,338	23,388 186,557			
Foremost Property and Casualty Ins Company	10,501,545	4,231,045		408,354		219,336	160,557			
Foremost Signature Insurance Company										
Forge Insurance Company										
Fortitude Casualty Insurance Company										
Fortress Insurance Company									34,991	
Fortuity Insurance Company										
Founders Insurance Company										
Frank Winston Crum Insurance Company										
Frankenmuth Insurance Company										
Freedom Specialty Insurance Company										
Fremont Insurance Company										
Garrison Property and Casualty Insurance Co	21,890	89,355		2,802,612	2,529	330	73,760			2,920
Gateway Insurance Company GEICO Advantage Insurance Company										
GEICO Advantage insurance Company GEICO Casualty Company										
GEICO Choice Insurance Company										
GEICO General Insurance Company										
GEICO Indemnity Company										
GEICO Marine Insurance Company						366,459				
GEICO Secure Insurance Company General Automobile Insurance Company, Inc.										
	750.074	4 000 504			4 405 044		05.404			4.400
General Casualty Company of Wisconsin	753,271	1,008,504			1,465,944		25,164			4,122
General Casualty Insurance Company General Insurance Company of America		300			 174,134		6,297			
General Reinsurance Corporation										
General Security National Insurance Company				451			261,756			
General Star National Insurance Company										
Generali (United States Branch)							5,987,478			
Genesis Insurance Company										
GeoVera Insurance Company										
Glencar Insurance Company					11,093		30,839			
GLOBAL Reinsurance Corporation of America				-						_
Government Employees Insurance Company										
Grain Dealers Mutual Insurance Company										
Grange Insurance Company										
Grange Insurance Company										

Group A & H	Other A & H	Workers Compen- sation	Other Liability	Auto Liability	Auto Physical Damage	Aircraft	Fidelity and Surety	Burglary and Theft	Boiler and Machinery	Credit	Misc.	Totals	Dividends
		3,083,774 1,958,858	1,460,861 710,815	1,284,634 535,294	796,038 333,140		28,934 17,479	5,137 2,926	154,195 41,491			8,489,134 4,730,135	 183,410
							4,834,162	6,621	2,119			4,902,205	
		25,098 2,023,549	1,368,435 523,562	 518,566	 295,837				32,493 53,850			3,426,593 5,154,187	 139,476
	699 		3,549 1,146	662,843	308,803					 387,485		978,209 388,631	
		10,788,787										10,788,787	411,368
				1,409	1,293							17,883	
			2,150	5,942	305,430							313,522	
		305,360	44,768 	521,348 	435,060		 250		243			1,944,184 250	
		5,762,090										5,762,090	46,029
		225,395	78,674 1,126,184	63,297 624,788	41,104 1,202,557			1,183 				1,032,205 25,654,518	
				32,862	24,719							465,935	
				19,601	11,789							31,390	
												 34,991	
			2,534,846									2,534,846	
		15,095			-							15,095	
			800,795	726,388	 (7,319)		4,471 					4,471 1,519,864	
			51,831	2,418,491	3,147,782							8,611,500	
				 18,483,500	21,364,915							 39,848,415	
			28,476	1,277,946	2,028,216							3,334,638	
				1,761,148	2,737,340							4,498,488 366,459	
				14,720,296	13,585,569							28,305,866	
		228,966	289,659	(257,145)	933		2,119	376				3,521,911	
			 51,181	 105,129	 67,477							 404,518	
				103,129									
			5,453									267,660	
			31,282		_							31,282	
												5,987,478	
			73		-				55			42,060	
			147,684	454,711 	847,347							1,449,742 	

Table 3 - Fire, Casualty and Multiple Line Companies - Direct Premiums Written by Classification - Iowa Business - 2023

					,	1		1		1
Name of Company	Fire	Allied Lines	Farm Owners	Home Owners	Commercial	Ocean Marine	Inland Marine	Financial Guaranty	Medical Malpractice	Earthquake
Non-lowa Casualty Companies										
Granite Re, Inc.										
Granite State Insurance Company	3,906	17,561			481,561		27,332			514
Graphic Arts Mutual Insurance Company					(2,351)					
Gray Casualty & Surety Company					(=,55.7)					
Gray Insurance Company										
Great American Alliance Insurance Company					36,110		13,869			
Great American Assurance Company	94	368	33,537		90,017		519,753			
Great American Insurance Company		165,628,249	535		388,921	949,544	1,208,761			40,877
Great American Insurance Company of New York					141,401		2,710			2,323
Great American Security Insurance Company							1,078			
Great American Spirit Insurance Company							13,203			
Great Divide Insurance Company					4,687				152,847	
Great Midwest Insurance Company										
Great Northern Insurance Company				309,425	6,282,003	452	9,005			2,299
Great Northwest Insurance Company										
Great West Casualty Company							4.093.836			
Greater New York Mutual Insurance Co							4,093,630			
Greenwich Insurance Company	343				(6,177)		36,354			
Greystone Insurance Company					/					
Guarantee Company of North America USA										
Hallmark Insurance Company										
Hallmark National Insurance Company										
Hanover American Insurance Company	13,464	16,866			81,209					11
Hanover Insurance Company	24,780	172,997			211,120	43,479	1,280,763			2,833
Harco National Insurance Company					10,774	12,131	132,224			
Harleysville Insurance Company		626,351			1,092,093		280,944			6,199
Harleysville Lake States Insurance Company					1,032,033		200,544			0,133
Harleysville Preferred Insurance Company					20,132					
Harleysville Worcester Insurance Company		54,785			64,222					655
Hartford Accident and Indemnity Company				222,283	16,843		759			409
Hartford Casualty Insurance Company				88,337	735,376		742			196
Hartford Fire Insurance Company	(438,891)	2,108		17,378	2,256,639		5,707,295		2,394	
Hartford Insurance Company of the Midwest	6,593	779,260		(11,868)	27,339		(73)			(13)
Hartford Steam Boiler Inspection & Ins Co							2,772			
Hartford Steam Boiler Insp & Ins Co CT										
Hartford Underwriters Insurance Company					2,322,260					
Hastings Mutual Insurance Company	3,826	4,887	4,845,285	3,713,107	2,315,296		257,113			
Haulers Insurance Company, Inc.										
Hawkeye-Security Insurance Company										
HDI Global Insurance Company	6,342,674	4,228,449				5,262	57,236			-
Heritage Indemnity Company										
Hiscox Insurance Company Inc.	1,991				46,002		99,582			
Home-Owners Insurance Company										
Homeowners of America Insurance Company		120		109,209						
Homesite Insurance Company				36,514						
Homesite Insurance Company of the Midwest		54,808		28,235,868						
Horace Mann Insurance Company	19,410	14,111		122,819			841			162
Horace Mann Property & Casualty Insurance Co				2,799,838			24,101			1,392
Horizon Midwest Casualty Company										
Hornbeam Insurance Company										
Housing Authority Property Ins, A Mutual Co					88,237					
Housing Enterprise Insurance Company, Inc.					332,039					
Hudson Insurance Company		756,572				2,180			63,804	
Illinois Casualty Company					5,331,165					
Illinois Insurance Company										
Illinois National Insurance Co.					374					
Imperium Insurance Company	392	1,268					36			
Incline Casualty Company										
Indemnity Insurance Company of North America			1,720,093		41,802	280,438	327,099			
Indemnity National Insurance Company										

Group A & H	Other A & H	Workers Compen- sation	Other Liability	Auto Liability	Auto Physical Damage	Aircraft	Fidelity and Surety	Burglary and Theft	Boiler and Machinery	Credit	Misc.	Totals	Dividends
							1,057,474					1,057,474	
		1,235,960	59,254 427,572	85,644 	6,897				9,581 			1,928,210 425,221	
							306,761					306,761	
		8,317	(3,474)				363,776					368,620	
		5,860,481	105,213	7,970	9,913	136,672	940,473		1,974			7,112,675	
		982,128	3,145,166	276,283	1,208,407		167	133	2,722	1,000,054		7,258,828	
	5,563,789 	8,837 	5,413,539 9,684	3,927 42,722	25,436 7,901	1,841,579 	962,928	3,082	28,020 7,803	408,494	(2)	182,476,518 214,542	
			4,429,602									4,430,680	
	1,458,087	139,992	154,093									1,765,375	
		540,967	296,606	386,520	190,672							1,572,299	
935,456	 10,732	 335,486	578,830 436,151	 686,935	 494,993		585,845 3,022	5,572 3,397	 392,824			2,105,703 8,966,724	 43,120
		6 747 000	7 446 206	27 720 272	10 105 006							64 940 610	
		6,747,082	7,146,326	27,728,272	19,125,096							64,840,612	
		119,635	974,130	645,957	99,678				25		6,521	1,876,466	
							 27,163					27,163	
							27,100					21,100	
				(66,697) 		(101,570) 						(168,267)	
		239,892	75,868						2,862			430,172	
		190,910	2,909,270	175,581	91,459		562,990	90,095	7,614			5,763,891	
			240,846	296,271	152,859	424,615	268,844					1,538,564	
		18,409	78,345	346,959	80,501							2,529,802	
		 1,167		 46,584	 14,393							 82,276	(242)
		11,397	69,052	50,722	1,672							252,505	
		539,300	139,856	291,679	219,537							1,430,666	122,004
		522,600	1,009,924	101,956	42,837				(11)			2,501,958	814
	60,056	627,694	5,033,338	3,320,333	1,632,521		843,732	7,726	11,856			19,084,179	3,210
		91,445	494 266,792	46,487 	2,660		2,000		 699,528			944,325 969,092	247
		420,469	394,923	2,156,623	1,994,537							7,288,812	103
		1,595,153	597,605	2,651,334	3,386,277							19,369,883	59,289
		8,826	389,666						 601			11,032,715	
			 1,494,047	 4,219	 1,481		 27,510	84,134				1,758,966	
											739 	110,068 36,514	
												00,014	
			102 420	1 000 456	1 407 245							28,290,676	
			103,420	1,088,456 609,318	1,497,345 718,554							2,846,563 4,153,203	
		143,943										143,943	549
												88,237	2,445
			28,661 916,549	33,389	7,200		 515,663					360,700 2,295,357	
		685,220	3,592,153									9,608,538	
		105,690										105,690	
		8	222,189								(15,289)	207,282	
		449,896	146,628	180,195	151,432							929,847	
		 5,288,430	4,400 516,225	1,007,616 330,294	122,823 46,761				 811			1,134,839 8,551,953	
			79,941				40,550					120,491	

Table 3 - Fire, Casualty and Multiple Line Companies - Direct Premiums Written by Classification - Iowa Business - 2023

Name of Company	Fire	Allied Lines	Farm Owners	Home Owners	Commercial	Ocean Marine	Inland Marine	Financial Guaranty	Medical Malpractice	Earthquake
Non-lowa Casualty Companies										
Independence American Insurance Company										
Indiana Insurance Company										
Indiana Lumbermens Insurance Company										
Infinity Insurance Company										
Inland Insurance Company										
Insurance Company of Illinois										
Insurance Company of North America										
Insurance Company of the South Insurance Co of the State of Pennsylvania	1,138,250				2,000					
Insurance Company of the West							8,450			16,380
Integon Indemnity Corporation										
Integon National Insurance Company		104,473		22,604	917,786					
Integrity Insurance Company	66,625	57,018	86,900	301,179	8,953,635		60,758			386
Integrity Property & Casualty Insurance Co	10,269	42,154		791,031	1,766,034		18,718			2,423
Integrity Select Insurance Company				3,642,087	1,843,278	-	36,352			5,830
International Fidelity Insurance Company										
Inverin Insurance Company										
Iowa American Insurance Company	40.405	440.777		4 700 000			44.046			
lowa Mutual Insurance Company Ironshore Indemnity Inc.	46,125	143,777		4,736,008	 (69,516)		41,216			5,190
ISMIE Mutual Insurance Company									93,290	
Jefferson Insurance Company							11,266,984		93,290	
Jet Insurance Company										
Jewelers Mutual Insurance Company, SI					155,421		927,701			
JM Specialty Insurance Company							9,641			
Kin Interinsurance Nexus Exchange										
KnightBrook Insurance Company										
Lafayette Insurance Company										
Lancer Insurance Company Lemonade Insurance Company				 1,166,295			27,266 696,234			
Lexington National Insurance Corporation Lexon Insurance Company										
Liberty Insurance Corporation				7,244,836			33,371			1,563
Liberty Insurance Underwriters Inc.							45,990,953		521,576	
Liberty Mutual Fire Insurance Company	2,035,374	527,872		532,497	1,349,821	(139)	2,342,797			136,613
Liberty Mutual Insurance Company	15,416		(1,658)	408,483	871,726	123,475	224,126			25
Liberty Mutual Personal Insurance Company				43,756						
Liberty Personal Insurance Company										
Lio Insurance Company LM General Insurance Company					578 					
LM Property and Consulty Insurance Company				925,514			2,526			313
LM Property and Casualty Insurance Company Lyndon Southern Insurance Company							72,463			
MAG Mutual Insurance Company							72,400		113,589	
Mainsail Insurance Company										
Manufacturers Alliance Insurance Company					17,022					
Many Insurance Company										
Mapfre Insurance Company										
Markel American Insurance Company Markel Global Reinsurance Company				315,572	74,005	235,275	823,699			
Markel Insurance Company	26,353	7,499	97,930		658,962		773,144			
Massachusetts Bay Insurance Company	3,409	8,937			297,071					(2)
Maxum Casualty Insurance Company MBIA Insurance Corporation										
Medical Mutual Ins Company of North Carolina										
Medical Protective Company									3,244,001	
Medicus Insurance Company									3,244,001	
MEDMARC Casualty Insurance Company										
MemberSelect Insurance Company				10,226,369						
MEMIC Casualty Company										

228,146	Group A & H	Other A & H	Workers Compen- sation	Other Liability	Auto Liability	Auto Physical Damage	Aircraft	Fidelity and Surety	Burglary and Theft	Boiler and Machinery	Credit	Misc.	Totals	Dividends
		1												
1,218,802 996 9,546														
1,216,682 956 9,546														
- 4,193,775														
					-									38,290
			9,856,092			, ,			9,669					712,941
			79,729	70,748	368,575	233,009							6,279,608	
- 1,332,939 - 300,588 2,006,279 2,557,961														
1,126,694		1,032,939		300,568									1,263,991	
				57,312									150,602	
- 2,525,134 2,525,134 2,525,134 1,997,471 1,862,529 1,319,033 2,300,717 465,392 240,832 1,811,611,744														
1,862,529														303,973
				-	-									
													1,862,529	
1,319,033 2,306,717 465,392 240,832 11,611,744 46,628,653														
								1						10
			2,337,457	1,312,835	1,519,333	332,225				354,943			12,781,628	174
			8	328,784	98,013	23,839		3,426,675					5,518,912	
393,208 500 3,177,457 3,199,188 394,286 6,376,645														
			10 100 010	745.040	004.440	00.004							11.005.000	40
				-	-									18
660,013														2,142
			-		-									
2,512,673														
68,864 5,828,691 796,003 214,332 99,771 1,250 100 1,111 928,483 171,104 316,119 82,227 48,407 100 1,111 928,483														
		68,864	5,828,691	796,003	214,332	99,771		1,250					8,572,798	105,828
			171,104	316,119	82,227	48,407							928,483	
				F0 000									2 204 204	
				50,333									3,294,334	
45,951 45,951				45,951									45,951	
200,569 1,325,916 1,623,362 13,376,215														

Table 3 - Fire, Casualty and Multiple Line Companies - Direct Premiums Written by Classification - Iowa Business - 2023

Name of Company	Fire	Allied Lines	Farm Owners	Home Owners	Commercial	Ocean Marine	Inland Marine	Financial Guaranty	Medical Malpractice	Earthquake
Non-lowa Casualty Companies										
MEMIC Indemnity Company										
Mendakota Insurance Company										
Mendota Insurance Company										
Merastar Insurance Company				(127)						
Meridian Security Insurance Company										
Metromile Insurance Company										
Metropolitan General Insurance Company MGA Insurance Company, Inc.							600,153			
MGIC Assurance Corporation										
Miami Mutual Insurance Company	269	105								
MIC General Insurance Corporation		104								
MIC Property and Casualty Insurance Corp										
Michigan Millers Mutual Insurance Company										
MICO Insurance Company	56,433	129,391		4,036,101			89,977			4,739
Mid-American Fire & Casualty Co.										
Mid-Century Insurance Company					1,210,308					
Mid-Continent Casualty Company	 544 004	4 470 700					3,042			40.050
Middlesex Insurance Company Midwele Indomnity Company	544,231	1,176,733			2,031,054		425,204 222,729			16,859
Midvale Indemnity Company Midwest Builders' Casualty Mutual Company					2,031,034					
Midwest Employers Casualty Company										
Midwest Insurance Company										
Midwestern Indemnity Company										
Milford Casualty Insurance Company					2,751					
Minnesota Lawyers Mutual Insurance Co										
Mitsui Sumitomo Insurance Company of America		892,235			115,407	2,434	396			
Mitsui Sumitomo Insurance USA Inc.		4,154			(1,920)		22,922			
MMIC Insurance, Inc.									15,334,647	
Mobilitas General Insurance Company										
Monroe Guaranty Insurance Company										
Motorists Commercial Mutual Insurance Co	20,367	30,845			9,181,857		1,299,952			7,140
Motors Insurance Corporation										
MTAW Insurance Company Munich Reinsurance America, Inc.										
National American Insurance Company	4,304	6,031					2,375			
National Builders Insurance Company										
National Casualty Company	670	78,208			256,696	353,993	3,558,591			
National Continental Insurance Company										
National Farmers Union Prop & Cas Co National Fire Insurance Company of Hartford	92	 1,196			86 955,108					3
National Fire insurance Company of Hardord	32	1,100			333,100					9
National General Assurance Company										
National General Insurance Company		18,499			99,814					
National General Insurance Online, Inc. National Indemnity Company										
National Interstate Insurance Company					27,473		312,275			
National Liability & Fire Insurance Company	6,440	7,940								477
National Mutual Insurance Company	909	1,892		143,243			3,725			270
National Public Finance Guarantee Corp										
National Specialty Insurance Company					3,252,096		13,495			
National Summit Insurance Company										
National Surety Corporation										
National Union Fire Inc Co of Bittehurgh BA	1 600 120	07 690			2 144 210	2 079 750	 5 420 027		21 221	10.006
National Union Fire Ins Co of Pittsburgh, PA Nationwide Affinity Insurance Co of America	1,689,138 94	97,680 114		(24,044)	3,144,318 1,270,229	3,078,759	5,420,937 (76)		31,321	19,996 997
Nationwide Assurance Company	144,995	344,920		(24,044)	9,712,554					9,068
Nationwide General Insurance Company	15,483	15,185			4,018,418					1,120
Nationwide Insurance Company of America					196,118					
Nationwide Mutual Insurance Company	85,506	160,507		(292)	2,843,818		3,210,553			7,373
Nationwide Property and Casualty Ins Co					3,732					
NAU Country Insurance Company		236,523,951								

Group A & H	Other A & H	Workers Compen- sation	Other Liability	Auto Liability	Auto Physical Damage	Aircraft	Fidelity and Surety	Burglary and Theft	Boiler and Machinery	Credit	Misc.	Totals	Dividends
		162,567 										162,567 	15,354
							-						
		 391,853		 390,526	 427,846							(127) 1,210,225	

												600,153	
			109	8,095	10,599							 19,177	
			 296,181	92,189	326,075						 75	418,368 296,256	
			267,752	2,638,325	3,732,082							10,954,800	
			44 =00										
		308,427	11,796 88,466	36,103 8,611	22,521 7,775							1,589,155 107,894	
		2,297,191	1,856,005	1,469,413	647,133		10,562	406				8,443,737	88,280
		583,531 6,792,395	1,288,150 	995,536	873,567 							5,994,567 6,792,395	
		197,932 513,087					18,760 				3,420,259	3,636,951 513,087	
		823,670 	3,747,687	63,907 	4,753		100					895,081 3,747,787	 138,294
		878,521 96,476		41,930 38,702	5,243 13,793				162,163 			2,098,329 174,127	732
			264,794									15,599,441	
			4 040 040	2 404 454	4 040 202			44.070	004.000			40.000.704	
			1,819,842 	3,491,451	1,919,303 5,089,703			41,072 	224,932			18,036,761 5,089,703	
		10,698	 135,723	239,924	 7,876		 7,071		37			414,039	
156	 397	 615,185	661,030	2,249,139	 1,638,697		 69,145	1,790	 4,692		24,640	9,513,028	
				(1,007,995) 2,043								(1,007,995) 2,129	
		 429,711	 481,299	131,721	75,166		750		83,471			2,129	 890
								_					
				185,375	381,508							685,196	
							400.750					404.057	
		 1,716,198	990,293	6,254,332	 2,465,157	275,204	186,753 		 1,860			461,957 11,767,588	
		1 160 691	202 200	90.035	22 900		(1.400)	669	1 700			1 501 010	
		1,160,681 	292,290 7,139	80,035 199,432	32,899 321,905		(1,400) 		1,788 			1,581,819 678,515	
		 213,827	 267,748	 3,930,714	 10,750							 7,688,630	
		213,027	207,740	3,930,714	10,750							7,000,030	
		2,979										2,979	
	535,967 	1,587,944 	6,891,241 (295)	3,374,843 813,763	774,557 820,151	31,122	224,370	17,732	477,286 15,086	32,200		27,429,411 2,896,019	
		194,832	585,943	476,447	421,644			6,681	195,392			12,092,477	4,693
		422,520	106,598	178,286	142,346				97,080			4,997,036	4,319
		967,190	2,215	13,558	10,787				4,260			1,194,128	3,319
		1,064,931 29,912	4,488,592 (3,915)	1,068,187	569,882		1,372,430	29,972	79,139 			14,980,599 29,729	44,109
		29,912	(3,913)		-							236,523,951	

Table 3 - Fire, Casualty and Multiple Line Companies - Direct Premiums Written by Classification - Iowa Business - 2023

Name of Company	Fire	Allied Lines	Farm Owners	Home Owners	Commercial	Ocean Marine	Inland Marine	Financial Guaranty	Medical Malpractice	Earthquake
Non-lowa Casualty Companies										
Navigators Insurance Company					94,976	530,609	140,592			
Netherlands Insurance Company					34,570					
New England Insurance Company										
New England Reinsurance Corporation										
New Hampshire Insurance Company	3,104	3,974			138,133	33,562	1,709,462			59
New York Marine and General Ins Company	12	28,354			471,833	92,561	34,915			
NGM Insurance Company										
NLC Mutual Insurance Company										
NORCAL Insurance Company									84,692	
NorGUARD Insurance Company										
North Pointe Insurance Company										
North River Insurance Company	182,987				78,547		115,445			
North Star Mutual Insurance Company	3,024,697	3,559,434	10,950,643	20,768,845	2,450,429		809,813			
Northland Insurance Company							1,106,381			
NorthStone Insurance Company										
NOVA Casualty Company					384,269		119,125			
Nutmeg Insurance Company				655,236			703			603
Oak River Insurance Company										
Oakwood Insurance Company										
OBI America Insurance Company										
OBI National Insurance Company	-									
Obsidian Insurance Company							38,078			
Obsidian Pacific Insurance Company										
Occidental Fire & Casualty Company of NC		1,156					50,175			
Odyssey Reinsurance Company										
Ohio Casualty Insurance Company	17,551	72,401	16,252		185,901		1,277,113			
Ohio Farmers Insurance Company					8,825					
Ohio Indemnity Company							2,125,512			
Ohio Security Insurance Company Old Guard Insurance Company	44,795 21,856	58,324 46,595	171,461 		2,664,713 1,843,899		54,137 123,643			(37) 994
					, ,					
Old Republic General Insurance Corporation										
Old Republic Insurance Company Old Republic Security Assurance Company							402,362			
Old Republic Security Assurance Company Old Republic Surety Company										
Old United Casualty Company										
Omaha National Insurance Company										
OnStar National Insurance Company Openly Insurance Company										
Owners Insurance Company	293,377	855,306		448,215	40,353,460		3,360,261			59,543
Pacific Employers Insurance Company	18,179	30,250			141,270		4,912			
Pacific Indemnity Company				3,822,959	103,570		801,612			65,455
Pacific Specialty Insurance Company Pacific Star Insurance Company										580
Palomar Specialty Insurance Company							3,939			
Park National Insurance Company										
Postpor Poincuror - Communication (1)										
Partner Reinsurance Company of the U.S. PartnerRe America Insurance Company										
Partners Mutual Insurance Company Partners Mutual Insurance Company	1,054,713	17,495		3,328,452	1,322,282		417,706			
Patriot General Insurance Company	1,004,713			3,020,402	1,322,202		417,700			
Peak Property and Casualty Ins Corporation										
Peerless Indemnity Insurance Company				566,263			1,044			16
Peerless Indemnity Insurance Company Peerless Insurance Company				566,263			1,044			
Pekin Insurance Company	45,491	95,447		3,552,282	11,524,867		255,241			
Pekin Select Insurance Company										
Peninsula Indemnity Company				_						
Peninsula Insurance Company										
Penn Millers Insurance Company	5,151,704	1,717,789					727,825			
Penn-America Insurance Company					(1,740)					
Pennsylvania Insurance Company										
Pennsylvania Lumbermens Mutual Ins Co	784,917	303,333					75,943			24,029

Group A & H	Other A & H	Workers Compen- sation	Other Liability	Auto Liability	Auto Physical Damage	Aircraft	Fidelity and Surety	Burglary and Theft	Boiler and Machinery	Credit	Misc.	Totals	Dividends
			2,956,302	1,708,694	206,310							5,637,483	
		2,632,630	 5,786	 9,705	 7,958			 522	 4,481			 4,549,376	
								022	4,401				
		7,837 	1,388,335	133,167	23,093		 47,398					2,180,107 47,398	
		 813,236										84,692 813,236	
		010,200										010,200	
	 106,825	65,530 437,596	1,877,745 2,993,956	120,454 409,704	83,975 275,022		 55,727					2,147,703 4,655,809	7,738
		437,590	2,993,930	8,398,348	13,802,956							65,814,254	
			110,469	6,556,309	4,942,549							12,715,708	
		2,149,556										2,149,556	86,579
		9,822	226,979	75,647	37,553							853,395	
		 225,911		621,006	549,300							1,826,848 225,911	
		124,396										124,396	
			30,740	899,962		39,387						1,008,167	
			2,000	169,851	78,850							302,032	
		372,827	812,181	48,484	18,582		645,015		2,716			3,469,023	
		103	43,718	1,781	2,317		280,871		812	4 700 004		338,427	
		420,954	 222,629	 448,807	295,762		4,630		2,509	4,720,221 		6,850,362 4,384,054	
		255,099	294,352	206,239	126,926		784	40	67,337			2,987,764	
		29,497	22,851									52,348	
		15,961,073	6,590,641	3,724,926	1,110,092	4,437,089	5,953			496,360	191,094	32,919,589	
			 741				1,733,859					1,734,600	
		 6,886,552	 6,899,227	33,032,050	 54,077,365		 49,572	3,206				146,318,132	
		35,292	4,058	2,688					11,816			248,465	
		486,096	154,536	229,133	1,009,443		93,047	7,339	16,595			6,789,785	172,574
												580	
												3,939	
		1,380,531	1,208,638	2,479,753	3,480,151							14,689,721	56,158
												E67.000	
												567,323	
		2,838,645	2,103,714	2,989,267	3,646,162		32,429	986				27,084,532	
		397,532										397,532	
		 1,217,116	 4,145,391	 1,266,707	 1,201,778			 48,122	209,350			 15,685,782	
			(101)	1,200,707	1,201,770				209,550			(1,841)	
		152 	 503,496	 313,273	 176,204		6,563 1,710	 140	 54,318			6,715 2,237,363	
		ı I	JUJ,490	313,213	170,204		1,710	140	54,518			2,231,303	ı

Table 3 - Fire, Casualty and Multiple Line Companies - Direct Premiums Written by Classification - Iowa Business - 2023

	ı				T T	1			1	
Name of Company	Fire	Allied Lines	Farm Owners	Home Owners	Commercial	Ocean Marine	Inland Marine	Financial Guaranty	Medical Malpractice	Earthquake
Non-lowa Casualty Companies										
Pennsylvania Manufacturers' Assoc Ins Co					614,102		287,779			
Pennsylvania Manufacturers Indemnity Company										
Pennsylvania National Mutual Cas Ins Co										
Permanent General Assurance Corporation										
Permanent General Assurance Corp of Ohio				-						
Petroleum Casualty Company										
Philadelphia Indemnity Insurance Company	8,256	131,551	241		11,942,482		103,292		2,955	
Phoenix Insurance Company Pie Casualty Insurance Company	149,338	25,072	571,566 		13,835,188		192,669			
Pie Insurance Company				-						
Pinnacle National Insurance Company			_	_						
PinnaclePoint Insurance Company										
Pioneer Specialty Insurance Company	179,397	229,663		260,537			299,055			69
Plateau Casualty Insurance Company Platte River Insurance Company							412,340			
Plymouth Rock Assurance Preferred Corp										
Point Specialty Insurance Company				471 026			(720)			
Praetorian Insurance Company Preferred Employers Insurance Company				471,926 			(728)			
Preferred Professional Insurance Company							-		130,600	
Prescient National Insurance Company										_
Previsor Insurance Company										
ProAssurance Indemnity Company, Inc.									777,692	
ProAssurance Insurance Company of America ProCentury Insurance Company									419,728 	
Producers Agriculture Insurance Company		104,763,613								
Professionals Advocate Insurance Company										
Progressive Advanced Insurance Company										
Progressive Casualty Insurance Company										
Progressive Classic Insurance Company				-						-
Progressive Commercial Casualty Company										
Progressive Direct Insurance Company										
Progressive Max Insurance Company				4,343,140	357,320		 6,732,218			
Progressive Northern Insurance Company Progressive Northwestern Insurance Company				4,343,140	357,320		0,732,210			
Progressive Preferred Insurance Company Progressive Specialty Insurance Company										
Progressive Universal Insurance Company							1,053,554			
Property and Casualty Ins Co of Hartford				969,689	19,250		10,189			595
Property-Owners Insurance Company										
ProSelect Insurance Company									471,299	_
Protective Insurance Company							(1,178)			
Protective Property & Casualty Insurance Co										
Providence Washington Insurance Company QBE Insurance Corporation	 4,749	47,693		(4,614)	(1,034)					
QBE Reinsurance Corporation										
QPIC Insurance Company										
R.V.I. America Insurance Company										
Radnor Specialty Insurance Company										
Redwood Fire and Casualty Insurance Company										
Regent Insurance Company	194,406	216,917	_	_	61,723		(344)			(74)
Renaissance Reinsurance U.S. Inc.										
Republic Fire and Casualty Insurance Company Republic Indemnity Company of America										
Republic Indemnity Company of California			-				_			
Repwest Insurance Company							487,228			
Response Insurance Company										
Response Worldwide Direct Auto Insurance Co										
Response Worldwide Insurance Company										
RLI Insurance Company					57,165	220,367	402,424			

Group A & H	Other A & H	Workers Compen- sation	Other Liability	Auto Liability	Auto Physical Damage	Aircraft	Fidelity and Surety	Burglary and Theft	Boiler and Machinery	Credit	Misc.	Totals	Dividends
		1,641,869 295,589	314,635 35,571	36,113	27,520							2,922,018 331,160	
				2,870,393 1,480,375	1,736,147 691,041							4,606,540 2,171,416	
	79,287		5,244,083	3,473,213	1,699,884		281,817	20,067				22,987,128	
		9,377,062	767,806 	775,045 	448,617 				14,690			26,157,053	92,046
		342,729										342,729	
					_								
		6,590,523 1,818,816	 797,546	 3,647,122	 4,092,265			 4,597	 51,758			6,590,523 11,380,825	118,532 8,763
			113,864									526,204	
				-			137,250					137,250	
		 1,731,904	 147	11,080	1,599							2,215,927	 11,594
		 186,620	 16,834	 57,225								 391,279	
			10,634	51,225									
		192 1,486,182										192 1,486,182	
			22,010									799,702	
												419,728	
												404 700 040	
												104,763,613	
			2,182,290	 172,429,071	 185,498,580							 371,542,619	
			 291,961	 110,006,205	 114,234,408							 225,586,128	
		(560,565)	8,425	366,964	481,662				62			1,296,271	
		37,510 353,315	9,748 2,823,123	 296,552	 460,937		 62 150					518,557 3,994,899	
			760,634	290,552	400,937		62,150 					760,634	
 1,474,351		 960,216	 2,059,702	 61,458	 1,787	 1,131,535	1,000					 5,736,843	 123
				_	-							40.000	
		 1,948,633	43,209					51 				43,260 1,948,633	
		67,947	18,304	(1,590)	(1,938)	_	(586)	(81)				554,683	
			10,304		(1,936)		(380)						
				6,176	_		11,205					504,609	
				(72) 	(98) 	-						(170) 	
		33,028	1,359,374	46,369	63,225		188,762					2,370,714	

Table 3 - Fire, Casualty and Multiple Line Companies - Direct Premiums Written by Classification - Iowa Business - 2023

				1				1	,	
Name of Company	Fire	Allied Lines	Farm Owners	Home Owners	Commercial	Ocean Marine	Inland Marine	Financial Guaranty	Medical Malpractice	Earthquake
Non-lowa Casualty Companies										
Rochdale Insurance Company										
Roche Surety and Casualty Company, Inc.										
Rock Ridge Insurance Company							5,341			
Rockford Mutual Insurance Company										
Rockwood Casualty Insurance Company										
Root Insurance Company										
Root Property & Casualty Insurance Company										
RSUI Indemnity Company	1,123,845	800,593					83,584			111,718
Rural Community Insurance Company		178,231,354								
Rural Trust Insurance Company					461,617					
SAFECO Insurance Company of America	257,945	737,877		6,950,036	79,170		246,014			882
SAFECO Insurance Company of Illinois										
SAFECO Insurance Company of Indiana										
Safeco National Insurance Company										
SafePort Insurance Company										
Safety First Insurance Company										
Safety National Casualty Corporation										
Safeway Insurance Company										
Sagamore Insurance Company Samsung Fire & Marine Ins Co., Ltd. (USB)					1,089	67,096				
Samsung File & Marine ins Co., Ltd. (OSB)					1,009	07,090				
Scor Reinsurance Company										
Scottsdale Indemnity Company		2,248					3,998			
SECURA Insurance Company	557,149	839,689	12,126,599	42,168	9,272,393		477,202			11,082
SECURA Supreme Insurance Company	27,289	47,190	3,128,667	6,155,322	2,754,809		5,926			16,513
Securian Casualty Company							7,078,048			
Security First Insurance Company										
Security National Insurance Company					89,778					
Select Insurance Company										
Selective Insurance Company of America	1,712,152	2,072,302			952,137		1,189,719			
Selective Insurance Co of South Carolina	385,188	578,862		10,057,800	393,913		414,287			
Selective Insurance Co of the Southeast	1,307,581	4,678,726			554,249		653,914			
Seneca Insurance Company, Inc.					75,992		284,086			
Sentinel Insurance Company, Ltd.					775,285					
Sentruity Casualty Company										
Sentry Casualty Company										
Sentry Insurance Company	389,643	808,648			67,070		48,179			1,139
Sentry Select Insurance Company	201,815	288,851					2,826,447			1,385
Sequoia Insurance Company										
Service American Indemnity Company Service Lloyds Insurance Company										
SFM Mutual Insurance Company										
SFM Safe Insurance Company										
SFM Select Insurance Company	450.005									
Shelter General Insurance Company Shelter Mutual Insurance Company	459,925 1,576,292	535,151 2,030,990	 493,787	 10,777,742	642,185		339,149			68 18,209
Shelter Reinsurance Company										
Silver Oak Casualty, Inc.							12 213			
SiriusPoint America Insurance Company Society Insurance, a mutual company					7,098,461		12,213			
Sompo America Fire & Marine Insurance Co										
Somno America Insurance Company	93,617	2,489,062					97,947			
Sompo America Insurance Company Southern General Insurance Company	93,617	2,489,062					97,947			
Southern Insurance Company Southern Insurance Company										
Southwest Marine and General Insurance Co										
SPARTA Insurance Company										
Specialty Risk of America					730,401					
Spinnaker Insurance Company				1,474,581	730,401		25,547			
St. Paul Fire and Marine Insurance Company	4,856	14,865			607,947					
St. Paul Guardian Insurance Company					371,241					
St. Paul Mercury Insurance Company					75,703					

5.137 (2.439) 36.304	Group A & H	Other A & H	Workers Compen- sation	Other Liability	Auto Liability	Auto Physical Damage	Aircraft	Fidelity and Surety	Burglary and Theft	Boiler and Machinery	Credit	Misc.	Totals	Dividends
5,137 (2,432) 34,394														
5,137 (2,432) 34,394														
- 1 5177 (2.432) 51,384														
			39,431										39,431	
													178,231,354	
1			456,328	405,987	87,063	101,145							1,512,140	
				372,911	6,129,544	8,348,293		39,080					23,161,752	
			336,971										336,971	
								_						
- 7,041,942 5,077,816 5,242,081 5,24														
- 7,041,942 5,077,816 5,242,081 5,24														
3,471,758 979,981 3,350,518 4,472,083 - 1,726 1005 198,383 - 24,607,270 332,628 - 20,104,861														
			2,000,402	1,400,200	4,002,002	0,010,004		10,014	0,210	100,070			20,700,000	02,201
			3,042,532						-					_
			6,391,392											
			3,490,593										3,490,393	
		1												
- 3,503,390 - 3,50														
16,672,471			3,503,390										3,503,390	
6,322,146 6,322,146 15,720 8,174,653			43,138										43,138	
				1,009,454	8,972,503	12,291,236			31,314				38,182,860	
442,501 375,413 24,710 14,772 869,610 869,610														
103,472 21,723 6,617 9,123 3,607,674 131,812 549,046 138,100 171,521 59,259 9,123 3,607,674 130,435 130,435 130,435 576,444 576,444 576,444 1,294,015 1,294,015 1,032 2,278,247 35,134 25,424 2,168 371,241														
			549 046	138 100	171 521	59 250				9 123			3 607 674	
				EG2 644									1 204 045	
35,134 25,424 2,168 690,394 371,241														
				35,134		-							690,394	
130 70.439				 736									371,241 76,439	

Table 3 - Fire, Casualty and Multiple Line Companies - Direct Premiums Written by Classification - Iowa Business - 2023

Name of Company	Fire	Allied Lines	Farm Owners	Home Owners	Commercial	Ocean Marine	Inland Marine	Financial Guaranty	Medical Malpractice	Earthquake
Non-lowa Casualty Companies										
Ot Dead Deate this becomes Comment										
St. Paul Protective Insurance Company	400.004	07.500		 570 040			40.000			4 000
Standard Fire Insurance Company	123,094	87,532		576,043	209,841	37,703	10,698			1,203
Standard Guaranty Insurance Company	1,130,013	2,609,399		12,803						
Standard Property and Casualty Insurance Co										
Star Casualty Insurance Company										
Star Insurance Company					855,863		1,495,116			
Starr Indemnity & Liability Company	92,288				538	211,524	13,679,463			
Starr Specialty Insurance Company	32,200					211,524				
StarStone National Insurance Company						78,043	285,150			
State Automobile Mutual Insurance Co	416,468	546,768	5,803,559	24,098	183,201		73,134			10,430
State / laternessie matual meatanes es	110,100	0.0,700	0,000,000	2.,000	100,201		70,707			10,100
State Farm Classic Insurance Company										
State Farm Fire and Casualty Company		4,000,646	27,638,039	295,607,269	38,812,476		9,706,551		65,589	636,810
State Farm General Insurance Company										
State Farm Mutual Automobile Ins Co										
State National Insurance Company, Inc.	31,502	31,569		1,746	341,446	543,446	255,339			
. ,,		,		, -		, -	,			
State Volunteer Mutual Insurance Company										
Stillwater Insurance Company					7,120					
Stillwater Property and Casualty Ins Company	4,262	21,734		1,470,273			1,270			474
Stonetrust Commercial Insurance Company										
Stonewood Insurance Company										
• •										
Stonington Insurance Company										
Stratford Insurance Company		47,238,163				40,630				
SU Insurance Company							23,908,246			
SummitPoint Insurance Company										
Sun Surety Insurance Company										
Sunz Insurance Company										
SureTec Insurance Company										
Sutton National Insurance Company						69				
Swiss Re Corporate Solutions America Ins Cor	95,770	69,724				8,491	33,493			5,453
Swiss Re Corporate Solutuions Elite Ins Corp	2,583,408	954,925			104,348		5,129			51,670
Swiss Re Corp Solutions Premier Ins Corp										
Swiss Reinsurance America Corporation										
Syncora Guarantee Inc.										
T.H.E. Insurance Company	2,825	4,290					14,061			
TDC National Assurance Company										
Teachers Insurance Company				525,991			4,120			554
Technology Insurance Company, Inc.							58,692			
Tesla Insurance Company										
Tesla Property & Casualty, Inc.										
TIG Insurance Company										
	[
TNUS Insurance Company										
Toa Reinsurance Company of America										
Toggle Insurance Company				22,242						
Tokio Marine America Insurance Company	854,435	734,582			601	316,113	4,374			
Topa Insurance Company										
Toyota Motor Insurance Company										
Traders Insurance Company										
Trans Pacific Insurance Company										
Transatlantic Reinsurance Company										
TransGuard Ins Company of America, Inc.	15,294	13,966					234,602			
Transportation Insurance Company	8,036	5,503			796,453		145,215			76
Transverse Insurance Company										
TravCo Insurance Company										
TravCo Personal Insurance Company										
Travelers Casualty and Surety Company										
	[
Travelers Casualty and Surety Co of America										
Travelers Casualty Company										
Travelers Casualty Company of Connecticut										
Travelers Casualty Insurance Co of America					1,686,772					
Travelers Commercial Casualty Company										

Group A & H	Other A & H	Workers Compen- sation	Other Liability	Auto Liability	Auto Physical Damage	Aircraft	Fidelity and Surety	Burglary and Theft	Boiler and Machinery	Credit	Misc.	Totals	Dividends
		4,070,120	 16,070	 10,105,847	12,344,395		4,293					27,586,840	 22,706
												3,752,215	
		573,210	42,193	81,123	57,866		9,641					3,115,012	21
137,474		1,139,468 660,391	3,225,832	302,856	61,730	2,801,500	35,037				38,163 	21,725,874 660,391	 135,790
		667,880	401,734	623,337	178,419	605,943						2,840,505	
		121,661	912,340	1,180,945	923,731		1,304	3,571	39,258			10,240,468	56,975
		 3,763,892	 19,271,703	 14,866,399	 15,770,189		 253,671					430,393,233	
					 273,272,478						_		
3,813,627	17,407,478	110,886	(14,058) 1,742,673	176,802,152 45,645	5,192,416	 521,444	21,091			14,296		471,281,675 8,853,498	124
			 9,986									7,120 1,507,999	
		162,624										162,624	
		45,215 	179,252 70,298	6,628	572 							231,666 47,349,091	
					_							23,908,246	
		1,421,297 					 109,974					1,421,297 109,974	4,324
		244,019										244,019	
							 136,806					136,806	
	 283,617	515 	 4,644,353	 654	 396		 2,775,978		 25,663			584 7,943,592	
					34,959				377,098			4,111,537	
					 		54,323 					54,323 	
		27,132 	108,377 280,452	1,958					211 			158,854 280,452	
				89,451	97,404							717,520	
		 6,643,428	134,057		97,404							6,836,177	8,838
		8,675			_							8,675	
												 22,242	
		53,487	64,863	575,854	62,496	179,416			472,969			3,319,190	
_		-									_		
			298,520 									298,520	
		7,495										7,495	
		 12,968	 43,336	 83,568	 38,964			 671				443,369	
		838,129	28,878	99,388	77,505		18					1,999,201	587
			8,700 			165,294 						173,994	
		 3,777,380					 18,704					 3,796,084	 50,924
			25,896,166				9,347,195 	945,909				36,189,270 	
				 439,044	 380,881							2,506,697	

Table 3 - Fire, Casualty and Multiple Line Companies - Direct Premiums Written by Classification - Iowa Business - 2023

Name of Company	Fire	Allied Lines	Farm Owners	Home Owners	Commercial	Ocean Marine	Inland Marine	Financial Guaranty	Medical Malpractice	Earthquake
Non-lowa Casualty Companies										
Travelers Commercial Insurance Company				1,026,605		100	5,336			531
Travelers Constitution State Ins Company										
Travelers Home & Marine Insurance Company				8,811,862		81,260	28,897			8,243
Travelers Indemnity Company	6,403,922	10,493,045	123,759		1,776,087		158,032			99,813
Travelers Indemnity Company of America	318,051	71,168	599,135	49,205	6,084,184	3,417	84,506			239
Travelers Indemnity Company of Connecticut	4,735	18,593	158,382		4,353,885		250			
Travelers Personal Insurance Company				29,473,336		719	63,116			12,749
Travelers Personal Security Insurance Co Travelers Property Casualty Co of America	5,582,106	 640,668	 156,873		10,065,113	 1,222,837	9,401,762			 5,119
Travelers Property Casualty Insurance Co										
Trenwick America Reinsurance Corporation										
Triangle Insurance Company, Inc.					9,271,441					
Trinity Universal Insurance Company										
Trisura Insurance Company				46,168			39,633			
Triton Insurance Company										
Triumphe Casualty Company										
TRM Specialty Insurance Company				4 004 075						
Trumbull Insurance Company Trustgard Insurance Company				1,981,875			8,505			2,324
Twin City Fire Insurance Company					555,291					
Typtap Insurance Company										
U.S. Specialty Insurance Company		130,825					48,255			
U.S. Underwriters Insurance Company										
United Casualty and Surety Insurance Company										
United Financial Casualty Company										_
United Guaranty Residential Ins Co of NC										
United States Fidelity and Guaranty Company										
United States Fire Insurance Company					150,099		3,139,539			
United States Liability Insurance Company United Wisconsin Insurance Company	2,700,442						129,234			
Unitrin Auto and Home Insurance Company										
Unitrin Direct Insurance Company				(17)						
Unitrin Preferred Insurance Company				<u></u> ′						
Unitrin Safeguard Insurance Company				51			341			
Universal Fire & Casualty Insurance Company	10,142	10,142			52,210					
Universal Property & Casualty Insurance Co				1,237,076						
Universal Surety Company										
Universal Surety of America Universal Underwriters Insurance Company										
Universal Underwriters of Texas Insurance Co										
USAA Casualty Insurance Company	64,206	282,805		8,280,995		2,213	227,378			16,497
USAA Casualty insurance Company USAA General Indemnity Company	52,268	353,964		8,023,149		2,213	186,073			9,315
USPlate Glass Insurance Company										
Utica Mutual Insurance Company					17,635					
Valley Forge Insurance Company	804	995			1,429,216					12
Vanliner Insurance Company					56,339		7,083			
Vantage Risk Assurance Company					16 456					
Vantapro Specialty Insurance Company Verlan Fire Insurance Company	 341,018	 163,719			16,456 					
Victoria Fire & Casualty Company			_							
Vigilant Insurance Company				1,233,127	443,101		145,055			13,878
Viking Insurance Company of Wisconsin										
Virginia Surety Company, Inc.										
Warner Insurance Company										
Watford Insurance Company			_							
Wausau Business Insurance Company										
Wausau Underwriters Insurance Company WCF National Insurance Company										
WCF National Insurance Company WCF Select Insurance Company										
Wellfleet Insurance Company										

Group A & H	Other A & H	Workers Compen- sation	Other Liability	Auto Liability	Auto Physical Damage	Aircraft	Fidelity and Surety	Burglary and Theft	Boiler and Machinery	Credit	Misc.	Totals	Dividends
			2.007	0.000	0.000							4.050.004	
			3,927	6,803	9,622							1,052,924	
			34,144	74,953	81,304							9,120,663	
		7,772 (15)	1,928,337 523,088	2,694,656 418,397	1,324,757 277,376				695,392 5,558			25,705,572 8,434,309	14,055 371
		(13)	020,000	+10,007	211,510				3,330			0,404,000	371
		18,980,191	110,213	7,974,385	2,355,277				970			33,956,880	416,015
			89,509 									29,639,429	
		8,256,077	33,657,867	4,238,769	1,601,735			11,923	1,997,318			76,838,167	61,879
		-											
		1,997,385	1,902,372	1,609,090	1,658,868				291,189			16,730,345	230,596
			 4,216	 282,894	60,429		 59,407				5,058	497,805	
										280,691	978,436	1,259,127	
		1,854,999										1,854,999	
				161,154	83,920				69			2,237,846	
		 12,537,887	3,665,172	 119,523	 25,172		 184,865	56,557				 17,144,467	6,491
			 890,091			 559,555	103,285	16,055				1,748,066	
			392									392	
		-					63,404					63,404	
										417		417	
	8,007,853	 107,805	 41,883	 331,134	 196,134		210 417,904					210 12,392,351	
			3,227,751					13,532				6,070,959	
		2,423,239										2,423,239	2,421
												(17) 	
			(177)	(1,191)	(1,242)							(2,218)	
			397				42,257		22			115,170	
		_										1,237,076	
							432,538					432,538	
			 250,698				4,875 				 1,822,799	4,875 2,073,496	
												2,070,430	
			240 562	/ 060 E00	9 600 600							22 500 994	226 205
			248,562 129,195	4,868,589 5,111,711	8,608,636 8,769,495							22,599,881 22,635,169	226,305
		19,015 1,335,908	358,905 210,123	 240,114	 184,543		47,816 		 7,020			443,371 3,408,734	 8,516
									,,,,,				2,212
		484,895 	293,695 491,889	216,762	72,436 							1,131,210 491,889	
			58,130	437,589	334,453							846,628	
									28,917			533,654	
	800	1,468,999	57,164	43,632	195,486		5,002	2,704	26,793			3,635,741	48,380
			668,982	21,609,895	7,587,340 						936	29,197,235 669,919	
		1,395										1,395	
		29,466 20,012										29,466 20,012	
759,619	(222,345)											591,816	

Table 3 - Fire, Casualty and Multiple Line Companies - Direct Premiums Written by Classification - Iowa Business - 2023

		Allied	Farm	Home		Ocean	Inland	Financial	Medical	
Name of Company	Fire	Lines	Owners	Owners	Commercial	Marine	Marine	Guaranty	Malpractice	Earthquake
Non-lowa Casualty Companies										
Wellfleet New York Insurance Company										
Wesco Insurance Company	36,089	53,609			606,079		8,645			128
West American Insurance Company	(352)	(1,840)	189,266		74,018		(37)			
West Bend Mutual Insurance Company	7,902,789	18,524,834		67,092,872	8,899,312		7,063,667			170,398
West River Insurance Company						-		-		
Westchester Fire Insurance Company	15,466	6,702			79,937		559,864			580
Western National Assurance Company	305,286	437,409					413,332			764
Western National Mutual Insurance Company	1,055,609	1,535,794		7,856,037	104,560		1,560,366			2,919
Western Surety Company										
Westfield Champion Insurance Company	2,048	5,281			778,243		29,281			424
Westfield Insurance Company	356,067	570,629	9,406,674	404,418	6,234,976		346,340			365,455
Westfield National Insurance Company	414	1,667	247,610	3,372,388	680,506		114,035			12,714
Westfield Premier Insurance Company	3,327	7,023			270,208		29,434			211
Westfield Select Insurance Company										
Westfield Superior Insurance Company	1,321	4,244			540,012		32,922			185
Westfield Touchstone Insurance Company	21,540	34,706			302,291		10,388			73
WestGUARD Insurance Company										
Westport Insurance Corporation	(92,039)	(49,600)				5,351	76			(5,159)
White Pine Insurance Company										
Williamsburg National Insurance Company					63,661					
Wilshire Insurance Company							12,564			
Work First Casualty Company										
Wright National Flood Insurance Company		901,567								
XL Insurance America, Inc.	5,868,411	1,489,946			10		358,373			393,681
XL Insurance Company of New York, Inc.										
XL Reinsurance America Inc.										
XL Specialty Insurance Company		91,191				370,177	1,535,168			
XLNT Insurance Company										
YCI, Inc.										
Yosemite Insurance Company										
Zale Indemnity Company										
Zenith Insurance Company										
ZNAT Insurance Company										
ZPIC Insurance Company										
Zurich American Insurance Company	5,163,991	8,531,059			902,049	137,297	6,403,523			23,153
Zurich American Insurance Co of Illinois			-		51,803					
Total Non-lowa Casualty Companies	171,013,985	1,300,607,652	89,419,091	925,720,348	460,544,010	13,186,060	301,369,130	2,640,055	36,374,590	4,048,910
Total Casualty Companies	217,720,808	1,733,737,751	302,683,114	1,216,141,722	599,830,342	13,250,715	334,629,562	2,640,055	43,169,831	5,034,360

Group A & H	Other A & H	Workers Compen- sation	Other Liability	Auto Liability	Auto Physical Damage	Aircraft	Fidelity and Surety	Burglary and Theft	Boiler and Machinery	Credit	Misc.	Totals	Dividends
		156,179										156,179	
480,687		4,528,001	1,110,598	2,771,832	519,727			47		335,631	343,309	10,794,381	15,827
		221,888	1,461	40,884	33,083				(51)			558,320	
		37,570,990	30,202,926	36,961,597	48,315,329		1,067,279	16,633	1,790,704			265,579,329	2,628,052
		73,890	720,661			130,488	337,981		12,677			1,938,246	
		1,545,625	1,874,224	915,359	890,106			5,131	89,727			6,476,963	
		4,875,477	4,509,743	4,404,533	4,959,835		107,035	32,847	277,558			31,282,313	35,502
			44,971				5,343,023					5,387,994	
		38,908	141,119	80,220	49,208		123	69	28,835			1,153,759	
		0.070.740							400.000				
		2,270,540	4,198,956	801,393	821,524		1,220,697	11,594	190,268			27,199,530	87,894
		254,909 169,877	227,976	1,527,497 16,235	1,994,430		449	27 10	19,348			8,453,970 531,831	
		109,677	22,978	10,235	8,038				4,490			331,631	
		9,581	55,738	69,486	42,993		150		14,139			770,771	
		0,001	00,700	00,400	42,000		100		14,100			770,771	
		110,315	23,482	32,786	20,237		14		14,150			569,982	
			(468,262)				(38,978)		(20,570)			(669,181)	
		5,235		62,140	30,270							161,306	
			2,204	44,933	14,118							73,819	
		231,744										231,744	
								05.440	4.574.504			901,567	
		563,010	2,660,323	29,738	150			35,440	1,574,524			12,973,606	
		1,664,847	7,258,448	27,029	30,777	1,659,998	41,871	122,290	16			12,801,812	
		469,358										469,358	
	8,432,547	27,133,354	12,863,755	9,481,586	4,370,079		866,791	21,455	1,207,755			85,538,393	
		2,688,242	99,985	291,809	285,595							3,417,434	
12,024,669	58,394,516	571,360,857	545,189,640	1,079,010,206	1,194,008,048	23,377,184	56,940,783	3,402,378	29,192,462	12,449,707	12,304,355	6,902,578,610	11,153,991
, 5 _ 7, 5 5 5	30,007,010	5,550,007	3.0,.00,0-10	.,5.5,510,200	.,,,,,,,,,,,,,,,,,,,,,,,,,,,,,,,,,,,		30,0 70,7 00	5, .52,570	20,.02,.02	,0, . 01	.2,004,000	2,552,575,670	, . 30,001
12,028,644	58,397,094	693,890,145	713,883,299	1,368,619,698	1,568,838,034	23,377,184	80,542,207	3,619,423	35,808,951	12,449,707	14,254,604	9,054,547,224	21,478,373

Table 4 - Fire, Casualty and Multiple Line Companies - Direct Losses Paid by Classification - Iowa Business - 2023

Name of Company	Fire	Allied Lines	Farm Owners	Home Owners	Commercial	Ocean Marine	Inland Marine	Financial Guaranty	Medical Malpractice	Earthquake
lowa Casualty Companies										
Acadia Insurance Company					1,616,583					
Addison Insurance Company	505,595	1,445,440			248,764		278,675			
Agri General Insurance Company		48,839,787								
Allied Property and Casualty Ins Co		49,679		39,215,771	953,581		136,977			
AMCO Insurance Company	632,776	3,982,649		24,738,889	8,497,997		836,004			
ARAG Insurance Company										
Berkley Assurance Company Berkley Casualty Company							2,850			
Berkley National Insurance Company					137,516		763,055			
Berkley Prestige Insurance Company										
Berkley Regional Insurance Company					136,777					
BHHC Special Risks Insurance Company										
BITCO General Insurance Corporation					99,370		478,703			
BITCO National Insurance Company Carolina Casualty Insurance Company					139,975		248,370			
, , ,										
Chiron Insurance Company										
Clermont Insurance Company					 5 000 040					
Continental Western Insurance Company CUMIS Insurance Society, Inc.					5,820,910 351,276		68,932			
CUMIS Specialty Insurance Company, Inc.										
Depositors Insurance Company		28,934		55,923,742	2,587,422		306,985			
EMC Property & Casualty Company	148,540	2,661,585			159,624					
EMC Reinsurance Company										
EMCASCO Insurance Company	582,209	22,295,231			571,967					
Employers Mutual Casualty Company	5,257,168	29,669,892		(370)	2,849,789		1,117,242			
Farm Bureau Property & Casualty Ins Co			119,222,938	83,864,460	9,837,781		1,543,833			
Farmers Mutual Hail Ins Co of Iowa	2,537,023	118,620,096		1,021,101			36,059			
Fidelity and Guaranty Insurance Co		5,742			212,771					
FMH Ag Risk Insurance Company		5,128,298								
Great Plains Casualty, Inc.										
Grinnell Compass, Inc.										
Grinnell Mutual Reinsurance Company		2,868,476		278,950	22,615,466		1,977,594			
Grinnell Select Insurance Company					474 500					
GuideOne America Insurance Company GuideOne Elite Insurance Company					171,530 626,367					
GuideOne Insurance Company					2,083,578					
GuideOne National Insurance Company		60,663								
GuideOne Property & Casualty Ins Co GuideOne Specialty Insurance Company					71,965					
Illinois EMCASCO Insurance Company										
IMT Insurance Company	612,006	7,073,081		22,056,117	(8,247)		556,723			
Intrepid Casualty Company					′					
Intrepid Insurance Company					115,392					
Intrepid Specialty Insurance Company Iowa Medical Mutual Insurance Company										
Key Risk Insurance Company										
Merchants Bonding Company (Mutual) Merchants National Bonding, Inc.										
MFS Mutual Insurance Company	98,713		219,087	1,094,304						
Midwest Family Advantage Insurance Co										
Midwest Family Mutual Insurance Company				1,843,107	9,696,952		6,834			
Milbank Insurance Company	330,740	363,706		3,067,557			(1,500)			
National Indemnity Company of Mid-America							98,013			
National Indemnity Company of the South Nationwide Agribusiness Insurance Co	 3,006,214	 3,300,913	 44,927,461	 3,891,450	 32,156,524		 991,204			
-										
NCMIC Insurance Company Northfield Insurance Company										
Petroleum Marketers Management Ins Co										
Pharmacists Mutual Insurance Company				380,517	557,503		(160)		14,463	
Plaza Insurance Company										

Group A & H	Other A & H	Workers Compen- sation	Other Liability	Auto Liability	Auto Physical Damage	Aircraft	Fidelity and Surety	Burglary and Theft	Boiler and Machinery	Credit	Misc.	Totals
		236,017		77,853	165,316	_						2,095,770
		2,589,285	157,899	255,403	716,705				19,318			6,217,084
				 1,381,965	 4,526,737				 44,319			48,839,787 46,309,028
		2,104,333	169,500	8,296,019	11,233,508				5,618			60,497,293
											519,354	519,354
		 46,790		 35,113	 16,029							 100,782
		48,638		8,692	92,778							1,050,679
		46,488		4,512 	7,063		(5) 					194,835
		4,914,723	9,410	1,246,230	1,033,398							7,781,836
		955,040		30,000	7							1,373,392
		515,559										515,559
		545,862			9,661							555,523
		1,107,976		290,020	 875,151				 22,285			8,116,342
			4,795,117	14,719	148,646		144,479					5,523,169
	_											
		1,244,773	400,306	15,873,281	22,166,824				36,219			98,568,486
		4,846,209	105,661	281,585	298,996				151,731 			8,653,932
		4,479,483	3,188,005	1,562,534	1,556,498				154,711			34,390,638
		18,095,757	22,298,856	7,253,960	4,867,733		496,455		530,669			92,437,150
		2,709,238	5,398,569	41,700,651	80,018,602							344,296,072
		 90,118	143,191 	1,520,905	2,276,559							126,154,934 308,631
												5,128,298
					665,018							665,018
				2,015,043	7,788,632							9,803,675
		6,237,897 397,017	11,188,114 	9,362,045 20,101,394	15,167,319 34,939,088							69,695,861 55,437,497
												171,530
	_	91,853										718,220
		593,456		218,653	60,439							2,956,125
												60,663
		174,366										246,331
		2,282,314	4,260,757	1,518,250	3,606,772		(568)					41,957,206
		 313,685										 429,077
				5,484								5,484
	-											
		86,062		25,327								111,389
	_						309				-	309
												1,412,104
		895,014										895,014
		1,581,112		1,924,764	2,195,454				28,698			17,276,919
				925,863	976,151 443,710							5,662,517
				1,130,673 	443,710							1,672,396
		6,819,929	1,731,236	19,108,268	25,097,025				152,589			141,182,811
			 674.256									674.256
		310,353	674,356	90,722	 120,811				 7,278			674,356 1,481,487
		26,017										26,017

Table 4 - Fire, Casualty and Multiple Line Companies - Direct Losses Paid by Classification - Iowa Business - 2023

Name of Company	Fire	Allied Lines	Farm Owners	Home Owners	Commercial	Ocean Marine	Inland Marine	Financial Guaranty	Medical Malpractice	Earthquake
lowa Casualty Companies										
Professional Solutions Insurance Company										
Riverport Insurance Company					29,436					
StarNet Insurance Company					1,151,235		182,608			
State Auto Property & Casualty Ins Co	576,227	309,460		1,127,122	738,457		11,678			
Transamerica Casualty Insurance Company							637			
Tri-State Insurance Company of Minnesota					170,275					
UFG Specialty Insurance Company										
Union Insurance Company					829,710					
Union Insurance Company of Providence	495,932	4,909,441		(1,742)	101,739					
United Fire & Casualty Company	3,299,016	2,499,249		428,351	904,086		2,105,077			
Wadena Insurance Company				23,652,521	8,674,373		545,230			
Western Agricultural Insurance Company		37,546,135	3,207,658	8,663,654	10,788,415		124,695			
Total Iowa Casualty Companies	18,082,159	291,658,457	167,577,144	271,245,501	125,696,859		12,416,318		14,463	

REPORT OF IOWA INSURANCE DIVISION

Group A & H	Other A & H	Workers Compen- sation	Other Liability	Auto Liability	Auto Physical Damage	Aircraft	Fidelity and Surety	Burglary and Theft	Boiler and Machinery	Credit	Misc.	Totals
		201,527		49,918	312,027							592,908
		128,919		142,377	195,165							1,800,303
		42,309	315,470	66,705	66,361							3,253,790
												637
		414,949			365				15,244			600,833
		1,463,316	266,173	1,584,538	1,196,354				20,842			5,360,932
		655,736	66,875	3,418	39,688							6,271,088
		5,507,664	7,280,731	3,494,160	3,009,725		(12,078)	1,451	135,961			28,653,393
		435,781	10,905	17,264,858	30,351,798							80,935,466
		2,843,525		3,430,960	5,269,547							71,874,589
		76,079,090	62,461,131	162,296,862	261,511,660		628,592	1,451	1,325,482		519,354	1,451,514,519

Table 4 - Fire, Casualty and Multiple Line Companies - Direct Losses Paid by Classification - Iowa Business - 2023

Name of Company	Fire	Allied Lines	Farm Owners	Home Owners	Commercial	Ocean Marine	Inland Marine	Financial Guaranty	Medical Malpractice	Earthquake
Non-lowa Casualty Companies										
21st Century Casualty Company										
21st Century Centennial Insurance Company										
21st Century Indemnity Insurance Company										
21st Century Insurance Company										
21st Century North America Insurance Co										
21st Century Premier Insurance Company										
Accelerant National Insurance Company										
Accident Fund General Insurance Company										
Accident Fund Insurance Company of America										
Accident Fund National Insurance Company										
Accredited Surety and Casualty Company, Inc.					86,951		170,925			
ACE American Insurance Company					798,041	15,445	43,250			
ACE Fire Underwriters Insurance Company		440.040.747			41,561		20.405			
ACE Property and Casualty Insurance Company ACIG Insurance Company		140,946,717 			140,308		20,495			
ACSTAR Insurance Company										
ACUITY, A Mutual Insurance Company	1,050,632	7,193,308		5,231,686	6,373,236		1,006,502			
Admiral Indemnity Company										
Aegis Security Insurance Company										
Affiliated FM Insurance Company	406,140	1,473,646					68,800			
Affirmative Direct Insurance Company					 388,450	 (400,562)	 840,340			
AGCS Marine Insurance Company Agraria Insurance Company					366,430	(400,502)	040,340			
AIG Assurance Company										
AIG Property Casualty Company				983,529		54,487	19,221			
AIU Insurance Company										
Alamance Insurance Company										
Alaska National Insurance Company										
Alea North America Insurance Company										
All America Insurance Company										
Allegheny Casualty Company										
Allianz Global Risks US Insurance Company	10,948,774	66,818								
Allianz Reinsurance America, Inc.										
Allied Eastern Indemnity Company										
Allied Insurance Company of America					363,914					
Allied World Insurance Company					1,990					
Allied World National Assurance Company										
Allied World Specialty Insurance Company					7,088		25,590			
Allmerica Financial Alliance Insurance Co					369,014		16 424			
Allmerica Financial Benefit Ins Company					309,014		16,424			
Allstate Fire and Casualty Insurance Company										
Allstate Indemnity Company				3,243,116	931,772		53,746			
Allstate Insurance Company				1,262,023	118,653		30,730			
Allstate North American Insurance Company Allstate Northbrook Indemnity Company										
Allstate Property and Casualty Ins Company				4,586,318			129,350			
Allstate Vehicle and Property Insurance Co				25,700,434			76,892			
Alpha Property & Casualty Insurance Company										
ALPS Property & Casualty Insurance Company										
AMBAC Assurance Corporation										
American Access Casualty Company										
American Agri-Business Insurance Company		131,330,169								
American Agricultural Insurance Company		5,725,672								
American Alternative Insurance Corporation American Automobile Insurance Company					10,060 					
		5E 000		1 214 104			1 217 905			
American Bankers Insurance Co of Florida American Builders Insurance Company		55,003		1,314,194			1,217,895			
Am Business & Mercantile Ins. Mut, Inc.										
, an Dasiness & Mercanac IIIs. Mul, IIIc.										
American Cas Co of Reading, Pennsylvania					3,217					

Group A & H	Other A & H	Workers Compen- sation	Other Liability	Auto Liability	Auto Physical Damage	Aircraft	Fidelity and Surety	Burglary and Theft	Boiler and Machinery	Credit	Misc.	Totals
		2,572			(358)							 2,215
		2,012			(000)							2,210
							4 04 4					4.044
		9,953,985					4,214					4,214 9,953,985
		4,694,655										4,694,655
		3,177,826										3,177,826
			4,758	51,923								314,556
	40,315	1,867,129	4,852,506	5,408,548	(1,960)							13,023,274
	 1,084,129	7,045 57,387	50,000 24,829,848	195,443	 3,151							98,606 167,277,478
		6,657,879	1,355,225	5,188,616	8,307,782		 (15,749)		309,217			42,658,334
7,321				72,638	(217)							79,742
												1,948,586
												828,228
		9,495		19,388	235,866							1,321,986
		424.060										434.060
		434,969										434,969
			(210,889)									10,804,703
				41,962	175,940							581,817
												1,990
			64,575									64,575
			3,913,309									3,945,987
		815 108,472										815 493,910
		,										
			1,000,000	19,704,517 1,579,939	28,834,588 667,789							48,539,105 7,476,360
			112,240	934,829	582,188							3,040,662
			1,826	1,477,078	957,953							7,152,525
												25,777,326
												131,330,169
												5,725,672
		 112,427		 31 528	 50 663	106,252						116,312 203,618
		112,427		31,528	59,663							∠∪3,618
			1,820,273				7,829				144,134	4,559,327
		 25,446										 25,446
		518,391		126,258	27,362							25,446 675,228
			6,611			3,235						9,846

Table 4 - Fire, Casualty and Multiple Line Companies - Direct Losses Paid by Classification - Iowa Business - 2023

		<u> </u>								
		Allied	Farm	Home		Ocean	Inland	Financial	Medical	
Name of Company	Fire	Lines	Owners	Owners	Commercial	Marine	Marine	Guaranty	Malpractice	Earthquake
Non-lowa Casualty Companies										
American Compensation Insurance Company										
American Contractors Indemnity Company										
American Economy Insurance Company				4,348,888			35,481			
American Empire Insurance Company										
American Equity Specialty Insurance Company										
American European Insurance Company										
American Family Connect Insurance Company										
American Family Connect Prop and Cas Ins Co				1,086,351						
American Family Home Insurance Company										
American Family Insurance Company			3,351,870	35,330,238	8,766,159		234,255			
American Family Mutual Insurance Co, S.I.		117,166	3,772,884	49,277,051	13,836,315		140,071			
American Fire and Casualty Company			105,072		166,809					
American Guarantee & Liability Ins Company		3,468,377			870,966					
American Hallmark Insurance Company of Texas					859,520					
American Home Assurance Company		64,778								
American Interstate Insurance Company										
American Interstate Ins. Company of Texas										
American Liberty Insurance Company										
American Mercury Insurance Company										
American Modern Home Insurance Company		617,663		45,178	13,165		456,397			
American Modern Property & Casualty Ins Co	652,131	3,690,510		3,777,197			56,143			
American Modern Select Insurance Company	10,000									
American National General Insurance Company				913						
American National Property & Casualty Co	44,534	679,640		3,771,793	515,686		59,708			
American Pet Insurance Company							2,469,542			
American Reliable Insurance Company	14,893	78,983	129,458	249,443	307,242		126,139			
American Road Insurance Company										
American Security Insurance Company		59,842		26,793			150,643			
American Select Insurance Company			575,290	20,112,117	2,257,930		177,596			
American Sentinel Insurance Company										
American Southern Home Insurance Company					10,343					
American Standard Ins Co of Wisconsin										
American States Insurance Company										
American States Insurance Co of Texas										
American States Preferred Insurance Co										
American Strategic Insurance Corp.	54,712	442,627		22,058,335			23,051			
American Summit Insurance Company										
American Surety Company										
American Underwriters Insurance Company					116 271		671 504			
American Zurich Insurance Company					116,371		671,524			
Amerisure Insurance Company					524,330					
Amerisure Mutual Insurance Company					213,217					
Amerisure Partners Insurance Company					10,610					
AMEX Assurance Company AmFed Advantage Insurance Company							21,479 			
AmEnd Casualty Insurance Company										
AmFed Casualty Insurance Company AmFed National Insurance Company										
Amguard Insurance Company					1,498,603		3,774			
Amica Mutual Insurance Company		105,698		2,928,664		1,653	13,394			
AmTrust Insurance Company										
Ansur America Insurance Company										
Applied Undwrtrs Captive Risk Assur Co, Inc										
Arch Indemnity Insurance Company										
Arch Insurance Company	(152,250)				207,235		763,087			
Arch Property Casualty Insurance Company										
Arch Reinsurance Company										
Argonaut Great Central Insurance Company										
Argonaut Insurance Company						227,140	1,304,213			
Argonaut-Midwest Insurance Company										
ARI Insurance Company										
			,							

Group A & H	Other A & H	Workers Compen- sation	Other Liability	Auto Liability	Auto Physical Damage	Aircraft	Fidelity and Surety	Burglary and Theft	Boiler and Machinery	Credit	Misc.	Totals
		170,237 					19,123					170,237 19,123
				(675)								4,383,694
				354,360 133,358	993,085 89,799							2,433,796 223,157
		60,511		18,804,302	28,219,646							94,766,980
	1,243,096	131,671	1,540,383	13,922,776	19,940,905							103,922,321
	1,243,090	38,890	1,540,363	13,922,770	6,421							317,192
		671,977		52,368	44,917							5,108,605
				17,263	20,156							896,939
		118,655	2,791	(16)	18							186,226
		4,816,912										4,816,912
		14,426										14,426
											 14,897	 14,897
				1,039	1,750							1,135,191
			0.054	40.000	444.000				740			0.005.000
			3,051	10,986 252,709	114,239				746 			8,305,002 262,709
					8							921
		1,324	75,859	1,781,250	2,125,114	4,909				226,586		9,286,403
												2,469,542
			24,910	(12,919)	167,610							1,085,759
											2,906,324	2,906,324
			259,354						404 605			496,633
		207,676		3,232,053	6,228,659				101,625 			32,892,946
				452,079	7,431 333,653							17,774 785,732
		122,823										122,823
												22,578,725
		2,973,387	(8,388)	23,519	148,296							3,924,710
		1,268,421 1,058,233	 42,804	263,612 66,849	52,184 55,073							2,108,547 1,436,175
		603,600	42,004	4,813	42,265							661,288
	201,172											222,651
		 540 407			404 444							
		518,197 	26,467	65,581 448,354	121,114 761,164							2,233,735 4,258,927
		43,495		897	701,104							44,392
		56										56
	281	1,943,042	563,353	2,029,836	697,574		273,571			333,599		6,659,328
		 250,922	730,000									 2,512,275
		74,613	730,000	47,099	36,945							158,658

Table 4 - Fire, Casualty and Multiple Line Companies - Direct Losses Paid by Classification - Iowa Business - 2023

Name of Company	Fire	Allied Lines	Farm Owners	Home Owners	Commercial	Ocean Marine	Inland Marine	Financial Guaranty	Medical Malpractice	Earthquake
Non-lowa Casualty Companies										
Artison and Truskers Cosyelty Company										
Artisan and Truckers Casualty Company Ascot Insurance Company						27,861				
Ascot Surety & Casualty Company						27,001				
Aspen American Insurance Company					487,116	25,611	98,119		(157)	
Association Casualty Insurance Company					1,174,070					
Assured Guaranty Corp.										
Assured Guaranty Municipal Corp.										
Atain Insurance Company						873,671				
AtHome Insurance Company										
Atlantic Specialty Insurance Company					21,929	114,841	83,028			
Atlantic States Insurance Company	163,260			1,356,657	3,027,791		6,182			
Atradius Trade Credit Insurance, Inc.										
Austin Mutual Insurance Company	1,124,448	4,445,164			314,231		91,884			
Auto Club Group Insurance Company										
Auto Club Property-Casualty Insurance Co										
Automobile Ins Company of Hartford CT	81	54,261								
Auto-Owners Insurance Company	18,806,943	395,310	3,792,672	70,791,668	16,112,069		2,133,894			
Auto-Owners Specialty Insurance Company										
AVEMCO Insurance Company							101,800			
AXIS Insurance Company		(681,513)				3,163	105,078			
AXIS Reinsurance Company										
Badger Mutual Insurance Company	11,855	62,565		2,731,411	1,797,376					
Bankers Insurance Company Bankers Standard Insurance Company										
Bar Plan Mutual Insurance Company										
BCS Insurance Company					296,826		334,930			
Bearing Midwest Casualty Company Beazley America Insurance Company, Inc.										
Beazley Insurance Company, Inc.						12,250				
Benchmark Insurance Company					109,246					
Berkley Insurance Company										
Berkshire Hathaway Assurance Corporation										
Berkshire Hathaway Direct Insurance Company	27,614	6,100			255,527					
Berkshire Hathaway Homestate Insurance Co	1,382	88,695			330,069		73,833			
Berkshire Hathaway Specialty Insurance Co							807,058			
Blackboard Insurance Company										
BlueShore Insurance Company										
Bondsman Insurance Company										
BrickStreet Mutual Insurance Company										
Bristol West Insurance Company										
Brotherhood Mutual Insurance Company					6,279,507					
Buckeye State Mutual Insurance Company										
Build America Mutual Assurance Company										
Bureau Veritas Inspection & Insurance Co California Casualty & Fire Insurance Company										
California Casualty General Ins Co of OR				326,331						
California Casualty Insurance Company California Insurance Company										
Cameron National Insurance Company										
CAMICO Mutual Insurance Company										
CampMed Casualty & Indemnity Company, Inc.										
Canal Insurance Company							154,315			
Capitol Indemnity Corporation										
Caterpillar Insurance Company										
Catlin Insurance Company, Inc.										
Cedar Insurance Company										
Celina Mutual Insurance Company	9,950	108,164	1,368,329	1,564,248	943,570		48,758			
Censtat Casualty Company										
Central Mutual Insurance Company										
Central States Indemnity Co. of Omaha							242,205			

	Group A & H	Other A & H	Workers Compen- sation	Other Liability	Auto Liability	Auto Physical Damage	Aircraft	Fidelity and Surety	Burglary and Theft	Boiler and Machinery	Credit	Misc.	Totals
1,876,037 1,060,304 4,241,746 7,698,847 1,000 1,275,857 1,366,851 1,266,263 1,													
1,876,037 1,060,304 4,241,746 7,698,847 1,000 1,275,857 1,366,851 1,266,263 1,													
1,679,077													
55,517 190 861,288 163,563													27,861
1,000													624,676
			55,517		851,288	163,563							2,244,438
8													
													 .
													873,671
													434,606
- 405 480,017 257886 57889 57889 2,112,495 - 5,60 5,60 5,60 5,60 5,60 5,60 5,60 5,60			1,912,163	9,000	2,123,974	1,348,047				19,339			9,966,413
2.2525.860													
1,579,037 1,060,04 4,241,748 7,899,847 1,000 1,1													9,232,930 6,972,251
- 1879,037 1,060,304 4,241,748 7,699,847 - 1,000 - 126,7													
													54,342
													126,714,494
68,676 (601,648) 175,971 35,605 (601,648) 175,971 35,605 (601,648) 175,971 35,605 (601,648) 175,971 35,605 (601,648) 175,971 35,605 (601,648) 175,971 35,605 (601,648) 175,971 35,605													
													152,184 (894,669)
198.251 5.436 560,851 1.286,283 28,901				,									
- 634,517													6,654,028
216,691													28,901
216,691			-										634,517
408,351 13,409													
408,351													848,447 87,636
742,364 — 192,831 (38,621) — 3,446 — <td></td>													
													713,434
1,502,252	742,364		192,831	(38,621)		3,446							1,009,265
307,920 10,885 8,037 66 1,627,856 975													38,501
1,502,252													616,083
1,199,746 1,772,576 1,151,280						705,146		(661)					3,170,584
1,199,746		1,502,252		975									2,310,285
1,199,746													
244,162 25,318 96,286 34,347 6,66 244,162 25,318 96,286 34,347 6,66													1,199,746
1,975,663 754,263					1,772,576	1,151,280							2,923,856
			244,162		25,318	96,286				34,347			6,679,620
215,127 465,829 1,00													
					215 127	465 829							1,007,287
1,975,663 754,263 2.8 3,529,670													
1,975,663 754,263 2.8 3,529,670													
3,529,670 3,529,670													2,884,241
													3,529,670
					·								
112,053 2,500 205,445 446,429 4,8													 4,809,446
													70,406
													1,533,440

Table 4 - Fire, Casualty and Multiple Line Companies - Direct Losses Paid by Classification - Iowa Business - 2023

Name of Company	Fire	Allied Lines	Farm Owners	Home Owners	Commercial	Ocean Marine	Inland Marine	Financial Guaranty		Earthquake
Non-lowa Casualty Companies										
Centre Insurance Company										
Centurion Casualty Company							3,563			
Century Indemnity Company										
Century-National Insurance Company				1,446						
Cerity Insurance Company										
Charter Oak Fire Insurance Company		151,673	385,324		2,830,828		289,878			
Cherokee Insurance Company										
Chicago Insurance Company					183,825					
Chubb Indemnity Insurance Company										
Chubb National Insurance Company					51,107					
Church Insurance Company										
Church Mutual Insurance Company, S.I.		911,314			4,963,387					
CIM Insurance Corporation										
Cimarron Insurance Company, Inc.										
Cincinnati Casualty Company		161,057		494,773	3,379,474		13,969			
Cincinnati Indemnity Company	82,047	465,331			2,297,605		63,143			
Cincinnati Insurance Company	173,174	1,505,067		3,808,669	13,840,800		998,869		1,000,387	
Citizens Insurance Company of America		651,608			55,478					
City National Insurance Company										
Clarendon National Insurance Company										
Clear Blue Insurance Company	3,881,861						204			
Clear Spring Property and Casualty Company										
Clearcover Insurance Company										
CM Regent Insurance Company										
CM Select Insurance Company					329,361					
Coalition Insurance Company										
Coface North America Insurance Company										
Coliseum Reinsurance Company										
Colonial American Casualty & Surety Co Colonial Surety Company										
Colony Specialty Insurance Company							88,283			
Columbia Insurance Company										
Columbia Mutual Insurance Company					1,452,610					
Columbia National Insurance Company					1,430,175					
Commerce and Industry Insurance Company										
Compass Insurance Company										
Concert Insurance Company										
Consolidated Insurance Company Consolidated National Insurance Company										
Constitution Insurance Company										
Consumers Insurance USA, Inc.							0.000.017		454.000	
Continental Casualty Company	837,905				2,289,980		3,932,343		154,969	
Continental Indomnity Company							20 106			
Continental Indemnity Company Continental Insurance Company					144,381	9,200	28,106			
Commona modrano Company					,	0,200				
Contractors Bonding and Insurance Co										
COPIC Insurance Company									1,333,854	
CorePointe Insurance Company										
Country Casualty Insurance Company Country Mutual Insurance Company		890,751 1,900		 19,859,188	2,596,985		 64,817			
Country Mutual Insurance Company		1,500		19,009,100	2,030,300		04,017			
Country Preferred Insurance Company				2,529,576			4,140			
Courtesy Insurance Company										
Crestbrook Insurance Company			23,002	810,496	307,618		17,817			
Cronus Insurance Company Crum & Forster Indemnity Company		21,386			 14,641					
orani a i orace indenning company		21,500			14,041]
Crum and Forster Insurance Company										
Curative Insurance Company of Illinois										
Dairyland Insurance Company										
Dairyland National Insurance Company										
Dealers Assurance Company										

Group A & H	Other A & H	Workers Compen- sation	Other Liability	Auto Liability	Auto Physical Damage	Aircraft	Fidelity and Surety	Burglary and Theft	Boiler and Machinery	Credit	Misc.	Totals
												3,563
		5,821										5,821
												1,446
		1,545,380	12,025	1,490,070	1,550,401							8,255,578
		113,391		496,422	544,569							1,154,382
		656,685										183,825 656,685
		290,578										341,685
		,										,,,,,
		272.002			447.005							
		373,993		27,475	117,635							6,393,804
		156,472										156,472
		913,875	16,253	86,140	595,683							5,661,222
		3,300,910	162,796	124,992	498,125							6,994,948
		1,656,890	102,790	1,406,702	2,671,281			320,779	5,024,159			43,164,335
		99,457										806,543
		22,622										22,622
												3,882,064
		330,613	7,486									338,099
												 329,361
												020,001
										119,630		119,630
												00.000
												88,283
		319,853		454,052	290,704							2,517,219
		83,650		8,286	42,614							1,564,725
		502,695	64,667			559,669						1,127,031
			12,100									12,100
			4.000.050									
	10,707,804	412,524	4,620,359	60,532	115,984		2,350				331,307	23,466,057
		577,425										605,531
		403,991	27,795	62,171	255,895							903,432
			1,993									1,993
			11,512									1,345,366
				(27,863)	1,177,180							1,149,316
				345,840	342,435							1,579,026
				2,353,171	3,399,528							28,275,588
				3,711,823	7,005,982							13,251,522
											117,446	117,446
		845,211	2,162,271	1,132,168	486,752							5,785,334
		7,390										 43,417
		.,000										. 5,
				81,707	25,137							106,844
				01,707	25,137							106,644
			41,886								1,348,058	1,389,944

Table 4 - Fire, Casualty and Multiple Line Companies - Direct Losses Paid by Classification - Iowa Business - 2023

Name of Company	Fire	Allied Lines	Farm Owners	Home Owners	Commercial	Ocean Marine	Inland Marine	Financial Guaranty	Earthquake
Non-lowa Casualty Companies									
Dentists Insurance Company									
Developers Surety and Indemnity Co									
Diamond Insurance Company									
Diamond State Insurance Company					28,415				
Digital Advantage Insurance Company									
Direct National Insurance Company									
Donegal Mutual Insurance Company									
Dorinco Reinsurance Company									
Eastern Advantage Assurance Company									
Eastern Alliance Insurance Company									
Eastern Atlantic Insurance Company									
EastGUARD Insurance Company									
Economy Fire & Casualty Company									
Economy Preferred Insurance Company									
Economy Premier Assurance Company				349,066					
Electric Insurance Company									
Elephant Insurance Company									
Empire Fire and Marine Insurance Company									
Employers Assurance Company									
Employers Compensation Insurance Company									
Employers Insurance Company of Nevada									
Employers Insurance Company of Wausau	329,350								
Employers Preferred Insurance Company									
Enact Financial Assurance Corporation Encompass Indemnity Company	62,940			6,729,460			8,457		
	,			2,1 = 2, 1 = 2			2,		
Encompass Insurance Company									
Encompass Insurance Company of America									
Endurance American Insurance Company						501,821			
Endurance Assurance Corporation									
Equity Insurance Company									
Essentia Insurance Company							837,603		
Esurance Insurance Company				1,956,825					
Esurance Insurance Company of New Jersey									
Esurance Property and Casualty Ins Company				6,357					
Euler Hermes North America Insurance Company									
Everest Denali Insurance Company									
Everest National Insurance Company							52,942		
Everest Premier Insurance Company									
Everest Reinsurance Company									
Everett Cash Mutual Insurance Co.									
Evergreen National Indemnity Company									
Everspan Insurance Company									
Excess Share Insurance Corporation									
Executive Risk Indemnity Inc. Explorer Insurance Company									
		4.000.00=							
Factory Mutual Insurance Company Fair American Insurance and Reinsurance Co		1,683,937							
Fair American Insurance and Reinsurance Co Fairmont Farmers Mutual Insurance Company	224,134	 51,679							
Falls Lake National Insurance Company	53,628	101,217							
Farmers Alliance Mutual Insurance Company									
Farmers Casualty Insurance Company									
Farmers Direct Property & Casualty Ins Co				141,634					
Farmers Group Property & Casualty Ins Co				788,473			13,463		
Farmers Insurance Company, Inc.				1,937,010	135,100				
Farmers Mutual Insurance Co of Nebraska									
Farmers Property & Casualty Ins Company				3,536,723			13,418		
Farmington Casualty Company					32,285				
FCCI Insurance Company									
Federal Insurance Company	156,516	519,436		254,939	3,473,309	87,697	3,029,615		
Federated Mutual Insurance Company	913,320	5,688,375			1,158,550		515,353		

Other A & H Compension Chellity Ch	1,378,433 1,378,433 1,654 162,110 957,094 439,272 544,338 43,026 444,385 76,271
183,855	183,855 28,415 1,378,433 1,654 162,110 957,094 439,272 544,338 43,026 444,385
183,855	183,855 28,415 1,378,433 1,654 162,110 957,094 439,272 544,338 43,026 444,385
183,855	183,855 28,415 1,378,433 1,654 162,110 957,094 439,272 544,338 43,026 444,385
1,378,433	28,415 1,378,433 1,654 162,110 957,094 439,272 544,338 43,026 444,385
1,378,433	1,378,433 1,654 162,110 957,094 439,272 544,338 43,026 444,385
1,378,433	1,378,433 1,654 162,110 957,094 439,272 544,338 43,026 444,385
1,378,433	1,378,433 1,654 162,110 957,094 439,272 544,338 43,026 444,385
1,654	1,654 162,110 957,094 439,272 544,338 43,026 444,385
1,854	1,654 162,110 957,094 439,272 544,338 43,026 444,385
162,110	 162,110 957,094 439,272 544,338 43,026 444,385
162,110	162,110 957,094 439,272 544,338 43,026 444,385
162,110	162,110 957,094 439,272 544,338 43,026 444,385
380,160 576,934	957,094 439,272 544,338 43,026 444,385
	957,094 439,272 544,338 43,026 444,385
	439,272 544,338 43,026 444,385
	 43,026 444,385
	 43,026 444,385
	43,026 444,385
	444,385
76,271	
1,546,606 1,237 691	
1,546,606 1,237 691	
	1,877,884
1,313,599 2,491,453	475,147
	10,605,909
195,947	890,138
195,947	78,726
	1,033,550
2,917,856 4,580,086 187,254 187,254 569,880 11,656 13,801 23,264	1,956,825
187,254 187,254 187,254 187,254 187,254 187,254	27,222
286,059 14,036 88,412 4,930	7,504,298 187,254
569,880 11,656 13,801 23,264	
	393,438
004.450 (004.000)	671,543
234,458 (224,083)	10,375 203,887
41,335	41,335
3,772	3,772
419,860	419,860
502 674	2,187,608
503,671 831,127	831,127
13,442	289,255
3,012,147 1,763,261 (565) 56,050	4,985,738
1,054 17,576	
	18,631
641,324 600,476	
6,126,714 5,429,808	18,631 141,634 2,043,736
	18,631 141,634 2,043,736 13,628,632
458,365 717,541	18,631 141,634 2,043,736
15,144	18,631 141,634 2,043,736 13,628,632
	18,631 141,634 2,043,736 13,628,632 4,726,048 47,429
1,051,837 1,191,736 7,648,761 233,960 622,171 662,952 (1,806) 4,185 2,841,301 2,314,452 1,692,228 1,622,744 (527) 274,631	18,631 141,634 2,043,736 13,628,632 4,726,048

Table 4 - Fire, Casualty and Multiple Line Companies - Direct Losses Paid by Classification - Iowa Business - 2023

					l I			<u> </u>		
Name of Company	Fire	Allied Lines	Farm Owners	Home Owners	Commercial	Ocean Marine	Inland Marine	Financial Guaranty	Medical Malpractice	Earthquake
Non-Iowa Casualty Companies										
Federated Reserve Insurance Company	24,242	530,684					91,840			
Federated Service Insurance Company		863,883			164,059		99,584			
Fidelity and Deposit Company of Maryland					22,780					
Fidelity & Guaranty Ins Underwriters, Inc										
Fidelity Security Assurance Company										
Financial Casualty & Surety, Inc.										
Financial Pacific Insurance Company										
Finial Reinsurance Company										
Fireman's Fund Insurance Company					1,590,796		5,564			
Firemen's Insurance Co of Washington, D.C.					1,541,628					
First Acceptance Insurance Company, Inc.										
First American Property & Casualty Ins Co										
First Chicago Insurance Company										
First Colonial Insurance Company										
First Dakota Indemnity Company										
First Financial Insurance Company							271,460			
First Guard Insurance Company										
First Liberty Insurance Corporation		11,251		117,134						
First National Ins Company of America										
FirstComp Insurance Company										
Fletcher Reinsurance Company										
Florida Casualty Insurance Company										
Florists' Mutual Insurance Company		170,763								
Foremost Insurance Company Grand Rapids, MI	2,198,832	5,111,920		5,588,249		128,696	16,029			
Foremost Property and Casualty Ins Company				259,436						
Foremost Signature Insurance Company										
Forge Insurance Company										
Fortitude Casualty Insurance Company										
Fortress Insurance Company Fortuity Insurance Company										
Founders Insurance Company										
Frank Winston Crum Insurance Company										
Frankenmuth Insurance Company										
Freedom Specialty Insurance Company										
Fremont Insurance Company										
Garrison Property and Casualty Insurance Co	60,898	126,838		2,893,236			13,619			
Gateway Insurance Company										
GEICO Advantage Insurance Company										
GEICO Casualty Company										
GEICO Choice Insurance Company										
GEICO General Insurance Company										
GEICO Indemnity Company										
GEICO Marine Insurance Company						368,742				
GEICO Secure Insurance Company										
General Automobile Insurance Company, Inc.										
General Casualty Company of Wisconsin		1,156,448			6,644,193		13,617			
General Casualty Insurance Company										
General Insurance Company of America					11,997					
General Reinsurance Corporation										
General Security National Insurance Company							59,398			
General Star National Insurance Company										
Generali (United States Branch)							1,367,493			
Genesis Insurance Company										
GeoVera Insurance Company										
Glencar Insurance Company							538			
GLOBAL Reinsurance Corporation of America										
Government Employees Insurance Company										
Grain Dealers Mutual Insurance Company										
Grange Indemnity Insurance Company										
Grange Insurance Company										

Group A & H	Other A & H	Workers Compen- sation	Other Liability	Auto Liability	Auto Physical Damage	Aircraft	Fidelity and Surety	Burglary and Theft	Boiler and Machinery	Credit	Misc.	Totals
		1,020,359 658,956	85,019 48,514	233,422 84,459	376,055 492,002		 (150)		119,630			2,481,252 2,411,305
												22,780
		2,209										2,209
		2,921	42,499	40,000	(500)							1,681,280
		1,242,616		123,674	332,763				3,730			3,244,411
				209,196	66,411 					202,622		275,607 202,622
		5,347,844								202,022		5,347,844
		, ,										
												271,460
		 194,815		 1,114,500	289,215 109,569							289,215 1,547,269
		1,733,502										1,733,502
				40.070								
		107,070	5,597 442,269	18,879 226,165	36,451 1,032,668							338,759 14,744,829
				10,573	(13,104)							256,904
			293,480									293,480
				842,199	9,198							851,397
				1,493,948	2,627,846							7,216,385
				40.540.004								
				12,543,824	16,219,324							28,763,148
					,							
				850,480 918,566	1,080,814 1,528,837							1,931,294 2,447,403
				910,500	1,520,037							368,742
				5,436,614	9,353,461							14,790,075
		321,199	574,250	360	(2,134)							8,707,934
		362,339										362,339
			7,875	3,278	4,394							27,544
			8									59,406
												1,367,493
												 538
												550
				272,814	523,047 							795,860

Table 4 - Fire, Casualty and Multiple Line Companies - Direct Losses Paid by Classification - Iowa Business - 2023

Name of Company	Fire	Allied Lines	Farm Owners	Home Owners	Commercial	Ocean Marine	Inland Marine	Financial Guaranty	Medical Malpractice	Earthquake
Non-lowa Casualty Companies										
Granite Re, Inc.										
Granite State Insurance Company					316					
Graphic Arts Mutual Insurance Company										
Gray Casualty & Surety Company										
Gray Insurance Company										
Great American Alliance Insurance Company					35,000		616			
Great American Assurance Company							143,893			
Great American Insurance Company		68,429,891	5,901		2,925	219,142	445,898			
Great American Insurance Company of New York					86,545					
Great American Security Insurance Company										
Great American Spirit Insurance Company							294			
Great Divide Insurance Company										
Great Midwest Insurance Company										
Great Northern Insurance Company				1,672	3,575,112					
Great Northwest Insurance Company										
Great West Casualty Company							1,833,478			
Greater New York Mutual Insurance Co										
Greenwich Insurance Company							25,208			
Greystone Insurance Company										
Guarantee Company of North America USA										
Hallmark Insurance Company										
Hallmark National Insurance Company										
Hanover Insurance Company					96,891		226,202			
Hanover Insurance Company Harco National Insurance Company					230,001		3,109			
Trace National Insurance Company							3,109			
Harleysville Insurance Company		75,008			5,989,510					
Harleysville Lake States Insurance Company										
Harleysville Preferred Insurance Company										
Harfford Assident and Indompity Company				40 542	50,000 2,000,000					
Hartford Accident and Indemnity Company				49,542	2,000,000					
Hartford Casualty Insurance Company				11,264	267,652					
Hartford Fire Insurance Company	(154,002)				2,015,829		2,147,758			
Hartford Insurance Company of the Midwest		8,644		599,353						
Hartford Steam Boiler Inspection & Ins Co										
Hartford Steam Boiler Insp & Ins Co CT										
Hartford Underwriters Insurance Company					351,932					
Hastings Mutual Insurance Company		1	4,733,152	3,636,783	2,610,133		164,772			
Haulers Insurance Company, Inc.										
Hawkeye-Security Insurance Company HDI Global Insurance Company	446,218						16,450			
TIDI Global insulance Company	440,210						10,430			
Heritage Indemnity Company										
Hiscox Insurance Company Inc.					1,653		24,792			
Home-Owners Insurance Company										
Homeowners of America Insurance Company				53,647						
Homesite Insurance Company				4,102						
Homesite Insurance Company of the Midwest				18,514,941						
Horace Mann Insurance Company	29,651			114,867						
Horace Mann Property & Casualty Insurance Co				2,033,223						
Hornbeam Insurance Company										
Hornbeam Insurance Company										
Housing Authority Property Ins, A Mutual Co										
Housing Enterprise Insurance Company, Inc.					17,260					
Hudson Insurance Company		323,902			2 646 079					
Illinois Casualty Company Illinois Insurance Company					3,616,978					
										1
Illinois National Insurance Co.										
Imperium Insurance Company										
Incline Casualty Company Indemnity Insurance Company of North America			478,603			49,525	224,314			
Indemnity Insurance Company of North America Indemnity National Insurance Company			478,003			49,525	224,314			

Group A & H	Other A & H	Workers Compen- sation	Other Liability	Auto Liability	Auto Physical Damage	Aircraft	Fidelity and Surety	Burglary and Theft	Boiler and Machinery	Credit	Misc.	Totals
							164,226					164,226
		222,891	(95)	5,427	13,968							242,507
			20,750									20,750
		707.044			00.040							704.075
		707,041 3,958	17,334	66,304	22,318 765,731					250,520		764,975 1,247,740
	1,310,827	56	1,071,120	10,101	(17,578)	4,762,856	62,196			189,233		76,492,567
			102.047									86,545
			103,047									103,047
	104,709	61,718										166,722
419 602		204,152		25,490	21,876							251,518 418,692
418,692		 150,924	6,469	1,109,935	429,144							5,273,256
		0.504.007	4 700 570	40 700 000	40 007 000							25 220 004
		2,584,927	4,760,579	13,789,992	12,367,828							35,336,804
		92		112,162	3,208							140,670
				63,792								63,792
		44,042 7,440	56,503	29,364	 110,976			15,000				140,933 675,486
				61,945	49,789	430,745						545,588
		4 000		40.000								0.447.044
		1,223		42,696	38,904							6,147,341
					19,744							19,744
				9,188	12,219							71,407
		576,378		140,551	115,112							2,881,584
		567,737		49,508	47,179							943,340
		1,032,602	2,477,552	1,378,940	600,596							9,499,276
		71,263		35,958	40,983							756,201
		857,636 492,696	1,095 3,616	695,075 1,894,628	1,191,169 2,711,266							3,096,908 16,247,047
		492,090	3,010	1,094,028	2,711,200							10,247,047
			(237,500)									225,167
			531,516									557,961
												53,647 4,102
												18,514,941
				664,283 311,216	986,334 369,404							1,795,134 2,713,843
		(1,092)										(1,092)
												17,260
		254 240	1,296,821	29,227	(158,564)							1,491,386
		351,348 2,734	1,090,500									5,058,826 2,734
		139,239	22,338									161,577
		229,670		12,515	44,672 							286,857
		1,119,573	60,000	1,047,302	84,859							3,064,176

Table 4 - Fire, Casualty and Multiple Line Companies - Direct Losses Paid by Classification - Iowa Business - 2023

Name of Company	Fire	Allied Lines	Farm Owners	Home Owners	Commercial	Ocean Marine	Inland Marine	Financial Guaranty		Earthquake
Non-lowa Casualty Companies										
Independence American Insurance Company										
Indiana Insurance Company										
Indiana Lumbermens Insurance Company										
Infinity Insurance Company										
Inland Insurance Company										
Insurance Company of Illinois										
Insurance Company of North America										
Insurance Company of the South										
Insurance Co of the State of Pennsylvania										
Insurance Company of the West										
Integon Indemnity Corporation										
Integon National Insurance Company					288,032					
Integrity Insurance Company	64,025		492	234,897	6,215,888		7,161			
Integrity Property & Casualty Insurance Co				2,116,894	567,009		14,301			
Integrity Select Insurance Company				2,368,104	950,181		1,897			
International Fidelity Insurance Company										
Inverin Insurance Company										
Iowa American Insurance Company										
Iowa Mutual Insurance Company	6,490	114,955		3,591,428			15,772			
Ironshore Indemnity Inc.										
ISMIE Mutual Insurance Company										
Jefferson Insurance Company							2,381,918			
Jet Insurance Company										
Jewelers Mutual Insurance Company, SI					46,646		158,908			
JM Specialty Insurance Company										
Kin Interinsurance Nexus Exchange										
KnightBrook Insurance Company										
Lafayette Insurance Company										
Lancer Insurance Company							56,687			
Lemonade Insurance Company				639,357			265,439			
Lexington National Insurance Corporation										
Lexon Insurance Company										
Liberty Insurance Corporation				4,981,365			5,454			
Liberty Insurance Underwriters Inc.							25,869,963			
Liberty Mutual Fire Insurance Company				128,100	20,065,895		75,217			
Liberty Mutual Insurance Company				112,602		11,033	150,368			
Liberty Mutual Personal Insurance Company										
Liberty Personal Insurance Company										
Lio Insurance Company										
LM General Insurance Company										
LM Insurance Corporation				274,298						
LM Property and Casualty Insurance Company										
Lyndon Southern Insurance Company							5,338			
MAG Mutual Insurance Company Mainsail Insurance Company										
Wallisali Insurance Company										
Manufacturers Alliance Insurance Company										
Many Insurance Company										
Mapfre Insurance Company				4 157		11 527	460 244			
Markel American Insurance Company Markel Global Reinsurance Company				4,157 		11,537 	460,244			
Markel Incurance Company					E0 754		240.000			
Markel Insurance Company Massachusetts Bay Insurance Company					52,751 1,500		310,088			
Maxum Casualty Insurance Company					1,500					
MBIA Insurance Corporation										
Medical Mutual Ins Company of North Carolina										
Medical Protective Company								_	5 762 500	
Medical Protective Company Medicus Insurance Company									5,762,500	
MEDMARC Casualty Insurance Company										
MEDIVICITY Occounty Insurance Company										
MemberSelect Insurance Company				9,190,574						

Group A & H	Other A & H	Workers Compen- sation	Other Liability	Auto Liability	Auto Physical Damage	Aircraft	Fidelity and Surety	Burglary and Theft	Boiler and Machinery	Credit	Misc.	Totals
	62,120										414,131	476,251
	42,512	22,790										65,302
		4 775 050										
		1,775,358 2,252,762										1,775,358 2,252,762
		2,202,702										2,202,702
				(30)								(30)
			356,230	414,159	1,959,934							3,018,355
		5,415,910 13,992	1,524,008	4,343,207 2,239,520	3,234,945 2,169,038							21,040,531 7,120,754
		213		189,561	122,144							3,632,100
				,	,							2,22
							(3,325)					(3,325)
		28,595 105,606	6,000 1,249,752	 1,591,978	 1,646,718							34,595 8,322,699
	1,821,530		1,249,732	1,591,976	1,040,710							1,821,530
	,- ,											,- ,
												2,381,918
												205,554
		4 620 504										4 622 504
		1,632,501		 454,412	222,004							1,632,501 733,103
												904,796
		1,376,599	3,085,480	972,280	 148,707							10,569,885
3,717												25,873,680
		1,000,587	370,009	234,685	222,968				800,000			22,897,461
		00.400	229,445	00.000	(40,000)							574 545
		63,103	229,445	20,000 1,601,864	(12,006) 1,923,514							574,545 3,525,378
	11,597											11,597
				1,591,476	2,114,692							3,706,168
		6,605,244	25,598	72,527	71,681							7,049,348
		0,005,244	25,596		71,001							7,049,346
			83,522								125,985	214,846
		56,494		7,922								64,416
		1,001,434	344,632		5,874							1,827,877
	46,758	2,858,303	1,016,206	18,869	1,653							4,304,628
		127,106	300,468	12,487	184,372							625,933
												5,762,500
			650,000	1.064.227	006 202							650,000
				1,061,237	986,393							11,238,204

Table 4 - Fire, Casualty and Multiple Line Companies - Direct Losses Paid by Classification - Iowa Business - 2023

Name of Company	Fire	Allied Lines	Farm Owners	Home Owners	Commercial	Ocean Marine	Inland Marine	Financial Guaranty	Medical Malpractice	Earthquake
Non-lowa Casualty Companies										
MEMIC Indemnity Company										
Mendakota Insurance Company										
Mendota Insurance Company										
Merastar Insurance Company				321						
Meridian Security Insurance Company										
Metromile Insurance Company										
Metropolitan General Insurance Company							285,073			
MGA Insurance Company, Inc.										
MGIC Assurance Corporation										
Miami Mutual Insurance Company										
MIC General Insurance Corporation										
MIC Property and Casualty Insurance Corp										
Michigan Millers Mutual Insurance Company										
MICO Insurance Company	(7,429)	28,420		1,651,797			5,225			
Mid-American Fire & Casualty Co.										
Mid-Century Insurance Company					234,980					
Mid-Continent Casualty Company										
Middlesex Insurance Company	112,267	707,170					78,193			
Midwest Builders! Cocyetty Mutual Company					746,366		33,976			
Midwest Builders' Casualty Mutual Company										
Midwest Employers Casualty Company										
Midwest Insurance Company										
Midwestern Indemnity Company										
Milford Casualty Insurance Company Minnesota Lawyers Mutual Insurance Co										
Willingsold Lawyers Waldar Insurance Go										
Mitsui Sumitomo Insurance Company of America					(7,851)					
Mitsui Sumitomo Insurance USA Inc.							40,000			
MMIC Insurance, Inc. Mobilitas General Insurance Company									23,764,410	
Monroe Guaranty Insurance Company										
Motorists Commercial Mutual Insurance Co					4,936,551		355,244			
Motors Insurance Corporation					4,930,331		333,244			
MTAW Insurance Company										
Munich Reinsurance America, Inc.										
National American Insurance Company										
National Builders Insurance Company										
National Casualty Company					25,323	76,655	2,544,444			
National Continental Insurance Company										
National Farmers Union Prop & Cas Co					(11,017)					
National Fire Insurance Company of Hartford					11,213,101					
National General Assurance Company										
National General Insurance Company					11,937					
National General Insurance Online, Inc. National Indemnity Company										
National Indemnity Company National Interstate Insurance Company					6,296		108,064			
Ni-ti										
National Liability & Fire Insurance Company National Mutual Insurance Company		 65,751		1,567,546			(198)			
National Public Finance Guarantee Corp				1,567,546			(196)			
National Specialty Insurance Company					6,418,570		16,304			
National Summit Insurance Company										
National Surety Corporation					7,000					
National Trust Insurance Company										
National Union Fire Ins Co of Pittsburgh, PA					382,714	721,302	1,697,553			
Nationwide Affinity Insurance Co of America				3,851,701	191,843		9,610			
Nationwide Assurance Company	20,081	439,952			5,763,584					
Nationwide General Insurance Company		13,379			6,225,497					
Nationwide Insurance Company of America	3,035	12,934		200						
Nationwide Mutual Insurance Company	29,682	209,602		14,968	3,313,671		1,665,391			
Nationwide Property and Casualty Ins Co					249,286					
NAU Country Insurance Company		174,297,348						l		

Group A & H	Other A & H	Workers Compen- sation	Other Liability	Auto Liability	Auto Physical Damage	Aircraft	Fidelity and Surety	Burglary and Theft	Boiler and Machinery	Credit	Misc.	Totals
		4,180										4,180
				3,409	 211							 3,941
		149,822		242,693	271,348							663,863
												205.072
												285,073
				89,853	46,631							136,484
				31,407	44,068							75,475
			170,625									170,625
		13,786										13,786
				615,714	1,506,025							3,799,751
		110,131		14,526	176							359,812
					10,297							10,297
		958,521 213,630	130,081 137,402	325,478 450,980	480,064 359,300			1,049 				2,792,821 1,941,654
		3,803,214	137,402	430,980	339,300							3,803,214
		69,225									1,118,322	1,187,547
		150,769										150,769
		190,122										190,122
			1,406,922									1,406,922
		400.074				(4.545)						450.075
		468,371 110,573		3,095	 1,291	(1,545) 						458,975 154,959
			587,042									24,351,452
		25,214	2,001,611	3,041,180	854,824				172,570			11,387,195
					1,474,632							1,474,632
		 47,624	89,359									136,983
		47,024	03,333									100,000
140		190,071 		2,343,187 6,756,859	2,313,798						48,229 	7,541,849 6,756,859
		16,593	300,000	28,610	8,595							342,780
		330,357	4,763	38,228	96,398							11,682,847
				 28,670	 253,852							294,459
						6,771						6,771
		1,496,271	25,000	2,576,855	1,176,343							5,388,829
		333,770		5,140								338,910
				493,246	941,797							3,068,142
		86,691	1,469	677,680	6,328							7,207,042
		52,665										59,665
	154 560	1 201 219	402.000	9 291 001	740 700			 557	6 904			12 770 500
	154,569	1,291,318	492,980	8,281,091 102,830	749,700 426,410			557	6,804 17,616			13,778,588 4,600,008
		41,484	68,757	159,415	325,202				61,768			6,880,243
		110 010	2	44 005	05.546				0.004			0.540.000
		140,642 297,812	211	41,665 203,780	85,516 3,449				6,891 			6,513,802 521,210
341		3,937,596	1,125,242	2,069,773	1,081,053		161,902					13,609,221
		2,724										252,010
												174,297,348

Table 4 - Fire, Casualty and Multiple Line Companies - Direct Losses Paid by Classification - Iowa Business - 2023

Name of Company	Fire	Allied Lines	Farm Owners	Home Owners	Commercial	Ocean Marine	Inland Marine	Financial Guaranty	Medical Malpractice	Earthquake
Non-Iowa Casualty Companies										
Navigators Insurance Company										
Netherlands Insurance Company										
New England Insurance Company										
New England Reinsurance Corporation										
New Hampshire Insurance Company		21,386			257,500	753,133	368,601			
New York Marine and General Ins Company					210,571	(909,503)				
NGM Insurance Company										
NLC Mutual Insurance Company										
NORCAL Insurance Company										
NorGUARD Insurance Company										
North Pointe Insurance Company										
North River Insurance Company					12,111		47,883			
North Star Mutual Insurance Company	1,205,231	3,656,245	6,732,920	16,271,941	2,373,434		372,670			
Northland Insurance Company							378,986			
NorthStone Insurance Company										
NOVA ConsistenC					040 =0:		45.00-			
NOVA Casualty Company				410.080	346,764		15,327			
Nutmeg Insurance Company Oak River Insurance Company				410,089						
Oak River Insurance Company Oakwood Insurance Company										
OBI America Insurance Company										
OBI National Insurance Company										
Obsidian Insurance Company							2,181			
Obsidian Pacific Insurance Company Occidental Fire & Casualty Company of NC										
Odyssey Reinsurance Company										
,, · · · · · · · · · · · · · · · ·										
Ohio Casualty Insurance Company							526,444			
Ohio Farmers Insurance Company										
Ohio Indemnity Company							1,098,449			
Ohio Security Insurance Company Old Guard Insurance Company		1,659	102,947		973,587 1,535,363		1,360			
Old Guard Insurance Company					1,000,000					
Old Republic General Insurance Corporation										
Old Republic Insurance Company							40,276			
Old Republic Security Assurance Company										
Old Republic Surety Company										
Old United Casualty Company										
Omaha National Insurance Company										
OnStar National Insurance Company										
Openly Insurance Company										
Owners Insurance Company	288,142	460,927	546,011	328,728	29,073,101		768,510			
Pacific Employers Insurance Company										
Pacific Indemnity Company				1,651,285			163,240			
Pacific Specialty Insurance Company										
Pacific Star Insurance Company										
Palomar Specialty Insurance Company										
Park National Insurance Company										
Partner Reinsurance Company of the U.S.										
PartnerRe America Insurance Company										
Partners Mutual Insurance Company	735,919	69,058		2,549,703	1,781,276		22,670			
Patriot General Insurance Company										
Peak Property and Casualty Ins Corporation										
Peerless Indemnity Insurance Company				80,146						
Peerless Insurance Company										
Pekin Insurance Company		61,274		4,528,207	12,144,124		58,295			
Pekin Select Insurance Company										
Peninsula Indemnity Company										
Peninsula Insurance Company										
Penn Millers Insurance Company		927,744					200,165			
Penn-America Insurance Company										
Pennsylvania Insurance Company										
Pennsylvania Lumbermens Mutual Ins Co		53,984								
		•				,		•	•	•

Group A & H	Other A & H	Workers Compen- sation	Other Liability	Auto Liability	Auto Physical Damage	Aircraft	Fidelity and Surety	Burglary and Theft	Boiler and Machinery	Credit	Misc.	Totals
				432,913	14,564							447,477
		34,613										34,613
		1,499,069	72,611	(79)	6,639							2,978,860
		53,449	921,576	31,317	32,901							340,312
		611,747										611,747
		1,947	2,500	8,935	33,351							46,732
	14,826	2,686		10,860	27,147							115,513
			278,057	4,076,644 2,607,665	9,463,214 2,140,644							44,430,356 5,127,294
		669,013			2,140,044							669,013
		- 000	4 004 000		40.474							4 505 540
		7,920	1,204,030	199,788	13,471 385,855							1,587,512 995,732
		49,757										49,757
		178,797										178,797
			8,550	12,497								23,228
				443	21,562							22,005
		300,194		51	1,999							828,688
										3,952,287		5,050,736
		24,701 156,347	2,710 600	200,383 32,792	135,646 132,316				 11,528			1,442,993 1,868,946
				02,702	102,010				11,020			
		90,624 8,396,306	28,295 74,332	3,102,998	 1,036,150	 873,157				 325,435	 125,766	118,919 13,974,419
												15,974,419
							645,884					645,884
		2,376,412	5,009,475	23,741,937	 37,250,459							99,843,700
		242,220										242,220
		189,434		96,443	230,995							2,331,397
		109,434		90,443	230,995							2,331,397
		868,687	145,213	1,853,286	2,590,426							10,616,238
												80,146
		1 551 031	102 345	1 900 250	4 505 182							24 941 608
		1,551,931 13,519	102,345	1,900,250	4,595,182 							24,941,608 13,519
		2,035,218	21,094	1,080,617	1,281,790				30,123			5,576,751
		202 600										202 600
		283,689		42,515	90,106							283,689 186,605

Table 4 - Fire, Casualty and Multiple Line Companies - Direct Losses Paid by Classification - Iowa Business - 2023

		<u> </u>			1					
		Allied	Farm	Home		Ocean	Inland	Financial	Medical	
Name of Company	Fire	Lines	Owners	Owners	Commercial	Marine	Marine	Guaranty		Earthquake
Non-lowa Casualty Companies										
							22.22			
Pennsylvania Manufacturers' Assoc Ins Co							20,837			
Pennsylvania Manufacturers Indemnity Company										
Pennsylvania National Mutual Cas Ins Co Permanent General Assurance Corporation										
Permanent General Assurance Corp of Ohio										
remailed General Assurance Corp of Onio										
Petroleum Casualty Company										
Philadelphia Indemnity Insurance Company					5,813,012		49,691			
Phoenix Insurance Company		3,200	332,534		5,509,506		78,157			
Pie Casualty Insurance Company										
Pie Insurance Company										
Pinnacle National Insurance Company										
PinnaclePoint Insurance Company										
Pioneer Specialty Insurance Company		63,879		13,213			58,475			
Plateau Casualty Insurance Company							301,610			
Platte River Insurance Company										
Plymouth Rock Assurance Preferred Corp										
Point Specialty Insurance Company										
Praetorian Insurance Company				125,195			4,750			
Preferred Employers Insurance Company										
Preferred Professional Insurance Company										
Prescient National Insurance Company										
Previsor Insurance Company										
ProAssurance Indemnity Company, Inc.									2,588,258	
ProAssurance Insurance Company of America										
ProCentury Insurance Company					90,411					
Producers Agriculture Insurance Company		65,151,257								
Professionals Advocate Insurance Company										
Progressive Advanced Insurance Company										
Progressive Casualty Insurance Company Progressive Classic Insurance Company										
1 Togressive diassic insurance company										
Progressive Commercial Casualty Company										
Progressive Direct Insurance Company										
Progressive Max Insurance Company										
Progressive Northern Insurance Company				4,271,462	19,260		4,358,065			
Progressive Northwestern Insurance Company										
Progressive Preferred Insurance Company										
Progressive Specialty Insurance Company										
Progressive Universal Insurance Company							505,379			
Property and Casualty Ins Co of Hartford				815,822			4,500			
Property-Owners Insurance Company										
ProSelect Insurance Company									2,948,248	
Protective Insurance Company										
Protective Property & Casualty Insurance Co										
Providence Washington Insurance Company										
QBE Insurance Corporation				273,325						
QBE Reinsurance Corporation										
QPIC Insurance Company										
R.V.I. America Insurance Company										
Radnor Specialty Insurance Company										
Redwood Fire and Casualty Insurance Company										
Regent Insurance Company					360,739					
Renaissance Reinsurance U.S. Inc.										
Republic Fire and Casualty Insurance Company										
Republic Indemnity Company of America										
Republic Indemnity Company of California										
Repwest Insurance Company							41,965			
Response Insurance Company										
Response Worldwide Direct Auto Insurance Co										
Response Worldwide Insurance Company										
RLI Insurance Company					25,000	(900)	264,121			

			Liability	Auto Liability	Physical Damage	Aircraft	and Surety	and Theft	and Machinery	Credit	Misc.	Totals
		1,681,625	66,263									1,768,725
		73,768										73,768
				1,335,435 383,703	895,571 353,205							2,231,006 736,907
				000,700	000,200							700,007
							4.005					
	1,916	5,537,179	10,790,991 1,057,238	2,335,935 1,276,745	1,067,537 154,722		4,825 					20,063,907 13,949,282
		33,960										33,960
		1,277,190	7.000	707.005								1,277,190
		1,100,080	7,000 95,514	797,665	1,988,931							4,029,243 397,124
												1
		1,598,767										1,728,712
		 25,714										 25,714
		25,7 14										25,714
		570,200	111									570,200 2,588,368
												2,300,300
												90,411
												65,151,257
				(100) (933)	(984) (308)		(11,526) 					(12,609) (1,242)
				(000)	(000)							(',2 '2)
				108	(358)							(250)
					(336)							(230)
			281,942	98,094,053	115,426,408							222,451,189
			22.040									420 500 452
			33,646	55,600,003 79,937	83,387,425 146,169							139,526,453 1,046,428
		86,241	2,609									3,037,098
		478,619	495,444	1,025,145	379,652							2,378,860
			255,795									255,795
2,865,772		1,664,984	 143,179	9,547	5,823	 161,410						 5,124,040
2,000,112		1,001,001	. 10, 110	0,0	0,020	101,110						0, 12 1,0 10
		541,192										541,192
		346,562		225,000	(770)							931,531
												44.005
				2,258	5,094							41,965 7,352
			1,022,500	 982,632	 37,248							 2,330,601

Table 4 - Fire, Casualty and Multiple Line Companies - Direct Losses Paid by Classification - Iowa Business - 2023

Name of Company	Fire	Allied Lines	Farm Owners	Home Owners	Commercial	Ocean Marine	Inland Marine	Financial Guaranty	Earthquake
Non-Iowa Casualty Companies									
Rochdale Insurance Company									
Roche Surety and Casualty Company, Inc.									
Rock Ridge Insurance Company									
Rockford Mutual Insurance Company									
Rockwood Casualty Insurance Company									
Root Insurance Company									
Root Property & Casualty Insurance Company									
RSUI Indemnity Company	1,063,046	557,002							
Rural Community Insurance Company		84,473,007							
Rural Trust Insurance Company					544,911				
SAFECO Insurance Company of America	230,004	341,925		4,217,268	10,600		120,598		
SAFECO Insurance Company of Illinois				, , ,					
SAFECO Insurance Company of Indiana									
Safeco National Insurance Company									
SafePort Insurance Company									
Safety First Insurance Company									
Safety National Casualty Corporation									
Safeway Insurance Company									
Sagamore Insurance Company									
Samsung Fire & Marine Ins Co., Ltd. (USB)									
Scor Reinsurance Company									
Scottsdale Indemnity Company							29,901		
SECURA Insurance Company	33	1,160,002	23,268,960	17,507	5,862,387		153,279		
SECURA Supreme Insurance Company		204,359	4,117,262	5,643,442	2,673,829		2,750		
Securian Casualty Company							4,578,994		
Security First Insurance Company									
Security National Insurance Company					18,339				
Select Insurance Company									
Selective Insurance Company of America Selective Insurance Co of South Carolina	3,404,770	6,217,061 404,663		11,525,015	1,473,602 162,662		224,961 165,133		
Selective Insurance Co of the Southeast	59,354	1,503,562			244,511		312,560		
Seneca Insurance Company, Inc.					17,051		254,249		
Sentinel Insurance Company, Ltd.					461,685				
Sentruity Casualty Company									
Sentry Casualty Company									
Sentry Insurance Company	12,443,227	67,811					87,696		
Sentry Select Insurance Company	4,717	8,141					182,252		
Sequoia Insurance Company									
Service American Indemnity Company Service Lloyds Insurance Company									
Service Lloyds insurance Company									
SFM Mutual Insurance Company									
SFM Safe Insurance Company									
SFM Select Insurance Company									
Shelter General Insurance Company Shelter Mutual Insurance Company	307,912 725,266	620,296 3,402,122	442,755	12,745,656	333,605		35,320		
Shelter Reinsurance Company									
Silver Oak Casualty, Inc. SiriusPoint America Insurance Company									
Society Insurance, a mutual company					5,508,164				
Sompo America Fire & Marine Insurance Co									
Sompo America Insurance Company		584,382							
Southern General Insurance Company									
Southern Insurance Company									
Southwest Marine and General Insurance Co									
SPARTA Insurance Company									
Specialty Risk of America					306,786				
Spinnaker Insurance Company				344,309			4,732		
St. Paul Fire and Marine Insurance Company					66,405				
St. Paul Guardian Insurance Company									
St. Paul Mercury Insurance Company									

Group A & H	Other A & H	Workers Compen- sation	Other Liability	Auto Liability	Auto Physical Damage	Aircraft	Fidelity and Surety	Burglary and Theft	Boiler and Machinery	Credit	Misc.	Totals
		4,841										4,841
				1,809,767	1,468,783							3,278,550
			11,000									1,631,048
		4,390	 (17,185)	 16,941	91,973							84,473,007 641,030
		5 500	440	0.050.040	5 700 040							44.004.400
		5,580 	449	3,358,213 624,423	5,799,849 434,609							14,084,486 1,059,032
		224,492										224,492
		2,306,025		2,043	96,941							2,405,009
		 72,782		 (225)								 72,557
		5,784										5,784
			250,000	2,890,844	(8)							3,170,738
		3,893,780	207,499	1,836,182	4,322,351				655,859			41,377,839
		1,259,531	143,423	1,425,160	3,678,991				16,482			19,165,231
			7,087,535									11,666,529
		347,942					58,804 					425,085
		20,185	2,026,508	682,640	946,746		94,408		68,702			15,159,585
		998,169	74,845	2,387,341	3,363,851							19,081,678
		1,057,837	755,072	220,287	804,717		5,000					4,962,899
					8,710							280,010
		2,691,071		8,953	41,604							3,203,312
		247,432	35,374		(267)							35,374 247,165
	46,800	822,775 65,437	 97,485	64,927 3,188,968	178,735 1,946,892							13,711,971 5,493,892
		30,847	97,465	3,100,900	1,940,692							30,847
		1,789,329										1,789,329
		7,709,238										7,709,238
		2,103,714										2,103,714
		5,617,775		 175 070	101 445							5,617,775 1,225,522
			80,869	175,870 5,149,474	121,445 8,802,932							31,718,000
184,333		204,844										389,176
		1,314,536		126,256	365,642							7,314,598
		10,477		20,313	29,489							60,280
		289,534		364								874,281
		 134,303										134,303
		134,303					384,630					384,630
		35,812										35,812
			782,500									1,089,286
			20,546		63						5	369,655
		1,010,391	275,407									1,352,204
							 (11,930)					 (11,930)

Table 4 - Fire, Casualty and Multiple Line Companies - Direct Losses Paid by Classification - Iowa Business - 2023

Name of Company	Fire	Allied Lines	Farm Owners	Home Owners	Commercial	Ocean Marine	Inland Marine	Financial Guaranty	Medical Malpractice	Earthquake
Non-lowa Casualty Companies										
St. Paul Protective Insurance Company										
Standard Fire Insurance Company	50,671	139,059		613,385	72,446					
Standard Guaranty Insurance Company	172,517	1,009,531								
Standard Property and Casualty Insurance Co										
Star Casualty Insurance Company										
Star Insurance Company					33,383		683,319			
Starr Indemnity & Liability Company						42,484	64,950			
Starr Specialty Insurance Company										
StarStone National Insurance Company							91,913			
State Automobile Mutual Insurance Co		239,319	2,309,509	400	617,781		7,065			
State Farm Classic Insurance Company										
State Farm Fire and Casualty Company		1,889,947	27,236,336	355,085,268	58,743,300		3,881,595			
State Farm General Insurance Company										
State Farm Mutual Automobile Ins Co										
State National Insurance Company, Inc.		63,388			1,044,762		36,198			
State Volunteer Mutual Insurance Company										
Stillwater Insurance Company					10,428					
Stillwater Property and Casualty Ins Company	846	27,746		1,724,950						
Stonetrust Commercial Insurance Company										
Stonewood Insurance Company										
Stonington Insurance Company										
Stratford Insurance Company		22,620,109								
SU Insurance Company							10,797,917			
SummitPoint Insurance Company										
Sun Surety Insurance Company										
Sunz Insurance Company										
SureTec Insurance Company										
Sutton National Insurance Company										
Swiss Re Corporate Solutions America Ins Cor							22,500			
Swiss Re Corporate Solutuions Elite Ins Corp	2,694				47,741					
Swiss Re Corp Solutions Premier Ins Corp										
Swiss Reinsurance America Corporation										
Syncora Guarantee Inc.										
T.H.E. Insurance Company										
TDC National Assurance Company										
Teachers Insurance Company				300,271						
Technology Insurance Company, Inc.							(2,280)			
Tesla Insurance Company										
Tesla Property & Casualty, Inc.										
TIG Insurance Company										
TNUS Insurance Company										
Toa Reinsurance Company of America										
Toggle Insurance Company				38,669						
Tokio Marine America Insurance Company										
Topa Insurance Company										
Toyota Motor Insurance Company										
Traders Insurance Company										
Trans Pacific Insurance Company										
Transatlantic Reinsurance Company										
TransGuard Ins Company of America, Inc.		5,175					15,601			
Transportation Insurance Company					147,700					
Transverse Insurance Company										
TrayCo Porceal Incurence Company										
TravCo Personal Insurance Company Travelers Casualty and Surety Company										
Travelers Casualty and Surety Co of America										
Travelers Casualty and Surety Co of America Travelers Casualty Company										
	1							Ī		
Travelers Casualty Company of Connecticut Travelers Casualty Insurance Co of America					1,223,633					

Group A & H	Other A & H	Workers Compen- sation	Other Liability	Auto Liability	Auto Physical Damage	Aircraft	Fidelity and Surety	Burglary and Theft	Boiler and Machinery	Credit	Misc.	Totals
		1,446,988		5,509,417	8,644,926							16,476,893
												1,182,047
		352,088			54,352							1,123,142
117,481		532,701	233,290	2,660	45,874	501,444	101,090				7,952	1,649,926
		324,517										324,517
		102,013		8,500		18,850						221,275
		51,994	77,910	330,153	1,115,285				43,774			4,793,190
		1,116,569	11,859,551	9,987,040	12,762,612		(375)					482,561,843
		11,285										11,285
2,839,147	12,835,698			105,813,376	195,898,336							317,386,556
		242,708	438,351	(102,065)	1,856,528		8,029			8,793		3,596,691
												10,428
												1,753,542
		20,598										20,598
		768										768
		708										22,620,109
												10,797,917
		334,779										334,779
		2,030	387,403				(2,367)					409,566
												50,435
		13,965	79,476									93,441
				159 627	E1 001							500,000
		4,773,242		158,637	51,091 					88		509,999 4,771,050
		6,990										6,990
												38,669
		11,801		12,051	31,389	4,001						59,242
					(2,682)							(2,682)
			407.040									427.040
			137,642									137,642
		28,143		6,464	43,090							98,473
		227 656	5,725	E0 060	04 645							520 705
		227,656	5,725	58,060 	81,645							520,785
		23,269										23,269
		3,425,680	1,180									3,426,861
			7 000 500				70.045	244.053				0 405 500
			7,808,566				72,345 	244,657				8,125,568
		63,996		534,110	263,181							2,084,919

Table 4 - Fire, Casualty and Multiple Line Companies - Direct Losses Paid by Classification - Iowa Business - 2023

Name of Company	Fire	Allied Lines	Farm Owners	Home Owners	Commercial	Ocean Marine	Inland Marine	Financial Guaranty	Earthquake
Non-lowa Casualty Companies									
Travelers Commercial Insurance Company				343,227			3,245		
Travelers Constitution State Ins Company									
Travelers Home & Marine Insurance Company				7,267,707		50,958	4,207		
Travelers Indemnity Company	2,103,086	2,788,222	87,607	16 700	3,430,398 1,885,793		1 000		
Travelers Indemnity Company of America	64,812	36,813	397,932	16,788	1,005,795		1,908		
Travelers Indemnity Company of Connecticut			6,967		747,780				
Travelers Personal Insurance Company				22,117,278			11,903		
Travelers Personal Security Insurance Co									
Travelers Property Casualty Co of America	2,281,495	101,421	21,517		7,405,545	251,850	4,028,954		
Travelers Property Casualty Insurance Co									
Trenwick America Reinsurance Corporation									
Triangle Insurance Company, Inc.					679,821				
Trinity Universal Insurance Company									
Trisura Insurance Company				21,314					
Triton Insurance Company									
Triumpho Coqualty Company									
Triumphe Casualty Company TRM Specialty Insurance Company									
Trumbull Insurance Company				1,096,157					
Trustgard Insurance Company									
Twin City Fire Insurance Company					170,487				
T									
Typtap Insurance Company		21 166					20 611		
U.S. Specialty Insurance Company U.S. Underwriters Insurance Company		21,166					39,611		
United Casualty and Surety Insurance Company									
United Financial Casualty Company									
United Guaranty Residential Ins Co of NC									
United States Fidelity and Guaranty Company					732,883				
United States Fire Insurance Company	1,801,572				18,537		2,089,969 9,926		
United States Liability Insurance Company United Wisconsin Insurance Company	1,601,572						9,920		
Unitrin Auto and Home Insurance Company									
Unitrin Direct Insurance Company									
Unitrin Preferred Insurance Company Unitrin Safeguard Insurance Company				200,428					
Universal Fire & Casualty Insurance Company		66,796							
Universal Property & Casualty Insurance Co				337,825					
Universal Surety Company Universal Surety of America									
Universal Underwriters Insurance Company									
Universal Underwriters of Texas Insurance Co									
USAA Casualty Insurance Company	413,762	290,470		7,112,363			54,090		
USAA General Indemnity Company	82,163	228,127		7,098,703			48,503		
USPlate Glass Insurance Company Utica Mutual Insurance Company									
Valley Forge Insurance Company					1,557,399				
- 1 "					,,				
Vanliner Insurance Company									
Vantage Risk Assurance Company									
Vantapro Specialty Insurance Company Verlan Fire Insurance Company									
Victoria Fire & Casualty Company									
, , ,									
Vigilant Insurance Company		132,218		864,960	5,484		96,273		
Viking Insurance Company of Wisconsin									
Virginia Surety Company, Inc. Warner Insurance Company									
Watford Insurance Company									
- 1 /									
Wausau Business Insurance Company									
Wausau Underwriters Insurance Company									
WCF National Insurance Company WCF Select Insurance Company									
Wellfleet Insurance Company Wellfleet Insurance Company									
vveinieer insurance Company					ı l			ı	 I

Group A & H	Other A & H	Workers Compen- sation	Other Liability	Auto Liability	Auto Physical Damage	Aircraft	Fidelity and Surety	Burglary and Theft	Boiler and Machinery	Credit	Misc.	Totals
				2,153	37,242							385,867
		1,242,400	2,856	499,782 2,465,006	211,478 634,989				64,356			8,034,131 12,818,920
		13,935	8,938	234,162	192,562							2,853,643
		10,251,062		3,210,407	715,447				794 			14,932,457
												22,129,180
		6,898,507	5,215,634	3,477,751	1,109,446				5,090,075			35,882,194
		1,315,208	100,000	2,148,315	460,829							4,704,173
				125,029	(3,132)					 110,722	6,841 108,739	150,052 219,461
										110,722	100,739	219,401
		209,931										209,931
					20,705							1,116,862
		5,832,843	88,733	7,718	3,028		33,349					6,136,158
			64,940			113,188						238,905
		30,383										763,266
	4,061,336	84,899	3,248,917	218,071	126,849		80,500					9,929,078
			349,300									2,160,798
		3,165,803										3,165,803
					(400)							(400)
					(2,256)							(2,256)
				 7,674	(357)							207,745
				7,074	(357)							66,796
												337,825
		32,488	130,739								2,240,793	2,404,020
					(24,357)							(24,357)
			175,000	3,335,655	6,009,127							17,390,466
			134,325	3,487,923	7,178,484							18,258,228
		1,778	11,958	 27.077	196 560							13,736 2,150,779
		355,104	14,629	37,077	186,569							2,150,779
		82,179	20,625	7,618	113,617							224,039
				39,270	56,623							95,893
		971,587		68,963	88,127 4 768 503							2,227,612
		127,860	 586,014	11,058,392	4,768,503						 127	15,826,896 714,001
				18,874								18,874
		37,149	17,360									54,509
		18,478										18,478
		7,911										7,911
1 109 670	 (225 145)											072 522
1,198,679	(225,145)											973,533

STATISTICS FIRE, CASUALTY & MULTIPLE LINE COMPANIES

Table 4 - Fire, Casualty and Multiple Line Companies - Direct Losses Paid by Classification - Iowa Business - 2023

		Allied	Farm	Home		Ocean	Inland	Financial	Medical	
Name of Company	Fire	Lines	Owners	Owners	Commercial	Marine	Marine	Guaranty	Malpractice	Earthquake
Non-Iowa Casualty Companies										
Wellfleet New York Insurance Company										
Wesco Insurance Company					186,580		8,573			
West American Insurance Company										
West Bend Mutual Insurance Company	3,708,595	22,782,097		76,761,594	15,295,017		2,188,543			
West River Insurance Company										
Westchester Fire Insurance Company							260,152			
Western National Assurance Company	4,591	1,078,916					84,970			
Western National Mutual Insurance Company	292,234	304,726		7,177,787	54,134		586,656			
Western Surety Company										
Westfield Champion Insurance Company					757,871					
Westfield Insurance Company	79,154	1,209,602	9,608,393	297,192	4,572,514		10,982			
Westfield National Insurance Company		2,213	28,318	8,009,879	270,012		46,077			
Westfield Premier Insurance Company					127,582					
Westfield Select Insurance Company										
Westfield Superior Insurance Company					1,853,683					
Westfield Touchstone Insurance Company		165,077			981,685					
WestGUARD Insurance Company										
Westport Insurance Corporation		15,313								
White Pine Insurance Company										
Williamsburg National Insurance Company					61,769					
Wilshire Insurance Company							517			
Work First Casualty Company										
Wright National Flood Insurance Company		101,968								
XL Insurance America, Inc.	303,593	877,844								
XL Insurance Company of New York, Inc.										
XL Reinsurance America Inc.										
XL Specialty Insurance Company						10,236	478,446			
XLNT Insurance Company										
YCI, Inc.										
Yosemite Insurance Company										
Zale Indemnity Company										
Zenith Insurance Company										
ZNAT Insurance Company										
ZPIC Insurance Company	1 600 010	 E E 4 8 000			1 600 134	 0E0 040	2 006 550			
Zurich American Insurance Company Zurich American Insurance Co of Illinois	1,609,919	5,548,990			1,699,134	252,243	2,906,559			
Zanon American insurance Co or militors										
Total Non-Iowa Casualty Companies	76,163,289	797,860,037	93,962,017	932,213,427	393,418,518	3,591,411	112,961,158		37,552,469	
Total Casualty Companies	94,245,448	1,089,518,494	261,539,161	1,203,458,928	519,115,377	3,591,411	125,377,476		37,566,932	

Group A & H	Other A & H	Workers Compen- sation	Other Liability	Auto Liability	Auto Physical Damage	Aircraft	Fidelity and Surety	Burglary and Theft	Boiler and Machinery	Credit	Misc.	Totals
		194										194
53,180		1,801,693		309,418	290,521					102,010	161,686	2,913,661
		97,199			14,863							112,062
		18,506,745	9,318,116	23,004,474	32,030,915		23,722	(812)	138,142			203,757,148
		25,135	289,450				5,000					579,737
		517,548	194,760	120,745	590,593							2,592,123
		2,854,066	1,943,706	4,928,967	2,963,017				13,003			21,118,296
			106				215,862					215,968
				8,329	27,243							793,443
		1,045,925	152,903	670,953	630,371							18,277,991
		139,668		1,255,925	1,916,912				4,393			11,673,398
		6,462			13,167							147,211
		 3,189		 22,442	66,890							 1,946,205
		3,109		22,442	00,090							1,940,203
		88,681			17,132							1,252,575
		76,024 	1,690,411 						(340,756)			1,440,992
					13,360							75,129
												517
		53,319										53,319
												101,968
				21,123					6,732			1,209,292
		1,530,999	2,118,904	29,463	12,711	165,166						4,345,925
		203,150										203,150
	4,091,654	12,952,271	11,787,824	5,263,452	3,508,726							49,620,773
		1,213,430	1,341,504	36,408	506,170							3,097,513
9,670,645	42,003,679	287,090,631	199,384,643	623,047,426	817,801,215	8,148,809	3,128,579	635,474	15,390,427	6,051,606	9,223,554	4,469,299,000
9,670,645	42,003,679	363,169,721	261,845,774	785,344,288	1,079,312,875	8,148,809	3,757,171	636,925	16,715,909	6,051,606	9,742,908	5,920,813,519

Schedule 5-1 - State Mutual Insurance Associations - Assets - 2023

Name of Company	Bonds	Stocks	Real Estate	Cash & Short Term Investments	Interest Dividends and Real Estate Income Due or Accrued
State Mutual Insurance Associations					
Alliance Mutual Insurance Association	15,072,654	8,221,620	372,040	449,781	152,992
American Mutual Insurance Assoc	8,111,814	7,326,342	157,581	1,890,115	86,418
American Mutual Insurance Association	2,796,042	1,654,483	540,810	863,761	24,090
Benton Mutual Insurance Association	5,462,893	1,576,233	87,215	898,593	47,310
Black Hawk Mutual Insurance Association	5,748,419	5,094,503	72,654	1,643,420	58,893
Bremer Mutual Insurance Association	4,134,686	3,541,811	33,023	776,269	38,666
Century Mutual Insurance Association	16,707,009	7,938,555	93,742	1,407,534	166,619
Danish Mutual Insurance Association	4,061,213	2,257,157	39,274	1,450,968	38,444
DMC Mutual Insurance Association	12,742,176	4,896,774	52,327	5,615,213	109,190
Eastern Iowa Mutual Insurance Assoc	7,378,538	13,442,528	123,885	1,961,556	57,324
Eden Mutual Insurance Association	5,457,618	7,132,177	87,038	1,903,330	65,622
Farm & Home Mutual Insurance Association	4,188,426	1,594,621	73,943	452,946	37,975
Farmers Mutual Insurance Association	37,122,999	20,886,365	2,273,718	2,545,184	357,280
First Maxfield Mutual Insurance Assoc	45,955,567	23,634,766	680,023	3,385,437	377,541
GFMutual Insurance Association	5,120,528	1,973,944	75,554	4,003,948	50,164
Hawkeye Mutual Insurance Assoc	20,221,564	5,441,592	200,304	3,806,975	274,713
Heart of Iowa Mutual Insurance Association	4,763,829	2,707,590	105,162	1,466,645	42,322
Heartland Mutual Insurance Assoc	2,830,087	1,224,183	196,886	578,589	25,467
Heritage Mutual Insurance Association	21,735,359	10,621,402	184,313	11,914,675	276,461
Humboldt Mutual Insurance Association	3,242,232	1,221,120	55,603	813,250	31,096
JCM Mutual Insurance Association	3,513,579	2,559,922	31,828	793,697	34,207
Legacy Mutual Insurance Association	7,699,512	4,630,465	381,656	2,228,185	60,818
Members Mutual Insurance Associaion	3,461,880	2,662,318	107,196	356,430	28,110
Muscatine Mutual Insurance Association	2,950,122	1,384,180		1,232,730	30,716
Norwegian Mutual Ins Association	8,951,735	5,450,753	763,938	1,332,435	102,078
Peoples Mutual Insurance Association	4,482,755	2,785,772	36,858	657,800	35,519
Pocahontas Mutual Insurance Assoc	2,234,036	2,412,142	54,957	1,948,732	29,394
Poweshiek Mutual Ins Association	20,220,285	6,238,245	233,287	(385,261)	181,600
Prairie Mutual Insurance Association	4,813,675	3,084,780	20,089	574,413	36,077
Raccoon Valley Mutual Insurance Assoc	2,953,839	2,053,864	196,165	512,232	28,403
Security Mutual Insurance Association	14,773,394	11,156,947	88,136	1,125,640	130,253
Valley Mutual Insurance Association	2,924,552	1,056,810	47,207	559,840	21,312
West Side Mutual Ins Association	3,442,425	3,566,722	73,660	1,173,967	29,644
Western Iowa Mutual Insurance Assoc	4,302,257	6,576,756	69,123	1,076,796	29,973
Total State Mutual Insurance Associations	319,577,699	188,007,442	7,609,195	61,015,825	3,096,691

Agents' Balances or Uncollected Premiums	Reinsurance Recoverable on Loss Payments	Receivable from Parent Subsidiaries and Affiliates	Miscellaneous Assets	Total Assets
913,290			200,000	25,382,380
65,005	8,541		1,257	17,647,075
324,277				6,203,465
301,783	1,820			8,375,850
596,368			102	13,214,361
374,644	148,721			9,047,824
1,984,177	58,091		4,817	28,360,547
495,986	49,889			8,392,935
1,121,677	68,559		656	24,606,575
635,041	225,056		2,666	23,826,597
36,233	36,968			14,718,989
208,951	4,916		824	6,562,605
71,762	1,136,111		2,497	64,395,918
1,542,947	94,454		2,437	75,670,738
491,123			7,956	11,723,219
401,120			7,300	11,720,213
121,865	6,748		22,272	30,096,035
327,481	5,421		9,427	9,427,878
1,300,755	350		225,069	6,381,387
2,511,644	4,790		11,673	47,260,319
693,987			3,332	6,060,624
428,923	94,809		200,000	7,656,967
688,537	64,496		3,577	15,757,250
527,641	863		12,680	7,157,123
320,752	129,851			6,048,353
1,041,476	84,939		777,249	18,504,606
342,971	39,680		860	8,382,218
53,105			6,047	6,738,413
862,373	1,495,214			28,845,745
428,405	201,358			9,158,800
41,645				5,786,149
26,754	33,752		250,000	27,584,879
224,618	33,732		19,761	4,854,103
2,216	2,500		5,115	8,296,251
780,188	2,500		260,531	13,095,625
700,100			200,001	10,000,020
19,888,600	3,997,897		2,028,368	605,221,803

Schedule 5-2 - State Mutual Insurance Associations - Liabilities - 2023

Name of Company	Losses	Loss Adjustment Expense	Other Expenses	Taxes Including Licenses & Fees Fed & Foreign Income & Net Deferred Tax Liability	Unearned Premiums
State Mutual Insurance Associations					
Alliance Mutual Insurance Association	420,756	5,341	3,985	14,506	3,418,204
American Mutual Insurance Assoc	68,849	2,343	11,684	9,318	1,624,917
American Mutual Insurance Association	9,000	13,826	29,839	8,314	1,848,427
Benton Mutual Insurance Association	204,215	333	4,883	3,747	1,111,015
Black Hawk Mutual Insurance Association	457,321	29,813	78,452	19,505	3,415,379
Bremer Mutual Insurance Association	328,353	10,000	6,018	8,486	1,899,577
Century Mutual Insurance Association	1,866,655	3,500	186,415	42,542	5,249,337
Danish Mutual Insurance Association		8,125	5,593	7,136	2,429,647
DMC Mutual Insurance Association	649,943	77,241	54,991	21,561	5,013,145
Eastern Iowa Mutual Insurance Assoc	7,877	315	33,806	20,518	1,760,380
Eden Mutual Insurance Association	585,112	2,205		16,872	2,586,673
Farm & Home Mutual Insurance Association	170,400	11,362	57,184	5,660	1,005,772
Farmers Mutual Insurance Association	5,070,999	200,000	42,529	96,107	12,995,886
First Maxfield Mutual Insurance Assoc	1,135,215	58,124	68,105	45,801	6,905,339
GFMutual Insurance Association	144,925	17,344	13,798	4,953	1,518,257
Hawkeye Mutual Insurance Assoc	118,617	5,468	15,693	25,868	6,506,115
Heart of Iowa Mutual Insurance Association	316,522	11,109	7,138	54,421	1,506,528
Heartland Mutual Insurance Assoc		1,429	162,169	94,760	
Heritage Mutual Insurance Association	277,128		27,441	351,313	9,233,606
Humboldt Mutual Insurance Association		15,390	11,690	12,696	2,332,530
JCM Mutual Insurance Association	1,027	4,082	8,911	5,449	1,553,266
Legacy Mutual Insurance Association	474,335	15,853	41,122	13,400	2,809,920
Members Mutual Insurance Associaion	638,124	25,000	7,361	20,047	1,799,818
Muscatine Mutual Insurance Association		6,666	2,061	19,189	1,597,756
Norwegian Mutual Ins Association	149,982	280	12,288	18,836	2,719,879
Peoples Mutual Insurance Association	105,257	4,375	6,336	6,315	1,290,025
Pocahontas Mutual Insurance Assoc	147,813	1,673	3,273	15,152	1,334,187
Poweshiek Mutual Ins Association	120,637	25,000	78,377	62,875	4,816,981
Prairie Mutual Insurance Association	4,313	4,083	25,386	11,946	1,525,780
Raccoon Valley Mutual Insurance Assoc	127,279	1,200	26,977	11,222	556,787
Security Mutual Insurance Association	484,423	7,562	39,537	70,191	3,573,671
Valley Mutual Insurance Association	14,118	9,078	1,598	9,285	933,361
West Side Mutual Ins Association	244,450	17,315	9,502	7,239	1,076,748
Western Iowa Mutual Insurance Assoc	373,585	23,012	14,266	16,723	3,861,387
Total State Mutual Insurance Associations	14,717,230	618,447	1,098,408	1,151,953	101,810,300

Total Liabilities 4,397,230 2,075,059 2,248,003 1,560,864 4,916,701	Unassigned Funds (Surplus) 20,985,150 15,572,016	Totals 25,382,380
2,075,059 2,248,003 1,560,864		25 392 290
2,075,059 2,248,003 1,560,864		25 392 200
2,075,059 2,248,003 1,560,864		
2,248,003 1,560,864	13,372,010	17,647,075
1,560,864	3,955,461	6,203,465
	6,814,986	8,375,850
4,310,701	8,297,659	13,214,361
2,818,009	6,329,789	9,147,798
8,308,119	20,052,427	28,360,547
3,010,290	5,382,645	8,392,935
6,717,342	17,889,233	24,606,575
2,257,861	21,568,735	23,826,597
4,276,903	10,442,086	14,718,989
1,439,164	5,123,440	6,562,605
21,861,387	42,534,531	64,395,918
9,561,209	66,109,528	75,670,738
2,019,931	9,703,288	11,723,219
8,917,871	21,178,164	30,096,035
		9,427,878
		6,381,387
		47,260,319
3,368,731	2,691,892	6,060,623
		7,656,967
		15,757,250
, ,		7,157,123
		6,048,353
3,394,821	15,109,784	18,504,606
1.708.651	6.673.567	8,382,218
		6,738,411
		28,845,745
, ,		9,158,800
820,865	4,965,284	5,786,149
		27,584,879
		4,854,103
1,578,412	6,717,839	8,296,251
5,150,375	7,945,250	13,095,625
	2,255,293 1,107,800 11,646,651 3,368,731 1,855,258 3,988,598 2,892,279 2,157,125 3,394,821 1,708,651 1,753,443 6,093,178 2,271,845	2,255,293 7,172,585 1,107,800 5,273,586 11,646,651 35,613,668 3,368,731 2,691,892 1,855,258 5,801,708 3,988,598 11,768,651 2,892,279 4,264,843 2,157,125 3,891,228 3,394,821 15,109,784 1,708,651 6,673,567 1,753,443 4,984,968 6,093,178 22,752,566 2,271,845 6,886,954 820,865 4,965,284 4,879,388 22,705,490 1,237,816 3,616,287

Schedule 5-3 - State Mutual Insurance Associations - Underwriting and Investment Exhibit - 2023

				Other	Net
Name of Company	Premiums Earned	Losses Incurred	Loss Expenses Incurred	Underwriting Expenses Incurred	Underwriting Gain or (Loss)
State Mutual Insurance Associations					
Alliance Mutual Insurance Association	4,649,786	2,912,646	555,450	1,594,598	(412,910)
American Mutual Insurance Association	2,257,263	1,770,548	213,200	1,102,766	(829,252)
American Mutual Insurance Assoc	3,009,320	2,600,044	260,443	1,237,044	(1,088,212)
Benton Mutual Insurance Association	1,704,361	1,496,554	201,536	804,469	(798,199)
Black Hawk Mutual Insurance Association	4,097,990	2,960,993	208,412	1,564,582	(635,998)
Bremer Mutual Insurance Association	3,210,374	1,864,212	90,464	1,429,014	(173,317)
Century Mutual Insurance Association	9,280,791	6,683,581	499,625	2,969,911	(872,326)
Danish Mutual Insurance Association	3,133,724	2,566,527	168,577	1,415,241	(1,016,622)
DMC Mutual Insurance Association	6,762,259	5,260,783	263,721	2,138,513	(900,759)
Eastern Iowa Mutual Insurance Assoc	3,040,966	3,127,293	153,931	1,207,992	(1,448,250)
Eden Mutual Insurance Association	4,365,718	3,501,309	224,776	1,442,198	(802,565)
Farm & Home Mutual Insurance Association	1,326,846	862,268	115,648	615,132	(266,203)
Farmers Mutual Insurance Association	24,179,206	20,092,958	1,809,457	7,780,361	(5,503,571)
First Maxfield Mutual Insurance Assoc	11,013,537	9,562,603	661,227	3,969,271	(3,179,563)
GFMutual Insurance Association	2,171,513	708,860	85,994	931,571	445,086
Hawkeye Mutual Insurance Assoc	11,896,643	14,147,849	381,939	3,010,315	(5,643,461)
Heart of Iowa Mutual Insurance Association	1,932,787	941,024	119,177	779,718	92,868
Heartland Mutual Insurance Assoc	(13)	(292,397)	257,610	(999,071)	1,033,845
Heritage Mutual Insurance Association	13,547,152	10,825,240	766,557	4,514,339	(2,558,985)
Humboldt Mutual Insurance Association	2,933,851	1,868,843	320,894	1,345,054	(600,940)
JCM Mutual Insurance Association	2,229,427	1,685,047	126,106	783,612	(365,339)
Legacy Mutual Insurance Association	3,641,381	3,331,489	176,997	1,545,060	(1,412,166)
Members Mutual Insurance Associaion	2,216,958	1,862,538	192,484	910,426	(748,491)
Muscatine Mutual Insurance Association	2,209,908	1,646,133	104,837	951,183	(492,245)
Norwegian Mutual Ins Association	4,801,467	1,711,857	178,944	1,820,548	1,090,117
Peoples Mutual Insurance Association	1,650,197	1,444,497	64,338	818,042	(676,680)
Pocahontas Mutual Insurance Assoc	2,015,412	1,143,369	213,280	859,099	(200,336)
Poweshiek Mutual Ins Association	6,209,995	4,969,998	131,923	3,646,318	(2,538,245)
Prairie Mutual Insurance Association	1,857,420	1,572,539	131,921	811,201	(658,242)
Raccoon Valley Mutual Insurance Assoc	979,768	868,991	84,058	521,017	(494,298)
Security Mutual Insurance Association	5,581,625	3,045,091	567,900	2,264,754	(296,120)
Valley Mutual Insurance Association	894,306	937,923	84,143	420,287	(548,047)
West Side Mutual Ins Association	1,822,113	1,298,973	173,337	912,375	(562,573)
Western Iowa Mutual Insurance Assoc	4,548,990	3,673,142	539,418	2,016,100	(1,679,670)
Total State Mutual Insurance Associations	155,173,041	122,653,325	10,128,324	57,133,040	(34,741,669)

Net Investment Income Earned	Net Realized Capital Gain or (Loss)	Gain or (Loss) From Other Income	Deduct Federal and Foreign Income Taxes Incurred	Net Income	
534,844	1,150	110,667	(6,811)	240,563	
121,503	179,456	90,310		(437,981	
277,221	64,729	110,805	(6,000)	(629,455	
220,682	29,535	(13,850)	(649)	(561,183	
382,556	16,968	14,108		(222,365	
292,952	13,281	25,026	21,728	136,214	
676,240	51,529	105,217	(123,460)	84,121	
104,393	275,720	27,568		(608,940	
662,615	17,552	55,613	372	(165,349	
568,350	10,509	15,684	(2,184)	(851,521	
357,707	46,791	2,380	119,000	(514,685	
80,991	219,203	19,309	6,000	47,301	
1,622,061	828,605	190,739	(5,235)	(2,856,929	
2,262,887	1,242,898	182,355		508,577	
218,000	25,999	125,862	41,992	772,957	
896,484	(10,780)	250,775		(4,506,983	
175,113	3,424	24,105	59,146	236,364	
52,118	(132,015)	128,945	(75,811)	1,158,705	
1,118,903	2,750,129	(6,766)	192,267	1,111,014	
27,367	110,768	12,374	722	(451,151	
138,736	25,053	57,121	(1,090)	(143,337	
264,596	881,565	193,412		(72,593	
137,769	15,025	5,415		(590,281	
102,586	2,438	17,808	(2,000)	(367,411	
413,398	(1,619)	43,052	(26,825)	1,571,773	
124,901	(51,895)	19,249		(584,425	
171,508	25,844	29,768	5,900	20,884	
1,040,320	191,068	75,188		(1,231,668	
151,370	167,934	93,622		(245,315	
154,219	53	28,235	(9,040)	(302,751	
648,659	304,651	61,604	44,000	674,795	
91,041	7,282	28,370	13,235	(434,587	
206,095	18,318	51,340		(286,819	
115,974	173,679	48,341		(1,341,675	
14,414,159	7,504,847	2,223,751	245,257	(10,844,136	

Schedule 5-4 - State Mutual Insurance Associations - Underwriting and Investment Exhibit - 2023

Name of Company	Surplus Dec. 31, 2022	Net Income	Net Unrealized Capital Gains or Losses	Change in Non-Admitted Assets	Misc. Gain or Loss	Increase or Decrease in Surplus	Surplus Dec. 31, 2023
State Mutual Insurance Associations							
Alliance Mutual Insurance Association	19,689,610	240,563	1,145,415	(90,438)		1,295,540	20,985,150
American Mutual Insurance Association	4,473,007	(437,981)	(93,768)	14,202		(517,547)	3,955,461
American Mutual Insurance Assoc	15,706,659	(629,455)	532,896	(38,083)		(134,643)	15,572,016
Benton Mutual Insurance Association	7,427,593	(561,183)	(26,466)	(24,957)		(612,607)	6,814,986
Black Hawk Mutual Insurance Association	8,440,417	(222,365)	83,523	(3,914)		(142,758)	8,297,659
Bremer Mutual Insurance Association	6,131,985	136,214	122,098	(60,509)		197,804	6,329,789
Century Mutual Insurance Association	18,778,295	84,121	1,145,934	44,076		1,274,132	20,052,427
Danish Mutual Insurance Association	5,986,107	(608,940)	5,547	(69)		(603,462)	5,382,645
DMC Mutual Insurance Association	17,975,545	(165,349)	368,634	(289,596)		(86,313)	17,889,233
Eastern Iowa Mutual Insurance Assoc	20,994,840	(851,521)	1,533,732	(108,316)		573,894	21,568,735
Eden Mutual Insurance Association	10,335,128	(514,685)	576,262	86,699		148,276	10,483,404
Farm & Home Mutual Insurance Association	5,133,937	47,301	(69,127)	11,327		(10,497)	5,123,440
Farmers Mutual Insurance Association	42,985,847	(2,856,929)	1,559,527	846,086	_	(451,316)	42,534,531
First Maxfield Mutual Insurance Assoc	65,357,946	508,577	685,311	(442,307)	_	751,581	66,109,528
GFMutual Insurance Association	8,761,192	772,957	131,721	37,416		942,095	9,703,288
Hawkeye Mutual Insurance Assoc	24,599,017	(4,506,983)	796,759	289,371		(3,420,853)	21,178,164
Heart of Iowa Mutual Insurance Association	6,767,223	236,364	149,348	19,650		405,362	7,172,585
Heartland Mutual Insurance Assoc	4,249,330	1,158,705	(111,510)	(22,939)		1,024,256	5,273,586
Heritage Mutual Insurance Association	21,616,062	1,111,014	(1,885,249)	52,108	14,719,733	13,997,606	35,613,668
Humboldt Mutual Insurance Association	3,063,692	(451,151)	65,832	13,519		(371,800)	2,691,892
JCM Mutual Insurance Association	5,793,006	(143,337)	203,787	(51,747)		8,702	5,801,708
Legacy Mutual Insurance Association	12,210,356	(72,593)	(379,318)	10,205		(441,706)	11,768,651
Members Mutual Insurance Associaion	4,612,603	(590,281)	269,344	(26,821)		(347,760)	4,264,843
Muscatine Mutual Insurance Association	4,089,597	(367,411)	169,079	(37)	_	(198,370)	3,891,228
Norwegian Mutual Ins Association	13,093,051	1,571,773	235,318	209,640	_	2,016,733	15,109,784
Peoples Mutual Insurance Association	7,049,252	(584,425)	204,969	3,770		(375,686)	6,673,566
Pocahontas Mutual Insurance Assoc	4,707,322	20,884	239,439	17,323		277,646	4,984,968
Poweshiek Mutual Ins Association	24,680,132	(1,231,668)	(680,499)	(15,398)	_	(1,927,566)	22,752,566
Prairie Mutual Insurance Association	6,991,193	(245,315)	139,209	1,867		(104,239)	6,886,954
Raccoon Valley Mutual Insurance Assoc	5,168,235	(302,751)	114,862	(15,062)		(202,951)	4,965,284
Security Mutual Insurance Association	22,140,196	674,795	(71,642)	(37,859)		565,294	22,705,490
Valley Mutual Insurance Association	3,952,672	(434,587)	106,700	(8,500)	_	(336,388)	3,616,285
West Side Mutual Ins Association	7,193,425	(286,819)	33,429	(222,196)	_	(475,587)	6,717,839
Western Iowa Mutual Insurance Assoc	8,579,378	(1,341,675)	529,210	2,625	175,712	(634,128)	7,945,250
Total State Mutual Insurance Associations	448,733,850	(10,844,136)	7,830,306	201,136	14,895,445	12,082,744	460,816,603

Schedule 5-5 - State Mutual Insurance Associations - 2023

		T		T		T
Name of Company	Admitted Assets	Liabilities	Capital Stock	Paid in and Contributed Surplus	Unassigned Funds (Surplus)	Net Premiums Written
State Mutual Insurance Associations						
Alliance Mutual Insurance Association	25,382,380	4,397,230			20,985,150	4,975,739
American Mutual Insurance Association	6,203,465	2,248,003			3,955,461	2,475,799
American Mutual Insurance Assoc	17,647,075	2,075,059			15,572,016	3,326,410
Benton Mutual Insurance Association	8,375,850	1,560,864			6,814,986	1,821,095
Black Hawk Mutual Insurance Association	13,214,361	4,916,701			8,297,659	4,726,106
Bremer Mutual Insurance Association	9,047,824	2,818,009			6,329,789	3,453,223
Century Mutual Insurance Association	28,360,547	8,308,119			20,052,427	10,483,615
Danish Mutual Insurance Association	8,392,935	3,010,290			5,382,645	3,438,455
DMC Mutual Insurance Association	24,606,575	6,717,342		_	17,889,233	7,469,380
Eastern Iowa Mutual Insurance Assoc	23,826,597	2,257,861			21,568,735	3,307,091
Eden Mutual Insurance Association	14,718,989	4,276,903			10,442,086	4,846,743
Farm & Home Mutual Insurance Association	6,562,605	1,439,164		_	5,123,440	1,388,864
Farmers Mutual Insurance Association	64,395,918	21,861,387			42,534,531	27,344,453
First Maxfield Mutual Insurance Assoc	75,670,738	9,561,209			66,109,528	12,237,928
GFMutual Insurance Association	11,723,219	2,019,931			9,703,288	2,372,492
Hawkeye Mutual Insurance Assoc	30,096,035	8,917,871			21,178,164	12,738,397
Heart of Iowa Mutual Insurance Association	9,427,878	2,255,293			7,172,585	2,295,159
Heartland Mutual Insurance Assoc	6,381,387	1,107,800			5,273,586	(3,779,854)
Heritage Mutual Insurance Association	47,260,319	11,646,651			35,613,668	15,082,817
Humboldt Mutual Insurance Association	6,060,624	3,368,731			2,691,892	3,084,379
JCM Mutual Insurance Association	7,656,967	1,855,258			5,801,708	2,340,270
Legacy Mutual Insurance Association	15,757,250	3,988,598			11,768,651	4,139,105
Members Mutual Insurance Associaion	7,157,123	2,892,279			4,264,843	2,554,493
Muscatine Mutual Insurance Association	6,048,353	2,157,125			3,891,228	2,741,516
Norwegian Mutual Ins Association	18,504,606	3,394,821			15,109,784	5,275,883
Peoples Mutual Insurance Association	8,382,218	1,708,651			6,673,567	1,879,941
Pocahontas Mutual Insurance Assoc	6,738,413	1,753,443			4,984,968	2,168,023
Poweshiek Mutual Ins Association	28,845,745	6,093,178			22,752,566	7,894,756
Prairie Mutual Insurance Association	9,158,800	2,271,845			6,886,954	2,263,652
Raccoon Valley Mutual Insurance Assoc	5,786,149	820,865			4,965,284	1,057,914
Security Mutual Insurance Association	27,584,879	4,879,388			22,705,490	6,288,496
Valley Mutual Insurance Association	4,854,103	1,237,816			3,616,287	1,099,991
West Side Mutual Ins Association	8,296,251	1,578,412			6,717,839	1,925,373
Western Iowa Mutual Insurance Assoc	13,095,625	5,150,375			7,945,250	5,350,074
Total State Mutual Insurance Associations	605,221,803	144,546,472			460,775,288	170,067,775

Schedule 5-6 - State Mutual Insurance Associations - Direct Premiums Written by Classification - Iowa Business - 2023

Name of Company	Wind	Fire	Inland Marine	Equipment Breakdown	Service Lines	Misc.	Totals
State Mutual Insurance Associations							
Alliance Mutual Insurance Association	3,416,124	3,712,246					7,128,370
American Mutual Insurance Association	1,704,632	1,838,079	36,340				3,579,052
American Mutual Insurance Assoc	2,098,859	2,098,859	61,471			8,875	4,268,066
Benton Mutual Insurance Association	1,406,429	1,427,336	22,646				2,856,412
Black Hawk Mutual Insurance Association	3,425,245	3,425,245					6,850,490
Bremer Mutual Insurance Association	2,936,325	1,816,551	36,198				4,789,075
Century Mutual Insurance Association	6,816,977	6,252,886	177,038				13,246,901
Danish Mutual Insurance Association	2,531,125	2,531,125					5,062,250
DMC Mutual Insurance Association	4,450,588	5,103,435	151,678				9,705,701
Eastern Iowa Mutual Insurance Assoc	2,001,095	2,001,095	59,107				4,061,299
Eden Mutual Insurance Association	3,127,505	3,339,178					6,466,683
Farm & Home Mutual Insurance Association	924,165	1,021,762	34,539				1,980,466
Farmers Mutual Insurance Association	17,182,397	18,496,949	149,674				35,829,021
First Maxfield Mutual Insurance Assoc	7,249,028	7,254,221					14,503,249
GFMutual Insurance Association	1,525,676	1,556,647	34,513				3,116,838
Hawkeye Mutual Insurance Assoc	5,681,455	9,281,499	184,980				15,147,935
Heart of Iowa Mutual Insurance Association	1,430,494	1,512,524	30,342				2,973,360
Heartland Mutual Insurance Assoc	3,807,192	3,400,521	119,320				7,327,034
Heritage Mutual Insurance Association	9,929,070	9,447,857	131,236				19,508,164
Humboldt Mutual Insurance Association	2,411,940	2,612,935					5,024,875
JCM Mutual Insurance Association	1,412,407	1,679,678					3,092,085
Legacy Mutual Insurance Association	2,771,373	2,952,405	30,782				5,754,561
Members Mutual Insurance Associaion	1,782,059	1,782,059	56,466				3,620,585
Muscatine Mutual Insurance Association	1,733,164	1,733,164	5,987				3,472,317
Norwegian Mutual Ins Association	3,583,434	3,153,010	63,253				6,799,697
Peoples Mutual Insurance Association	1,191,014	1,380,551					2,571,565
Pocahontas Mutual Insurance Assoc	1,151,452	2,074,783	26,145				3,252,380
Poweshiek Mutual Ins Association	5,364,601	4,396,808					9,761,410
Prairie Mutual Insurance Association	1,462,881	1,584,219	28,446				3,075,546
Raccoon Valley Mutual Insurance Assoc	586,842	781,297	21,766				1,389,905
Security Mutual Insurance Association	4,010,522	4,456,136	445,613				8,912,272
Valley Mutual Insurance Association	872,935	942,806	22,823				1,838,565
West Side Mutual Ins Association	1,335,577	1,335,577	20,717				2,691,871
Western Iowa Mutual Insurance Assoc	3,056,080	4,784,777					7,840,857
Total State Mutual Insurance Associations	114,370,662	121,168,220	1,951,080			8,875	237,498,857

Schedule 5-7 - State Mutual Insurance Associations - Direct Losses Paid by Classification - Iowa Business - 2023

					<u> </u>	<u> </u>	
Name of Company	Wind	Fire	Inland Marine	Equipment Breakdown	Service Lines	Misc.	Totals
State Mutual Insurance Associations							
Alliance Mutual Insurance Association	1,863,978	1,288,367					3,152,347
American Mutual Insurance Association	2,562,807	350,752	15,067				2,928,627
American Mutual Insurance Assoc	7,405,919	329,384	279,999				8,015,303
Benton Mutual Insurance Association	819,196	738,685	15,765				1,573,647
Black Hawk Mutual Insurance Association	1,585,815	1,387,758	1,997				2,975,572
Bremer Mutual Insurance Association	448,469	1,744,156	4,964				2,197,590
Century Mutual Insurance Association	4,080,945	2,705,535	24,358				6,810,840
Danish Mutual Insurance Association	4,647,043	2,025,892					6,672,936
DMC Mutual Insurance Association	5,998,886	2,584,212	16,550				8,599,651
Eastern Iowa Mutual Insurance Assoc	3,947,801	942,796	61,322				4,951,921
Eden Mutual Insurance Association	9,235,379	1,301,686					10,537,066
Farm & Home Mutual Insurance Association	691,033	160,257					851,291
Farmers Mutual Insurance Association	12,583,116	13,545,797	109,610				26,238,524
First Maxfield Mutual Insurance Assoc	7,220,314	2,466,318					9,686,632
GFMutual Insurance Association	231,674	931,790	19,048				1,182,513
Hawkeye Mutual Insurance Assoc	32,075,895	4,095,716	59,802				36,231,415
Heart of Iowa Mutual Insurance Association	723,313	625,834					1,349,147
Heartland Mutual Insurance Assoc	2,045,458	2,304,718	33,053				4,383,229
Heritage Mutual Insurance Association	7,566,086	4,560,650					12,126,738
Humboldt Mutual Insurance Association	1,288,582	1,554,839	13,400				2,856,822
JCM Mutual Insurance Association	4,387,882	726,755					5,114,638
Legacy Mutual Insurance Association	2,854,542	996,549					3,851,091
Members Mutual Insurance Associaion	1,073,177	352,401	20,756				1,446,335
Muscatine Mutual Insurance Association	2,638,195	913,612					3,551,809
Norwegian Mutual Ins Association	4,037,660	1,927,229	27,190				5,992,081
Peoples Mutual Insurance Association	1,085,140	638,741					1,723,882
Pocahontas Mutual Insurance Assoc	752,648	965,211	4,312				1,722,171
Poweshiek Mutual Ins Association	21,135,268	1,871,317					23,006,586
Prairie Mutual Insurance Association	6,742,217	382,369					7,124,587
Raccoon Valley Mutual Insurance Assoc	225,051	744,422					969,473
Security Mutual Insurance Association	1,619,100	1,828,657					3,447,758
Valley Mutual Insurance Association	891,031	434,564					1,325,596
West Side Mutual Ins Association	1,504,089	597,564					2,101,654
Western Iowa Mutual Insurance Assoc	3,349,581	1,076,907					4,426,489
Total State Mutual Insurance Associations	159,317,290	59,101,440	707,193				219,125,961

STATISTICS MORTGAGE GUARANTY INSURERS

Table 6 - Mortgage Guaranty Insurers - December 31, 2023

Name of Company	Admitted Assets	Liabilities	Capital Stock	Paid in & Contributed Surplus	Unassigned Funds (Surplus)	Direct Premiums Written in Iowa	Direct Losses Paid in Iowa
Non-lowa Mortgage Guaranty Insurers							
Arch Mortgage Assurance Company	52,589,413	5,476,047	2,500,000	53,791,989	(9,178,623)	(4)	
Arch Mortgage Guaranty Company	44,094,487	3,028,742	3,000,000	79,845,107	(41,779,362)	18,162	
Arch Mortgage Insurance Company	2,048,773,853	1,895,629,238	2,750,000	5,571,359	144,823,256	13,519,228	340,325
Enact Mortgage Insurance Corporation	5,753,361,461	4,813,796,311	4,288,747	447,100,617	488,175,786	6,994,559	253,469
Enact Mortgage Insurance Corp of NC	45,311,400	9,524,697	2,500,000	104,757,650	(71,470,947)	143,160	
Essent Guaranty, Inc.	3,637,249,755	2,633,145,453	2,500,000	702,810,000	298,794,302	4,303,369	369,271
MGIC Credit Assurance Corporation	10,009,518	197,604	3,000,000	11,156,308	(4,344,394)		
MGIC Indemnity Corporation	160,767,223	45,438,883	3,588,000	98,225,792	13,514,548		
Mortgage Guaranty Insurance Corporation	6,495,137,852	5,859,357,699	5,000,000	737,735,668	(106,955,515)	13,929,902	771,457
National Mortgage Insurance Corporation	2,864,768,760	1,901,684,070	2,530,000	1,010,021,399	(49,466,709)	2,800,272	165,526
PMI Insurance Co.	19,336,662	7,721,406	2,500,000	26,878,434	(17,763,178)		
Poseidon Mortgage Guaranty Company	5,289,574	139,504	2,500,000	2,563,500	86,570		
Poseidon Structured Mortgage Insurance Co	7,871,614	201,283	2,500,000	8,168,500	(2,998,169)		
Radian Guaranty Inc.	6,425,410,520	5,805,826,892	2,500,000	497,500,000	119,583,628	7,887,241	100,604
Radian Mortgage Assurance Inc.	8,962,192	22,619	5,625,456	176,237,246	(172,923,129)		
Republic Mortgage Assurance Company	10,712,642	2,049,039	2,533,346	375,000	5,755,257		
Republic Mortgage Guaranty Insurance Corp	42,153,084	19,670,394	2,500,000	24,817,874	(4,835,184)		
Republic Mortgage Insurance Company	174,052,000	74,010,921	2,500,000	8,077,430	89,463,649	478,193	151,204
United Guaranty Residential Insurance Co	1,899,138,694	1,791,490,556	5,997,300	39,781,388	61,869,450	1,861,371	309,190
Total Non-lowa Mortgage Guaranty Insurers	29,704,990,704	24,868,411,358	60,812,849	4,035,415,261	740,351,236	51,935,453	2,461,046

STATISTICS RECIPROCAL EXCHANGES

Table 7 - Reciprocal Exchanges - December 31, 2023

Name of Exchange	Admitted Assets	Liabilities	Capital Paid Up or Guarantee Fund	Paid in and Contributed Surplus	Unassigned Funds (Surplus)	Net Premiums Written
Non-lowa Exchanges						
American Inter-Fidelity Exchange	205,008,276	116,009,091		9,481,391	79,517,794	61,691,617
Armed Forces Insurance Exchange	95,111,847	58,889,032			36,222,815	50,404,598
Branch Insurance Exchange	131,810,110	93,262,028		12,753,563	25,794,519	32,336,804
California Casualty Indemnity Exchange	590,231,188	468,152,456			122,078,732	406,989,147
Dakota Truck Underwriters	234,096,240	128,812,948			105,283,292	86,249,712
Doctors' Company	5,234,374,785	2,357,611,515			2,876,763,270	864,181,824
Farmers Automobile Ins Association	1,115,063,237	784,177,696			330,885,541	505,065,686
Farmers Insurance Exchange	23,677,662,493	19,227,416,775			4,450,245,718	9,235,529,305
Federated Rural Electric Insurance Exchange	707,694,378	437,089,901			270,604,477	164,279,816
Fire Insurance Exchange	3,241,919,202	2,332,319,718			909,599,484	1,338,482,492
Government Interinsurance Exchange	50,631,730	12,286,937			38,344,793	4,570,065
National Fire and Indemnity Exchange	11,174,008	6,085,962			5,088,046	4,738,707
National Insurance Association	15,531,756	335,064			15,196,692	
Noblr Reciprocal Exchange	75,671,171	14,115,735		1,052,357	60,503,079	14,213,017
Privilege Underwriters Reciprocal Exchange	2,065,765,847	1,404,780,084		550,199,581	110,786,182	1,346,698,483
Truck Insurance Exchange	2,634,239,185	1,901,682,772			732,556,414	1,383,098,581
United Services Automobile Association	38,458,325,118	13,074,685,972			25,383,639,147	10,858,511,771
Vault Reciprocal Exchange	179,704,901	99,085,315			80,619,586	1,717,157
Total Non-lowa Reciprocal Exchanges	78,724,015,472	42,516,799,001		573,486,892	35,633,729,581	26,358,758,782

STATISTICS RECIPROCAL EXCHANGES

Table 8 - Reciprocal Exchanges - Direct Premiums Written by Classification - Iowa Business - 2023

Name of Company	Fire	Allied Lines	Farm Owners	Home Owners	Commercial Multiple	Ocean Marine	Inland Marine	Financial Guaranty	Medical Malpractice	Earthquake
Non-lowa Exchanges										
American Inter-Fidelity Exchange										
Armed Forces Insurance Exchange	3,580	3,739		220.890			7.622			
Branch Insurance Exchange				505,866			2,228			
California Casualty Indemnity Exchange										
Dakota Truck Underwriters										
Doctors' Company									406,370	
Farmers Automobile Ins Association	369.322	431,930		14,140,862			281,190			
Farmers Insurance Exchange	(323)	(152)		7,667,660	511,306		68,911			11,479
Federated Rural Electric Insurance Exchange	587,300	1,011,634					128.747			
Fire Insurance Exchange				12,353,859			133,123			8,280
Government Interinsurance Exchange										
National Fire and Indemnity Exchange					9.442					
National Insurance Association										
Noblr Reciprocal Exchange										
Privilege Underwriters Reciprocal Exchange		3,758		1,498,168		49,058	401,723			
Truck Insurance Exchange					1,242,052					218
United Services Automobile Association	119.931	715.730		13,713,062		8,074	333,072			35,268
Vault Reciprocal Exchange										
Total Non-lowa Reciprocal Exchanges	1,079,810	2,166,639		50,100,367	1,762,800	57,132	1,356,616		406,370	55,245

Table 9 - Reciprocal Exchanges - Direct Losses Paid by Classification - Iowa Business - 2023

Name of Company	Fire	Allied Lines	Farm Owners	Home Owners	Commercial Multiple	Ocean Marine	Inland Marine	Financial Guaranty	Medical Malpractice	Earthquake
Non-lowa Exchanges										
American Inter-Fidelity Exchange										
Armed Forces Insurance Exchange				202,547			2,056			
Branch Insurance Exchange				457,052						
California Casualty Indemnity Exchange										
Dakota Truck Underwriters										
Doctors' Company										
Farmers Automobile Ins Association	9,149	2,204,366		21,201,716			72,643			
Farmers Insurance Exchange				6,072,274	267,389		4,690			
Federated Rural Electric Insurance Exchange	13,482	414,387					275,005			
Fire Insurance Exchange				9,406,762			21,076			
Government Interinsurance Exchange										
National Fire and Indemnity Exchange										
National Insurance Association										
Noblr Reciprocal Exchange										
Privilege Underwriters Reciprocal Exchange				1,319,027			20,165			
Truck Insurance Exchange					768,840					
United Services Automobile Association	51,655	1,119,066		14,540,918			70,882			
Vault Reciprocal Exchange										
Total Non-lowa Reciprocal Exchanges	74,286	3,737,819		53,200,296	1,036,229		466,517			

REPORT OF IOWA INSURANCE DIVISION

Group A & H	Other A & H	w.c.	Other Liability	Auto Liability	Auto Physical Damage	Aircraft	Fidelity and Surety	Burglary and Theft	Boiler and Machinery	Credit	Misc.	Totals	Total Dividends
			678	44,909	130,600							176,187	
			4,844									240,675	
			18,477	281,881	353,003							1,161,455	
		8,215,463										8,215,463	
			200									406,570	
				9,961,567	12,761,718							37,946,590	
		117,051	1,145,035	6,086,142	5,675,587				(15)			21,282,681	
		1,050,578	1,924,450	451,402	143,622		30,491	19,105				5,347,329	
		35,017		261,072	150,727							12,942,078	
												9,442	
			297,461	167,634	464,386							2,882,188	
		91,262	107,700	63,716	24,183							1,529,131	
			618,410	7,486,910	11,216,039							34,246,495	2,885,638
		9,509,371	4,117,255	24,805,233	30,919,865		30,491	19,105	(15)			126,386,284	2,885,638

Group A & H	Other A & H	w.c.	Other Liability	Auto Liability	Auto Physical Damage	Aircraft	Fidelity and Surety	Burglary and Theft	Boiler and Machinery	Credit	Misc.	Totals
				47,645	86,570							134,215
					,							204,603
				75,147	288,302							820,501
					(400)							(400)
		3,772,759			`							3,772,759
				9,068,410	12,827,588							45,383,872
		341	400.000	3,687,690	3,371,000		(4.000)					13,403,385
		408,565	100,800	34,881	224,148		(1,080)					1,470,188
		4,726		47,772	107,000							9,587,336
				32,445	197,951							1,569,588
		39,863		2,699	(31,124)							780,278
		39,603		3,664,340	8,321,543							27,768,404
				3,004,340	0,321,343							27,766,404
		4,226,254	100,800	16,661,029	25,392,578		(1,080)					104,894,729

Schedule 10-1 - Health Maintenance Organizations, Hospital and Medical Service Corporation, Limited Service Organizations and Health Only Insurers Assets - 2023

			Mortgage	Real	Contract
Name of Corporation	Bonds	Stocks	Loans	Estate	Loans
Iowa Health Maintenance Organizations					
Aetna Health of Iowa Inc.	12,542,603				
American Health Plan of Iowa, Inc.					
CareSource Iowa Co.					
Iowa Total Care, Inc.	243,066,627				
Medical Associates Health Plan, Inc.	31,789,576	4,953,026			
Molina Healthcare of Iowa, Inc.					
Ucare lowa					
Wellmark Health Plan of Iowa, Inc.	193,947,360	97,143,663			
Wellmark Synergy Health, Inc.					
Wellmark Value Health Plan, Inc.	702 549 640				
Wellpoint lowa, Inc.	792,548,640		-	-	
Total Iowa Organizations	1,273,894,806	102,096,689		-	
Non-lowa Health Maintenance Organizations					
Aetna Health Inc.	647,510,480	16,626,315			
Aetna Health of Ohio Inc.	56,630,751				
Avera Health Plans, Inc.	38,191,770	35,840,797			
CHA HMO, Inc.	933,404,190				
Coventry Health Care of Nebraska, Inc.	43,832,423	1,787,363			
Group Health Plan, Inc.	171,524,331	212,736,530		95,841,007	
Health Alliance Connect, Inc.	20,432,973				
Health Alliance-Midwest, Inc.	3,225,048				
HealthPartners, Inc.	357,781,091	343,100,536			
Humana Wisconsin Health Organization Ins Co	978,642,130				
Medica Community Health Plan	87,083,250				
Medica Health Plans	417,506,848	143,868,813		70,379,585	
Medical Associates Clinic Health Plan of WI	2,470,293	460,506			
Mount Carmel Health Plan, Inc.	276,032,392	143,517,194			
Quartz Health Plan Corporation	8,547,821	6,781,121			
Sanford Health Plan	150,654,392	40,856,033			
UnitedHealthcare of the Midlands, Inc.	910,194,073				
UnitedHealthcare of the Midwest, Inc.	53,935,557				
UnitedHealthcare of Wisconsin, Inc.	2,466,307,951				
UnitedHealthcare Plan of the River Valley	660,389,674				
Total Non-lowa Organizations	8,284,297,438	945,575,208		166,220,592	
lowa Hospital and Medical Service Corporation					
Delta Dental of Iowa	56,067,788	25,899,883		11,518,248	
lowa Limited Service Organization					
Veratrus Benefit Solutions, Inc.					

Cash & Short Term Investments	Uncollected Premiums	Investment Income Due & Accrued	Other Assets	Total Assets
47.050.040	5 745 554	440.740	0.000.707	40.055.044
17,950,948	5,715,551	149,742	6,296,767	42,655,611
6,228,945	9,796		1,246,217	7,484,958
1,038,721	400 550 000		3,714	1,042,435
161,735,592	122,550,229	2,043,070	18,520,356	547,915,874
2,578,299	156,613	357,432	11,038,461	50,873,406
210,870,517	29,810,164	923,419	612,695	242,216,795
5,499,660				5,499,660
6,870,740	1,911,886	1,769,067	243,635,975	545,278,691
2,609,845				2,609,845
6,014,778			1,071,817	7,086,595
16,616,214	95,982,013	6,356,519	56,217,450	967,720,836
438,014,259	256,136,252	11,599,249	338,643,452	2,420,384,706
	200,100,202	. 1,655,2 10		2, 120,00 1,1 00
826,795,916	80,913,183	5,412,835	273,831,144	1,851,089,873
100,985,734	38,017,593	511,495	30,150,878	226,296,451
9,644,486	7,075,682	468,038	4,232,563	95,453,336
202,792,985	90,611,796	6,288,991	143,581,949	1,376,679,911
11,246,248	10,466,077	437,481	25,193,623	92,963,215
,2 .0,2 .0	10,100,011	.0.,.0.	20,.00,020	02,000,210
40,995,496		1,165,099	210,033,278	732,295,741
12,011,774	3,605,328	175,617	34,535,014	70,760,707
2,608,039	82,214	29,431	2,529,448	8,474,180
377,470,002	167,707,819	2,711,773	493,999,211	1,742,770,432
297,568,481	75,459,693	6,633,204	160,722,947	1,519,026,454
30,600,321	13,359,638	778,714	17,123,072	148,944,995
122,016,936	88,953,792	3,400,097	79,422,440	925,548,510
1,972,335	5,218	20,261	2,080,136	7,008,749
60,182,437	547,424	1,886,483	19,516,859	501,682,789
59,781,145	8,543,947	81,909	16,680,182	100,416,125
0.4.000.040	44.007.440	4 050 047	54.040.500	007.050.554
34,939,216	14,637,142	1,952,247	54,219,523	297,258,554
243,972,613	299,588,616	7,124,595	273,670,134	1,734,550,031
160,465,137	330,702,667	1,190,096	162,313,850	708,607,307
896,201,061	948,396,227	24,280,475	190,557,427	4,525,743,141
231,679,093	33,457,944	7,280,162	121,733,768	1,054,540,641
3,723,929,455	2,212,132,000	71,829,003	2,316,127,446	17,720,111,142
67,258,906	5,977,966	357,587	11,349,370	178,429,747
2,440,003	38,606		708,903	3,187,512

Schedule 10-1 - Health Maintenance Organizations, Hospital and Medical Service Corporation, Limited Service Organizations and Health Only Insurers Assets - 2023

Name of Corporation	Bonds	Stocks	Mortgage Loans	Real Estate	Contract Loans
lowa Health Only Insurers					
HealthPartners UnityPoint Health, Inc.					
Nippon Life Insurance Company of America	177,711,173	7,796,769			
Wellmark Advantage Health Plan, Inc.	14,436,541	816,297			
Wellmark, Inc.	1,046,468,772	1,414,788,504		99,000,000	
Total Iowa Health Only Insurers	1,238,616,486	1,423,401,570		99,000,000	
Non-lowa Health Only Insurers					
Accendo Insurance Company	60,666,109		5,703,392		
Aetna Health and Life Insurance Company	321,323,774		6,200,000		
Aetna Health Insurance Company	188,357,481	4,099,564	2,814,194		
All Savers Insurance Company	1,005,117,412				
American Specialty Health Insurance Company	209,987				
AmFirst Insurance Company	21,192,414	34,842,702	11,799,436	1,684,278	426,929
Anthem Insurance Companies, Inc.	2,659,510,462	9,938,020	80,175,000		
Bankers Reserve Life Ins Co of Wisconsin	382,980,809	10,627,522			
Care Improvement Plus South Central Ins Co	3,391,669,049				
Celtic Insurance Company	610,221,308	456,490,594			
Clear Spring Health Insurance Company	2,001,580				
Clover Insurance Company	197,837,446				
CompBenefits Insurance Company	142,581,038				
Coventry Health and Life Insurance Company DentaQuest USA Insurance Company, Inc.	512,991,098 61,654,883	341,683,839	12,721,033		
Pontogra Incurance Company	E4 090 063				
Dentegra Insurance Company	54,089,963 6,791,565				
Elixir Insurance Company Emphesys Insurance Company	3,861,847				
First Health Life & Health Insurance Company	48,719,105	2,141,060			
Fresenius Health Plans Insurance Company	2,672,347				
Golden Rule Insurance Company	394,970,802			2,033,128	
Granular Insurance Company	39,794,107				
HCSC Insurance Services Company	494,074,120				
HealthPartners Insurance Company	227,321,648	57,277,542			
HealthSpring Life & Health Insurance Co, Inc	681,042,129	87,097	78,920,021		
HM Health Insurance Company	3,425,078				
Humana Benefit Plan of Illinois, Inc.	957,516,166				
Humana Insurance Company	5,764,159,725	1,037,721,454	8,550,000		
HumanaDental Insurance Company Lasso Healthcare Insurance Company	298,010,752 10,705,259				
		254.4.1			
Liberty Union Life Assurance Company	8,738,788	651,141			
MCNA Insurance Company	223,244,572				
Medco Containment Life Insurance Company Medica Insurance Company	7,795,153 733,957,343	218,606,497			
Merit Health Insurance Company	3,169,827	210,000,497			
MII Life Insurance, Incorporated	1,040,723	31,642,625			
Mount Carmel Health Insurance Company	2,288,002				
Omaha Health Insurance Company	6,106,684				
Oscar Insurance Company	184,247,205				
PacifiCare Life and Health Insurance Company	175,861,104				

Cash &	Uncollected	Investment	Othor	Total
Short Term Investments	Premiums	Income Due & Accrued	Other Assets	Total Assets
mvootmonto	Tronnanio	a Addition	7,000,0	Accord
25 052 724	2 625 760	24 224	26 290 116	65 000 001
25,853,721	3,625,760	21,324	36,380,116	65,880,921
45,145,323	1,823,494	1,743,175	6,939,674	241,159,608
67,504,668	668,607	0.077.577	14,073,525	97,499,638
508,858,472	115,314,044	9,277,577	713,296,702	3,907,004,071
647,362,184	121,431,905	11,042,076	770,690,017	4,311,544,238
286,684,261	26,070,428	632,666	66,214,131	445,970,987
51,373,211	43,339,005	2,563,651	64,764,828	489,564,469
41,720,411	1,258,415	1,630,083	2,863,628	242,743,776
603,740,686	15,787,007	7,869,876	10,697,403	1,643,212,384
10,703,221	22,201	3,583	6,346	10,945,338
05 074 500	050 700	040.000	44 440 704	400,000,000
25,074,586	353,783	213,806	11,410,731	106,998,666
547,719,788	598,952,849	27,130,831	1,760,397,119	5,683,824,069
333,646,204	115,098,691	5,571,081	48,875,735	896,800,042
781,476,978	2,548,544,942	34,466,834	2,503,496,653	9,259,654,456
2,159,875,222	251,861,986	6,258,191	184,011,935	3,668,719,238
11,600,804	120,438,455	2,794	431,545,878	565,589,511
59,711,535	46,444,580	1,574,713	55,999,405	361,567,679
4,892,790	6,763,981	914,178	9,173,059	164,325,046
56,374,496	51,593,163	5,448,428	87,016,741	1,067,828,798
188,339,359	5,670,875	425,223	103,365,956	359,456,296
18,058,857	8,553,173	483,155	83,793,637	164,978,785
118,159,333	113,301,449	101,013	308,473,061	546,826,421
61,630,583	3,071,220	22,640	17,648,533	86,234,822
137,517,402	6,064,258	837,686	7,515,994	202,795,505
5,244,509		25,298		7,942,153
128,209,790	8,982,798	3,356,164	32,603,881	570,156,563
166,295,600	13,493,386	326,053	234,475,756	454,384,902
155,142,840	37,933,962	2,543,290	336,249,971	1,025,944,182
94,994,668	13,343,821	2,034,275	28,255,129	423,227,083
(22,806,630)	3,395,641	8,193,053	431,578,986	1,180,410,297
11 116 220		161 120	26 691 046	44 202 502
11,116,339	60 E46 4E0	161,130 6 558 267	26,681,046	41,383,593
153,100,365	68,546,459	6,558,267	132,040,436	1,317,761,693
1,124,210,026	719,990,765	41,019,960	2,755,467,450	11,451,119,382
36,294,631 3,790,333	16,246,388 821,015	1,799,927 140,645	53,781,450 905,344	406,133,148 16,362,596
		·		
2,550,529	6,977	85,085	183,385	12,215,906
67,276,314	14,100,140	1,381,038	10,387,814	316,389,878
504,270,923	1,646,769	831,123	126,496,629	641,040,597
161,342,950	108,245,691	7,122,917	339,620,609	1,568,896,007
33,171,938		235,264	6,334	36,583,364
12,987,513		82,630	4,354,050	50,107,541
9,381,461	8,411	7,786	710,594	12,396,254
(7,526,427)	31,904,654	64,021	119,070,349	149,619,281
338,446,880	3,857,730	1,658,211	157,631,414	685,841,440
23,298,898	225,470	923,129	266,921	200,575,522

Schedule 10-1 - Health Maintenance Organizations, Hospital and Medical Service Corporation, Limited Service Organizations and Health Only Insurers Assets - 2023

Name of Corporation	Bonds	Stocks	Mortgage Loans	Real Estate	Contract Loans
Physicians Select Insurance Company	3,352,891				
PreferredOne Insurance Company	82,106,081				
Sierra Health and Life Insurance Company Inc	2,367,677,163	3,270,000	19,839,441	65,686,457	
SilverScript Insurance Company	4,105,157	3,270,000	19,039,441	05,060,457	
	9,293,751				
Southern Guaranty Insurance Company	9,293,751				
TruAssure Insurance Company	3,683,924				
United Concordia Insurance Company	260,189,085	25,799,883			
UnitedHealthcare Insurance Co of America	3,584,011				
UnitedHealthcare Ins Co of the River Valley	464,006,321				
UnitedHealthcare Life Insurance Company	156,821,378				
Vision Service Plan Insurance Company	21,340,349	81,592,636			
WellCare Health Ins Company of Kentucy, Inc.	628,817,673	01,002,000			
WellCare Health Insurance of Arizona. Inc.	156,704,862				
WellCare Prescription Insurance, Inc.	6.107.280				
Wellpoint Insurance Company	835,893,907	1,126,349			
Wellpoint Life and Health Insurance Company	482,035,976	928,439			38,021
Wellpoint Life and Health Insurance Company	402,033,976	920,439			30,021
Total Non-lowa Health Only Insurers	25,377,638,673	2,318,526,964	226,722,517	69,403,863	464,950
Total Health Organizations	36,230,515,191	4,815,500,314	226,722,517	346,142,703	464,950

Cash & Short Term Investments	Uncollected Premiums	Investment Income Due & Accrued	Other Assets	Total Assets
1,808,902		27,089	18,421	5,207,303
9,068,115	22,065	556,746	2,679,346	94,432,353
34,332,670	1,897,552,202	18,978,355	2,117,583,070	6,524,919,358
354,089,723	120,192,812	334,142	3,091,521,164	3,570,242,998
21,177,223	917,048	58,064	3,718,121	35,164,207
8,021,591	191,137	3,068	522,173	12,421,892
(15,268,264)	33,051,134	1,728,152	10,694,457	316,194,447
162,736,158	15,815,598	729,970	2,814,709	185,680,446
70,303,463	91,091,231	3,309,073	39,908,137	668,618,225
20,284,236	2,858,717	1,257,549	21,135,449	202,357,329
234,067,355	53,124,073	309,759	91,587,936	482,022,108
155,182,336	89,899,937	5,589,624	127,875,742	1,007,365,311
31,456,251	58,155,619	1,506,485	66,728,006	314,551,224
410,921,065	883,849,440	67,020	2,995,682,018	4,296,626,823
(4,056,990)	61,843,339	8,804,247	175,158,938	1,078,769,790
14,935,036	105,720,049	5,263,734	873,511,762	1,482,433,017
10,008,152,047	8,420,224,939	223,222,775	20,169,177,770	66,813,534,501
14,887,156,854	11,015,941,668	318,050,690	23,606,696,958	91,447,191,846

Schedule 10-2 - Health Maintenance Organizations, Hospital and Medical Service Corporation, Organized Delivery Systems and Health Only Insurers Liabilities - 2023

Name of Corporation	Claims Unpaid	Premium Received In Advance	Net Deferred Tax Liability	General Expenses	Other Liabilities
lowa Health Maintenance Organizations					
Aetna Health of Iowa Inc. American Health Plan of Iowa, Inc.	7,294,025 3,818,256	633 		306 45,419	14,186,514 818,762
CareSource Iowa Co. Iowa Total Care, Inc. Medical Associates Health Plan, Inc.	226,952,087 11,669,400	 1,119,687		3,244,967 884,598	 29,874,421 8,477,447
Molina Healthcare of Iowa, Inc.	154,050,190			3,003,391	11,886,989
Ucare lowa Wellmark Health Plan of Iowa, Inc.	83,687,000	 21,431,854		 4,075,032	132,890,218
Wellmark Synergy Health, Inc. Wellmark Value Health Plan, Inc. Wellpoint Iowa, Inc.	242,125,347	 1,143,076	 	413 459,379	29,000 31,000 264,640,517
Total Iowa Organizations	729,596,305	23,695,250		11,713,505	462,834,868
Non-lowa Health Maintenance Organizations					
Aetna Health Inc. Aetna Health of Ohio Inc. Avera Health Plans, Inc. CHA HMO, Inc.	480,152,330 71,405,822 36,915,470 623,073,015	14,647,101 42,208 2,879,530 206,411	 	1,078,902 946,024 6,437,409	896,252,833 45,793,135 6,541,348 214,866,779
Coventry Health Care of Nebraska, Inc.	24,594,913	3,274		103,497	38,280,406
Group Health Plan, Inc. Health Alliance Connect, Inc. Health Alliance-Midwest, Inc. HealthPartners, Inc. Humana Wisconsin Health Organization Ins Co	1,011,214 35,627,742 4,406 240,706,349 594,542,566	2,153,032 141,077 39,225 26,617,080 3,885,033	 65,380 	210,946,272 225,090 19,275 120,129,613 11,225,182	545,928,639 1,196,982 4,765,149 234,292,854 285,702,959
Medica Community Health Plan Medica Health Plans Medical Associates Clinic Health Plan of WI Mount Carmel Health Plan, Inc. Quartz Health Plan Corporation	13,496,405 143,857,281 40,209,182 49,932,703	762,782 2,554,645 197,427 249,603 1,122,435	 	913,433 3,321,644 1,885 4,311,385 420,259	15,315,904 122,634,036 2,293,992 36,289,592 13,594,493
Sanford Health Plan UnitedHealthcare of the Midlands, Inc. UnitedHealthcare of the Midwest, Inc. UnitedHealthcare of Wisconsin, Inc. UnitedHealthcare Plan of the River Valley	100,157,495 561,154,893 105,839,619 1,394,148,479 351,320,360	4,384,315 12,425,401 956,914 8,391,002 1,216,313	 	8,061,520 15,081,464 6,099,074 56,957,808 58,146,648	35,731,653 392,322,286 299,360,103 843,247,501 263,552,222
Total Non-lowa Organizations	4,868,150,244	82,874,808	65,380	504,426,384	4,297,962,866
lowa Hospital and Medical Service Corporation					
Delta Dental of Iowa	7,961,953	2,484,879		14,131,586	34,923,480
lowa Limited Service Organization					
Veratrus Benefit Solutions, Inc.	151,700	203,657		887,640	127,429

Total Liabilities	Capital Stock	Other Than Special Surplus Funds	Paid In & Contributed Surplus	Unassigned Funds	Total Liabilities Capital & Surplus
21,481,478	1,267,835		12,068,671	7,837,627	42,655,611
4,682,437	1,000,000		1,515,000	287,521	7,484,958
260 074 475	1,000		1,000,000	42,435	1,042,435
260,071,475 22,151,132	1,000 605,000	1,500,000	149,999,000	137,844,399 26,617,274	547,915,874 50,873,406
22,101,102	353,555	1,000,000		20,011,211	30,010,100
168,940,570			81,015,000	(7,738,775)	242,216,795
			5,500,000	(340)	5,499,660
242,084,104	24,000,000 1,000,000			279,194,587	545,278,691
29,000 31,413	5,000,000			1,580,845 2,055,182	2,609,845 7,086,595
508,368,319	10		450,999,990	8,352,517	967,720,836
1,227,839,928	32,873,845	1,500,000	702,097,661	456,073,272	2,420,384,706
1,392,131,166	1,091		499,537,300	(40,579,684)	1,851,089,873
117,241,165	10		76,399,990	32,655,286	226,296,451
47,282,372	100		73,325,239	(25,154,376)	95,453,335
844,583,613 62,982,090	1,000,000 5,000		352,776,706 35,018,452	178,319,592 (5,042,327)	1,376,679,911 92,963,215
02,902,090	3,000		33,010,432	(3,042,321)	92,903,213
760,039,157				(27,743,416)	732,295,741
37,190,891			45,500,000	(11,930,185)	70,760,706
4,893,435	50,000		10,550,000	(7,019,255)	8,474,180
621,745,896				1,121,024,536	1,742,770,432
895,355,742	13,635,500		258,617,546	351,417,666	1,519,026,454
30,488,524			65,000,000	53,456,471	148,944,995
272,367,606				653,180,904	925,548,510
2,493,304				4,515,445	7,008,749
81,059,762			76,538,375	344,084,652	501,682,789
65,069,890			47,005,731	(11,659,496)	100,416,125
148,334,983		8,163,093	251,436,236	(110,675,759)	297,258,554
980,984,044	100,000		61,100,000	692,365,987	1,734,550,031
412,255,710	1		32,788,535	263,563,061	708,607,307
2,302,744,790	1,000,000		100,289,807	2,121,708,544	4,525,743,141
674,235,543	610,000	1,500,000	104,977,137	273,217,961	1,054,540,641
9,753,479,683	16,401,702	9,663,093	2,090,861,054	5,849,705,607	17,720,111,140
59,501,898				118,927,848	178,429,747
1,370,426	100,000		435,000	1,282,085	3,187,512
1,570,420	100,000		+00,000	1,202,000	5,107,512

Schedule 10-2 - Health Maintenance Organizations, Hospital and Medical Service Corporation, Organized Delivery Systems and Health Only Insurers Liabilities - 2023

	1 1		N. d	<u> </u>	
Name of Corporation	Claims Unpaid	Premium Received In Advance	Net Deferred Tax Liability	General Expenses	Other Liabilities
lowa Health Only Insurers					
HealthPartners UnityPoint Health, Inc.	16,104,000	2,396,821		20,050,254	3,247,558
Nippon Life Insurance Company of America	36,046,572	4,596,394		16,561,434	43,060,621
Wellmark Advantage Health Plan, Inc.	17,121,687	78,623		4,553,789	41,852,207
Wellmark, Inc.	236,281,742	91,548,951		198,719,885	739,918,808
Total Iowa Health Only Insurers	305,554,001	98,620,789		239,885,362	828,079,194
Non-lowa Health Only Insurers					
Accordo Incuranço Company	40.526.192	6 212 000		E 20E 942	260 509 415
Accendo Insurance Company	49,536,183	6,213,098		5,305,843	260,508,415
Aetna Health and Life Insurance Company Aetna Health Insurance Company	118,474,709 74,329,542	5,433,885 8,862,341		2,126,630 4,670,465	140,067,668 30,367,180
All Savers Insurance Company	25,334,450	11,004,871		18,518,981	515,390,102
American Specialty Health Insurance Company	33,601	11,004,071		76,856	57,541
American openiary meant insurance company	33,001			70,000	37,341
AmFirst Insurance Company	9,510,709	702,896		76,182	15,245,821
Anthem Insurance Companies, Inc.	1,280,183,772	59,480,557		240,011,676	1,724,231,871
Bankers Reserve Life Ins Co of Wisconsin	399,678,640	24,066		27,235,417	52,808,852
Care Improvement Plus South Central Ins Co	3,772,252,588	7,250,488		151,207,033	784,358,308
Celtic Insurance Company	681,795,667	35,593,391		86,712,268	1,645,259,642
Clear Spring Health Insurance Company	2,360,720	1,315,180		4,084,603	513,258,674
Clover Insurance Company	128,530,009	2,861,824			63,765,571
CompBenefits Insurance Company	40,880,114	1,025,174		2,180,842	69,641,422
Coventry Health and Life Insurance Company	121,363,486	275,252		2,542,420	226,114,651
DentaQuest USA Insurance Company, Inc.	32,109,856	10,788,404		2,358,803	45,533,531
Dentegra Insurance Company	6,690,700	3,512,043	26,255	5,806,522	62,795,156
Elixir Insurance Company	130,366,598	2,798,340		278,418	356,456,626
Emphesys Insurance Company	15,191,069	265,635		352,435	12,130,701
First Health Life & Health Insurance Company	11,992,738	87,216		889,381	156,037,183
Fresenius Health Plans Insurance Company				(4,250)	335,522
Golden Rule Insurance Company	123,583,966	28,842,034		22,278,542	85,152,263
Granular Insurance Company	35,110,478	662,299		17,177,255	146,826,282
HCSC Insurance Services Company	49,745,287			5,233,994	801,047,285
HealthPartners Insurance Company	156,069,454	20,975,105	4,958,323	13,131,894	36,660,012
HealthSpring Life & Health Insurance Co, Inc	303,442,611	27		1,288,510	444,314,735
HM Health Insurance Company				36,845	17,299,861
Humana Benefit Plan of Illinois, Inc.	488,544,359	1,983,365		6,911,002	140,471,010
Humana Insurance Company	3,463,929,582	86,485,236		878,487,325	1,756,276,815
HumanaDental Insurance Company	118,523,910	3,779,434		6,661,308	67,403,315
Lasso Healthcare Insurance Company	6,165,224	105,419		1,275,781	1,146,544
Liberty Union Life Assurance Company	2,240,699	256,204		475,944	1,008,777
MCNA Insurance Company	57,716,815	1,685,911		3,061,716	113,434,820
Medco Containment Life Insurance Company	7,968,367			1,868,070	328,964,116
Medica Insurance Company Merit Health Insurance Company	273,307,332	27,374,302		164,514,772 494,712	72,478,792 325,406
MII Life Insurance, Incorporated				1,185,463	2,439,743
Mount Carmel Health Insurance Company	1,554,921	2,866		33,696	3,084,457
Omaha Health Insurance Company	3,211,634	921,832		5,375,766	78,450,039
Ca.a	5,211,004	321,032		3,373,700	
Oscar Insurance Company	201,078,259	14,081,871		12,569,931	253,950,498

		Other There	Daid In		
Total Liabilities	Capital Stock	Other Than Special Surplus Funds	Paid In & Contributed Surplus	Unassigned Funds	Total Liabilities Capital & Surplus
41,798,633	1,000,000		69,300,000	(46,217,712)	65,880,921
100,265,021	3,600,000		94,953,992	42,340,595	241,159,608
63,606,306	500,000		148,089,000	(114,695,668)	97,499,638
1,266,469,386				2,640,534,685	3,907,004,071
1,472,139,346	5,100,000		312,342,992	2,521,961,900	4,311,544,238
321,563,539	2,500,000		554,308,114	(432,400,666)	445,970,987
266,102,892	2,500,000		214,010,000	6,951,577	489,564,469
118,229,528	2,501,000		522,516,449	(400,503,201)	242,743,776
570,248,404	2,500,000		1,289,537,581	(219,073,601)	1,643,212,384
167,998	3,000,000		4,688,328	3,089,012	10,945,338
25,535,606	2,500,001		9,301,424	69,661,635	106,998,666
3,303,907,876	100,000,000		605,045,474	1,674,870,719	5,683,824,069
479,746,975	2,400,000		389,877,809	24,775,258	896,800,042
4,715,068,417	2,000,000		281,562,960	4,261,023,079	9,259,654,456
2,449,360,968	2,500,000		551,796,225	665,062,045	3,668,719,238
521,019,177	2,500,000		165,650,000	(123,579,666)	565,589,511
195,157,405	2,500,000		548,440,037	(384,529,763)	361,567,679
113,727,554	2,004,000		65,346,567	(16,753,074)	164,325,046
350,295,809	2,500,000		340,163,654	374,869,335	1,067,828,798
90,790,594	2,002,000		24,088,977	242,574,725	359,456,296
78,830,676	2,600,000		33,342,180	50,205,929	164,978,785
489,899,982	2,000,000		154,200,000	(99,273,561)	546,826,421
27,939,840	2,613,450		53,950,000	1,731,533	86,234,822
169,006,518	2,500,000		27,771,491	3,517,496	202,795,505
331,272	2,500,000	-	14,801,834	(9,690,953)	7,942,153
259,856,805	3,262,704		14,162,016	292,875,038	570,156,563
199,776,314	10,924,322		280,242,153	(36,557,887)	454,384,902
856,026,566	2,500,000		1,102,264,898	(934,847,282)	1,025,944,182
231,794,788	47,900,000		1,028,056	142,504,239	423,227,083
749,045,883	2,500,000		274,190,962	154,673,452	1,180,410,297
17,336,706	2,500,000		19,476,149	2,070,738	41,383,593
637,909,736	2,500,000		282,528,084	394,823,873	1,317,761,693
6,185,178,956	8,833,336		2,465,092,362	2,792,014,728	11,451,119,382
196,367,968	2,600,000		107,674,680	99,490,500	406,133,148
8,692,968	1,500,000		9,502,200	(3,332,572)	16,362,596
3,981,623	1,030,000		2,321,536	4,882,747	12,215,906
175,899,262	2,000,000		28,000,000	110,490,616	316,389,878
338,800,553	2,500,000		91,245,610	208,494,434	641,040,597
537,675,198	1,000,000		95,100,000	935,120,809	1,568,896,007
820,118	2,000,000	85,502	21,020,001	12,657,743	36,583,364
3,625,206	2,000,000		35,185,882	9,296,453	50,107,541
4,675,940	1,000,000		18,342,022	(11,621,708)	12,396,254
87,959,271	5,000,000		299,493,010	(242,832,999)	149,619,281
481,680,559	1,000,000		478,445,272	(275,284,391)	685,841,440
1,869,005	3,000,000		18,057,274	177,649,243	
,,		•			,

Schedule 10-2 - Health Maintenance Organizations, Hospital and Medical Service Corporation, Organized Delivery Systems and Health Only Insurers Liabilities - 2023

Name of Corporation	Claims Unpaid	Premium Received In Advance	Net Deferred Tax Liability	General Expenses	Other Liabilities
Dharising Calad Issues Comment				24 420	40.004
Physicians Select Insurance Company	0.705.000	47.700		21,420	42,034
PreferredOne Insurance Company	2,735,239	47,768		114,837	16,221,589
Sierra Health and Life Insurance Company Inc	2,404,467,305	24,308,858		15,303,514	883,727,298
SilverScript Insurance Company	89,432,649	47,986,695		5,883,413	2,242,220,876
Southern Guaranty Insurance Company	936,193	25,807		538,789	3,611,201
TruAssure Insurance Company	416.725	229.482		337.492	1.837.944
United Concordia Insurance Company	61,232,541	8,418,609		5,976,282	23,749,870
UnitedHealthcare Insurance Co of America	18,175,252	686		2,073,652	35,669,285
UnitedHealthcare Ins Co of the River Valley	67,475,820	8.540.387		8,823,596	98,179,705
UnitedHealthcare Life Insurance Company	48,342,311	6,647,066		5,708,828	38,319,771
Vision Service Plan Insurance Company	70,218,622	11,182,838		7,840,498	61.710.095
WellCare Health Ins Company of Kentucy, Inc.	351,616,907	7.560		41,360,304	152,313,608
WellCare Health Insurance of Arizona, Inc.	116,277,571	10.866		5,327,389	112,953,623
WellCare Prescription Insurance, Inc.	243,387,858	10,754,390		70,969,323	3,671,458,254
Wellpoint Insurance Company	397,953,040	234,930		380,001	337,823,571
Wellpoint Life and Health Insurance Company	307,492,088	156,643		18,930,570	729,121,954
Total Non-lowa Health Only Insurers	16,373,844,304	463,203,151	4,984,578	1,886,278,728	19,434,856,987
Total Health Organizations	22,285,258,507	671,082,534	5,049,958	2,657,323,205	25,058,784,824

REPORT OF IOWA INSURANCE DIVISION

Total Liabilities	Capital Stock	Other Than Special Surplus Funds	Paid In & Contributed Surplus	Unassigned Funds	Total Liabilities Capital & Surplus
63.454	2,505,000		2,500,000	138.849	5,207,303
19,119,433	1,000,000		152,750,000	(78,437,080)	
3,327,806,975	3,600,000		632,360,762	2,561,151,621	6,524,919,358
2,385,523,633	2,750,000		124,750,000	1,057,219,365	3,570,242,998
	2,750,000				35,164,205
5,111,990	2,500,000		27,908,971	(356,756)	35,164,205
2,821,643	2,835,000		19,417,229	(12,651,980)	12,421,892
99,377,302	2,500,000		36,747,124	177,570,021	316,194,447
55,918,875	2,500,000		129,820,651	(2,559,080)	
183,019,508	1,000,000		147,500,000	337,098,717	668,618,225
99.017.976	6,000,000		190,632,982	(93,293,629)	
,,	5,555,555		,	(00,000,000)	
150,952,053	2,500,000		38,462,582	290,107,473	482,022,108
545,298,379	2,500,000		137,298,516	322,268,416	1,007,365,311
234,569,449	3,000,000		79,445,191	(2,463,416)	314,551,224
3,996,569,825	2,500,000		37,500,000	260,056,998	4,296,626,823
736,391,541	2,100,000		354,107,053	(13,828,804)	1,078,769,790
1,055,701,255	3,000,000		202,054,487	221,677,275	1,482,433,017
38,163,167,746	294,460,813	85,502	13,807,026,819	14,548,793,622	66,813,534,499
50,677,499,027	348,936,360	11,248,595	16,912,763,526	23,496,744,334	91,447,191,842

Schedule 10-3 - Health Maintenance Organizations, Hospital and Medical Service Corporation, Limited Service Organizations and Health Only Insurers Statement of Revenue and Expenses - 2023

Name of Corporation	Premium & Fees	Claims Incurred	Expenses Incurred	Net Underwriting Gain or Loss	Net Investment Income Earned
lowa Health Maintenance Organizations					
Aetna Health of Iowa Inc. American Health Plan of Iowa, Inc. CareSource Iowa Co. Iowa Total Care, Inc. Medical Associates Health Plan, Inc.	76,051,267 19,744,928 2,696,295,442 100,294,448	59,222,236 15,726,827 2,500,374,477 95,868,812	10,536,666 3,336,138 (74) 142,675,549 13,237,966	6,292,365 681,963 74 53,245,416 (8,812,330)	917,678 91,966 46,526 17,822,018 1,257,418
Molina Healthcare of Iowa, Inc. Ucare Iowa Wellmark Health Plan of Iowa, Inc. Wellmark Synergy Health, Inc. Wellmark Value Health Plan, Inc. Wellpoint Iowa, Inc.	633,982,781 1,035,512,614 2,391 3,227,648,765	590,772,654 792,291,643 (60,985) 2,984,972,927	52,553,802 340 140,718,641 6,995 125,642 190,513,601	(9,343,675) (340) 102,502,330 (6,995) (62,266) 52,162,237	3,918,081 10,960,777 136,695 295,077 37,974,707
Total Iowa Organizations	7,789,532,636	7,039,168,591	553,705,266	196,658,779	73,420,943
Non-lowa Health Maintenance Organizations					
Aetna Health Inc. Aetna Health of Ohio Inc. Avera Health Plans, Inc. CHA HMO, Inc. Coventry Health Care of Nebraska, Inc. Group Health Plan, Inc. Health Alliance Connect, Inc. Health Alliance-Midwest, Inc. Health Partners, Inc. Humana Wisconsin Health Organization Ins Co Medica Community Health Plan Medica Health Plans Medical Associates Clinic Health Plan of WI Mount Carmel Health Plan, Inc. Quartz Health Plan UnitedHealthcare of the Midlands, Inc.	4,008,377,212 762,429,728 317,128,836 6,034,028,729 205,904,866 982,577,953 308,541,523 207,954 3,334,613,038 6,542,290,418 149,591,780 1,437,609,915 24,803,342 554,841,981 428,752,099 892,758,375 6,514,530,507	3,587,119,621 672,280,743 278,988,442 5,173,071,101 178,211,793 1,041,000,497 279,597,554 204,740 2,928,820,040 5,565,295,289 119,095,421 1,295,218,450 21,438,244 489,285,071 400,572,353 840,210,008 5,448,948,360	650,268,099 102,216,516 27,843,115 706,341,204 40,465,275 70,886,013 29,847,685 34,727 264,214,353 922,861,964 14,820,598 135,542,959 2,937,157 58,490,183 37,978,764 76,602,589 628,610,120	(229,010,508) (12,067,531) 10,297,279 154,616,423 (12,772,202) (129,308,557) (903,716) (31,513) 141,578,645 54,133,165 15,675,761 6,848,506 427,941 7,066,727 (9,799,018) (24,054,222) 436,972,027	40,346,551 6,227,236 3,016,028 56,158,677 2,764,250 13,554,824 603,098 94,899 30,358,374 63,457,405 2,871,512 27,351,203 107,879 10,530,727 2,777,760 11,256,359 56,288,631
UnitedHealthcare of the Midwest, Inc. UnitedHealthcare of Wisconsin, Inc. UnitedHealthcare Plan of the River Valley	1,287,903,275 17,910,915,962 3,809,528,409	1,107,126,051 14,794,892,806 3,167,535,098	119,147,803 1,699,316,981 552,157,290	61,629,421 1,416,706,175 89,836,021	9,376,491 158,166,781 34,645,665
Total Non-lowa Organizations	55,507,335,902	47,388,911,682	6,140,583,395	1,977,840,824	529,954,350
lowa Hospital and Medical Service Corporation					
Delta Dental of Iowa	223,399,574	180,132,724	35,482,824	7,784,026	2,608,250
Iowa Limited Service Organization Veratrus Benefit Solutions, Inc.	9,622,252	5,891,142	3,375,768	355,342	59,381

Net Realized Capital Gain or Loss	Other Income	Federal & Foreign Income Taxes Incurred	Net Income
(95,081) 	(7) 	1,330,914 169,884	5,784,041 604,045
(0.540.000)		9,786	36,814
(2,543,388) 332,148	50,756 49,004	15,051,565 (1,416,413)	53,523,237 (5,757,347)
552,110	.0,00	(1,110,110)	(6,161,611)
	(192,000)	580,916 	(6,198,510) (340)
503,381		24,052,000	89,914,488
	8,699	29,000	109,399
(3,873,289)	 450,694	49,000 17,419,539	183,811 69,294,810
			. ,
(5,676,229)	367,146	57,276,191	207,494,448
(9,764,013)	(224,842)	(35,104,423)	(163,548,389)
(280,004)		(1,885,063)	(4,235,236)
(694,917)			12,618,390
(5,145,624)	36	49,799,858	155,829,655
(651,076)		27,472	(10,686,500)
(471,531)			(116,225,264)
67,266		99 612	(233,352)
9,102 (102,844)		88,613	(16,125) 171,834,175
(3,264,646)	53	31,100,047	83,225,931
(408,464)			18,138,809
(5,795,400)			28,404,309
28,092	33,491		597,403
755,297 435	 (12,992)		18,352,751 (7,033,815)
			,
(266,755)	24,148	(70,000)	(12,970,471)
3,071,418 24,531	(821,345) (625,111)	103,332,891 14,722,363	392,177,840 55,682,969
1,227,250	(2,775,198)	330,086,612	1,243,238,396
674,086	(36,528)	20,127,648	104,991,596
(20,987,797)	(4,438,288)	512,226,018	1,970,143,072
527,531	197,042		11,116,849
	10,000	122,332	302,391

Schedule 10-3 - Health Maintenance Organizations, Hospital and Medical Service Corporation, Limited Service Organizations and Health Only Insurers Statement of Revenue and Expenses - 2023

Name of Corporation	Premium & Fees	Claims Incurred	Expenses Incurred	Net Underwriting Gain or Loss	Net Investment Income Earned
Iowa Health Only Insurers					
HealthPartners UnityPoint Health, Inc.	168,218,764	161,883,926	18,841,956	(12,507,118)	934,306
Nippon Life Insurance Company of America	324,485,803	238,573,736	71,118,823	14,793,244	4,801,694
Wellmark Advantage Health Plan, Inc.	93,660,156	107,729,477	45,843,517	(59,912,838)	490,022
Wellmark, Inc.	2,621,830,096	2,248,771,981	286,413,030	86,645,085	192,450,559
Total Iowa Health Only Insurers	3,208,194,819	2,756,959,120	422,217,326	29,018,373	198,676,581
Non-lowa Health Only Insurers					
Accendo Insurance Company	559,070,205	429,061,634	252,869,672	(122,861,101)	14,736,535
Aetna Health and Life Insurance Company	1,204,960,285	1,049,093,210	184,443,678	(28,576,603)	19,377,996
Aetna Health Insurance Company	675,670,077	648,854,290	192,456,627	(165,640,840)	8,764,625
All Savers Insurance Company	2,593,785,775	2,524,738,129	(1,689,048)	70,736,694	72,225,674
American Specialty Health Insurance Company	1,475,018	268,812	883,418	322,788	362,007
AmFirst Insurance Company	88,651,691	40,807,786	43,348,685	4,495,221	3,065,801
Anthem Insurance Companies, Inc.	12,364,438,060	10,750,318,204	954,989,155	659,130,701	127,779,402
Bankers Reserve Life Ins Co of Wisconsin	3,231,345,426	2,874,023,307	217,009,499	140,312,620	45,875,299
Care Improvement Plus South Central Ins Co	51,329,588,026	44,139,591,626	4,633,419,497	2,556,576,903	332,550,084
Celtic Insurance Company	5,110,192,338	3,901,394,349	793,101,678	415,696,311	89,663,728
Clear Spring Health Insurance Company	231,710,552	160,692,324	72,812,733	(1,794,505)	(37,336,245)
Clover Insurance Company	1,172,337,078	944,573,829	198,734,911	29,028,338	9,471,310
CompBenefits Insurance Company	350,164,064	307,439,172	63,317,489	(20,592,597)	6,002,502
Coventry Health and Life Insurance Company	1,370,731,277	1,157,646,716	182,484,901	30,599,660	24,732,504
DentaQuest USA Insurance Company, Inc.	1,047,781,921	900,467,720	88,167,073	59,147,128	13,636,679
Dentegra Insurance Company	201,583,720	91,394,437	119,494,613	(9,305,330)	3,112,523
Elixir Insurance Company	266,109,424	263,220,810	13,144,729	(10,256,116)	622,488
Emphesys Insurance Company	168,323,159	150,596,458	3,121,370	14,605,332	3,992,873
First Health Life & Health Insurance Company	122,153,928	98,028,651	31,265,476	(7,140,199)	8,962,777
Fresenius Health Plans Insurance Company		(7,575)	207,213	(199,638)	106,418
Golden Rule Insurance Company	1,553,715,767	883,981,457	463,443,135	206,291,175	19,246,289
Granular Insurance Company	91,111,017	89,674,784	(13,297,212)	14,733,445	4,314,879
HCSC Insurance Services Company	477,751,559	406,847,535	95,374,045	(24,470,021)	21,545,011
HealthPartners Insurance Company HealthSpring Life & Health Insurance Co, Inc	1,263,599,639 4,870,958,097	1,181,405,292 4,061,140,441	122,385,367 1,035,880,436	(40,191,020) (226,062,780)	11,206,615 50,375,992
Treatitiophing Life & Fleatiti Insurance Co, Inc	4,070,930,097	4,001,140,441	1,000,000,400	(220,002,700)	30,373,992
HM Health Insurance Company			(224,455)	224,455	348,104
Humana Benefit Plan of Illinois, Inc.	4,606,008,519	3,940,629,849	594,986,634	70,392,036	51,725,860
Humana Insurance Company	36,642,358,766	31,682,914,475	5,147,281,239	(187,836,947)	352,365,628
HumanaDental Insurance Company Lasso Healthcare Insurance Company	1,244,261,805 38,138,377	1,005,342,780 32,466,839	198,141,961 3,108,587	40,777,064 2,562,951	15,312,544 472,123
Liberty Union Life Assurance Company	11,988,078	9,674,940	3,290,793	(977,655)	331,402
MCNA Insurance Company	881,872,986	751,099,563	128,994,657	1,778,766	8,066,661
Medco Containment Life Insurance Company	199,039,283	171,862,439	39,181,897	(12,005,053)	22,022,691
Medica Insurance Company	2,882,659,113	2,480,802,068	373,364,904	28,492,141	48,402,432
Merit Health Insurance Company	(5,678,998)	193	113,149	(5,792,340)	1,660,535
MII Life Insurance, Incorporated	2,669,317	73,307	322,097	2,273,913	7,618,582
Mount Carmel Health Insurance Company	13,272,219	14,123,815	3,146,332	(3,997,928)	135,794
Omaha Health Insurance Company	60,774,725	38,440,216	36,395,104	(14,060,595)	1,806,459
Oscar Insurance Company	1,026,631,284	773,149,456	193,372,005	60,109,823	30,520,780
PacifiCare Life and Health Insurance Company	8,490,405	6,789,790	3,989,965	(2,289,350)	5,698,188

		FI1 0	
Net Realized		Federal & Foreign	
Capital Gain	Other	Income Taxes	Net
or Loss	Income	Incurred	Income
01 2033	income	ilicarrea	income
			(11,572,812)
(2,353,356)	(536,550)	3,782,238	12,922,794
3,798	(81,105)		(59,500,123)
6,254,039	(1,980,543)	66,836,000	216,533,140
3,904,481	(2,598,198)	70,618,238	158,382,999
	//	(-,	(22 -22 22 ()
(1,699,328)	(1,620,302)	(21,683,595)	(89,760,601)
(17,140,926) (8,083,446)	(125,041)	(1,094,085) (32,057,500)	(25,370,489)
, , , , ,	(125,803)	9,967,536	(133,027,964) 133,147,794
201,634	(48,672) 101	143,828	541,068
	101	140,020	341,000
49,487		1,331,803	6,278,706
(28,736,704)	21,061,906	169,051,905	610,183,399
(1,077,121)		39,568,800	145,541,998
21,261,389	(8,703,831)	607,864,408	2,293,820,137
(4,463,138)	(5,749,821)	96,864,007	398,283,073
		(8,772,301)	(30,358,449)
38,520	4,495		38,542,662
(23,539)	6	(863,244)	(13,750,385)
(4,758,608)	(500)	2,749,300	47,823,756
(958,475)		19,345,598	52,479,734
6,818,872	11,589,147	1,305,085	10,910,127
	(2,900,000)		(12,533,628)
(1,001)	2	1,544,622	17,052,583
(807,033)	(591)	2,265,795	(1,250,841)
(186,680)			(279,901)
929,972	(91,283)	43,189,703	183,186,450
48,320	(34,505)		19,062,139
(263,295)		241,595 (2,999,194)	(3,429,900)
(1,534,548) (589,587)	(995,219)	(10,540,985)	(27,519,759) (166,730,609)
	285,236	180,142	677,653
(2,746,244)	46	26,726,603	92,645,095
(23,956,247)	1,662,320	95,834,890	46,399,864
(575,767)	11,927,147	13,168,699	54,272,289
(16,793)			3,018,281
11,254	15,544	(58,177)	(561,277)
(71,452)		5,725,225	4,048,750
(41,608)	(4,950)	9,895,630	75,450
6,203,225		(67,576,968)	150,674,766
		297,000	(4,428,805)
(2,552,500)		1,611,800	5,728,195
	(440,000)		(3,862,134)
 (51 060)	(412,992) (88,962)	 17,162,009	(12,667,128) 73,328,572
(51,060) 20,051	(00,902)	705,600	2,723,289
20,051		100,000	2,123,209

Schedule 10-3 - Health Maintenance Organizations, Hospital and Medical Service Corporation, Limited Service Organizations and Health Only Insurers Statement of Revenue and Expenses - 2023

Name of Corporation	Premium & Fees	Claims Incurred	Expenses Incurred	Net Underwriting Gain or Loss	Net Investment Income Earned
Physicians Select Insurance Company PreferredOne Insurance Company Sierra Health and Life Insurance Company Inc SilverScript Insurance Company	12,943 58,965,604 26,843,303,728 2,527,306,804	50,067,855 23,267,437,785 2,063,749,154	142,127 1,956,062,090 450,299,626	12,943 8,755,622 1,619,803,853 13,258,024	161,244 2,010,995 128,381,714 56,112,732
Southern Guaranty Insurance Company	14,985,495	5,735,894	7,845,595	1,404,006	901,165
TruAssure Insurance Company United Concordia Insurance Company UnitedHealthcare Insurance Co of America UnitedHealthcare Ins Co of the River Valley UnitedHealthcare Life Insurance Company Vision Service Plan Insurance Company WellCare Health Ins Company of Kentucy, Inc. WellCare Health Insurance of Arizona, Inc. WellCare Prescription Insurance, Inc. Wellpoint Insurance Company Wellpoint Life and Health Insurance Company	9,582,660 863,825,755 120,227,853 645,478,887 481,066,613 1,508,890,256 4,127,515,934 904,383,535 2,095,592,408 2,931,282,551 2,193,779,463	6,871,395 702,227,603 96,962,598 509,872,925 411,427,878 1,047,558,243 3,770,970,702 793,785,749 1,528,438,144 2,697,858,266 1,867,317,829	4,614,426 119,094,821 25,275,010 107,832,727 49,002,530 258,413,638 347,230,501 168,430,721 561,295,615 316,086,333 187,876,965	(1,903,161) 42,503,331 (2,009,755) 27,773,235 20,636,205 202,918,375 9,314,731 (57,832,935) 5,858,649 (82,662,048) 138,584,669	83,911 10,394,434 11,593,752 25,036,671 6,360,321 44,709,013 35,329,405 7,054,148 833,300 38,256,881 31,248,223
Total Non-lowa Health Only Insurers	183,285,894,471	156,782,905,148	21,032,336,734	5,470,652,591	1,799,349,458
Total Health Organizations	250,023,979,654	214,153,968,407	28,187,701,313	7,682,309,935	2,604,068,963

Net Realized Capital Gain or Loss	Other Income	Federal & Foreign Income Taxes Incurred	Net Income	
(6,771) (177,457) 3,758 71,046 (2,377,821) 579,287 374,469 422,972 (671,657) (368,328) (8,672,238)	(385,280) (5,165,558) (5,165,558) (5,165,558) (5,162,558) (7,577) (825,043) (162,880) (423,044) (680,212) (309,982) (9,696,849) 1,042,326	37,526 217,027 367,307,835 54,417,805 1,235,651 (230,755) 11,247,998 2,046,134 9,405,846 4,897,822 45,125,052 11,823,989 (5,644,812) 1,987,532 (9,162,570)	136,661 10,542,819 1,380,314,995 9,791,151 1,140,566 (1,588,494) 39,777,359 7,545,440 43,158,304 22,310,293 202,502,264 31,468,278 (45,812,285) (4,992,432) (42,872,509)	
(716,235)	915,735	31,886,816	138,145,576 5,656,481,946	
(98,523,365)	4,003,383	2,187,937,209	8,003,921,705	

Schedule 10-4 - Health Maintenance Organizations, Hospital and Medical Service Corporation, Limited Service Organizations and Health Only Insurers Capital & Surplus Account - 2023

Name of Corporation	Capital & Surplus Dec. 31, 2022	Net Income	Net Unrealized Capital Gain or Loss	Change in Non-Admitted Assets	Misc. Gain or Loss	Net Change in Capital & Surplus	Capital & Surplus Dec. 31, 2023
Iowa Health Maintenance Organizations							
Aetna Health of Iowa Inc. American Health Plan of Iowa, Inc. CareSource Iowa Co. Iowa Total Care, Inc. Medical Associates Health Plan, Inc.	15,471,727 2,009,957 1,005,621 257,403,139 35,007,551	5,784,041 604,045 36,814 53,523,237 (5,757,347)	(453) (26,581) 269,926	(107,032) (94,719) 2,696,499 (655,856)	25,850 283,238 (25,751,895) (142,000)	5,702,406 792,564 36,814 30,441,260 (6,285,277)	21,174,133 2,802,521 1,042,435 287,844,399 28,722,274
Molina Healthcare of Iowa, Inc. Ucare Iowa Wellmark Health Plan of Iowa, Inc. Wellmark Synergy Health, Inc. Wellmark Value Health Plan, Inc. Wellpoint Iowa, Inc.	1,013,976 5,500,000 293,790,878 13,470,446 6,993,243 514,754,365	(6,198,510) (340) 89,914,488 109,399 183,811 69,294,810	8,077,198 63,842	(1,539,241) (122,163) (155,872) (4,431,151)	80,000,000 (88,465,814) (10,999,000) 34,000 (120,329,349)	72,262,249 (340) 9,403,709 (10,889,601) 61,939 (55,401,848)	73,276,225 5,499,660 303,194,587 2,580,845 7,055,182 459,352,517
Total Iowa Organizations	1,146,420,903	207,494,448	8,383,932	(4,409,535)	(165,344,970)	46,123,875	1,192,544,778
Non-lowa Health Maintenance Organizations							
Aetna Health Inc. Aetna Health of Ohio Inc. Avera Health Plans, Inc. CHA HMO, Inc. Coventry Health Care of Nebraska, Inc. Group Health Plan, Inc. Health Alliance Connect, Inc. Health Alliance-Midwest, Inc. HealthPartners, Inc. Humana Wisconsin Health Organization Ins Co Medica Community Health Plan Medica Health Plans Medical Associates Clinic Health Plan of WI	295,056,877 59,381,533 31,584,403 491,738,356 50,725,008 81,420,115 33,547,546 3,531,108 1,063,390,535 573,381,986 101,107,141 617,247,845 3,902,157	(163,548,389) (4,235,236) 12,618,390 155,829,655 (10,686,500) (116,225,264) (233,352) (16,125) 171,834,175 83,225,931 18,138,809 28,404,309 597,403	952,303 (2,658) 3,488,946 3,503,692 205,936 9,558,755 (40,109) (9,866) 15,157,610 2,701,555	(20,719,210) (2,206,014) (543,872) (63,802,256) (9,886,384) (45,340,336) 642,741 416 (3,094,663) 2,735,612 (789,474) (11,031,696) 569	347,217,126 56,117,661 1,023,095 (55,173,149) (376,935) 42,843,314 (347,013) 75,214 (126,263,121) (38,374,373)	163,901,830 49,673,753 16,586,559 40,357,942 (20,743,883) (109,163,531) 22,267 49,639 57,634,001 50,288,726 17,349,335 35,933,059 613,288	458,958,708 109,055,286 48,170,962 532,096,298 29,981,125 (27,743,416) 33,569,812 3,580,747 1,121,024,536 623,670,712 118,456,476 653,180,904 4,515,445
Mount Carmel Health Plan, Inc. Quartz Health Plan Corporation Sanford Health Plan UnitedHealthcare of the Midlands, Inc. UnitedHealthcare of the Midwest, Inc. UnitedHealthcare of Wisconsin, Inc. UnitedHealthcare Plan of the River Valley	408,553,898 35,911,398 171,188,175 570,485,524 318,080,531 1,569,874,124 358,184,623	18,352,751 (7,033,815) (12,970,471) 392,177,840 55,682,969 1,243,238,396 104,991,596	7,078,232 859,330 1,020,582 4,411,022	(2,714,116) (8,545,409) (448,911) (5,917,874) (2,876,746) (185,873,100) 1,088,952	(10,647,738) 14,154,732 (9,865,804) (203,179,503) (74,535,157) (408,652,091) (83,960,073)	12,069,129 (565,162) (22,264,604) 183,080,463 (21,728,934) 653,124,227 22,120,475	420,623,027 35,346,236 148,923,571 753,565,987 296,351,597 2,222,998,351 380,305,098
Total Non-lowa Organizations	6,838,292,883	1,970,143,072	67,461,092	(359,321,771)	(549,943,815)	1,128,338,579	7,966,631,462
lowa Hospital and Medical Service Corporation Delta Dental of Iowa	103,849,700	11,116,849	3,047,865	913,435		15,078,149	118,927,848
Iowa Limited Service Organization Veratrus Benefit Solutions, Inc.	1,483,153	302,391		(1,106)	32,647	333,932	1,817,085

Schedule 10-4 - Health Maintenance Organizations, Hospital and Medical Service Corporation, Limited Service Organizations and Health Only Insurers Capital & Surplus Account - 2023

	, ,						
Name of Corporation	Capital & Surplus Dec. 31, 2022	Net Income	Net Unrealized Capital Gain or Loss	Change in Non-Admitted Assets	Misc. Gain or Loss	Net Change in Capital & Surplus	Capital & Surplus Dec. 31, 2023
Iowa Health Only Insurers							
HealthPartners UnityPoint Health, Inc. Nippon Life Insurance Company of America Wellmark Advantage Health Plan, Inc. Wellmark, Inc.	18,224,557 147,490,158 10,108,763 2,280,781,796	(11,572,812) 12,922,794 (59,500,123) 216,533,140	955,084 481,126 95,539,888	130,543 (209,571) 803,566 (2,807,178)	17,300,000 (20,263,878) 82,000,000 50,487,039	5,857,731 (6,595,571) 23,784,569 359,752,889	24,082,288 140,894,587 33,893,332 2,640,534,685
Total Iowa Health Only Insurers	2,456,605,274	158,382,999	96,976,098	(2,082,640)	129,523,161	382,799,618	2,839,404,892
Non-lowa Health Only Insurers							
Accendo Insurance Company Aetna Health and Life Insurance Company Aetna Health Insurance Company All Savers Insurance Company American Specialty Health Insurance Company	83,472,563 300,617,476 116,579,834 937,290,049 10,275,084	(89,760,601) (25,370,489) (133,027,964) 133,147,794 541,068	951,873 3,284,247 4,596,115 	11,743,612 (3,302,213) 10,144,511 (1,821,065) (38,777)	118,000,001 (51,767,444) 126,221,752 4,347,202 (35)	40,934,885 (77,155,899) 7,934,414 135,673,931 502,256	124,407,448 223,461,577 124,514,248 1,072,963,980 10,777,340
AmFirst Insurance Company Anthem Insurance Companies, Inc. Bankers Reserve Life Ins Co of Wisconsin Care Improvement Plus South Central Ins Co Celtic Insurance Company	71,471,259 2,354,727,246 387,137,504 2,292,362,391 794,886,166	6,278,706 610,183,399 145,541,998 2,293,820,137 398,283,073	4,118,956 74,533,303 1,225,554 95,776,168	(424,052) (50,767,209) (21,980,300) (58,486,309) 30,148,862	18,191 (608,760,546) (94,871,689) 16,889,820 (99,735,999)	9,991,802 25,188,947 29,915,563 2,252,223,648 424,472,104	81,463,061 2,379,916,193 417,053,067 4,544,586,039 1,219,358,270
Clear Spring Health Insurance Company Clover Insurance Company CompBenefits Insurance Company Coventry Health and Life Insurance Company DentaQuest USA Insurance Company, Inc.	53,217,301 122,003,662 87,559,636 643,847,502 235,440,165	(30,358,449) 38,542,662 (13,750,385) 47,823,756 52,479,734	212,160 25,895,650 20,358,940	1,711,484 (2,852,026) (10,582,558) (1,103,446) (1,053,564)	20,000,000 8,715,978 (12,841,361) 1,069,527 (38,559,573)	(8,646,965) 44,406,613 (36,962,144) 73,685,487 33,225,537	44,570,336 166,410,275 50,597,492 717,532,989 268,665,702
Dentegra Insurance Company Elixir Insurance Company Emphesys Insurance Company First Health Life & Health Insurance Company Fresenius Health Plans Insurance Company	74,540,400 69,828,657 58,968,730 31,435,607 8,891,271	10,910,127 (12,533,628) 17,052,583 (1,250,841) (279,901)	(646,322) 182,872 (992,766)	1,343,904 (368,590) (435,321) (311,631)	 (17,291,009) 3,732,980 (7,724)	11,607,709 (12,902,218) (673,748) 2,353,380 (1,280,390)	86,148,109 56,926,439 58,294,983 33,788,987 7,610,881
Golden Rule Insurance Company Granular Insurance Company HCSC Insurance Services Company HealthPartners Insurance Company HealthSpring Life & Health Insurance Co, Inc	311,782,513 51,624,860 105,223,030 208,532,192 534,106,603	183,186,450 19,062,139 (3,429,900) (27,519,759) (166,730,609)	1,713 5,388,547 7,296,523 666,358	(218,997) (894,732) (2,264,061) (198,048) (8,264,422)	(184,450,208) 184,999,601 65,000,000 3,321,387 71,586,484	(1,482,755) 203,168,721 64,694,586 (17,099,897) (102,742,189)	310,299,758 254,793,581 169,917,616 191,432,295 431,364,414
HM Health Insurance Company Humana Benefit Plan of Illinois, Inc. Humana Insurance Company HumanaDental Insurance Company Lasso Healthcare Insurance Company	23,387,950 624,970,578 4,813,771,951 187,920,192 3,817,904	677,653 92,645,095 46,399,864 54,272,289 3,018,281	2,389,852 124,084,096 702,411	(23,067) (14,775,032) 169,637 (3,946,015) 291,474	4,351 (25,378,536) 281,514,878 (29,183,698) 541,969	658,937 54,881,379 452,168,474 21,844,987 3,851,724	24,046,887 679,851,957 5,265,940,426 209,765,179 7,669,628
Liberty Union Life Assurance Company MCNA Insurance Company Medco Containment Life Insurance Company Medica Insurance Company Merit Health Insurance Company	8,606,120 142,446,222 294,196,896 894,176,657 40,103,822	(561,277) 4,048,750 75,450 150,674,766 (4,428,805)	95,556 54,424 12,189,944 	(4,070) (322,644) 107,306 (11,445,790) 2,727	97,953 (5,681,712) 7,805,968 (14,374,768) 85,502	(371,838) (1,955,606) 8,043,148 137,044,152 (4,340,576)	8,234,282 140,490,616 302,240,044 1,031,220,809 35,763,246
MII Life Insurance, Incorporated Mount Carmel Health Insurance Company Omaha Health Insurance Company Oscar Insurance Company PacifiCare Life and Health Insurance Company	118,098,182 5,903,108 265,424,482 127,955,906 195,983,109	5,728,195 (3,862,134) (12,667,128) 73,328,572 2,723,289	(1,230,041) 	3,834,000 (28,281) (6,097,344) 2,876,403 	(79,948,000) 5,707,621 (185,000,000) 119	(71,615,846) 1,817,206 (203,764,472) 76,204,975 2,723,408	46,482,336 7,720,314 61,660,011 204,160,881 198,706,517

Schedule 10-4 - Health Maintenance Organizations, Hospital and Medical Service Corporation, Limited Service Organizations and Health Only Insurers Capital & Surplus Account - 2023

Name of Corporation	Capital & Surplus Dec. 31, 2022	Net Income	Net Unrealized Capital Gain or Loss	Change in Non-Admitted Assets	Misc. Gain or Loss	Net Change in Capital & Surplus	Capital & Surplus Dec. 31, 2023
Physicians Select Insurance Company PreferredOne Insurance Company Sierra Health and Life Insurance Company Inc SilverScript Insurance Company Southern Guaranty Insurance Company TruAssure Insurance Company United Concordia Insurance Company UnitedHealthcare Insurance Co of America UnitedHealthcare Ins Co of the River Valley UnitedHealthcare Life Insurance Company	5,006,241 64,124,800 2,938,370,578 1,147,507,016 27,125,493 11,265,805 217,312,519 240,005,166 606,138,935 90,922,217	136,661 10,542,819 1,380,314,995 9,791,151 1,140,566 (1,588,494) 39,777,359 7,545,440 43,158,304 22,310,293	7,174,966 244,130 4,302,709 6,741 	562,898 22,225,988 (17,341,788) 905,092 (77,062) 611,638 2,750,184 16,962,636 (288,029)	947 82,403 (1,150,974,144) 44,762,986 636,978 (45,187,080) (120,545,960) (180,661,158) (9,605,128)	137,608 11,188,120 258,741,805 37,212,349 2,926,766 (1,665,556) (495,374) (110,243,595) (120,540,218) 12,417,136	5,143,849 75,312,920 3,197,112,383 1,184,719,365 30,052,259 9,600,249 216,817,145 129,761,571 485,598,717 103,339,353
Vision Service Plan Insurance Company WellCare Health Ins Company of Kentucy, Inc. WellCare Health Insurance of Arizona, Inc. WellCare Prescription Insurance, Inc. Wellpoint Insurance Company Wellpoint Life and Health Insurance Company	333,780,582 474,328,878 114,127,732 348,379,073 381,859,550 436,035,176	202,502,264 31,468,278 (45,812,285) (4,992,432) (42,872,509) 138,145,576	(155,661) 1,389,414 (188,749) 5,863,664 (792,653)	6,624,299 (469,949) (2,126,509) (58,592,827) (24,087,622) (2,827,790)	(211,681,429) (44,649,689) 13,981,586 15,263,184 21,615,166 (143,828,547)	(2,710,527) (12,261,946) (34,145,957) (48,322,075) (39,481,302) (9,303,414)	331,070,055 462,066,932 79,981,775 300,056,998 342,378,249 426,731,762
Total Non-lowa Health Only Insurers Total Health Organizations	25,128,874,541 35,675,526,454	5,656,481,946 8,003,921,705	398,980,694 574,849,681	(194,804,485)	(2,338,980,903)	3,521,677,250 5,094,351,403	28,650,551,795

Schedule 10-5 - Health Maintenance Organizations, Hospital and Medical Service Corporation, Limited Service Organizations and Health Only Insurers Premiums & Losses, Enrollment and Utilization - 2023

Name of Corporation	lowa Direct Premium Written	Total Direct Premium Written	lowa Paid for Provision of Health Care Services	Total Paid for Provision of Health Care Services	lowa Members at Dec. 31, 2023	Total Members at Dec. 31, 2023
lowa Health Maintenance Organizations						
Aetna Health of Iowa Inc. American Health Plan of Iowa, Inc.	75,795,419 19,789,427	75,795,419 19,789,427	62,221,794 11,579,504	62,221,794 11,579,504	3,563 817	3,563 817
CareSource Iowa Co. Iowa Total Care, Inc. Medical Associates Health Plan, Inc.	2,696,556,010 86,086,368	2,696,556,010 98,762,142	2,505,286,091 81,450,001	2,505,286,091 93,328,732	242,353 23,621	242,353 27,505
Molina Healthcare of Iowa, Inc. Ucare Iowa	633,982,781	633,982,781	432,880,756	432,880,756	170,929	170,929
Wellmark Health Plan of Iowa, Inc. Wellmark Synergy Health, Inc.	1,035,123,649	1,035,123,649	777,025,987 	777,025,987 	174,232 	174,232
Wellmark Value Health Plan, Inc. Wellpoint Iowa, Inc.	2,391 3,206,667,907	2,391 3,206,667,907	(63,599) 3,080,258,787	(63,599) 3,080,258,787	 262,183	 262,183
Total Iowa Organizations	7,754,003,952	7,766,679,726	6,950,639,321	6,962,518,052	877,698	881,582
Non-lowa Health Maintenance Organizations						
Aetna Health Inc. Aetna Health of Ohio Inc.	345,802,995	4,034,837,026 775,508,143	302,702,904	3,327,406,441 675,389,045	29,472 	550,609 54,885
Avera Health Plans, Inc.	6,078,622	322,007,567	8,542,526	294,058,295	1,084	49,486
CHA HMO, Inc. Coventry Health Care of Nebraska, Inc.	112,635,868 (129)	6,034,028,729 212,619,735	99,636,103 107	5,159,904,948 204,357,555	8,728 	384,470 14,920
Group Health Plan, Inc.		(6,383,859)		1,060,321,696		2,773
Health Alliance Connect, Inc.	1,064,863	308,791,884	183,757	286,041,697	108	24,231
Health Alliance-Midwest, Inc. HealthPartners, Inc.	15,196,176	16,009,471 3,325,310,905	15,900,185	17,155,076 2,951,231,425	1,373	1,437 398,660
Humana Wisconsin Health Organization Ins Co		6,542,304,496		5,532,836,446		445,031
Medica Community Health Plan	748,889	149,591,780	1,335,323	137,622,837	78	14,546
Medica Health Plans		1,437,302,894		1,281,215,463		84,167
Medical Associates Clinic Health Plan of WI Mount Carmel Health Plan, Inc.	8,156,489	24,173,443 556,181,700	7,283,188	21,438,243 505,422,952	 837	6,850 37,604
Quartz Health Plan Corporation	3,962,136	428,831,903	900,253	409,089,538	392	80,793
Sanford Health Plan	2,594,330	896,086,286	2,901,148	850,400,231	406	138,008
UnitedHealthcare of the Midlands, Inc.	31,593,376	6,568,149,570	25,751,150	5,442,918,277	2,267	499,661
UnitedHealthcare of the Midwest, Inc. UnitedHealthcare of Wisconsin, Inc.	717,575 849,750,926	3,319,988,249 17,958,231,318	(15,832,991) 717,020,127	2,782,790,215 14,526,232,911	 49,474	481,679 1,139,866
UnitedHealthcare Plan of the River Valley	73,400,462	3,713,643,678	54,710,889	3,149,643,131	11,212	575,755
Total Non-lowa Organizations	1,451,702,578	56,617,214,918	1,221,034,669	48,615,476,422	105,431	4,985,431
lowa Hospital and Medical Service Corporation						
Delta Dental of Iowa	206,859,666	206,859,666	164,254,442	164,254,442	755,199	755,199
lowa Limited Service Organization						
Veratrus Benefit Solutions, Inc.	9,614,682	9,614,682	5,885,742	5,885,742	128,206	128,206

Schedule 10-5 - Health Maintenance Organizations, Hospital and Medical Service Corporation, Limited Service Organizations and Health Only Insurers Premiums & Losses, Enrollment and Utilization - 2023

Name of Corporation	lowa Direct Premium Written	Total Direct Premium Written	lowa Paid for Provision of Health Care Services	Total Paid for Provision of Health Care Services	lowa Members at Dec. 31, 2023	Total Members at Dec. 31, 2023
lowa Health Only Insurer						
HealthPartners UnityPoint Health, Inc.	156,986,328	169,500,608	145,996,112	157,631,629	21,641	23,102
Nippon Life Insurance Company of America	10,284	331,491,837	1,256	235,636,954	76	170,294
Wellmark Advantage Health Plan, Inc. Wellmark, Inc.	68,674,238 2,552,290,316	95,436,087 2,615,179,412	68,098,828 2,190,180,242	90,607,790 2,241,993,680	8,485 1,061,324	11,706 1,128,636
Total Iowa Health Only Insurers	2,777,961,166	3,211,607,944	2,404,276,438	2,725,870,053	1,091,526	1,333,738
Non-lowa Health Only Insurers						
Accendo Insurance Company	11,998,951	460,996,658	12,923,106	357,847,422	7,090	215,826
Aetna Health and Life Insurance Company	7,454,325	1,211,716,966	7,255,048	1,155,774,455	2,184	252,007
Aetna Health Insurance Company	43,564,509	675,756,474	47,344,461	642,429,208	26,381	393,821
All Savers Insurance Company American Specialty Health Insurance Company	37,391,951 	2,593,947,845	42,223,037 	2,682,715,704 277,694	11,891	666,151 122,529
AmFirst Insurance Company	541,734	67,869,392	245,715	29,334,409	688	104,163
Anthem Insurance Companies, Inc.		12,519,620,888		10,764,053,535		3,152,364
Bankers Reserve Life Ins Co of Wisconsin Care Improvement Plus South Central Ins Co	20,820 332.092.671	3,496,441,443 51,306,855,496	39,409 367.718.860	2,915,571,414 43,561,678,011	15 29,030	520,106 3,177,030
Celtic Insurance Company	17,529	10,160,033,511	15,123	7,047,439,337	4	1,626,431
Clear Spring Health Insurance Company	4,312,040	231,713,714	5,938,872	377,482,375	7,165	477,676
Clover Insurance Company	14,228	1,175,378,594	1 502 709	939,287,341		77,562
CompBenefits Insurance Company Coventry Health and Life Insurance Company	1,394,607 270,160,482	350,203,871 1,437,719,286	1,503,708 235,865,795	320,075,634 1,185,901,210	1,111 22,902	77,074 111,986
DentaQuest USA Insurance Company, Inc.		946,858,483		906,329,015		3,423,633
Dentegra Insurance Company	1,212,020	812,482,075	557,695	630,891,898	2,422	1,790,527
Elixir Insurance Company	268,856	276,418,431 168,323,159	225,810	232,280,136 147,877,724	356	282,251 15,892
Emphesys Insurance Company First Health Life & Health Insurance Company	8,316	123,096,848	(15,340)	112,423,095	31	18,720
Fresenius Health Plans Insurance Company		21,252		(7,575)		
Golden Rule Insurance Company	17,544,662	1,559,093,317	9,518,603	909,972,797	11,700	1,233,671
Granular Insurance Company	1,000,699	441,049,536				
HCSC Insurance Services Company HealthPartners Insurance Company	12 164 220	509,081,667	10 004 200	574,625,081	1 100	305,730
HealthSpring Life & Health Insurance Co, Inc	12,164,320	1,263,599,639 4,882,394,004	10,984,289	1,177,553,533 4,012,367,770	1,123	496,760 317,171
HM Health Insurance Company		261,282,377		231,799,977		83,143
Humana Benefit Plan of Illinois, Inc. Humana Insurance Company	425,667,821	4,606,008,519 36,697,008,629	250 627 004	3,925,911,596 31,251,589,040	90,001	356,822 9,152,191
HumanaDental Insurance Company	1,148,283	1,247,760,581	358,627,924 2,020,008	998,630,661	90,001	350,269
Lasso Healthcare Insurance Company		38,427,399		34,516,718		6,646
Liberty Union Life Assurance Company		12,632,236		11,596,507		5,798
MCNA Insurance Company Medco Containment Life Insurance Company	39,354,760 346,236	903,412,744 125,280,208	29,368,959 167,042	757,685,725 76,708,291	231,113 207	3,200,956 104,011
Medica Insurance Company	155,653,225	2,907,722,804	129,768,293	2,609,485,581	16,723	404,377
Merit Health Insurance Company				193		
MII Life Insurance, Incorporated		22,430,486	884	13,755,889		6,855
Mount Carmel Health Insurance Company Omaha Health Insurance Company	1,529,168 1,069,493	13,311,029 60,774,725	1,578,161 645,580	13,692,902 36,599,655	161 1,617	1,120 87,144
Ornana nearth insurance Company Oscar Insurance Company	45,543,120	801,424,712	27,649,686	548,135,422	10,344	159,185
PacifiCare Life and Health Insurance Company		8,494,038		6,841,018		41,737
Physicians Select Insurance Company PreferredOne Insurance Company	69,543 422,577	1,294,327 59,204,752	1,768 561,019	198,801 91,368,555	178 	2,781 5,290

Schedule 10-5 - Health Maintenance Organizations, Hospital and Medical Service Corporation, Limited Service Organizations and Health Only Insurers Premiums & Losses, Enrollment and Utilization - 2023

Name of Corporation	lowa Direct Premium Written	Total Direct Premium Written	lowa Paid for Provision of Health Care Services	Total Paid for Provision of Health Care Services	lowa Members at Dec. 31, 2023	Total Members at Dec. 31, 2023
Sierra Health and Life Insurance Company Inc	2,967,815	26,881,676,274	1,481,079	23,153,915,300	376	1,948,064
SilverScript Insurance Company	23,412,845	2,919,847,584	21,461,658	2,527,178,723	69,521	4,900,224
Southern Guaranty Insurance Company	96,279	43,252,141			200	33,125
TruAssure Insurance Company	1,664	10,047,508		7,253,468	22	27,631
United Concordia Insurance Company		697,268,192		711,860,318		1,840,165
UnitedHealthcare Insurance Co of America	(34)	105,521,535	2,298	85,689,413		92,581
UnitedHealthcare Ins Co of the River Valley	377,539	633,523,864	17,435,128	830,586,329		94,671
UnitedHealthcare Life Insurance Company	68,268	481,056,843	30,447	414,894,385	256	112,413
Vision Service Plan Insurance Company WellCare Health Ins Company of Kentucy, Inc. WellCare Health Insurance of Arizona, Inc. WellCare Prescription Insurance, Inc. Wellpoint Insurance Company Wellpoint Life and Health Insurance Company	12,653,874 39,939,667 9,369	1,421,700,685 4,132,554,239 904,381,809 2,088,619,800 2,926,429,295 170,499,235	7,919,888 25,577,660 25,633	1,041,154,561 3,778,830,435 803,937,607 1,505,296,298 2,785,579,632 1,134,852,386	156,277 107,423 2	18,490,100 503,191 76,201 4,617,775 257,515 464,775
Total Non-lowa Health Only Insurers	1,491,494,232	187,853,521,119	1,366,667,306	160,073,726,609	809,203	66,285,837
Total Health Organizations	13,691,636,276	255,665,498,055	12,112,757,918	218,547,731,320	3,767,263	74,369,993

STATISTICS COUNTY MUTUAL ASSOCIATIONS

Table 11 - County Mutual Insurance Associations - 2023

No.	Name of Association	County	Secretary	Net Assessment and Fees	Other Income
0001	Adair County Mutual Insurance Association	Adair	Sherol Brown	1,499,434	712,311
0013	Boone Farmers Mutual Insurance Association	Boone	Brad D. Larson	2,312,250	376,480
0014	United Mutual Insurance Assoiciation	Dallas	Jay Van Wyk	995,640	140,014
0022	German Mutual Insurance Association	Calhoun	Bill Axman	2,855,620	699,267
0023	Glidden Mutual Insurance Association	Carroll	David L. Lake	684,396	99,840
0025	Farmers Mutual Insurance Association of Roselle	Carroll	Alan Meiners	1,098,923	234,471
0026	Home Mutual Insurance Association of Carroll County Iowa	Carroll	Bradley Vollstedt	4,156,444	1,099,091
0027	Mount Carmel Mutual Insurance Association	Carroll	Adam Humlicek	2,975,427	549,996
0033	Maple Valley Mutual Insurance Association	Cherokee	Brian Lockin	733,001	113,202
0035	Chickasaw Mutual Insurance Association	Chickasaw	Connie Boyd	1,511,225	487,054
0036	Clay Mutual Insurance Association	Clay	Cindy Thompson	1,926,038	438,965
0041	Wheatland Mutual Insurance Association	Clinton	Cristal Kastantin	595,399	134,132
0046	Farmers Mutual Insurance Association	Crawford	Alan Weiss	2,394,449	934,718
0047	Dallas Mutual Insurance Association	Dallas	Jeff Weddle	2,125,993	301,049
0055	Dickinson County Mutual Insurance Association	Dickinson	Beth Sander	1,873,064	467,558
0058	Sherrill Mutual Fire Insurance Association	Dubuque	Peter Hagenson	1,806,543	368,404
0060	New Vienna Mutual Insurance Association	Dubuque	Mindy Stoerp	1,188,810	447,749
0062	Farmers Mutual Insurance Association	Fayette	Ann M. Langerman	2,039,094	459,666
0064	Floyd County Mutual Insurance Association	Floyd	Angela M. Baldwin	965,580	302,147
0068	Grundy Mutual Insurance Association	Grundy	Ryan Ross	2,415,648	280,995
0075	Svea Mutual Insurance Association	Henry	Monte Kann	309,335	77,490
0076	Howard County Mutual Insurance Association	Howard	Katie Gooder	1,449,917	519,218
0084	Lincoln Mutual Insurance Association	Johnson	Phyllis Peterson	183,422	73,232
8800	Castle Grove Mutual Insurance Association	Jones	Duff Coleman	1,019,829	683,712
0089	German Mutual Insurance Association	Jones	Kent Helgens	934,807	244,566
0093	Lee County Mutual Insurance Association	Lee	Abbigail Johnson	949,687	227,589
0101	Louisa Mutual Insurance Association	Louisa	Trina Durham	1,106,535	250,770
0106	Farmers Mutual Insurance Association	Mitchell	Bill Brandau	2,035,081	568,311
0107	Marion County Mutual Insurance Association	Marion	Roger Hancock	1,609,034	539,692
0109	Monona County Mutual Insurance Association	Monona	Ryan Ruth	1,193,018	125,048
0112	White Pigeon Mutual Insurance Association	Muscatine	Ben Brown	2,566,810	1,356,606
0113	Farmers Mutual Insurance Association	Osceola	Scott Gaarder	1,643,618	328,150
0117	Farmers Mutual Insurance Association	Palo Alto	Duane McGregor	2,974,334	443,458
0127	Walcott Mutual Insurance Association	Scott	Sandy Liebbe	1,200,610	321,576
0132	Shelby County Farmers Mutual Insurance Association	Shelby	Brock Darling	1,586,080	740,006
0135	German Farmers Mutual Insurance Association	Sioux	Bruce Koerselman	1,819,865	159,276
0140	Tama County Mutual Insurance Association	Tama	Peter Eikamp	1,658,818	509,404
0141	Farmers Mutual Insurance Association	Tama	Dan Dierks	484,965	143,078
0152	Northwest Iowa Mutual Insurance Association	Plymouth	Christopher Nielsen	2,531,781	941,577
0153	Winnebago Mutual Insurance Association	Winnebago	Christopher Griffin	2,561,116	483,618
0155	Winneshiek Mutual Insurance Association	Winneshiek	Philip T. Norton	916,067	193,456
0162	Clinton Mutual Plate Glass Association	Clinton	Juliann L Bray	8,387	7,787
	Total County Mutual Associations			66,896,094	17,584,730

Net Losses Paid	Other Disbursements	Total Admitted Assets	Total Liabilities	Surplus	Gross Property Risk in Force
613,493	1,719,887	3,504,777	991,821	2,512,956	444,461,699
764,747	1,266,662	3,670,098	2,028,489	1,641,609	597,984,518
· ·					
571,268	744,868	2,801,813	568,231	2,233,582	356,139,911
1,523,230 269,923	1,552,362 408,539	5,945,747 2,137,710	2,406,422 652,281	3,539,325 1,485,429	1,035,563,333 219,354,317
200,020	400,000	2,101,110	002,201	1,400,420	210,004,017
869,820	650,177	2,504,269	586,672	1,917,597	292,933,869
3,909,048	3,017,306	9,229,013	3,069,890	6,159,123	1,904,706,385
2,230,498	1,259,170	7,621,793	2,553,728	5,068,065	1,006,930,954
645,250	332,320	3,984,614	577,483	3,407,131	291,834,470
874,369	769,002	10,122,246	1,245,561	8,876,685	647,598,637
921,718	1,065,403	7,412,887	1,335,012	6,077,875	663,595,221
· · · · · · · · · · · · · · · · · · ·					
391,306 2,007,216	465,790 1,768,709	1,019,231 4,667,122	487,887 2,089,384	531,344 2,577,738	181,286,558 1,096,820,889
723,199	1,100,443	3,528,315	1,444,315	2,084,000	751,942,629
373,662	1,065,351	4,548,293	1,523,437	3,024,856	610,228,919
1,499,170	1,211,203	3,796,382	1,063,605	2,732,777	746,346,102
553,975	544,858	8,242,971	1,026,097	7,216,874	428,942,695
1,076,856	1,181,252	6,148,035	1,338,551	4,809,484	1,071,594,844
215,113	719,205	4,604,943	847,943	3,757,000	512,861,029
913,451	1,064,872	8,411,246	2,245,856	6,165,390	804,482,147
100 110	440.050	0.050.400	004.000	0.500.447	400 040 500
129,149	148,250	2,853,409	261,263	2,592,147	160,043,529
593,402	775,135	6,226,442	885,064	5,341,378	516,278,666
238,882	341,324	1,196,557	176,236	1,020,321	114,206,650
1,110,333	596,427	2,474,153	892,500	1,581,653	464,487,469
335,478	744,712	6,179,975	596,891	5,583,084	334,010,727
778,340	592,225	5,304,086	631,434	4,672,652	357,673,891
694,225	715,531	4,893,433	968,629	3,924,804	465,955,058
478,211	1,272,871	7,919,211	1,584,649	6,334,562	845,374,556
871,565	1,193,514	2,479,800	1,208,975	1,270,825	693,220,969
772,436	596,826	4,884,409	920,007	3,964,402	444,822,950
1,804,940	2,266,377	4,734,175	1,775,206	2,958,969	1,084,503,093
1,101,453	1,006,533	4,689,742	1,422,369	3,267,373	863,245,966
2,172,422	1,252,019	8,859,253	1,872,572	6,986,681	847,632,147
1,180,042	786,223	5,289,801	958,620	4,331,181	501,020,219
1,466,198	809,763	11,155,735	1,584,448	9,571,287	498,626,902
1,400,190	009,703	11,133,733	1,304,440	9,371,207	450,020,502
1,399,725	937,918	3,594,818	1,789,002	1,805,816	654,085,501
1,657,494	927,511	2,668,346	1,252,671	1,415,675	535,026,153
281,502	460,439	3,542,673	468,805	3,073,868	186,028,633
2,726,237	1,243,434	8,128,324	1,648,983	6,479,341	906,087,279
700,867	1,400,411	6,463,984	2,148,555	4,315,429	1,182,734,916
394,585	638,431	2,314,339	778,010	1,536,329	363,947,968
· · · · · · · · · · · · · · · · · · ·	·				
2,802	13,672	363,264	110	363,154	262,575
41,837,600	40,626,926	210,117,435	51,907,664	158,209,771	25,684,884,943
			L	L	

Schedule 12-1 - Iowa Life Insurance Companies - Assets - December 31, 2023

Name of Company	Bonds	Stocks	Mortgage Loans	Real Estate	Cash and Short-Term Investments
lowa Life Companies					
Accordia Life and Annuity Company	7,320,779,910	642,761,118	1,340,746,733		809,995,176
American Equity Investment Life Insurance Co	37,602,643,077	511,494,027	8,174,076,782	6,542,843	9,671,085,612
American Republic Corp Insurance Company	8,050,028	· · ·	· · · · · ·	, , <u></u>	1,580,871
American Republic Insurance Company	1,367,480,154	108,132,642	112,591,808	27,696,229	8,371,109
Athene Annuity and Life Company	75,192,880,228	1,865,493,895	36,697,631,162	226,847,197	8,348,370,777
Berkley Life and Health Insurance Company	551,876,974				74,592,152
Bestow Life Insurance Company	81,797,420				4,062,223
Canal Reinsurance Company	88,289,416				10,464,265
Cape Verity I, Inc.	976,176,474		3,211,170		38,391,962
Cape Verity III, Inc.	188,339,341				21,284,892
CMFG Life Insurance Company	9,984,133,223	1,965,588,694	1,952,826,012	143,775,214	259,682,461
Eagle Life Insurance Company	2,238,964,999		758,729,485		733,092,354
EMC National Life Company	556,457,375	28,202,802	72,750,500		17,311,372
Farm Bureau Life Insurance Company	7,185,777,402	84,400,566	926,162,098	955,000	34,142,373
Fidelity & Guaranty Life Insurance Company	36,593,732,655	3,107,921,993	442,034,516		1,697,551,338
Great Western Insurance Company	876,762,240	3,781,956	28,796,174		22,745,249
Greenfields Life Insurance Company	7,292,360				2,229,217
Guaranty Income Life Insurance Company	4,923,688,834	113,081,095	604,012,559	4,257,622	563,894,544
Hawkeye Life Insurance Group Inc.	8,686,246				170,898
Homesteaders Life Company	3,352,601,454	7,760,000	282,285,088	9,068,008	44,247,853
Medico Corp Life Insurance Company	27,156,078	194,905			1,662,987
Medico Insurance Company	36,586,765	248,105			(641,057)
Medico Life and Health Insurance Company	9,777,384				675,588
MEMBERS Life Insurance Company	43,035,941				63,565,663
Midland National Life Insurance Company	54,716,779,506	2,124,578,297	3,790,419,645	98,401,561	1,709,357,730
MNL Reinsurance Company	101,117,478	1,972,500			34,007,506
North American Company for Life & Health Ins	31,564,330,851	1,109,865,826	1,897,701,165		1,032,225,297
Principal Life Insurance Company	57,430,875,397	1,140,713,613	16,590,381,100	436,237,566	2,638,486,642
Principal National Life Insurance Company	70,133,517				1,287,843
Solberg Reinsurance Company	50,602,420				13,662,397
Structured Annuity Reinsurance Company	1,156,082,580	12,267,602			23,998,569
Symetra Life Insurance Company	31,983,633,758	728,533,976	7,850,888,568		2,258,921,211
Symetra National Life Insurance Company	25,007,670				882,725
Symetra Reinsurance Corporation	45,290,537				3,085,794
TLIC Oakbrook Reinsurance Inc.	1,050,567,888				45,362,224
TLIC Watertree Reinsurance Inc.	593,529,724				34,660,043
Transamerica Life Insurance Company	46,350,842,579	3,935,556,947	9,409,031,074	40,917,880	3,304,736,657
United Life Insurance Company	3,827,955,735	102,474,859	356,046,069		231,543,756
Venerable Insurance and Annuity Company	5,300,980,107	1,339,917,418	1,206,983,219		347,555,498
Total Iowa Life Companies	423,490,695,725	18,934,942,836	92,497,304,927	994,699,120	34,108,303,771

280,018,777 726,556 4,158 5,566,270 145,757,028	84,190,245 451,976,548 79,358	19,865,286				
726,556 4,158 5,566,270	451,976,548 79,358					
726,556 4,158 5,566,270	451,976,548 79,358					
4,158 5,566,270	79,358		88,856,017		1,988,206,651	12,575,419,912
5,566,270	· ·	960,429	223,640,713		3,185,923,730	59,829,070,316
			125,048		7,255,031	17,094,494
145,757,028	14,747,102	25,744,598	1,338,709		218,938,897	1,890,607,518
	995,217,201	5,888,469	375,114,686	51,673,167,019	26,454,083,058	201,980,450,717
	3,940,122	11,771,543	2,166,977		13,307,157	657,654,924
	659,175	(428,485)			5,090,676	91,181,009
	772,903				864,752,092	964,278,674
10,577,945	10,272,071		21,255,916		653,375,162	1,713,260,700
18,952,165	1,811,699	4,832,173	50,850,033		5,214,215,926	5,500,286,228
119,490,757	96,291,876	349,114,101	181,765,088	10,460,725,598	2,886,461,923	28,399,854,947
	24,883,014		15,006,013		89,556,263	3,860,232,128
16,126,458	6,393,503	23,581,816	4,414,662		46,238,400	771,476,887
190,255,911	69,631,827	105,411,226	82,689,700	613,648,804	502,037,989	9,795,112,896
69,763,047	383,331,434	44,206,004	213,762,329	8,749,524,597	5,063,804,256	56,365,632,169
801,118	10,289,759	2,544,098	4,093,360		63,481,438	1,013,295,393
001,110	19,343	2,344,090	6,647		2,187,020	11,734,587
868,988	57,000,594	11,256	15,281,553		460,465,780	6,742,562,825
	48,231	11,230	19,128		83,976	9,008,479
1,315,922	35,730,455	19,141,648	25,321,826		84,907,545	3,862,379,799
	241,537		818,120		45,370,927	75,444,553
68,888	291,216		807,974		54,739,825	92,101,716
186,575	109,732		99,064		4,595,020	15,443,362
100,575	613,933		2,732,963	238,472,947	38,969,858	387,391,306
528,709,841	534,433,842	171,900,224	358,792,789	6,655,452,712	7,542,552,746	78,231,378,894
	044 200				0.470.000.040	0.047.040.000
193,853,702	811,308 307,284,828	127,077,314	207,920,807		2,479,908,013 3,184,855,923	2,617,816,802 39,625,115,715
	659,643,296	291,745,867		137,932,293,495	, , ,	
367,231,181	634,947	291,745,007	73,111,393 10,567,400	991,208,063	9,771,893,969 10,217,673	227,332,613,522 1,084,049,444
	452,042		2,855,354	991,200,003	872,681,012	940,253,225
	·					, ,
	13,408,114		8,067,590		48,055,557	1,261,880,013
113,211,289	355,601,548	(1,181,039,123)	152,925,284	8,130,346,802	2,492,395,682	52,885,418,995
135,047	215,033	554,958	72,443		123,916	26,991,792
	412,101	2,033,699			301,398,892	352,221,023
	9,511,760	27,251,920	16,684,568		5,035,518,163	6,184,896,523
	3,624,880	2,442,464	801,223		1,720,820,808	2,355,879,142
2,108,601,769	625,888,117	150,862,717	771,868,232	98,851,893,829	9,286,720,435	174,836,920,236
6,457,552	45,766,588	9,138,750	18,821,611		446,974,704	5,045,179,622
2,563,789	61,429,129	(69,777,805)		18,501,761,641	421,466,373	27,112,879,369
4,181,244,733	4,867,660,411	144,835,147	2,932,655,220	342,798,495,507	91,563,632,466	1,016,514,469,856

Schedule 12-2 - Iowa Life Insurance Companies - Liabilities - December 31, 2023

Name of Company	Aggregate Reserves For Life Policies & Contracts	Aggregate Reserves For Acc. & Health Policies	Deposit Type Contracts	Policyholders' Dividends	Net Deferrred Tax Liability	Borrowed Money	Asset Valuation Reserve
lowa Life Companies							
Accordia Life and Annuity Company	6,066,884,256		493,860,550	6,410,945			130,821,181
American Equity Investment Life Insurance Co	45,861,272,813	369,954	173,659,698				539,767,507
American Republic Corp Insurance Company							32,083
American Republic Insurance Company	714,434,434	86,812,643	258,319,748	1,338,240			22,435,420
Athene Annuity and Life Company	93,270,505,426	1,844,815	22,129,931,953				2,637,816,304
Berkley Life and Health Insurance Company		14,150,879					1,979,389
Bestow Life Insurance Company	1,000,000						801,978
Canal Reinsurance Company	851,558,187						481,709
Cape Verity I, Inc.	1,525,814,050						7,642,306
Cape Verity III, Inc.	5,025,585,868						1,538,712
CMFG Life Insurance Company	10,206,577,001	1,068,051,261	967,624,617	24,765,558			814,408,680
Eagle Life Insurance Company	3,385,419,928	1,000,001,201	2,060,441	24,700,000			9,636,525
EMC National Life Company	616,879,798	639,829	10,823,319	126,042			9,104,854
Farm Bureau Life Insurance Company	7,200,930,607	148,868	975,972,460	5,667,064			104,283,111
Fidelity & Guaranty Life Insurance Company	17,993,510,432	1,981	2,753,901,358				997,895,097
. raomy a Guaramy Ene mourames Company	,000,0.0,102	.,	2,100,001,000				007,000,007
Great Western Insurance Company	806,082,986		95,802,136				9,697,024
Greenfields Life Insurance Company							6,255
Guaranty Income Life Insurance Company	3,565,935,959		410,920,529				30,325,708
Hawkeye Life Insurance Group Inc.	820,828	156,494					23,313
Homesteaders Life Company	3,440,458,689		126,622,092				30,276,309
Medico Corp Life Insurance Company							220,522
Medico Insurance Company							248,008
Medico Life and Health Insurance Company							63,871
MEMBERS Life Insurance Company							102,900
Midland National Life Insurance Company	43,750,526,911	17,954	443,181,155	649,326			734,534,736
MNL Reinsurance Company	2,514,118,027						399,729
North American Company for Life & Health Ins	24,916,013,349		246,563,455				404,327,843
Principal Life Insurance Company	18,569,854,096	2,509,331,228	27,802,651,200	2,267,527			1,206,864,862
Principal National Life Insurance Company	17,608						656,569
Solberg Reinsurance Company	870,068,549						137,129
	004 004 707		104 570 555				7 000 045
Structured Annuity Reinsurance Company	691,021,727		121,576,555				7,928,215
Symetra Life Insurance Company	34,002,705,823	269,125,149	4,255,823,728				591,565,744
Symetra National Life Insurance Company	15,743,941 301,180,352				5,962,102		59,863 239,327
Symetra Reinsurance Corporation TLIC Oakbrook Reinsurance Inc.	4,978,894,659				5,962,102		8,656,831
TEIC Oakbrook Reinsurance Inc.	4,970,094,059						0,050,051
TLIC Watertree Reinsurance Inc.	1,699,937,619						778,703
Transamerica Life Insurance Company	45,395,806,281	7,100,515,493	716,572,540	25,194,214		1,737,714,952	1,301,783,898
United Life Insurance Company	1,827,571,893	5,278,481	168,126,060				35,372,019
Venerable Insurance and Annuity Company	6,633,959,819		12,136,403				80,151,441
Total Iowa Life Companies	386,701,091,916	11,056,445,029	62,166,129,997	66,418,916	5,962,102	1,737,714,952	9,723,065,675

Funds Held Under Coinsurance	From Separate Accounts	All Other Liabilities	Total Liabilities	Capital Paid Up	Special Surplus Fund	Paid in & Contributed Surplus	Unassigned Funds	Total Liabilities And Surplus
3,979,804,929		1,216,408,572	11,894,190,434	2,500,000		926,818,899	(248,089,421)	12,575,419,912
1,035,003,274		8,488,057,539	56,098,130,785	2,500,000		1,619,100,037	2,109,339,494	59,829,070,316
1,000,000,274		8,540,014	8,572,096	1,500,000	125,317	5,994,115	902,966	17,094,494
		249,731,722	1,333,072,209	5,000,000	588,428	28,995,517	522,951,365	1,890,607,518
	50,659,039,812	30,405,433,149	199,104,571,460	10,000,000		4,654,377,537	(1,788,498,280)	201,980,450,717
		195,963,724	212,093,993	2,500,002		73,126,628	369,934,301	657,654,924
		82,074,890	83,876,868	2,500,000		11,601,797	(6,797,656)	91,181,009
		40,870,395	892,910,291	100,000	457,912,531	52,322,095	(438,966,242)	964,278,674
		14,342,331	1,547,798,686	2,500,000		66,500,000	96,462,014	1,713,260,700
		80,811,376	5,107,935,956	2,500,000		311,532,945	78,317,327	5,500,286,228
	10,460,725,598	1,904,930,849	25,447,083,563	7,500,000		902,121,613	2,043,149,770	28,399,854,946
		162,453,226	3,559,570,120	2,500,000		280,783,670	17,378,338	3,860,232,128
		28,907,409	666,481,251	23,666,700	7,307,216	34,830,042	39,191,676	771,476,887
	613,648,804	165,276,699	9,065,927,613	2,500,000		130,982,867	595,702,416	9,795,112,896
590,800,360	6,603,037,666	25,417,011,869	54,356,158,763	3,000,000	895,951,621	2,148,811,290	(1,038,289,505)	56,365,632,169
		50,802,490	962,384,634	2,500,000		49,291,928	(881,169)	1,013,295,393
		2,600,365	2,606,620	2,100,000		8,700,000	(1,672,033)	11,734,587
		2,339,313,768 182,429	6,346,495,964	2,500,000		241,354,451 1,067,748	152,212,410 6,634,171	6,742,562,825 9,008,479
		71,322,498	1,183,064 3,668,679,588	123,496		1,007,740	193,700,211	3,862,379,799
		71,322,490	3,000,079,300				193,700,211	3,002,379,799
		46,707,691	46,928,213	5,446,696	214,998	25,436,438	(2,581,792)	75,444,553
4,008,482		54,676,264	58,932,756	5,000,000	632,990	25,000,000	2,535,970	92,101,716
		3,622,665	3,686,538	1,100,000	144,131	550,000	9,962,694	15,443,362
	238,472,947	93,445,242	332,021,088	5,000,000		51,170,167	(799,949)	387,391,306
11,770,624,665	6,309,930,755	10,323,320,064	73,332,785,571	2,549,439	74,011,580	793,927,235	4,028,105,069	78,231,378,894
		3,434,599	2,517,952,355	100,000	736,834,075	71,400,000	(708,469,627)	2,617,816,802
5,965,214,296		6,052,062,195	37,584,181,140	2,500,000	30,655,172	627,491,131	1,380,288,272	39,625,115,715
14,032,106,753	137,890,825,784	20,565,325,296	222,579,226,744	2,500,000	487,412,414	2,163,041,483	2,100,432,880	227,332,613,522
	991,208,063	11,150,472	1,003,032,712	2,500,000		125,633,523	(47,116,791)	1,084,049,444
		9,493,526	879,699,204	100,000	525,820,592	2,400,000	(467,766,572)	940,253,225
		, ,	, ,	ŕ	, ,		, , ,	, ,
220,932,010		110,315,003	1,151,773,511	5,000,000		76,021,027	29,085,476	1,261,880,013
475,676,668	7,886,096,535	3,135,385,866	50,616,379,513	5,000,000		1,088,960,292	1,175,079,190	52,885,418,995
		39,236	15,843,040	2,500,000		4,500,000	4,148,752	26,991,792
		2,961,699	310,343,480	2,500,000	74,884,166	41,500,000	(77,006,623)	352,221,023
		50,536,538	5,038,088,028	2,500,000	5,809,785	515,500,000	622,998,710	6,184,896,523
		20,754,322	1,721,470,644	2,500,000		122,500,000	509,408,498	2,355,879,142
3,073,136,510	98,851,892,661	10,716,647,257	168,919,263,806	6,761,900	516,111,190	4,671,839,932	722,943,408	174,836,920,236
		2,771,341,316	4,807,689,768	5,265,000		63,783,300	168,441,555	5,045,179,622
	18,501,761,641	173,711,493	25,401,720,798	2,500,000		1,160,463,414	548,195,157	27,112,879,369
								·
41 147 207 047	339,006,640,266	125,069,966,058	976,680,742,867	139,313,233	3,814,416,206	23,179,431,121	12,700,566,430	1 016 514 460 955
41,147,307,947	JJ9,000,040,200	123,009,900,038	310,000,142,007	108,010,233	3,014,410,200	23,179,431,121	12,700,000,430	1,016,514,469,855

Schedule 12-3 - Iowa Life Insurance Companies - Summary of Operations - Accrual Basis - 2023

		Considerations			
	Premiums and Annuity	For Supplementary	Net Investment	Other	Total
Name of Company	Considerations	Contracts	Income	Income	Income
lowa Life Companies					
Accordia Life and Annuity Company	358,347,229		371,970,970	39,474,296	769,792,495
American Equity Investment Life Insurance Co	3,953,239,558	6,229,749	2,429,591,194	1,004,689,909	7,393,750,409
American Republic Corp Insurance Company			339,560	2,634,059	2,973,619
American Republic Insurance Company	745,539,246	88,583	61,369,309	7,021,848	814,018,986
Athene Annuity and Life Company	9,263,263,955	4,616,416	4,324,161,200	23,348,934,299	36,940,975,870
Berkley Life and Health Insurance Company	306,430,300		20,992,503	67,612,349	395,035,152
Bestow Life Insurance Company			2,771,526	4,391,849	7,163,375
Canal Reinsurance Company	93,587,171		3,485,875	14,942,120	112,015,166
Cape Verity I, Inc.	1,148,580		44,347,711	1,543,040	47,039,330
Cape Verity III, Inc.	75,140,598		8,081,891	119,806,014	203,028,503
CMFG Life Insurance Company	4,019,904,725	15,639,481	626,250,237	145,617,825	4,807,412,268
Eagle Life Insurance Company	638,806,778	375,111	122,170,099	77,708,511	839,060,499
EMC National Life Company	54,256,355		30,716,406	2,153,532	87,126,292
Farm Bureau Life Insurance Company	692,309,397	2,654,160	384,457,873	31,780,782	1,111,202,212
Fidelity & Guaranty Life Insurance Company	2,263,748,624	4,054,784	1,744,858,410	2,059,149,363	6,071,811,181
Great Western Insurance Company	(972,653)		43,600,316	42,180,419	84,808,082
Greenfields Life Insurance Company			232,350	739,075	971,425
Guaranty Income Life Insurance Company	1,357,882,150	953,372	259,348,439	(186,941,700)	1,431,242,261
Hawkeye Life Insurance Group Inc.	948,410		215,501	10,785	1,174,696
Homesteaders Life Company	557,093,628		157,362,767	2,061,463	716,517,857
Medico Corp Life Insurance Company			1,041,387	35,044,220	36,085,607
Medico Insurance Company			1,131,465	59,958,408	61,089,872
Medico Life and Health Insurance Company			447,022	3,721,540	4,168,562
MEMBERS Life Insurance Company	4 504 004 000	44 000 004	4,171,959	159,646,461	163,818,421
Midland National Life Insurance Company	4,504,801,688	11,208,004	2,340,965,093	272,116,139	7,129,090,925
MNL Reinsurance Company	117,359,724		4,406,549	69,570,852	191,337,125
North American Company for Life & Health Ins	2,390,329,401	2,321,131	1,258,735,107	448,450,787	4,099,836,426
Principal Life Insurance Company	3,336,224,646	29,082,000	3,908,227,332	2,157,904,672	9,431,438,651
Principal National Life Insurance Company	8,564		1,399,907	518,501,391	519,909,862 90,273,173
Solberg Reinsurance Company	69,594,138		2,164,121	18,514,915	90,273,173
Structured Annuity Reinsurance Company			50,952,576	(38,528,178)	12,424,397
Symetra Life Insurance Company	3,528,429,315		1,757,201,512	5,089,989,030	10,375,619,857
Symetra National Life Insurance Company	2,283,020		950,036	(222,470)	3,010,586
Symetra Reinsurance Corporation	7,662,248		1,768,675	9,018,879	18,449,802
TLIC Oakbrook Reinsurance Inc.	301,048,120		41,964,829	68,535,995	411,548,944
TLIC Watertree Reinsurance Inc.	161,043,475		20,646,449	17,493,503	199,183,427
Transamerica Life Insurance Company	9,305,857,455	210,507,020	3,569,486,037	2,476,768,565	15,562,619,077
United Life Insurance Company	428,647,708	4,062,091	268,480,749	(389,368,528)	311,822,020
Venerable Insurance and Annuity Company	661,888	(1,046,123,502)	415,512,122	(1,626,626,790)	(2,256,576,283)
Total Iowa Life Companies	48,534,625,441	(754,331,600)	24,285,977,064	36,135,999,229	108,202,270,129

Benefits To Policyholders Except Dividends	Payments On Supplementary Contracts	Increase in Reserves	Commissions	All Other Expenses	Total Expense	Deduct Dividends To Policyholders	Deduct Federal Income Taxes Incurred	Net Gain From Operations
753,183,944		(128,974,630)	28,219,883	210,822,507	863,251,704	5,215,582	86,612,703	(185,287,494)
4,750,898,742	15,953,681	1,136,490,179	742,979,362	622,119,130	7,268,441,095		169,625,983	(44,316,669)
			898,232	1,812,185	2,710,418		107,360	155,841
509,491,831	93,789	113,764,506	281,086,771	(63,550,525)	840,886,370	1,221,207	(5,489,591)	(22,599,001)
2,837,758,210	7,898,147	29,893,980,676	1,518,011,058	2,474,577,462	36,732,225,555	49	369,756,599	(161,006,333)
203,147,216		(274,862)	27,849,323	63,958,355	294,680,032		20,783,320	79,571,800
		300,000	2,249,228	7,543,784	10,093,012			(2,929,637)
43,948,082		77,479,709	9,355,455	39,174,754	169,958,000		(12,921,845)	(45,020,989)
16,419,534		38,018,192	1,612,520	202,891	56,253,137		29,573	(9,243,379)
102,960,801		209,119,373	7,871,971	144	319,952,289		(20,120,741)	(96,803,045)
3,168,720,678	32,794,965	226,157,681	209,012,119	1,019,246,721	4,655,932,164	25,533,669	(16,080,026)	142,026,460
206,792,283	73,516	517,526,745	92,165,170	22,388,297	838,946,011		6,565,408	(6,450,919)
102,573,104	365,685	(47,458,240)	12,720,023	18,440,576	86,641,149	122,172	337,734	25,238
747,406,860	14,887,647	96,573,297	67,467,096	91,096,168	1,017,431,068	5,438,055	16,477,773	71,855,316
2,079,309,779	11,938,852	451,445,073	844,586,768	3,155,965,648	6,543,246,120		84,579,049	(556,013,988)
1,716,415		(44,327,641)	70,759,942	52,845,239	80,993,954		2,344,608	1,469,520
			307,609	464,136	771,745		17,743	181,937
272,654,487	518,750	765,589,657	198,858,752	148,681,272	1,386,302,918	4,534	15,093,649	29,841,160
397,538		(166,772)	504,163	526,162	1,261,091		2,587	(88,982)
420,073,697		185,517,076	76,053,881	62,089,922	743,734,576		(327,264)	(26,889,455)
			18,535,179	16,478,768	35,013,947		774,255	297,405
			31,548,907	27,984,615	59,533,522		338,829	1,217,522
			1,651,232	2,065,753	3,716,986		96,790	354,786
			78,104,855	81,739,526	159,844,380		1,893,857	2,080,183
6,698,179,761	16,891,887	(1,570,465,343)	504,351,962	848,583,818	6,497,542,086	616,086	29,345,295	601,587,458
8,258,674		(291,709,844)	36,416,437	3,965,271	(243,069,461)		(6,237,732)	440,644,317
3,435,334,392	6,998,875	(637,948,182)	560,961,591	516,320,856	3,881,667,533		26,696,736	191,472,157
5,956,555,957	3,820,740	(3,023,292,741)	919,075,637	4,067,324,692	7,923,484,285	3,260,644	6,879,085	1,497,814,637
		(601)	62,245,419	456,424,149	518,668,967		5,372,827	(4,131,933)
80,734,166		(39,015,047)	6,956,056	12,524,609	61,199,784		6,890,687	22,182,702
6,314,944		(13,404,141)	434,158	10,324,697	3,669,658		1,953,001	6,801,738
6,994,598,188		2,010,447,639	510,521,453	774,165,106	10,289,732,386	2,727	96,741,467	(10,856,723)
246,805		1,860,108	458	338,003	2,445,374		539,874	25,338
4,684,302		13,049,833	504,367	318,713	18,557,215		(809,779)	702,366
288,920,534		(17,980,802)	27,377,858	13,065,495	311,383,085		25,890,350	74,275,509
106,942,596		135,488,752	12,967,349	2,582,939	257,981,636		(12,898,078)	(45,900,131)
19,689,639,429	204,505,300	(5,481,674,100)	1,342,706,611	(3,004,234,990)	12,750,942,250	8,282,999	75,318,100	2,728,075,728
208,804,801	12,009,564	(197,868,788)	39,650,497	202,061,564	264,657,638		10,698,755	36,465,627
2,225,260,542		(2,554,966,693)	105,763,773	(2,187,391,149)	(2,411,333,527)		(6,458,954)	161,216,197
61,921,928,292	328,751,398	21,823,280,069	8,452,343,125	9,773,047,263	102,299,350,152	49,697,724	980,419,987	4,872,802,264

Schedule 12-4 - Iowa Life Insurance Companies - Surplus Account - 2023

Capital and Surplus Dec. 31, 2022	Net Gain From Operations	Net Capital Gains	Change in Net Deferred Income Tax	Change in Non-Admitted Assets & Related Items
958,787,852	(185,287,494)	(163,593,124)	109,349,075	(1,932,013)
3,692,601,781	(44,316,669)	(101,576,967)	106,933,266	(173,124,759)
8,250,089	155,841		43,656	67,174
571,447,546	(22,599,001)	12,299,310	3,887,887	(18,964,025)
2,067,261,385	(161,006,333)	687,583,722	622,101,616	(188,420,833)
365,793,312	79,571,800	564,780	260,884	(2,112,015)
8,545,621	(2,929,637)			2,819
92,578,818	(45,020,989)			(161,774)
159,774,016	(9,243,379)	(3,328,002)	4,925,934	(4,496,521)
518,595,395	(96,803,045)	(5,227,730)	9,821,090	(26,555,142)
3,058,467,088	142,026,460	(138,254,456)	25,994,658	119,137,058
317,198,900	(6,450,919)	(10,060,196)	3,334,365	(3,857,172)
100,042,071	25,238	1,411,575	1,073,025	6,740,550
732,100,157	71,855,316	773,181	7,318,752	1,543,573
1,876,858,294	(556,013,988)	257,028,451	134,557,849	(95,209,536)
41,419,094	1,469,520	(1,710,736)	215,273	7,264,299
8,983,135	181,937		(24,203)	(13,412)
258,410,189	29,841,160	(9,174,465)	15,389,394	(11,638,717)
8,768,149	(88,982)	17,479	2,798	(32,193)
185,616,320	(26,889,455)	(12,572,169)	5,921,906	9,217,269
27,840,401	297,405	(529)	536,026	(131,448)
31,837,171	1,217,522	2,275	45,564	65,875
11,521,271	354,786		68,605	(192,890)
52,049,730	2,080,183	(874)	1,957,496	(681,695)
5,065,244,759	601,587,458	(195,575,667)	(11,113,248)	(25,017,609)
95,181,692	440,644,317	13,820	3,675	
2,113,189,089	191,472,157	(39,846,660)	29,758,528	10,076,285
4,304,428,739	1,497,814,637	(11,848,301)	(164,184,219)	291,202,914
	* ' '	16,429		(6,182,924)
71,759,197	22,182,702		810,506	(443,950)
101,630,064	6,801,738	(4,511,232)	2,008,872	5,793,665
2,493,617,859	(10,856,723)	154,077,210	61,304,902	(59,669,978)
11,065,370	25,338	176,794	451,229	(533,916)
		(160,227)	(623,894)	
1,165,443,891	74,275,509	(631,749)	4,296,521	(1,697,018)
589,158,002	(45,900,131)	(81,349)	(374,400)	1,127,339
5,662,941,298	2,728,075,728	(714,020,622)	148,785,177	(416,639,113)
277,147,422	36,465,627	(16,956,894)	10,261,796	(5,254,618)
1,998,930,698	161,216,197	(248,048,976)		(299,577,608)
39,224,294,740	4,872,802,264	(563,215,899)	1,141,046,596	(890,302,059)
	\$\text{Surplus}\$ \text{Dec. 31, 2022}\$ \text{958, 787,852} \text{3,692,601,781} \text{8,250,089} \text{571,447,546} \text{2,067,261,385}\$ \text{365,793,312} \text{8,545,621} \text{92,578,818} \text{159,774,016} \text{518,595,395}\$ \text{3,058,467,088} \text{317,198,900} \text{100,042,071} \text{732,100,157} \text{1,876,858,294}\$ \text{41,419,094} \text{8,983,135} \text{258,410,189} \text{8,768,419} \text{185,616,320}\$ \text{27,840,401} \text{31,837,171} \text{11,521,271} \text{52,049,730} \text{5,065,244,759}\$ \text{95,181,692} \text{2,113,189,089} \text{4,304,428,739} \text{77,773,153} \text{77,773,153} \text{77,773,153} \text{71,759,197}\$ \text{101,630,064} \text{2,493,617,859} \text{11,065,370} \text{42,035,722} \text{1,165,443,891}\$ \text{589,158,002} \text{5,662,941,298} \text{277,147,422} \text{1,998,930,698}	Surplus Dec. 31, 2022 From Operations 958,787,852 3,692,601,781 8,250,089 5,154,841 (22,599,001) (44,316,669) 155,841 (22,599,001) 571,447,546 (22,599,001) (2,067,261,385 (161,006,333) 365,793,312 8,545,621 (2,929,637) (2,929,637) 92,578,818 (45,020,989) (159,774,016 (9,243,379) 518,595,395 (96,803,045) (3,058,467,088 (45,020,989) 3,058,467,088 317,198,900 (6,450,919) (100,042,071 (55,60,13,988) 1,876,858,294 (556,013,988) (556,013,988) 41,419,094 (8,982) (8,983,135 (26,889,455) 258,410,189 (8,982) (29,841,160 (88,982) 185,616,320 (26,889,455) (27,840,401 (297,405 (31,837,171 (21,7522 (35,4786 (26,889,455)) 27,840,401 (31,837,171 (21,7522 (35,4786 (32,49,730 (26,889,455)) (27,840,401 (31,89,089 (36,4786 (36,47,38) (36,4786 (37,4785) (36,4786 (37,4785) (36,4786 (37,4785) (36,4785) (36,4786 (37,4785) (36,4786 (37,4785) (36,4785) (36,4786 (37,4785) (36,4785) (36,4786 (37,4785) (36,4785) (36,4786 (37,278,4785) (36,4786 (37,278,4785) (36,4785) (36,4785) (36,4785) (36,4785) (36,4785) (36,4785) (36,4785) (36,4785) (36,4785) (36,4785) (36,4785) (36,4785) (36,4785) (36,4785) (36,485,6723) (36,465,627 (36,478,49) (36,485,627 (3	Surplus Dec. 31, 2022 From Operations Capital Gains 958,787,852 (185,287,494) (163,593,124) 3,692,601,781 (44,316,669) (101,576,967) 8,250,089 155,841 — 571,447,546 (22,599,001) 12,299,310 2,067,261,385 (161,006,333) 687,583,722 365,793,312 79,571,800 564,780 8,545,621 (2,929,637) — 92,578,818 (45,020,989) — 159,774,016 (9,243,379) (3,328,002) 518,595,395 (96,803,045) (5,227,730) 3,058,467,088 142,026,460 (138,254,456) 317,198,900 (6,450,919) (10,060,196) 100,042,071 25,238 1,411,575 732,100,157 71,855,316 73,181 1,876,858,294 (556,013,988) 257,028,451 41,419,094 1,469,520 (1,710,736) 8,983,135 181,937 — 258,410,189 29,841,160 (9,174,465) 8,768,149 (88,982)	Surplus Prom

Change in Asset Valuation Reserve	Capital Changes	Surplus Adjustments	Dividends to Stockholders	Miscellaneous	Net Change in Capital & Surplus Current Year	Capital and Surplus Dec. 31, 2023
(5,684,613)		(9,671,710)		(20,738,495)	(277,558,374)	681,229,478
(26,768,351)		22,871,025		254,320,206	38,337,750	3,730,939,531
5,638		22,071,025		254,520,200	272,309	8,522,398
(3,278,590)		14,447,542		294,640	(13,912,237)	557,535,310
(891,219,228)		1,008,356,363		(268,777,435)	808,617,872	2,875,879,257
(091,219,220)		1,000,330,303		(200,777,433)	000,017,072	2,013,019,231
(494,100)				1,976,269	79,767,619	445,560,931
45,152		1,697,929		(57,743)	(1,241,480)	7,304,141
(108,046)				24,080,375	(21,210,435)	71,368,384
(443,649)				18,273,615	5,687,997	165,462,014
(58,772)				(7,421,523)	(126,245,123)	392,350,272
(070 700 070)		07.000.000		(44.750.050)	(405.005.700)	0.050.774.000
(270,733,276)		27,889,908		(11,756,059)	(105,695,706)	2,952,771,382
4,616,399		35,576	(550,000)	(4,154,945)	(16,536,892)	300,662,008
(242,433)			(552,000)	(3,502,391)	4,953,563	104,995,634
(10,405,696)			(74,000,000)		(2,914,874)	729,185,283
(281,740,029)		130,000,000		543,992,365	132,615,112	2,009,473,406
2,253,307					9,491,664	50,910,759
510					144,832	9,127,967
(9,454,632)		108,399,834		14,294,098	137,656,672	396,066,861
(4,369)	(4,550)	(7,236)	(350,000)	(475,682)	(942,734)	7,825,415
(2,593,658)		/	(35,000,000	8,083,894	193,700,213
(25,516)					675,939	28,516,340
553					1,331,789	33,168,960
5,053					235,554	11,756,825
(34,623)					3,320,488	55,370,217
(144,294,061)		(65,643,882)	(320,000,000)	(6,594,424)	(166,651,435)	4,898,593,324
(, , , , , , ,		(,,	(* 1,111,111,	(-,,	(, ,,	,,,.
(96,653)		25,000,000		(460,882,404)	4,682,755	99,864,448
(87,284,089)		(16,374,398)	(140,000,000)	(20,056,338)	(72,254,515)	2,040,934,575
(203,720,079)		200,646,378	(1,200,000,000)	39,046,706	448,958,038	4,753,386,777
14,003		2,696,809		4,884,960	3,243,579	81,016,732
2,199				(33,756,634)	(11,205,177)	60,554,021
1,650,722		(3,267,327)			8,476,438	110,106,503
(228,945,840)		(3,207,327)	(207,000,000)	66,512,052	(224,578,377)	2,269,039,482
(36,063)			(207,000,000)	00,512,052	83,382	2,269,039,462
(65,948)				(10,476)	(158,179)	41,877,543
(271,165)			(75,000,000)	(19,607,494)	(18,635,396)	1,146,808,495
(271,103)			(73,000,000)	(19,007,494)	(10,033,390)	1,140,000,490
(30,131)				90,509,168	45,250,496	634,408,498
(191,010,571)		(427,964,592)	(857,500,000)	(15,010,875)	254,715,132	5,917,656,430
(2,307,863)		(61,865,616)			(39,657,567)	237,489,855
12,747,187		96,002,797		(10,111,724)	(287,772,127)	1,711,158,571
(2,340,011,321)	(4,550)	1,053,249,400	(2,874,402,000)	210,269,812	609,432,246	39,833,726,992

Table 13 - Life Insurance Companies - Assets, Liabilities and in Force - 2023

Name of Company	Admitted Assets	Total Liabilities Except Capital and Surplus	Capital Stock	Paid in And Contributed Surplus	Unassigned Funds Dec. 31, 2023	lowa Direct in Force	Total Gross in Force (000)
lowa Life Companies							
Accordia Life and Annuity Company	12,575,419,912	11,894,190,434	2,500,000	926,818,899	(248,089,421)	2,404,230,522	73,155,482
American Equity Investment Life Insurance Co	59,829,070,316	56,098,130,785	2,500,000	1,619,100,037	2,109,339,494	528,582	77,329
American Republic Corp Insurance Company	17,094,494	8,572,096	1,500,000	5,994,115	1,028,283		1,652
American Republic Insurance Company	1,890,607,518	1,333,072,209	5,000,000	28,995,517	523,539,793	36,924,563	6,632,168
Athene Annuity and Life Company	201,980,450,717	199,104,571,460	10,000,000	4,654,377,537	(1,788,498,280)	379,388,048	9,896,775
Berkley Life and Health Insurance Company	657,654,924	212,093,993	2,500,002	73,126,628	369,934,301		1,964
Bestow Life Insurance Company	91,181,009	83,876,868	2,500,000	11,601,797	(6,797,656)	5,500,000	929,106
Canal Reinsurance Company	964,278,674	892,910,291	100,000	52,322,095	18,946,289		36,974,030
Cape Verity I, Inc.	1,713,260,700	1,547,798,686	2,500,000	66,500,000	96,462,014		1,683,716
Cape Verity III, Inc.	5,500,286,228	5,107,935,956	2,500,000	311,532,945	78,317,327		14,486,899
CMFG Life Insurance Company	28,399,854,947	25,447,083,563	7,500,000	902,121,613	2,043,149,770	869,181,612	69,728,427
Eagle Life Insurance Company	3,860,232,128	3,559,570,120	2,500,000	280,783,670	17,378,338		
EMC National Life Company	771,476,887	666,481,251	23,666,700	34,830,042	46,498,892	2,769,794,232	15,707,363
Farm Bureau Life Insurance Company	9,795,112,896	9,065,927,613	2,500,000	130,982,867	595,702,416	16,797,486,525	75,605,540
Fidelity & Guaranty Life Insurance Company	56,365,632,169	54,356,158,763	3,000,000	2,148,811,290	(142,337,884)	569,950,447	99,557,947
Great Western Insurance Company	1,013,295,393	962,384,634	2,500,000	49,291,928	(881,169)	24,849,270	2,405,095
Greenfields Life Insurance Company	11,734,587	2,606,620	2,100,000	8,700,000	(1,672,033)		450,386
Guaranty Income Life Insurance Company	6,742,562,825	6,346,495,964	2,500,000	241,354,451	152,212,410	647,857	975,535
Hawkeye Life Insurance Group Inc.	9,008,479	1,183,064	123,496	1,067,748	6,634,171		43,316
Homesteaders Life Company	3,862,379,799	3,668,679,588			193,700,211	286,722,186	4,620,848
Medico Corp Life Insurance Company	75,444,553	46,928,213	5,446,696	25,436,438	(2,366,794)		
Medico Insurance Company	92,101,716	58,932,756	5,000,000	25,000,000	3,168,960	817,950	21,385
Medico Life and Health Insurance Company	15,443,362	3,686,538	1,100,000	550,000	10,106,825	56,527	55,454
MEMBERS Life Insurance Company	387,391,306	332,021,088	5,000,000	51,170,167	(799,949)	5,966,308	989,585
Midland National Life Insurance Company	78,231,378,894	73,332,785,571	2,549,439	793,927,235	4,102,116,649	4,266,356,417	192,454,015
MNL Reinsurance Company	2,617,816,802	2,517,952,355	100,000	71,400,000	28,364,448		435,911
North American Company for Life & Health Ins	39,625,115,715	37,584,181,140	2,500,000	627,491,131	1,410,943,444	2,523,010,314	177,151,285
Principal Life Insurance Company	227,332,613,522	222,579,226,744	2,500,000	2,163,041,483	2,587,845,294	18,303,027,383	716,885,037
Principal National Life Insurance Company	1,084,049,444	1,003,032,712	2,500,000	125,633,523	(47,116,791)	12,700,923,451	387,566,245
Solberg Reinsurance Company	940,253,225	879,699,204	100,000	2,400,000	58,054,020		33,639,939
Structured Annuity Reinsurance Company	1,261,880,013	1,151,773,511	5,000,000	76,021,027	29,085,476		
Symetra Life Insurance Company	52,885,418,995	50,616,379,513	5,000,000	1,088,960,292	1,175,079,190	2,480,221,982	183,201,016
Symetra National Life Insurance Company	26,991,792	15,843,040	2,500,000	4,500,000	4,148,752		14,963
Symetra Reinsurance Corporation	352,221,023	310,343,480	2,500,000	41,500,000	(2,122,457)		556,578
TLIC Oakbrook Reinsurance Inc.	6,184,896,523	5,038,088,028	2,500,000	515,500,000	628,808,495		119,927,899
TLIC Watertree Reinsurance Inc.	2,355,879,142	1,721,470,644	2,500,000	122,500,000	509,408,498		65,127,792
Transamerica Life Insurance Company	174,836,920,236	168,919,263,806	6,761,900	4,671,839,932	1,239,054,598	9,351,096,065	1,060,304,228
United Life Insurance Company	5,045,179,622	4,807,689,768	5,265,000	63,783,300	168,441,555	1,246,602,899	5,226,439
Venerable Insurance and Annuity Company	27,112,879,369	25,401,720,798	2,500,000	1,160,463,414	548,195,157	226,793,947	1,617,985
Total Iowa Life Companies	1,016,514,469,856	976,680,742,867	139,313,233	23,179,431,121	16,514,982,636	75,250,077,087	3,358,109,334

Table 13 - Life Insurance Companies, Fraternal Beneficiary Societies - Assets, Liabilities and in Force - 2023

		Total		Paid in			Total
		Liabilities		And	Unassigned	lowa	Gross
Name of Oarman	Admitted	Except Capital	Capital	Contributed	Funds	Direct	in Force
Name of Company	Assets	and Surplus	Stock	Surplus	Dec. 31, 2023	in Force	(000)
Non-lowa Life Companies							
4 Ever Life Insurance Company	184,230,748	102,979,754	2,500,000	1,126,255	77,624,739	4,895,000	977,463
5 Star Life Insurance Company AAA Life Insurance Company	321,119,661 829,613,401	281,997,422 606.871.350	2,500,050 2,500,000	44,221,049 87,258,905	(7,598,860) 132,983,146	586,723,197 716,080,398	57,053,590 199,837,155
Ability Insurance Company	1,179,380,037	1,144,614,426	2,500,000	77,796,445	(45,530,834)		5,116
ACE Life Insurance Company	38,925,871	30,753,873	2,500,000	55,930,275	(50,258,277)		1,722,569
Aetna Life Insurance Company	27,182,042,862	19,971,851,920	62,765,561	2,887,770,020	4,259,655,361	15,465,093	1,898,538
Allianz Life Insurance Co of North America	177,865,640,835	170,831,832,635	38,903,485	3,675,689,822	3,319,214,893	482,400,228	89,993,179
Amalgamated Life Insurance Company American Bankers Life Assur Co of Florida	151,131,828 230,296,510	81,644,948 162,126,555	2,500,000 4,472,341	7,550,000 39,891,678	59,436,880 23,805,936	35,145,462 339,773	31,720,652 6,791,596
American Benefit Life Insurance Company	274,064,884	240,423,956	2,508,000	28,258,649	2,874,279		810,292
American Century Life Insurance Company	161,239,433	146,890,155	2,000,000	3,000,000	9,349,278		
American Continental Insurance Company	480,840,187	193,105,839	2,000,000	260,367,999	25,366,349	5,707,407	399,973
American Family Life Assur Co of Columbus	16,242,640,675	13,362,078,482	7,025,039	637,200,053	2,236,337,101	304,925,830	56,452,723
American Family Life Insurance Company American Fidelity Assurance Company	5,177,361,259 7,984,183,128	4,631,056,474 7,293,888,223	2,500,000 2,500,000	26,198,137 5,887,698	517,606,648 681,907,207	3,662,322,825 358,962,858	113,921,684 38,474,535
	, , ,						
American Fidelity Life Insurance Company American General Life Insurance Company	373,927,432 229,771,113,454	307,853,845 220,841,805,210	2,500,000 6,850,000	2,489,370 5,409,889,559	61,084,217 3,512,568,685	17,097,914 6,673,429,259	2,147,826 988,884,499
American General Life Insurance Company American Health and Life Insurance Company	1,170,322,786	891,059,056	3,000,000	30,709,100	245,554,630	135,425,837	15,001,516
American Heritage Life Insurance Company	2,340,200,725	1,993,947,426	3,311,316	190,658,513	152,283,470	78,060,385	20,872,875
American Home Life Insurance Company	282,197,164	261,088,629			21,108,535	32,927,772	1,455,334
American Income Life Insurance Company	5,296,153,089	4,890,576,075	11,680,107	71,892,869	322,004,038	758,389,677	81,181,774
American Life & Security Corp.	2,718,606,131	2,642,387,183	2,500,000	137,625,587	(63,906,639)	23,480	37,989
American Maturity Life Insurance Company	30,745,995	14,285,743	2,500,000	21,481,154	(7,520,902)		
American Memorial Life Insurance Company American National Insurance Company	4,667,599,481 29,840,861,891	4,403,902,252 27,472,528,449	2,500,000 5,000,000	160,253,920 1,120,836,651	100,943,302 1,242,496,791	31,112,082 1,033,853,176	6,735,766 130,553,997
American National Life Ins Company of Texas	145,384,834	91,771,375	3,000,000	41,152,500	9,460,959	2,092,545	473,960
American Public Life Insurance Company	92,564,194	66,785,058	2,642,200	13,468,477	9,668,459	13,730,000	751,290
American Retirement Life Insurance Company	147,724,166	74,344,749	2,000,000	157,231,601	(85,852,184)	1,008	2,546
American United Life Insurance Company Americo Financial Life and Annuity Ins Co	37,146,127,096 7,165,488,931	35,992,210,614 6,364,669,785	5,000,000 2,638,308	369,250,000 273,064,660	779,666,482 525,116,178	447,107,139 175,489,239	122,318,272 35,194,664
Anterios i marcial Elic and Annaly in 3 Go	7,100,400,001	0,304,003,703	2,000,000	273,004,000	020,110,170	170,400,200	00,104,004
Ameritas Life Insurance Corp.	27,217,336,113	25,292,172,977	2,500,000	431,449,425	1,491,213,711	919,143,119	118,015,352
Appuits Investors Life Insurance Company	1,460,378,850	1,077,205,440	5,000,000	313,000,000	65,173,410	96,767,000	50,742,534
Annuity Investors Life Insurance Company Anthem Life Insurance Company	2,770,084,836 777,156,219	2,342,577,336 567,867,987	2,500,000 3,267,547	171,550,000 103,126,549	253,457,500 102,894,136	120,155,125	86,903,099
Aspida Life Insurance Company	3,080,854,588	2,728,828,800	2,500,000	416,665,252	(67,139,464)		
Assurity Life Insurance Company	2,503,493,586	2,069,094,632	2,500,000	600,000	431,298,954	355,848,731	23,362,059
Athene Annuity & Life Assurance Company	36,619,934,363	33,476,303,489	2,500,000	4,781,861,891	(1,640,731,017)	61,211,557	9,302,162
Athene Annuity & Life Assurance Co of NY	5,248,337,211	4,958,336,571	2,500,875	53,194,790	234,304,975	1,310,381	297,445
Athene Life Insurance Company of New York Atlantic Coast Life Insurance Company	940,768,607 1,025,343,989	844,345,780 914,217,138	2,002,306 2,500,001	105,431,001 36,831,951	(11,010,480) 71,794,899		4,574,663 440,867
Augustar Life Assurance Corporation	3,302,051,789	3,045,359,906	9,600,005	87,976,286	159,115,593	1,030,057,778	140,448,176
Augustar Life Insurance Company	24,644,485,250	22,691,637,295	10,000,000	948,735,859	994,112,096	230,372,406	100,848,386
Aurora National Life Assurance Company	2,661,916,051	2,458,522,816	3,000,000	106,880,818	93,512,417	10,494,075	875,719
Auto Club Life Insurance Company Auto-Owners Life Insurance Company	1,113,616,281 4,633,970,638	1,020,907,739 4,048,576,887	23,606,270 3,450,000	139,531,559 16,568,902	(70,429,287) 565,374,849	309,536,557 1,916,557,324	18,882,922 49,987,784
Baltimore Life Insurance Company	1,281,525,585	1,204,215,368	2,500,000	550,001	74,260,215	18,616,887	4,338,966
Bankers Fidelity Assurance Company	9,931,497	1,601,349	1,530,000	8,763,309	(1,963,161)		
Bankers Fidelity Life Insurance Company	163,181,480	124,882,418	2,500,000	28,069,744	7,729,318	1,071,450	814,241
Bankers Life & Casualty Company	21,140,315,345	20,107,094,447	10,000,000	988,621,970	34,598,928	637,534,289	21,333,005
Banner Life Insurance Company	10,385,805,949	9,748,798,075	6,356,425	2,051,213,433	(1,420,561,984)	8,433,600	776,574,945
Beneficial Life Insurance Company	1,808,356,383	1,601,322,202	2,500,000	178,506,890	26,027,291	27,839,197	8,479,864
Berkshire Hathaway Life Ins Co of Nebraska Berkshire Life Insurance Company of America	24,129,022,046	13,621,452,470	3,000,000 3,198,000	2,324,283,198	8,180,286,378	9 250 000	130,594,792
BEST LIFE and Health Insurance Company	5,194,336,100 29,957,599	4,994,783,169 9,114,911	2,500,000	223,369,929 2,417,908	(27,014,998) 15,924,780	8,250,000	2,813,061 174,554
,	1,663,805,853	1,398,596,093	_,,		265,209,760		,

Table 13 - Life Insurance Companies, Fraternal Beneficiary Societies - Assets, Liabilities and in Force - 2023

		Tatal		Date to			Tatal
		Total Liabilities		Paid in And	Unassigned	lowa	Total Gross
Name of Company	Admitted Assets	Except Capital and Surplus	Capital Stock	Contributed Surplus	Funds Dec. 31, 2023	Direct in Force	in Force (000)
Non-lowa Life Companies							
Brighthouse Life Insurance Company	189,265,213,629	184,642,469,713	75,000,000	4,935,279,527	(387,535,611)	2,993,566,872	457,749,469
C. M. Life Insurance Company	7,544,622,345	5,639,479,524	2,500,000	500,276,208	1,402,366,613	237,860,541	33,842,417
Canada Life Assurance Company Canada Life Reinsurance Company	4,672,825,307 51,854,794	4,428,653,205 17,310,516	14,000,000	12,336,812	244,172,102 8,207,466	85,323,628	5,546,482,875 18,345
Capitol Life Insurance Company	795,715,816	735,470,568	3,080,000	44,022,040	13,143,208	174,606	194,574
Central States Health and Life Co. of Omaha	410,872,904	213,922,438			196,950,466	165,994,324	3,753,730
Centre Life Insurance Company	1,300,645,005	1,230,753,185	2,500,000	127,157,500	(59,765,680)		41,970
Chesapeake Life Insurance Company Church Life Insurance Corporation	273,792,093 209,540,158	185,951,528 131,146,487	2,668,000 6,000,000	68,967,320 6,000,000	16,205,245 66,393,672	28,606,690 7,211,000	5,193,511 1,766,255
CIGNA Health and Life Insurance Company	16,394,697,824	9,273,624,974	2,520,000	1,807,153,138	5,311,399,712	2,000	2,294,663
Cigna National Health Insurance Company	39,720,893	23,197,876	2,500,000	84,862,110	(70,839,093)	10,000	21,969
Cincinnati Life Insurance Company	5,194,508,071	4,780,819,932	3,000,000	1,000,000	409,688,139	5,119,078,296	122,052,556
Citizens Security Life Insurance Company	45,558,807	17,171,879	2,500,000	9,278,805	16,608,123		217,787
Clear Spring Life and Annuity Company	15,504,845,386	14,343,310,595	3,235,290	874,014,710	284,284,791	1,233,648	227,735
Colonial Life & Accident Insurance Company	3,807,197,561	3,325,289,446	15,076,209	72,369,298	394,462,609	195,980,822	56,022,038
Colonial Penn Life Insurance Company	941,389,688	842,275,293	2,500,000	436,077,065	(339,462,670)	21,349,712	3,674,843
Columbian Life Insurance Company Columbian Mutual Life Insurance Company	328,096,458 1,422,756,553	318,524,017 1,393,557,618	2,512,125	91,518,940	(84,458,624) 29,198,934	25,418,324 373,273	8,877,154 4,825,580
Columbia Life Insurance Company	4,583,656,125	4,174,064,520	10,000,000	506,778,653	(107,187,048)	254,678,076	25,202,002
Combined Insurance Company of America	2,534,406,235	2,284,800,310	28,338,567	230,729,050	(9,461,692)	123,975,978	13,799,040
Commercial Travelers Life Insurance Company	8,508,978	694,795	2,750,000	14,550,909	(9,486,726)	200,000	163,058
Commonwealth Annuity and Life Insurance Co	77,374,758,706	73,060,786,754	2,526,000	3,965,011,004	346,434,948	23,325,700	13,021,141
Companion Life Insurance Company	712,030,840	265,516,891	2,500,001	94,243,783	349,770,165	13,418,048	9,404,301
Connecticut General Life Insurance Company Continental American Insurance Company	21,502,837,901 1,336,740,309	13,650,210,878 938,954,816	29,891,610 2,800,000	2,792,126,021 582,437,395	5,030,609,392 (187,451,902)	121,474,023 21,506,251	37,357,255 52,353,021
Continental General Insurance Company	4,735,603,096	4,168,602,975	4,196,559	211,230,199	351,573,363	24,327,609	581,672
Continental Life Ins Co of Brentwood, TN	708,258,492	283,139,296	2,504,150	321,194,031	101,421,015	3,042,000	140,049
Corporate Solutions Life Reinsurance Company	21,662,093,685	20,232,577,699	3,269,000	820,584,351	605,662,635		30,034
Country Investors Life Assurance Company	338,116,442	108,687,975	3,000,000	27,000,000	199,428,467	15,938,229	2,945,632
Country Life Insurance Company	10,103,082,098	8,451,061,312	4,500,000	22,702,662	1,624,818,125	1,291,133,855	89,256,060
CSI Life Insurance Company	24,084,063	5,056,663	3,000,000	3,607,403	12,419,996	5,188	141,186
Dearborn Life Insurance Company	1,224,578,895	757,384,923	5,004,000	327,794,721	134,395,251	223,380,330	145,174,848
Delaware American Life Insurance Company Delaware Life and Annuity Company	110,362,091 142,491,645	47,889,085 126,462,344	2,500,000 3,000,000	35,971,736 20,000,000	24,001,270 (6,970,699)	708,000	5,419,756
Delaware Life Insurance Company	46,090,864,755	43,528,616,318	6,437,000	1,590,920,461	964,890,976	24,851,301	18,534,662
Direct General Life Insurance Company	19,994,531	14,770,565	2,500,000	6,406,674	(3,682,708)		1,402,981
ELCO Mutual Life and Annuity	1,036,749,540	953,794,523			82,955,017	7,359,345	256,207
Elips Life Insurance Company	66,091,278	14,328,396	2,500,000	79,516,805	(30,253,923)	50,000	23,949
Employers Reassurance Corporation Empower Annuity Insurance Company	29,928,979,152 92,005,792,594	26,763,450,882 91,068,627,605	2,550,000 2,500,000	20,484,784,761 943,498,537	(17,321,806,489) (8,833,548)		50,002,886
Empower Annuity Insurance Company of America	72,153,032,779	68,309,756,989	19,599,243	4,643,237,002	(819,560,455)	734,795,591	49,781,398
Encova Life Insurance Company	565,182,190	506,581,537	1,200,000	24,533,309	32,867,344	38,200,212	7,759,777
Entrada Life Insurance Company	8,914,891	707,034	2,500,000	4,948,711	759,146		1,507
EPIC Life Insurance Company Equitable Financial Life and Annuity Company	23,350,477 560,241,524	5,840,018 414,980,133	2,000,000 2,500,000	11,000,000 181,346,501	4,510,458 (38,585,110)	7,729,551	635,852 2,049,948
Equitable Financial Life Insurance Company	226,696,312,821	224,996,976,690	2,500,000	1,650,166,591	46,669,540	1,354,332,788	408,258,559
Equitable Filinancial Life Ins Co of America	32,491,079,858	28,082,588,633	2,500,000	1,884,648,867	2,521,342,358	544,325,024	145,021,194
EquiTrust Life Insurance Company	27,192,992,565	24,774,619,564	3,000,000	784,666,772	1,630,706,228	25,530,852	1,560,272
Everence Insurance Company Everlake Assurance Company	21,588,577 120,735,440	6,326,351 71,090,596	5,000,000 3,000,000	11,452,829 46,313,167	(1,190,605) 331,677	 354,120,563	 95,209,189
Everlake Life Insurance Company	25,776,513,527	23,938,745,362	5,402,600	1,483,216,936	349,148,629	163,388,885	310,183,887
Everly Life Insurance Company Everly Life Insurance Company	448,080,826	382,215,458	2,701,303	59,311,727	349,148,629	15,055,502	1,359,339
Family Heritage Life Insurance Co of America	1,893,377,625	1,733,440,768	2,556,000	77,647,000	79,733,857	9,810,000	544,840
Family Life Insurance Company	136,389,675	106,004,662	5,000,000	15,872,207	9,512,806	10,276,023	1,737,734
Family Service Life Insurance Company	226,932,890	190,443,853	2,500,000	3,500,000	30,489,037	405,750	71,713

Table 13 - Life Insurance Companies, Fraternal Beneficiary Societies - Assets, Liabilities and in Force - 2023

		Total		Doid in			Total
		Total Liabilities		Paid in And	Unassigned	lowa	Total Gross
	Admitted	Except Capital	Capital	Contributed	Funds	Direct	in Force
Name of Company	Assets	and Surplus	Stock	Surplus	Dec. 31, 2023	in Force	(000)
Non-lowa Life Companies							
Farmers Life Insurance Company	306,792,604	286,877,046	1,021,500	21,478,500	(2,584,442)		
Farmers New World Life Insurance Company	2,299,310,053	1,771,951,778	6,599,833	3,199,470	517,558,972	1,080,681	276,761,795
Federal Life Insurance Company	319,335,507	263,716,696	2,500,000	48,050,000	5,068,811 643.021.142	1,325,715	1,307,958
Federated Life Insurance Company Fidelity Investments Life Insurance Company	2,717,568,408 41,294,687,594	2,066,547,267 40,279,754,342	4,000,000 3,000,000	4,000,000 67,474,768	944,458,484	750,474,927 25,200,000	35,099,520 8,266,555
Fidelity Life Assoc, A Legal Reserve Life	421,445,826	327,096,535	2,500,000	550,000	91,299,291	281,190,345	40,967,197
Fidelity Security Life Insurance Company	989,148,471	641,184,931	5,500,000	2,499,421	339,964,117	140,251,722	31,056,643
First Allmerica Financial Life Ins Company	15,651,384,012	15,516,011,708	5,000,010	349,062,043	(218,689,749)	13,188,197	36,697,613
First Penn-Pacific Life Insurance Company Forethought Life Insurance Company	1,049,541,104 57,338,427,615	946,631,768 54,487,530,176	2,500,000 2,500,000	12,916,120 1,877,873,348	87,493,216 970,524,091	229,603,909 58,168,782	22,150,454 3,730,477
Porethought Life insurance Company	57,336,427,615	54,467,550,176	2,500,000	1,011,013,340	970,524,091	50,100,702	3,730,477
Fortitude Life Insurance & Annuity Company	32,594,620,649	31,844,218,379	2,500,000	640,628,251	107,274,019	1,055,782	292,756
Fortitude U.S. Reinsurance Company	10,257,939	423,732	2,500,000	6,210,002	1,124,205	60,692,733	1,046,697
Freedom Life Insurance Company of America Funeral Directors Life Insurance Company	634,139,832 2,111,374,495	222,839,097 1,937,646,758	1,761,816 2,500,000	43,139,966 3,031,000	366,398,953 168,196,737	92,309,461 6,272,175	11,160,856
Gainbridge Life Insurance Company	177,442,663	117,401,502	3,000,000	49,700,000	7,341,161	6,272,175	1,434,388
	6F 006 303	42 402 590	2 500 000	05 207 244	(4.472.620)	E 704 000	904 599
Garden State Life Insurance Company General Re Life Corporation	65,906,302 5,327,655,114	42,492,589 3,996,366,379	2,500,000 108,750,000	25,387,341 1,086,429,507	(4,473,628) 136,109,228	5,724,803	891,582 418,679,965
Genworth Insurance Company	11,550,387	1,171,943	3,000,000	34,890,337	(27,511,893)		
Genworth Life and Annuity Insurance Company	17,133,904,904	16,238,877,445	25,651,000	1,456,618,456	(587,241,997)	3,643,817,614	387,326,300
Genworth Life Insurance Company	40,924,976,197	37,565,805,131	4,861,258	3,978,715,795	(624,405,987)	892,617,035	105,488,416
Gerber Life Insurance Company	5,945,569,387	5,296,867,598	148,500,000	224,321,134	275,880,655	554,032,984	65,221,824
Globe Life and Accident Insurance Company	5,551,711,186	5,144,364,433	6,027,899	242,637,144	158,681,710	650,474,474	91,114,082
Government Personnel Mutual Life Ins Company	773,649,914	692,464,764			81,185,150	125,845,265	10,263,641
GPM Health and Life Insurance Company Grange Life Insurance Company	133,271,390 481,957,819	109,183,516 455,567,390	2,505,000 1,893,750	15,095,987 40,202,189	6,486,888 (15,705,509)	94,048 50,306,832	213,362 20,950,562
Stange Life incurance company	101,007,010	100,001,000	1,000,100	10,202, 100	(10,100,000)	00,000,002	20,000,002
Great Southern Life Insurance Company	167,163,409	139,777,558	2,500,000	100,716,354	(75,830,503)	26,531,624	5,373,517
Guarantee Trust Life Insurance Company	874,760,504	682,385,150	2 500 000		192,375,354	12,968,548 355,711,820	1,554,579
Guardian Insurance & Annuity Company Inc Guardian Life Insurance Company of America	11,793,122,708 80,266,182,988	11,309,572,105 71,193,824,441	2,500,000	861,500,000	(380,449,396) 9,072,358,547	4,563,406,727	99,947,496 775,928,739
Gulf Guaranty Life Insurance Company	27,497,387	10,324,115	1,813,812	1,921,623	13,437,838		156,766
Hartford Life and Accident Insurance Co	13,059,066,477	10,310,588,534	2,500,000	476,390,511	2,269,587,432	7,878,454,805	1,300,848,309
HCC Life Insurance Company	1,670,694,519	876,928,057	2,500,000	317,289,323	473,977,139	60,000	91,378
Health Net Life Insurance Company	560,359,889	170,732,356	2,500,000	402,543,459	(15,415,926)		74,023
Heartland National Life Insurance Company	15,970,230	9,438,554	1,500,000	12,273,909	(7,242,233)	11,500	5,526
Heritage Life Insurance Company	8,282,234,521	7,396,632,416	2,500,000	999,724,231	(116,622,127)		3,169,167
HM Life Insurance Company	848,217,622	355,520,601	3,000,000	174,337,875	315,359,146		4,415
Horace Mann Life Insurance Company	8,969,861,766	8,511,091,233	2,500,000	143,703,683	312,566,849	301,408,939	21,144,580
Humana Insurance Company of Kentucky IA American Life Insurance Company	345,423,174 316,018,297	168,779,817 156,209,155	2,000,000 11,640,370	161,000,020 230,225,906	13,643,336	3,306,526	23,304,079 2,139,053
Ibexis Life & Annuity Insurance Company	684,455,505	596,140,971	5,320,000	117,943,170	(82,057,134) (34,948,633)	102,175	366,332
IdeaLife Insurance Company	23,005,209	3,796,565	2,500,000	4,900,000	11,808,644	381,589	49,698
Illinois Mutual Life Insurance Company	1,566,750,858	1,269,771,340	2,500,000		296,979,518	345,870,773	9,253,881
Independence Life and Annuity Company	3,278,775,945	3,068,168,227	2,500,350	407,719,681	(199,612,313)	1,489,278	4,637,166
Independent Life Insurance Company	958,917,811	860,217,966	2,500,000	121,648,583	(25,448,738)		
Individual Assurance Co Life Health & Acc	17,938,905	8,879,563	2,500,000	4,639,217	1,920,198	5,797,447	1,328,631
Industrial Alliance Ins & Fin Services Inc.	332,508,686	312,689,422		47,000,000	(27,180,736)	717,798	8,256,030
Integrity Life Insurance Company	9,057,180,212	7,729,686,029	3,000,000	908,163,872	416,330,311	15,384,562	264,982
Investors Heritage Life Insurance Company	2,480,956,139	2,296,477,408	2,500,000	188,500,000	(6,521,269)	214,892	925,580
Investors Life Ins Company of North America Jackson National Life Insurance Company	453,978,909 269,577,110,900	419,858,269 264,924,489,253	2,550,000 13,800,000	4,650,000 4,631,054,966	26,920,640 7,766,681	32,849,234 881,584,999	1,183,970 90,709,505
Jefferson National Life Insurance Company	10,934,473,143	10,792,605,253	5,009,112	42,165,143	94,693,635	6,315,171	862,903
John Alden Life Insurance Company	257,867,020	194,736,038	2,600,000	16,387,737	44,143,245	708,669	679,626
John Hancock Life & Health Insurance Company	18,101,848,440	16,565,870,571	10,955,800	623,139,692	901,882,377	60,657	1,127,374
John Hancock Life Insurance Company (U.S.A.)	253,098,853,765	241,683,580,545	4,828,940	3,218,827,821	8,191,616,459	6,390,546,984	640,600,403
Kansas City Life Insurance Company	3,250,491,032	2,972,866,190	23,120,850	41,025,001	213,478,989	661,510,435	30,943,935

Table 13 - Life Insurance Companies, Fraternal Beneficiary Societies - Assets, Liabilities and in Force - 2023

Name of Company	Admitted Assets	Total Liabilities Except Capital and Surplus	Capital Stock	Paid in And Contributed Surplus	Unassigned Funds Dec. 31, 2023	lowa Direct in Force	Total Gross in Force (000)
Non Java Life Companies				·			
Non-lowa Life Companies							
Lafayette Life Insurance Company	7,026,894,551	6,571,641,014	2,500,000	325,072,668	127,680,869	176,163,002	29,196,184
Liberty Bankers Life Insurance Company Liberty National Life Insurance Company	2,683,229,471 9,298,499,564	2,349,192,398 8,614,675,322	2,500,000 42,390,708	276,157,624 249,629,174	55,379,449 391,804,360	14,647,551 173,388,040	2,269,097 78,336,234
Life Insurance Company of North America	9,394,380,027	7,534,720,363	2,500,000	177,969,241	1,679,190,423	6,326,009,177	768,819,715
Life Insurance Company of the Southwest	32,742,547,599	30,433,770,655	3,000,000	584,496,410	1,721,280,534	530,927,507	273,237,269
Life of the South Insurance Company	161,447,373	115,922,642	2,500,000	6,416,846	36,607,886		4,840,163
LifeCare Assurance Company LifeSecure Insurance Company	81,671,632 695,034,053	58,536,879 633,194,690	2,500,000 2,500,017	8,330,010 123,330,235	12,304,740 (63,990,889)	 633,682	316,596
LifeShield National Insurance Co.	68,576,149	50,188,543	2,500,017	1,000,504	14,887,102	774,627	380,615
Lincoln Benefit Life Company	11,725,167,817	11,437,501,360	2,500,000	320,738,647	(35,572,190)	922,761,423	232,444,281
Lincoln Heritage Life Insurance Company	1,247,863,718	1,132,303,477	2,500,000	49,712,784	63,347,457	13,930,393	11,132,981
Lincoln Life & Annuity Company of New York	16,320,906,379	15,288,297,043	2,640,000	1,136,765,879	(106,796,543)	33,823,575	66,759,002
Lincoln National Life Insurance Company Lombard International Life Assurance Company	277,076,645,697 9,782,994,876	269,247,130,283 9,758,189,038	25,000,000 2,774,999	4,627,333,069 48,429,348	3,177,182,345 (26,398,509)	17,089,877,431 2,070,000	2,091,220,798 15,691,634
Loyal American Life Insurance Company	438,276,441	290,356,822	5,400,000	100,252,691	42,266,928	1,117,294	295,589
Lumico Life Insurance Company	136,145,666	57,922,235	2,500,000	113,337,361	(37,613,930)	53,154,123	7,528,664
Madison National Life Insurance Company, Inc	228,578,946	138,562,539	3,600,000	82,552,435	3,863,972	2,127,217,574	18,768,923
Manhattan Life Insurance Company Manhattan National Life Insurance Company	543,814,516 132,078,054	464,837,296 115,268,064	6,683,248 2,500,000	13,422,338 132,467,887	58,871,634 (118,157,897)	2,488,560 10,556,129	1,183,237 764,441
ManhattanLife Insurance and Annuity Company	920,961,546	662,453,854	2,700,000	39,436,734	216,370,958	15,388,100	2,603,093
ManhattanLife of America Insurance Company	8,653,071	45,510	2,500,000	6,260,000	(152,439)		
Massachusetts Mutual Life Insurance Company	324,866,096,978	295,989,435,985			28,876,660,992	4,774,774,218	958,638,099
MassMutual Ascend Life Insurance Company	46,988,763,810	43,937,813,207	1,507,500	815,178,800	2,234,264,303	16,123,348	4,086,924
MedAmerica Insurance Company MedMutual Life Insurance Company	1,204,546,320 60,545,647	1,171,841,893 15,715,409	9,764,892 1,600,000	526,945,851 61,633,368	(504,006,316) (18,403,130)		26,308,426
Merit Life Insurance Co.	39,390,798	26,018,699	2,500,000	42,038,508	(31,166,409)	739,375	91,259
Metropolitan Life Insurance Company	344,217,124,944	332,624,216,794	4,944,667	5,795,906,116	5,792,057,367	23,578,354,934	4,937,479,950
Metropolitan Tower Life Insurance Company	54,447,978,450	51,986,668,835	2,500,000	1,194,435,880	1,264,373,735	3,820,414,589	81,289,169
Mid-West National Life Ins Co of Tennessee Midwestern United Life Insurance Company	24,096,514 247,817,997	10,251,497 83,072,610	2,500,000 2,500,000	27,391,580 9,393,754	(16,046,563) 152,851,632	707,236 154,077	761,672 198,022
Minnesota Life Insurance Company	62,244,453,654	58,968,493,632	5,000,000	566,540,267	2,704,419,755	11,426,012,309	1,266,377,822
MML Bay State Life Insurance Company	5,109,592,566	4,876,868,667	2,500,200	143,736,914	86,486,785	56,643,867	10,335,354
Monitor Life Insurance Company of New York	18,446,372	887,039	3,391,250	6,668,750	7,499,333	5,000	120,814
MONY Life Insurance Company Munich American Reassurance Company	6,180,357,103 10,336,350,332	5,825,196,737 9,623,373,595	2,500,000 6,000,000	325,988,168 1,933,776,747	26,672,199 (1,226,800,010)	102,131,843	13,104,560 1,863,229,421
, ,							1,003,229,421
Munich Re US Life Corporation Mutual of America Life Insurance Company	9,415,907 24,074,666,456	927,752 23,551,869,511	2,500,000	7,612,663	(1,624,508) 522,796,945	 4,768,861	833,026
Mutual of Omaha Insurance Company	10,978,762,986	6,994,722,652			3,984,040,334	4,700,001	633,026
Nassau Life and Annuity Company	3,943,934,253	3,768,114,864	2,500,000	320,985,523	(147,666,133)	14,086,271	2,881,702
Nassau Life Insurance Company	14,250,698,237	13,932,271,295	10,000,000	634,332,814	(325,905,872)	175,571,316	32,780,583
Nassau Life Insurance Company of Kansas	66,078,058	56,611,666	2,502,600	73,436,000	(66,472,208)	957,411	150,874
National Benefit Life Insurance Company	750,343,897	591,315,614	2,500,000	61,239,630	95,288,653	21,348,540	57,903,357
National Farmers Union Life Ins Company	146,817,213	116,484,461	2,750,000	15,494,430	12,088,322	5,993,879	335,374
National Foundation Life Insurance Company National Guardian Life Insurance Company	99,520,614 4,930,642,514	37,674,871 4,436,993,461	2,600,000	30,121,573	29,124,170 493,649,053	524,538 168,722,398	1,012,376 8,136,085
National Health Insurance Company	204,112,904	110,913,996	2,500,963	79,853,561	10,844,384	6,190,000	813,420
National Life Insurance Company	11,789,899,842	8,731,221,862	2,500,000	511,616,224	2,544,561,757	110,241,668	65,073,493
National Security Life and Appuilty Company	130,436,287	122,974,973	2,500,000	500,000	4,461,314		191,844
National Security Life and Annuity Company National Teachers Associates Life Ins Co	405,438,018 693,409,041	362,092,051 635,011,751	2,500,000 2,500,000	33,271,590 41,486,690	7,574,377 14,410,600	305,000	22,041 507,999
National Western Life Insurance Company	9,803,486,050	8,138,463,272	2,500,000	41,563,401	1,620,959,373	24,840,649	12,512,930
Nationwide Life and Annuity Insurance Co	56,192,954,170	52,961,147,275	2,640,000	4,758,996,556	(1,529,829,661)	1,718,407,552	267,086,482
	477 400 000 004	405 057 000 004	3,814,779	2,443,489,815	8,785,885,793	0.000.404.004	440 202 402
Nationwide Life Insurance Company New England Life Insurance Company	177,190,258,691 8,069,864,085	165,957,068,304 7,929,262,846	2,500,000	2,000,000	136,101,239	3,683,134,684 237,267,375	148,303,402 25,730,812

Table 13 - Life Insurance Companies, Fraternal Beneficiary Societies - Assets, Liabilities and in Force - 2023

Name of Company		1	т	-		-		
Northwestern Long Term Care Insuranze Company Online Series Compan	Name of Company		Liabilities Except Capital		And Contributed	Funds	Direct	Gross in Force
Nothweshen Lung Term Care Insurance Company 368,266,5653 258,565,576 259,000 2,500,000 2,500,000 2,000,000 2,247,75,676 34,500,000 34,500,000 2,247,75,676 34,500,000 34,500,000 2,247,75,676 34,500,000 34,500,000 34,500,000 32,375,676 34,500,000 34,500,000 32,375,676 34,500,000 34,500,000 32,375,676 34,500,000 34,500,000 32,375,676 34,500,000 32,375,676 34,500,000 32,375,676 34,500,000 32,375,676 34,500,000 32,375,676 34,500,000 32,375,676 34,500,000 32,375,676 34,500,000 32,375,676 34,500,000 32,375,676 34,500,000 32,375,676 34,500,000 32,375,676 34,500,000 32,375,676 34,500,000 32,375,676 34,500,000 34,500	Non-lowa Life Companies							
Nothweshen Lung Term Care Insurance Company 368,266,5653 258,565,576 259,000 2,500,000 2,500,000 2,000,000 2,247,75,676 34,500,000 34,500,000 2,247,75,676 34,500,000 34,500,000 2,247,75,676 34,500,000 34,500,000 34,500,000 32,375,676 34,500,000 34,500,000 32,375,676 34,500,000 34,500,000 32,375,676 34,500,000 34,500,000 32,375,676 34,500,000 32,375,676 34,500,000 32,375,676 34,500,000 32,375,676 34,500,000 32,375,676 34,500,000 32,375,676 34,500,000 32,375,676 34,500,000 32,375,676 34,500,000 32,375,676 34,500,000 32,375,676 34,500,000 32,375,676 34,500,000 32,375,676 34,500,000 32,375,676 34,500,000 34,500	New York Life Insurance Company	231 901 616 769	206 607 540 338			25 204 076 431	9 944 819 901	1 495 627 425
October Decidered Life Food Path Carelletins 374,85579 271,277,004 2,500,000 2,011,600 22,145,000 22,000,000 2,011,600 22,145,000 2,02,000 2,011,600 2,011,600 2,015,000	, ,							
Decisional Life Inst Cord Numb Confidence \$177.486.373 \$271.577.604 \$2.500.000 \$2.03.11.860 \$2.14.50.00 \$2.00.22.20.077 \$0.250.004 \$0.250.004 \$1.800 \$1.	<u> </u>	358,828,605,531	328,518,368,719			30,310,236,812	38,308,837,185	2,317,068,583
Committee Life and Annualy Company	· ·		80,652,979	2,500,000	348,500,000	(42,696,110)	224,378,161	34,557,667
Cline State Lie Insurance Company 374 985-5020 335.749-368 2.500,000 50.021.254 15.284.700 7.081.418 2.068,864.00 60.000 5.000.000 5.000.000 7.081.700 60.000.000 7.000.000 6.000.000 7.000.000 6.000.000 7.000.000 6.000.00	Occidental Life Ins Co of North Carolina	317,485,373	271,527,604	2,500,000	20,311,966	23,145,803	210,282,087	6,250,024
04 American Insurance Company 9,562,788,944 300,747,086 4,000,000 5,000,000 17,887,388 28,002,731 1,428,084 00 United Usin Insurance Company 9,562,346 48,759,045 2,500,000 3,344,461 9,0538,342 - 575,78 1	Oceanview Life and Annuity Company	8,385,634,363	7,763,878,407	2,792,306	556,259,064	62,704,586	10,000	11,852
OR Requisit Life Insurance Company 96.6802.348 44.706.847 2.00.000 28.374.459 2.1037.046 9.322.540 888.882 7575.718 7575.71								
Description 18.6.758.070 14.788.8677 2.200.000 3.944.461 9.0.586,342 575.718								
Oranta Supplemental Insurance Company (19, 27, 335, 728 (1994) (1							9,823,549	*
Oranta Supplemental Insurance Company (19, 27, 335, 728 (1994) (1	• •							
Ochstmins Reinsurance Company Ochst Insurance Off No. Inc. 552/83.799 0.05rd Life Insurance Company 0.06rd Life Insurance Company 0.082.094.255 0.2898.680.381 0.2898.080 0.2898	. ,					, , ,		
Octum Insurance of Oho, Inc. Octobal Tile Insurance Company 30.02.004.255 2.839,680,303 1.2,000,000 Octobal Tile Insurance Company 916.975,281 766,207.534 1.280,686.521 9.60,207.534 1.280,686.521 9.60,207.534 1.280,686.521 9.60,207.534 1.280,686.521 9.60,207.534 1.280,686.521 9.60,207.534 1.280,686.521 9.60,207.534 1.280,686.521 9.60,207.534 1.280,686.521 9.20,000.00 1.24,21,007 1.29,208.000 1.24,21,007 1.29,208.000 1.24,21,007 1.29,208.000 1.24,21,007 1.29,208.000 1.24,21,007 1.29,208.000 1.24,21,007 1.29,208.000 1.24,21,007 1.29,208.000 1.24,21,007 1.29,208.000 1.24,21,007 1.29,208.000 1.24,21,007 1.29,208.000 1.24,21,007 1.29,208.000 1.24,21,007 1.29,208.000 1.24,21,007 1.29,208.000 1.29,21,007 1.29,21,008 1.29,21,00						, , , , ,		
Ozdro Life Insurance Company Ozdro Life Insurance Company P16,975,281 Ozark National Life Insurance Company P17,085,086,080 P26,975,087 P26,983,097 P26,983,097 P26,983,097 P26,983,097 P26,983,097 P26,983,097 P26,983,097 P27,083,098 P27,097,097 P27,098,098 P28,998,098 P28,							154 720	
Peofice Life Annuance Company Peofice Life Se Annuance Company 2, 249, 377 2, 243, 373 2, 2500,000 Peofice Life Se Annuance Company Peofice Annuance Company Peofice Life Se Annuance Company Peofice	•						*	-
Peofice Life Annuance Company Peofice Life Se Annuance Company 2, 249, 377 2, 243, 373 2, 2500,000 Peofice Life Se Annuance Company Peofice Annuance Company Peofice Life Se Annuance Company Peofice	Ozark National Life Insurance Company	016 075 281	766 207 534	8 025 000	10 020 266	122 813 481	800 215 614	5 536 490
Pacific Life Insurance Company 10,433,688,800 9,494 106,158 2,200,000 13,300,048 3,3777,565 4,037,178 Park-Park Company 192,254,443,144 3,000,000 2,253,788,161 1,385,051 2,217,425 2,243,973 2,260,000 19,337,413 2,26,280,385 3,38,262,414 5,224,42,534 2,243,973 2,243,973 2,243,973 2,250,000 19,337,413 2,26,280,385 3,38,262,414 5,224,42,534 2,243,973 2,243,973 2,250,000 2,337,73,500 2,250,000 2,337,413 2,250,200,300 2,327,73,505 1,27,514 2,250,000 2,327,73,505 1,27,514 2,250,000 2,327,73,505 1,27,514 2,250,000 2,327,73,505 1,27,514 2,250,000 2,327,73,505 1,27,514 2,250,000 2,327,73,505 1,27,514 2,250,000 2,327,73,505 1,27,514 2,250,000 2,327,73,505 1,27,514 2,250,000 2,327,73,505 1,27,514 2,250,000 2,327,73,505 1,27,514 2,250,000 2,250,0								
Pan-American Assurance Company 3,860,009,670 3,121,682,841 5,000,000 19,337,413 (1,088,008) 1,385,051 2,917,425	. ,							
Pan-American Life Insurance Company Park Nemican Life Insurance Company Park Cedeminal Assurance Company PartnerRe Life Reinsurance Company 11,870.81,444 15,711.93,277 12,000.000 103,815,878 102,2810.000 103,815,878 102,2810.000 103,815,878 102,2810.000 103,815,878 103,813,810.000 103,815,878 103,813,810.000 103,815,878 103,813,810.000 103,815,878 103,813,810.000 103,815,878 103,813,810.000 103,815,878 103,810.000 103,815,878 103,813,810.000 103,815,878 103,813,810.000 103,815,878 103,813,810.000 103,815,878 103,813,810.000 103,815,878 103,813,810.000 103,815,878 103,813,810.000 103,815,813 103,813,810.000 103,815,813 103,813,810.000 103,815,813 1							3,338,929,414	
Park Nerne Life Insurance Company 17,283,988 129,951,075 2,500,000 39,941,332 39,941,342 39,941,332 39,941,342 39,941,342 39,941,332 39,941,342	Pan-American Assurance Company	22,993,377	2,243,973	2,500,000	19,337,413	(1,088,008)	1,385,051	2,917,425
Parker Cartennial Assurance Company Parker ELIFe insurance Company Paul Revere Life Insurance Company Paul Revere Life Insurance Company 1.687,081.444 1.571,193,927 1.687,081.444 1.571,193,927 1.687,081.444 1.571,193,927 1.687,081.444 1.571,193,927 1.500,0000 1.0000 1.0000 1.0000 1.0000 1.0000 1.00000 1.00000 1.00000 1.00000 1.00000 1.000000 1.000000 1.000000 1.000000 1.000000 1.0000000 1.0000000 1.0000000 1.0000000 1.0000000 1.0000000 1.0000000 1.0000000 1.0000000 1.0000000 1.0000000 1.0000000 1.00000000	Pan-American Life Insurance Company	3,560,009,570	3,121,628,241	5,000,000	31,613,280	401,768,049	249,840,041	20,120,633
Patrier Life Reinsurance Company 616,053,746 400,076,820 400,076,820 9,800,000 103,815,878 102,361,048 7,077,816 1,463,621 1,463,621 1,571,193,927 22,000,000 599,661,895 297,589,834 519,465,449 58,493,909 123,103,272,860 11,451,076,321 2,500,000 599,661,895 297,589,834 519,465,449 58,493,909 104,810,116,116,116,116,116,116,116,116,116,1	Park Avenue Life Insurance Company	177,263,948	129,951,075	2,500,000	98,941,332	(54,128,458)		127,514
Paul Revere Life Insurance Company								
Pekih Life Insurance Company						, , ,	7.077.040	1 1
Penn Insurance Company	Paul Revere Life Insurance Company	616,053,746	400,076,820	9,800,000	103,815,878	102,361,048	7,077,816	1,463,621
Penn Mutual Life Insurance Company 30,729,463,129 27,864,802,902 2,864,542,227 1,936,250,517 239,048,230 19,770	Pekin Life Insurance Company	1,687,081,444	1,571,193,927	22,000,000	900,000	92,987,517	2,361,059,911	21,632,895
Philadelphia American Life Insurance Company Phil Variable Insurance Company 3,898,099,284 4,032,886,752 2,500,000 283,332,940 (420,620,408) 359,378,914 33,255,332 Physicians Life Insurance Company 1,738,861,133 1,549,713,723 1,529,13,679 Physicians Mutual Insurance Company 2,829,718,679 Physicians Mutual Insurance Company 2,829,718,679 Piloseer Mutual Life Insurance Company 31,979,910 1,915,000 1,000,000 1,000,000 1,000,000 1,000,000	Penn Insurance and Annuity Company	12,310,827,850		2,500,000	559,661,695	297,589,834	519,465,449	58,493,909
PHL Variable Insurance Company 3,898,099,284 4,032,886,752 2,500,000 283,332,940 (420,620,408) 359,378,914 33,255,332 Physicians Life Insurance Company 1,738,836,113 1,549,713,723 2,505,000 102,487,905 1,220,234,674	. ,							1 1
Physicians Life Insurance Company							·	-
Physicians Mutual Insurance Company 2,829,718,679 1,609,484,005 28,172,920 3,000,000 7,000,000 46,537,136 31,954,841 1,38,099 1,0816,081 2,314,034,773 1,532,813,261 2,500,000 495,216,498 283,505,014 6,111,473,224 777,790,656 777,790,790,790,990,990,990,990,990,990,	PhL variable insurance company	3,090,099,204	4,032,000,732	2,500,000	263,332,940	(420,620,406)	359,376,914	33,235,332
Planear Mutual Life Insurance Company 84,710,056 28,172,920 3,000,000 7,000,000 46,537,136 31,954,841 1,388,093 Plateau Insurance Company 31,979,910 10,815,081 2,500,000 1,000,000 17,664,829 74,415,000 2,005,184 777,790,656 777,790,				2,505,000			61,801,852	3,825,534
Pateau Insurance Company								
Primerica Life Insurance Company 2,314,034,773 1,532,813,261 2,500,000 495,216,498 283,505,014 6,111,473,224 777,790,666 Professional Insurance Company Protective Life and Annuity Ins Co 5,405,543,868 4,845,898,280 2,502,000 529,568,862 27,574,726 570,000 26,822,600 Protective Life Insurance Company Provident American Life & Health Ins Company Provident Life And Accident Ins Company Provident Life And Accident Insurance Company Provident Life and Casualty Insurance Co 875,917,484 Provident Life and Casualty Insurance Co 875,917,484 Pruco Life Insurance Company Provident Life Insurance Company of America Provident Life Insurance Company of America Provident Life Insurance Company of America Provident Life Insurance Company Provident Life Insurance Co								
Protective Life and Annuity ins Co Protective Life and Annuity ins Co Protective Life Insurance Company Reliance Standard Life Insurance Company Reliance Standard Life Insurance Company Reliance Standard Life Insurance Company Resource Life End Annuity Insurance Company Resource Company Resource Life End Annuity Insurance Company Resource Company Resource Life End Annuity Insurance Company Resource Company Reso								1 1
Protective Life and Annuity ins Co Protective Life and Annuity ins Co Protective Life Insurance Company Reliance Standard Life Insurance Company Reliance Standard Life Insurance Company Reliance Standard Life Insurance Company Resource Life End Annuity Insurance Company Resource Company Resource Life End Annuity Insurance Company Resource Company Resource Life End Annuity Insurance Company Resource Company Reso								
Protective Life Insurance Company Provident American Life & Health Ins Company Provident American Life & Health Ins Company Provident Life And Accident Ins Company 18,576,182 18,576,183 18,576,182 18,576,183 1							· ·	· ·
Provident American Life & Health Ins Company 18,576,182 857,490 2,500,000 14,100,116 1,118,576 44,000 4,171	•						·	1 1
Provident Life And Accident Ins Company 5,952,114,935 5,290,811,120 43,501,205 600,208,526 17,594,084 133,994,642 21,193,256 Provident Life and Casualty Insurance Co 875,917,484 699,523,427 1,800,000 71,600,000 102,994,056 144,380 Pruce Life Insurance Company 167,303,435,192 162,142,855,914 2,500,000 4,200,289,695 957,789,583 7,324,363,291 1,008,785,113 Prudential Insurance Company of America 299,674,182,384 283,588,808,737 2,500,000 7,432,925,688 8,649,947,958 17,584,439,498 3,376,061,574 Puritan Life Insurance Company of America 391,818,903 334,288,668 2,500,000 63,423,339 (6,393,104) 4,691,250 241,057 Reliance Standard Life Insurance Company 50,218,030 33,941,572 4,000,000 17,500,000 (5,223,542) 850,929 5,430,609 ReliaStar Life Insurance Company 23,245,454,583 20,755,329,155 56,003,113 302,876,387 2,131,245,928 5,282,156,064 294,206,220 ReliaStar Life Insurance Company 13,124,011,859	· ·							
Pruco Life Insurance Company 167,303,435,192 162,142,855,914 2,500,000 4,200,289,695 957,789,583 7,324,363,291 1,008,785,113 Prudential Insurance Company of America 299,674,182,384 283,588,808,737 2,500,000 7,432,925,688 8,649,947,958 17,584,439,498 3,376,061,574 Puritan Life Insurance Company of America 391,818,903 334,288,668 2,500,000 63,423,339 (8,393,104) 4,691,250 241,057 Reliable Life Insurance Company 50,218,030 33,941,572 4,000,000 17,500,000 (5,223,542) 850,929 5,430,609 Reliance Standard Life Insurance Company 23,245,454,583 20,755,329,155 56,003,113 302,876,387 2,131,245,928 5,282,156,064 294,206,220 ReliaStar Life Insurance Company 13,124,011,859 11,677,485,340 2,600,000 7,619,650 1,436,306,870 6,741,725,332 575,518,836 Renaissance Life & Health Ins Co of America 97,266,265 42,474,195 3,000,000 23,376,765 28,415,305 13,946,469 3,468,433 Resource Life Insurance Company 6,150,610	Provident Life And Accident Ins Company	5,952,114,935	5,290,811,120	43,501,205	600,208,526	17,594,084	133,994,642	21,193,256
Pruco Life Insurance Company 167,303,435,192 162,142,855,914 2,500,000 4,200,289,695 957,789,583 7,324,363,291 1,008,785,113 Prudential Insurance Company of America 299,674,182,384 283,588,808,737 2,500,000 7,432,925,688 8,649,947,958 17,584,439,498 3,376,061,574 Puritan Life Insurance Company of America 391,818,903 334,288,668 2,500,000 63,423,339 (8,393,104) 4,691,250 241,057 Reliable Life Insurance Company 50,218,030 33,941,572 4,000,000 17,500,000 (5,223,542) 850,929 5,430,609 Reliance Standard Life Insurance Company 23,245,454,583 20,755,329,155 56,003,113 302,876,387 2,131,245,928 5,282,156,064 294,206,220 ReliaStar Life Insurance Company 13,124,011,859 11,677,485,340 2,600,000 7,619,650 1,436,306,870 6,741,725,332 575,518,836 Renaissance Life & Health Ins Co of America 97,266,265 42,474,195 3,000,000 23,376,765 28,415,305 13,946,469 3,468,433 Resource Life Insurance Company 6,150,610	Provident Life and Casualty Insurance Co	875.917.484	699.523.427	1.800.000	71.600.000	102.994.056		144.380
Puritan Life Insurance Company of America 391,818,903 334,288,668 2,500,000 63,423,339 (8,393,104) 4,691,250 241,057 Reliable Life Insurance Company 50,218,030 33,941,572 4,000,000 17,500,000 (5,223,542) 850,929 5,430,609 Reliance Standard Life Insurance Company 23,245,454,583 20,755,329,155 56,003,113 302,876,387 2,131,245,928 5,282,156,064 294,206,220 ReliaStar Life Insurance Company 13,124,011,859 11,677,485,340 2,600,000 7,619,650 1,436,306,870 6,741,725,332 575,518,836 ReliaStar Life Insurance Company of New York 2,053,489,957 1,597,425,111 2,755,726 228,881,164 224,427,956 13,882,325 46,426,332 Renaissance Life & Health Ins Co of America 97,266,265 42,474,195 3,000,000 23,376,765 28,415,305 13,946,469 3,468,433 Reserve National Insurance Company 6,150,610 81,322 2,500,000 3,481,013 88,275 Revol One Insurance Company 919,866,792 839,264,816 2,500,000							7,324,363,291	
Reliable Life Insurance Company 50,218,030 33,941,572 4,000,000 17,500,000 (5,223,542) 850,929 5,430,609 Reliance Standard Life Insurance Company 23,245,454,583 20,755,329,155 56,003,113 302,876,387 2,131,245,928 5,282,156,064 294,206,220 ReliaStar Life Insurance Company 13,124,011,859 11,677,485,340 2,600,000 7,619,650 1,436,306,870 6,741,725,332 575,518,836 ReliaStar Life Insurance Company of New York 2,053,489,957 1,597,425,111 2,755,726 228,881,164 224,427,956 13,882,325 46,426,332 Renaissance Life & Health Ins Co of America 97,266,265 42,474,195 3,000,000 23,376,765 28,415,305 13,946,469 3,468,433 Reserve National Insurance Company 151,630,677 95,805,572 2,572,500 20,377,964 32,874,641 7,452,991 255,521 Revol One Insurance Company 6,150,610 81,322 2,500,000 3,481,013 88,275 Revol One Insurance Company 919,866,792 839,264,816 2,500,000 84,285,643	Prudential Insurance Company of America	299,674,182,384	283,588,808,737	2,500,000	7,432,925,688	8,649,947,958	17,584,439,498	3,376,061,574
Reliance Standard Life Insurance Company Reliance Standard Life Insurance Company ReliaStar Life Insurance Company 13,124,011,859 11,677,485,340 2,600,000 7,619,650 1,436,306,870 6,741,725,332 575,518,836 ReliaStar Life Insurance Company of New York ReliaStar Life Insurance Company of New York Renaissance Life & Health Ins Co of America Reserve National Insurance Company 151,630,677 95,805,572 Resource Life Insurance Company 6,150,610 81,322 839,264,816 2,500,000 84,285,643 (6,183,667) 12,720,000 4,929,924 RGA Life and Annuity Insurance Company 51,877,563,252 49,440,856,223 2,500,000 1,056,000,000 1,056,000,000 1,378,207,029 1,934,967,593						, , , , ,		-
ReliaStar Life Insurance Company 13,124,011,859 11,677,485,340 2,600,000 7,619,650 1,436,306,870 6,741,725,332 575,518,836 ReliaStar Life Insurance Company of New York 2,053,489,957 1,597,425,111 2,755,726 228,881,164 224,427,956 13,882,325 46,426,332 Renaissance Life & Health Ins Co of America 97,266,265 42,474,195 3,000,000 23,376,765 28,415,305 13,946,469 3,468,433 Reserve National Insurance Company 151,630,677 95,805,572 2,572,500 20,377,964 32,874,641 7,452,991 255,521 Revol One Insurance Company 6,150,610 81,322 2,500,000 3,481,013 88,275 Revol One Insurance Company 919,866,792 839,264,816 2,500,000 84,285,643 (6,183,667) 12,720,000 4,929,924 RGA Life and Annuity Insurance Company 7,689,016,297 4,482,849,673 3,000,000 1,584,750,000 1,618,416,624 17,141,809 RGA Reinsurance Company 51,877,563,252 49,440,856,223 2,500,000 1,056,000,000	Reliable Life Insurance Company	50,218,030	33,941,572	4,000,000	17,500,000	(5,223,542)	850,929	5,430,609
ReliaStar Life Insurance Company of New York 2,053,489,957 1,597,425,111 2,755,726 228,881,164 224,427,956 13,882,325 46,426,332 Renaissance Life & Health Ins Co of America 97,266,265 42,474,195 3,000,000 23,376,765 28,415,305 13,946,469 3,468,433 Reserve National Insurance Company 151,630,677 95,805,572 2,572,500 20,377,964 32,874,641 7,452,991 255,521 Resource Life Insurance Company 6,150,610 81,322 2,500,000 3,481,013 88,275 Revol One Insurance Company 919,866,792 839,264,816 2,500,000 84,285,643 (6,183,667) 12,720,000 4,929,924 RGA Life and Annuity Insurance Company 7,689,016,297 4,482,849,673 3,000,000 1,584,750,000 1,618,416,624 17,141,809 RGA Reinsurance Company 51,877,563,252 49,440,856,223 2,500,000 1,056,000,000 1,378,207,029 1,934,967,593	Reliance Standard Life Insurance Company	23,245,454,583	20,755,329,155					
Renaissance Life & Health Ins Co of America 97,266,265 42,474,195 3,000,000 23,376,765 28,415,305 13,946,469 3,468,433 Reserve National Insurance Company 151,630,677 95,805,572 2,572,500 20,377,964 32,874,641 7,452,991 255,521 Resource Life Insurance Company 6,150,610 81,322 2,500,000 3,481,013 88,275 Revol One Insurance Company 919,866,792 839,264,816 2,500,000 84,285,643 (6,183,667) 12,720,000 4,929,924 RGA Life and Annuity Insurance Company 7,689,016,297 4,482,849,673 3,000,000 1,584,750,000 1,618,416,624 17,141,809 RGA Reinsurance Company 51,877,563,252 49,440,856,223 2,500,000 1,056,000,000 1,378,207,029 1,934,967,593								1 1
Reserve National Insurance Company 151,630,677 95,805,572 2,572,500 20,377,964 32,874,641 7,452,991 255,521 Resource Life Insurance Company 6,150,610 81,322 2,500,000 3,481,013 88,275 Revol One Insurance Company 919,866,792 839,264,816 2,500,000 84,285,643 (6,183,667) 12,720,000 4,929,924 RGA Life and Annuity Insurance Company 7,689,016,297 4,482,849,673 3,000,000 1,584,750,000 1,618,416,624 17,141,809 RGA Reinsurance Company 51,877,563,252 49,440,856,223 2,500,000 1,056,000,000 1,378,207,029 1,934,967,593								1 1
Revol One Insurance Company 919,866,792 839,264,816 2,500,000 84,285,643 (6,183,667) 12,720,000 4,929,924 RGA Life and Annuity Insurance Company 7,689,016,297 4,482,849,673 3,000,000 1,584,750,000 1,618,416,624 17,141,809 RGA Reinsurance Company 51,877,563,252 49,440,856,223 2,500,000 1,056,000,000 1,378,207,029 1,934,967,593								
Revol One Insurance Company 919,866,792 839,264,816 2,500,000 84,285,643 (6,183,667) 12,720,000 4,929,924 RGA Life and Annuity Insurance Company 7,689,016,297 4,482,849,673 3,000,000 1,584,750,000 1,618,416,624 17,141,809 RGA Reinsurance Company 51,877,563,252 49,440,856,223 2,500,000 1,056,000,000 1,378,207,029 1,934,967,593	Penauroa Life Inquisance Company	6.450.040	04 000	2 500 000	2 404 040	00.075		
RGA Life and Annuity Insurance Company 7,689,016,297 4,482,849,673 3,000,000 1,584,750,000 1,618,416,624 17,141,809 RGA Reinsurance Company 51,877,563,252 49,440,856,223 2,500,000 1,056,000,000 1,378,207,029 1,934,967,593	· · ·		-			· ·	12 720 000	4 929 924
RGA Reinsurance Company 51,877,563,252 49,440,856,223 2,500,000 1,056,000,000 1,378,207,029 1,934,967,593								
RiverSource Life Insurance Company 105,117,440,848 102,060,314,735 3,000,000 1.050,731.922 2.003,394.191 2.444.804,042 187.369.719								
	RiverSource Life Insurance Company	105,117,440,848	102,060,314,735	3,000,000	1,050,731,922	2,003,394,191	2,444,804,042	187,369,719

Table 13 - Life Insurance Companies, Fraternal Beneficiary Societies - Assets, Liabilities and in Force - 2023

		Total		Paid in			Total
		Liabilities		And	Unassigned	lowa	Gross
Name of Company	Admitted Assets	Except Capital and Surplus	Capital Stock	Contributed Surplus	Funds Dec. 31, 2023	Direct in Force	in Force (000)
		-		-			
Non-lowa Life Companies							
S.USA Life Insurance Company, Inc.	7,431,790,023	7,030,873,193	3,511,000	876,169,304	(478,763,475)	39,435,045	17,461,479
Sagicor Life Insurance Company Savings Bank Mutual Life Ins Co of MA	4,760,215,597 3,525,136,510	4,612,838,594 3,305,582,061	2,500,000	376,885,656	(232,008,653) 219,554,449	59,910,302 1,106,843,521	8,632,678 186,654,378
SBLI USA Life Insurance Company, Inc.	3,227,899,493	3,045,188,435	2,508,000	117,392,000	62,811,055	881,129	4,215,956
SCOR Global Life Americas Reinsurance Co	838,893,244	706,060,293	2,677,500	440,453,528	(310,298,077)		523,487,615
SCOR Global Life Reinsurance Co of Delaware	343,194,536	239,485,482	5,002,500	137,183,532	(38,476,978)		82,193,318
SCOR Global Life USA Reinsurance Company	967,657,355	757,684,139	10,000,000	49,666,806	150,306,410		1,077,138,810
Securian Life Insurance Company Security Benefit Life Insurance Company	2,935,358,970 53,590,941,397	2,421,903,223 47,661,518,182	2,500,000 7,000,130	407,300,945 3,551,895,591	103,654,802 2,370,527,494	6,312,797,851 20,698,332	872,733,077 2,387,866
Security Life Of Denver Insurance Company	34,652,011,476	33,174,924,823	2,880,000	1,587,808,108	(113,601,454)	752,240,993	607,598,031
Security Mutual Life Ins Company of New York	3,148,614,629	2,966,478,206			182,136,423	19,761,709	29,131,829
Security National Life Insurance Company	775,059,523	698,728,729	2,550,000	20,805,810	52,974,984	1,801,421	2,541,021
Sentinel Security Life Insurance Company	1,214,615,649	1,084,137,646	4,842,259	34,113,760	91,521,984	2,715,026	312,616
Sentry Life Insurance Company	9,602,768,663	9,217,062,679	3,161,780	43,719,081	338,825,123	30,461,369	4,840,819
Shelter Life Insurance Company	1,448,020,382	1,138,017,877	12,000,000		298,002,504	889,670,516	31,716,114
ShelterPoint Insurance Company	16,453,945	6,048,854	2,500,000	3,550,000	4,355,091		1,411
Shenandoah Life Insurance Company SILAC Insurance Company	2,046,121,380	1,941,197,720	2,500,000	33,000,000	69,423,660	10,758,152	3,503,763
Standard Insurance Company Standard Insurance Company	10,393,472,750 35,612,399,025	9,967,112,493 33,970,213,060	2,500,000 423,838,694	184,250,000 430,132,832	239,610,257 788,214,438	2,959,775 6,982,035,250	134,396 520,775,824
Standard Life and Accident Insurance Company	67,908,971	34,953,669	3,000,000	28,806,339	1,148,963	22,353,917	908,302
Standard Life and Casualty Insurance Company	49,342,520	37,610,892	2,501,700	4,492,893	4,737,038	31,810	206,608
Standard Security Life Ins Co of New York	199,001,461	97,840,456	2,586,845	24,774,503	73,799,657	463,784	18,188
Starmount Life Insurance Company	140,025,684	74,615,925	3,000,000	134,280,000	(71,870,242)	197,200	141,662
State Farm Life Insurance Company State Life Insurance Company	90,887,382,540 11,361,836,123	74,095,792,245 10,758,282,785	3,000,000 3,000,000	64,751,659 110,550,000	16,723,838,636 490,003,338	15,423,657,973 132,707,746	1,103,036,730 13,162,297
			,,,,,,,,	,,,,,,,,,,,,,,,,,,,,,,,,,,,,,,,,,,,,,,,			
State Mutual Insurance Company Stellar National Life Insurance Company	217,736,708 21,800,883	186,644,612 12,212,137	14,500,000	9,660,114	31,092,096 (14,571,367)	18,170,477	856,127 778
Sterling Investors Life Insurance Company	74,387,733	58,081,921	2,500,000	8,800,395	5,005,417	41	153,972
Sterling Life Insurance Company	30,389,843	15,063,400	3,000,000	8,393,338	3,933,105	94,000	22,406
Sun Life and Health Insurance Company (U.S.)	1,136,973,135	970,245,127	17,946,000	239,185,401	(90,403,392)	16,527,050	35,796,806
Sun Life Assurance Company of Canada	19,063,150,372	18,179,173,986			883,976,386	3,032,853,212	365,962,494
Surency Life & Health Insurance Company	23,776,798	3,444,327	1,300,000	17,726,180	1,306,291		
Surety Life Insurance Company	32,016,627	5,005,775	2,500,000	24,300,000	210,852	2,161,841	2,842,866 2,098,726,431
Swiss Re Life & Health America Inc. Talcott Res Intl Life Reassurance Corp	13,186,736,429 12,817,878	11,599,160,868 43,186	4,000,000 2,500,000	3,488,254,849 8,220,700	(1,904,679,288) 2,053,992		2,090,720,431
Talcott Resolution Life and Annuity Ins Co	29,624,414,453	28,737,474,894	2,500,000	85,431,561	799,007,998	1,090,743,484	121,235,209
Talcott Resolution Life Insurance Company	84,116,367,477	81,928,334,901	5,690,000	1,107,535,846	1,074,806,730	170,560,428	96,737,290
Teachers Ins and Annuity Assoc of America	346,503,509,081	304,392,436,386	2,500,000	550,000	42,108,022,695	79,877,535	6,400,870
Texas Life Insurance Company	1,913,073,764	1,711,483,887	3,177,360	26,558,427	171,854,090	51,878,876	40,239,695
TIAA-CREF Life Insurance Company	18,110,293,798	17,278,367,866	2,500,000	777,500,000	51,925,932	610,030,724	50,000,424
Tier One Insurance Company	86,608,004	35,307,225	3,000,000	181,581,766	(133,280,987)	851,000	128,905
Trans World Assurance Company	347,506,729 27,395,303,726	259,477,918	2,500,002	500,000 684,339,961	85,028,809	18,289,269	2,684,995
Transamerica Financial Life Ins Company TruSpire Retirement Insurance Company	57,204,743	26,484,663,494 44,494,459	1,883,375 3,000,000	7,718,103	224,416,896 1,992,181	7,526,049 22,000	79,931,269 320,574
Trustmark Insurance Company	1,999,296,082	1,623,900,111	2,500,000	26,000,000	346,895,971	110,342,634	33,580,349
Trustmark Life Insurance Company	244,538,364	98,064,609	2,500,000	62,191,440	81,782,315	668,125	1,790,193
U.S. Financial Life Insurance Company	264,558,095	171,292,477	4,050,000	186,285,723	(97,070,105)	160,779,404	12,186,015
Unified Life Insurance Company	197,255,228	174,140,445	2,500,000	17,194,031	3,420,752	3,896,098	455,647
Unimerica Insurance Company Union Fidelity Life Insurance Company	383,575,388 19,198,143,627	199,791,747 18,108,679,230	2,600,000 2,903,775	82,849,470 6,108,781,964	98,334,171 (5,022,221,346)	2,886,910	256,151 292,058
Union Labor Life Insurance Company	4,942,700,013	4,740,248,333	3,578,700	141,056,800	57,816,180	69,316,261	13,774,429
Union Security Insurance Company	2,596,423,551	2,451,626,665	5,000,000	79,886,253	59,910,634	73,059,458	6,866,511
United American Insurance Company	667,702,703	504,346,800	3,000,000	102,165,285	58,190,618	1,367,470	1,552,748
United Fidelity Life Insurance Company	1,072,243,576	231,967,434	4,000,000	187,139,670	649,136,472	2,908,901	308,938
United Heritage Life Insurance Company	726,936,827	645,082,757	5,000,000	4,000,000	72,854,071	17,862,265	4,485,532

Table 13 - Life Insurance Companies, Fraternal Beneficiary Societies - Assets, Liabilities and in Force - 2023

	1			<u> </u>			
Name of Company	Admitted Assets	Total Liabilities Except Capital and Surplus	Capital Stock	Paid in And Contributed Surplus	Unassigned Funds Dec. 31, 2023	lowa Direct in Force	Total Gross in Force (000)
Non-lowa Life Companies							
United Home Life Insurance Company	221,463,968	183,605,475	2,503,247	14,875,000	20,480,246	34,907,248	2,990,476
United Insurance Company of America	4,169,011,795	4,051,236,170	10,152,088	107,623,537		2,639,322	19,761,260
United National Life Insurance Co of America	71,128,821	35,289,418	1,100,000	2,495,000	32,244,403	19,559	54,892
United of Omaha Life Insurance Company	38,569,364,725	36,187,600,927	9,000,000	932,625,018	1,440,138,779	7,961,729,659	580,897,634
United States Life Ins Co in the City of NY	31,762,465,995	29,523,257,663	3,961,316	1,912,675,305	322,571,712	11,852,962	74,904,095
United World Life Insurance Company	133,534,496	74,876,217	2,530,000	30,526,994	25,601,285	2,157,267	146,108
UnitedHealthCare Insurance Company	21,871,715,964	15,244,770,390	3,000,000	558,595,764	6,065,349,810	385,673,400	111,894,720
Unity Financial Life Insurance Company	441,121,288	419,438,989	2,524,500	3,084,370	16,073,429	976,937	699,750
Universal Guaranty Life Insurance Company	362,962,961	271,134,867	2,000,000	19,675,593	70,152,501	22,282,889	846,771
Unum Insurance Company	149,271,683	63,623,929	2,500,000	48,800,000	34,347,754	2,974,750	165,761
UNUM Life Insurance Company of America	23,926,546,829	22,493,204,416	5,000,000	1,097,211,213	331,131,200	6,407,299,169	731,027,288
USA Life One Insurance Company of Indiana	29,747,549	16,118,319			13,629,230	47,554	29,172
USAA Life Insurance Company	29,748,232,797	26,841,184,199	2,500,000	219,007,835	2,685,540,763	1,490,228,842	466,169,213
USAble Life	537,741,276	289,376,602	4,925,000	37,624,496	205,815,179	8,203,232	45,721,715
Vantis Life Insurance Company	449,273,588	356,527,482	1,100,000	109,910,729	(18,264,623)	14,994,669	5,135,417
Variable Annuity Life Insurance Company	86,210,819,370	83,674,297,086	3,575,000	2,297,730,229	235,217,056		1,850
Voya Retirement Insurance and Annuity Co	120,727,222,060	118,772,721,259	2,750,000	1,468,049,768	483,701,032	30,228,726	6,055,287
Washington National Insurance Company	5,966,489,536	5,669,222,811	25,036,850	1,006,375,943	(734,146,068)	41,118,227	5,225,509
West Coast Life Insurance Company	4,209,721,945	3,781,266,759	5,000,000	296,907,115	126,548,071	1,332,173,486	136,566,286
Western and Southern Life Insurance Company	12,527,080,489	5,493,888,122	2,500,000	757,102,515	6,273,589,852	12,682,891	13,470,372
Western United Life Assurance Company	1,702,767,229	1,573,349,003	2,500,000	76,657,002	50,261,224		28,176
Western-Southern Life Assurance Company	30,938,412,179	28,998,248,775	2,500,000	1,672,408,064	265,255,340	32,965,283	21,030,553
Wilcac Life Insurance Company	5,112,639,731	4,887,964,695	4,366,173	166,417,480	53,891,383	84,859,524	15,605,808
William Penn Life Insurance Co of New York	1,482,849,429	1,297,643,268	2,500,000	174,560,916	8,145,245	7,540	111,283,168
Wilton Reassurance Company	22,266,645,712	21,210,190,629	2,500,030	183,973,662	869,981,391	590,550,669	87,671,981
Wilton Reassurance Life Company of New York	7,001,517,874	6,689,843,281	2,502,500	208,946,662	100,225,431	7,443,418	39,537,569
Wysh Life and Health Insurance Company	44,668,650	7,995,522	2,500,000	80,003,359	(45,830,231)	12,161,500	1,524,390
Zurich American Life Insurance Company	16,411,916,206	16,248,798,045	2,500,000	980,969,385	(820,351,224)	1,097,538	71,786,517
Total Non-Iowa Life	7,345,531,663,795	6,845,408,262,959	2,384,093,064	203,705,924,129	294,033,383,916	315,192,964,688	55,017,485,656
Total All Life Companies	8,362,046,133,651	7,822,089,005,826	2,523,406,297	226,885,355,250	310,548,366,552	390,443,041,775	58,375,594,990

Table 13 - Life Insurance Companies, Fraternal Beneficiary Societies - Assets, Liabilities and in Force - 2023

Name of Company	Admitted Assets	Total Liabilities Except Capital and Surplus	Capital Stock	Paid in And Contributed Surplus	Unassigned Funds Dec. 31, 2023	lowa Direct in Force	Total Gross in Force (000)
Non-lowa Fraternal Beneficiary Societies							
1891 Financial Life	157,615,191	141,157,858			16,457,333	13,628,681	262,503
Assured Life Association	59,070,732	45,542,602			13,528,130	845,726	50,161
BetterLife	603,847,920	539,054,122			64,793,797	220,692,823	2,073,118
Catholic Financial Life	1,731,339,775	1,592,976,408			138,363,367	99,083,367	5,542,386
Catholic Fraternal Life	201,734,797	189,510,678	-		12,224,114	1,173,403	251,831
Catholic Life Insurance	1,265,111,807	1,150,782,266			114,329,541		2,154,380
Catholic Order of Foresters	1,244,631,170	1,181,647,090			62,984,080	451,790,521	4,519,457
Catholic United Financial	999,290,771	974,988,443			24,302,329	38,806,949	2,025,045
Croatian Fraternal Union of America	505,834,476	440,923,718			64,910,758	633,086	361,221
CSA Fraternal Life	97,817,744	94,792,819			3,024,924	5,142,928	180,950
Czech Catholic Union	19,896,210	16,797,433			3,098,777	1,218,507	17,938
Everence Association, Inc.	381,699,550	279,312,496			102,387,053	2,117,611	122,370
First Catholic Slovak Ladies Association of the U.S.A.	1,103,676,513	994,981,100			108,695,413	45,344,074	1,093,355
First Catholic Slovak Union of USA & Canada	578,950,327	525,525,599			53,424,728	155,003	316,156
GBU Financial Life	4,426,033,902	4,123,729,414			302,304,489	333,318	875,533
GCU	2,704,690,457	2,483,383,793			221,306,664	447,669	371,793
Gleaner Life Insurance Society	1,342,342,571	1,224,630,371			117,712,200	11,282,514	2,153,630
Independent Order of Foresters	4,091,020,427	3,769,616,968			321,403,459	286,874,896	57,021,452
Knights of Columbus	30,325,617,306	27,487,365,025			2,838,252,281	3,168,943,676	123,437,162
KSKJ LIFE	546,979,440	531,261,196			15,718,244	8,322,177	784,920
Modern Woodmen of America	17,733,036,163	15,282,122,473			2,450,913,690	1,218,892,760	44,331,069
Polish National Alliance of the US of North America	450,984,748	431,818,942			19,165,807	533,500	787,816
Royal Neighbors of America	1,187,859,250	1,009,205,928			178,653,322	89,015,146	4,902,333
Sons of Norway	217,285,977	205,418,059			11,867,918	9,323,323	917,505
Thrivent Financial for Lutherans	113,521,081,159	99,233,513,547			14,287,567,612	8,911,159,407	222,720,517
Travelers Protective Assoc of America	12,448,940	1,328,506			11,120,434		
Western Catholic Union	183,108,341	175,404,426			7,703,914	20,818,971	236,891
Woman's Life Insurance Society	197,733,255	185,203,198			12,530,057	443,755	405,482
Woodmen of The World Life Ins Society	11,268,038,183	9,586,191,725			1,681,846,458	204,118,700	39,445,658
Total Non-lowa Fraternal Beneficiary Societies	197,158,777,102	173,898,186,203			23,260,590,893	14,811,142,491	517,362,632




Table 14 - Life Insurance Companies - Premiums and Losses Paid - Iowa Business - 2023

	Premiums and Annuity Considerations Collected and Dividends									
Name of Company	Life	Annuities	Life Dividends	Annuity Dividends	A & H Group	A & H Credit				
lowa Life Companies										
Accordia Life and Annuity Company	16,984,574		478,352							
American Equity Investment Life Insurance Co	9,098	70,668,220								
American Republic Corp Insurance Company	142									
American Republic Insurance Company	659,141		9,601			(734)				
Athene Annuity and Life Company	3,448,709	340,861,739	2,792,190							
Berkley Life and Health Insurance Company										
Bestow Life Insurance Company	6,897									
Canal Reinsurance Company										
Cape Verity I, Inc.										
Cape Verity III, Inc.										
CMFG Life Insurance Company	12,090,019	11,539,159	1,509,225			718,353				
Eagle Life Insurance Company		18,096,617								
EMC National Life Company	11,743,419	1,040,135	13,340							
Farm Bureau Life Insurance Company	97,961,730	98,370,593	1,775,412	76						
Fidelity & Guaranty Life Insurance Company	4,016,975	61,275,178	1,259							
Great Western Insurance Company	2,478,176	4,700								
Greenfields Life Insurance Company										
Guaranty Income Life Insurance Company	14,757	50,629,408								
Hawkeye Life Insurance Group Inc.										
Homesteaders Life Company	31,831,876	717,744								
Medico Corp Life Insurance Company										
Medico Insurance Company	30,179		10,816							
Medico Life and Health Insurance Company	1,381		88							
MEMBERS Life Insurance Company	238,400	33,108,567								
Midland National Life Insurance Company	20,622,940	62,154,981	22,055							
MNL Reinsurance Company										
North American Company for Life & Health Ins	16,642,684	52,134,300								
Principal Life Insurance Company	59,042,610	334,050,101	7,404,868	1,636						
Principal National Life Insurance Company	46,336,880									
Solberg Reinsurance Company										
Structured Annuity Reinsurance Company										
Symetra Life Insurance Company	9,049,000	24,097,356								
Symetra National Life Insurance Company										
Symetra Reinsurance Corporation										
TLIC Oakbrook Reinsurance Inc.										
TLIC Watertree Reinsurance Inc.										
Transamerica Life Insurance Company	39,726,789	18,740,978	276,316			4,205				
United Life Insurance Company	9,636,273	83,116,492								
Venerable Insurance and Annuity Company	1,937,265	406,100	690,530							
Total Iowa Life Companies	384,509,914	1,261,012,368	14,984,052	1,712		721,824				

				Losses and B	enefits Paid				
Individual A & H	A & H Dividends	Life	Annuities	Other	A & H Group	A & H Credit	Individual A & H	Deposit Type Funds	Other Considerations
		28,995,616							
		(1,921)	118,920,506						
4,807,810		2,698					3,428,916		
12,317,103		1,955,542	42,497				13,387,110		
11,823		16,813,345	245,005,089	31,026			51,580		
2,684,972							1,400,379		
			476,528						
4,010,428		15,245,571	22,388,093	4,145,164		518,533	2,937,156	297,618	1,861,889
			7,459,545						
69,704		9,399,566	28,079,493	106,471			2,733	114,822	
999,065	33,287	81,439,898	130,462,018				1,252,294	89,031,662	790,000
		1,822,211	69,087,540	549					
		1,518,988	5,500						
			0.504.000						
			9,584,086						
		25,026,612	736,836						
17,693,941		 54 702					15,213,788		
11,675,259 437,132		51,793 7,856					9,346,961 277,490		
437,132		61,165	49,468,423	23,846			277,490	235,189	
		25,084,916	111,432,948	2,585,660				80,000	
		20,001,010	111,102,010	2,000,000				00,000	
75		21,622,876	50,666,625	1,867,140			38,500		
53,398,706		98,727,191	265,597,476	2,620,307	(74,558)		63,712,344	5,558,874,349	441,148
		20,626,301		13,804					
12,326,728		5,077,245	30,217,535	298			9,615,332	279,812	
16,549,388		60,962,834	2,717,233,746	2,280,305			24,588,436	60,763	3,380,507,140
205,156		15,161,918	53,845,417				150,664	1,929,492	
		8,766,077	95,734,515						
137,187,290		438,368,298	4,006,444,416	13,674,570	(74,558)	518,533	145,403,683	5,650,903,707	3,383,600,177

Table 14 - Life Insurance Companies , Fraternal Beneficiary Societies- Premiums and Losses Paid - Iowa Business - 2023

	Premiums and Annuity Considerations Collected and Dividends								
Name of Company	Life	Annuities	Life Dividends	Annuity Dividends	A & H Group	A & H Credit			
Non-lowa Life Companies									
4 Ever Life Insurance Company	17,114				167,228				
5 Star Life Insurance Company AAA Life Insurance Company	1,097,704 5,136,411								
Ability Insurance Company	5,130,411								
ACE Life Insurance Company									
Aetna Life Insurance Company	309,162	(37,960)	209,691		85,113,923				
Allianz Life Insurance Co of North America Amalgamated Life Insurance Company	14,226,856 3,819	214,101,961							
American Bankers Life Assur Co of Florida	2,517	240							
American Benefit Life Insurance Company	752								
American Century Life Insurance Company									
American Continental Insurance Company American Family Life Assur Co of Columbus	481,808 2,155,680								
American Family Life Insurance Company	17,597,108	180,129	457,918						
American Fidelity Assurance Company	2,007,890	5,500	11,111						
American Fidelity Life Insurance Company	17,708		68						
American General Life Insurance Company	22,306,237	80,912,333	109,412	133					
American Health and Life Insurance Company American Heritage Life Insurance Company	1,576,606 861,567	200	763 		 85	1,806,268			
American Home Life Insurance Company	298,756	79,936	9,032						
American Income Life Insurance Company	14,693,646								
American Life & Security Corp.	5	63,689,134							
American Maturity Life Insurance Company American Memorial Life Insurance Company	2,654,466	3,264	220						
American National Insurance Company	6,160,881	49,490,636	16,715			196,994			
American National Life Ins Company of Texas	21,000								
American Public Life Insurance Company	107,237								
American Retirement Life Insurance Company American United Life Insurance Company	 4,475,972	60,370,786	287,878						
Americo Financial Life and Annuity Ins Co	2,792,618	17,758,281	1,183						
Ameritas Life Insurance Corp.	9,682,241	18,043,357	185,934						
Amica Life Insurance Company	160,189								
Annuity Investors Life Insurance Company Anthem Life Insurance Company	295,837	309,512							
Aspida Life Insurance Company		31,626,833							
Assurity Life Insurance Company	2,369,797	119,743	391,294						
Athene Annuity & Life Assurance Company Athene Annuity & Life Assurance Co of NY	421,641 20,176	1,800	1,629						
Athene Life Insurance Company of New York	54,751	1,000							
Atlantic Coast Life Insurance Company		18,979,531							
Augustar Life Assurance Corporation	3,875,429								
Augustar Life Insurance Company Aurora National Life Assurance Company	3,727,173 86,529	5,875,990	813,576						
Auto Club Life Insurance Company	5,331								
Auto-Owners Life Insurance Company	5,129,234	6,219,764			39,641				
Baltimore Life Insurance Company	1,610,891		2,903						
Bankers Fidelity Life Insurance Company	 02 335								
Bankers Fidelity Life Insurance Company Bankers Life & Casualty Company	92,335 17,451,531	113,934,375	12,106						
Banner Life Insurance Company	14,165,944	1,870,800	34,904						
Beneficial Life Insurance Company	37,934	63	1,075						
Berkshire Hathaway Life Ins Co of Nebraska Berkshire Life Insurance Company of America	 11,133								
BEST LIFE and Health Insurance Company									
Boston Mutual Life Insurance Company	424,413		1,255						

				Losses and Bo	enefits Paid				
Individual A & H	A & H Dividends	Life	Annuities	Other	A & H Group	A & H Credit	Individual A & H	Deposit Type Funds	Other Considerations
109,813 61,200		10,000 556,231			29,661		10,175 13,201	317	
672,280		3,267,323	60,296	45,752			789,986		
8,540,637 							18,637,093		
13,107,991		597,439	787,369	173	71,515,738		11,450,327	523,987	
4,008,283 13,588		4,295,293	158,982,165				20,020		
2,610		31,185	228				20,020		
116,248							92,265		
								169,931	
9,523,374		186,235					9,604,467		
52,384,419		402,329 11,773,078	1,973,559	3,984 1,616,159			29,640,820		
7,632,645		221,322		12,447			6,150,650		
		4,908	19,854						
318,421		216,279,063	70,476,237	19,500			357,559	819,923	
62,497 8,799,247		372,678 455,648	434			716,586	16,982 7,051,416	268	
17,873		233,739	157,531	720			28,027		
937,486		3,686,526					316,999		
			2,471,724 21,268	2,963,862					
		2,353,179	4,693	25,266					
16,616		5,468,339	23,205,018	15,474		29,051	5,981	446,258	
531,649		100,095					258,550		
366,214 6,645,512		150,000	5,724				126,103 6,292,577		
345,131		3,815,069	44,251,975	3,360			312,608	63,502	
493,650		875,772	7,960,720	11,898			500,202	845	
8,611,160		5,816,657 294,154	18,416,150 12,127	32,639			4,600,818	558,315	
		294,104	2,379,443						
		214,305							
			179,366						
7,019,591		3,498,363 364,970	2,200,328				1,913,426	200 000 000	
46,665 		296,799	5,430,561 728,595				5,253	300,000,000	
			234,419				708		
266,616			3,551,515				319,682	27,033,437	
260,742	40.000	4,876,713	2,785				29,408	4 400 072	 500 474
58,531 	10,983	10,595,814 305,199	28,910,848 593,451				3,600	1,499,973 (21,200,000)	526,174
39		2,460		12					
1,125,766		2,743,020	20,257,003	16,547			246,574		
1,131 344,623		561,182 					 297,006		
5,092,812							4,483,991		
23,475,525 99,594		14,206,713 7,451,311	73,513,517 4,464,841				26,180,734 1,000,000	94,966	
		1,359,818	289,635						
4,002,682							978,032		
1,003,511 60,611		 367,897		 1,828			572,254 6,180		
00,011		307,097		1,028			0,100		

Table 14 - Life Insurance Companies , Fraternal Beneficiary Societies- Premiums and Losses Paid - Iowa Business - 2023

	Premiums and Annuity Considerations Collected and Dividends								
Name of Company	Life	Annuities	Life Dividends	Annuity Dividends	A & H Group	A & H Credit			
Non-lowa Life Companies									
Brighthouse Life Insurance Company C. M. Life Insurance Company Canada Life Assurance Company Canada Life Reinsurance Company Capitol Life Insurance Company	15,047,692 1,131,101 956,630 5,788	100,355,372 2,415,368 	241,563 230,013 	 	 	 			
Central States Health and Life Co. of Omaha Centre Life Insurance Company Chesapeake Life Insurance Company Church Life Insurance Corporation CIGNA Health and Life Insurance Company	1,518,555 506,782 136,009 126	 	3,804 	 	 26,002,331	1,818,725 			
Cigna National Health Insurance Company Cincinnati Life Insurance Company Citizens Security Life Insurance Company Clear Spring Life and Annuity Company Colonial Life & Accident Insurance Company	1,811 15,596,988 5,355 1,408,612	5,026,307 23,565,077 	 	 	 	 			
Colonial Penn Life Insurance Company Columbian Life Insurance Company Columbian Mutual Life Insurance Company Columbus Life Insurance Company Combined Insurance Company of America	2,355,501 650,064 7,050 2,719,505 1,329,453	 100,000 	 42,387 	 	 	 			
Commercial Travelers Life Insurance Company Commonwealth Annuity and Life Insurance Co Companion Life Insurance Company Connecticut General Life Insurance Company Continental American Insurance Company	2,368 167,248 30,878 1,669,924 1,412,136	161,219 	49,432 159,235 	 	 116 	 			
Continental General Insurance Company Continental Life Ins Co of Brentwood, TN Corporate Solutions Life Reinsurance Company Country Investors Life Assurance Company Country Life Insurance Company	247,128 196,575 194,374 4,591,233	3,509 1,791,142 1,350	250 593,759	 	 17,309	 			
CSI Life Insurance Company Dearborn Life Insurance Company Delaware American Life Insurance Company Delaware Life and Annuity Company Delaware Life Insurance Company	1,115 1,146,787 22,662 65,149	 55,272,004	 	 	 	 			
Direct General Life Insurance Company ELCO Mutual Life and Annuity Elips Life Insurance Company Employers Reassurance Corporation Empower Annuity Insurance Company	547,941 1,519 	4,158,226 	38,614 	 	 	 			
Empower Annuity Insurance Company of America Encova Life Insurance Company Entrada Life Insurance Company EPIC Life Insurance Company Equitable Financial Life and Annuity Company	2,115,663 114,384 74,162	4,686,028 	 2,722 	35,591 	 	 			
Equitable Financial Life Insurance Company Equitable Financial Life Ins Co of America EquiTrust Life Insurance Company Everence Insurance Company Everlake Assurance Company	10,498,911 3,983,219 (1,654) 940,295	29,449,566 118,612,759 145,784,511 	1,228,807 	 	 	 			
Everlake Life Insurance Company Everly Life Insurance Company Family Heritage Life Insurance Co of America Family Life Insurance Company Family Service Life Insurance Company	1,218,560 227,487 94,020 191,364	33,148 9,063 	5,191 1,713	 	 	 			

				Losses and Bo	enefits Paid				
Individual A & H	A & H Dividends	Life	Annuities	Other	A & H Group	A & H Credit	Individual A & H	Deposit Type Funds	Other Considerations
1,014,699		24,391,098	1,699,707,650	10,307			2,354,904	362,006	
6,974		2,623,506 5,648,689	5,254,352 434,232				 87,180		
687,213		11,260	8,863				782,330		
430,532 91,731		460,059				213,455	495,646 48,104	445 	
4,001,293		482,610					1,557,791		
23,039,830					27,790,273		21,583,504	(2)	
34,346		12,000					21,696		
69,526 4,100,566		8,140,734 	32,406,042				18,957 2,426,938	16,711 	
		82,110	28,987,334						
6,616,347		466,568					2,810,340		
4,309,069		1,074,818 817,007	98,495 16,965	 2,483			4,010,742		
6,005		3,151		1,343			7,542		
 5,180,997		4,423,644 1,522,246	2,139,840				 1,589,543		
5,383									
		611,636	3,344,203					82,516	
4,737,899 10,350		2,500 6,251,566	 423,636	 48,781	12,960		2,724,468 230	 186	
4,837,825		91,603					1,657,919		
4,434,227		422,126	312,511				7,597,339		
21,769,609		10,361					12,154,831		
		61,579	1,908,956						
1,944,999		2,620,346	837,744	2,966	35,130		2,039,592	1,184	
 767,179		2,270 715,757	 1,439,100				 512,418		
566				1,047					
		5,199,495	24,724,465						
		294,268	23,727,553	133					
2,543,714							2,905,627		
			6,660,529					4,676,832	366,510
33,893		6,405,612	53,389,132				536,786	2,208,894	24,676,934
		303,547	5,000						
727,735							799,266		
		122,310							
48,087 1,506,981		18,852,673 1,597,910	166,660,499 3,121,518	33,666 7,270			319,246 958,959		682,253
		3,792,332	248,436,179					1,052,414	
		 540,527							
62,954		1,883,332	9,821,771	3,108			89,198		
3,046		160,615		553				31	
12,522,927 151,161		2,218 385,170	 113,529				1,650,424 61,302		
		50,926	281,431						

Table 14 - Life Insurance Companies , Fraternal Beneficiary Societies- Premiums and Losses Paid - Iowa Business - 2023

	Premiums and Annuity Considerations Collected and Dividends								
Name of Company	Life	Annuities	Life Dividends	Annuity Dividends	A & H Group	A & H Credit			
Non-lowa Life Companies									
Farmers Life Insurance Company		24,463,853							
Farmers New World Life Insurance Company Federal Life Insurance Company	4,831,116 9,549	25,561 67,360	 571						
Federated Life Insurance Company	5,854,907	652,633							
Fidelity Investments Life Insurance Company	37,796	6,141,621							
Fidelity Life Assoc, A Legal Reserve Life	1,373,988		16,084						
Fidelity Security Life Insurance Company	206,574	20,295	40.540						
First Allmerica Financial Life Ins Company First Penn-Pacific Life Insurance Company	24,130 888,548		46,519						
Forethought Life Insurance Company	4,665,909	146,873,485							
Fortitude Life Insurance & Annuity Company	12,473	422,062							
Fortitude U.S. Reinsurance Company	436,375	766,128		861					
Freedom Life Insurance Company of America Funeral Directors Life Insurance Company	914,848	 2,811,786			126,946				
Gainbridge Life Insurance Company	1,762,137	61,000							
Garden State Life Insurance Company	105,564								
General Re Life Corporation									
Genworth Insurance Company									
Genworth Life and Annuity Insurance Company Genworth Life Insurance Company	10,991,569 1,898,500	10,100							
Gerber Life Insurance Company	4,399,149								
Globe Life and Accident Insurance Company	6,189,136		68						
Government Personnel Mutual Life Ins Company GPM Health and Life Insurance Company	917,952 1,157	510 	9,031						
Grange Life Insurance Company	123,916								
Great Southern Life Insurance Company	170,048								
Guarantee Trust Life Insurance Company	423,211	294							
Guardian Insurance & Annuity Company Inc Guardian Life Insurance Company of America	394,502 45,287,476	10,687,254 140,133	10,807,009	2,242					
Gulf Guaranty Life Insurance Company	45,267,476	140,133							
Hartford Life and Accident Insurance Co	14,252,071								
HCC Life Insurance Company	1,918								
Health Net Life Insurance Company									
Heartland National Life Insurance Company Heritage Life Insurance Company									
HM Life Insurance Company									
Horace Mann Life Insurance Company	1,424,952	5,995,362							
Humana Insurance Company of Kentucky	07.455								
A American Life Insurance Company bexis Life & Annuity Insurance Company	37,155 2,178	6,192 9,097,688	2 81						
deaLife Insurance Company	2,034								
llinois Mutual Life Insurance Company	1,859,301	11,300	42,561						
ndependence Life and Annuity Company									
ndependent Life Insurance Company ndividual Assurance Co Life Health & Acc	77,169								
ndustrial Alliance Ins & Fin Services Inc.	2,134								
ntegrity Life Insurance Company	30,362	2,880,326							
nvestors Heritage Life Insurance Company	4,568	6,669,465	323						
nvestors Life Ins Company of North America Jackson National Life Insurance Company	300,885 6,617,371	7,445 143,139,253	34 50,285						
lefferson National Life Insurance Company	36,317	15,983,693	8,721						
John Alden Life Insurance Company	4,803								
John Hancock Life & Health Insurance Company	40 577 747		4 202 222						
John Hancock Life Insurance Company (U.S.A.) Kansas City Life Insurance Company	49,577,717 3,526,739	354,024 3,646,446	4,306,292 33,039						

A & H					Losses and Bo	enefits Paid			
88.984			Life	Annuities	Other			Type	
88.984									
88,984				40.059					
1,012,120	88,984		3,546,292		18,520			41,880	
895									
28.310.00									
28.310.00	895		767.653	18.000			 		
2.773			1,263,025	1,140,949	1,408		 12,773,866		
872,623									
9.537,034									
9.537,034				14,169,711	5,097		 		
					524			885	
34,083				 804 443	· ·				
43.619				-					
43.619	34.083		146.423				 37.074		
43,619 9,864,886 11,355,347	·								
34,243,162									
448,609									
181,848	1,876,630		1,925,510				 832,709		
24,143 20,000 467 12,084									
2.899.058									
17,399,891			20,000	·	467				
	2,899,058		32,423	62,772	4,026		 3,336,321		
12,074,617 2,856 34,759,113 9,434 215,639 — — 6,716,546 — — 19,180,392 — 14,476,036 — 24,194 — — 13,123,250 — — 28,300,812 — — — — — — 16,979,003 — — — — 2,516,565 —				4 400 040					
19,180,392									
28,300,812							 		
2.516.565			14,476,036		24,194				
2,516,565 3 2,682,888 6,126,350 2,167,254 21,300 2,085,961 11,331,126 9,131 7,187 <t< td=""><td></td><td></td><td></td><td></td><td></td><td></td><td></td><td></td><td></td></t<>									
6,126,350 2,085,961 11,331,126 9,131 7,187 7,187					3		 		
21,300 — 2,085,961 11,331,126 9,131 — — 7,187 — — — — 230,588 4,484 — — — — — — — — — — — — — — — — — — — — — — — — 3,623,103 — 2,330,984 2,267,092 — — — — — — — — </td <td></td> <td></td> <td></td> <td></td> <td></td> <td></td> <td> </td> <td></td> <td></td>							 		
			2.095.064	11 221 126					
10,318									
4,542 5,805 <									
3,623,103				10,318			 		
105,886 50,000 85,477 6,061 541 530,678 12,948,110 248,666 1,005 3,162,307 437 576,122 164,971 274,188 20,274,618 302,323,892 4,883,908 4,268 130,894 7,840,948 591 4,758 (432,153) 281,130 383,032 20,226 5,160 2,652,165 34,570 30,562 20,613,410 42 79,628,324 282,006,061 509,156 22,073,298 155,160,064									
6,061 541 248,666 248,666 248,666									
530,678 12,948,110 248,666 1,005 3,162,307 248,666 1,005 3,162,307	100,000						55,477		
274,188 20,274,618 302,323,892 4,883,908 4,268 130,894 7,840,948 591 4,758 (432,153) 281,130 383,032 20,226 5,160 2,652,165 34,570 30,562 20,613,410 42 79,628,324 282,006,061 509,156 22,073,298 155,160,064				3,162,307					
4,268 130,894 7,840,948 591 4,758 (432,153) 281,130 383,032 20,226 5,160 2,652,165 34,570 30,562 20,613,410 42 79,628,324 282,006,061 509,156 22,073,298 155,160,064									
281,130 383,032 20,226 5,160 2,652,165 34,570 30,562 20,613,410 42 79,628,324 282,006,061 509,156 22,073,298 155,160,064									
34,570 30,562 20,613,410 42 79,628,324 282,006,061 509,156 22,073,298 155,160,064									
	34,570						30,562		
1,255,979 3,831,720 9,731,718 11,759 608,508 233,990	20,613,410 1,255,979		79,628,324 3,831,720	282,006,061 9,731,718	509,156 11,759		22,073,298 608,508		

Table 14 - Life Insurance Companies , Fraternal Beneficiary Societies- Premiums and Losses Paid - Iowa Business - 2023

	Premiums and Annuity Considerations Collected and Dividends								
Name of Company	Life	Annuities	Life Dividends	Annuity Dividends	A & H Group	A & H Credit			
Non-lowa Life Companies									
Lafayette Life Insurance Company	4,114,046	225,753	677,839						
Liberty Bankers Life Insurance Company Liberty National Life Insurance Company	229,934 1,862,243	7,743,744							
Life Insurance Company of North America	13,869,192								
Life Insurance Company of the Southwest	4,823,511	5,861,390	747						
Life of the South Insurance Company	6,200					14,197			
LifeCare Assurance Company									
LifeSecure Insurance Company LifeShield National Insurance Co.	6,531 46,950	256							
Lincoln Benefit Life Company	4,481,744	503,266	4,322						
Lincoln Heritage Life Insurance Company	744,541	10,237	134						
Lincoln Life & Annuity Company of New York	516,389	68,482							
Lincoln National Life Insurance Company	90,440,869	177,003,864	232,518						
Lombard International Life Assurance Company Loyal American Life Insurance Company	76 540		 93						
Loyal American Life insurance Company	76,549		93						
Lumico Life Insurance Company	1,007,029								
Madison National Life Insurance Company, Inc Manhattan Life Insurance Company	5,067,095 46,439	25,582	4 2,937						
Manhattan National Life Insurance Company	127,189		2,937						
ManhattanLife Insurance and Annuity Company	67,501		12,316						
ManhattanLife of America Insurance Company									
Massachusetts Mutual Life Insurance Company	51,693,693	113,029,230	19,609,068	8,761					
MassMutual Ascend Life Insurance Company	140,213	65,789,005							
MedAmerica Insurance Company MedMutual Life Insurance Company									
Merit Life Insurance Co.	8,503								
Metropolitan Life Insurance Company	46,062,552	4,178,120	3,163,085	5					
Metropolitan Tower Life Insurance Company	2,743,449	15,040,681	842,952						
Mid-West National Life Ins Co of Tennessee	17,209		85						
Midwestern United Life Insurance Company	746		1,061						
Minnesota Life Insurance Company	57,148,926	17,392,294	799,633			529,023			
MML Bay State Life Insurance Company Monitor Life Insurance Company of New York	348,968 91	1,800	9						
MONY Life Insurance Company	1,077,242		678,053						
Munich American Reassurance Company									
Munich Re US Life Corporation									
Mutual of America Life Insurance Company	17,323	2,007							
Mutual of Omaha Insurance Company Nassau Life and Annuity Company	365,736	20,657,465							
Nassau Life and Aimary Company Nassau Life Insurance Company	1,504,989	20,037,403	978,625						
Nassau Life Insurance Company of Kansas	19,952								
Nassau Life Insurance Company of Kansas National Benefit Life Insurance Company	156,523				466				
National Farmers Union Life Ins Company	74,835		345						
National Foundation Life Insurance Company National Guardian Life Insurance Company	4,061 7,232,439	 255,611	 11,912						
		200,011	11,012			-			
National Health Insurance Company National Life Insurance Company	90,889	 227 706	220 070						
National Life Insurance Company National Security Insurance Company	1,796,115	227,706	238,978	80					
National Security Life and Annuity Company									
National Teachers Associates Life Ins Co	2,164								
National Western Life Insurance Company	428,099	1,877,625	102						
Nationwide Life and Annuity Insurance Co	14,700,198	38,021,233	7,641						
Nationwide Life Insurance Company New England Life Insurance Company	21,105,008 1,280,604	80,621,691 2,300	246,629 9,423		485 				
New York Life Insurance & Annuity Corp	27,260,183	141,485,998	9,423						

				Losses and Be	enefits Paid				
Individual A & H	A & H Dividends	Life	Annuities	Other	A & H Group	A & H Credit	Individual A & H	Deposit Type Funds	Other Considerations
8,356		1,713,170	3,030,740				245,345		
757,922		580,513	9,651,323				615,647	1,068,044	
646,854		236,344	 627 509	73 			289,145 8,046,545		
14,222,366		13,878,979 787,502	627,598 6,576,869	1,352			6,046,545		
595,744		38,597	115,060				15,253		
14,944		47,864	 8,886,172	 575			1,875	 202 165	
833,990		10,778,194	0,000,172	5/5			3,155,253	382,165	
1,006		687,728	100,464	767					
149,516 37,760,100		4,737,217 95,109,704	238,244 247,774,799				97,221 19,992,648		
2,815,372		21,462	59,205				1,511,343		
1,207,329		275,817					1,279,752		
6,763,298		3,219,791	102,133				2,435,732		
618,744		17,012	400.457				756,143		
336 3,466,361		110,000 465,176	168,457				 2,107,335		
, ,		·					, ,		
3,794,966	 114,648	 42,849,449	 248,675,749	 160,294			 1,546,082	42,578,394	 12,203,576
103,689	114,040	452,321	71,756,482	100,294			76,834	42,576,394	12,203,370
1,849,610									
		2,345							
53,361,031		245,550,960	415,130,400	44,480			37,352,717		
7,898 29,157		6,398,637 26,097	7,821,915 13,408	24,371			 3,551		
		·							
2,342,291		48,244,699	58,451,838	20,000		168,415	830,388	543,475	27,339,720
2,342,291		698,559	52,128	1,337		100,415		545,475	27,339,720
		1,502					419		
40,733	18,083	4,517,268	49,826	3,661					
 7 444		4 700 047							45 457 000
7,114 19,216,763		1,736,247 	28,130,622				12,609 14,012,101	2,007	15,457,292
732,794		2,828,880	2,872,640				997,776		
1,781		7,285,078	403,967						
322,990		15,039					263,204		
		51,416							
622,366		267,722 	23,781				 119,235		
999,631		4,786,621	3,482,028	5,008			250,965		
15 020 100							15 072 721		
15,039,188 8,481		2,785,425	326,233	43,276			15,873,731 17,639		
 152,730							 49,639		
.02,. 00							.5,550		
		323,001	11,849,766	241			14 590		
1,247,736		2,187,635 5,891,206	11,161,213 105,390,884	3,267			14,580 835,274		
27,204		13,449,685	35,449,452	1,760			11,465		
		37,141,565	139,354,836					5,010,944	

Table 14 - Life Insurance Companies , Fraternal Beneficiary Societies- Premiums and Losses Paid - Iowa Business - 2023

	Premiums and Annuity Considerations Collected and Dividends								
Name of Company	Life	Annuities	Life Dividends	Annuity Dividends	A & H Group	A & H Credit			
Non-lowa Life Companies									
New York Life Insurance Company	73,358,627	11,488,939	32,553,934	278,845					
Northwestern Long Term Care Insurance Co Northwestern Mutual Life Insurance Company	217,497,396	51,151,290	 115,445,948	5,133,558					
NYLIFE Insurance Company of Arizona Occidental Life Ins Co of North Carolina	330,552 3,481,868	 343,216	406						
Oceanview Life and Annuity Company	89	66,091,179							
Ohio State Life Insurance Company	85,763	1,298,915	115						
Old American Insurance Company Old Republic Life Insurance Company	1,909,389 54,411								
Old United Life Insurance Company	54,411								
Omaha Insurance Company									
Omaha Supplemental Insurance Company									
Optimum Re Insurance Company Optum Insurance of Ohio, Inc.	1,460								
Oxford Life Insurance Company	879,732	7,122,150							
Ozark National Life Insurance Company	10,717,107	68	1,404						
Pacific Guardian Life Ins Company Limited	9,370	7,879,598							
Pacific Life & Annuity Company Pacific Life Insurance Company	34,597,148	74,265,734	33,801						
Pan-American Assurance Company	4,452								
Pan-American Life Insurance Company	2,186,944	1,220	164,016						
Park Avenue Life Insurance Company	163								
Parker Centennial Assurance Company PartnerRe Life Reinsurance Co of America									
Paul Revere Life Insurance Company	50,697								
Pekin Life Insurance Company	13,842,815	2,535,198	200			(148,920)			
Penn Insurance and Annuity Company	9,749,926	442,190							
Penn Mutual Life Insurance Company	28,294,498	2,073,638	2,216,541	603					
Philadelphia American Life Insurance Company PHL Variable Insurance Company	9,376 2,772,236	23,233							
Physicians Life Insurance Company	3,312,171	22,737							
Physicians Mutual Insurance Company		,							
Pioneer Mutual Life Insurance Company	233,363	23,100	2,868						
Plateau Insurance Company Primerica Life Insurance Company	906,757 20,077,701	150				1,118,879 			
Professional Insurance Company	2,153								
Protective Life and Annuity Ins Co	1,388								
Protective Life Insurance Company	56,328,650	29,048,137	2,476			(24,005)			
Provident American Life & Health Ins Company Provident Life And Accident Ins Company	4,175 2,163,793								
Provident Life and Casualty Insurance Co									
Pruco Life Insurance Company	67,746,364	55,015,957							
Prudential Insurance Company of America Puritan Life Insurance Company of America	34,869,355	17,470,770	17,733,542	1,405	4.050				
Reliable Life Insurance Company of America	78,560 754	1,474,928			1,659				
Reliance Standard Life Insurance Company	11,425,716	26,622,165	425						
ReliaStar Life Insurance Company	20,328,240	675,932	656,631						
ReliaStar Life Insurance Company of New York Renaissance Life & Health Ins Co of America	83,758		370						
Renaissance Life & Health Ins Co of America Reserve National Insurance Company	20 184,638								
Resource Life Insurance Company									
Revol One Insurance Company	63,974					731			
	1 1								
RGA Life and Annuity Insurance Company RGA Reinsurance Company		2,708,249							

Individual A & H A & H Dividends Life Annuities Other Group	A & H Credit	Individual	Damasit	
		A & H	Deposit Type Funds	Other Considerations
	 	5,791,009 5,037,616	43,000,000	8,688,793
21,102,001		6,370,528	2,222,239	
.,		2,826		
122,000			9	
		74,948		
,,		10,460,868		
,		54,645		
826,387 860,746 5,913,485				
1,111		1,795		
			2,101,046	
2,0 11,1 10		2,381,153		
		1,675,443		
711,334 9,485,967 9,512,706 6,272	129,908	693,259		
.,,				
		155,534 1,322,393	6,167,762	
7 - 17 - 17 - 17 - 17 - 17 - 17 - 17 -		6,210,108	371,817	
-,		6,828,337		13,859
30,011	226,981			
480 17,493,087 4,711			7,019	
4,632		2,300		
768,169 23,766,839 28,566,008 6,144		283,177	671,267	
140,418		170,925	, 	
2,863,538 1,891,875 583,506 1,644		1,841,929		
,		158,320		
10.004.040		11,186,427	1,166,454 3,109,179	 16,139,443
181 2,057				
		9,173,727		
05,004		14,757,384 72,836	335,000,000	
435,868		278,356		
9,533,944 86,819 490		2,832,083		
51				
19,574			(124,500,000)	
4,914,993 16,534,708 147,432,283		12,070,254		

Table 14 - Life Insurance Companies , Fraternal Beneficiary Societies- Premiums and Losses Paid - Iowa Business - 2023

	Pre	miums and Anni	uity Considera	tions Collected	d and Dividends	
Name of Company	Life	Annuities	Life Dividends	Annuity Dividends	A & H Group	A & H Credit
Non-lowa Life Companies						
S.USA Life Insurance Company, Inc. Sagicor Life Insurance Company Savings Bank Mutual Life Ins Co of MA SBLI USA Life Insurance Company, Inc. SCOR Global Life Americas Reinsurance Co	622,517 1,232,520 1,625,116 8,637	12,389,025 11,037,528 190,000 	 5 28,382 3,043 	 	 	
SCOR Global Life Reinsurance Co of Delaware SCOR Global Life USA Reinsurance Company Securian Life Insurance Company Security Benefit Life Insurance Company Security Life Of Denver Insurance Company	10,813,879 161,385 6,094,571	991,379 43,913,002	 3,011 3,379 136	 	 	 7,896
Security Mutual Life Ins Company of New York Security National Life Insurance Company Sentinel Security Life Insurance Company Sentry Life Insurance Company Shelter Life Insurance Company	288,570 100,534 141,080 132,458 3,231,670	7,819 18,878,574 8,315,999 19,409	11,374 1,026 54,498	 	 152,542	
ShelterPoint Insurance Company Shenandoah Life Insurance Company SILAC Insurance Company Standard Insurance Company Standard Life and Accident Insurance Company	78,395 180,909 16,859,572 96,357	49,111,709 13,866,270	 422 9,951 281	 	 	
Standard Life and Casualty Insurance Company Standard Security Life Ins Co of New York Starmount Life Insurance Company State Farm Life Insurance Company State Life Insurance Company	1,927 3,201 11,805 72,001,612 6,925,863	 11,516,076 1,892,566	150 10,742,426 4,855	 1,620	 	
State Mutual Insurance Company Stellar National Life Insurance Company Sterling Investors Life Insurance Company Sterling Life Insurance Company Sun Life and Health Insurance Company (U.S.)	276,121 3,559 6,657 245,201	647,347 	14,453 	 	 	
Sun Life Assurance Company of Canada Surency Life & Health Insurance Company Surety Life Insurance Company Swiss Re Life & Health America Inc. Talcott Res Intl Life Reassurance Corp	7,849,923 24,456 	 	554,796 	 	 	
Talcott Resolution Life and Annuity Ins Co Talcott Resolution Life Insurance Company Talcott Resolution Life Insurance of America Texas Life Insurance Company TIAA-CREF Life Insurance Company	7,831,229 223,984 1,809,140 495,729 2,792,071	3,093,379 1,716,619 301,449,583 3,268,397	 12 1,184,211 5,956	 103,435,417 	 	
Tier One Insurance Company Trans World Assurance Company Transamerica Financial Life Ins Company TruSpire Retirement Insurance Company Trustmark Insurance Company	13,404 18,671 30,168 2,336 1,256,733	120 707,462 8,664	 2,014	 	 	
Trustmark Life Insurance Company J.S. Financial Life Insurance Company Jnified Life Insurance Company Jnimerica Insurance Company Jnion Fidelity Life Insurance Company	8,721 978,915 42,528 7,780 73,441	 4,720 	 	 	 	
Union Labor Life Insurance Company Union Security Insurance Company United American Insurance Company United Fidelity Life Insurance Company United Heritage Life Insurance Company	417,888 330,551 20,835 66,073 1,808,102	251,249 18,023 1,744	6,214 4,011 708 226	 	 	

		Losses and Benefits Paid							
Individual A & H	A & H Dividends	Life	Annuities	Other	A & H Group	A & H Credit	Individual A & H	Deposit Type Funds	Other Considerations
406,802		103,057	2,610,504				311,030		
		417,395	13,166,521					105,255	
71,354		3,680,455 33,710	119,322				 80,487		
 1,478,734		 14,077,238	3,387,526				 686,891		
		236,361 8,912,537	18,044,449 191,402	2,412,907					
 115		17,512 88,889	2,785						
176,468		131,492	9,424,542				179,793	74,646,745	
12,267		47,368 2,212,197	7,790,267 115,998	6,381	27,331		 21,984	 7,819	
300									
662,615		151,727	216,596				696,469		
7,126,299 25,137,169		288,437 9,474,264	74,215,861 23,509,888				8,144,558 12,577,622	13,269,062 572,731	 8,201,670
711,634		65,306	21,834	31			324,243		
7,914									
6,824 521,389		31,726					1,508 640,004		
521,569		50,875,390	22,698,914	553,343			040,004	27,474	
1,232,409		812,766	4,431,466	5,282			2,606,347	41,981	
10,577,168		565,184					2,741,870		
1,406,560		 8,760	8,693				 1,836,005		
82,771 125,349		10,000					57,407 503,519		
41,417,400		21,618,136	1,582				25,276,637		
		12,551							
			43,042						
11,306		16,117,845	45,882,857	75,273			1,598		255,395
59,975		1,112,783	38,466,780	3,059			96,569	7,200,422	2,843,167
154,124		633,163 223,523	551,206,436 					2,897,072	
61,497		1,611,647	4,649,447					560,157	
427,090							217,954		
 8,728		 63,431	6,883 252,813,405						 176,739,417
542,223		540,201	154,392	1,291			68,908		
1,240,336		45,000 3 313 808	 57,950				1,011,335 		
2,731,472		3,313,898 77,654	140,350				2,346,420		
1,163,220 160,792		 137,655	 128,040				736,594		
3,290,386 1,289,178	84,605	281,015 2,282,687	2,853,982	 3,287			592,315 1,949,910		 25,228
2,474,718		71,773 260,993	158,483 4,155	(158)			2,566,629	 4	
7,990		1,365,051	79,622	(150)			5,693	3,853	

Table 14 - Life Insurance Companies , Fraternal Beneficiary Societies- Premiums and Losses Paid - Iowa Business - 2023

	Pr	emiums and Ann	uity Considera	tions Collecte	d and Dividends	
Name of Company	Life	Annuities	Life Dividends	Annuity Dividends	A & H Group	A & H Credit
Non-lowa Life Companies						
United Home Life Insurance Company United Insurance Company of America United National Life Insurance Co of America United of Omaha Life Insurance Company	593,759 10,120 70 38,065,649	 19,800,592	 151	 	 	
United States Life Ins Co in the City of NY	59,649	84,229	548		30,913	
United World Life Insurance Company UnitedHealthCare Insurance Company Unity Financial Life Insurance Company Universal Guaranty Life Insurance Company Unum Insurance Company	10,058 2,325,511 140,698 185,744 31,066	24,542	 11,460 	 	207,265,113 	
UNUM Life Insurance Company of America USA Life One Insurance Company of Indiana USAA Life Insurance Company USAble Life Vantis Life Insurance Company	14,393,592 20 3,728,901 53,701 47,333	24,895,169 2,000	22,536 195,785 454	 	 2,162 	
Variable Annuity Life Insurance Company Voya Retirement Insurance and Annuity Co Washington National Insurance Company West Coast Life Insurance Company Western and Southern Life Insurance Company	355,152 430,603 3,459,103 143,584	11,236,153 83,432,345 28,303 12,672	9,576 371,353 63,292	 	 	
Western United Life Assurance Company Western-Southern Life Assurance Company Wilcac Life Insurance Company William Penn Life Insurance Co of New York Wilton Reassurance Company	182,853 557,215 20,131	8,090,954 41,182,847 	36,009 	 	 3,961 	
Wilton Reassurance Life Company of New York Wysh Life and Health Insurance Company Zurich American Life Insurance Company	43,334 8,360 1,929,799	 1,352,359	 	 	 	
Total Non-lowa Life Companies	1,614,005,192	3,359,735,361	230,144,900	108,899,121	318,924,880	5,319,788
Total Life Companies	1,998,515,106	4,620,747,729	245,128,952	108,900,833	318,924,880	6,041,612

REPORT OF IOWA INSURANCE DIVISION

			Losses and Benefits Paid							
Individual A & H	A & H Dividends	Life	Annuities	Other	A & H Group	A & H Credit	Individual A & H	Deposit Type Funds	Other Considerations	
		284,191								
633,564		31,460					568,669			
2,665,488							521,632			
36,340,655		30,696,951	14,001,130	3,382			23,946,165	18,203,418	3,000	
651		48,169	887,676	240	377		53,776			
12,117,140		15,192	6,113				13,720,562			
72,811,914		1,420,670			172,135,726		63,470,264			
		95,240						2,840,253		
		402,472	224,789							
1,931,790		198,278		336			242,718			
24,180,546		7,788,332	11,357	(165)			14,105,807			
,		2,398								
1,250,335		2,859,754	9,627,581				1,045,607			
55,078		4,715					11,177			
		40,000	46,955							
			34,481,098					7,791,254		
		2,856,870	112,814,944					55,229		
70,498,258		1,095,381	2,560,865				54,075,730			
70,430,230		11,361,270	301,730	3,745						
6,625		229,624	154,997				970			
40.500			4 050 000				40.474			
13,536			4,958,282				19,171			
		231,412	17,724,135	4.070	42.050			218,003		
3,251		2,295,764	615,643	1,278	13,250		83			
		 4,214,214	1,239							
		4,214,214								
915		81,542	159,599							
48										
241,864		654,362	4,045,395				407,538			
1,125,669,309	6,978,853	1,987,053,950	6,848,782,374	29,597,308	271,593,878	1,484,396	790,559,594	767,609,599	449,322,495	
1,262,856,599	6,978,853	2,425,422,248	10,855,226,790	43,271,878	271,519,320	2,002,929	935,963,277	6,418,513,306	3,832,922,672	

Table 14 - Life Insurance Companies , Fraternal Beneficiary Societies- Premiums and Losses Paid - Iowa Business - 2023

	Premiums and Annuity Considerations Collected and Dividends							
Name of Company	Life	Annuities	Life Dividends	Annuity Dividends	A & H Group	A & H Credit		
Non-Iowa Fraternal Beneficiary Societies								
1891 Financial Life Assured Life Association BetterLife Catholic Financial Life Catholic Fraternal Life	81,075 6,475 1,858,799 1,012,395 151,179	166,840 2,100 1,821,319 1,014,026 12,553	1,122 1,699 135,822 27,100	 	 	 		
Catholic Life Insurance Catholic Order of Foresters Catholic United Financial Croatian Fraternal Union of America CSA Fraternal Life	3,844,158 257,506 3,133 86,323	5,119,028 94,827 149,378	762,756 1,397 625	 	 	 		
Czech Catholic Union Everence Association, Inc. First Catholic Slovak Ladies Association of the U.S.A. First Catholic Slovak Union of USA & Canada GBU Financial Life	2,987 18,304 212,831 500 13,381	10,000 870,482 775,318 7,028,325 3,993,570	2,380 101,332 1 2,711	 	 	 		
GCU Gleaner Life Insurance Society Independent Order of Foresters Knights of Columbus KSKJ LIFE	15,073 72,679 3,412,558 22,379,414 373,375	6,860,435 1,120,946 317,719 78,702	52 2,941 121,213 5,500,365 2,918	2,751 	 	 		
Modern Woodmen of America Polish National Alliance of the US of North America Royal Neighbors of America Sons of Norway Thrivent Financial for Lutherans	7,058,090 2,493,573 160,480 66,830,977	22,678,864 1,029,252 25,198 146,661,036	246,140 16 31,889 1,350 16,031,749	 44,910	 	 		
Travelers Protective Assoc of America Western Catholic Union Woman's Life Insurance Society Woodmen of The World Life Ins Society	200,906 2,633 1,221,907	6,932,735 615,889	 505 152,302	 	 	 		
Total Non-lowa Fraternal Beneficiary Societies	111,770,711	207,378,542	23,128,385	47,661				

			Losses and Benefits Paid							
Individual A & H	A & H Dividends	Life	Annuities	Other	A & H Group	A & H Credit	Individual A & H	Deposit Type Funds	Other Considerations	
228,838 	 	302,230 12,530 2,324,806 1,862,365 123,594	1,199,148 127,910 6,563,817 1,637,025 514	 8,633 	 	 	202,491 	 121 	 	
207,921 285,267 56	 	3,208,474 402,485 18,346	10,617,675 1,137,111 	 	 	 	46,369 	 145,595 124 	 	
663,066 	 	10,878 1,500 3,315,486 40,951	1,577,601 2,410,754 2,908,411 954,373	3,001 	628,939 	 	 	138,209 4,586 	 	
70,394 3,082,199	 	206 48,339 3,407,352 20,084,195 159,812	2,007,708 831,245 22,220,819 524,924	 11,501 	 	 	660 425 964,148	 16,285,800 	13,952 	
181 13,066 16,120,570	 419,443	7,605,537 5,726 1,484,697 211,079 84,324,466	38,574,143 1,427,206 586,295 184,549,389	93,077 316,643	 57,068	 	13,248 23,916,024	1,607 679,469	 	
1,451 113,204 114,042	 5,340	149,487 9,224 1,548,287	4,503,918 393 1,775,713	 26,227	 	 	146,300 42,897	 68,160	 	
20,900,255	424,783	130,662,052	286,136,092	459,082	686,007		25,332,562	17,323,671	13,952	

INDEX

Annual Fees	V
Appropriation, Receipts, Transfers, Disbursements and Balances (General Office)	. vi
Auditors of State (ex officio Commissioners of Insurance)	. ii
Changes during period of report	. iii
Commissioners of Insurance	. ii
Companies Admitted and/or Licensed during period of report	. iii
Companies Ceased Operating in Iowa during period of report	iv
County Mutual Insurance Associations	
Assets	142
Assessments, Premiums and Fees.	
Disbursements	
Income	
Liabilities	
Losses Paid	
Surplus	
Division Expenses	
Fees and Premium Taxes Collected	
Fire, Casualty and Multiple Line Companies (Iowa)	
Assets	1
Financial Statement Summaries.	
Liabilities	
Surplus.	
Underwriting and Investment Exhibit.	
-	
Fire, Casualty and Multiple Line Companies (Iowa and Non-Iowa)	17
Assets	
Capital Stock.	
Direct Losses Paid (Iowa Business Only)	
Direct Premiums Written (Iowa Business Only)	
Liabilities	
Paid in and Contributed Surplus	
Surplus.	17
Health Organizations (Iowa and Non-Iowa)	
Assets	
Capital & Surplus Account	
Liabilities	
Premium, Losses, Enrollment & Utilization.	
Statement of Revenue & Expense	. 129
Life Insurance Companies, (Iowa)	
Assets	
Financial Statement Summaries	
Iowa in Force	
Liabilities and Surplus	
Premiums and Losses Paid Exhibit (Iowa Business).	
Summary of Operations - Accrual Basis	
Surplus Account.	
Total in Force	151

Life Insurance Companies, Fratern Beneficiary Socities (Iowa and Non-Iowa)	
Admitted Assets	
Capital Stock	
lowa in Force	151
Liabilities, Except Capital and Surplus.	151
Paid in and Contributed Surplus	151
Total in Force	151
Total Premiums and Losses Paid Exhibit (Iowa Business)	161
Unassigned Funds (Surplus)	151
Mortgage Guaranty Insurers (Non-lowa)	
Assets	113
Capital Stock	
Liabilities.	
Losses Paid (Iowa Business Only).	
Paid in and Contributed Surplus.	
Premium Written (Iowa Business Only).	
Surplus	
Name Changes.	
5	
Premium Tax	Vİ
Reciprocal Exchanges (Non-lowa)	
Admitted Assets	
Direct Losses Paid (Iowa Business Only).	115
Direct Premiums Written (Iowa Business Only)	115
Liabilities.	114
Paid in and Contributed Surplus	114
Surplus	114
State Mutual Insurance Associations	
Assets	103
Financial Statement Summaries	110
Liabilities and Surplus	
Direct Losses Paid (Iowa Business Only)	
Direct Premiums Written (Iowa Business Only)	
Surplus	
Underwriting and Investment Exhibit.	
Withdrawals, Mergers, etc.	