

ANNUAL STATEMENT

For the Year Ended December 31, 2019 OF THE CONDITION AND AFFAIRS OF THE

MNL Reinsurance Company

	00431 , 0043 nt Period) , (Prior Pe		npany Code	00000	Employer's	ID Number	27-4013872
Curre Organized under the Laws of	,	lowa	State	of Domicile or I	Port of Entry		lowa
Country of Domicile				d States	on on Linay		
			_				
Licensed as business type:	·			rnal Benefit Sod	cieties []	40/24/20	40
Incorporated/Organized Statutory Home Office	12/30/201 4350 V	u Vestown Parkway	_ Commenced	Business	West Dee	12/31/20	
Statutory Florite Office		reet and Number)		_ '		Moines, IA, US State, Country and	
	(3)	reet and Number)	1050		, ,	State, Country and	zip code)
Main Administrative Office				Westown Parks Street and Number)	way		
West Des	Moines, IA, US 50266		,	,	515-440-5	500	
(City or Town	n, State, Country and Zip Code)			(Are	ea Code) (Telep	ohone Number)	
Mail Address	4350 Westown F		,			nes, IA, US 502	
	(Street and Number or	P.O. Box)		((City or Town, State	, Country and Zip Co	ode)
Primary Location of Books an	d Records			4350 West	own Parkway		
				(Street a	nd Number)		
	Moines, IA, US 50266 n, State, Country and Zip Code)	,		(Area Code	515-440-5) (Telephone No		ion)
, ,	, , , , , , , , , , , , , , , , , , , ,			N/A	, (Totophone Ni	Joij (Exicits)	···,
Internet Web Site Address _				IN/A			
Statutory Statement Contact	Da	niel E Edsen	,			5-440-5500	
DEDSEN	@SFGMEMBERS.COM	(Name)		(A	rea Code) (Tele 877-586-0	ephone Number) 1249	(Extension)
	(E-Mail Address)				(Fax Numb	er)	
		OF	FICERS				
Name		Title		Name			Title
Estanduan Emush Dinaha	,	Chairman and Chief		nian Damal Han		CVD Company	O
Esfandyar Eruch Dinsha	<u>. Exec</u>	utive Officer	<u> </u>	rian Darrel Han	sen, _		Counsel & Secretary orate Actuary &
David Christopher Attawa	y #, Chief F	inancial Officer		Timothy Al Reu	ier,		nted Actuary
		OTHER	OFFICE	RS			
Theresa Baird Kuiper	, AVP	& Treasurer			,		
		DIDECTOR	COD TOU	CTEEC			
Donald Thomas Lyons	Fefandya	DIRECTORS r Eruch Dinshaw		る I EEる rian Darrel Han	cen	Steven (Craig Palmitier
Heather Lynn Kreager		I LIUCII DIIISIIAW		nan Daner Han		Stevenic	naig Faiitillei
State of	lowa						
County of	Polk	ss					
,							
The officers of this reporting entit							
above, all of the herein described that this statement, together with							
liabilities and of the condition and							
and have been completed in acco							
may differ; or, (2) that state rules knowledge and belief, respectivel	or regulations require diffe	rences in reporting not of this attestation by th	t related to accou	inting practices a	nd procedures, a	ccording to the b	est of their information
when required, that is an exact of							
regulators in lieu of or in addition			3,			0 ,	,
Esfandyar Eruch			Darrel Hansen		D	avid Christophe	er Attaway
President, Chairman and C	nief Executive Officer	SVP, Genera	al Counsel & Se	ecretary		Chief Financia	l Officer
				a. Is this	an original filing	?	Yes [X] No []
Subscribed and sworn to before				b. If no:			
day of	, 2020	•			ite the amendmei	nt number	
					te filed mber of pages att	tached	
				S. INUI	innei oi hades all	.acritcu	

ASSETS

1103. 0 <th></th> <th></th> <th></th> <th></th> <th></th> <th></th>						
			ļ ,			
Bearing (Schreider D)			1	2	3	4
1. Blood (Statembra D)			Assets	Nonadmitted Assets		
2. Stocks (Stocks) (Stocks) (D)	1	Panda (Sahadula D)			, ,	
2 - 1 Preferred stocks					07 ,277 ,000	70,010,044
3	2.		0.000.000		0 000 000	0 000 000
3. Mortgage learns on real estate (Schedule B) 3. 2 Diret than first feirs 3. 2 Diret than first feirs 4. Real estate (Generale A) 4. 1 Proporties coopied by the company gloss 5. — environmence) 4. 2 Properties held for the production of recore (loss \$ — environmence) 4. 3 Properties held for the production of recore (loss \$ — environmence) 5. Cant (6 — 0.0 dS, 911, Schedule E-Pert 2) and short-ferm investments (7 — 3, 369, 149, Schedule E-Pert 2) and short-ferm investments (8 — 0. dS, 911, Schedule E-Pert 2) and short-ferm investments (8 — 0. dS, 911, Schedule E-Pert 2) and short-ferm investments (8 — 0. dS, 911, Schedule E-Pert 2) and short-ferm investments (8 — 0. dS, 911, Schedule E-Pert 2) and short-ferm investments (8 — 0. dS, 911, Schedule E-Pert 2) and short-ferm investments (8 — 0. dS, 911, Schedule E-Pert 2) and short-ferm investments (8 — 0. dS, 911, Schedule E-Pert 2) and short-ferm investments (8 — 0. dS, 911, Schedule E-Pert 2) and short-ferm investments (8 — 0. dS, 911, Schedule E-Pert 2) and short-ferm investments (8 — 0. dS, 911, Schedule E-Pert 2) and short-ferm investments (8 — 0. dS, 911, Schedule E-Pert 2) and short-ferm investments (8 — 0. dS, 911, Schedule E-Pert 2) and short-ferm investments (8 — 0. dS, 911, Schedule E-Pert 2) and short-ferm investments (8 — 0. dS, 911, Schedule E-Pert 2) and short-ferm investments (9 — 0. dS, 911, Schedule E-Pert 2) and short-ferm investments (9 — 0. dS, 911, Schedule E-Pert 2) and short-ferm investments (9 — 0. dS, 911, Schedule E-Pert 2) and short-ferm investments investments (9 — 0. dS, 911, Schedule E-Pert 2) and schedule E-Pert 2 and short-ferm investments investments (9 — 0. dS, 911, Schedule E-Pert 2) and schedule investments (9 — 0. dS, 911, Schedule E-Pert 2) and schedule E-Pert 2 and schedule investments (9 — 0. dS, 911, Schedule E-Pert 2) and schedule investments (9 — 0. dS, 911, Schedule E-Pert 2) and schedule investments (9 — 0. dS, 911, Schedule E-Pert 2) and schedule investments (9 — 0. dS, 911, Schedule E-Pert 2) and schedule investments					, ,	, ,
3.1 First terms		2.2 Common stocks	0		0	0
3.2 Other than first liters	3.	Mortgage loans on real estate (Schedule B):				
4. Real estate (Scheduld A): 4. 1 Properties coursed by the company (less \$ - encombances) 4. 2 Properties hald for the production of income (loss \$ - encombances) 5. Carb (8 - 10.45, 011. Schedule FPart I), cash equivalents (5 3.49, 143. Schedule FPart I), cash equivalents (6 3.49, 143. Schedule FPart I), cash equivalents (6 3.49, 143. Schedule FPart I), cash equivalents (7 3.49, 143. Schedule FPart I), cash equivalents (8 3.49, 143. Schedule FPart I), cash equivalents (8 3.49, 143. Schedule FPart I), cash equivalents (9 3.49, 143. S		3.1 First liens			0	0
4. Real estate (Scheduld A): 4. 1 Properties coursed by the company (less \$ - encombances) 4. 2 Properties hald for the production of income (loss \$ - encombances) 5. Carb (8 - 10.45, 011. Schedule FPart I), cash equivalents (5 3.49, 143. Schedule FPart I), cash equivalents (6 3.49, 143. Schedule FPart I), cash equivalents (6 3.49, 143. Schedule FPart I), cash equivalents (7 3.49, 143. Schedule FPart I), cash equivalents (8 3.49, 143. Schedule FPart I), cash equivalents (8 3.49, 143. Schedule FPart I), cash equivalents (9 3.49, 143. S		3.2 Other than first liens			0	0
4.1 Proporties occupied by the company (loss 1	4.	Real estate (Schedule A):				
S		,				
4.2 Proporties held for the production of income (leas \$ = enculmanaces)					0	0
(incis 3		·				
4. 2 Properties hold for sale (loses \$ s encumbrances) \$ 0 0 0 0 0 0 0 0 0 0 0 0 0 0 0 0 0 0		·			0	0
S encurrisonness)					JU	0
S. Cash (S		·				
S					0	0
Investments (\$ 0 , Schedule DA)	5.	Cash (\$10,405,911 , Schedule E-Part 1), cash equivalents				
Investments (\$ 0 , Schedule DA)						
5. Contract loss (including 3 premium notes)			13,905.059		13,905.059	1,823.542
7. Derivatives (Schedulde DB).	6					
8. Other invested assets (Schedule BA) 1,550,682 1,551,484 0.0 0 0.0 0.0 0.0 0.0 0.0 0.0 0.0 0.0						
9. Recoivables for socialities 1. Securities lending reinvested collateral assets (Schedule DL) 1. Aggregate write-ins for invested assets 1. Title plants less 3 1.	ı					
10. Securities lending reinvested collisteral assets (Schedule DL)	1	· · · · · · · · · · · · · · · · · · ·				
11. Aggregate write-ins for invested assets 0.0 0.0 0.84,733,351 0.84,7	1					_
12 Subtratis, cash and invested assets (Lines 1 to 11)	10.					0
12 Subtotals, cash and invested assets (Lines 1 to 11)	11.	55 5				
13. Title plants less \$	12.	Subtotals, cash and invested assets (Lines 1 to 11)	84,733,351	0	84,733,351	81,390,940
Investment income due and accrued	13.					
14. Investment income due and accrued		only)			0	0
15. Premiums and considerations: 15.1 Uncollected premiums, agent's balances in the course of collection 15.2 Deferred premiums, agent's balances and installments booked but deferred and not yet due (including \$	14	**				
15.1 Uncollected premiums and agents' balances in the course of collection	i					010,040
Collection	15.					
15.2 Deferred premiums, agents' balances and installments booked but deferred and not yet due (including \$						•
Deferred and not yet due (including \$ earned but unbilled premiums)					J	0
but unbilled premiums)						
15.3 Accrued retrospective premiums (\$		deferred and not yet due (including \$earned				
Contracts subject to redetermination (\$ 0 0 0 0 0 0 0 0 0		but unbilled premiums)			0	0
Contracts subject to redetermination (\$ 0 0 0 0 0 0 0 0 0		15.3 Accrued retrospective premiums (\$				
16. Reinsurance:					0	0
16.1 Amounts recoverable from reinsurers	16					
16.2 Funds held by or deposited with reinsured companies	10.				0	0
16.3 Other amounts receivable under reinsurance contracts						
17. Amounts receivable relating to uninsured plans 0 0 0 18.1 Current federal and foreign income tax recoverable and interest thereon 0 0 0 18.2 Net deferred tax asset 0 0 0 0 20. Electronic data processing equipment and software. 0 0 0 21. Furniture and equipment, including health care delivery assets (s 0 0 0 22. Net adjustment in assets and liabilities due to foreign exchange rates 0 0 0 23. Receivables from parent, subsidiaries and affiliates 1,346,179 1,346,179 1,509,680 24. Health care (\$) and other amounts receivable. 0 0 0 0 25. Aggregate write-ins for other-than-invested assets 989,452,736 0 989,452,736 1,088,998,380 26. Total assets excluding Separate Accounts, Segregated Accounts and Protected Cell Accounts (Lines 12 to 25) 2,190,715,589 0 2,190,715,589 2,190,715,589 2,190,715,589 2,190,715,589 2,104,830,586 DETAILS OF WRITE-INS 1101. 0 0 0 0 0 0 0 0 0 0 0 0						_
18.1 Current federal and foreign income tax recoverable and interest thereon .0 .0 18.2 Net deferred tax asset. .0 .0 19. Guaranty funds receivable or on deposit .0 .0 20. Electronic data processing equipment and software. .0 .0 21. Furniture and equipment, including health care delivery assets (s) .0 .0 (S) .0 .0 .0 22. Net adjustment in assets and liabilities due to foreign exchange rates .0 .0 .0 23. Receivables from parent, subsidiaries and affiliates .1,346,179 .1,346,179 .1,346,179 .1,509,680 24. Health care (\$) and other amounts receivable .0 .0 .0 .0 25. Aggregate write-ins for other-than-invested assets .989,452,736 .0 .989,452,736 .1,088,998,380 26. Total assets excluding Separate Accounts, Segregated Accounts and Protected Cell Accounts (Lines 12 to 25) .2,190,715,589 .0 .2,190,715,589 .2,190,715,589 .2,190,715,589 .2,190,715,589 .2,190,715,589 .2,190,715,589 .2,190,715,589 .2,190,715,589 .0 .2,190,715,589 .0 .2,190,715,589 .0 .2,190,715,589 .0 .2,						
18.2 Net deferred tax asset	17.	Amounts receivable relating to uninsured plans			0	0
19. Guaranty funds receivable or on deposit	18.1	Current federal and foreign income tax recoverable and interest thereon			0	0
20. Electronic data processing equipment and software	18.2	Net deferred tax asset			0	0
20. Electronic data processing equipment and software	19.	Guaranty funds receivable or on deposit	<u> </u>		0	0
21. Furniture and equipment, including health care delivery assets (\$	20.	· · · · · · · · · · · · · · · · · · ·	i e			0
S	ı	- 1				
22. Net adjustment in assets and liabilities due to foreign exchange rates 0 0 0 23. Receivables from parent, subsidiaries and affiliates 1,346,179 1,346,179 1,509,680 24. Health care (\$) and other amounts receivable. 0 0 0 25. Aggregate write-ins for other-than-invested assets 989,452,736 0 989,452,736 1,088,998,380 26. Total assets excluding Separate Accounts, Segregated Accounts and Protected Cell Accounts (Lines 12 to 25). 2,190,715,589 0 2,190,715,589 2,104,830,586 27. From Separate Accounts, Segregated Accounts and Protected Cell Accounts 0 <					n	Λ
23. Receivables from parent, subsidiaries and affiliates	22					
24. Health care (\$) and other amounts receivable 0 0 0 25. Aggregate write-ins for other-than-invested assets		,				
25. Aggregate write-ins for other-than-invested assets 989,452,736 0 989,452,736 1,088,998,380 26. Total assets excluding Separate Accounts, Segregated Accounts and Protected Cell Accounts (Lines 12 to 25) 2,190,715,589 0 2,190,715,589 2,104,830,586 27. From Separate Accounts, Segregated Accounts and Protected Cell Accounts (Lines 26 and 27) 2,190,715,589 0 2,190,715,589 0 2,104,830,586 DETAILS OF WRITE-INS 1101. 0 0 0 0 1102. 0 0 0 1103. 1108. Summary of remaining write-ins for Line 11 from overflow page 0 0 0 0 0 0 0 0 0 0 0 0 0 0 0 0 0 0 0	i				· · ·	
26. Total assets excluding Separate Accounts, Segregated Accounts and Protected Cell Accounts (Lines 12 to 25)	i					
Protected Cell Accounts (Lines 12 to 25). 2, 190,715,589 0 2,104,830,586 27. From Separate Accounts, Segregated Accounts and Protected Cell Accounts. 0 0 0 28. Total (Lines 26 and 27) 2,190,715,589 0 2,104,830,586 DETAILS OF WRITE-INS 1101. 0 0 0 1102. 0 0 0 11103. 0 0 0 11198. Summary of remaining write-ins for Line 11 from overflow page 0 0 0 0 11199. Totals (Lines 1101 through 1103 plus 1198) (Line 11 above) 0 0 0 0 2501. LLC Note Guarantee 989,452,736 989,452,736 989,452,736 1,088,998,380 2502. 0 0 0 2503. Summary of remaining write-ins for Line 25 from overflow page 0 0 0 0 0 0 2 0 0 0 0 0 0 0 0 0 0 0 0	25.	Aggregate write-ins for other-than-invested assets	989,452,736	J0	989 , 452 , 736	1,088,998,380
27. From Separate Accounts, Segregated Accounts and Protected Cell Accounts. 0<	26.					
27. From Separate Accounts, Segregated Accounts and Protected Cell Accounts. 0<		Protected Cell Accounts (Lines 12 to 25)	2,190,715,589	0	2,190,715,589	2, 104, 830, 586
Cell Accounts. 0 0 0 28. Total (Lines 26 and 27) 2,190,715,589 0 2,190,715,589 2,104,830,586 DETAILS OF WRITE-INS 1101. 0 0 0 1102. 0 0 0 1103. 0 0 0 1198. Summary of remaining write-ins for Line 11 from overflow page 0 0 0 1199. Totals (Lines 1101 through 1103 plus 1198) (Line 11 above) 0 0 0 2501. LLC Note Guarantee 989,452,736 989,452,736 1,088,998,380 2502. 0 0 0 2503. 0 0 0 2508. Summary of remaining write-ins for Line 25 from overflow page 0 0 0	27.					
28. Total (Lines 26 and 27) 2,190,715,589 0 2,190,715,589 2,104,830,586 DETAILS OF WRITE-INS 1101.					0	0
DETAILS OF WRITE-INS 0 0 0 1101.	28					2 104 830 586
1101. 0 0 0 1102. 0 0 0 1103. 0 0 0 1198. Summary of remaining write-ins for Line 11 from overflow page 0 0 0 0 1199. Totals (Lines 1101 through 1103 plus 1198) (Line 11 above) 0 0 0 0 2501. LLC Note Guarantee. 989,452,736 989,452,736 1,088,998,380 2502. 0 0 0 2503. 0 0 0 2598. Summary of remaining write-ins for Line 25 from overflow page 0 0 0		,	2,100,710,000		2,100,710,003	2,107,000,000
1102. 0 0 0 1103. 0 0 0 1198. Summary of remaining write-ins for Line 11 from overflow page 0 0 0 0 1199. Totals (Lines 1101 through 1103 plus 1198) (Line 11 above) 0 0 0 0 2501. LLC Note Guarantee. 989,452,736 989,452,736 1,088,998,380 2502. 0 0 0 2503. 0 0 0 2598. Summary of remaining write-ins for Line 25 from overflow page 0 0 0	i				0	0
1103. 0 0 0 1198. Summary of remaining write-ins for Line 11 from overflow page 0 0 0 0 1199. Totals (Lines 1101 through 1103 plus 1198) (Line 11 above) 0 0 0 0 0 2501. LLC Note Guarantee. 989,452,736 989,452,736 989,452,736 1,088,998,380 2502. 0 0 0 0 2503. 0 0 0 2598. Summary of remaining write-ins for Line 25 from overflow page .0 0 0	i					0
1198. Summary of remaining write-ins for Line 11 from overflow page .0 <td>1102.</td> <td></td> <td>ļ</td> <td> </td> <td></td> <td>0</td>	1102.		ļ	 		0
1199. Totals (Lines 1101 through 1103 plus 1198) (Line 11 above) 0 0 0 0 2501. LLC Note Guarantee	1103.		ļ	ļ	0	0
1199. Totals (Lines 1101 through 1103 plus 1198) (Line 11 above) 0 0 0 0 2501. LLC Note Guarantee	1198.	Summary of remaining write-ins for Line 11 from overflow page	0	0	0	0
2501. LLC Note Guarantee	1199.	Totals (Lines 1101 through 1103 plus 1198) (Line 11 above)	0	0	0	0
2502. 0 0 2503. 0 0 2598. Summary of remaining write-ins for Line 25 from overflow page 0 0	2501.		989 452 736		989 452 736	1 088 998 380
2503	i					
2598. Summary of remaining write-ins for Line 25 from overflow page						n
					_	U
2599. Totals (Lines 2501 through 2503 plus 2598) (Line 25 above) 989,452,736 0 989,452,736 1,088,998,380						0
	2599.	Totals (Lines 2501 through 2503 plus 2598) (Line 25 above)	989,452,736	0	989,452,736	1,088,998,380

LIABILITIES, SURPLUS AND OTHER FUNDS

	LIABILITIES, SURPLUS AND UTHER FU	1	2
	2 404 000 020 (5 111 5 11 0000000)	Current Year	Prior Year
	Aggregate reserve for life contracts \$2, 104, 099, 026 (Exhibit 5, Line 9999999) less \$	2,104,099,026	2,021,313,921
2.	Aggregate reserve for accident and health contracts (including \$	0	0
	Contract claims:		
	4.1 Life (Exhibit 8, Part 1, Line 4.4, Col. 1 less sum of Cols. 9, 10 and 11)		
5.	4.2 Accident and health (Exhibit 8, Part 1, Line 4.4, sum of Cols. 9, 10 and 11)		
	unpaid (Exhibit 4, Line 10)	0	0
6.	Provision for policyholders' dividends, refunds to members and coupons payable in following calendar year—estimated amounts:		
	6.1 Policyholders' dividends and refunds to members apportioned for payment (including \$ Modco)		
	6.2 Policyholders' dividends and refunds to members not yet apportioned (including \$ Modco)		0
ı	Amount provisionally held for deferred dividend policies not included in Line 6		0
8.	Premiums and annuity considerations for life and accident and health contracts received in advance less \$		
	Part 1, Col. 1, sum of Lines 4 and 14)	0	0
9.	Contract liabilities not included elsewhere: 9.1 Surrender values on canceled contracts		0
	9.2 Provision for experience rating refunds, including the liability of \$accident and		
	health experience rating refunds of which \$ is for medical loss ratio rebate per the Public		0
	Health Service Act	5,795,590	453 , 140
40	9.4 Interest Maintenance Reserve (IMR, Line 6)	892 , 153	930,578
10.	Commissions to agents due or accrued-life and annuity contracts \$ accident and health \$ and deposit-type contract funds \$		0
11.	Commissions and expense allowances payable on reinsurance assumed		0
	General expenses due or accrued (Exhibit 2, Line 12, Col. 7)	898 , 155	985 , 705
	allowances recognized in reserves, net of reinsured allowances)		0
14.	Taxes, licenses and fees due or accrued, excluding federal income taxes (Exhibit 3, Line 9, Col. 6)	0	0
	2 Net deferred tax liability		
16.	Unearned investment income		0
	Amounts withheld or retained by reporting entity as agent or trustee		
19.	Remittances and items not allocated		0
	Net adjustment in assets and liabilities due to foreign exchange rates Liability for benefits for employees and agents if not included above		
	Borrowed money \$ and interest thereon \$	i	_
	Dividends to stockholders declared and unpaid		0
24.	24.01 Asset valuation reserve (AVR, Line 16, Col. 7)	418,595	561,860
	24.02 Reinsurance in unauthorized and certified (\$) companies		
	24.03 Funds held under reinsurance treaties with unauthorized and certified (\$) reinsurers		
	24.05 Drafts outstanding		0
	24.06 Liability for amounts held under uninsured plans		0
	24.08 Derivatives	0	0
	24.09 Payable for securities		_
	24.11 Capital notes \$and interest thereon \$		
	Aggregate write-ins for liabilities	15,539,215 2,128,201,834	2,028,411,324
	Total liabilities excluding Separate Accounts business (Lines 1 to 25) From Separate Accounts statement		2,020,411,324
28.	Total liabilities (Lines 26 and 27)	2,128,201,834	2,028,411,324
	Common capital stock Preferred capital stock		100,000
31.	Aggregate write-ins for other than special surplus funds	0	0
	Surplus notes		0 2 400 000
34.	Aggregate write-ins for special surplus funds	989,452,736	1,088,998,380
35.	Unassigned funds (surplus)	(929 , 438 , 981)	(1,015,079,118)
30.	Less treasury stock, at cost: 36.1shares common (value included in Line 29 \$)		0
	36.2shares preferred (value included in Line 30 \$		0
	Surplus (Total Lines 31+32+33+34+35-36) (including \$ in Separate Accounts Statement)	62,413,755 62,513,755	
39.	Totals of Lines 28 and 38 (Page 2, Line 28, Col. 3)	2,190,715,589	2,104,830,586
	LS OF WRITE-INS Unearned revenue.	15 520 215	
l	offeathed revenue.	' '	0
l .			0
	Summary of remaining write-ins for Line 25 from overflow page		0
3101.			0
			0
3198.	Summary of remaining write-ins for Line 31 from overflow page		0
3199.	Totals (Lines 3101 through 3103 plus 3198) (Line 31 above)	0	1 000 000 200
	LLC note guarantee.		
3403.			0
	Summary of remaining write-ins for Line 34 from overflow page	0 989.452.736	0
J 700.	. state (among to the place to to / Latte of above)	JUU, TUL, 1 UU	1,000,000,000

SUMMARY OF OPERATIONS

	SUMMART OF OPERATIONS	1	2
		Current Year	Prior Year
1.	Premiums and annuity considerations for life and accident and health contracts (Exhibit 1, Part 1, Line 20.4, Col. 1, less Col. 11)	122 574 172	122 075 162
2	Col. 11) Considerations for supplementary contracts with life contingencies		
3.	Net investment income (Exhibit of Net Investment Income, Line 17)	4 , 246 , 579	39,750,136
4.	Amortization of Interest Maintenance Reserve (IMR, Line 5)	118,980	120,858
5.	Separate Accounts net gain from operations excluding unrealized gains or losses	0	0
	Commissions and expense allowances on reinsurance ceded (Exhibit 1, Part 2, Line 26.1, Col. 1)		
	Miscellaneous Income:		
	8.1 Income from fees associated with investment management, administration and contract guarantees from Separate		
	Accounts		
	8.2 Charges and fees for deposit-type contracts 8.3 Aggregate write-ins for miscellaneous income	48,715,662	13,648,541
9.	Totals (Lines 1 to 8.3)	186 655 393	
10.	Death benefits	3.418.813	
11.	Matured endowments (excluding guaranteed annual pure endowments)	0	0
	Annuity benefits (Exhibit 8, Part 2, Line 6.4, Cols. 4 + 8)		
	Disability benefits and benefits under accident and health contracts Coupons, guaranteed annual pure endowments and similar benefits		
	Surrender benefits and withdrawals for life contracts		
	Group conversions		
	Interest and adjustments on contract or deposit-type contract funds		
18.	Payments on supplementary contracts with life contingencies	00 705 405	
19.	Increase in aggregate reserves for life and accident and health contracts Totals (Lines 10 to 19)	82,785,105	203,222,719
20.	Commissions on premiums, annuity considerations and deposit-type contract funds (direct business only) (Exhibit 1, Part	00,203,910	204,239,427
	2. Line 31. Col. 1)	0	0
22.	Commissions and expense allowances on reinsurance assumed (Exhibit 1, Part 2, Line 26.2, Col. 1)	10,529,438 [6,507,294
23.	General insurance expenses and fraternal expenses (Exhibit 2, Line 10, Columns 1, 2, 3, 4 and 6)	3 ,887 ,382	6,318,081
24.	Insurance taxes, licenses and fees, excluding federal income taxes (Exhibit 3, Line 7, Cols. 1 + 2 + 3 + 5)	100	
	Increase in loading on deferred and uncollected premiums		0
	Aggregate write-ins for deductions		0
	Totals (Lines 20 to 27)	100,620,837	217,084,902
	Net gain from operations before dividends to policyholders, refunds to members and federal income taxes (Line 9 minus)		
	Line 28)	86,034,556	(30,590,206)
	Dividends to policyholders and refunds to members		0
31.	Net gain from operations after dividends to policyholders, refunds to members and before federal income taxes (Line 29). minus Line 30)	86 034 556	(30, 500, 206)
32	Federal and foreign income taxes incurred (excluding tax on capital gains)	537,685	4,078,468
33.	Net gain from operations after dividends to policyholders, refunds to members and federal income taxes and before		
	realized capital gains or (losses) (Line 31 minus Line 32)	85,496,871	(34,668,674)
34.	Net realized capital gains (losses) (excluding gains (losses) transferred to the IMR)		
0.5	less capital gains tax of \$(excluding taxes of \$	05 400 074	(24,000,074)
35.	Net income (Line 33 plus Line 34) CAPITAL AND SURPLUS ACCOUNT	85,496,871	(34,668,674)
36	Capital and surplus, December 31, prior year (Page 3, Line 38, Col. 2)	76.419.262	92.395.900
37.	Net income (Line 35)		(34,668,674)
38.	Change in net unrealized capital gains (losses) less capital gains tax of \$		
	Change in net unrealized foreign exchange capital gain (loss)		0
	Change in net deferred income tax		
41.	Change in nonadmitted assets		Q
43.	Change in reserve on account of change in valuation basis, (increase) or decrease	0	0
44.	Change in asset valuation reserve.	143,265	(1,238)
45.	Change in treasury stock (Page 3, Lines 36.1 and 36.2 Col. 2 minus Col. 1)	0	0
46.	Surplus (contributed to) withdrawn from Separate Accounts during period		0
	Other changes in surplus in Separate Accounts statement Change in surplus notes		0
1	Cumulative effect of changes in accounting principles		0
	Capital changes:		
	50.1 Paid in		
	50.2 Transferred from surplus (Stock Dividend)		
51	50.3 Transferred to surplus		0
31.	Surplus adjustment: 51.1 Paid in		Λ
	51.2 Transferred to capital (Stock Dividend)		_
	51.3 Transferred from capital		0
	51.4 Change in surplus as a result of reinsurance		
	Dividends to stockholders		0 18,693,274
	Aggregate write-ins for gains and losses in surplus	(13,905,507)	(15,976,637)
	Net change in capital and surplus for the year (Lines 37 through 53)	62,513,755	76,419,262
DETAIL	S OF WRITE-INS		
08.301	Funding allowance.	9,525,686	13,648,541
08.302	Investment income - funds withheld coinsurance - ceded	39 , 189 , 975	0
08.303			0
08.398	Summary of remaining write-ins for Line 8.3 from overflow page	48,715,662	13,648,541
2701.	Totals (Lines 06.501 tillough 06.505 plus 06.596) (Line 6.5 above)		
2701.			_
2703.			0
2798.	Summary of remaining write-ins for Line 27 from overflow page	0	0
2799.	Totals (Lines 2701 through 2703 plus 2798) (Line 27 above)	(00 545 044)	0
5301. 5302.	Change in LLC note guarantee.		
5302.			•
5398.	Summary of remaining write-ins for Line 53 from overflow page	0	0
5399.	Totals (Lines 5301 through 5303 plus 5398) (Line 53 above)	(99,545,644)	18,693,274

CASH FLOW

		1 1	2
		Current Year	Prior Year
	Cash from Operations		
1.	Premiums collected net of reinsurance.	(48,756,576)	(77 , 423 , 155)
1	Net investment income	1 ' - ' - · · · ' - · · · ' 1	. , , ,
	Miscellaneous income		9,119,966
i	Total (Lines 1 through 3)		(28,662,428)
	Benefit and loss related payments		1,036,708
	Net transfers to Separate Accounts, Segregated Accounts and Protected Cell Accounts		0
	Commissions, expenses paid and aggregate write-ins for deductions		13,618,311
	Dividends paid to policyholders		0
	Federal and foreign income taxes paid (recovered) net of \$tax on capital gains (losses)		(9,039,970)
10.	Total (Lines 5 through 9)	16,746,949	5,615,048
	Net cash from operations (Line 4 minus Line 10)		(34,277,476
	Cash from Investments		·
12.	Proceeds from investments sold, matured or repaid:		
	12.1 Bonds	9,354,723	33 , 539 , 598
	12.2 Stocks		0
	12.3 Mortgage loans		0
	12.4 Real estate		0
	12.5 Other invested assets	0	0
	12.6 Net gains or (losses) on cash, cash equivalents and short-term investments	0	0
	12.7 Miscellaneous proceeds		0
	12.8 Total investment proceeds (Lines 12.1 to 12.7)	9,354,723	33,539,598
13.	Cost of investments acquired (long-term only):		
	13.1 Bonds	0	72,470
	13.2 Stocks		0
	13.3 Mortgage loans	1 1	0
	13.4 Real estate		0
	13.5 Other invested assets		0
	13.6 Miscellaneous applications		0
	13.7 Total investments acquired (Lines 13.1 to 13.6)		72,470
14.	Net increase (decrease) in contract loans and premium notes		0
15.	Net cash from investments (Line 12.8 minus Line 13.7 minus Line 14)	9,354,723	33,467,128
	Cash from Financing and Miscellaneous Sources		
16.	Cash provided (applied):		
	16.1 Surplus notes, capital notes	0	0
	16.2 Capital and paid in surplus, less treasury stock		0
	16.3 Borrowed funds		0
	16.4 Net deposits on deposit-type contracts and other insurance liabilities		0
	16.5 Dividends to stockholders		0
	16.6 Other cash provided (applied)		0
17.	Net cash from financing and miscellaneous sources (Lines 16.1 to 16.4 minus Line 16.5 plus Line 16.6)	19,449,936	0
	RECONCILIATION OF CASH, CASH EQUIVALENTS AND SHORT-TERM INVESTMENTS		
	Net change in cash, cash equivalents and short-term investments (Line 11, plus Lines 15 and 17)	12,081,518	(810,348
19.	Cash, cash equivalents and short-term investments:		
	19.1 Beginning of year	1 ,823 ,542	
	19.2 End of year (Line 18 plus Line 19.1)	13,905,059	1,823,542

Note:	Supplemental disclosures of cash flow information for non-cash transactions:		
20.0001.	Capitalized Interest	89,476	72,470

ANALYSIS OF OPERATIONS BY LINES OF BUSINESS – SUMMARY

	ANALIO			IOI49 D	I FIIAF	.O O: L	OSIIAL			•
		1 Total	2 Individual Life	3 Group Life	4 Individual Annuities	5 Group Annuities	6 Accident and Health	7 Fraternal	8 Other Lines of Business	9 YRT Mortality Risk Only
1	Premiums and annuity considerations for life and accident and health contracts	133.574.173	133.574.173	Oloup Lile	0	0	0	Traterrial	Dusiness	INISK OHIY
		0	XXX			o	XXX	XXX		XXX
	Net investment income	4,246,579	4,246,579				Λ		†	
	Amortization of Interest Maintenance Reserve (IMR)		118,980			0	0		 	ſ······
						0	0	VVV		
5.	Separate Accounts net gain from operations excluding unrealized gains or losses		0			0	0	XXX	†	ſ
	Commissions and expense allowances on reinsurance ceded				U		U	XXX	†	ľ
7.	Reserve adjustments on reinsurance ceded	0			0	0	0	λλλ		
8.	Miscellaneous Income: 8.1 Income from fees associated with investment management, administration and contract quarantees from Separate Accounts	0	0	0	0	0	0	XXX		
İ	8.2 Charges and fees for deposit-type contracts	0	0	0	0	0	XXX	XXX]	i
	8.3 Aggregate write-ins for miscellaneous income	48.715.662	48.715.662	0	0	0	0	0	0	i
۱	Totals (Lines 1 to 8.3)	186,655,393	186,655,393	0	0	0	0	0	0	
	Death benefits	3.418.813	3,418,813	0	0	0	XXX	XXX	U	
10.			3,410,013				XXX	XXX		ſ
		0	U		ñ	0	XXX	XXX	†	vvv
		0			0	0				١
13.	Disability benefits and benefits under accident and health contracts	0		<u> </u>	<u>0</u>	ļ	J0	XXX	†	r'
	Coupons, guaranteed annual pure endowments and similar benefits	0	0	0	0	0	0	XXX		<u> </u>
		0	0		0	0	XXX	XXX	ļ	<u> </u>
	Group conversions	0	0	0	0	0	0	XXX		
		0	0	0	0	0	0	XXX		ļ
	Payments on supplementary contracts with life contingencies	0	0	0	0	0	XXX	XXX	ļ	
19.	Increase in aggregate reserves for life and accident and health contracts	82,785,105	82,785,105	0	0	0	0	XXX		i
20.	Totals (Lines 10 to 19)	86,203,918	86,203,918	0	0	0	0	XXX	0	
21.	Commissions on premiums, annuity considerations and deposit-type contract funds (direct business only)	0	0	0	0	0	0			XXX
22.	Commissions and expense allowances on reinsurance assumed	10,529,438	10,529,438	0	0	0	0	XXX	ļ	1
	General insurance expenses and fraternal expenses	3,887,382	3,887,382	0	0	0	0			1
24.	Insurance taxes, licenses and fees, excluding federal income taxes	100	100	0	0	0	0			i
	Increase in loading on deferred and uncollected premiums	0	0	0	0	0	0	XXX		1
		0	0	0	0	0	0	XXX		i
	Aggregate write-ins for deductions	0	0	0	0	0	0	0	0	1
	Totals (Lines 20 to 27)	100,620,837	100,620,837	ň	0	0	0	ň	i i	
20.	Net gain from operations before dividends to policyholders, refunds to members and federal	100,020,001	100,020,037	0	0	U	U	U	0	
	income taxes (Line 9 minus Line 28) Dividends to policyholders and refunds to members.	86,034,556	86,034,556	0	0	0	0	0	0	J
	Net gain from operations after dividends to policyholders, refunds to members and before		0	0		0	0	7007		
31.	federal income taxes (Line 29 minus Line 30)	86,034,556	86,034,556	0	0	n	0	0	0	i
32	Federal income taxes incurred (excluding tax on capital gains)	537.685	537.685	n	0	n	o			i
	Net gain from operations after dividends to policyholders, refunds to members and federal	337,003	337,003	0	0	U	U			
33.		85,496,871	85,496,871	0	0	0	0	١	0	i
24	income taxes and before realized capital gains or (losses) (Line 31 minus Line 32) Policies/certificates in force end of year	83.066	83.066	0	0	0	0	XXX	0	<u>'</u>
		00,000	03,000	U	U	U	0	۸۸۸		
	S OF WRITE-INS	0 505 000	0 505 000							l
08.301	Funding Allowance	9,525,686	9,525,686							1
08.303		39,189,975	39 , 189 , 975							
08.398	Summary of remaining write-ins for Line 8.3 from overflow page	0	0	0	0	0	0	0	0	
08.399	Total (Lines 08.301 through 08.303 plus 08.398) (Line 8.3 above)	48,715,662	48,715,662	0	0	0	0	0	0	<u> </u>
2701.										
2702.				I						L
2703.				T		L	l	l	I	i
2798.	Summary of remaining write-ins for Line 27 from overflow page	0	0	0	0	0	0 n	0	0	ļ

ANALYSIS OF OPERATIONS BY LINES OF BUSINESS - INDIVIDUAL LIFE INSURANCE (b)

ANAL 1313 OF OPER	KATIUI	10 DIL	TIME 2 C	T DUS	IINEGO -	אוטאוו –	IDUAL		NOUKANCE				
	1 Total	2 Industrial Life	3 Whole Life	4 Term Life	5 Indexed Life	6 Universal Life	7 Universal Life With Secondary Guarantees	8 Variable Life	9 Variable Universal Life	10 Credit Life (c)	11 Other Individual Life	12 YRT Mortality Risk Only	
Premiums for life contracts (a)	133.574.173				8.778.495		124.795.678						
Considerations for supplementary contracts with life contingencies	XXX	XXX	XXX	XXX	XXX	XXX	XXX	XXX	XXX	XXX	XXX	XXX	
3. Net investment income	4,246,579				231,902		4,014,677						
Amortization of Interest Maintenance Reserve (IMR)	118,980				6.497		112,482						
Separate Accounts net gain from operations excluding unrealized gains or losses	0				1								
Commissions and expense allowances on reinsurance ceded	0												
Reserve adjustments on reinsurance ceded	٥		†			†····							
Niscellaneous Income:	0					1							
8.1 Income from fees associated with investment management, administration and contract guarantees from Separate Accounts	0												
8.2 Charges and fees for deposit-type contracts	0												
8.3 Aggregate write-ins for miscellaneous income	48,715,662	0	0	0	2,660,320	0	46,055,341	0	0	0	0		
9. Totals (Lines 1 to 8.3)	186,655,393	0	0	0		ň	174.978.179	Ô	0	ň	n		
10. Death benefits	3,418,813		0		11,077,217	-	3,418,813	· ·		O I	0		
Matured endowments (excluding quaranteed annual pure endowments)	0				•	•	,410,013						
	U	XXX	XXX	XXX	XXX	XXX	XXX	XXX	XXX	XXX	XXX	XXX	
Annuity benefits	۸۸۸		† ^{AAA}	λλλ		† ^{AAA}		۸۸۸			λλλ		
	0				•								
14. Coupons, guaranteed annual pure endowments and similar benefits	0												
15. Surrender benefits and withdrawals for life contracts	0		ļ			ļ							
16. Group conversions	0												
17. Interest and adjustments on contract or deposit-type contract funds	0		ļ										
18. Payments on supplementary contracts with life contingencies	0												
19. Increase in aggregate reserves for life and accident and health contracts	82,785,105				8,440,252		74,344,853						
20. Totals (Lines 10 to 19)	86.203.918	0	0	0	8.440.252	0	77.763.666	0	0	0	0		
21. Commissions on premiums, annuity considerations and deposit-type contract funds (direct business only)	0						,,					XXX	
22. Commissions and expense allowances on reinsurance assumed	10,529,438				575,004		9,954,434			<u> </u>			
23. General insurance expenses	3,887,382				212,287		3,675,095						
24. Insurance taxes, licenses and fees, excluding federal income taxes	100				5		95						
25. Increase in loading on deferred and uncollected premiums	0												
26. Net transfers to or (from) Separate Accounts net of reinsurance	0												
27. Aggregate write-ins for deductions	0	0	0	0	0	0	0	0	0	0	n		
28. Totals (Lines 20 to 27)	100.620.837	0	0	0	9,227,547	0	91,393,290	0	0	i i	0		
29. Net gain from operations before dividends to policyholders, refunds to members and federal	100,020,031	U	U	U	3,221,341	0	31,333,230	U	U	U	0		
Net gain from operations before dividends to policynoliders, retunds to members and rederal income taxes (Line 9 minus Line 28) Dividends to policyholders and refunds to members	86,034,556	0	0	0	2,449,667	0	83,584,889	0	0	0	0		
31. Net gain from operations after dividends to policyholders, refunds to members and before	0												
federal income taxes (Line 29 minus Line 30)	86,034,556	0	٥	٥	2.449.667	0	83.584.889	l n	1	١	0		
32. Federal income taxes incurred (excluding tax on capital gains)	537,685		0		18.903		518.782						
33. Net gain from operations after dividends to policyholders, refunds to members and federal	337,003				10,303		310,702						
	85,496,871	0	0	٥	2,430,764	0	83.066.107	٥	1	٥	0		
income taxes and before realized capital gains or (losses) (Line 31 minus Line 32)		U	U	U		U		U	U	U	0		
34. Policies/certificates in force end of year	83,066				6,752		76,314						
TAILS OF WRITE-INS													
301. Funding Allowance	9,525,686				520 , 190		9,005,497						
302. Investment income - funds withheld coinsurance - ceded.	39 , 189 , 975		ļ		2,140,131		37,049,844						
303.			ļ			ļ							
398. Summary of remaining write-ins for Line 8.3 from overflow page	0	0	0	0	0	0	0	0	0	0	0		
399. Total (Lines 08.301 through 08.303 plus 08.398) (Line 8.3 above)	48,715,662	0	0	0	2,660,320	0	46,055,341	0	0	0	0		
701.		I	I		I	I	1						
702.		T	T		T	T	T		T	T			
703.		†	1		†	1	1		1				
798. Summary of remaining write-ins for Line 27 from overflow page	0	0	n	0	n	n	0	n	n	n	Λ		
799. Total (Lines 2701 through 2703 plus 2798) (Line 27 above)		0		n	0 n		0	n	n				
799. Total (Lines 2701 through 2703 plus 2796) (Line 27 above)	U	1	1 0	U	1 0	1	1	L 0		U	0		

⁽a) Include premium amounts for preneed plans included in Line 1

^{..} page. (Indicate whether included with Individual or Group.) (c) Individual and Group Credit Life are combined and included on

Analysis of Operations - Group Life Insurance NONE

Analysis of Operations - Individual Annuities

NONE

Analysis of Operations - Group Annuities NONE

Analysis of Operations - Accident and Health NONE

ANALYSIS OF INCREASE IN RESERVES DURING THE YEAR – INDIVIDUAL LIFE INSURANCE (a)

	1	2	3	4	5	6	7	8	9	10	11	12
							Universal Life With Secondary		Variable	Credit Life (b)	Other Individual	YRT Mortality
	Total	Industrial Life	Whole Life	Term Life	Indexed Life	Universal Life		Variable Life	Universal Life	(N/A Fraternal)		Risk Only
Involving Life or Disability Contingencies (Reserves)												
(Net of Reinsurance Ceded)												
Reserve December 31 prior year	2,021,313,921				108,422,498		1,912,891,423					
Tabular net premiums or considerations	305 ,417 ,936				20 , 410 , 312		285,007,624					
Present value of disability claims incurred	0											
4. Tabular interest	87 , 458 , 754				4,776,047		82,682,707					
5. Tabular less actual reserve released	0											
6. Increase in reserve on account of change in valuation basis	0											
6.1 Change in excess of VM-20 deterministic/stochastic reserve over net premium reserve	0	XXX								ХХХ		
7. Other increases (net)	. 0											
8. Totals (Lines 1 to 7)	2,414,190,612	0	0	0	133,608,857	0	2,280,581,754	0	0	0	0	0
9. Tabular cost	308,008,209				16 , 746 , 108		291,262,102					
10. Reserves released by death	2,083,376						2,083,376					
11. Reserves released by other terminations (net)	0											
12. Annuity, supplementary contract, and disability payments involving life contingencies	0											
13. Net transfers to or (from) Separate Accounts	. 0											
14. Total deductions (Lines 9 to 13)	. 310,091,585	0	0	0	16,746,108	0	293,345,478	0	0	0	0	0
15. Reserve December 31 current year	2,104,099,026	0	0	0	116,862,750	0	1,987,236,277	0	0	0	0	0
Cash Surrender Value and Policy Loans												
16. CSV Ending balance December 31, current year	537 , 551 , 170				97 , 568 , 879		439,982,291					
17. Amount Available for Policy Loans Based upon Line 16 CSV	0											

⁽a) Indicate if blocks of business in run-off that comprise less than 5% of premiums and less than 5% of reserve and loans liability are aggregated with material blocks of business and which columns are affected.

Analysis of Increase in Reserves - Group Life ${\color{blue}\mathsf{NONE}}$

Analysis of Increase in Reserves - Individual Annuities NONE

Analysis of Increase in Reserves - Group Annuities ${\color{blue}\mathsf{NONE}}$

EXHIBIT OF NET INVESTMENT INCOME

			1 Collected During Year	2 Earned During Year
1.	U.S. Government bonds	(a)	167,374	167,374
1.1	Bonds exempt from U.S. tax	(a)		, , , , , , , , , , , , , , , , , , , ,
1.2	Other bonds (unaffiliated)	(a)	3,573,763	3,494,751
1.3	Bonds of affiliates		0	
2.1	Preferred stocks (unaffiliated)	. (b)	113,000	113,000
2.11	Preferred stocks of affiliates	. (b)	0	
2.2	Common stocks (unaffiliated)		0	
2.21			0	
3.	Mortgage loans			
4.	Real estate	(d)		
5.	Contract loans			
6.	Cash, cash equivalents and short-term investments	. (e)	472,654	472,654
7.	Derivative instruments	. (f)		
8.	Other invested assets		97,643	97 , 643
9.	Aggregate write-ins for investment income		0	0
10.	Total gross investment income		4,424,433	4,345,421
11.	Investment expenses		, ,	
12.	Investment taxes, licenses and fees, excluding federal income taxes			(g)0
13.	Interest expense			
14.	Depreciation on real estate and other invested assets			
15.	Aggregate write-ins for deductions from investment income			
16.	Total deductions (Lines 11 through 15)			
17.	Net investment income (Line 10 minus Line 16)			4.246.579
	LS OF WRITE-INS			7,240,070
0901.				
0902.		1		
0903.				
	Summary of remaining write-ins for Line 9 from overflow page		0	0
0999.	Totals (Lines 0901 through 0903 plus 0998) (Line 9 above)		0	0
1501.				
1502.				
1503.				
1598.	Summary of remaining write-ins for Line 15 from overflow page			0
1599.	Totals (Lines 1501 through 1503 plus 1598) (Line 15 above)			0
(b) Incl (c) Incl	udes \$		0 paid for accruedpaid for accrued	d dividends on purchases.
	udes \$amortization of premium and less \$amortization of premium and less \$			d interest on purchases
	udes \$accrual of discount less \$amortization of premium.		paid for doordoo	sot on paronaces.
	udes \$investment expenses and \$investment taxes, licenses and fees, exc	cluding f	ederal income taxes	attributable to
	regated and Separate Accounts.	aumig i	sas.ai iiiooiiio taxoo	,
	udes \$interest on surplus notes and \$interest on capital notes.			
	udes \$	ets.		
(.,				

EXHIBIT OF CAPITAL GAINS (LOSSES)

		0. 0/11.		0 (2002	•,	
		1	2	3	4	5
		Realized Gain (Loss) On Sales or Maturity	Other Realized Adjustments	Total Realized Capital Gain (Loss) (Columns 1 + 2)	Change in Unrealized Capital Gain (Loss)	Change in Unrealized Foreign Exchange Capital Gain (Loss)
1.	U.S. Government bonds			0		
1.1	Bonds exempt from U.S. tax			0		
1.2	Other bonds (unaffiliated)	101,968		101,968		
1.3	Bonds of affiliates	0	0	0	0	0
2.1	Preferred stocks (unaffiliated)	0	0	0	0	0
2.11	Preferred stocks of affiliates	0	0	0	0	0
2.2	Common stocks (unaffiliated)	0		0	0	0
2.21	Common stocks of affiliates	0	0	0	0	0
3.	Mortgage loans	0	0	0	0	0
4.	Real estate	0	0	0		0
5.	Contract loans			0		
6.	Cash, cash equivalents and short-term investments			0	0	0
7.	Derivative instruments			0		
8.	Other invested assets	0	0	0	0	0
9.	Aggregate write-ins for capital gains (losses)	0	0	0	0	0
10.	Total capital gains (losses)	101,968	0	101,968	0	0
DETAI	LS OF WRITE-INS					
0901.						
0902.						
0903.						
0998.	Summary of remaining write-ins for Line 9 from overflow page	0	0	0	0	0
0999.	Totals (Lines 0901 through 0903 plus 0998) (Line 9 above)	0	0	0	0	0

·

ANNUAL STATEMENT FOR THE YEAR 2019 OF THE MNL Reinsurance Company

EXHIBIT 1 - PART 1 - PREMIUMS AND ANNUITY CONSIDERATIONS FOR LIFE AND ACCIDENT AND HEALTH CONTRACTS

LXIIIDII I	- I AIXI I	I IXEIVIIOIVI	O AIID AIII	10111 0011	OIDLINATIO		urance	CIDENT A	ID IILALIII	OOMINA	510	1
	1	2	Ord	linary	5		roup	1	Accident and Health		11	12
	'	_	3	4	1	6	7	8	9	10	Aggregate of	Fraternal
	Total	Industrial Life	Life Insurance	Individual Annuities	Credit Life (Group and Individual)	Life Insurance	Annuities	Group	Credit (Group and Individual)	Other	All Other Lines of Business	(Fraternal Benefit Societies Only)
FIRST YEAR (other than single)	TOTAL	industrial Life	Life insurance	individual Annuilles	and individual)	Life insurance	Annuities	Group	individual)	Other	Lines of Business	Societies Only)
1. Uncollected		Ω	0	0	٥	٥) 0	0		0	
Deferred and accrued	0	۵	0	0	0	0		0	0		0	
Deferred , accrued and uncollected: 3.1 Direct	0	,	0			,			0			
3.2 Reinsurance assumed		ν		ν	١	رر ۱		ע	Ω		ע	
3.3 Reinsurance ceded	0	0	0	0	0	0		0	0		0	(
3.4 Net (Line 1 + Line 2)	0	Q	0	0	0	0		0	0		0	
4. Advance	Ω	Ω	0	Ω	ļ	ρ		ρ	0		ρ	
5. Line 3.4 - Line 4		۵	J0	ال	J0	J	·) 	J		D 	ļ
Collected during year: 6.1 Direct	0	0	0	0	0			n	0		n	
6.2 Reinsurance assumed	ر	ر ر	0	٥ ــــــــــــــــــــــــــــــــــــ	l	۵		٥	0		n	
6.3 Reinsurance ceded	Ω	Ω		D		٥		ō	0		ō [
6.4 Net	D	۵	0	0	0	L0		٥٥	0		D 	ļ
7. Line 5 + Line 6.4	ا ۵	۵	0	٥	J	J0		۵	0		۵ [ļ
Prior year (uncollected + deferred and accrued -	٥	,	0			l ,			0			
advance)		Г	l	الا	l	٧	ˈ 	ע	J		ע	ļ
9.1 Direct	0	0	0	0	0	0		0	0		0	
9.2 Reinsurance assumed	0	Ω	٥	0	0	٥		٥	0		٥	
9.3 Reinsurance ceded	0	Δ	0	٥	0	[0) 0	0		0	ļ
9.4 Net (Line 7 - Line 8)	Δ	۵	0	O	l0	 0) 0	0		0	ļ
10. Single premiums and considerations:												
10.1 Direct	0	0	0	0	1	1		n l	0		n	
10.2 Reinsurance assumed	0	0	0	0	Ď	ρ		Ď	0		0	
10.3 Reinsurance ceded	0	Ω	0	0	0	Ω		0	0		0	
10.4 Net	Ω	Ω	0	Ω	۵	Ω		ρ	Ω		ρ	
RENEWAL												
11. Uncollected	ا لا	И	D	۷	μ	J		ע	D		ע	
13. Deferred, accrued and uncollected:						 		ν			J	
13.1 Direct	Ω	Ω	0	Ω	Ω	۵		o 	0		o 	
13.2 Reinsurance assumed	0	Δ	0	٥	0	J0) 0	0		0	ļ
13.3 Reinsurance ceded	Ω	Ω		0		J0		Q	Ω		0	
13.4 Net (Line 11 + Line 12)	ا لا	لا	J	٧	الا	۷		ע	J		ע	
15. Line 13.4 - Line 14	ر	ر ۱	0	۷	ر	٥		٥	0		n	
16. Collected during year:				[Ī						
16.1 Direct	ا ۵	۵	٥	0	٥	J0		۵	0		۵	
16.2 Reinsurance assumed	133 , 574 , 173	ļū	133,574,173	0	J	J	<u> </u>	Ď ō	0		Ď ō	ļ
16.3 Reinsurance ceded		ļ		ļ		J0	<u> </u>	J	J		, I	
17. Line 15 + Line 16.4	133,574,173	ν	133,574,173	n	l	۷		ח	n		, I	1
18. Prior year (uncollected + deferred and accrued -			100,0,4,110									
advance)		Ω	0	O	0	J		D 0	0		0	
Renewal premiums and considerations:												
19.1 Direct		ļ		ρ	₀	ļΩ	<u> </u>	J	0	ļ	j	ļ
19.2 Reinsurance assumed 19.3 Reinsurance ceded		۷	133,374,173	١	ار	۷		ע	n		ע	ļ
19.4 Net (Line 17 - Line 18)	133,574,173	0	133,574,173	0	0	0	(ó 	0		ő I	
` TOTAI			1					1			1	
20. Total premiums and annuity considerations:											. [
20.1 Direct	0	ļū	J0	ļ	Jō	Jō	<u> </u>	j ō	ļ0		Ď ō	ļ
20.2 Reinsurance assumed	133,574,173	J	133,574,173	J	₀	}Ω		J D			, ₀	ļ
20.4 Net (Lines 9.4 + 10.4 + 19.4)		ر ر	133.574.173	, n	ار	ر الا		רייייייייייי	n		ر السند	
20.4 Net (Lilles 3.4 + 10.4 + 19.4)	100,014,113	U	133,374,173	U	U	<u> </u>	1	<u>, </u>	0	1	V 1	1

$\stackrel{\sim}{\sim}$

EXHIBIT 1 – PART 2 – POLICYHOLDERS' DIVIDENDS, REFUNDS TO MEMBERS AND COUPONS APPLIED, REINSURANCE COMMISSIONS AND EXPENSE ALLOWANCES AND COMMISSIONS INCURRED (Direct Business Only)

					Insurance							
	1	2	Ordi	nary	5	Gr	oup		Accident and Health	1	11	12
	Industrial Total Life	3 Life Insurance	4 Individual Annuities	Credit Life (Group and Individual)	6 Life Insurance	7 Annuities	8 Group	9 Credit (Group and Individual)	10 Other	Aggregate of All Other Lines of Business	Fraternal (Fraternal Benef Societies Only)	
POLICYHOLDERS'S DIVIDENDS, REFUNDS TO MEMBERS AND COUPONS APPLIED (included in Part 1)												
21. To pay renewal premiums												
REINSURANCE COMMISSIONS AND EXPENSE ALLOWANCES INCURRED												
23. First year (other than single): 23.1 Reinsurance ceded												
23.2 Reinsurance assumed												
23.3 Net ceded less assumed		0	o	0	L	o	L	0	0	L	٥	
24. Single: 24.1 Reinsurance ceded	0											
24.2 Reinsurance assumed	0											
24.3 Net ceded less assumed	0	0	0	0	0	0	0	0	0	lo	Δ	
25. Renewal:												
25.1 Reinsurance ceded	0											
25.2 Reinsurance assumed	10,529,438		10,529,438									
25.3 Net ceded less assumed	(10,529,438)	0	(10,529,438)	0	0	0	0	0	0	0	0	
26. Totals:												
26.1 Reinsurance ceded (Page 6, Line 6)	0	0	0	0	0	0	0	0	0	0	0	
26.2 Reinsurance assumed (Page 6, Line 22)	10,529,438	0	10,529,438	0	0	0	0	0	0	0	0	
26.3 Net ceded less assumed	(10,529,438)	0	(10,529,438)	0	0	0	0	0	0	0	0	
COMMISSIONS INCURRED (direct business only)	, , , ,		,									
27. First year (other than single)	0											
28. Single												
29. Renewal	0											
30. Deposit-type contract funds	0											
31. Totals (to agree with Page 6, Line 21)	0	0	0	0	0	0	0	0	0	0	0	

EXHIBIT 2 - GENERAL EXPENSES

All Other Lines of

1. Rent. 2. Salaries and wages 3.11 Contributions for benefit plans for employees 3.12 Contributions for benefit plans for agents 3.21 Payments to employees under non-funded ben 3.22 Payments to agents under non-funded benefit 3.31 Other employee welfare 3.32 Other agent welfare 4.1 Legal fees and expenses 4.2 Medical examination fees 4.3 Inspection report fees 4.4 Fees of public accountants and consulting act 4.5 Expense of investigation and settlement of polic 5.1 Traveling expenses 5.2 Advertising 5.3 Postage, express, telegraph and telephone 5.4 Printing and stationery 5.5 Cost or depreciation of furniture and equipment 5.6 Rental of equipment 5.7 Cost or depreciation of EDP equipment and sof 6.1 Books and periodicals 6.2 Bureau and association fees 6.3 Insurance, except on real estate 6.4 Miscellaneous losses 6.5 Collection and bank service charges 6.6 Sundry general expenses 6.7 Group service and administration fees 6.8 Reimbursements by uninsured plans 7.1 Agency expense allowance 7.2 Agents' balances charged off (less \$ recovered) 7.3 Agency conferences other than local meetings 8.1 Official publication (Fraternal Benefit Societies 8.2 Expense of supreme lodge meetings(Fraternal Societies Only)	nefit plans								
3.11 Contributions for benefit plans for employees. 3.12 Contributions for benefit plans for agents 3.21 Payments to employees under non-funded ben 3.22 Payments to agents under non-funded benefit 3.31 Other employee welfare 3.32 Other agent welfare 4.1 Legal fees and expenses 4.2 Medical examination fees 4.3 Inspection report fees 4.4 Fees of public accountants and consulting act 4.5 Expense of investigation and settlement of polic 5.1 Traveling expenses 5.2 Advertising. 5.3 Postage, express, telegraph and telephone 5.4 Printing and stationery. 5.5 Cost or depreciation of furniture and equipment 5.6 Rental of equipment 5.7 Cost or depreciation of EDP equipment and sof 6.1 Books and periodicals 6.2 Bureau and association fees 6.3 Insurance, except on real estate 6.4 Miscellaneous losses 6.5 Collection and bank service charges 6.6 Sundry general expenses 6.7 Group service and administration fees 6.8 Reimbursements by uninsured plans 7.1 Agency expense allowance 7.2 Agents' balances charged off (less \$	plans	.25,000							(((((((((((((((((((
3.12 Contributions for benefit plans for agents 3.21 Payments to employees under non-funded ben 3.22 Payments to agents under non-funded benefit 3.31 Other employee welfare 3.32 Other agent welfare 4.1 Legal fees and expenses 4.2 Medical examination fees 4.3 Inspection report fees 4.4 Fees of public accountants and consulting act 4.5 Expense of investigation and settlement of polic 5.1 Traveling expenses 5.2 Advertising 5.3 Postage, express, telegraph and telephone 5.4 Printing and stationery 5.5 Cost or depreciation of furniture and equipment 5.6 Rental of equipment 5.7 Cost or depreciation of EDP equipment and sof 6.1 Books and periodicals 6.2 Bureau and association fees 6.3 Insurance, except on real estate 6.4 Miscellaneous losses 6.5 Collection and bank service charges 6.6 Sundry general expenses 6.7 Group service and administration fees 6.8 Reimbursements by uninsured plans 7.1 Agency expense allowance 7.2 Agents' balances charged off (less \$	nefit plans								(((((((((((((((((((
3.21 Payments to employees under non-funded ben 3.22 Payments to agents under non-funded benefit 3.31 Other employee welfare	plans plans uuaries icy claims plans uuaries icy claims plant								
3.22 Payments to agents under non-funded benefit 3.31 Other employee welfare 3.32 Other agent welfare 4.1 Legal fees and expenses 4.2 Medical examination fees 4.3 Inspection report fees 4.4 Fees of public accountants and consulting act 4.5 Expense of investigation and settlement of polic 5.1 Traveling expenses 5.2 Advertising 5.3 Postage, express, telegraph and telephone 5.4 Printing and stationery 5.5 Cost or depreciation of furniture and equipment 5.6 Rental of equipment 5.7 Cost or depreciation of EDP equipment and sof 6.1 Books and periodicals 6.2 Bureau and association fees 6.3 Insurance, except on real estate 6.4 Miscellaneous losses 6.5 Collection and bank service charges 6.6 Sundry general expenses 6.7 Group service and administration fees 6.8 Reimbursements by uninsured plans 7.1 Agency expense allowance 7.2 Agents' balances charged off (less \$	plans								
3.31 Other employee welfare 3.32 Other agent welfare 4.1 Legal fees and expenses 4.2 Medical examination fees 4.3 Inspection report fees 4.4 Fees of public accountants and consulting actu 4.5 Expense of investigation and settlement of polic 5.1 Traveling expenses 5.2 Advertising 5.3 Postage, express, telegraph and telephone 5.4 Printing and stationery 5.5 Cost or depreciation of furniture and equipment 5.6 Rental of equipment 5.7 Cost or depreciation of EDP equipment and sof 6.1 Books and periodicals 6.2 Bureau and association fees 6.3 Insurance, except on real estate 6.4 Miscellaneous losses 6.5 Collection and bank service charges 6.6 Sundry general expenses 6.7 Group service and administration fees 6.8 Reimbursements by uninsured plans 7.1 Agency expense allowance 7.2 Agents' balances charged off (less \$	uuriesicy claims								
3.31 Other employee welfare 3.32 Other agent welfare 4.1 Legal fees and expenses 4.2 Medical examination fees 4.3 Inspection report fees 4.4 Fees of public accountants and consulting actu 4.5 Expense of investigation and settlement of polic 5.1 Traveling expenses 5.2 Advertising 5.3 Postage, express, telegraph and telephone 5.4 Printing and stationery 5.5 Cost or depreciation of furniture and equipment 5.6 Rental of equipment 5.7 Cost or depreciation of EDP equipment and sof 6.1 Books and periodicals 6.2 Bureau and association fees 6.3 Insurance, except on real estate 6.4 Miscellaneous losses 6.5 Collection and bank service charges 6.6 Sundry general expenses 6.7 Group service and administration fees 6.8 Reimbursements by uninsured plans 7.1 Agency expense allowance 7.2 Agents' balances charged off (less \$	uuriesicy claims								
3.32 Other agent welfare 4.1 Legal fees and expenses 4.2 Medical examination fees 4.3 Inspection report fees 4.4 Fees of public accountants and consulting act 4.5 Expense of investigation and settlement of polic 5.1 Traveling expenses 5.2 Advertising 5.3 Postage, express, telegraph and telephone 5.4 Printing and stationery 5.5 Cost or depreciation of furniture and equipment 5.6 Rental of equipment 5.7 Cost or depreciation of EDP equipment and sof 6.1 Books and periodicals 6.2 Bureau and association fees 6.3 Insurance, except on real estate 6.4 Miscellaneous losses 6.5 Collection and bank service charges 6.6 Sundry general expenses 6.7 Group service and administration fees 6.8 Reimbursements by uninsured plans 7.1 Agency expense allowance 7.2 Agents' balances charged off (less \$	uariesicy claims								
4.1 Legal fees and expenses 4.2 Medical examination fees 4.3 Inspection report fees 4.4 Fees of public accountants and consulting act 4.5 Expense of investigation and settlement of polic 5.1 Traveling expenses 5.2 Advertising 5.3 Postage, express, telegraph and telephone 5.4 Printing and stationery 5.5 Cost or depreciation of furniture and equipment 5.6 Rental of equipment 5.7 Cost or depreciation of EDP equipment and sol 6.1 Books and periodicals 6.2 Bureau and association fees 6.3 Insurance, except on real estate 6.4 Miscellaneous losses 6.5 Collection and bank service charges 6.6 Sundry general expenses 6.7 Group service and administration fees 6.8 Reimbursements by uninsured plans 7.1 Agency expense allowance 7.2 Agents' balances charged off (less \$	uaries	.25,000							
4.2 Medical examination fees 4.3 Inspection report fees 4.4 Fees of public accountants and consulting actu 4.5 Expense of investigation and settlement of polic 5.1 Traveling expenses 5.2 Advertising 5.3 Postage, express, telegraph and telephone 5.4 Printing and stationery 5.5 Cost or depreciation of furniture and equipment 5.6 Rental of equipment 5.7 Cost or depreciation of EDP equipment and sol 6.1 Books and periodicals 6.2 Bureau and association fees 6.3 Insurance, except on real estate 6.4 Miscellaneous losses 6.5 Collection and bank service charges 6.6 Sundry general expenses 6.7 Group service and administration fees 6.8 Reimbursements by uninsured plans 7.1 Agency expense allowance 7.2 Agents' balances charged off (less \$	uariesicy claims	.25,000							25,00
4.3 Inspection report fees 4.4 Fees of public accountants and consulting act 4.5 Expense of investigation and settlement of polic 5.1 Traveling expenses 5.2 Advertising 5.3 Postage, express, telegraph and telephone 5.4 Printing and stationery 5.5 Cost or depreciation of furniture and equipment 5.6 Rental of equipment 5.7 Cost or depreciation of EDP equipment and sol 6.1 Books and periodicals 6.2 Bureau and association fees 6.3 Insurance, except on real estate 6.4 Miscellaneous losses 6.5 Collection and bank service charges 6.6 Sundry general expenses 6.7 Group service and administration fees 6.8 Reimbursements by uninsured plans 7.1 Agency expense allowance 7.2 Agents' balances charged off (less \$	uariesicy claims								25,000
4.4 Fees of public accountants and consulting actu 4.5 Expense of investigation and settlement of polic 5.1 Traveling expenses	tuaries								25,00
4.5 Expense of investigation and settlement of polic 5.1 Traveling expenses	oftware	2,283							
5.1 Traveling expenses 5.2 Advertising 5.3 Postage, express, telegraph and telephone 5.4 Printing and stationery 5.5 Cost or depreciation of furniture and equipment 5.6 Rental of equipment 5.7 Cost or depreciation of EDP equipment and sol 6.1 Books and periodicals 6.2 Bureau and association fees 6.3 Insurance, except on real estate 6.4 Miscellaneous losses 6.5 Collection and bank service charges 6.6 Sundry general expenses 6.7 Group service and administration fees 6.8 Reimbursements by uninsured plans 7.1 Agency expense allowance 7.2 Agents' balances charged off (less \$	nt	2,283							
5.2 Advertising 5.3 Postage, express, telegraph and telephone 5.4 Printing and stationery 5.5 Cost or depreciation of furniture and equipment 5.6 Rental of equipment 5.7 Cost or depreciation of EDP equipment and sol 6.1 Books and periodicals 6.2 Bureau and association fees 6.3 Insurance, except on real estate 6.4 Miscellaneous losses 6.5 Collection and bank service charges 6.6 Sundry general expenses 6.7 Group service and administration fees 6.8 Reimbursements by uninsured plans 7.1 Agency expense allowance 7.2 Agents' balances charged off (less \$	nt	2,283							
5.3 Postage, express, telegraph and telephone	oftware	2,283							
5.4 Printing and stationery. 5.5 Cost or depreciation of furniture and equipment 5.6 Rental of equipment 5.7 Cost or depreciation of EDP equipment and sol 6.1 Books and periodicals 6.2 Bureau and association fees 6.3 Insurance, except on real estate 6.4 Miscellaneous losses 6.5 Collection and bank service charges 6.6 Sundry general expenses 6.7 Group service and administration fees 6.8 Reimbursements by uninsured plans 7.1 Agency expense allowance 7.2 Agents' balances charged off (less \$	oftware	2,283							
5.5 Cost or depreciation of furniture and equipment 5.6 Rental of equipment 5.7 Cost or depreciation of EDP equipment and sot 6.1 Books and periodicals 6.2 Bureau and association fees 6.3 Insurance, except on real estate 6.4 Miscellaneous losses 6.5 Collection and bank service charges 6.6 Sundry general expenses 6.7 Group service and administration fees 6.8 Reimbursements by uninsured plans 7.1 Agency expense allowance 7.2 Agents' balances charged off (less \$	oftware								າາວ
5.6 Rental of equipment 5.7 Cost or depreciation of EDP equipment and sol 6.1 Books and periodicals 6.2 Bureau and association fees 6.3 Insurance, except on real estate 6.4 Miscellaneous losses 6.5 Collection and bank service charges 6.6 Sundry general expenses 6.7 Group service and administration fees 6.8 Reimbursements by uninsured plans 7.1 Agency expense allowance 7.2 Agents' balances charged off (less \$	oftware						l		2,20
5.7 Cost or depreciation of EDP equipment and sof 6.1 Books and periodicals 6.2 Bureau and association fees 6.3 Insurance, except on real estate 6.4 Miscellaneous losses 6.5 Collection and bank service charges 6.6 Sundry general expenses 6.7 Group service and administration fees 6.8 Reimbursements by uninsured plans 7.1 Agency expense allowance 7.2 Agents' balances charged off (less \$	oftware								
6.1 Books and periodicals 6.2 Bureau and association fees 6.3 Insurance, except on real estate 6.4 Miscellaneous losses 6.5 Collection and bank service charges 6.6 Sundry general expenses 6.7 Group service and administration fees 6.8 Reimbursements by uninsured plans 7.1 Agency expense allowance 7.2 Agents' balances charged off (less \$									
6.2 Bureau and association fees 6.3 Insurance, except on real estate 6.4 Miscellaneous losses 6.5 Collection and bank service charges 6.6 Sundry general expenses 6.7 Group service and administration fees 6.8 Reimbursements by uninsured plans 7.1 Agency expense allowance 7.2 Agents' balances charged off (less \$									
6.3 Insurance, except on real estate 6.4 Miscellaneous losses 6.5 Collection and bank service charges 6.6 Sundry general expenses 6.7 Group service and administration fees 6.8 Reimbursements by uninsured plans 7.1 Agency expense allowance 7.2 Agents' balances charged off (less \$									
6.4 Miscellaneous losses 6.5 Collection and bank service charges 6.6 Sundry general expenses 6.7 Group service and administration fees 6.8 Reimbursements by uninsured plans 7.1 Agency expense allowance 7.2 Agents' balances charged off (less \$									
6.5 Collection and bank service charges									·
6.6 Sundry general expenses 6.7 Group service and administration fees 6.8 Reimbursements by uninsured plans 7.1 Agency expense allowance 7.2 Agents' balances charged off (less \$recovered) 7.3 Agency conferences other than local meetings 8.1 Official publication (Fraternal Benefit Societies 8.2 Expense of supreme lodge meetings/Fraternal									
6.6 Sundry general expenses 6.7 Group service and administration fees 6.8 Reimbursements by uninsured plans 7.1 Agency expense allowance 7.2 Agents' balances charged off (less \$recovered) 7.3 Agency conferences other than local meetings 8.1 Official publication (Fraternal Benefit Societies 8.2 Expense of supreme lodge meetings/Fraternal		1,973							1,97
6.7 Group service and administration fees									
6.8 Reimbursements by uninsured plans		100,000							100,00
7.1 Agency expense allowance									
7.2 Agents' balances charged off (less \$recovered) 7.3 Agency conferences other than local meetings 8.1 Official publication (Fraternal Benefit Societies 8.2 Expense of supreme lodge meetings/Fraternal									
\$recovered) 7.3 Agency conferences other than local meetings 8.1 Official publication (Fraternal Benefit Societies 8.2 Expense of supreme lodge meetings/Fraternal									
 7.3 Agency conferences other than local meetings 8.1 Official publication (Fraternal Benefit Societies 8.2 Expense of supreme lodge meetings/Fraternal 									
8.1 Official publication (Fraternal Benefit Societies 8.2 Expense of supreme lodge meetings/Fraternal									
8.2 Expense of supreme lodge meetings/Fraternal									
Societies Only)		,,,,,,							
	Bonom	XXX	XXX	xxx		XXX	xxx		<u></u>
9.1 Real estate expenses									
9.2 Investment expenses not included elsewhere							98,842		
9.3 Aggregate write-ins for expenses			(0	0		0	3.758.12
10. General expenses incurred	-	3.887.382				0	98.842	(b)0	
General expenses unpaid December 31, prior y	vear	985 705	((5)	
12. General expenses unpaid December 31, currer	nt vear	898 155							898,15
Amounts receivable relating to uninsured plans	nrior year	0			0	0	0		
14. Amounts receivable relating to uninsured plans									
vear	s, current								
15. General expenses paid during year (Lines 10+11-	. 12 12+14)	3,974,932	(+	0	0	98.842	0	4.073.77
DETAILS OF WRITE-INS	1-12-13+14)	0,014,002		+	<u> </u>		30,042	0	4,070,77
DETAILS OF WRITE-INS									
09.301. LLC note guarantee fee	1	3 754 326							3.754.32
09.302. Software									3.79
09.302. 001 (wate				1			[,,,,,,,,,,,,,,,,,,,,,,,,,,,,,,,,,
09.398. Summary of remaining write-ins for Line 9.3 fro page	overnow	_	,	.1	١	^		0	
page 09.399. Totals (Lines 09.301 through 09.303 + 09.398) (Lin		3.758.125	ال		⁰		l0		3.758.12
				4	on offiliate		<u> </u>	U	3,130,12
a) Includes management fees of \$	ne 9.3 above)			to no	ıı-aıılla(es	•			
. Charitable \$; 2. Instituti	ne 9.3 above) to	erriai derielli Sociel							

EXHIBIT 3 - TAXES, LICENSES AND FEES (EXCLUDING FEDERAL INCOMETAXES)

	Insurance			4	5	6
	1	2	3 All Other Lines of			
	Life	Accident and Health	Business	Investment	Fraternal	Total
Real estate taxes						
State insurance department licenses and fees	100					10
State taxes on premiums						
Other state taxes, incl. \$ for employee benefits						
U.S. Social Security taxes						
6. All other taxes						
Taxes, licenses and fees incurred	100	0	0	0	0	10
8. Taxes, licenses and fees unpaid December 31, prior year	0	0	0	0		
9. Taxes, licenses and fees unpaid December 31, current year						
10. Taxes, licenses and fees paid during year (Lines 7 + 8 - 9)	100	0	0	0	0	10

EXHIBIT 4 - DIVIDENDS OR REFUNDS

		1 Life	2 Accident and Health
1.	Applied to pay renewal premiums		
2.	Applied to shorten the endowment or premium-paying period		
3.	Applied to provide paid-up additions		
4.	Applied to provide paid-up annuities		
5.	Total Lines 1 through 4	0	o
6.	Paid-in cash		
7.	Left on deposit Aggregate write-ins for dividend or refund options Total Lines 5 through 8 Amount due and unpaid Provision for dividends or refunds payable in the following calendar year Terminal dividends		
8.	Aggregate write-ins for dividend or refund options	0	0
9.	Total Lines 5 through 8	0	ο
10.	Amount due and unpaid		
11.	Provision for dividends or refunds payable in the following calendar year		
12.	Terminal dividends		
13.	Provision for deferred dividend contracts		
14.	Amount provisionally held for deferred dividend contracts not included in Line 13		
15.	Total Lines 10 through 14	ļ0	۵۵
16.	Total from prior year	0	0
17.	Total dividends or refunds (Lines 9 + 15 - 16)	0	0
DETAIL	S OF WRITE-INS		
0801.			
0802.			
0803.			
0898.	Summary of remaining write-ins for Line 8 from overflow page		
0899.	Totals (Line 0801 through 0803 + 0898) (Line 8 above)	0	

EXHIBIT 5 - AGGREGATE RESERVE FOR LIFE CONTRACTS

	- 02 11 - 11-		O . v — —		
1	2	3	4	5	6
				Credit	
Valuation Standard	Total	Industrial	Ordinary	(Group and Individual)	Group
LIFE INSURANCE				ĺ	
	85,984,858		85,984,858 83,568,125		
0100002. 80 CSO 4.5% CRVM 2002-2005					
0100004. 2001 CSO 3.5% CRVM 2013-2014	635,173,189		635,173,189		
0100005. ADDITIONAL RESERVE FOR AG38.	466,063,881		466,063,881		
0199997 Totals (Gross)	1,871,050,559	0	1,871,050,559	0	0
0199998 Reinsurance ceded	0				
0199999 Totals (Net)	1,871,050,559	0	1,871,050,559	0	0
ANNUITIES (excluding supplementary contracts with life					
contingencies): 0299997 Totals (Gross).	0 .	XXX	0	XXX	0
0299998 Reinsurance ceded	0	XXX	0	XXX	
0299999 Totals (Net)	0	XXX	0	XXX	0
SUPPLEMENTARY CONTRACTS WITH LIFE	0	7001	0	7000	
CONTINGENCIES:					
0399997 Totals (Gross)	0	0	0	0	0
039998 Reinsurance ceded	0				
0399999 Totals (Net)	0	0	0	0	0
ACCIDENTAL DEATH BENEFITS:					
0499997 Totals (Gross)	0	0	0	0	0
0499998 Reinsurance ceded	0				
0499999 Totals (Net)	0	0	0	0	0
DISABILITY-ACTIVE LIVES:					
0599997 Totals (Gross)	0 .	0	0	0	0
0599998 Reinsurance ceded	0		0		
0599999 Totals (Net)	0	0	0	0	0
DISABILITY-DISABLED LIVES:	0	0	0	0	0
0699997 Totals (Gross)	0		0	0	U
0699999 Totals (Net)	0	0	0	0	0
MISCELLANEOUS RESERVES	0		0	Ů	
0700001. DEFICIENCY.	233,048,467		233,048,467		
		,			
0799997 Totals (Gross)	233,048,467	Λ	233,048,467	n	n
0100001 Totals (01033)			233,040,407	I0	
0799998 Reinsurance ceded		ı			
0799998 Reinsurance ceded 0799999 Totals (Net)	233,048,467	0	233,048,467	0	0



EXHIBIT 5 - INTERROGATORIES

	Has the reporting entity ever issued both participating and non-participating contracts? If not, state which kind is issued:	Yes []	No	[X]
2.1 2.2	Does the reporting entity at present issue both participating and non-participating contracts? If not, state which kind is issued:	Yes []	No	[X]
3.	Does the reporting entity at present issue or have in force contracts that contain non-guaranteed elements?	Yes []	No	[X]
4.	Has the reporting entity any assessment or stipulated premium contracts in force?	Yes [1	No	[X]
	If so, state:		•		
4.1	Amount of insurance:				
4.2	Amount of reserve:				
4.3					
4.4	Basis of regular assessments:				
4.5	•				
4.6	Assessments collected during the year: \$				
5.	If the contract loan interest rate guaranteed in any one or more of its currently issued contracts is less than 5%, not in advance, state the contract loan rate guarantees on any such contracts:				
6.	Does the reporting entity hold reserves for any annuity contracts that are less than the reserves that would be held on a standard basis?	-	,		[X]
6.1	If so, state the amount of reserve on such contracts on the basis actually held:\$				
6.2	That would have been held (on an exact or approximate basis) using the actual ages of the annuitants; the interest rate(s) used in 6.1; and the same mortality basis used by the reporting entity for the valuation of comparable annuity benefits issued to standard lives. If the reporting entity has no comparable annuity benefits for standard lives to be valued, the mortality basis shall be the table most recently approved by the state of domicile for valuing individual annuity benefits:\$				
7.	Does the reporting entity have any Synthetic GIC contracts or agreements in effect as of December 31 of the current year?	1 20V	1	No	г <u>ү</u> 1
7.1	If yes, state the total dollar amount of assets covered by these contracts or agreements:				
	Specify the basis (fair value, amortized cost, etc.) for determining the amount				
7.3	State the amount of reserves established for this business:				
7.4	Identify where the reserves are reported in the blank				
8.	Does the reporting entity have any Contingent Deferred Annuity contracts or agreements in effect as of December 31 of the current year?	Yes []	No	[X]
8.1	If yes, state the total dollar amount of account value covered by these contracts or agreements:\$				
8.2	State the amount of reserves established for this business:				
8.3	Identify where the reserves are reported in the blank:				
9.	Does the reporting entity have any Guaranteed Lifetime Income Benefit contracts, agreements or riders in effect as of December 31 of the current year?	Yes [
9.1	If yes, state the total dollar amount of any account value associated with these contracts, agreements or riders:\$				
9.2	State the amount of reserves established for this business:				
9.3	Identify where the reserves are reported in the blank:				

EXHIBIT 5A - CHANGES IN BASES OF VALUATION DURING THE YEAR

1	Valuatio	4	
	2	3	Increase in Actuarial Reserve Due to
Description of Valuation Class	Changed From	Changed To	Change
LIFE CONTRACTS (Including supplementary contracts set upon a basis other than that used to determine benefits) (Exhibit 5)	_	-	
0199999 Subtotal (Page 7, Line 6)	XXX	XXX	
ACCIDENT AND HEALTH CONTRACTS (Exhibit 6)			
0299999 Subtotal	XXX	XXX	
DEPOSIT-TYPE CONTRACTS (Exhibit 7)			
			-
0399999 Subtotal	XXX	XXX	

Exhibit 6 - Agg. Res. for A&H Contracts NONE

Exhibit 7 - Deposit Type Contracts

NONE

Exhibit 8 - Part 1

EXHIBIT 8 - CLAIMS FOR LIFE AND ACCIDENT AND HEALTH CONTRACTS

				PAR	T 2 - Incurred During	g the Year	PART 2 - Incurred During the Year								
	1	2		Ordinary		6	Gr	oup		Accident and Health					
			3	4	5		7	8	9	10	11				
	Total	Industrial Life (a)	Life Insurance (b)	Individual Annuities	Supplementary Contracts	Credit Life (Group and Individual)	Life Insurance (c)	Annuities	Group	Credit (Group and Individual)	Other				
Settlements during the year:															
1.1 Direct															
1.2 Reinsurance assumed	3,418,813		3,418,813												
1.3 Reinsurance ceded	0 .														
1.4 Net ⁽	d)3,418,813	0	3,418,813	0	0	00	0	ļ0 ļ	0	0	(
Liability December 31, current year from Part 1:															
2.1 Direct			0	0	0	· 0	0	0	0	0					
2.2 Reinsurance assumed			0	0	0	0	0	0	0	0					
2.3 Reinsurance ceded			0	0	0	· 0	0	J0 J	0	0	(
2.4 Net	0 .	0	0	0	0	0	0	ļ0 <u> </u>	0	0	(
Amounts recoverable from reinsurers December 31, current year	0														
4. Liability December 31, prior year:	İ					i i		i i							
4.1 Direct	0	0	0	0	0	0	0	0	0	0					
4.2 Reinsurance assumed	0	0	0	0	0	0	0	0	0	0					
4.3 Reinsurance ceded	0	0	0	0	0	·	0	L0 L.	0	L0	(
4.4 Net	0		0	0	0	· [0]	0	0	0	0	(
Amounts recoverable from reinsurers December 31, prior year	0	0	0	0	0	0	0	0	0	0	(
6. Incurred benefits:															
6.1 Direct	0	0	0	0	0		0	0	0	l0					
6.2 Reinsurance assumed	3,418,813	0	3,418,813	0	0	0	0	0	0	0					
6.3 Reinsurance ceded	0 L	0	0	0	0	0	0	0	0	l0					
6.4 Net	3,418,813	0	3,418,813	0	0	0	0	0	0	0	(

(a) Including matured endowments (but not guaranteed annual pure endowments) amounting to \$	in Line 1.1, \$	in Line 1.4.
\$	in Line 6.1 and	d \$in Line 6.4
(b) Including matured endowments (but not guaranteed annual pure endowments) amounting to \$	in Line 1.1, \$	in Line 1.4.
\$	in Line 6.1 and	d \$in Line 6.4
(c) Including matured endowments (but not guaranteed annual pure endowments) amounting to \$	in Line 1.1, \$	in Line 1.4.
\$	in Line 6.1 and	d \$in Line 6.4

...premiums waived under total and permanent disability benefits.

EXHIBIT OF NONADMITTED ASSETS

		1	2	3
		Current Year Total Nonadmitted Assets	Prior Year Total Nonadmitted Assets	Change in Total Nonadmitted Assets (Col. 2 - Col. 1)
1.	Bonds (Schedule D)	0	0	0
İ	Stocks (Schedule D):			
	2.1 Preferred stocks	0	0	0
	2.2 Common stocks	0	0	0
3	Mortgage loans on real estate (Schedule B):			
0.	3.1 First liens	0	0	0
		0	n	
_				
4.	Real estate (Schedule A):	0	0	0
	4.1 Properties occupied by the company			0
	4.2 Properties held for the production of income		0	0
	4.3 Properties held for sale	0	0	0
5.	Cash (Schedule E-Part 1), cash equivalents (Schedule E-Part 2) and			
	short-term investments (Schedule DA)	0	0	0
6.	Contract loans	0	0	0
7.	Derivatives (Schedule DB)	0	0	0
1	Other invested assets (Schedule BA)		0	0
	Receivables for securities		0	0
i	Securities lending reinvested collateral assets (Schedule DL)			0
	Aggregate write-ins for invested assets			0
1	Subtotals, cash and invested assets (Lines 1 to 11)			0
	Title plants (for Title insurers only).			
1				0
	Investment income due and accrued	U		
15.	Premiums and considerations:			
	15.1 Uncollected premiums and agents' balances in the course of collection.	0	0	0
	15.2 Deferred premiums, agents' balances and installments booker but cerend and not yet due		0	0
	and not yet due	0	0	0
16	Reinsurance:			
	16.1 Amounts recoverable from reinsurers	0	0	0
	16.2 Funds held by or deposited with reinsured companies		0	
		0	0	٥
17				٠٥
	Amounts receivable relating to uninsured plans		0	0
	Current federal and foreign income tax recoverable and interest thereon		0	0
İ	Net deferred tax asset			
1	Guaranty funds receivable or on deposit		0	0
1	Electronic data processing equipment and software		0	0
	Furniture and equipment, including health care delivery assets		0	
22.	Net adjustment in assets and liabilities due to foreign exchange rates	0	0	0
23.	Receivables from parent, subsidiaries and affiliates	0	0	0
24.	Health care and other amounts receivable	0	0	
25.	Aggregate write-ins for other-than-invested assets	0	0	0
	Total assets excluding Separate Accounts, Segregated Accounts and			
	Protected Cell Accounts (Lines 12 to 25)	0	0	0
27	From Separate Accounts, Segregated Accounts and Protected Cell Accounts	0	0	0
	Total (Lines 26 and 27)	0	0	
	LS OF WRITE-INS	U	0	
İ				
1102.				
i				
1198.	Summary of remaining write-ins for Line 11 from overflow page	0	0	0
1199.	Totals (Lines 1101 through 1103 plus 1198) (Line 11 above)	0	0	0
2501.				
2502.				
2502. 2503.				
2503.	Summary of remaining write-ins for Line 25 from overflow page	0	0	

Summary of Significant Accounting Policies and Going Concern

Accounting Practices

Under the certificate of authority granted as a limited purpose subsidiary company by the State of Iowa, the Company prepares its statutory basis financial statements in accordance with accounting practices prescribed or permitted by the Iowa Insurance Division. Prescribed statutory accounting practices include state laws, regulations and general administrative rules. Permitted practices encompass all accounting practices not so prescribed. The Company utilized a prescribed practice that allows a limited purpose subsidiary company domiciled in lowa to carry a LLC note quarantee as an admitted asset.

NET NOOF	SSAP#	F/S <u>Page</u>	F/S <u>Line#</u>	<u>2019</u>	<u>2018</u>
NET INCOME (1) Company state basis (Page 4, Line 35, Columns 1 & 2)	XXX	XXX	×××	\$85,496,871	\$(34,668,674)
(2) NAIC SAP	XXX	XXX	XXX	\$ <u>85,496,871</u>	\$ (34,668,674)
SURPLUS (3) Company state basis (Page 3, Line 38, Columns 1 & 2)	XXX	XXX	×××	\$62,513,755	\$76,419,262
(4) State Prescribed Practices that are an increase/(decrease NAIC SAP: LLC note guarantee	00	3	34	\$989,452,736	\$1,088,998,380
(5) NAIC SAP (3-4=5)	XXX		XXX	\$ (926,938,981)	\$ (1,012,579,118)

- The preparation of financial statements in conformity with Statutory Accounting Principles requires management to make estimates and assumptions that affect the reported amounts of assets and liabilities. It also requires disclosures of contingent assets and liabilities at the date of the financial statements and the reported amounts of revenue and expenses during the period. Actual results could differ from those estimates.
- Life premiums are recognized as income over the premium-paying period of the related policies. Annuity considerations are recognized as revenue when received. Expenses incurred in connection with acquiring new insurance business, including acquisition cost such as sales commissions, are charged to operations as incurred.

In addition, the Company uses the following accounting policies:

- Short-term investments are stated at amortized cost. Bonds not backed by other loans are stated at amortized cost using the interest method. (2)
- (3) The Company has no common stocks.
- Preferred stocks are stated at cost in accordance with the guidance provided in SSAP No. 32, Preferred Stock.
- The Company has no mortgage loans. (5)
- Loan-backed bonds, CMO's and other structured securities are stated at amortized cost using the interest method including anticipated prepayments. (6)
- The Company has no investments in subsidiary, controlled, or affiliated companies
- The Company has no ownership interest in joint ventures, partnerships, or limited liability companies.
- The Company has no derivative instruments.
- (10) The Company has no premium deficiency calculation for Individual and Group Accident and Health Contracts.
- Unpaid losses and loss adjustment expenses include an amount determined from individual case estimates and loss reports and an amount, based on past experience, for losses incurred but not reported. Such liabilities are necessarily based on assumptions and estimated and while management believes the amount Is adequate, the ultimate liability may be in excess of or less than the amount provided. The methods for making such estimates and for establishing the resulting liabilities are continually reviewed and any adjustments are reflected in the period determined.
- (12) The Company has not modified its capitalization policy from the prior period.
- (13) The Company does not have any pharmaceutical rebate receivables.

Going Concern

After evaluating the Company's ability to continue as a going concern, management was not aware of any conditions or events which raised substantial doubts concerning the Company's ability to continue as a going concern as of the filing of this statement.

Accounting Changes and Corrections of Errors.

The Company has no changes in accounting principles or corrections of errors during 2019.

Business Combinations and Goodwill

Statutory Purchase Method

The Company was not subject to any business combinations in 2019.

Statutory Merger

The Company does not carry any goodwill resulting from a statutory merger.

C. Assumption Reinsurance

The Company does not have goodwill resulting from assumption reinsurance.

D. Impairment Loss

The Company did not recognize an impairment loss on the transactions described above.

Discontinued Operations

The Company does not have any amounts related to Discontinued Operations.

5. Investments

A Mortgage Loans, including Mezzanine Real Estate Loans

Not applicable to the Company.

B. Debt Restructuring

Not applicable to the Company.

C. Reverse Mortgages

Not applicable to the Company.

- D. Loan-backed Securities
 - (1) The Company obtains its prepayment assumptions on loan-backed securities from market observable sources and internal prepayment models.
 - (2) The Company has no loan-backed securities with a recognized other than temporary impairment to be disclosed in aggregate as of December 31, 2019.
 - (3) The Company has loan-backed securities with a recognized other than temporary impairment as of December 31, 2019.
 - (4) The following summarizes the aggregate unrealized losses and fair values of loan-backed securities with unrealized losses segregated by those loan-backed securities that have been at an unrealized loss position for less than twelve months and those in an unrealized loss position for greater than twelve months.
 - a. The aggregate amount of unrealized losses:

Less than 12 Months \$ 12 Months or Longer \$3,482

b. The aggregate related fair value of securities with unrealized losses:

Less than 12 Months \$ 12 Months or Longer \$1,822,801

- (5) Loan-backed securities primarily consist of residential mortgage-backed securities ("RMBS") and commercial mortgage-backed securities ("CMBS"). The unrealized losses on RMBS are concentrated in the non-agency sector and are primarily due to concerns regarding mortgage defaults on Alt-A and other risky mortgages. These concerns result in some illiquidity in the market and spread widening on those securities that are being traded. The unrealized losses on CMBS are primarily attributable to illiquidity in that sector and concerns regarding the potential for future commercial mortgage defaults. The Company continues to review payment performance, delinquency rates, and credit enhancements within the security structures and monitored the credit ratings of all its CMBS holdings. The Company performs various stress tests on the cash flow projections for its RMBS and CMBS securities and in situations where it is determined the projected cash flows cannot support the contractual amounts due the Company, an other-than-temporary impairment is recognized. In situations where the projected cash flows indicate the Company will receive the amounts it is contractually due and the Company has the intent and ability to hold the securities until recovery of its amortized cost, an other-than-temporary impairment is not recognized.
- E. Dollar Repurchase Agreements and/or Securities Lending Transactions

Not applicable to the Company.

F. Repurchase Agreements Transactions Accounted for as Secured Borrowing

Not applicable to the Company.

G. Reverse Repurchase Agreements Transactions Accounted for as Secured Borrowing

Not applicable to the Company.

H. Repurchase Agreements Transactions Accounted for as a Sale

Not applicable to the Company.

I. Reverse Repurchase Agreements Transactions Accounted for as a Sale

Not applicable to the Company.

J. Real Estate

Not applicable to the Company.

K. Low-Income Housing Tax Credits (LIHTC)

Not applicable to the Company.

L. Restricted Assets

Not applicable to the Company.

M. Working Capital Finance Investments

Not applicable to the Company.

N. Offsetting and Netting of Assets or Liabilities.

Not applicable to the Company.

O. 5Gl Securities

Not applicable to the Company.

P. Short Sales

Not applicable to the Company.

Q. Prepayment Penalty and Acceleration Fees

Not applicable to the Company.

Joint Ventures, Partnerships and Limited Liability Companies

- The Company has no investments in Joint Ventures, Partnerships, or Limited Liability Companies that exceed 10% of its admitted assets. The Company did not recognize any impairment write down for its investments in Joint Ventures, Partnerships and Limited Liability Companies during the statement periods.

7. Investment Income

There was no due and accrued income excluded from investment income for 2019.

8. Derivative Instruments

1.

The Company has no derivative instruments.

9. Income Taxes

A Theo

compon	ents of the net deferred tax asset(liability) at December 31 are as follows:			
			12/31/2019	
		(1)	(2)	(3)
		Ordinary	Capital	(Col 1+2) Total
		G. a.i. i.a. y	Очр.ш.	. 5.6
(a)	Gross Deferred Tax Assets		\$	
(c)	Statutory Valuation Allowance Adjustments Adjusted Gross Deferred Tax Assets	, ,	\$, , ,
(-1)	(1a - 1b)		\$	
(d) (e)	Deferred Tax Assets Non-admitted Subtotal Net Admitted Deferred Tax Asset	\$	\$	\$
(6)	(1c-1d)	\$ 17.351.766	\$	\$ 17.351.766
(f)	Deferred Tax Liabilities		\$	
(g)	Net Admitted Deferred Tax Asset/(Net Deferred Tax Liability)			
	(1e - 1f)	\$	\$	\$
			12/31/2018	
		(4)	(5)	(6)
		Ordinary	Capital	(Col 4+5) Total
(a)	Gross Deferred Tax Assets	¢ 102 139 015	\$	¢ 102 139 015
(a) (b)	Statutory Valuation Allowance Adjustments		\$. , ,
(c)	Adjusted Gross Deferred Tax Assets	ų 17 <u>2,000,02</u> 7	Ψ	ψ 17 2,000,027
, ,	(1a - 1b)		\$	
(d) (e)	Deferred Tax Assets Non-admitted Subtotal Net Admitted Deferred Tax Asset	\$	\$	\$
(6)	(1c-1d)	\$20.239.988	\$	\$20.239.988
(f)	Deferred Tax Liabilities		\$	
(g)	Net Admitted Deferred Tax Asset/(Net Deferred Tax Liability)	_		_
	(1e - 1f)	\$	\$	\$
			Change	
		(7)	(8)	(9)
		(Col 1-4)	(Col 2-5)	(Cal 7+8)
		Ordinarý	`Capital [´]	` Total ´
(a)	Gross Deferred Tax Assets	\$(20.340.705)	\$	\$(20.340.705)
(b)	Statutory Valuation Allowance Adjustments		\$	
(c)	Adjusted Gross Deferred Tax Assets	,		, ,
(-N	(1a - 1b)		\$	
(d) (e)	Deferred Tax Assets Non-admitted Subtotal Net Admitted Deferred Tax Asset	Ъ	\$	Ф
(c)	(1c-1d)	\$(2.888.222)	\$	\$(2.888,222)
(f)	Deferred Tax Liabilities		\$	
(g)	Net Admitted Deferred Tax Asset/(Net Deferred Tax Liability)	, ,		
	(1e - 1f)	\$	\$	\$

2.				12/31/2019	
۷.			(1)	(2)	(3)
					(Col 1+2)
			Ordinary	Capital	Total
	Adm	ission Calculation Components SSAP No. 101			
	(a)	Federal Income Taxes Paid In Prior Years Recoverable Through Loss		_	_
	(b)	Carry backs. Adjusted Gross Deferred Tax Assets Expected To Be Realized	\$	\$	\$
	(=)	(Excluding The Amount Of Deferred Tax Assets From 2(a) above) After			
		Application of the Threshold Limitation. (The Lesser of 2(b)1 and 2(b)2 Below)	\$	\$	\$
		Adjusted Gross Deferred Tax Assets Expected to be Realized Following the Release Sheet Date	Ф	\$	¢.
		Following the Balance Sheet Date. 2. Adjusted Gross Deferred Tax Assets Allowed per Limitation	Ф	Φ	Φ
	(c)	Threshold. Adjusted Gross Deferred Tax Assets (Excluding The Amount Of	<u>XXX</u>	<u>xxx</u>	\$9,377,063
	(0)	Deferred Tax Assets From 2(a) and 2(b) above) Offset by Gross			
	(d)	Deferred Tax Liabilities. Deferred Tax Assets Admitted as the result of application of SSAP No.	\$ 17,351,766	\$	\$ 17,351,766
	(4)	101.			4 4-0-4-00
		Total (2(a) + 2(b) + 2(c))	\$17,351,766	\$	\$ 17,351,766
				40/04/0040	
			(4)	12/31/2018 (5)	(6)
				,	
			Ordinary	Capital	(Col 4+5) Total
	(2)	Federal Income Taxes Paid In Prior Years Recoverable Through Loss			
	(a)	Carry backs.	\$	\$	\$
	(b)	Adjusted Gross Deferred Tax Assets Expected To Be Realized (Excluding The Amount Of Deferred Tax Assets From 2(a) above) After			
		Application of the Threshold Limitation. (The Lesser of 2(b)1 and 2(b)2		_	_
		Below) 1. Adjusted Gross Deferred Tax Assets Expected to be Realized	\$	\$	\$
		Following the Balance Sheet Date.	\$	\$	\$
		 Adjusted Gross Deferred Tax Assets Allowed per Limitation Threshold. 	XXX	XXX	\$11,462,889
	(c)	Adjusted Gross Deferred Tax Assets (Excluding The Amount Of Deferred Tax Assets From 2(a) and 2(b) above) Offset by Gross			, , ,
		Deferred Tax Assets From z(a) and z(b) above) Offset by Gross Deferred Tax Liabilities.	\$20,239,988	\$	\$20,239,988
	(d)	Deferred Tax Assets Admitted as the result of application of SSAP No. 101.			
		Total (2(a) + 2(b) + 2(c))	\$20,239,988	\$	\$20,239,988
				Change	(2)
			(7)	(8)	(9)
			(Col 1-4)	(Col 2-5)	(Col 7+8)
			Ordinary	Capital	Total
	(a)	Federal Income Taxes Paid In Prior Years Recoverable Through Loss Carry backs.	¢	\$	\$
	(b)	Adjusted Gross Deferred Tax Assets Expected To Be Realized	ψ	ψ	ψ
		(Excluding The Amount Of Deferred Tax Assets From 2(a) above) After Application of the Threshold Limitation. (The Lesser of 2(b)1 and 2(b)2			
		Below)	\$	\$	\$
		 Adjusted Gross Deferred Tax Assets Expected to be Realized Following the Balance Sheet Date. 	\$	\$	\$
		Adjusted Gross Deferred Tax Assets Allowed per Limitation	•		
	(c)	Threshold. Adjusted Gross Deferred Tax Assets (Excluding The Amount Of	<u>xxx</u>	XXX	\$(2,085,826)
	-	Deferred Tax Assets From 2(a) and 2(b) above) Offset by Gross Deferred Tax Liabilities.	¢ (2 888 222)	\$	¢ (ኃ ይዩዩ ኃንኃ\
	(d)	Deferred Tax Assets Admitted as the result of application of SSAP No.	ψ(2,000,222)	ψ	ψ(2,000,222)
		101. Total (2(a) + 2(b) + 2(c))	\$ (2.888.222)	\$	\$ (2.888.222)
		(-(-) -(-) -(-))	, <u>,.,</u>)	,	(_,550,)
3.			2019	2018	
	(a)	Ratio Percentage Used To Determine Recovery Period And Threshold	513%	765%	
	. ,	Limitation Amount.			
	(b)	Amount Of Adjusted Capital And Surplus Used To Determine Recovery Period And Threshold Limitation In 2(b) 2 Above.	φ0∠,513,755	φ10,419,202	

	4.					12	/31/20	19
						(1)	1011/20	(2)
						Ordinary		Capital
		Impa (a)	ct of Tax-Planning Strategies Determination Of Adjusted Gross Deferred Tax Assets And Net Admitted Assets, By Tax Character As A Percentage. 1. Adjusted Gross DTAs Amount From Note 9A1(c) 2. Percentage Of Adjusted Gross DTAs By Tax Character Attributable To Tax Planning Strategies 3. Net Admitted Adjusted Gross DTAs Amount From Note 9A1(e) 4. Percentage Of Net Admitted Adjusted Gross DTAs By Tax Character A Because Of The Impact Of Tax Planning Strategies	The Impact Of		17,351,7)% 166	
						12	/31/20	18
						(3)	101120	(4)
						Ordinary		Capital
		(a)	Adjusted Gross DTAs Amount From Note 9A1(c)					
		. ,	 Percentage Of Adjusted Gross DTAs By Tax Character Attributable To Tax Planning Strategies 	The Impact Of		0.0)%	
			Net Admitted Adjusted Gross DTAs Amount From Note 9A1(e) Percentage Of Net Admitted Adjusted Gross DTAs By Tax Character A Because Of The Impact Of Tax Planning Strategies	Admitted				
						(Change	•
						(5)		(6)
						(Col 1-3) Ordinary		(Col 2-4) Capital
		(a)	Adjusted Gross DTAs Amount From Note 9A1(c) Percentage Of Adjusted Gross DTAs By Tax Character Attributable To	The Impact Of		(2,888,22	22))%	
			Tax Planning Strategies 3. Net Admitted Adjusted Gross DTAs Amount From Note 9A1(e) 4. Percentage Of Net Admitted Adjusted Gross DTAs By Tax Character A Because Of The Impact Of Tax Planning Strategies	Admitted				
		(b)	Does the Company's tax-planning strategy include the use of reinsurance	?	Yes		No.	X
B.	Regar	ding de	eferred tax liabilities that are not recognized:					
	Not ap	plicab	le					
C.	Currer	nt inco	me taxes incurred consist of the following major components:					
				(1)		(2)		(3)
				12/31/20	19	12/31/2018	}	(Col 1-2) Change
	1.	Curre	ent Income Tax					
		(a)	Federal			1		\$(3,547,581)
		(b)	Foreign Subtotal	\$ \$				\$(3,547,581)
		(d)	Federal income tax on net capital gains	•				\$(59,438)
		(e) (f)	Utilization of capital loss carry-forwards Other	\$ \$				\$ 6,798
		(g)	Federal and foreign income taxes incurred			\$4,15	9,319	\$(3,600,221)

2.

3.

(1)

(2)

(3)

		12/31/2019	12/31/2018	(Col 1-2) Change
Defe	erred Tax Assets:			
(a)	Ordinary			
	 Discounting of unpaid losses Uneamed premium reserve Policyholder reserves Investments Deferred acquisition costs Policyholder dividends accrual Fixed assets Compensation and benefits accrual 	\$	\$	\$(20,340,705) \$\$ \$\$
	 (9) Pension accrual (10) Receivables – non-admitted (11) Net operating loss carry-forward (12) Tax credit carry-forward (13) Other (including items <5% of total ordinary tax assets) (99) Subtotal 	\$\$\$\$\$\$\$	\$	\$ \$ \$
(b)	Statutory valuation allowance adjustment Non-admitted	\$ 155,446,444 \$	\$172,898,927 \$	
(d)	Admitted ordinary deferred tax assets (2a99 - 2b - 2c)	\$ 17,351,766	\$20,239,988	\$(2,888,222)
(e)	Capital:			
	 (1) Investments (2) Net capital loss carry-forward (3) Real estate (4) Other (including items <5% of total capital tax assets) (99) Subtotal 	\$ \$ \$ \$	\$ \$ \$	\$ \$ \$
(f) (g)	Statutory valuation allowance adjustment Non-admitted	\$ \$	\$ \$	\$ \$
(h)	Admitted capital deferred tax assets (2e99 - 2f - 2g)	\$	\$	\$
(i)	Admitted deferred tax assets (2d + 2h)	\$ 17,351,766	\$20,239,988	\$(2,888,222)
Defe	erred Tax Liabilities:			
(a)	Ordinary (1) Investments	\$19,996	\$ 19.589	\$407
	 (2) Fixed assets (3) Deferred and uncollected premium (4) Policyholder reserves (5) Other (including items<5% of total ordinary tax liabilities) 	\$ \$ \$	\$\$	\$ \$(2,888,629) \$
(b)	(99) Subtotal Capital:	ф17,551,700	\$20,239,988	Ф(2,000,222)
	 (1) Investments (2) Real estate (3) Other (including items <5% of total capital tax liabilities) (99) Subtotal 	\$ \$	\$ \$ \$	\$ \$
(c)	Deferred tax liabilities (3a99 + 3b99)	\$ 17,351,766	\$20,239,988	\$(2,888,222)
Net	deferred tax assets/liabilities (2i - 3c)	\$	\$	\$

The Tax Cuts and Jobs Act of 2017 (the Act), which was enacted on December 22, 2017, reduced the US federal corporate tax rate from 35% to 21%. Many provisions in the Act, including the change in corporate tax rate, took effect on January 1, 2018. SSAP No. 101 requires that the effects of a change in tax rate be recorded in the period in which the law is enacted. As of December 31, 2017, we made reasonable estimates of the effects of the tax law change on our deferred tax balances; however, we did not consider our accounting for the tax effects of the Act complete at that time as we had not performed all required computations or fully analyzed or interpreted certain provisions of the new law, including significant revisions to Internal Revenue Code (IRC) Section 807 – Rules for certain reserves. During the year ended December 31, 2018 our accounting for the effect of the Act was completed and although the amount of the reserve transition adjustment and the estimated reversal patterns of the related deductible temporary differences were revised, these revisions had no impact on the net admitted DTA reported as of December 31, 2017.

D. The provision for federal and foreign income taxes incurred is different from that which would be obtained by applying the statutory Federal income tax rate to income before income taxes. The significant items causing this difference are as follows:

Effective 12/31/2019 Tax Rate Provision computed at statutory rate 18,088,670 21.0% IMR amortization (24,986)0.0% Tax Exempt Income (52.104)-0.1% Change in Statutory Valuation Allowance (17.452.482)20.3% 559,098 0.6% Total 559,098 0.6% Federal and foreign income tax incurred Change in net deferred income taxes 0.0% 559.098 Total statutory income taxes 0.6%

- E. Operating Loss and Tax Credit Carry-forwards and Protective Tax Deposits
 - 1. At December 31, 2019, the Company did not have any unused operating loss or tax credit carry-forwards available to offset against future taxable income.
 - 2. The following are income taxes on capital gains incurred in the current and prior years that will be available for recoupment in the event of a future capital

Year	Amount
2019	\$0
2018	\$0
2017	\$0

- The Company did not have any protective tax deposits under Section 6603 of the Internal Revenue Code.
- F. Consolidated Federal Income Tax Return
 - 1. The Company's Federal Income Tax return is consolidated with the following entities for the current year
 - Midland National Life Insurance Company, Solberg Reinsurance Company, Canal Reinsurance Company
 - The method of federal income tax allocation is subject to a written agreement. Allocation is based upon separate return calculations with credit applied for losses as appropriate. The Company has the enforceable right to recoup prior year payments in the event of future losses.
- G. Federal or Foreign Federal Income Tax Loss Contingencies
 - The Company does not have any tax loss contingencies for which it is reasonably possible that the total liability will significantly increase within twelve months of the reporting date.
- H. Repatriation Transition Tax
 - 1. The Company has no outstanding liabilities related to the repatriation transition tax.
- I. Alternative Minimum Tax Credit

		Amount
1.	Gross AMT Credit Recognized as:	
	a. Current year recoverable	NONE
	b. Deferred tax asset (DTA)	NONE
2.	Beginning Balance of AMT Credit Carryforward	NONE
3.	Amounts Recovered	NONE
4.	Adjustments	NONE
5.	Ending Balance of AMT Credit Carryforward (5=2-3-4)	NONE
6.	Reduction for Sequestration	NONE
7.	Nonadmitted by Reporting Entity	NONE
8.	Reporting Entity Balance (8=5-6-7)	NONE

10. Information Concerning Parent, Subsidiaries and Affiliates

- A,B,C No transactions were entered into by the Company or any affiliated insurer with any affiliate other than what is reflected on Schedule Y Part 2 of this statement. The transactions exclude any non-insurance transaction that involves less than 1/2 of 1% of the total assets of Midland National Life Insurance Company, which is the largest affiliated insurer, and cost allocation transactions that are based on generally accepted accounting principles.
- D. Amounts due/to from related parties at December 31, 2019 are presented on Page 2, Line 23 and Page 3, Line 24.04 of this statement. The terms of the settlement require that these amounts be settled within 90 days.
- E. The Company is not a party to any guarantee or undertaking for the benefit of an affiliate, which results in a material contingent exposure of the Company or any affiliated insurer's assets or liabilities.
- F. The following describes the management or service contracts and all cost sharing arrangements involving the Company or any affiliated insurer with any affiliate during 2019.
 - The Company received management and administrative services from its parent, Midland National Life Insurance Company. Under the terms of the
 agreement, Midland National Life Insurance Company provides the Company with general management and administrative services, which include
 regulatory reporting, compliance services, legal, accounting, financial reporting, tax reporting and other services as may be required.
 - 2. The Company received investment management services from Guggenheim Partners Investment Management, LLC, in return for which the Company paid a fee.
- G. The Company's outstanding shares are 100% owned by Midland National Life Insurance Company which is in turn 100% owned by Sammons Financial Group, Inc., which is in turn 100% owned by Consolidated Investment Services, Inc. (CISI), which is in turn 100% owned by SEI, which is in turn 100%

owned by Sammons Enterprises, Inc. ESOT. More detailed information concerning the domiciliary of the above corporations and other affiliated corporations of the Company are reflected on the organizational chart of Schedule Y – Part 1 of this statement.

- H. The Company does not own shares, either directly or indirectly via a downstream subsidiary, controlled or affiliated company, of an upstream intermediate or ultimate parent.
- I. The Company does not hold a Subsidiary, Controlled or Affiliated Company that exceeds 10% of admitted assets of the insurer.
- J. The Company did not recognize an impairment write-down for investment in Subsidiary, Controlled, or Affiliated Companies in 2019.
- K. The Company has no investment in a foreign subsidiary.
- L. The Company does not hold any investments in a downstream noninsurance holding company.
- M. The Company has no SCA investments as of December 31, 2019.
- N. The Company has no insurance SCA investments as of December 31, 2019.

11. Debt

- A. The Company has no debt.
- B. The Company does not hold any agreements with Federal Home Loan Bank (FHLB).

12. Retirement Plans, Deferred Compensation, Post Employment Benefits and Compensated Absences and Other Postretirement Benefit Plans

- A. Not applicable to the Company.
- B. Not applicable to the Company.
- C. Not applicable to the Company.
- D. Not applicable to the Company.
- E. Not applicable to the Company.
- F. Not applicable to the Company.
- G. Not applicable to the Company.
- H. Not applicable to the Company.
- I. Not applicable to the Company.

13. Capital and Surplus and Shareholder's Dividend Restrictions and Quasi-Reorganizations

- The Company has 100,000 shares authorized, issued, and outstanding.
- (2) The Company has no preferred stock outstanding.
- (3) Dividends to shareholders may be paid, provided such dividends do not decrease the paid-in capital and surplus below the minimum amount designated by the Commissioner or reduce the Company's RBC to a level below that required by Iowa Regulation 191-99.
- (4) The Company has never paid dividends, either ordinary or extraordinary.
- (5) Within the limitations of (3) above, there are no restrictions placed on the portion of the Company's profits that may be paid as ordinary dividends to its stockholders.
- (6) The unassigned surplus of \$(929,438,981) is unrestricted and held for the benefit or obligation of the Company's stockholder.
- (7) The Company has no unpaid advances to surplus.
- (8) The Company holds no stock, including stock of affiliated companies, for special purposes such as conversion of preferred stock and employee stock options.
- (9) The Company has a special surplus fund of \$989,452,736 which is due to a LLC note guarantee.
- (10) The unassigned funds (surplus) has not been increased or decreased by unrealized gains or losses since they are zero.
- (11) The Company has no surplus debentures outstanding.
- (12)(13) The Company has never been involved in quasi-reorganization.

14. Liabilities, Contingencies and Assessments

A Contingent Commitments

 $\hbox{At December 31, 2019, the Company had no outstanding capital commitments to limited partnerships.}\\$

B. Assessments

Not applicable to the Company.

C. Gain Contingencies

Not applicable to the Company.

D. Claims Related Extra Contractual Obligation and Bad Faith Losses Stemming from Lawsuits

The Company is not a defendant in any lawsuits.

E. Joint and Several Liabilities

Not applicable to the Company.

F. All Other Contingencies

Not applicable to the Company.

15. Leases

- A Lessee Operating Lease
 - (1) The Company has no leases.
 - (2) The Company has no rental commitments.
 - (3) The Company is not involved in any material sale-leaseback transactions.
- B. Lessor Leasing Arrangements
 - (1) Not applicable to the Company.

16. Information About Financial Instruments With Off-Balance Sheet Risk and Financial Instruments With Concentration of Credit Risk

The Company does not have any financial instruments with off-balance sheet risk.

17. Sale, Transfer and Servicing of Financial Assets and Extinguishment of Liabilities

A Transfers of Receivables Reported as Sales

Not applicable to the Company.

B. Transfer of Servicing of Financial Assets

Not applicable to the Company.

C. Wash Sales

Not applicable to the Company.

18. Gain or Loss to the Reporting Entity from Uninsured Plans and the Uninsured Portion of Partially Insured Plans

The Company does not administer an uninsured accident and health plan or a partially uninsured plan.

19. Direct Premium Written/Produced by Managing General Agents/Third Party Administrators

The Company had no direct premiums written through a managing general agent or third party administrator.

20. Fair Value Measurements

- A Not applicable to the Company.
- B. Not applicable to the Company.
- C. The Company is able to obtain a fair value for the following assets.

	Aggregate						Practicable (Carrying
Type of Financial Instrument	Fair Value	Admitted Assets	(Level 1)	(Level 2)	(Level 3)	Net Asset (NAV)	Value)
Bonds \$	75,274,833	\$ 67,277,609	\$ 	\$ 74,295,703	\$ 979,130	\$ 	\$
Preferred stocks\$	2,106,000	\$ 2,000,000	\$ 	\$ 2,106,000	\$ 	\$ 	\$
Cash and short terms\$	13,905,246	\$ 13,905,059	\$ 10,405,911	\$ 3,499,335	\$ 	\$ 	\$
Other invested assets\$	1,870,155	\$ 1,550,682	\$ 	\$ 1,870,155	\$ 	\$ <u></u>	\$ <u></u>
Total \$	93 156 234	\$ 84 733 351	\$ 10 405 911	\$ 81 771 193	\$ 979 130	\$	\$

D. Not applicable to the Company.

21. Other Items

A. Unusual or Infrequent Items

Not applicable to the Company.

B. Troubled Debt Restructuring: Debtors

Not applicable to the Company.

C. Other Disclosures

Not applicable to the Company.

D. Business Interruption Insurance Recoveries

Not applicable to the Company.

E. State Transferable and Non-transferable Tax Credits

Not applicable to the Company.

F. Subprime-Mortgage-Related Risk Exposure

Not applicable to the Company.

G. Retained Assets

Not applicable to the Company.

H. Insurance-Linked Securities (ILS) Contracts for Property and Title

Not applicable to the Company.

I. Insurance-Linked Securities (ILS) Contracts for Life/Fraternal and Health

Not applicable to the Company.

22. Events Subsequent

The Company is not aware of any recognized event occurring subsequent to the close of the books that would have a material effect on the financial condition of the Company. The date through which subsequent events have been evaluated is February 19, 2020.

23. Reinsurance

A. Ceded Reinsurance Report

Section 1 – General Interrogatories

- Are any of the reinsurers, listed in Schedule S as non-affiliated, owned in excess of 10% or controlled, either directly or indirectly, by the company or by any representative, officer, trustee, or director of the company? Yes () No (X)
- 2. Have any policies issued by the company been reinsured with a company chartered in a country other than the United States (excluding U.S. Branches of such companies) which is owned in excess of 10% or controlled directly or indirectly by an insured, a beneficiary, a creditor or an insured or any other person not primarily engaged in the insurance business? Yes () No (X)

Section 2 - Ceded Reinsurance Report - Part A

- 1. Does the company have any reinsurance agreements in effect under which the reinsurer may unilaterally cancel any reinsurance for reasons other than for nonpayment of premium or other similar credits? Yes () No (X)
- Does the company have any reinsurance agreements in effect such that the amount of losses paid or accrued through the statement date may result in a
 payment to the reinsurer of amount which, in aggregate and allowing for offset of mutual credit from other reinsurance agreements with the same
 reinsurer, exceeds the total direct premium collected under the reinsured policies? Yes () No (X)

Section 3 - Ceded Reinsurance Report - Part B

- 1. What is the estimated amount of the aggregate reduction in surplus, (for agreements other than those under which the reinsurer may unilaterally cancel for reasons other than for nonpayment of premium or other similar credits that are reflected in Section 2 above) of termination of all reinsurance agreements, by either party, as of the date of this statement? Not Applicable to the Company
- 2. Have any new agreements been executed by the company as of the effective date of the agreement? Yes () No (X)
- B. Uncollectible Reinsurance

Not applicable to the Company.

C. Commutation of Ceded Reinsurance

Not applicable to the Company.

D. Certified Reinsurer Rating Downgraded or Status Subject to Revocation

Not applicable to the Company

E,F Variable Annuity contracts or certificates with an affiliated captive reinsurer

Not applicable to the Company

G. Ceding Entities that Utilize Captive Reinsurers to Assume Reserves Subject to XXX/AXXX Captive Framework

The Company does not utilize captive reinsurers to reinsure XXX/AXXX reserves on business issued on or after January 1, 2015 subject to the XXX/AXXX Captive Framework.

24. Retrospectively Rated Contracts & Contracts Subject to Redetermination

The Company does not have any retrospectively rated contracts and contracts subject to redetermination.

25. Change in Incurred Losses and Loss Adjustment Expenses

The Company did not have a change in incurred losses or loss adjustment expense during the reported year.

26. Intercompany Pooling Arrangements

The Company was not involved in any intercompany pooling arrangements.

27. Structured Settlements

The Company does not operate in the structured settlement market and carries no reserves associated with such products.

28. Health Care Receivables

The Company does not operate in the health care market and carries no receivables associated with such products.

29. Participating Policies

The Company has never issued participating policies.

30. Premium Deficiency Reserves

Liability carried for premium deficiency reserves
 Date of the most recent evaluation of this liability

3. Was anticipated investment income utilized in the calculation?

\$.....12/31/2019 Yes[] No[X]

31. Reserves for Life Contracts and Deposit-Type Contracts

- 1. Not applicable for the Company.
- 2. Not applicable for the Company.
- 3. As of December 31, 2019, the Company had insurance in force for which the gross premiums are less than the net premiums according to the standard of valuation set by the State of Iowa. Reserves to cover the above insurance totaled \$233,048,467 at year end and are reported in Exhibit 5, Life Insurance and Annuities sections
- 4. Not applicable for the Company.
- 5. Not applicable for the Company.
- 6. Not applicable for the Company.

32. Analysis of Annuity Actuarial Reserves and Deposit Liabilities by Withdrawal Characteristics

The Company has no annuity reserves or deposit liabilities.

33. Analysis of Life Actuarial Reserves and Deposit Type Liabilities by Withdrawal Characteristics

The Company has no policies with cash value.

34. Premiums and Annuity Considerations Deferred and Uncollected

The Company has no deferred and uncollected life insurance premiums and annuity considerations.

35. Separate Accounts

The Company has no Separate Accounts.

36. Loss/Claim Adjustment Expenses

The Company has no loss/daim adjustment expenses.

GENERAL INTERROGATORIES

PART 1 - COMMON INTERROGATORIES

GENERAL

1.1	Is the reporting entity a member of an Insurance Holding Company System con which is an insurer?	nsisting of two or m	ore affiliated	persons, one or more of	Yes [)	X] No []
	If yes, complete Schedule Y, Parts 1, 1A and 2.					
1.2	If yes, did the reporting entity register and file with its domiciliary State Insurance C regulatory official of the state of domicile of the principal insurer in the Holding disclosure substantially similar to the standards adopted by the National Associat Insurance Holding Company System Regulatory Act and model regulations per standards and disclosure requirements substantially similar to those required by su	Company System, attion of Insurance Contraining thereto, or	a registration ommissioners is the report	statement providing (NAIC) in its Model ng entity subject to	[X] No [] N/A []
1.3	State Regulating? lowa					
1.4	Is the reporting entity publicly traded or a member of a publicly traded group?				Yes [] No [X]
1.5	If the response to 1.4 is yes, provide the CIK (Central Index Key) code issued by the	,	0 1			
2.1	Has any change been made during the year of this statement in the charter, by-la reporting entity?	aws, articles of inco	rporation, or o] No [X]
2.2 3.1	If yes, date of change: State as of what date the latest financial examination of the reporting entity was ma	ada ar ia baing mada	•			12/31/2016
	State the as of date that the latest financial examination report became available fr date should be the date of the examined balance sheet and not the date the report	rom either the state	of domicile or	the reporting entity. This		12/31/2016
3.3	State as of what date the latest financial examination report became available to of the reporting entity. This is the release date or completion date of the examination date).	er the state of domicile or amination (balance sheet		04/20/2018		
3.4	By what department or departments? Iowa Insurance Division					
3.5	Have all financial statement adjustments within the latest financial examination statement filed with Departments?	report been accour	nted for in a	subsequent financial Yes	[] No [] N/A [X]
3.6	Have all of the recommendations within the latest financial examination report beer	n complied with?		Yes	[] No [] N/A [X]
4.1	• /	the reporting entity)) receive cred		Yes [Yes [] No [X]
4.2	During the period covered by this statement, did any sales/service organization	n owned in whole o	r in part by t	ne reporting entity or an	·	, , ,
	affiliate, receive credit or commissions for or control a substantial part (more that direct premiums) of:	an 20 percent of an	y major line o	f business measured on		
	· · · · · · · · · · · · · · · · · · ·	4.21 sales of new b	usiness?		Yes [] No [X]
		4.22 renewals?				
5.1	Has the reporting entity been a party to a merger or consolidation during the period	d covered by this sta	itement?		Yes [] No [X]
	If yes, complete and file the merger history data file with the NAIC.					
5.2	If yes, provide the name of the entity, NAIC company code, and state of domicile ceased to exist as a result of the merger or consolidation.	e (use two letter sta	te abbreviatio	n) for any entity that has		
	1 Name of Entity	NAIC Co	2 mpany Code	3 State of Domicile		
	,					
		'				
6.1	Has the reporting entity had any Certificates of Authority, licenses or registrations	(including corporat	te registration	if applicable) suspended		
	or revoked by any governmental entity during the reporting period?	. 3 1	3	, , , ,] No [X]
6.2	If yes, give full information					
7.1	Does any foreign (non-United States) person or entity directly or indirectly control 1	10% or more of the r	eporting entity	?	Yes [] No [X]
7.2	If yes,					
	7.21 State the percentage of foreign control					0.0 %
	7.22 State the nationality(s) of the foreign person(s) or entity(s); or if manager or attorney-in-fact and identify the type of entity(s) (e.g., in-fact).					
	1 Notionality		2 Type of Entity			
	Nationality		i ype oi Enuty			

GENERAL INTERROGATORIES

8.1 8.2	Is the company a subsidiary of a bank holding company r If response to 8.1 is yes, please identify the name of the b		rd?			Yes [] No [[X]
8.3 8.4	Is the company affiliated with one or more banks, thrifts of the response to 8.3 is yes, please provide the names and loginancial regulatory services agency [i.e. the Federal Reserved Tederal Deposit Insurance Corporation (FDIC) and the Serregulator.	ocations (city and state of the main off erve Board (FRB), the Office of the Co	omptroller of the Cu	rrency (OCC), t	he	Yes [X] No [[]
		1 0				•	_	
	1	2 Location	3	4	5	6		
	Affiliate Name	(City, State)	FRB	occ	FDIC	SEC		
	Asset Consulting Group, LLC	St. Louis, MO				YES		
	Guggenheim Funds Distributors, LLC					YES YES		
	Security Investors, LLC dba Guggenheim Investments	Overland Park, KS				YES		
	Guggenheim Partners Investment Management, LLC	Santa Monica, CA				YES		
	GS Gamma Advisors, LLC	New York, NY				YES		
	Guggenheim Funds Investment Advisors, LLC	IChicago, IL				YES		
	Guggenheim Securities, LLC	New York, NY New York, NY				YES		
	Guggenheim Investor Services, LLC	West Des Moines, IA				YFS		
	E2M Partners, LLC.]Dallas, TX				YES		
	Guggenheim Partners Advisors, LLC	Chicago, IL				YES		
	Croton Liquid Markets LLC	New York, NY	I			YES		
	GSA, LLC	New York, NY New York, NY				1E5		
	l corporate runding, LLC	INGW TOTK, INT				I LU		
			'	•			_	
9. 10.1	What is the name and address of the independent certified PricewaterhouseCoopers, LLP, Des Moines, IA	phibited non-audit services provided b	by the certified inde	pendent public	accountant			
10.2	requirements as allowed in Section 7H of the Annual Fin law or regulation? If the response to 10.1 is yes, provide information related		lodel Audit Rule), o	r substantially s	imilar state	Yes [] No [Х]
		·						
	Has the insurer been granted any exemptions related t allowed for in Section 18A of the Model Regulation, or su If the response to 10.3 is yes, provide information related	bstantially similar state law or regulati		rting Model Re	gulation as	Yes [] No [Х]
	,							
10.5	Has the reporting entity established an Audit Committee i	n compliance with the domiciliary state	e insurance laws?		Yes [] No [] N/A [[X]
10.6	If the response to 10.5 is no or n/a, please explain							
	As a captive reinsurer, the Company is exempt from esta	ablishing an audit committee						
11.	What is the name, address and affiliation (officer/emp consulting firm) of the individual providing the statement of	of actuarial opinion/certification?	•					
40.4	Timothy A. Reuer, SVP & Corporate Actuary, 5400 S. Se					V [1 No. 1	ιv
12.1	Does the reporting entity own any securities of a real esta					res [] No [Įλ
		12.11 Name						
			er of parcels involve					
10.0	If we are side and breation	12.13 Total t	oook/adjusted carryi	ng value	\$			
12.2	If yes, provide explanation							
13	FOR UNITED STATES BRANCHES OF ALIEN REPORT	ING ENTITIES ONLY:						
	What changes have been made during the year in the Un		ates trustees of the	reporting entity	?			
10.1	what changes have been made dailing the year in the on	ned clates manager of the crimed cla		reporting entity				
	Does this statement contain all business transacted for the		tates Branch on risk	ks wherever loc	ated?	Yes [] No [[]
	Have there been any changes made to any of the trust in	- · · · · · · · · · · · · · · · · · · ·			V F	Yes [J No [l .
	If answer to (13.3) is yes, has the domiciliary or entry stat	.,			Yes [] No [J N/A [1 .
14.1	Are the senior officers (principal executive officer, princi similar functions) of the reporting entity subject to a code a. Honest and ethical conduct, including the ethical han	of ethics, which includes the following	g standards?	•		Yes [X] No	[
	relationships;							
	b. Full, fair, accurate, timely and understandable disclosu		e iilea by the report	ing entity;				
	c. Compliance with applicable governmental laws, rules a		L					
	d. The prompt internal reporting of violations to an approp	priate person or persons identified in t	ne code; and					
44.44	e. Accountability for adherence to the code.							
14.11	If the response to 14.1 is no, please explain:							
14.2	Has the code of ethics for senior managers been amende	ed?				Yes [] No I	[X
	If the response to 14.2 is yes, provide information related						1 1	
		.,						
14.3	Have any provisions of the code of ethics been waived fo	r any of the specified officers?				Yes [] No [[X
14.31	If the response to 14.3 is yes, provide the nature of any w	raiver(s).						

GENERAL INTERROGATORIES

		eneficiary of a Letter	of Credit that is unrelated to	reinsurance where th	ne issuing or confirming bank is not on t		;] ;	No [
If the	response to 15.1 is ye						. ,	
	1		2		3	4		\neg
	Americ	an						
	(ABA) Ro	uting	Issuing or Confirming	Circumstance	es That Can Trigger the Letter of Credit	Атош	nt	
			BOARD (OF DIRECTOR	S			
		all investments of t				nittee	. [X]	No f
		ceep a complete pe	rmanent record of the proce	eedings of its board o	of directors and all subordinate commi		[\]	NO [
there	of?		·	_		Yes	[X]	No [
the pa	art of any of its office					es of	[X]	No [
			EINANC	IAI				
Has ti	his statement been pro	epared using a basi			rinciples (e.g., Generally Accepted			
Accou	unting Principles)?		-					
Total	amount loaned during	the year (inclusive	of Separate Accounts, exclus	sive of policy loans):	20.11 To directors or other officers	•		
						!		
		anding at the end o	year (inclusive of Separate	Accounts, exclusive of		¢		
policy	, ioans).				20.22 To stockholders not officers	•		
						!		
			ject to a contractual obligation	on to transfer to anoth	er party without the liability for such	Yes	. []	No [
•	• .		1 of the current year:	21.21 Rented f	from others			
				21.22 Borrowe	d from others	\$		
					from others			
			ssments as described in the		structions other than guaranty fund or			
•	•	Smeries:		22.21 Amount	paid as losses or risk adjustment			
	-			22.22 Amount	paid as expenses	\$		
				22.23 Other a	mounts paid			
		-	·	_	? of this statement?			
If yes	, indicate any amounts	s receivable from pa	rent included in the Page 2 a	amount:		\$	·	1,346,1
			INV	ESTMENT				
the ad	ctual possession of the	e reporting entity on	said date? (other than secur	•			[X]	No [
				uding value for collect	toral and amount of landed accomition	and		
						and		
		ity lending program	meet the requirements for	a conforming prograr	m as outlined in the Risk-Based Capit	Yes [] N		
				ns.				
Does	your securities lending) and 105% (foreign	securities) from the counterparty at the	e		
		on-admit when the c	ollateral received from the co	ounterparty falls below	<i>i</i> 100%?			
Does condu	the reporting entity out	or the reporting enti	ty's securities lending agent	utilize the Master Se	ecurities Lending Agreement (MSLA) t	o Yes [] N	lo [] NA [
For th				_		•		^
						•		
	24.102 24.103	-		•	oned on Schedule DL, Parts 1 and 2	•		
	Is the bank. Is	Is the purchase or sale of thereof? Does the reporting entity and the part of any of its office such person? Total amount loaned during. Total amount loaned during. Total amount loaned during. Total amount loaned during. Total amount loaned during. Total amount loaned during. Total amount loaned during. Total amount loaned during. Total amount loaned during. Total amount loaned during. Total amount loaned during. Total amount loaned during. Total amount loaned during. Total amount loaned during. Total amount loaned during. Total amount loaned during. Total amount loaned during. Total amount loaned during. Total amount of loans outst policy loans): Were any assets reported in obligation being reported in lif yes, state the amount the last policy loans. Total amount of loans outst policy loans. Total amount of loans outst policy loans. Total amount loaned during. Total amount loaned during. Total amount loaned during. Total amount loaned during. Total amount loaned during. Total amount of loans outst policy loans. If yes, state the amount the last policy loans. Does this statement include guaranty association assess if answer is yes: Does the reporting entity real policy loans. Does the company's securilist lending. Total amount of loans outst policy loans.	Is the purchase or sale of all investments of the sank of the Letter of Credit and describe the circular American Bankers Association (ABA) Routing Number N	If the response to 15.1 is yes, indicate the American Bankers Association (Abank of the Letter of Credit and describe the circumstances in which the Letter of Credit and describe the circumstances in which the Letter of Credit and describe the circumstances in which the Letter of Credit and describe the circumstances in which the Letter of Credit and describe the circumstances in which the Letter of Credit and describe the circumstances in which the Letter of Credit and the Credit of Credit	SVO Bank List? If the response to 15.1 is yes, indicate the American Bankers Association (ABA) Routing Number bank of the Letter of Credit and describe the circumstances in which the Letter of Credit is trigger and the Letter of Credit and describe the circumstances in which the Letter of Credit is trigger and the Letter of Credit and describe the circumstances in which the Letter of Credit is trigger and the Letter of Credit and describe the circumstance in which the Letter of Credit is trigger and the Letter of Credit and Credit is trigger and the Letter of Credit is trigger and the Letter of Credit and Credit is trigger and Credit in the Letter of Credit in the Letter of Credit is trigger and Credit in the Letter of Credit is trigger and Credit in the Letter of Credit is trigger and Credit in the Letter of Credit in the Letter of Credit is trigger and Credit in the Letter of Credit is trigger and Credit in the Letter of Credit is trigger and Credit in the Letter of Cred	If the response to 15.1 is yes, indicate the American Bankers Association (ABA) Routing Number and the name of the Issuing or confirm bank of the Letter of Credit is triggered. The response to 15.1 is yes, indicate the American Bankers Association (ABA) Routing 1	If the response to 15.1 is yes, places the American Rankers Association (ASA) Resulting Number and the name of the issuing or confirming beautiful of Cordi is fregiend. I 2 S S 4 American Sestions (ASA) Routing Sestions (ASA) Routing or Confirming Martines (ASA) Routing (ASA) Routing Sestions (AS	Set O Bank List? If the response to 15 is is yes, indicate the American Bankon Association (ABA) Routing Number and the name of the issuing or confirming benk of the Letter of Croot and discounter to cromosterice in which the Letter of Croot and the surprise of confirming American Association (ABA) Noting (ABA) Not

GENERAL INTERROGATORIES

25.1	control of the reportin		entity sold or trans					ent year not exclusively under n contract that is currently in force		Yes	[]	No [)	Х]
25.2	If yes, state the amoun	nt thereof at December 31 of	the current year:										
		25.	21 Subject to rep	urchase agr	eements				\$				
		25.:	22 Subject to rev	erse repurc	nase agreeme	nts			\$				
		25	23 Subject to dol	lar repurcha	se agreement	s			\$				
		25	24 Subject to rev	erse dollar r	epurchase ag	reements	3		\$				
		25.	25 Placed under	option agree	ements				\$				
		25.	26 Letter stock o	r securities i	estricted as to	sale – ex	xclud	ing FHLB Capital Stock	\$				
		25	27 FHLB Capital	Stock					\$				
		25.:	28 On deposit wi	th states					\$				
		25.:	29 On deposit wi	th other regi	ulatory bodies				\$				
		25.	30 Pledged as co	ollateral – ex	cluding collate	eral pledge	ed to	an FHLB	\$				
		25.	31 Pledged as co	ollateral to F	- HLB – includin	g assets	back	ing funding agreements	\$				
			32 Other						\$				
25.3	For category (25.26) p												
		1				Desci	2 rintio			3 Amount			
		Nature of Restriction				Desci	прио	II		Amount			
26.1	Does the reporting on	tity have any hedging transac	ctions reported on	Schodulo F	IR2					Yes [1 N	χŢα	1
		ensive description of the hed	•			micilian	ctato	.2 V	es [] No [•	4 [X	•
20.2		ion with this statement.	ging program bee	ii iiiaue ava	liable to the do	лпынагу	Siaic		J3 [j NO [] 14//	1 [X	ı
		R LIFE/FRATERNAL REPOR											
26.3	Does the reporting entrate sensitivity?	tity utilize derivatives to hedg	e variable annuity	/ guarantees	subject to fluc	ctuations	as a	result of interest		Yes	[]	No [X 1
26.4	,	is YES, does the reporting	entity utilize:							100	. 1	no į	, 1
		26.	41 Special accoι	unting provis	ion of SSAP N	lo. 108				Yes	[]	No []
		26.	42 Permitted acc	ounting prac	ctice					Yes	[]	No []
		26.	43 Other accoun	ting guidand	е					Yes	[]	No []
26.5	By responding YES to	26.41 regarding utilizing the	special accountir	ng provisions	of SSAP No.	108, the	repoi	rting entity attests to					
	the following:									Yes	[]	No []
	The report	ing entity has obtained explic	cit approval from t	he domicilia	ry state.								
	Hedging st	trategy subject to the special	accounting provis	sions is cons	sistent with the	requirem	nents	of VM-21.					
						-		ed within the establishment of	VM-				
								tional Tail Expectation Amount.					
	Hedging S		at the Clearly Def					s the definition of a Clearly Defin rategy being used by the comp					
27.1		ocks or bonds owned as of D		e current ye	ar mandatorily	convertib	ole in	to equity, or, at the option of		Yes [] No	χlα	1
27 2		nt thereof at December 31 of	the current year						\$		•	•	•
28.	•	nedule E – Part 3 – Special D	•	te mortgag	e loans and inv	/estments	s held		Ψ				
_0.	entity's offices, vaults pursuant to a custodia Considerations, F. Ou	or safety deposit boxes, were I agreement with a qualified tsourcing of Critical Function	e all stocks, bonds bank or trust com	s and other s pany in acco	securities, own ordance with S	ed througe ection 1,	ghout III – (t the current year held General Examination		Voo. I	V 1 N		1
28.01	Handbook? For agreements that c	omply with the requirements	of the NAIC Final	ncial Conditi	on Examiners	Handboo	ok, co	emplete the following:		162 [X] No	J	J
			1					2					
		Name of 0	Custodian(s)			Cust	todia	n's Address					
		CitiBank N.A			388 Greenwic	h Street	, Ne	w York, NY 10013					
		L			I								
28.02	For all agreements that location and a comple	at do not comply with the req te explanation:	uirements of the N	NAIC Financ	ial Condition E	xaminers	s Har	ndbook, provide the name,					
		1		2				3					
		Name(s)		Location	on(s)			Complete Explanation(s)					
	L												
		changes, including name cha mplete information relating th		odian(s) ider	itified in 28.01	during the	e cur	rent year?		Yes [] No	Х] с]
		1		2		3		4					
		old Custodian	Nov	v Custodian		Date of Chang		Reason					
		Judiouidi1	1467	- Oustoulall		Onang	,·	11643011		\dashv			

GENERAL INTERROGATORIES

28.05	Investment management - Identify all investment advisors, investment managers, broker/dealers, including individuals that have the
	authority to make investment decisions on behalf of the reporting entity. For assets that are managed internally by employees of the
	reporting entity, note as such. ["that have access to the investment accounts"; "handle securities"]

1 Name of Firm or Individual	2 Affiliation
Guggenheim Partners Investment Management, LLC	A

28.0597	For	those firms/individuals	listed in the table for	Question 28.05,	do any firms/individuals	unaffiliated with the reporting e	ntity
	/i a	designated with a "LI"	manage more than	10% of the repor	ting antity's invasted ass	ote?	

Yes [] No [X]

28.0598 For firms/individuals unaffiliated with the reporting entity (i.e., designated with a "U") listed in the table for Question 28.05, does the total assets under management aggregate to more than 50% of the reporting entity's invested assets?

Yes	[]	I 1	lo [Χ	1

28.06 For those firms or individuals listed in the table for 28.05 with an affiliation code of "A" (affiliated) or "U" (unaffiliated), provide the information for the table below.

1 Central Registration Depository Number	2 Name of Firm or Individual	3 Legal Entity Identifier (LEI)	4 Registered With	5 Investment Management Agreement (IMA) Filed
	Guggenheim Partners Investment Management, LLC		Securities and Exchange Commission	DS

29.1 Does the reporting entity have any diversified mutual funds reported in Schedule D - Part 2 (diversified according to the Securities and Exchange Commission (SEC) in the Investment Company Act of 1940 [Section 5 (b) (1)])?

/es	[]	l N	lo I	()	(1
103		1	WU	/	١ ١

29.2 If yes, complete the following schedule:

1	2	3
CUSIP#	Name of Mutual Fund	Book/Adjusted Carrying Value
29.2999 TOTAL		0

29.3 For each mutual fund listed in the table above, complete the following schedule:

1 Name of Mutual Fund (from above table)	2 Name of Significant Holding of the Mutual Fund	3 Amount of Mutual Fund's Book/Adjusted Carrying Value Attributable to the Holding	4 Date of Valuation

30 Provide the following information for all short-term and long-term bonds and all preferred stocks. Do not substitute amortized value or statement value for fair value

	1 Statement (Admitted) Value	2 Fair Value	3 Excess of Statement over Fair Value (-), or Fair Value over Statement (+)
30.1 Bonds	70 ,776 ,754		7 , 997 , 414
30.2 Preferred Stocks	2,000,000	2,106,000	106,000
30.3 Totals	72,776,754	80,880,168	8,103,414

30.4	Describe the sources or methods utilized in determining the fair values:	

Third party pricing services, independent broker quotes and pricing models..

31.1 Was the rate used to calculate fair value determined by a broker or custodian for any of the securities in Schedule D?

Yes [X] No [] 31.2 If the answer to 31.1 is yes, does the reporting entity have a copy of the broker's or custodian's pricing policy (hard copy or electronic copy) for all brokers or custodians used as a pricing source?

Yes [] No [X]

31.3 If the answer to 31.2 is no, describe the reporting entity's process for determining a reliable pricing source for purposes of disclosure of fair value for Schedule D:

An internal pricing validation is performed quarterly....

32.1 Have all the filing requirements of the Purposes and Procedures Manual of the NAIC Investment Analysis Office been followed?

Yes [X] No []

32.2 If no. list exceptions:

GENERAL INTERROGATORIES

33.	By self-designating 5GI securities, the reporting entity is certifying the following elements of each self-designated 5 a.Documentation necessary to permit a full credit analysis of the security does not exist or an NAIC CRP credit FE or PL security is not available.				
	b.Issuer or obligor is current on all contracted interest and principal payments.c.The insurer has an actual expectation of ultimate payment of all contracted interest and principal.				
	Has the reporting entity self-designated 5GI securities?		Yes [] No [)	X 1
	Tras the reporting entity self-designated 3.51 securities:		103 [] NO [/	, 1
 34. By self-designating PLGI securities, the reporting entity is certifying the following elements of each self-designated PLGI security: a. The security was purchased prior to January 1, 2018. b. The reporting entity is holding capital commensurate with the NAIC Designation reported for the security. c. The NAIC Designation was derived from the credit rating assigned by an NAIC CRP in its legal capacity as an NRSRO which is shown on a current private letter rating held by the insurer and available for examination by state insurance regulators. d. The reporting entity is not permitted to share this gradit rating of the PL security with the SVO. 					
	d. The reporting entity is not permitted to share this credit rating of the PL security with the SVO. Has the reporting entity self-designated PLGI securities?] No [)	Х]
35.	35. By assigning FE to a Schedule BA non-registered private fund, the reporting entity is certifying the following elements of each self-designated FE fund: a. The shares were purchased prior to January 1, 2019. b. The reporting entity is holding capital commensurate with the NAIC Designation reported for the security. c. The security had a public credit rating(s) with annual surveillance assigned by an NAIC CRP in its legal capacity as an NRSRO prior to January 1, 2019. d. The fund only or predominantly holds bonds in its portfolio. e. The current reported NAIC Designation was derived from the public credit rating(s) with annual surveillance assigned by an NAIC CRP in its legal capacity as an NRSRO. f. The public credit rating(s) with annual surveillance assigned by an NAIC CRP has not lapsed. Has the reporting entity assigned FE to Schedule BA non-registered private funds that complied with the above criteria?				X]
	OTUED				
	OTHER				
36.1	Amount of payments to trade associations, service organizations and statistical or rating bureaus, if any?	\$			
36.2	List the name of the organization and the amount paid if any such payment represented 25% or more of th associations, service organizations, and statistical or rating bureaus during the period covered by this statement.	e total payments to trade			
	1 Name	2 Amount Paid			
		\$			
		\$			
		\$			
37.1	Amount of payments for legal expenses, if any?	\$			
37.2	List the name of the firm and the amount paid if any such payment represented 25% or more of the total payments the period covered by this statement.	s for legal expenses during			
	1	2			
	Name	Amount Paid			
		\$			
		\$			
	s				
38.1	Amount of payments for expenditures in connection with matters before legislative bodies, officers, or departments if any?	of government,			
38.2	List the name of the firm and the amount paid if any such payment represented 25% or more of the total payment with matters before legislative bodies, officers, or departments of government during the period covered by this sta	expenditures in connection			
	1	1 2 1			

1	2
Name	Amount Paid
	\$
	\$
	\$

GENERAL INTERROGATORIES

PART 2 – LIFE, ACCIDENT AND HEALTH COMPANIES/FRATERNAL BENEFIT SOCIETIES INTERROGATORIES

ife, A	ccident and Health Comp	oanies/Fraternal Benefit Socie	eties:							
1.1	Does the reporting entity I	have any direct Medicare Supp	lement Insurance in force	e?				Yes [] No	[X]
1.2	If yes, indicate premium e	earned on U. S. business only					\$			0
1.3	What portion of Item (1.2)	is not reported on the Medicar	e Supplement Insurance	Experience E	Exhibit?		\$			
	1.31 Reason fo	or excluding:								
1.4	Indicate amount of earned	d premium attributable to Cana	dian and/or Other Alien r	not included in	ltem (1.2) above		\$			
1.5	Indicate total incurred clai	ims on all Medicare Supplemen	t insurance				\$			0
1.6	Individual policies:									
		Most o	current three years:							
		1.61 T	otal premium earned				\$			0
		1.62 T	otal incurred claims				\$			0
		1.63 N	lumber of covered lives .							0
		-	ers prior to most current t	-						
			otal premium earned							
			otal incurred claims							_
		1.66 N	lumber of covered lives .							0
1.7	Group policies:									
			current three years:							•
			otal premium earned							
			otal incurred claims							
			lumber of covered lives .							0
			ers prior to most current t	-			•			0
			otal premium earned							
			otal incurred claims lumber of covered lives .				•			
2.	Health Test:	1.70 N	lumber of covered lives .							0
۷.	ricaitii rest.				1	2				
					Current Year	Prior Y				
		2.1	Premium Numerator		0	\$				
		2.2	Premium Denominator	•	133,574,173	\$132				
		2.3	Premium Ratio (2.1/2.2	,	0.000	Φ				
		2.4	Reserve Numerator	•		\$				
		2.5	Reserve Denominator	•	0.00.0	\$1,812	, ,			
		2.6	Reserve Ratio (2.4/2.5		0.00		0.000			
3.1	Does this reporting entity	have Separate Accounts?						Yes [1 No	[X]
	·	counts statement been filed wit] N/A	
		nd surplus funds of the reporting					100 [) no [1 11/71	[,]
0.0		Separate Accounts to the gene					\$			
3.4	State the authority under	which Separate Accounts are n	naintained:							
3.5	Was any of the reporting	entity's Separate Accounts bus	iness reinsured as of De	cember 31?				Yes [] No	[]
3.6	Has the reporting entity as	ssumed by reinsurance any Se	parate Accounts busines	s as of Decer	mber 31?			Yes [] No	[X]
3.7		assumed Separate Accounts I serve expense allowances is in								
	due or accrued (net)?	•			*					
4.		ring sold annuities to another in ase of an annuity from the repo		ourchasing the	e annuities has obtaine	d a release of liabilit	y from the	: claiman	t (payee	∍)
4.1	•	established by these annuities					\$			
4.2		on of the insurance company pu								
	2.01 0.10 110.110 0.110 1000.10	o. a.ooa.aoo oopa, pe			ioni valao on ino paron	ass a ats 5, 1, 5 a				
		1		<u> </u>	2		7			
		P&C Insurance Co and Locatio		Stateme	nt Value on Purchase [i.e., Present Valu					
		und Eoodilo			(i.o., i rooone vale	,]			
							7			
	1									

GENERAL INTERROGATORIES

PART 2 – LIFE, ACCIDENT AND HEALTH COMPANIES/FRATERNAL BENEFIT SOCIETIES INTERROGATORIES

5.1	Do you act as a	custodian for health savings	accounts?					Yes [] No [Х]
5.2		rovide the amount of custodia							
5.3 5.4		n administrator for health sav rovide the balance of the fund							-
6.1 6.2	•	captive affiliates reported on 9		s authorized reinsu	rers?		Υε	es [] No [] N/A [Х]
		1	2	3	1	Assets	Supporting Reserv	re Credit	
		ı	2 NAIC		4	5	6	7	
		Company Name	Company Code	Domiciliary Jurisdiction	Reserve Credit	Letters of Credit	Trust Agreements	Other	
7.	Provide the folloassumed or ced	owing for individual ordinary l ded).	ife insurance* policie:	7.1 Direc	t Premium Written. Incurred Claims		9	5	
				7.5 Nullii	Del di Covered Live	,			
			*Ordinary	Life Insurance In	cludes				
		Term (whether full under	writing, limited under	writing, jet issue, "s	hort form app")				
		Whole Life (whether full			ue, "short form app	")			
		Variable Life (with or with Universal Life (with or wi		•					
		Variable Universal Life (v							
	Are personnel of used by this	ealth Companies Only: or facilities of this reporting e s reporting entity (except for udies)?	activities such as ad	ministration of join	tly underwritten gro	oup contracts and j	oint mortality or	Yes [X] No [
9.2	Net reimbursen	nent of such expenses betwe	en reporting entities:					400,000	
								100,000	
10 1	Doos the report	ting entity write any guarante	ad interest centrasts?				•	Yes [] No [γ .
	•	ount pertaining to these item						103 [] 110 [Λ.
	,,								
11.	For stock report	ting entities only:		ı	0.22 Fage 4, Lille		Φ		
	•	aid in by stockholders as sur	olus funds since orga	nization of the repo	rting entity:		\$	2,400,000	
12.	Total dividends	paid stockholders since orga	anization of the report	ing entity:					
				·	I2.12 Stock		\$		
13.1	Does the repor	ting entity reinsure any Work	ers' Compensation C	arve-Out business	defined as:			Yes [] No [Х]
		Reinsurance (including ret benefits of the occupationa written as workers' compen	al illness and acciden						
13.2 13.3	-	reporting entity completed the	•		-	nual Statement?		Yes [] No []
				1 Reinsur		2 nsurance	3 Net		
	13.31	Earned premium		Assun		Ceded	Retained		
	13.32	Paid claims							
	13.33	Claim liability and reserve (
	13.34	Claim liability and reserve (end of year)						

GENERAL INTERROGATORIES

PART 2 – LIFE, ACCIDENT AND HEALTH COMPANIES/FRATERNAL BENEFIT SOCIETIES INTERROGATORIES

13.4 If reinsurance assumed included amounts with attachment points below \$1,000,000, the distribution of the amounts reported in Lines 13.31 and 13.34 for Column (1) are:

		Attachment Point	1 Earne Premiu		2 Claim Liability And Reserve					
	13.41	<\$25,000								
	13.42	\$25,000 – 99,999								
	13.43	\$100,000 – 249,999								
	13.44	4050.000.000								
	13.45	\$1,000,000 or more								
13.5	What portion of earned		nn 1 was assumed from	pools?		\$				
Fraterr	nal Benefit Societies C	Only:								
14.					and representative form of government?		Yes []	No [.]
15.		•								
16.		•		-						
17.	What is the basis of re	epresentation in the governing body	?							
18.1	How often are regular	meetings of the governing body he	ld?							
18.2	When was the last reg	gular meeting of the governing body	held?							
18.3	When and where will t	the next regular or special meeting	of the governing body be	e held?						
18.4	How many members of	of the governing body attended the	last regular meeting?							
18.5	How many of the same	e were delegates of the subordinat	e branches?							
19.	How are the expenses	s of the governing body defrayed?.								
20.	When and by whom a	re the officers and directors elected	l?							
21.	What are the qualifica	tions for membership?								
22.	What are the limiting a	ages for admission?								
23.	What is the minimum	and maximum insurance that may l	oe issued on any one life	?						
24.	Is a medical examinat	ion required before issuing a benef	it certificate to applicants	s?			Yes []	No [.]
25.	Are applicants admitte	ed to membership without filing an a	application with and beco	oming a member	of a local branch by ballot and initiation?		Yes []	No [.]
26.1	Are notices of the pay	ments required sent to the member	rs?			Yes [] No []	N/A [.]
26.2	If yes, do the notices s	state the purpose for which the mor	ney is to be used?				Yes []	No [.]
27.	What proportion of firs	t and subsequent year's payments	may be used for manag	ement expenses	s?					
		27.11 First	Year							%
		27.12 Subs	equent Years							. %
28.1	Is any part of the mort	uary, disability, emergency or reser	ve fund, or the accretion	ns from or payme	ents for the same, used for expenses?		Yes []	No [.]
28.2	If so, what amount and	d for what purpose?								
29.1	Does the reporting ent	tity pay an old age disability benefit	?				Yes []	No [.]
29.2	If yes, at what age doe	es the benefit commence?								
30.1	Has the constitution of	r have the laws of the reporting ent	ty been amended during	g the year?			Yes []	No []
30.2	If yes, when?									
31.	Have you filed with thi in force at the pres		ertificates issued, a copy	y of the constituti	ion and all of the laws, rules and regulatior	าร	Yes []	No [.]
32.1		portion of the regular insurance c ting attained age or membership re		d during the curi	rent year under premium-paying certificate	es	Yes [1	No [1
32.2		al reserve included in Exhibit 5?	.44			Yes [] No [,	N/A [. 1
							1 [,		,
		ty reinsured, amalgamated with, or					Yes [1	No [1
	If yes, was there any trustee, or any oth	contract agreement, or understand er person, or firm, corporation, soo iny nature whatsoever in connection	ing, written or oral, expr	ressed or implied	d, by means of which any officer, director, seive any fee, commission, emolument, or icce, amalgamation, absorption, or transfer	Yes [] No []	N/A [
34.					irm, corporation, society or association, ar	ny		_	,.	
	claims of any natu	re whatsoever against this reporting	g entity, which is not incl	uded in the liabil	ities on Page 3 of this statement?		Yes []	No [.]
	. •	tity have outstanding assessments e(s) of the original lien and the total	ū		·		Yes []	No []
		Date	Т		Outstanding Lien Amount					
					ĭ					
		L								

FIVE-YEAR HISTORICAL DATA

Show amounts in whole dollars only, no cents; show percentages to one decimal place, i.e., 17.6. \$000 omitted for amounts of life insurance

	1	2	3	4	5
	2019	2018	2017	2016	2015
Life Insurance in Force (Exhibit of Life Insurance)					
Ordinary-whole life and endowment (Line 34, Col. 4)	211 568	161,941	102 112	52 294	23,014
2. Ordinary-term (Line 21, Col. 4, less Line 34, Col. 4)		I .		0	0
3. Credit life (Line 21, Col. 6)	i	ı		0	0
4. Group, excluding FEGLI/SGLI (Line 21, Col. 9 less					
Lines 43 & 44, Col. 4)	0	0	0	0	0
5. Industrial (Line 21, Col. 2)	0	0	0	0	0
6. FEGLI/SGLI (Lines 43 & 44, Col. 4)	0	0	0	0	0
7. Total (Line 21, Col. 10)	211,568	161,941	102,112	52,294	23,014
7.1Total in force for which VM-20 deterministic/ stochastic reserves are calculated		0	0	ххх	XXX
New Business Issued (Exhibit of Life Insurance)					
8. Ordinary-whole life and endowment (Line 34, Col. 2)	i i	I .	I .	0	0
9. Ordinary-term (Line 2, Col. 4, less Line 34, Col. 2)			0	0	0
10. Credit life (Line 2, Col. 6)			0	0	0
11. Group (Line 2, Col. 9)	0	0	0	0	0
12. Industrial (Line 2, Col. 2)		0	0	0	0
13. Total (Line 2, Col. 10)	0	0	0	0	0
Premium Income - Lines of Business (Exhibit 1 – Part 1)					
14. Industrial life (Line 20.4, Col. 2)		I .	I .		0
15.1Ordinary life insurance (Line 20.4, Col. 3)	· · ·	132,975,162		, , ,	131,948,982
15.2Ordinary individual annuities (Line 20.4, Col. 4)		I .	I	0	0
16. Credit life, (group and individual) (Line 20.4, Col. 5)			I	0	0
17.1Group life insurance (Line 20.4, Col. 6)			I	0	0
17.2Group annuities (Line 20.4, Col. 7)			0	0	
18.1A & H-group (Line 20.4, Col. 8)		0			0
18.2A & H-credit (group and individual) (Line 20.4, Col. 9)	U		0		
18.3A & H-other (Line 20.4, Col. 10)		0	0		ν
		132,975,162	132 776 337	•	131.948.982
Balance Sheet (Pages 2 and 3)				132,041,033	
, , , , , , , , , , , , , , , , , , , ,	2,190,715,589	2,104,830,586	1,942,914,453	1,632,931,886	1,406,396,003
22. Total liabilities excluding Separate Accounts business (Page 3, Line 26)	2,128,201,834	2,028,411,324	1,850,518,554	1,519,605,985	1,284,284,340
23. Aggregate life reserves (Page 3, Line 1)		2,021,313,921	1.818.091.202	1,508,564,172	1,268,598,337
23.1Excess VM-20 deterministic/stochastic reserve over NPR related to Line 7.1		0	0	XXX	XXX
24. Aggregate A & H reserves (Page 3, Line 2)	0	0	0	0	0
25. Deposit-type contract funds (Page 3, Line 3)	0	I .		0	0
26. Asset valuation reserve (Page 3, Line 24.01)	· ·		560,622	453,744	299,933
27. Capital (Page 3, Lines 29 & 30)		I .	· I		100,000
28. Surplus (Page 3, Line 37)	62,413,755	76,319,262	92,295,900	113,225,901	122,011,663
Cash Flow (Page 5)					
29. Net cash from operations (Line 11)	(16,723,141)	(34,277,476)	(4,088,732)	(12,101,214)	16, 127, 120
Risk-Based Capital Analysis				,	
30. Total adjusted capital		76,981,122	i		122,411,596
31. Authorized control level risk-based capital	12,2/4,14/	10,058,544	7 ,757 ,024	8,313,432	6,245,982
(Page 2, Col. 3) (Line No./Page 2, Line 12, Col. 3) x 100.0	·		24.0	25.4	25.5
32. Bonds (Line 1)				95.4	95.2
33. Stocks (Lines 2.1 and 2.2)		i		1.7	
34. Mortgage loans on real estate (Lines 3.1 and 3.2)				0.0 . 0.0	0.0
36 Cash cash equivalents and short-term investments					0.0
(Line 5)	i e	2.2	2.3	1.9	3.3
37. Contract loans (Line 6)	0.0	1		0.0	0.0
38. Derivatives (Page 2, Line 7)	0.0	I	0.0	0.0	0.0
39. Other invested assets (Line 8)	1.8	1.9	1.4	1.1	0.0
40. Receivables for securities (Line 9)	0.0	0.0	0.0	0.0	0.0
41. Securities lending reinvested collateral assets (Line	0.0	0.0	0.0	0.0	0.0
10) 42. Aggregate write-ins for invested assets (Line 11)	0.0	0.0	0.0	0.0	0.0
43. Cash, cash equivalents and invested assets (Line	0.0	0.0	0.0	0.0	0.0
12)	100.0	100.0	100.0	100.0	100.0

FIVE-YEAR HISTORICAL DATA

2019 2018 2017 2016 2015 Investments in Parent, Subsidiaries and Affiliates 44. Affiliated bonds (Sch. D Summary, Line 12, Col. 1) Λ Λ Λ Λ Λ 45. Affiliated preferred stocks (Sch. D Summary, Line 18, 0 Col. 1) 0 0 0 0 46. Affiliated common stocks (Sch. D Summary, Line 24, 0 .0 .0 Col. 1). 47. Affiliated short-term investments (subtotal included in Schedule DA Verification, Col. 5, Line 10). 0 0 0 0 0 0 0 .0 .0 48. Affiliated mortgage loans on real estate. 0 0 0 0 0 49. All other affiliated 50. Total of above Lines 44 to 49 n n n 0 .0 51. Total investment in parent included in Lines 44 to 49 0. .0 .0 .0 above. Total Nonadmitted and Admitted Assets 52. Total nonadmitted assets (Page 2, Line 28, Col. 2) N n n n n 53. Total admitted assets (Page 2, Line 28, Col. 3). 2,190,715,589 2,104,830,586 1,942,914,453 1,632,931,886 1,406,396,003 Investment Data 54. Net investment income (Exhibit of Net Investment 4.246.579 39 750 136 29 632 762 22 365 206 13.954.352 55. Realized capital gains (losses) (Page 4, Line 34, .0 .0 .0 .0 .0 Column 1). Unrealized capital gains (losses) (Page 4, Line 38, 56. Column 1)... 4,246,579 .39,750,136 .29,632,762 .22,365,206 13,954,352 57. Total of above Lines 54, 55 and 56 Benefits and Reserve Increase (Page 6) 58. Total contract/certificate benefits-life (Lines 10, 11 12, 13, 14 and 15, Col. 1 minus Lines 10, 11, 12, 13, 14 and 15, Cols. 6, 7 and 8) 3 418 813 1 036 708 539 491 605 669 136 646 Total contract/certificate benefits-A & H (Lines 13 & .0 .0 ...0 ...0 .0 14, Col. 6) ... 60. Increase in life reserves-other than group and annuities (Line 19, Col. 2)82.785.105 203,222,719 309.527.030 239.965.835 334.016.439 61. Increase in A & H reserves (Line 19, Col. 6). 0 0 0 0 0 62. Dividends to policyholders and refunds to members (Line 30, Col. 1) ... 0 0 0 0 .0 Operating Percentages 63. Insurance expense percent (Page 6, Col. 1, Lines 21, 22 & 23 less Line 6)/(Page 6 Col. 1, Line 1 plus Exhibit 7, Col. 2, Line 2) x 100.00 10.8 9.6 7.8 5.9 .4.4 64. Lapse percent (ordinary only) [(Exhibit of Life Insurance, Column 4, Lines 14 & 15) / ½ (Exhibit of Life Insurance, Column 4, Lines 1 & 21)] x .0.0 0.0 0.0 0.0 0.0 100.00 65. A & H loss percent (Schedule H, Part 1, Lines 5 & 6, 0.0 0.0 0.0 0.0 0.0 Col. 2) .. 66. A & H cost containment percent (Schedule H, Part 1, Line 4, Col. 2) .. 0.0 0.0 0.0 0.0 .0.0 67. A & H expense percent excluding cost containment 0.0 expenses (Schedule H, Part 1, Line 10, Col. 2) 0.0 0.0 0.0 0.0 A & H Claim Reserve Adequacy 68. Incurred losses on prior years' claims-group health .0 .0 .0 .0 .0 (Sch. H. Part 3. Line 3.1, Col. 2). 69. Prior years' claim liability and reserve-group health (Sch. H, Part 3, Line 3.2, Col. 2) 0 0 0 0 0 70. Incurred losses on prior years' claims-health other than group (Sch. H, Part 3, Line 3.1, Col. 1 less Col. 2) 0 0 0 0 71. Prior years' claim liability and reserve-health other than group (Sch. H, Part 3, Line 3.2, Col. 1 less Col. 2) 0 0 Ω 0 0 Net Gains From Operations After Dividends to Policyholders/Members' Refunds and Federal Income Taxes by Lines of Business (Page 6.x, Line 33) .0 .0 .0 .0 .0 72. Industrial life (Page 6.1, Col. 2) ... 85.496.871 (34.668.674) (137.330.515) (77.713.872) (175.908.201) 73. Ordinary-life (Page 6.1, Col. 1 less Cols. 2, 10 and 12) 74. Ordinary-individual annuities (Page 6, Col. 4)... .0 0 0 .0 0 75. Ordinary-supplementary contracts 0 0 0 0 0 0 0 0 0 76. Credit life (Page 6.1, Col. 10 plus Page 6.2, Col. 7). 77. Group life (Page 6.2, Col.1 Less Cols. 7 and 9) \dots 0 0 0 0 0 0 0 0 0 0 78. Group annuities (Page 6, Col. 5) 79. A & H-group (Page 6.5, Col. 3) .0 0 0 0 0 .0 0 .0 .0 .0 80. A & H-credit (Page 6.5, Col. 10) ... 0 0 0 0 0 81. A & H-other (Page 6.5, Col. 1 less Cols. 3 and 10).

NOTE: If a party to a merger, have the two most recent years of this exhibit been restated due to a merger in compliance with the disclosure requirements of SSAP No. 3—Accounting Changes and Correction of Errors? Yes [] No [

0.

(34,668,674)

0

(137,330,515)

.0

(77,713,872)

.0

(175,908,201)

0

0

85,496,871

If no, please explain

83. Fraternal (Page 6, Col. 7)....

84. Total (Page 6, Col. 1)

82. Aggregate of all other lines of business(Page 6, Col. 8).

EXHIBIT OF LIFE INSURANCE (\$000 Omitted for Amounts of Life Insurance)

	(\$000 Omitted for Amounts of Life Insurance)										
	Indu	strial	Ordin	ary	Credit Life (Grou	p and Individual)		Group		10	
	1	2	3	4	5	6		ber of	9	Total	
	Number	Amount	Number	Amount	Number of Individual	Amount	7	8	Amount	Amount	
	of	of	of	of	Policies and Group	of			of	of	
	Policies	Insurance		Certificates	Insurance	Policies	Certificates	Insurance	Insurance		
In force end of prior year	0	[0	2,872	161,941	0	0]0	ļ0 <u> </u>	0	161,941	
Issued during year		ļ0		0		0		ļ		0	
Reinsurance assumed								ļ		0	
Revived during year								ļ		0	
Increased during year (net)			1,378	53,101				ļ		53 , 101	
6. Subtotals, Lines 2 to 5	D	J	1,378	53 , 101]0	0]0	ļ D ļ	0	53 , 101	
Additions by dividends during year	XXX		XXX		XXX		ХХХ	XXX		0	
Aggregate write-ins for increases	0	[0	0	0]0	0]0	ļ <u>0</u> ļ	0	0	
9. Totals (Lines 1 and 6 to 8)	0	J0	4,250	215,041]0	0]0	ļ0 ļ	0	215,041	
Deductions during year:											
10. Death			67	3,474			XXX	ļ		3,474	
11. Maturity							ХХХ	ļ		0	
12. Disability							XXX	ļ		0	
13. Expiry								ļ		0	
14. Surrender								ļ		0	
15. Lapse								ļ		0	
16. Conversion							XXX	ХХХ	XXX	0	
17. Decreased (net)								ļ		0	
18. Reinsurance								ļ		0	
19. Aggregate write-ins for decreases	0	0	0	0	0	0	0	0	0	0	
20. Totals (Lines 10 to 19)	0	0	67	3,474	0	0	0	0	0	3,474	
21. In force end of year (b) (Line 9 minus Line 20)	0	0	4 , 183	211,568	0	0	0	0	0	211,568	
22. Reinsurance ceded end of year	XXX		XXX		XXX		XXX	XXX		0	
23. Line 21 minus Line 22	XXX	0	XXX	211,568	ХХХ	(a) (XXX	XXX	0	211,568	
DETAILS OF WRITE-INS				,						,	
0801											
0801.								†····			
0803.								†····			
0898. Summary of remaining write-ins for Line 8 from overflow								†····			
page	0	ا ۱	0	0	١	٥	l n	0	٨	٥	
0899. Totals (Lines 0801 through 0803 plus 0898) (Line 8			J.			U	J	ļ			
above)	0	ا ۱	ا ۱	0	٥	0	٥		٥	0	
	U	U		U	U	U	U	· · · · · · · · · · · · · · · · · · ·	U	0	
1901								ļ			
1902.								ļ			
1903.					ļ						
1998. Summary of remaining write-ins for Line 19 from overflow page	0	0	0	0	0	0	0	0	0	0	
1999. Totals (Lines 1901 through 1903 plus 1998) (Line 19 above)	0	0	0	0	0	0	0	0	0	0	

Life, Accident and Health Companies Only:
(a) Group \$; Individual \$
Fraternal Benefit Societies Only:
(b) Paid-up insurance included in the final totals of Line 21 (including additions to certificates) number of certificates, Amount \$,
Additional accidental death benefits included in life certificates were in amount \$
If not how are such expenses met?

EXHIBIT OF LIFE INSURANCE

(\$000 Omitted for Amounts of Life Insurance) (Continued)

ADDITIONAL INFORMATION ON INSURANCE IN FORCE END OF YEAR

	Indu	<u>stri</u> al	Ordinary	
		2	3	4
	Num et of Folices	Amount of Insurance	Number of Policies	Amount of Insurance
24. Additions by dividends			XXX	
25. Other paid-up insurance				
26. Debit ordinary insurance	XXX	XXX		

ADDITIONAL INFORMATION ON ORDINARY INSURANCE

	Issued Du (Included	uring Year in Line 2)	In Force End of Year (Included in Line 21)		
	1	2	3	4	
Term Insurance Excluding Extended Term Insurance	Number of Policies	Amount of Insurance	Number of Policies	Amount of Insurance	
27. Term policies-decreasing					
28. Term policies-other					
29. Other term insurance-decreasing	XXX		XXX		
30. Other term insurance	XXX		XXX		
31. Totals, (Lines 27 to 30)	0	0	0	0	
Reconciliation to Lines 2 and 21:					
32. Term additions	XXX		XXX		
33. Totals, extended term insurance	XXX	XXX			
34. Totals, whole life and endowment			4,183	211,568	
35. Totals (Lines 31 to 34)	0	0	4,183	211,568	

CLASSIFICATION OF AMOUNT OF INSURANCE BY PARTICIPATING STATUS

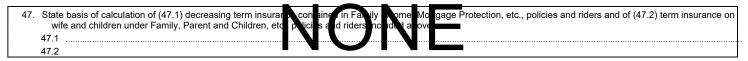
	Issued During Year (included in Line 2)		In Force End of Year (included in Line 21)		
	1 Non-Participating	2 Participating	3 Non-Participating	4 Participating	
36. Industrial			-		
37. Ordinary			211,568		
38. Credit Life (Group and Individual)					
39. Group					
40. Totals (Lines 36 to 39)	0	0	211,568	0	

ADDITIONAL INFORMATION ON CREDIT LIFE AND GROUP INSURANCE

	Credi	t Life	Group		
	1	2	3	4	
	Number of Individual	Amount	Number	Amount	
	Policies and Group	of	of	of	
	(a tifica es	Insurance	Certificates	Insurance	
41. Amount of insurance included in Line 2 ceded to other companies	XX		XXX		
42. Number in force end of year if the number under shared groups is sounded.	JINL				
on a pro-rata basis		XXX		XXX	
43. Federal Employees' Group Life Insurance included in Line 21					
44. Servicemen's Group Life Insurance included in Line 21					
45. Group Permanent Insurance included in Line 21					



BASIS OF CALCULATION OF ORDINARY TERM INSURANCE



POLICIES WITH DISABILITY PROVISIONS

		Industrial		Ordinary		Credit		Group
	_			,	_		7	
	1	2	3	4	5	6	Number of	
	Number of	Amount of	Number of	Amount of	Number of	Amount of	Certificate	Amount of
Disability Provision	Policies	Insurance	Policie	suran e	Policies	Insurance	s	Insurance
48. Waiver of Premium								
49. Disability Income								
50. Extended Benefits			XXx	ХХ				
51. Other								
52. Total	0	(a) (0	(a) (0	(a) ()	0	(a) (

 $[\]hbox{(a) See the Annual Audited Financial Reports section of the annual statement instructions.}\\$

EXHIBIT OF NUMBER OF POLICIES, CONTRACTS, CERTIFICATES, INCOME PAYABLE AND ACCOUNT VALUES IN FORCE FOR SUPPLEMENTARY CONTRACTS, ANNUITIES, ACCIDENT & HEALTH AND OTHER POLICIES

SUPPLEMENTARY CONTRACTS											
		Ordi	nary	Gro	oup						
		1	2	3	4						
		Involving Life	Not Involving Life	Involving Life	Not Involving Life						
		Contingencies	Contingencies	Contingencies	Contingencies						
1. In force	end of prior year	0	0	0	0						
2. Issued	during year										
3. Reinsu	rance assumed										
4. Increas	ed during year (net)	1									
5. Total (L	.ines 1 to 4)		0	0	0						
Deductions dur	ing year:										
6. Decrea	sed (net)										
7. Reinsu	rance ceded										
8. Totals	(Lines 6 and 7)	0	0	0	0						
9. In force	end of year	0	0	0	0						
	t on deposit		(a)		(a)						
11. Income	now payable										
	t of income payable	(a)	(a)	(a)	(a)						

ANNUITIES							
	Ordi	nary	Gro	oup			
	1	2	3	4			
	Immediate	Deferred	Contracts	Certificates			
In force end of prior year Issued during year	0	0	0	0			
Issued during year							
Reinsurance assumed							
Increased during year (net)							
5. Totals (Lines 1 to 4)		0	0	0			
Deductions during year:							
6. Decreased (net)							
Decreased (net) Reinsurance ceded							
8. Totals (Lines 6 and 7)	0	0	0	0			
9. In force end of year	0	0	0	0			
Income now payable:							
10. Amount of income payable	(a)	XXX	XXX	(a)			
Deferred fully paid:							
11. Account balance	XXX	(a)	XXX	(a)			
Deferred not fully paid:							
12. Account balance	XXX	(a)	XXX	(a)			

		ACCIDENT AN	D HEALTH INSURANC	E		
	Gro	oup	Cre	edit	Ot	her
	1	2	3	4	5	6
	Certificates	Premiums in Force	Policies	Premiums in Force	Policies	Premiums in Force
In force end of prior year	0	0	0	0	0	0
Issued during year						
Reinsurance assumed						
4. Increased during year (net)		XXX	 	XXX		XXX
5. Totals (Lines 1 to 4)		X	0	XXX	0	XXX
Deductions during year:		_				
6. Conversions		XXX	XXX	XXX	XXX	XXX
7. Decreased (net)		XXX		XXX		XXX
8. Reinsurance ceded		XXX		XXX		XXX
9. Totals (Lines 6 to 8)	0	XXX	0	XXX	0	XXX
10. In force end of year	•	(a)	0	(a)	0	(a)

DEPOSIT FUNDS AND DIVIDEND ACCUMULATIONS		
	1	2
		Dividend
	Deposit Funds	Accumulations
	Contracts	Contracts
1. In force end of prior year	0	0
2. Issued during year		
Reinsurance assumed		
4. Increased during year (net)		
Increased during year (net) Totals (Lines 1 to 4)	0	0
Deductions during year:		
6. Decreased (net)		
7. Reinsurance ceded		
8. Totals (Lines 6 and 7)	0	0
9. In force end of year	0	0
10. Amount of account balance	(a)	(a)

⁽a) See the Annual Audited Financial Reports section of the annual statement instructions.

SCHEDULE T—PREMIUMS AND ANNUITY CONSIDERATIONS (b)

Direct Business Only Life Contracts Accident and Health Insurance Premiums, Including Policy, nbership and Other Fo Life Insurance Premiums Active Total Column Deposit - Type Annuity Other (a) through 5 Alabama . AL 2. Alaska ΑK .0 Arizona Δ7 Ν 0 0 0 0 0 0 .0 .0 Arkansas AR .0 California .0 0 0 0 0 0 Colorado CO N. ..0 0 .0 .0 0 .0 Connecticu .CT Delaware DE .N. ..0 0 ۵ .0 0 .0 ..0 0 District of Columbia DC .0 10. Florida Ν 0 0 0 0 0 0 Georgia GA N. ..0 0 .0 0 _0 12. .0 Idaho ID .N. ..0 0 ۵. .0 .0 .0 14. Illinois IL 15. Indiana INI Ν 0 0 0 0 0 0 16. lowa. IΑ ..0 0 ٥. .0 0 .0 17. KS .N. .0 18. Kentucky ΚY .N. ..0 0 ۵ .0 0 .0 19. LA Louisiana 20. Maine ME Ν 0 0 0 0 0 0 21. 22. Maryland .0 MD Massachus МА .0 0 0 .0 ۵ 0 Michigan MI. .N. ..0 0 ۵. .0 .0 .0 24. Minneso 25. Mississippi MS N. .0 0 0 .0 0 .0 26. ..0 0 Missouri . МО 0 .0 Montana 27. мт N 0 n n n n n 28. Nebraska NE .N. ..0 .0 ۵. .0 ۵. .0 29. Nevada .0 ۵. New Hampshire NH Ν. ..0 0 0 .0 .0 .0 31. New Jersey NJ 32. New Mexic ΝМ N n n n n n n 33. ..0 ..0 New York NY .N. .0 .D .0 Ω. 34. .0 0 0 North Dakota ND N. .0 0 0 .0 0 .0 36. Ohio . ОН 37. Oklahoma OK Ν 0 0 0 0 0 0 38. Oregon . OR ..0 .0 .0 39. .0 n n 0 0 0 Rhode Island RΙ . N. ..0 0 .0 .0 .0 .0 41. .0 South Dakota SD Ν 0 0 0 0 0 0 43. ..0 ۵. .0 .0 Tennessee TN 44. N 0 n n n n n 45. Utah. UT .N. ..0 0 0 .0 Q _0 46. Vermont .0 O 0 .0 47. Virginia, VA Ν 0 0 0 0 0 0 48 Washington WA 49. West Virginia ۱۸/۱ N Λ n n Λ n n 50. ..0 .0 Wisconsin WI 0 .0 .0 .O 51. Ν .0 0 0 Wyoming American Samoa AS Ν 0 0 0 0 0 0 53 GU Guam . Puerto Rico PR Ν 0 0 0 0 0 0 55. US Virgin Islands .0 .VI 56. Northern Mariana Islands. MP .0 n n 0 0 0 Canada. CAN .N.. ..0 0 ۵. .0 ۵. .0 58 Aggregate Other Alien ... 59. Subtotal XXX 0 0 0 0 0 0 Subtotal
Reporting entity contributions for employee benefits plans
Dividends or refunds applied to purchase paid-up additions and annuities
Dividends or refunds applied to shorten endowment or premium paying period
Premium or annuity considerations waived under disability or other contract provisions 90. XXX ۵. 91. XXX. XXX. 93. XXX. Aggregate other amounts not allocable by State XXX 0 0 0 0 0 0 XXX. Totals (Direct Business). .0 ۵. .0 96. XXX 133 574 173 133 574 173 .133,574,173 .0 .0 Totals (All Business) XXX. ۵. .0 133,574,173 98. Less reinsurance ceded XXX. 99. ххх 133,574,173 0 133,574,173 Totals (All Business) less Reinsurance Ceded DETAILS OF WRITE-INS ХХХ.. 58002 XXX XXX. 58998. Summary of remaining write-ins for Line 58 from ..0 .0 XXX. 0 .0 .0 .0 58999 58 above) XXX 0 0 0 0 0 9401 XXX.. ۵. 9402 XXX XXX. .O 9498. Summary of remaining write-ins for Line 94 from XXX. .0 0 ۵. .0 ۵. .0 9499 XXX

(a) Active Status Counts

L – Licensed or Chartered – Licensed insurance carrier or domiciled RRG

E – Eligible – Reporting entities eligible or approved to write surplus lines in the state (other than their state of domicile – See DSLI) ..1 R – Registered – Non-domiciled RRGs .0 Q – Qualified – Qualified or accredited reinsurer .

N – None of the above – Not allowed to write business in the state...


⁽b) **Explanation of basis of allocation by states, etc., of premiums and annuity considerations** All premiums are reinsurance assumed and does not require an allocation by state.. (c) Column 4 should balance with Exhibit 1, Lines 6.4, 10.4 and 16.4, Cols. 8, 9 and 10, or with Schedule H, Part 1, Column 1, Line 1 indicate which; Exhibit 1.

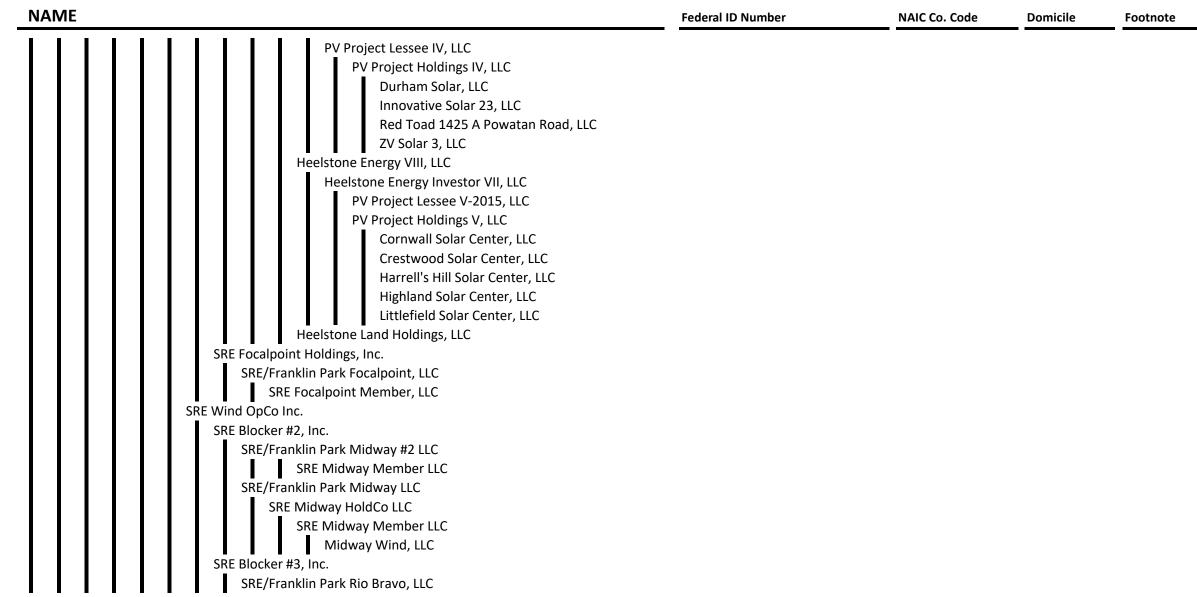
NAME	Federal ID Number	NAIC Co. Code	Domicile	Footnot
Sammons Enterprises, Inc. ESOT				
Sammons Enterprises, Inc.				
Consolidated Investment Services, Inc.				
Constitution, LLC				
Asheville Resolution Corporation				
GPI Ventures LLC				
Community Investments, Inc.				
Sammons Corporation				
Sammons Financial Group, Inc.				
Sammons Securities, Inc.				
Sammons Financial Network, LLC				
Midland National Life Insurance Company	46-0164570	66044	IA	
MNL Reinsurance Company	27-4013872		IA	
Solberg Reinsurance Company	61-1583842		IA	
Canal Reinsurance Company	84-3081181		IA	
My Financial Freedom LLC	30-1012500			
North American Company for Life and Health Insurance	36-2428931	66974	IA	
Sammons Institutional Group, Inc.				
Property Disposition, Inc.				
Westown Financial LLC	61-1863087			
Briggs International, Inc.				
Briggs Equipment, Inc.				
Controladora Briggs de Mexico, S. de R.L. de C.V.				
Forklift Operations de Mexico, S.A. de C.V.				
Mexcolift Servicios de Personnel, S. de R.L. de C.V.				
Montacargas Yale de Mexico, S.A. de C.V.				
Briggs Equipment, S.A. de C.V.				
Briggs Equipment Mexico, Inc.				
Controladora Briggs de Mexico S. de R.L. de C.V.				


NAME	Federal ID Number	NAIC Co. Code	Domicile	Footnote
Montacargas Yale de Mexico, S.A. de C.V.	<u> </u>			_
Briggs Equipment, S.A. de C.V.				
Forklift Operations de Mexico, S.A. de C.V.				
Mexcolift Servicios de Personnel, S. de R.L. de C.V.				
Briggs UK Holdings, Inc.				
Briggs Equipment UK Limited				
Hitec Lift Trucks Limited				
Briggs Equipment Ireland Limited				
Balloo Hire Centre Limited				
Northern Forklift (Scotland) Limited				
Hiremech Holdings Limited				
Hiremech Limited				
Sammons Infrastructure, Inc.				
550 Capital, Inc.				
Sammons CAES Holdings, LLC				
DC Solutions LLC				
Pathfinder Renewable Wind Energy, LLC				
Sammons Energy Storage Holdings LLC				
Range Energy Storage Systems LLC				
DS Energy Storage Systems LLC				
Laramie Wind LLC				
Pathfinder Power Transmission LLC				
Whirlwind 1, LLC				
Pathfinder-Zephyr Wind, LLC				
Sammons Renewable Energy Holdings, Inc.				
SRE OpCo, Inc.				
SRE Solar OpCo, Inc.				
SRE Blocker #1, Inc.				
SRE/Franklin Park Utility Solar 1, LLC				

NAME		Federal ID Number	NAIC Co. Code	Domicile	Footnote
1 1 1 1 1 1	SRE Utility Solar 1, LLC				
	Heelstone Energy, LLC				
	Dement Solar Farm, LLC				
	Dement Farm, LLC				
	DG Solar Lessee, LLC				
	Duplin Solar II, LLC				
	North Carolina Solar III, LLC				
	Raeford Farm, LLC				
	Raeford Solar Farm, LLC				
	Heelstone Energy II, LLC				
	Heelstone Energy Investor I, LLC				
	ABV Holdings, LLC				
	Aby Holdings, EEC Albemarle Solar Center, LLC				
	Broadway Solar Center, LLC				
	Van Slyke Solar Center, LLC				
	ABV Lessee, LLC				
	ABV Holdings, LLC				
	Albermarle Solar Center, LLC				
	Broadway Solar Center, LLC				
	Van Slyke Solar Center, LLC				
	Heelstone Energy III, LLC				
	Heelstone Energy Investor II, LLC				
	SRK Holdings, LLC				
	Kenansville Solar Farm, LLC				
	Red Hill Solar Center, LLC				
	Samarcand Solar Farm, LLC				
	SRK Lessee, LLC				
	SRK Holdings, LLC				
	Kenansville Solar Farm, LLC				

NAME		Federal ID Number	NAIC Co. Code	Domicile	Footnote
	Red Hill Solar Center, LLC				
	Samarcand Solar Farm, LLC				
	Heelstone Energy IV, LLC				
	Heelstone Energy Investor III, LLC				
	PV Project Holdings I, LLC				
	BRE NC Solar 1, LLC				
	Shelby Randolph Road Solar I, LLC				
11111	Lafayette Solar I, LLC				
1 1 1 1 1 1	Rockingham Solar, LLC				
11111	SID Solar I, LLC				
1 1 1 1 1 1	York Road Solar I, LLC				
1 1 1 1 1 1	PV Project Lessee I, LLC				
	PV Project Holdings I, LLC				
	BRE NC Solar 1, LLC				
	Shelby Randolph Road Solar I, LLC				
	Lafayette Solar I, LLC				
	Rockingham Solar, LLC				
	SID Solar I, LLC				
	York Road Solar I, LLC				
	Heelstone Energy V, LLC				
	Heelstone Energy Investor IV, LLC				
11111	PV Project Holdings II, LLC				
11111	Aspen Solar, LLC				
11111	Balsam Solar, LLC				
11111	Cedar Solar, LLC				
11111	Elm Solar, LLC				
	Sweetgum Solar, LLC				
	PV Project Lessee II, LLC				
	PV Project Holdings II, LLC				







NAME		Federal ID Number	NAIC Co. Code	Domicile	Footnote
1111	Pathfinder Ranches, LLC				
	Sweetwater River Conservancy, LLC				
	Sweetwater River Conservancy Greater Sage-Grouse Habitat Bank, LLC				
	Sweetwater River Conservancy Bald and Golden Eagle Bank, LLC				
	Sweetwater River Conservancy Stream and Riparian Bank, LLC				
	Pathfinder Land and Ranch Management, LLC				
	Pathfinder Bison Bend, LLC				
	Wooden Rifle Grazing Association, LLC				
	Pathfinder Buzzard Bird Ranch, LLC				
	Two Crosses Grazing Association, LLC				
	Pathfinder Cardwell Access Ranch, LLC				
	Wooden Rifle Grazing Association, LLC				
	Pathfinder Cardwell Ranch, LLC				
	Wooden Rifle Grazing Association, LLC				
	Pathfinder Dumbell Ranch, LLC				
	Beulah Belle Grazing Association, LLC				
	Pathfinder Miracle Mile Ranch, LLC				
	Two Crosses Grazing Association, LLC				
	Pathfinder Pathfinder Ranch, LLC				
	Two Crosses Grazing Association, LLC				
	Pathfinder Perkins Ranch, LLC				
	Wooden Rifle Grazing Association, LLC				
	Pathfinder Sand Creek, LLC				
	Two Crosses Grazing Association, LLC				
	Pathfinder Stewart Creek Ranch, LLC				
	Stewart Creek Grazing Association, LLC				
	Pathfinder Sun Ranch, LLC				
	Stewart Creek Grazing Association, LLC				
	Pathfinder Two Iron Ranch, LLC				

NAME		Federal ID Number	NAIC Co. Code	Domicile	Footnote
111	Wooden Rifle Grazing Association, LLC	<u> </u>			
	sammons Equity Alliance, Inc.				
	Compatriot Capital, Inc.				
	CCE Funding LLC				
	ASG Mortgage Investors, LLC				
	DBI/ASG Advisors, LP				
	DBI/ASG Mortgage Acquisition Fund I, LP				
	CCI Historic, Inc.				
	Village Green Consolidated LLC				
	Albion Residential LLC				
	Albion Construction LLC				
	Albion Columbus 1, LLC				
	Albion Columbus Investors 1, LLC				
	Albion WM 1, LLC				
	Albion at Evanston Investors I, LLC				
	Albion at Evanston, LLC				
	Albion at Oak Park Member, LLC				
	Albion at Oak Park Investors I, LLC				
	Albion at Oak Park, LLC				
	Albion DeVille Member LLC				
	A <u>l</u> bion at Beachwood LLC				
	Beachwood Apartments LLC				
	Albion at Parklane GP, LLC				
	Al <u>b</u> ion at Parklane Limited Partner, LLC				
	Pent House Associates				
	Albion at Highland Park, LLC				
	AJ Highland Park Investors, LLC				
	Albion Jacobs Highland Park, LLC				
	VGH/Dallas LLC				

NAME		Federal ID Number	NAIC Co. Code	Domicile	Footnote
	Village Green Holding LLC Village Green Management Company LLC Village Green Communications LLC V-Suites LLC Southside Works Holding LLC Southside Works City Apartments LLC Morrow Park Holding LLC VG Morrow Park Capital LLC Morrow Park City Apartments LLC VG ECU Holdings LLC CCI/HTC, Inc. VGH Credit LLC Soo Line Building City Apartments LLC SLBCA Tenant LLC				
	Soo Line Building City Apartments LLC SLBCA Developer LLC				
	SLBCA Tenant LLC				
	E2M Holdings, LLC E2M Partners, LLC E2M General Partner II, LLC E2M Fund II Holdco, LP E2M/SRC Investment Company, LLC KDC Holdings, LLC E2M General Partner III, LLC E2M Strategic Fund (Fund A), LP E2M/CCI Villas at RPW, LLC E2M/CCI Villas at RPW Holdings, LLC				
	VG Morrow Park Capital LLC				

NAME		Federal ID Number	NAIC Co. Code	Domicile	Footnot
1 1 1 1	Morrow Park City Apartments LLC				
	JLB Partners LLC				
	JLB BUILDERS LLC				
	JLB REALTY LLC				
	JLB RESIDENTIAL LLC				
	JLB Stafford Land LP				
	JLB 2728 Cedar Springs, LP				
	JLB McLean LLC				
	JLB Chapman LP				
	JLB Chapman GP LLC				
	JLB Center Street, LP				
	JLB Winhall, LP				
	JLB 99 West Paces Ferry LLC				
	JLB Portales Partners Mgr L.P.				
	JLB Portales Partners LLC				
	JLB Stafford Phase I L.P.				
	JLB Stafford Phase I GP LLC				
	JLB Stafford Phase Two L.P.				
	JLB Stafford Phase Two GP LLC				
	JLB West Paces Phase I L.P.				
	JLB West Paces Phase I GP LLC				
	Longhorn Trail Ranch II, Ltd.				
	Ski Partners, LLC				
	SP Land Company, LLC				
	Ski Partners II, LLC				
	Woodbine Legacy Investment Partners, LP				
	Gerrity Holdings LLC				
	Gerrity Group, LLC				
	Gerrity Retail Fund 3 Management, LLC				

NAME		Federal ID Number	NAIC Co. Code	Domicile	Footnote
	Gerrity Retail Partners 3, LLC Gerrity Retail Fund 3, LP Gerrity Retail Investors 3, LLC GRF Special, LLC Gerrity Retail Fund 3, LP				
	Gerrity Retail Fund 3, LP				
	Sammons Capital, Inc.				
	Enterhealth, LLC				
	Sammons Power Development, Inc.				
	Otter, Inc.				
	Gila Bend Power Partners, LLC				
	SAGE Assets, Inc.				
	Guggenheim Capital, LLC				
	Guggenheim Partners, LLC				
	GPH Funding II, LLC				
	GPH Funding I, LLC				
	Guggenheim Partners Holdings, LLC				
	GP Holdco, LLC				
	GPFT Holdco, LLC				
	GFMH, LLC f/k/a Generation Financial Mortgage, LLC				
	Generation Mortgage Company, LLC f/k/a Generation Mor	tgage Company			
	Guggenheim-meZocliq Holdings, LLC				
	meZocliq LLC				
	Guggenheim Insurance Holdco, LLC				
	PLIC Holdings, LLC				
	Guggenheim Life and Annuity Company				
	Guggenheim Insurance Services, LLC				
	GIS Administrative Services, LLC				
	GIS Asset Company, LLC				

NAME		Federal ID Number	NAIC Co. Code	Domicile	Footnot
11111	DLPG, LLC				
	DLPG II Executive, LLC				
	GLAC Holdings, LLC				
	Guggenheim Life and Annuity Company	43-1380564	83607	DE	
	Guggenheim Life Reinsurance (U.S.) Corporation	82-4073543		DE	
	Clear Spring Life Insurance Company	47-3023521	15691	TX	
	Conway Capital, LLC				
	GLAC Investment Holdings, LLC				
	GLAC Investment Holdings II, LLC				
	GLAC Investment Holdings III, LLC				
	Paragon GBM Investco, LLC				
	Elsmere Insurance Agency, LLC				
	ELSL Funding V, LLC				
	ELSL Funding VI, LLC				
	ELSL Funding VII, LLC				
	Efland Funding 2015-1, LLC				
	Efland Funding 2015-2, LLC				
	Efland Funding 2015-3, LLC				
	Efland Funding 2015-4, LLC				
	Efland Funding 2016-1, LLC				
	Efland Funding 2016-2, LLC				
	Efland Parent 2015-3, LLC				
	Efland Parent 2016-1, LLC				
	GLAC GBM Investco, LLC				
	IDF I, LLC				
	IDF II, LLC				
	Saganaw Insurance Agency, LLC				
	Sibella Funding, LLC				
	Scottwell Funding, LLC				

NAME	Federal ID Number	NAIC Co. Code	Domicile	Footnote
Guggenheim Management, LLC				
Guggenheim Advisors, LLC				
GPC 76, LLC				
GPC 76, LLC				
Guggenheim Portfolio Company VII, LLC				
Guggenheim Portfolio Company X, LLC				
Guggenheim Commercial Real Estate Finance, LLC				
Guggenheim Commercial Real Estate Finance (CA), Inc.				
Guggenheim Partners India Holdings, LLC				
Guggenheim Capital Management (Asia) Private Limited				
Guggenheim Partners India Limited (Cayman)				
Guggenheim Partners India GP, LLC				
Thomas Weisel India Opportunity Fund, L.P.				
GP India Opportunities Feeder Fund, LP				
Guggenheim Partners India Management, LLC				
Nominee Holding Company, LLC				
Channel Capital Group Holdings, LLC				
Channel Capital Group LLC				
ACEI Holdco, LLC				
Pi <u>l</u> lar Financial, LLC				
Pillar Multifamily, LLC				
Cohen Financial Services (DE), LLC				
G <u>I</u> Holdco II LLC				
G <u>I</u> Holdco LLC				
Guggenheim Partners Investment Management Holdings, LLC				
GC Orpheus Investors, LLC				
GPIMH Sub Holdco, Inc.				
Guggenheim Partners Europe Limited				
Iron Hill CLO Designated Acivity Company				

NAME	Federal ID Number	NAIC Co. Code	Domicile	Footnote
11111	Guggenheim Partners Fund Management (Europe) Limited			
1 1 1 1 1 1	Guggenheim Global Investments Public Limited Company			
1 1 1 1 1 1	GPIMH Sub, LLC			
1 1 1 1 1 1	Guggenheim Funds Services, LLC			
	Guggenheim Funds Investment Advisors, LLC			
	Guggenheim Funds Distributors, LLC			
	GSA, LLC			
	Guggenheim Corporate Funding, LLC			
	Guggenheim Investor Services, LLC			
	Guggenheim Partners Advisors, LLC			
	Guggenheim Partners Investment Management, LLC			
	AECORN, LLC			
	AT Funding Note Issuer, LLC			
	Bronco Media MM LLC			
	ELM MM LLC			
	ETUR C-B LLC			
	ETUR C-G LLC			
	GIBSL CN, LLC			
	Rosales Funding LLC			
	Rosales Holdco LLC			
	Ulmus Funding LLC			
	Ulmus Holdco LLC			
	GIES Managing Member, LLC			
	GIES Investment, LLC			
	GIES Holdco, LLC			
	GIES, LLC			
	Internet Radio Funding, LLC			
	Internet Radio Funding II, LLC			
1	Corio Funding, LLC			

E		Federal ID Number	NAIC Co. Code	Domicile	Footno
1111	Corio RR Funding, LLC				
	Corio RR Finance Co., LLC				
	Corio RR Finance Co2, LLC				
	CSCN, LLC				
	I-SAIL, LLC				
	SAIL 4 Finance, LLC				
	SAIL 4 VFN NOTE ISSUER, LLC				
	MERLIN Series 2015-A LLC				
	MERLIN Series 2015-B LLC				
1111	MERLIN Series 2015-C LLC				
	REST, LLC				
	REST-NY, LLC				
	SAILS-3, LLC				
	SAILES 4-O, LLC				
	CardCash Holdings, LLC				
	Guggenheim Core Plus Fund, LLC				
	Guggenheim Corporate Opportunity Fund GP, L	LC			
	Guggenheim Corporate Opportunity Fund,				
	Guggenheim Corporate Opportunity Fund	Cayman Islands), L.P.			
	Guggenheim Corporate Opportunity Fund	nvestment Vehicle, L.P.			
	Guggenheim Corporate Opportunity Fund ILP, L	LC			
	AMC Investor Holdings LLC				
	GPAM Holdings II, LLC				
111	GPIM Holdings VIII, Ltd.				
	Guggenheim Partners Opportunistic Invest NZCG Feeder 1, L.P.	ment Grade Securities Master Fund, Ltd	I.		
	Guggenheim Aircraft Opportunity GP, LLC				
	Guggenheim Aircraft Opportunity Fund, LP				
	Guggenheim Aircraft Opportunity Master F	und, L.P.			
/ I I I	GX 9568 Holdings I, LLC				

AME	Federal ID Number	NAIC Co. Code	Domicile	Footnot
$\overline{1}$ $\overline{1}$ $\overline{1}$ $\overline{1}$ $\overline{1}$	Global 6000 9568 Limited LDC			
	GX 9568 Holdings II, LLC			
1 1 1 1 1 1	Global 6000 9568 Limited LDC			
1 1 1 1 1 1	Guggenheim NSA Napoli-Mirabella Trust 2019	C		
11111	Guggenheim Partners Opportunistic Investment Grade Securities Private Pensions Fund, LL Guggenheim Partners Opportunistic Investment Grade Securities Fund 2015, LLC	.C		
	Guggenheim Partners Opportunistic Investment Grade Securities Fund, LLC			
	Guggenheim Private Debt Fund 2.0 Managing Member, LLC			
	Guggenheim Private Debt Fund Note Issuer 2.0, LLC			
	Guggenheim Private Debt Fund 2.0-I, LLC			
	Guggenheim Private Debt Master Fund 2.0, LLC			
	Guggenheim Private Debt Fund 2.0, LLC			
	Guggenheim Private Debt MFLTB 2.0, LLC			
	Guggenheim Private Debt Master Fund 2.0, LLC			
	Guggenheim Private Debt Fund 2.0, Ltd.			
11111	Guggenheim Private Debt Master Fund 2.0, LLC			
	Guggenheim Private Debt Master Fund 2.0, LLC			
	Guggenheim Private Debt Fund 3.0 Managing Member, LLC			
11111	GW Ocean, LLC			
	5180 CLO LP			
	5180-2 CLO LP			
	Copper River CLO Ltd.			
	Energy Asset Holdings LLC			
	GIM GP Ltd.			
	Bingham CDO L.P.			
	GPM Center Court, LLC			
	Guggenheim High-Yield Fund, LLC			
	Guggenheim High-Yield Plus Fund LLC			
	Guggenheim High-Yield Plus Fund SPC			
1 1 1 1 1 1	Guggenheim High-Yield Plus Master Fund SPC			
1 1 1 1 1 1	Guggenheim Investors Fund LLC			

NAME		Federal ID Number	NAIC Co. Code	Domicile	Footnote
NAME	Guggenheim Loan Fund, LLC Guggenheim Private Debt Fund Managing Member, L Guggenheim Private Debt Master Fund, LLC Guggenheim Private Debt Fund, LLC Guggenheim Private Debt Fund Trinity Investore Guggenheim Private Debt Fund Throne Investore Guggenheim Private Debt Fund Note Issuer, LLC Guggenheim Private Debt Fund Throne Investore	stco, LLC estco, LLC	NAIC Co. Code	Domicile	Footnote
	Kennecott Funding Ltd. Magma WCFF II Ltd NZC Guggenheim Fund Limited NZC Guggenheim Master Fund Limited NZCG Funding Ltd. NZCG Funding LLC BBEP Legacy Holdings, LLC GHW Holdco, LLC	, LLC			
	Heroult Holdings LLC Orpheus Funding LLC Orpheus Holdings LLC Promenade-C LLC Promenade Funding LLC Promenade Holdco LLC Promenade MM LLC Sands Point Funding Ltd. Seven Sticks CLO Ltd. Stellar Funding, Ltd. Rydex Holdings, LLC				

NAME		Federal ID Number	NAIC Co. Code	Domicile	Footnote
<u> </u>	Security Investors, LLC				
	GS Gamma Management, LLC				
	GS Gamma Investments, LLC				
	GS Gamma Advisors, LLC				
	GPAM Holdings, Inc.				
	Guggenheim Apsley Holdings, LLC				
	Guggenheim Apsley Fund, L.P.				
	Guggenheim Credit Services, LLC				
	3200 West Twain Holdings I LLC				
11111	AAFT-MSN 29573 Lender LLC				
	AAFT-MSN 29574 Lender LLC				
11111	AAFT-MSN 31163 Lender LLC				
	AAFT-MSN 31167 Lender LLC				
	AAFT-MSN 33227 Lender LLC				
	AAFT-MSN 33229 Lender LLC				
	AAFT-MSN 33321 Lender LLC				
	AAFT-MSN 33486 Lender LLC				
	Acsal Holdco LLC				
	AAFT-MSN 29573 Holdco LLC				
11111	AAFT-MSN 29574 Holdco LLC				
	AAFT-MSN 31163 Holdco LLC				
	AAFT-MSN 31167 Holdco LLC				
	AAFT-MSN 33227 Holdco LLC				
11111	AAFT-MSN 33229 Holdco LLC				
11111	AAFT-MSN 33321 Holdco LLC				
	AAFT-MSN 33486 Holdco LLC				
	AAFT-MSN 29573 LLC				
	AAFT-MSN 29574 LLC				
	AAFT-MSN 31163 LLC				

NAME		Federal ID Number	NAIC Co. Code	Domicile	Footnote
	AAFT-MSN 31167 LLC AAFT-MSN 33227 LLC AAFT-MSN 33229 LLC AAFT-MSN 33229 LLC AAFT-MSN 33321 LLC AAFT-MSN 33321 LLC AAFT-MSN 33321 LLC AAFT-MSN 33486 LLC Lionel Investors LLC Guggenheim Energy ULC Guggenheim Energy Opportunities Fund, LP Guggenheim Loan Services Company, LLC Guggenheim Transparent Value, LLC Transparent Value, L.L.C. Transparent Value Private Limited GI Holdco II Sub LLC Guggenheim Partners Advisory Company SBTree, Inc. South Blacktree Agency, LLC Links Holdings, Inc. Links Holdings LLC Links GKPL Holdco, LLC Guggenheim KBBO Partners Limited Links GPJL Holdco, LLC Guggenheim Securities Credit Partners, LLC Croton Liquid Markets, LLC f/k/a GLM Securities, LLC Guggenheim Securities International, Ltd. Guggenheim Securities International, Ltd. Guggenheim Securities, LLC Guggenheim Securities, LLC				
	GWM Holdco, LLC				

NAME		ederal ID Number	NAIC Co. Code	Domicile	Footnote
1111	Asset Consulting Group, LLC				
	GP Feeder Fund Management, LLC				
	GIA Europe Holdings, Ltd.				
	Guggenheim Investment Advisors (Europe) Limited				
	Guggenheim Investment Advisors, LLC				
	TEK Financial, LLC				
	PLUS Funding IV, LLC				
	GSFI, LLC				
	JLx3, LLC				
	GSFI, LLC				
	Generation Financial Group LLC				
	Generation Financial Group, LLC				
	IPEX LLC				
	IPEX Services, LLC				
	GC Orpheus Investors, LLC				
	White Oak Guggenheim Feeder Fund, LLC				
	Guggenheim Payroll Agent, LLC				
	GC Parent Holdings, LLC				
	GRREP Holdings, LLC				
	Guggenheim Retail Real Estate Partners, LLC f/k/a Guggenheim Retail Real				
	Guggenheim Development Services, LLC fka Terrabyte Development, L	LC			
	West Coast QSR Acquisitions, LLC				
	Java Acquisition Company 0013, LLC				
	Java Acquisition Company 0031, LLC				
	Java Acquisition Company 0049, LLC				
	Lansing 824 Retail, LLC				
	SB Newington 433, LLC				
	SC-H Elizabethtown 1292, LLC				
1 1 1 1	SC-H Louisville 1262, LLC				

SCHEDULE Y - INFORMATION CONCERNING ACTIVITIES OF INSURER MEMBERS OF A HOLDING COMPANY GROUP PART 1 - ORGANIZATIONAL CHART

NAME Federal ID Number NAIC Co. Code Domicile Footnote SC-H Madison 1261, LLC SC-H North Vernon 1291, LLC SC-H Scottsburg 1268, LLC Stonebriar JL Hamburg 1301, LLC Stonebriar JL Irondequoit 1252, LLC Stonebriar JL Milwaukee 1397, LLC TCFBK Richton Park 866, LLC Stonebridge Investors III, LLC Retail Investors III, LLC FD Orange Beach 859, LLC NE Lewiston 820, LLC GW Phoenix 799, LLC DT Riverdale 0971, LLC NC Lincolnshire 624, LLC NC Little Rock 642, LLC NC Mentor 636, LLC NC Morrisville 644, LLC NC Naperville 623, LLC NC San Antonio 628, LLC NC Tulsa 627, LLC SE Sacramento 1224, LLC SE Orangevale 1223, LLC SE Union City 1247, LLC TB-JL Biddeford 794, LLC TLEXP Ellisville 926, LLC TLEXP Kansas City 1250, LLC TLEXP Overland Park 978, LLC TLEXP St. Peters 899, LLC TLEXP St. Peters 1200, LLC

NAME		Federal ID Number	NAIC Co. Code	Domicile	Footnote
	GM Lansing 824, LLC				
	JL Appleton 980, LLC				
	JL Atascocita 1305, LLC				
	JL Bentonville 1412, LLC				
	JL Bryan 991, LLC				
	JL Delavan 1363, LLC				
	JL Dripping Springs 1369, LLC				
	JL Fort Worth 1393, LLC				
	JL Grand Chute 1216, LLC				
	JL Hamburg 1301, LLC				
	JL Henrietta 1273, LLC				
	JL Huntley 797, LLC				
	JL Irondequoit 1252, LLC				
	JL Joplin 1391, LLC				
	JL Katy 916, LLC				
	JL Lubbock 1229, LLC				
	JL Manitowoc 1257, LLC				
	JL McKinney 823, LLC				
	JL Midland 1410, LLC				
	JL Milwaukee 1397, LLC				
	JL Morton 1375, LLC				
	JL Muskego 1263, LLC				
	JL Nicholasville 1389, LLC				
	JL Normal 1378, LLC				
	JL Pflugerville 1370, LLC				
	JL Plover 1320, LLC				
_	JL Princeton 1332, LLC				
_	JL Providence Village 1239, LLC				
	JL Rib Mountain 1319, LLC				

NAME		Federal ID Number	NAIC Co. Code	Domicile	Footnote
	GNP-IC, LLC				
	GNP-MR, LLC				
	Carmocela Investimentos Imobiliarios e Turisticosm Uni	oessoal. Lda			
1 1 1 1	Guggenheim Nicklaus Partners, LLC				
	GNP-BA, LLC				
	GNP-BA S.R.L.				
	GN Fund I, LLC				
	GDP - Pilara Lotes, LLC				
	GC Pilar Golf Investment, LLC				
	Pilar Holdings, LLC				
	Toledo-MNG, LLC				
	Toledo-SLS, LLC				
	Stonebridge Investors I, LLC				
	Guggenheim Services, LLC				
	GC Disbursement Agent, LLC				
	Guggenheim Disbursement Agent, LLC				
	Guggenheim Receivable Financing, LLC				
	Guggenheim Manager, Inc.				
	GMI GPIM, LLC				
	GMI GPIMH, LLC				
	Guggenheim Premises I, LLC				
	Guggenheim Partners London Premises Limited				
	GPM: Fundrise, LLC				
	GC Deferred Compensation I, LLC				
1 1 1 1	AC Storage, LLC				
	Collectibles Antiquities Company, LLC				
	Pilara Lotes II, LLC				
	Guggenheim Opportunities Investors I-B, LLC				
	Guggenheim Opportunities Investors IV, LLC				

NAME		Federal ID Number	NAIC Co. Code	Domicile	Footnot
1 1 1 1	Guggenheim Opportunities Investors V, LLC				
	Guggenheim Opportunities Investors VI, LLC				
	White Oak Guggenheim Feeder Fund, LLC				
	Liberty Hampshire Holdings, LLC				
	Guggenheim Treasury Services, LLC				
	The Liberty Hampshire Company, LLC				
	GIFMS Capital Company, LLC				
	Blanford Capital Company #1, LLC				
	Blanford Capital Company #2, LLC				
	Blanford Capital Company #3, LLC				
	Blanford Capital Company #4, LLC				
	Blanford Capital Company #5, LLC				
	Blanford Capital Company #6, LLC				
	Blanford Capital Company #7, LLC				
	Blanford Capital Company #8, LLC				
	Blanford Capital Company #9, LLC				
	Blanford Capital Company #10, LLC				
	Blanford Capital Company #11, LLC				
	Blanford Capital Company #12, LLC				
	Blanford Capital Company #13, LLC				
	Blanford Capital Company #14, LLC				
	Blanford Capital Company #15, LLC				
	Blanford Capital Company #16, LLC				
	Blanford Capital Company #17, LLC				
	Blanford Capital Company #18, LLC				
	Blanford Capital Company #19, LLC				
	Blanford Capital Company #20, LLC				
	Blanford Capital Company #21, LLC				
	Blanford Capital Company #22, LLC				

STATEMENT AS OF December 31, 2019

SCHEDULE Y - INFORMATION CONCERNING ACTIVITIES OF INSURER MEMBERS OF A HOLDING COMPANY GROUP PART 1 - ORGANIZATIONAL CHART

AME		Federal ID Number	NAIC Co. Code	Domicile	Footnote
11111	Blanford Capital Company #23, LLC				
11111	Blanford Capital Company #24, LLC				
11111	Blanford Capital Company #25, LLC				
11111	GIFS Capital Company, LLC				
	GIFM Holdings Trust				
	Sandy Point Capital Company, LLC				
	Saratoga Springs Capital Company, LLC				
	Saratoga (Cayman) Ltd.				
11111	BFC Capital Company, LLC				
1111	Bound Brook Capital Corporation				
1111	Chelsea Creek Capital Company, LLC				
1111	Jasmine Asset Funding Limited				
	Kemps Landing Capital Company, LLC				
1111	Kips Bay Capital Company #1, LLC				
	Kips Bay Capital Company #2, LLC				
1111	Kips Bay Capital Company #3, LLC				
1111	Kips Bay Capital Company #4, LLC				
	Kips Bay Capital Company #5, LLC				
1111	Guggenheim Treasury Services International Limited				
1111	Guggenheim Treasury Services (Europe) Limited				
1111	Moore's Creek Capital Corporation				
	Forrestal Portfolios, LLC				
1111	The Liberty Hampshire Capital Company, LLC				
1111	Guggenheim Treasury Services Corporation (N.Y.)				
11111	Bennington Stark Capital Company, LLC				
11111	Cedar Springs Capital Company, LLC				
1 1 1 1 1	Cedar Springs (Cayman) Ltd.				
	Concord Minutemen Capital Company, LLC				
1111	Crown Point Capital Company, LLC				

STATEMENT AS OF December 31, 2019

SCHEDULE Y - INFORMATION CONCERNING ACTIVITIES OF INSURER MEMBERS OF A HOLDING COMPANY GROUP PART 1 - ORGANIZATIONAL CHART

NAME **Federal ID Number** NAIC Co. Code Domicile Footnote Legacy Capital Company, LLC Optimus Funding Company, LLC Ridgefield Funding Company, LLC Thomas Creek Capital Corporation Valcour Bay Capital Company, LLC White Plains Capital Company, LLC Lexington Parker Capital Company, L.L.C. Great Bridge Capital Company, LLC Washington Lee Capital Company, LLC Relationship Funding (Cayman) Ltd. KLD Funding, LLC Sammons Distribution Holdings, Inc. Sammons BW, Inc. Parkway Mortgage, Inc.

ALPHABETICAL INDEX

ANNUAL STATEMENT BLANK

Analysis of Increase in Reserves During the Year	7.1
Analysis of Operations by Lines of Business	6
Asset Valuation Reserve	29
Asset Valuation Reserve Default Component	30
Asset Valuation Reserve Equity and Other Invested Asset Component	32
Asset Valuation Reserve Replications (Synthetic) Assets	35
Assets	2
Cash Flow	5
Exhibit 1 – Part 1 – Premiums and Annuity Considerations for Life and Accident and Health Contracts	9
Exhibit 1 – Part 2 – Dividends and Coupons Applied, Reinsurance Commissions and Expense	10
Exhibit 2 – General Expenses	11
Exhibit 3 – Taxes, Licenses and Fees (Excluding Federal Income Taxes)	11
Exhibit 4 – Dividends or Refunds	11
Exhibit 5 – Aggregate Reserve for Life Contracts	12
Exhibit 5 – Interrogatories	13
Exhibit 5A – Changes in Bases of Valuation During The Year	13
Exhibit 6 – Aggregate Reserves for Accident and Health Contracts	14
Exhibit 7 – Deposit-Type Contracts	15
Exhibit 8 – Part 1 – Claims for Life and Accident and Health Contracts	16
Exhibit 8 – Part 2 – Claims for Life and Accident and Health Contracts	17
Exhibit of Capital Gains (Losses)	8
Exhibit of Life Insurance	25
Exhibit of Net Investment Income	8
Exhibit of Nonadmitted Assets	18
Exhibit of Number of Policies, Contracts, Certificates, Income Payable and Account Values	27
Five-Year Historical Data	22
Form for Calculating the Interest Maintenance Reserve (IMR)	28
General Interrogatories	20
Jurat Page	1
Liabilities, Surplus and Other Funds	3
Life Insurance (State Page)	24
Notes to Financial Statements	19
Overflow Page for Write-Ins	55
Schedule A – Part 1	E01
Schedule A – Part 2	E02
Schedule A – Part 3	E03
Schedule A – Verification Between Years	SI02
Schedule B – Part 1	E04
Schedule B – Part 2	E05
Schedule B – Part 3	E06

ALPHABETICAL INDEX

ANNUAL STATEMENT BLANK (Continued)

Schedule B – Verification Between Years	SI02
Schedule BA – Part 1	E07
Schedule BA – Part 2	E08
Schedule BA – Part 3	E09
Schedule BA – Verification Between Years	SI03
Schedule D – Part 1	E10
Schedule D – Part 1A – Section 1	SI05
Schedule D – Part 1A – Section 2	SI08
Schedule D – Part 2 – Section 1	E11
Schedule D – Part 2 – Section 2	E12
Schedule D – Part 3	E13
Schedule D – Part 4	E14
Schedule D – Part 5	E15
Schedule D – Part 6 – Section 1	E16
Schedule D – Part 6 – Section 2	E16
Schedule D – Summary By Country	SI04
Schedule D – Verification Between Years	SI03
Schedule DA – Part 1	E17
Schedule DA – Verification Between Years	SI10
Schedule DB – Part A – Section 1	E18
Schedule DB – Part A – Section 2	E19
Schedule DB – Part A – Verification Between Years	SI11
Schedule DB – Part B – Section 1	E20
Schedule DB – Part B – Section 2	E21
Schedule DB – Part B – Verification Between Years	SI11
Schedule DB – Part C – Section 1	SI12
Schedule DB – Part C – Section 2	SI13
Schedule DB – Part D – Section 1	E22
Schedule DB – Part D – Section 2	E23
Schedule DB – Part E	E24
Schedule DB – Verification	SI14
Schedule DL – Part 1	E25
Schedule DL – Part 2	E26
Schedule E – Part 1 – Cash	E27
Schedule E – Part 2 – Cash Equivalents	E28
Schedule E – Part 2 – Verification Between Years	SI15
Schedule E – Part 3 – Special Deposits	E29
Schedule F	36
Schedule H – Part 1 – Accident and Health Exhibit	37
Schedule H – Part 2, Part 3 and Part 4	38
Schedule H – Part 5 – Health Claims	39
Schedule S – Part 1 – Section 1	40
Schedule S – Part 1 – Section 2	41

ALPHABETICAL INDEX

ANNUAL STATEMENT BLANK (Continued)

Schedule S – Part 2	42
Schedule S – Part 3 – Section 1	43
Schedule S – Part 3 – Section 2	44
Schedule S – Part 4	45
Schedule S – Part 5	46
Schedule S – Part 6	47
Schedule S – Part 7	48
Schedule T – Part 2 – Interstate Compact	50
Schedule T – Premiums and Annuity Considerations	49
Schedule Y – Part 1 – Information Concerning Activities of Insurer Members of a Holding Company Group	51
Schedule Y – Part 1A – Detail of Insurance for Holding Company System	52
Schedule Y – Part 2 – Summary of Insurer's Transactions With Any Affiliates	53
Summary Investment Schedule	SI01
Summary of Operations	4
Sunnlemental Exhibits and Schedules Interrogatories	54

ANNUAL STATEMENT FOR THE YEAR 2019 OF THE MNL Reinsurance Company



ANNUAL STATEMENT

For the Year Ended December 31, 2019 OF THE CONDITION AND AFFAIRS OF THE

MNL Reinsurance Company

	00431 , 0043 nt Period) , (Prior Pe		npany Code	00000	Employer's	ID Number	27-4013872	
Curre Organized under the Laws of	, ,	lowa	State	of Domicile or I	Port of Entry		lowa	
Country of Domicile				d States	on on Linay			
			_					
Licensed as business type:	·			rnal Benefit Sod	cieties []	40/24/20	40	
Incorporated/Organized Statutory Home Office	12/30/201 4350 V	u Vestown Parkway	_ Commenced	Business	West Dee	12/31/20		
Statutory Florite Office		reet and Number)		_ '		Moines, IA, US State, Country and		
	(3)	reet and Number)	1050		, ,	State, Country and	zip code)	
Main Administrative Office				Westown Parks Street and Number)	way			
West Des	Moines, IA, US 50266		,	,	515-440-5	500		
(City or Town	n, State, Country and Zip Code)			(Are	ea Code) (Telep	ohone Number)		
Mail Address	4350 Westown F		,			nes, IA, US 502		
	(Street and Number or	P.O. Box)		((City or Town, State	, Country and Zip Co	ode)	
Primary Location of Books an	d Records			4350 West	own Parkway			
				(Street a	nd Number)			
	Moines, IA, US 50266 n, State, Country and Zip Code)	,		(Area Code	515-440-5) (Telephone No		ion)	
, ,	, , , , , , , , , , , , , , , , , , , ,			N/A	, (Totophone Ni	Joij (Exicits)	···,	
Internet Web Site Address _				IN/A				
Statutory Statement Contact	Da	niel E Edsen	,			5-440-5500		
DEDSEN	@SFGMEMBERS.COM	(Name)		(A	rea Code) (Tele 877-586-0	ephone Number) 1249	(Extension)	
	(E-Mail Address)				(Fax Numb	er)		
		OF	FICERS					
Name		Title		Name			Title	
Estanduan Emush Dinaha	,	Chairman and Chief		nian Damal Han		CVD Company	O	
Esfandyar Eruch Dinsha	<u>. Exec</u>	utive Officer	<u> </u>	rian Darrel Han	sen, _		Counsel & Secretary orate Actuary &	
David Christopher Attawa	y #, Chief F	inancial Officer	Timothy Al Reuer,			Appointed Actuary		
		OTHER	OFFICE	RS				
Theresa Baird Kuiper	, AVP	& Treasurer			,			
		DIDECTOR	COD TOU	CTEEC				
Donald Thomas Lyons	Fefandya	DIRECTORS r Eruch Dinshaw		る I EEる rian Darrel Han	cen	Steven (Craig Palmitier	
Heather Lynn Kreager		I LIUCII DIIISIIAW		nan Daner Han		Stevenic	naig Faiitillei	
State of	lowa							
County of	Polk	ss						
,								
The officers of this reporting entit								
above, all of the herein described that this statement, together with								
liabilities and of the condition and								
and have been completed in acco								
may differ; or, (2) that state rules knowledge and belief, respectivel	or regulations require diffe	rences in reporting not of this attestation by th	t related to accou	inting practices a	nd procedures, a	ccording to the b	est of their information	
when required, that is an exact of								
regulators in lieu of or in addition			3,			0 ,	,	
Esfandyar Eruch			Darrel Hansen		D	avid Christophe	er Attaway	
President, Chairman and C	nief Executive Officer	SVP, Genera	al Counsel & Se	ecretary		Chief Financia	l Officer	
				a. Is this	an original filing	?	Yes [X] No []	
Subscribed and sworn to before				b. If no:				
day of	, 2020	•			ite the amendmei	nt number		
					te filed mber of pages att	tached		
				S. INUI	innei oi hades all	.acritcu		



DIRECT BUSINESS IN THE STATE OF lowa

DURING THE YEAR 2019

	roup Code 00431 DIRECT PREMIUMS		INSURANCE	3	NAIC Company Co	5
	AND ANNUITY CONSIDERATIONS	ı	Credit Life (Group	3	4	Э
	AND ANNOTH CONSIDERATIONS	Ordinary	and Individual)	Group	Industrial	Total
1.	Life insurance					
	Annuity considerations					
3.	Deposit-type contract funds		XXX		XXX	
4.	Other considerations					
5.	Totals (Sum of Lines 1 to 4)	0	0	0	0	
	DIRECT DIVIDENDS TO POLICYHOLDERS/REFUNDS TO MEMBERS					
	Life insurance:					
	6.1 Paid in cash or left on deposit					
	6.2 Applied to pay renewal premiums		ļ			
	6.3 Applied to provide paid-up additions or shorten the endowment or premium-paying period					
	endowment or premium-paying period					
	6.5 Totals (Sum of Lines 6.1 to 6.4)			0	0	
	Alliulies.					
	7.1 Paid in cash or left on deposit	$\mathbf{V} \mathbf{V}$	<u> </u>			
	7.2 Applied to provide paid-up annuities					
	7.4 Totals (Sum of Lines 7.1 to 7.3)	Ω	ļ0 <u> </u>	0	0	
8.	Grand Totals (Lines 6.5 + 7.4)	0	0	0	0	
	DIRECT CLAIMS AND BENEFITS PAID					
	Death benefits		·			
	Matured endowments		ļ			
	Annuity benefits					
	Surrender values and withdrawals for life contracts		ļ			
3.	Aggregate write-ins for miscellaneous direct claims and benefits paid	Λ	n	0	n	
4	All other benefits, except accident and health				······································	
	Totals	n	0	0	n	
	DETAILS OF WRITE-INS		·	<u> </u>	·	
	DETAILS OF WITTE-ING		T			
	Summary of remaining write-ins for Line 13 from overflow					
J.	page	0	0	0	0	
	Total (Lines 1301 through 1303 + 1398) (Line 13 above)	Ω	n 1	0	0	

	_	Credit Life			-					
	. 0	rdinary		ind Individual)		Group		dustrial	Total	
DIRECT DEATH	1	2	3	4	5	6	7	8	9	10
BENEFITS AND MATURED	l		No. of				l		l l	
	No. of Pols.		Ind. Pols.&		No. of	l .	No. of Pols.		No. of Pols.	
INCURRED	& Certifs.	Amount	Gr. Certifs.	Amount	Certifs.	Amount	& Certifs.	Amount	& Certifs.	Amount
16. Unpaid December 31,		_		_		_				
prior year	0	0	0	0	0	0	0	0	0	0
17. Incurred during current										
year									0	0
Settled during current year:										
18.1 By payment in full									0	0
18.2 By payment on										
compromised claims.			<u></u>		<u></u>	<u></u>			0	0
compromised claims . 18.3 Totals paid	0	0				0	0	0	0	0
18.4 Reduction by										
18.4 Reduction by compromise18.5 Amount rejected									0	0
									0	0
18.6 Total settlements	0	0	0	0		0	0	0	0	0
19. Unpaid Dec. 31, current										
year (16 + 17 - 18.6)	0	0	0	0	0	0	0	0	0	0
					No. of					
POLICY EXHIBIT					Policies					
20. In force December 31,				(a)						
prior year	0	0	0	0	0	0	0	0	0	0
21. Issued during year			ļ		ļ		ļ		0	0
22. Other changes to in										
force (Net)	<u> </u>			ļ		ļ			0	0
23. In force December 31				(a)						
of current year	0	0	0	0	0	0	0	0	0	0

, current year \$

ACCIDENT AND HEALTH INSURANCE

, , , ,					
	1	2	3	4	5
			Policyholder Dividends		
			Paid, Refunds to		
		Direct Premiums	Members or Credited		Direct Losses
	Direct Premiums	Earned	on Direct Business	Direct Losses Paid	Incurred
24. Group policies (b)					
24.1 Federal Employees Health Benefits Plan premium (b)					
24.2 Credit (Group and Individual)24.3 Collectively renewable policies/certificates (b)			<u> </u>		
24.3 Collectively renewable policies/certificates (b)					
24.4 Medicare Title XVIII exempt from state taxes or fees					
Other Individual Policies:					
25.1 Non-cancelable (b)			<u> </u>		
25.2 Guaranteed renewable (b)			<u> </u>		
25.3 Non-renewable for stated reasons only (b)			<u> </u>		
25.4 Other accident only			1		
25.5 All other (b)					
25.6 Totals (sum of Lines 25.1 to 25.5)	0	0	0	0	(
26 Totals (Lines $24 + 241 + 242 + 243 + 244 + 256$)	l n	l n	1	l n	ſ

indemnity only products



DIRECT BUSINESS IN THE STATE OF Consolidated

DURING THE YEAR 2019

0	T BOOMEOU IN THE OTATE OF Consolidated			_	DURING THE YEA	11 2010
NAIC (Group Code 00431	LIFE	INSURANC	E	NAIC Company Co	ode 00000
	DIRECT PREMIUMS AND ANNUITY CONSIDERATIONS	1	2 Credit Life (Group	3	4	5
		Ordinary	and Individual)	Group	Industrial	Total
1.	Life insurance	Ω	0	0	0	0
2.	Annuity considerations	0	L0 L.	0	0	0
3.	Deposit-type contract funds	Ω	XXX	0	ХХХ	
4.	Other considerations	Ω	0	0	0	(
5.	Totals (Sum of Lines 1 to 4)	0	0	0	0	(
	DIRECT DIVIDENDS TO POLICYHOLDERS/REFUNDS TO MEMBERS					
	Life insurance:					
	6.1 Paid in cash or left on deposit	0	ļ0 ļ	0	0	
	6.2 Applied to pay renewal premiums	0	ļ0 <u>ļ</u>	J	D	
	6.3 Applied to provide paid-up additions or shorten the					
	endowment or premium-paying period	Ω	ļ0 ļ	0	0	
	6.4 Other			0	0	
	6.5 Totals (Sum of Lines 6.1 to 6.4)		0	0	0	
	Annuities:					
	7.1 Paid in cash or left on deposit	V	J 0 J	J	0 	
	7.2 Applied to provide paid-up annuities	0		J		
	7.3 Other	0	ļ0 ļ	J	l	
	7.4 Totals (Sum of Lines 7.1 to 7.3)	0	ļ0 <u> </u>	0	0	
8.	Grand Totals (Lines 6.5 + 7.4)	0	0	0	0	
	DIRECT CLAIMS AND BENEFITS PAID					
	Death benefits	0	ļ0 ļ	0	0	
10.	Matured endowments	0	L 0 L	D	Q 	
	Annuity benefits	0	0	0	0	
12.	Surrender values and withdrawals for life contracts	0	0	0	0	
13.	Aggregate write-ins for miscellaneous direct claims and					
	benefits paid	Ω	0	0	0	
14.	All other benefits, except accident and health	0	0	0	0	
15.	Totals	0	0	0	0	
	DETAILS OF WRITE-INS					
1301.						
1302.						
1303.						
	Summary of remaining write-ins for Line 13 from overflow page	0	0	0	0	
1399	Total (Lines 1301 through 1303 + 1398) (Line 13 above)	n	n l	n l	n l	
. 555.		•	·	٥	v 1	

	Oı	rdinary	Credit Life (Group and Individual) Group		Industrial		Total			
DIRECT DEATH	1	2	3	4	5	6	7	8	9	10
BENEFITS AND MATURED			No. of			_				
ENDOWMENTS	No. of Pols.		Ind. Pols.&		No. of		No. of Pols.		No. of Pols.	
INCURRED	& Certifs.	Amount	Gr. Certifs.	Amount	Certifs.	Amount	& Certifs.	Amount	& Certifs.	Amount
16. Unpaid December 31,										
prior year	0	0	0	0	0	0	0	0	0	0
17. Incurred during current										
year	0	0	0	0	0	0	0	0	0	0
Settled during current year:										
18.1 By payment in full	0	0	0	0	0	0	0	0	0	0
18.2 By payment on										
compromised claims.	0	0	0	0	0	<u></u> 0	0	0	0	0
18.3 Totals paid	0	0				0	0	0	0	0
18.4 Reduction by										
compromise	0	0				0	0	0	0	0
18.5 Amount rejected	0	0				0	0	0	0	0
18.6 Total settlements	0	0	0	0	0	0	0	0	0	0
19. Unpaid Dec. 31, current	_									
year (16 + 17 - 18.6)	0	0	0	0	0	0	0	0	0	0
POLICY EXHIBIT					No. of Policies					
20. In force December 31.				(a)						
prior year	0	0	0	0	0	0	0	0	0	0
21. Issued during year	0	0	0	0	0	0	0	0	0	0
22. Other changes to in										
force (Net)	0	0	0	0	0	0	L0	0	0	0
23. In force December 31				(a)						
of current year	0	0	0	0	0	0	0	0	0	0
(a) Includes Individual Credit L	ife Insurance	e: prior year \$		0 ,cı	irrent year \$		0			
Includes Group Credit Life			r equal to 60	months at issue,				rent year \$		0
Loans greater than 60 months at issue BUT NOT GREATER THAN 120 MONTHS prior year \$0 , current year \$0										

ACCIDENT AND HEALTH INSURANCE

ACCIDENT AND HEALTH INSURANCE											
	1	2	3	4	5						
			Policyholder Dividends								
			Paid, Refunds to								
		Direct Premiums	Members or Credited		Direct Losses						
	Direct Premiums	Earned	on Direct Business	Direct Losses Paid	Incurred						
24. Group policies (b)	0	0	0	0	0						
24.1 Federal Employees Health Benefits Plan premium (b)24.2 Credit (Group and Individual)			0	0	0						
24.2 Credit (Group and Individual)			0	0	0						
24.3 Collectively renewable policies/certificates (b)	0		0	0	0						
24.4 Medicare Title XVIII exempt from state taxes or fees	0	0	0	0	0						
Other Individual Policies:											
25.1 Non-cancelable (b)	0	0	0	0	0						
25.2 Guaranteed renewable (b)	0	0	0	0	0						
25.3 Non-renewable for stated reasons only (b)	0	0	0	0	0						
25.4 Other accident only	0	0	0	0	0						
25.5 All other (b)	0	0	0	0	0						
25.6 Totals (sum of Lines 25.1 to 25.5)	0	0	0	0	0						
26. Totals (Lines 24 + 24.1 + 24.2 + 24.3 + 24.4 + 25.6)	0	0	0	0	0						

indemnity only products

FORM FOR CALCULATING THE INTEREST MAINTENANCE RESERVE

Interest Maintenance Reserve	
	1 Amount
Reserve as of December 31, prior year	930 , 578
2. Current year's realized pre-tax capital gains/(losses) of \$101,967 transferred into the reserve net of taxes of	
\$ 21,413	80,554
Adjustment for current year's liability gains/(losses) released from the reserve	0
Balance before reduction for amount transferred to Summary of Operations (Line 1 + Line 2 + Line 3)	1,011,132
Current year's amortization released to Summary of Operations (Amortization, Line 1, Column 4)	118,980
6. Reserve as of December 31, current year (Line 4 minus Line 5)	892,153

		Amortization	T		
		1	2	3	4
	Year of Amortization	Reserve as of December 31, Prior Year	Current Year's Realized Capital Gains/(Losses) Transferred into the Reserve Net of Taxes	Adjustment for Current Year's Liability Gains/(Losses) Released From the Reserve	Balance Before Reduction for Current Year's Amortization (Cols. 1+2+3)
1. 2019		114,925	4,055	0	118,980
2. 2020		95,914	8,344	0	104,258
			8,718	0	
4. 2022		64,428	9,019	0	73,447
			9,400	0	62,208
			9,840	0	56,294
			9,047	0	51,756
			7,294	0	46,064
			5,401	0	43,234
			3,428	0	42,646
11. 2029			1,315	0	40,529
12. 2030			295	0	36,997
			310	L0	34 , 436
			324	0	31,220
			331	0	28,071
			353	0	24,862
			360	L0	22,320
			374	0	20,039
			396	0	18,115
			410	0	16,793
			425	0	14,692
			389	0	12,248
23. 2041		8.853	317	0	9.169
			223	0	6,467
			137	0	3,700
		,	50	0	1,793
		<u>'</u>	0	0	1.258
		<u>'</u>	0	0	856
			0	0	497
			0	0	165
31. 2049 and Later		0	0	0	0
32. Total (Lines 1 t		930,578	80,554	0	1,011,132

ANNUAL STATEMENT FOR THE YEAR 2019 OF THE MNL Reinsurance Company

ASSET VALUATION RESERVE

	710021	Default Component		<u>-</u>	Equity Component		
	1 Other Than Mortgage Loans	2 Mortgage Loans	3 Total (Cols. 1+2)	4 Common Stock	5 Real Estate and Other Invested Assets	6 Total (Cols. 4+5)	7 Total Amount (Cols. 3+6)
Reserve as of December 31, prior year	398,964	0	398,964	0	162,896	162,896	561,860
Realized capital gains/(losses) net of taxes-General Account	0		0			0	0
Realized capital gains/(losses) net of taxes-Separate Accounts			0			0	0
4. Unrealized capital gains/(losses) net of deferred taxes-General Account			0			0	0
5. Unrealized capital gains/(losses) net of deferred taxes-Separate Accounts			0			0	0
6. Capital gains credited/(losses charged) to contract benefits, payments or reserves			0			0	0
7. Basic contribution	75,311	0	75,311	0	2,769	2,769	78,081
8. Accumulated balances (Lines 1 through 5 - 6 + 7)	474,275	0	474,275	0	165,666	165,666	639,941
9. Maximum reserve	404,379	0	404,379	0	14,215	14,215	418,595
10. Reserve objective	230,561	0	230,561	0	8,463	8,463	239,025
11. 20% of (Line 10 - Line 8)	(48,743)	0	(48,743)	0	(31,440)	(31,440)	(80,183)
12. Balance before transfers (Lines 8 + 11)	425,532	0	425 , 532	0	134,225	134,225	559,758
13. Transfers			0			0	0
14. Voluntary contribution			0			0	0
15. Adjustment down to maximum/up to zero	(21, 153)		(21, 153)		(120,010)	(120,010)	(141,163)
16. Reserve as of December 31, current year (Lines 12 + 13 + 14 + 15)	404,379	0	404,379	0	14,215	14,215	418,595

ASSET VALUATION RESERVE BASIC CONTRIBUTION, RESERVE OBJECTIVE AND MAXIMUM RESERVE CALCULATIONS DEFAULT COMPONENT

						CITEIT						
			1	2	3	4	Basic	c Contribution	Rese	erve Objective	Maxir	num Reserve
Line Num- ber	NAIC Designation	Description	Book/Adjusted Carrying Value	Reclassify Related Party Encumbrances	Add Third Party Encumbrances	Balance for AVR Reserve Calculations (Cols. 1+2+3)	5 Factor	6 Amount (Cols. 4x5)	7 Factor	8 Amount (Cols. 4x7)	9 Factor	10 Amount (Cols. 4x9)
	Ĭ	LONG-TERM BONDS	, ,	,				<u> </u>				` '
1		Exempt Obligations	5.379.404	XXX	XXX	5.379.404	0.0000	0	0.0000	0	0.0000	0
2	1 1	Highest Quality	39,252,238	XXX	XXX	39,252,238	0.0005	19,626	0.0016	62.804	0.0033	129 ,532
3	2	High Quality		XXX	XXX	22,142,272	0.0021	46,499	0.0064	141,711	0.0106	234,708
4	3	Medium Quality	503,692	XXX	XXX	503,692	0.0099	4,987	0.0263	13,247	0.0376	18,939
5	4	Low Quality	, , , , , , , , , , , , , , , , , , , ,	XXX	XXX	I	0.0245	0	0.0572	0	0.0817	0
6	5	Lower Quality		XXX	XXX	I 0	0.0630	0	0.1128	0	0.1880	0
7	6	In or Near Default		ХХХ	XXX	I0	0.0000	0	0.2370	0	0.2370	0
8		Total Unrated Multi-class Securities Acquired by Conversion		ХХХ	XXX	0	XXX		XXX		XXX	
9		Total Long-Term Bonds (Sum of Lines 1 through 8)	67,277,606	XXX	XXX	67.277.606		71.111	XXX	217,761	XXX	383.179
		PREFERRED STOCKS	***************************************			0.,=,000		,		=,		
10	1	Highest Quality		ХХХ	XXX	0	0.0005	0	0.0016	0	0.0033	0
11	2	Highest Quality High Quality	2,000,000	XXX	XXX	2,000,000	0.0021	4,200	0.0064	12,800	0.0106	21,200
12	3	Medium Quality	2,000,000	XXX	XXX	1 000,000	0.0099	0	0.0263	12,000	0.0376	
13	l ď	Low Quality		XXX	XXX	1	0.0245	n n	0.0572	0	0.0817	0
14	5	Lower Quality		XXX	XXX	1	0.0630	n	0.1128	0	0.1880	 0
15	I 6	In or Near Default		XXX	XXX	0	0.0000	0	0.2370	0	0.2370	0
16	ľ	Affiliated Life with AVR		XXX	XXX	0	0.0000	n n	0.0000	0	0.0000	0
17		Total Preferred Stocks (Sum of Lines 10 through 16)	2.000.000	XXX	XXX	2.000.000		4.200	XXX	12.800	XXX	21.200
		SHORT-TERM BONDS	2,000,000	7000	7007	2,000,000	7001	.,200	7001	12,000	7,7,0,1	2.,200
18		Exempt Obligations		XXX	XXX	0	0.0000	0	0 .0000	0	0.0000	0
19	1 1	Highest Quality		XXX	XXX	0	0.0005	0	0.0016	0	0.0033	0
20	2	High Quality		XXX	XXX	0	0.0021	0	0.0064	0	0.0106	0
21	3	Medium Quality		XXX	XXX	0	0.0099	0	0.0263	0	0.0376	0
22	l ď	Low Quality		XXX	XXX	0	0.0245	Ď	0.0572	0	0.0817	(
23	5	Lower Quality		XXX	XXX	0	0.0630	0	0.1128	0	0.1880	(
24	6	In or Near Default		XXX	XXX	0	0.0000	0	0.2370	0	0.2370	()
25		Total Short-Term Bonds (Sum of Lines 18 through 24)		XXX	XXX	0	XXX	0		0	XXX	0
		DERIVATIVE INSTRUMENTS	<u> </u>	7000	7077	Ť	7000	, i	7000	Ů	AAA	
26		Exchange Traded		l xxx	XXX	0	0.0005	0	0.0016	0	0.0033	0
27	1 1	Highest Quality		XXX	XXX	0	0.0005	0	0.0016	0	0.0033	0
28	2	High Quality		XXX	XXX	n	0.0021	n	0.0064	n	0.0106	n
29	1 3	Medium Quality		XXX	XXX	0	0.0099	n	0.0263	0	0.0376	 0
30	l 4	Low Quality		XXX	XXX	T	0.0245	T n	0.0572	0	0.0817	n
31	5	Lower Quality		XXX	XXX	I 0	0.0630	0	0.1128	0	0.1880	0
32	6	In or Near Default		XXX	XXX	1 0	0.0000	0	0.2370	0	0.2370	ſ
33		Total Derivative Instruments	0	XXX	XXX	0	XXX	0	XXX	0	XXX	0
34		Total (Lines 9 + 17 + 25 + 33)	69.277.606	XXX	XXX	69.277.606		75,311	XXX	230,561	XXX	404,379
U F	1		00,211,000	////	////	00,211,000	1 /////	10,011	1 ////	200,001	, ,,,,,	TOT, 01

Ç

ASSET VALUATION RESERVE (Continued) BASIC CONTRIBUTION, RESERVE OBJECTIVE AND MAXIMUM RESERVE CALCULATIONS DEFAULT COMPONENT

			1	2	3	4	Basic	Contribution	Rese	rve Objective	Maxim	num Reserve
Line Num-	NAIC		Book/Adjusted	Reclassify Related	Add Third Partv	Balance for AVR Reserve Calculations	5	6 Amount	7	8 Amount	9	10 Amount
	Designation	Description	Carrying Value	Party Encumbrances	Encumbrances	(Cols. 1+2+3)	Factor	(Cols. 4x5)	Factor	(Cols. 4x7)	Factor	(Cols. 4x9)
20.	2 congriculori	MORTGAGE LOANS	- Janying Palas	r arty Erroumbrances	2.110411131411000	(00.0. 1 2 0)		(00.0. 17.0)		(Color IXI)		(Color inc)
		In Good Standing:										
35		Farm Mortgages - CM1 - Highest Quality			XXX	0	0.0011	0	0.0057	0	0.0074	0
36		Farm Mortgages - CM2 - High Quality			XXX	0	0.0040	0	0.0114	0	0.0149	0
37		Farm Mortgages - CM3 - Medium Quality			XXX	L0	0.0069l	0	0.0200	0	0 .0257	0
38		Farm Mortgages - CM4 - Low Medium Quality			XXX	0	0.0120l	0	0.0343	0	0 .0428	0
39		Farm Mortgages - CM5 - Low Quality			XXX	0	0 .0183	0	0.0486	0	0.0628	0
40		Residential Mortgages - Insured or Guaranteed			XXX	0	0 .0003	0	0.0007	0	0.0011	0
41		Residential Mortgages - All Other			XXX	0	0 .0015	٥	0.0034	0	0.0046	0
42		Commercial Mortgages - Insured or Guaranteed			XXX	0	0 .0003	0	0.0007	0	0.0011	0
43		Commercial Mortgages - All Other - CM1 - Highest Quality			XXX	L0	0.0011	0	0.0057	0	0.0074	0
44		Commercial Mortgages - All Other - CM2 - High Quality			XXX	0	0.0040	0	0.0114	0	0.0149	0
45		Commercial Mortgages - All Other - CM3 - Medium Quality			XXX	ļ0	0 .0069	٥۵	0.0200	0	0.0257	0
46		Commercial Mortgages - All Other - CM4 - Low Medium Quality			XXX	0	0.0120	0	0.0343	0	0.0428	0
47		Commercial Mortgages - All Other - CM5 - Low Quality			XXX	0	0 .0183	0	0.0486	0	0.0628	0
		Overdue, Not in Process:										
48		Farm Mortgages			XXX	0	0 .0480	0	0 .0868	0	0 . 1371	0
49		Residential Mortgages - Insured or Guaranteed			XXX	. 0	0 .0006	0	0.0014	0	0 .0023	0
50		Residential Mortgages - All Other			XXX	ļ0	0.0029	0	0.0066	0	0 .0103	0
51		Commercial Mortgages - Insured or Guaranteed			XXX	. 0	0 .0006	L0	0.0014	0	0 .0023	0
52		Commercial Mortgages - All Other			XXX	ļ0	0 .0480	J0	0.0868	0	0 . 1371	0
		In Process of Foreclosure:										
53		Farm Mortgages			XXX	ļ0	0.0000	0	0 . 1942	0	0 . 1942	0
54		Residential Mortgages - Insured or Guaranteed			XXX	. 0	0 .0000	ļ0	0.0046	0	0 .0046	0
55		Residential Mortgages - All Other			XXX	ļ0	0 .0000	ļ0	0.0149	0	0.0149	0
56		Commercial Mortgages - Insured or Guaranteed		ļ	XXX	ļ0	0 .0000	ļ0	0.0046	0	0.0046	0
57		Commercial Mortgages - All Other			XXX	0	0.0000	0	0.1942	0	0.1942	0
58		Total Schedule B Mortgages (Sum of Lines 35 through 57)	0	0	XXX	0	XXX	0		0	XXX	0
59		Schedule DA Mortgages			XXX	0	0.0034	0	0.0114	0	0.0149	0
60		Total Mortgage Loans on Real Estate (Lines 58 + 59)	0	0	XXX	0	XXX	0	XXX	0	XXX	0

ASSET VALUATION RESERVE BASIC CONTRIBUTION, RESERVE OBJECTIVE AND MAXIMUM RESERVE CALCULATIONS EQUITY AND OTHER INVESTED ASSET COMPONENT

	i		· · · · · · · · · · · · · · · · · · ·									
			1	2	3	4		NTRIBUTION	RESERV	E OBJECTIVE		M RESERVE
				Reclassify		Balance for AVR Reserve	5	6	7	8	9	10
Line	NAIC		Book/Adjusted	Reclassify Related Party	Add Third Party	Reserve Calculations		Amount		Amount		Amount
	Designation	Description	Carrying Value	Encumbrances	Encumbrances	(Col. 1 + 2 + 3)	Factor	(Cols. 4 x 5)	Factor	(Cols. 4 x 7)	Factor	(Cols. 4 x 9)
Tairibei	Designation	COMMON STOCK	Carrying value	Liteumbranees	Liteumbranees	(001. 1 + 2 + 0)	1 40101	(0013. 4 x 0)	1 40101	(0013. 4 x 1)	1 40101	(0013. 4 x 3)
1		Unaffiliated Public		XXX	XXX	0	0.0000	0	0.1580 ^(a)	0	0.1580 ^(a)	0
2		Unaffiliated Private		XXX	XXX	0	0.0000	0	0.1945	0	0.1945	0
3		Federal Home Loan Bank		XXX	XXX	0	0.0000	0	0.0061	0	0.0097	0
4		Affiliated Life with AVR		XXX	XXX	0	0.0000	0	0.0000	0	0.0000	0
		Affiliated Investment Subsidiary:										
5		Fixed Income Exempt Obligations	0	0	0	0	XXX	0	XXX	0	XXX	0
6		Fixed Income Highest Quality	0	0	0	0	XXX	0	XXX	0	XXX	0
7		Fixed Income High Quality	0	n	0	0	XXX	0	XXX	0	XXX	0
8		Fixed Income Medium Quality	n	n	0	n l	XXX	0	XXX	n	XXX	0
9		Fixed Income Low Quality	0	0	0	0	XXX	0	XXX	0	XXX	0
10		Fixed Income Lower Quality	0	0	0	0	XXX	0	XXX	0	XXX	0
11		Fixed Income In or Near Default	0	0	0	0	XXX	0	XXX	0	XXX	0
12		Unaffiliated Common Stock Public				0	0.0000	0	0.1580 ^(a)	0	0.1580 ^(a)	0
13		Unaffiliated Common Stock Private				0	0.0000	0	0.1945	0	0.1945	0
14		Real Estate				0	(b)	0	(b)	0	(b)	0
15		Affiliated-Certain Other (See SVO Purposes & Procedures Manual)		XXX	ххх	0	0.0000	0	0 . 1580	Ĺ 0	0 . 1580	0
16		Affiliated - All Other		XXX	ХХХ	0	0.0000	0	0.1945	0	0.1945	0
17		Total Common Stock (Sum of Lines 1 through 16)	0	0	0	0	XXX	0	XXX	0	XXX	0
		REAL ESTATE	0		Ü		7,7,7,1	Ū	7001	, and the second	700.	0
18		Home Office Property (General Account only)				0	0.0000	0	0.0912	0	0.0912	0
19		Investment Properties				0	0.0000	0	0.0912	0	0.0912	0
20		Properties Acquired in Satisfaction of Debt				0	0.0000	0	0.1337	0	0.1337	0
21		Total Real Estate (Sum of Lines 18 through 20)	0	0	0	0	XXX	0	XXX	0	XXX	0
		OTHER INVESTED ASSETS	0	·	0		7,7,7	0	7000	·	7007	
		INVESTMENTS WITH THE UNDERLYING CHARACTERISTICS OF BONDS										
22		Exempt Obligations		XXX	XXX	0	0.0000	0	0.0000	1	0.0000	0
23	1	Highest Quality		XXX	XXX	0	0.0005	0	0.0016	n	0.0033	0
24	2	High Quality		XXX	XXX	n l	0.0003	 O	0.0064	n	0.0106	n l
25	3	Medium Quality		XXX	XXX	n l	0.0021	 0	0.0263	n	0.0376	n l
26	4	Low Quality		XXX	XXX	0	0.0245	0	0.0572	0	0.0817	0
27	5	Lower Quality		XXX	XXX	0	0.0630	0	0.1128	0	0.1880	0
28	6	In or Near Default		XXX	XXX	0	0.0000	0	0.2370	0	0.2370	0
29	Ĭ	Total with Bond Characteristics (Sum of Lines 22 through 28)	n	XXX	XXX	0	XXX	0		0	XXX	0

Ç

ASSET VALUATION RESERVE (Continued) BASIC CONTRIBUTION, RESERVE OBJECTIVE AND MAXIMUM RESERVE CALCULATIONS EQUITY AND OTHER INVESTED ASSET COMPONENT

			1	2	3	4	BASIC CO	ONTRIBUTION	RESERV	E OBJECTIVE	MAXIMU	IM RESERVE
Line	NAIC		Book/Adjusted	Reclassify Related Party	Add Third Party	Balance for AVR Reserve Calculations	5	6 Amount	7	8 Amount	9	10 Amount
Number	Designation		Carrying Value	Encumbrances	Encumbrances	(Col. 1 + 2 + 3)	Factor	(Cols. 4 x 5)	Factor	(Cols. 4 x 7)	Factor	(Cols. 4 x 9)
		INVESTMENTS WITH THE UNDERLYING										1
		CHARACTERISTICS OF PREFERRED STOCKS	004.070	VVVV	VVV	004.070		450	0.0040			1
30	1	Highest Quality	304,376	XXX	XXX	304,376	0.0005	152	0.0016	487	0.0033	1,004
31		High Quality		XXX	XXX	1,246,306	0.0021	2,617	0.0064	7,976	0.0106	13,211
32		Medium Quality	-	XXXXXX	XXX XXX	ļ	0.0099 0.0245	ł	0.0263 0.0572	ł	0.0376 0.0817	1
33		Low Quality		XXX	XXX	ł	0.0630	ł	0.1128	ļ	0.1880	10
34 35		Lower Quality In or Near Default		XXX	XXX	ł	0.0000	ł	0.2370	ł	0.2370	1
36		In or Near Default		XXX	XXX	ł	0.0000	ا ر	0.0000	ا لا	0.0000	1
			4 550 000			4 550 000		0.700		0.400		14 245
37		Total with Preferred Stock Characteristics (Sum of Lines 30 through 36)	1,550,682	XXX	XXX	1,550,682	XXX	2,769	XXX	8,463	XXX	14,215
		INVESTMENTS WITH THE UNDERLYING CHARACTERISTICS OF MORTGAGE LOANS In Good Standing Affiliated:										
38		Mortgages - CM1 - Highest Quality			XXX	0	0.0011	l 0 l	0.0057	0	0.0074	0
39		Mortgages - CM2 - High Quality			XXX	0	0.0040	n l	0.0114	0	0.0149	1 0
40		Mortgages - CM3 - Medium Quality	-		XXX	n l	0.0069	i n	0.0200	n l	0.0257	1 0
41		Mortgages - CM4 - Low Medium Quality			XXX	0	0.0120	i n	0.0343	0	0.0428	1 0
42		Mortgages - CM5 - Low Quality			XXX	0	0.0183	0	0.0486	0	0.0628	1 0
43		Residential Mortgages - Insured or Guaranteed			XXX	0	0.0003	0	0.0007	0	0.0011	0
44		Residential Mortgages - All Other		ХХХ	XXX	0	0.0015	l 0	0.0034	0	0.0046	10
45		Commercial Mortgages - Insured or Guaranteed			XXX	0	0 .0003	0	0.0007	0	0.0011	10
		Overdue, Not in Process Affiliated:										1
46		Farm Mortgages			XXX	0	0 .0480	<u> </u> 0	8680.0.	L0	0.1371	0
47		Residential Mortgages - Insured or Guaranteed			XXX	0	0.0006	0	0.0014	0	0.0023	0
48		Residential Mortgages - All Other			XXX	0	0.0029	<u> </u>	0.0066	0	0 .0103	0
49		Commercial Mortgages - Insured or Guaranteed			ДХХХ	0	0.0006	L0 <u> </u>	<u>0</u> .0014	0	0.0023	0
50		Commercial Mortgages - All Other			XXX	ļ0	0 .0480	L0 L	8680.0.	L0	0.1371	 0
		In Process of Foreclosure Affiliated:										1
51		Farm Mortgages			XXX	ļ0	0.0000	ļ0	0.1942	ļ0	0.1942	į0
52		Residential Mortgages - Insured or Guaranteed			XXX	0	0.0000	ļ0	0.0046	ļ0	0.0046	l0
53		Residential Mortgages - All Other			XXX	ļ0	0.0000	ļ0 ļ	0.0149	ļ0	0.0149	l0
54		Commercial Mortgages - Insured or Guaranteed			XXX	‡	0.0000	ļ0	0.0046	ļ0	0.0046	I0
55		Commercial Mortgages - All Other			XXX	ļ0	0 .0000	ļū	0.1942	ļū	0.1942	l
56		Total Affiliated (Sum of Lines 38 through 55)	0	0	XXX	0	XXX	0	XXX	0	XXX	0
57		Unaffiliated - In Good Standing With Covenants			XXX	0	0.0000 (c)	0	0.0000 (c)	0	0.0000 (c)	<u> </u>
58		Unaffiliated - In Good Standing Defeased With Government Securities			XXX	0	0.0011	0	0.0057	0	0.0074	0
59		Unaffiliated - In Good Standing - Primarily Senior			XXX	0	0.0040	0	0.0114	0	0.0149	0
60		Unaffiliated - In Good Standing All Other			XXX	0	0.0069	0	0.0200	0	0.0257	0
61		Unaffiliated - Overdue, Not in Process			XXX	0	0.0480	0	0.0868	0	0.1371	0
62		Unaffiliated - In Process of Foreclosure			XXX	0	0.0000	0	0.1942	0	0.1942	0
63		Total Unaffiliated (Sum of Lines 57 through 62)	0	0	XXX	0	XXX	0	XXX	0	XXX	0
64		Total with Mortgage Loan Characteristics (Lines 56 + 63)	0	0	XXX	0	XXX	0	XXX	0	XXX	0

ASSET VALUATION RESERVE (Continued) BASIC CONTRIBUTION, RESERVE OBJECTIVE AND MAXIMUM RESERVE CALCULATIONS EQUITY AND OTHER INVESTED ASSET COMPONENT

Line NAJC Description Packet													
Line NAIC Number Description Book!Adjusted Carlying Value Party Encumbrances Enc				1	2	3	4	BASIC CO	ONTRIBUTION	RESERV	E OBJECTIVE	MAXIMU	IM RESERVE
Line NAIC NAIC Description Description Description Carrying Value Pairty Encumbrances Col. 1 + 2 + 3 Factor Cols. 4 x 5 Factor Cols. 4 x 7 Factor Cols. 4 x 9								5	6	7	8	9	10
Number Designation Description Description Carrying Value Encumbrances Encumbrances Col. 1 + 2 + 3 Factor Cols. 4 x 5 Factor Cols. 4 x 7 Factor Cols. 4 x 9													
INVESTMENTS WITH THE UNDERLYING CHARACTERISTICS OF COMMON STOCK			D					l ₋ .					
COMMON STOCK	Number	Designation		Carrying value	Encumbrances	Encumprances	(Col. 1 + 2 + 3)	Factor	(Cols. 4 X 5)	Factor	(Cols. 4 X 7)	Factor	(Cols. 4 X 9)
Content			COMMON STOCK										
Affiliated Life with AVR XXX	65						0		0]0		(
Affiliated Certain Other (See SVO Purposes & Procedures Manual)	66		- · · · · · · · · · · · · · · · · · · ·				 0		0		0		ļ
Affiliated Other - All Other Total with Common Slock Characteristics (Sum of Lines 65 through 69) Total with Common Slock Characteristics (Sum of Lines 65 through 69)	67						L0		0		0		ļ
Total with Common Stock Characteristics (Sum of Lines 65 through 69) 0 XXX XXX 0 XXX	68		Affiliated Certain Other (See SVO Purposes & Procedures Manual)		1	T	0		0		L0		ļ
INVESTMENTS WITH THE UNDERLYING CHARACTERISTICS OF REAL ESTATE	69		Affiliated Other - All Other		XXX	XXX	0	0.0000	0	0.1945	0	0.1945	(
REAL ESTATE	70		Total with Common Stock Characteristics (Sum of Lines 65 through 69)	0	XXX	XXX	0	XXX	0	XXX	0	XXX	(
Investment Properties													
Properties Acquired in Satisfaction of Debt. 0 0.0000 0 0.1337 0 0.13	71		Home Office Property (General Account only)				0	0.0000	0	0.0912	0	0.0912	L
Total with Real Estate Characteristics (Sum of Lines 71 through 73) 0 0 0 0 0 0 0 0 0	72		Investment Properties				0	0.0000	0	0.0912	0	0.0912	[
Total with Real Estate Characteristics (Sum of Lines 71 through 73) 0 0 0 0 0 0 0 0 0	73		Properties Acquired in Satisfaction of Debt				0	0.0000	0	0.1337	0	0.1337	(
Guaranteed Federal Low Income Housing Tax Credit	74			0	0	0	0	XXX	0	XXX	0	XXX	(
Non-guaranteed Federal Low Income Housing Tax Credit			LOW INCOME HOUSING TAX CREDIT INVESTMENTS										
Total Universed Assets - Schedule BA Courant Notes of the North Nort	75		Guaranteed Federal Low Income Housing Tax Credit	0			0	0.0003	0	0 .0006	<u></u> 0	0.0010	[
Non-guaranteed State Low Income Housing Tax Credit	76		Non-guaranteed Federal Low Income Housing Tax Credit	0			0	0.0063	0	0 .0120	<u></u> 0	0.0190	<u>[</u>
All Other Low Income Housing Tax Credit	77		Guaranteed State Low Income Housing Tax Credit	0			0	0.0003	0	0.0006	0	0.0010	[
Total LIHTC (Sum of Lines 75 through 79)	78		Non-guaranteed State Low Income Housing Tax Credit	.] 0			0	0.0063	. 0	0.0120	0	0.0190	[(
State Entrocess to State Entro	79		All Other Low Income Housing Tax Credit				0	0.0273	0	0.0600	0	0.0975	(
Standard Company Standard Co	80		Total LIHTC (Sum of Lines 75 through 79)	0	0	0	0	XXX	0	XXX	0	XXX	(
NAIC 2 Working Capital Finance Investments XXX 0			ALL OTHER INVESTMENTS										
NAIC 2 Working Capital Finance Investments	81		NAIC 1 Working Capital Finance Investments	.]	XXX		0	0.0000	0	0.0042	0	0.0042	[(
Other Invested Assets - Schedule BA	82				XXX		0	0.0000	. 0	0 .0137	1 0		Į (
85 Total All Other (Sum of Lines 81, 82, 83 and 84)	1				Lxxx		10	0.0000	L0	0 . 1580	L0	0 . 1580	L
85 Total All Other (Sum of Lines 81, 82, 83 and 84)	84		Other Short-Term Invested Assets - Schedule DA		XXX		0	0.0000	0	0.1580	0	0.1580	(
86 Total Other Invested Assets - Schedules BA & DA	85			0	XXX	0	0	XXX	0	XXX	0	XXX	(
	86		, , ,										
			(Sum of Lines 29, 37, 64, 70, 74, 80 and 85)	1.550.682	0	0	1,550,682	I xxx	2,769	XXX	8,463	XXX	14,215

⁽a) Times the company's weighted average portfolio beta (Minimum .1215, Maximum .2431).

⁽b) Determined using same factors and breakdowns used for directly owned real estate.

⁽c) This will be the factor associated with the risk category determined in the company generated worksheet.

Asset Valuation Reserve RSA

NONE

Schedule F - Claims

NONE

Schedule H - Part 1

NONE

Schedule H - Part 2

NONE

Schedule H - Part 3

NONE

Schedule H - Part 4

NONE

Schedule H - Part 5 - Health Claims

NONE

ANNUAL STATEMENT FOR THE YEAR 2019 OF THE MNL Reinsurance Company

SCHEDULE S - PART 1 - SECTION 1

Reinsurance Assumed Life Insurance, Annuities, Deposit Funds and Other Liabilities

			Without Life or Disability Contingencies	, and Related Benefits	Listed by Rein	sured Compa	any as of December 3	31, Current Year				
1	2	3	4	5	6	7	8	9	10	11	12	13
NAIC			Name		Type of	Type of	Amount of			Reinsurance	Modified	
Company	ID	Effective	of	Domiciliary	Reinsurance	Business	In Force			Payable on Paid	Coinsurance	Funds Withheld
Code	Number	Date	Reinsured	Jurisdiction	Assumed	Assumed	at End of Year	Reserve	Premiums	and Unpaid Losses	Reserve	Under Coinsurance
	ount - Affiliates	- U.S Other										
66044	46 - 0164570	12/10/2010	IMIDLAND NATL LIFE INS CO	I A	COFW/I	AXXX	133 , 188 , 124	974,256,309	62,088,566			540,386,149
66974	36 - 2428931	12/10/2010	NORTH AMER CO LIFE & HLTH INS	I A	COFW/I	AXXX	78,379,626	1,129,842,717	71,485,607			574,260,141
0299999 -	General Account	- Affiliates - U.	.S Other				211,567,750	2,104,099,026	133,574,173	0	0	1,114,646,290
	General Account						211,567,750	2,104,099,026	133,574,173	0	0	1,114,646,290
	General Account						211,567,750	2,104,099,026	133,574,173	0	0	1,114,646,290
1199999 -	General Account	- Total General A	Account				211,567,750	2,104,099,026	133,574,173	0	0	1,114,646,290
2399999 -	Total U.S. (Sum	of 0399999, 08999	999, 1499999 and 1999999)				211,567,750	2,104,099,026	133,574,173	0	0	1,114,646,290
										ļ		
	· · · · · · · · · · · · · · · · · · ·											
		<u></u>										
		ļ										
		ļ					ļ			 		
	· · · · · · · · · · · · · · · · · · ·											
		l			1					·		
					1							
9999999	Totale						211,567,750	2,104,099,026	133,574,173	n	0	1,114,646,290

Schedule S - Part 1 - Section 2

NONE

Schedule S - Part 2

NONE

Schedule S - Part 3 - Section 1

NONE

Schedule S - Part 3 - Section 2

NONE

Schedule S - Part 4

NONE

Schedule S - Part 5

NONE

Schedule S - Part 6

NONE

SCHEDULE S - PART 7

Restatement of Balance Sheet to Identify Net Credit F	or Ceded Reinsurance	2	3
	As Reported (net of ceded)	Restatement Adjustments	Restated (gross of ceded)
ASSETS (Page 2, Col. 3)			
Cash and invested assets (Line 12)	84,733,351		84,733,351
2. Reinsurance (Line 16)		(1,114,646,290)	0
3. Premiums and considerations (Line 15)	0	0	0
Net credit for ceded reinsurance	XXX	1, 114, 646, 290	1 , 114 ,646 , 290
5. All other admitted assets (balance)	991,335,949		991,335,949
6. Total assets excluding Separate Accounts (Line 26)	2,190,715,589	0	2, 190, 715, 589
7. Separate Account assets (Line 27)	0		0
8. Total assets (Line 28)	2,190,715,589	0	2,190,715,589
LIABILITIES, CAPITAL AND SURPLUS (Page 3)			
9. Contract reserves (Lines 1 and 2)	2,104,099,026	0	2, 104,099,026
10. Liability for deposit-type contracts (Line 3)	0		0
11. Claim reserves (Line 4)			
12. Policyholder dividends/member refunds/reserves (Lines 5 through 7)			
13. Premium & annuity considerations received in advance (Line 8)	0		0
14. Other contract liabilities (Line 9)			
15. Reinsurance in unauthorized companies (Line 24.02 minus inset amount)	0	0	0
16. Funds held under reinsurance treaties with unauthorized reinsurers (Line 24.03 minus inset amount)			
17. Reinsurance with Certified Reinsurers (Line 24.02 inset amount)			
18. Funds held under reinsurance treaties with Certified Reinsurers (Line 24.03 inset amount)			
19. All other liabilities (balance)			17,415,065
20. Total liabilities excluding Separate Accounts (Line 26)		0	
21. Separate Account liabilities (Line 27)			0
22. Total liabilities (Line 28)		0	2 128 201 834
23. Capital & surplus (Line 38)		XXX	62,513,755
24. Total liabilities, capital & surplus (Line 39)	2,190,715,589	0	, ,
	2,130,710,303	0	2,100,110,000
NET CREDIT FOR CEDED REINSURANCE	0		
25. Contract reserves			
26. Claim reserves			
27. Policyholder dividends/reserves			
28. Premium & annuity considerations received in advance			
29. Liability for deposit-type contracts			
30. Other contract liabilities			
31. Reinsurance ceded assets			
32. Other ceded reinsurance recoverables			
33. Total ceded reinsurance recoverables			
34. Premiums and considerations			
35. Reinsurance in unauthorized companies			
36. Funds held under reinsurance treaties with unauthorized reinsurers.			
37. Reinsurance with Certified Reinsurers			
38. Funds held under reinsurance treaties with Certified Reinsurers			
39. Other ceded reinsurance payables/offsets	0		
40. Total ceded reinsurance payable/offsets	0		
41. Total net credit for ceded reinsurance	1,114,646,290		

ANNUAL STATEMENT FOR THE YEAR 2019 OF THE MNL Reinsurance Company

SCHEDULE T – PART 2 INTERSTATE COMPACT – EXHIBIT OF PREMIUMS WRITTEN Allocated By States and Torritories

			ed By States and Terri		siness Only		
States, Etc.		1 Life (Group and Individual)	2 Annuities (Group and Individual)	3 Disability Income (Group and Individual)	4 Long-Term Care (Group and Individual)	5 Deposit-Type Contracts	6 Totals
1. Alabama	AL	0	0				
2. Alaska	AK	0	0			0	
3. Arizona	AZ	0	0				
4. Arkansas	AR	0	0			0	
5. California	CA	0	0			0	
6. Colorado	co	0	0			0	
7. Connecticut	СТ	0	0			0	
8. Delaware	DE	0	0			0	
9. District of Columbia	DC	0	0			0	
10. Florida	FL	0	0			0	
11. Georgia	GA	0	0			0	
12. Hawaii		0	0			0	
13. Idaho	ID	0	0			0	
14. Illinois			0			0	
15. Indiana	IN	٥	n			n	
	IA	 ^			1		
16. lowa			U		-	<u> </u>	
17. Kansas		0	0		-	₀ -	
18. Kentucky		0	J0		-	J	
19. Louisiana	LA	0	0			J	
20. Maine	ME	0	0		-	J0 J	
21. Maryland		0	0				
22. Massachusetts	MA	0	0				
23. Michigan	MI	0	0			0	
24. Minnesota	MN	0	0			0	
25. Mississippi	MS	0	0_			0	
26. Missouri	МО	0.4				0	
27. Montana			0			0	
28. Nebraska						0	
29. Nevada						٠	
30. New Hampshire			0				
			0				
31. New Jersey			U			U	
32. New Mexico		0	0				
33. New York		0	0				
34. North Carolina		0	0				
35. North Dakota	ND	0	0			0	
36. Ohio	HO	0	0			0	
37. Oklahoma	OK	0	0			0	
38. Oregon	OR	0	0			0	
39. Pennsylvania	PA	0	0			0	
40. Rhode Island	1	0	0			0	
41. South Carolina	sc	0	0			n	
42. South Dakota	SD	0n	n			n	
43. Tennessee	TN	0	0			0	
44. Texas	TX	Λ	Λ			0	
		 ^	0				
45. Utah	1		ا الم			<u> </u>	
46. Vermont	VT	0	ļ		-	<u> </u>	
47. Virginia		0	ا بــــــــــــــــــــــــــــــــــــ		-	₀ -	
48. Washington		0	0		I	0	
49. West Virginia			0			0	
50. Wisconsin			0			!	
51. Wyoming			0			0	
52. American Samoa	AS	0	0			0	
53. Guam	GU	0	0			0	
54. Puerto Rico	PR	0	0			0	
55. US Virgin Islands			0				
56. Northern Mariana Islands		0	0			0	
57. Canada		0	0				
58. Aggregate Other Alien		0	0			0	
oo. , iggiogate Ottioi Alleli		0	0	0		0	

1	2	3	4	5	6	7	8	9	10	11	12	13	14	15	16
						Name of					Type of Control				
						Securities					(Ownership,				
						Exchange if			Relationship		Board,	If Control is		Is an SCA	
		NAIC		l		Publicly	Names of	L	to		Management,	Ownership		Filing	
Group		Company	, ID	Federal	0114	Traded (U.S. or	Parent, Subsidiaries	Domiciliary		Directly Controlled by	Attorney-in-Fact,	Provide	Ultimate Controlling	Required?	_
Code 00000	Group Name Sammons Enterprises, Inc. ESOT.	Code	Number 30-6332515	RSSD	CIK	International)	Or Affiliates Sammons Enterprises, Inc. ESOT	Location	Entity UIP	(Name of Entity/Person)	Influence, Other)	Percentage	Entity(ies)/Person(s)	(Y/N)	-
00000	Sammons Enterprises, Inc. Eson.	00000	30-0332313				Sammons Enterprises, inc. ESUI	I A	J				Sammons		
										Sammons Enterprises, Inc.			Enterprises, Inc.		
00000	Sammons Enterprises, Inc. ESOT.	00000	75-6027423				Sammons Enterprises, Inc.	DE	UIP	ESOT	Ownership	100 0	ESOT (SEL ESOT)	l N	
00000	Joannillons Enterprises, me. 2001.	00000	10-0021420				Consolidated Investment		911	6001	. Owner 3111p	100.0	[[[[[[[[[[[[[[[[[[[[
00000	Sammons Enterprises, Inc. ESOT.	00000	88-0214301				Services, Inc.	NV	JUIP	Sammons Enterprises, Inc	Ownership	100 0	SEI ESOT	l N	
00000	daminorio Errerpi 1303, 1110. E001.	00000	00 0214001				Asheville Resolution			Consolidated Investment	. o #1101 3111 p		021 2001		
00000	Sammons Enterprises, Inc. ESOT.	00000	59 - 1275568				Corporation	DE	NIA	Services, Inc.	Ownership	100.0	SEI ESOT	l N	
										Asheville Resolution					
00000	Sammons Enterprises, Inc. ESOT	00000	20-5664082				GPI Ventures, LLC	DE	NIA	Corporation	Ownership	100.0	SET ESOT	N	
	, ,									Consolidated Investment	· '				
00000	Sammons Enterprises, Inc. ESOT.	00000					Community Investments, Inc	DE	NIA	Services, Inc	Ownership	100.0	SET ESOT		
										Consolidated Investment					
00000	Sammons Enterprises, Inc. ESOT.	00000	84-3256643				Constitution, LLC	DE		Services, Inc	Ownership	100.0	SEI ESOT	N	
										Consolidated Investment				ll	
00000	Sammons Enterprises, Inc. ESOT.	00000	75-0864422				Sammons Corporation	DE	NIA	Services, Inc.	.Ownership	100.0	SEI ESOT	N	
1										Consolidated Investment				ll	
00000	Sammons Enterprises, Inc. ESOT.	00000	46-0441748				Sammons Financial Group, Inc	DE		Services, Inc	Ownership	100.0	SEI ESOT	N	
00000	Sammons Enterprises, Inc. ESOT.	00000	81-0569064	-			Sammons Securities, Inc	DE DE	NIA	Sammons Financial Group, Inc.		100.0	SEI ESOT	N	
00000	Sammons Enterprises, Inc. ESOT.	00000	45-2586652				Sammons Financial Network, LLC Midland National Life Insurance	ν⊑	NIA	Sammons Securities, Inc	Ownership	100.0	SEI ESOT	^N	
00431	Sammons Enterprises, Inc. ESOT.	66044	46-0164570				Company	I A]IA	Sammons Financial Group, Inc.	Ownerchin	100.0	SEI ESOT	N N	
00431	Janiiiions Litterprises, Inc. Loui	00044	40-0104370				Company	I M		Midland National Life	. Ownersinp	100.0	OLI LOUI	JN	
00431	Sammons Enterprises, Inc. ESOT	00000	27 - 40 13872				MNL Reinsurance Company	I.A	RE	Insurance Company	Ownership.	100 0	SEI ESOT.	l N	
00401	Joannions Enterprises, me. 2001.	00000	27 40 1007 2				I ROTHSULTING COMPANY			Midland National Life	. o #1101 3111 p		021 2001		
00431	Sammons Enterprises, Inc. ESOT.	00000	61-1583842				Solberg Reinsurance Company	I IA	JIA	Insurance Company	Ownership	100 0	SEI ESOT	l N	
00101	diminorio Enterprisoco, me. 2001.	00000	1000012				l corborg normourance company			Midland National Life	0 milor orrip		021 2001		
00431	Sammons Enterprises, Inc. ESOT.	00000	84-3081181				Canal Reinsurance Company	I A	I A	Insurance Company	Ownership	100.0	SEI ESOT	N	
00000	Sammons Enterprises, Inc. ESOT.	00000					My Financial Freedom LLC	DE	NIA	Sammons Financial Group, Inc.	Ownership	100.0	SET ESOT	N	
	·						North American Company for Life								
00431	Sammons Enterprises, Inc. ESOT.	66974	36-2428931				and Health Insurance	I A	I A	Sammons Financial Group, Inc.	Ownership	100.0	SEI ESOT	N	
			45 0005				Sammons Institutional Group,						051 5007		
00000	Sammons Enterprises, Inc. ESOT.	00000	45 - 3005562				Inc.	DE	NIA	Sammons Financial Group, Inc.	Ownership	100.0	SEI ESOT	<u>N</u>	
00000	Sammons Enterprises, Inc. ESOT.		45-4150950	-			Property Disposition, Inc.	DE	NIA	Sammons Financial Group, Inc.	Uwnership	100.0	SEI ESOT	N	
00000	Sammons Enterprises, Inc. ESOT.	00000					Westown Financial LLC	DE	NIA	Sammons Financial Group, Inc.	luwnership	100.0	SEI ESOT	N	
00000	Commons Enterprises Inc. FCOT	00000	36-4732426				Briggs International, Inc	DE	NIA	Consolidated Investment Services. Inc.	Ownership	100.0	SEI ESOT	N.	
00000	Sammons Enterprises, Inc. ESOT. Sammons Enterprises, Inc. ESOT.	00000	75-2622734				Briggs International, Inc Briggs Equipment, Inc	DE	NTA NTA	Briggs International, Inc	Ownership	100.0	SEL ESOT		
00000	Sammons Enterprises, Inc. ESOT.	00000	75-2659334	-			Briggs Equipment Mexico, Inc	DE DE	NIA	Briggs Equipment, Inc.	Ownership	100.0	SET ESOT	N	
00000	Odiiiiio113 E11(61 p1 1363 , 1116 . E301.	00000	10-2000004	-			Controladora Briggs de Mexico,	⊅∟	11	Di 1993 Equipilient, mo	Omino 1 3111 P	100.0	OL1 LOUI	JN	
00000	Sammons Enterprises, Inc. ESOT.	00000					S. de R.L. de C.V	MEX	lNIA	Briggs Equipment, Inc	Ownership	99 n	SEI ESOT	N	
00000	Commons Enterprises, Inc. E001.	00000		1			Controladora Briggs de Mexico,	nL/\	1	51 1990 Equipmont, Inc	0 "1101 0111 p		021 2001		
00000	Sammons Enterprises, Inc. ESOT.	00000					S. de R.L. de C.V	MEX	NIA	Briggs Equipment Mexico, Inc.	Ownership	1.0	SEI ESOT	N	
							Forklift Operations de Mexico,		1	Controladora Briggs de]				
00000	Sammons Enterprises, Inc. ESOT.	00000					S.A. de C.V.	MEX	NIA	Mexico, S. de R.L. de C.V	Ownership	99.0	SEI ESOT	N	
	' · · ·						Forklift Operations de Mexico,				· '				1
00000	Sammons Enterprises, Inc. ESOT.	00000					S.A. de C.V.	MEX	NIA	Briggs Equipment Mexico, Inc.	Ownership	1.0	SEI ESOT	N	

1	2	3	4	5	6	7	8	9	10	11	12	13	14	15	16
						Name of					Type of Control				
						Securities			L		(Ownership,			ll	
		NAIG				Exchange if			Relationship		Board,	If Control is		Is an SCA	
Group		NAIC Company	ID	Federal		Publicly Traded (U.S. or	Names of Parent, Subsidiaries	Domiciliary	to Reporting	Directly Controlled by	Management, Attorney-in-Fact,	Ownership Provide	Ultimate Controlling	Filing Required?	
Code	Group Name	Conpany	Number	RSSD	CIK	International)	Or Affiliates	Location	Entity	(Name of Entity/Person)	Influence, Other)		Entity(ies)/Person(s)	(Y/N)	*
Code	Gloup Name	Code	Number	ROOD	OIIC	international)	Mexcolift Servicios de	Location	Littly	Controladora Briggs de	militaerice, Other)	rercentage	Littity(les/it erson(s)	(1/14)	
00000	Sammons Enterprises, Inc. ESOT.	00000					Personnel. S. de R.L. de C.V.	MEX	NIA		Ownership	99 0	SEI ESOT	l N	
							Mexcolift Servicios de		1	,	,				
00000	Sammons Enterprises, Inc. ESOT.	00000					Personnel, S. de R.L. de C.V.	MEX	NIA	Briggs Equipment Mexico, Inc.	Ownership	1.0	SET ESOT	N	
	,						Montacargas Yale de Mexico,								
00000	Sammons Enterprises, Inc. ESOT.	00000					S.A. de Č.V	MEX	NIA	Briggs Equipment, Inc	Ownership	99.0	SEI ESOT	. N	
							Montacargas Yale de Mexico,							l	
00000	Sammons Enterprises, Inc. ESOT.	00000					S.A. de C.V.	MEX	NIA	Briggs Equipment Mexico, Inc.		1.0	SEI ESOT	N	
00000	Sammons Enterprises, Inc. ESOT.	00000					Briggs Equipment, S.A. de C.V	MEX	NIA	Briggs Equipment, Inc	Ownership	99.0	SEI ESOT	N	
00000	Sammons Enterprises, Inc. ESOT.	00000					Briggs Equipment, S.A. de C.V	MEX	NIA	Briggs Equipment Mexico, Inc Consolidated Investment	Ownership	1.0	SEI ESOT	N	
00000	Sammons Enterprises, Inc. ESOT.	00000	20-5197776				Briggs UK Holdings, Inc	DE	NIA	Services. Inc	Ownership	100.0	SEI ESOT	N N	
00000	Sammons Enterprises, Inc. ESOT.	00000	75-3223561				Briggs Equipment UK Limited	GBR	NIA	Briggs UK Holdings, Inc	Ownership	100.0	SET ESOT		
00000	Sammons Enterprises, Inc. ESOT.	00000	7.0-0220001				Hitec Lift Trucks Limited	GBR	I NIA	Briggs Equipment UK Limited	Ownership	100.0	SET ESOT	N	
00000	Sammons Enterprises Inc FSOT	00000					Balloo Hire Centre Limited		NIA	Briggs Equipment UK Limited	Ownership.	100.0	SET ESOT	N N	
00000	Sammons Enterprises, Inc. ESOT. Sammons Enterprises, Inc. ESOT.	00000					Hiremech Holdings Limited.	GBR	NIA	Briggs Equipment UK Limited	Ownership.	100.0	SET ESOT	N	
00000	Sammons Enterprises, Inc. ESOT.	00000					Hiremech Limited	GBR	NIA	Hiremech Holdings Limited	Ownership	100.0	SET ESOT.	N	
	' '						Northern Forklift (Scotland)							1 1	
00000	Sammons Enterprises, Inc. ESOT.	00000					Limited	GBR	NIA	Briggs Equipment UK Limited	Ownership	100.0	SEI ESOT	N	
							Briggs Equipment Ireland								
00000	Sammons Enterprises, Inc. ESOT.	00000					Limited.		NIA	Briggs Equipment UK Limited	Ownership	100.0	SEI ESOT	. N	
00000	0	00000					0		ALL A	Consolidated Investment	0	400.0	SEI ESOT		
00000	Sammons Enterprises, Inc. ESOT.						Sammons Infrastructure, Inc 550 Capital, Inc	DE DE	NIA NIA	Services, IncSammons Infrastructure, Inc	Ownership Ownership	100.0	SET ESOT	N	
00000	Sammons Enterprises, Inc. ESOT. Sammons Enterprises, Inc. ESOT.	00000					Sammons CAES Holdings, LLC	DE	NIA		Ownership	100.0	SEL ESOT		
00000	Sammons Enterprises, Inc. ESOT.	00000	82-2115280				DC Solutions LLC	DE	NIA	Sammons CAES Holdings, LLC	Ownership		SEI ESOT		
00000	Camilloria Errerpi (303, 1116. E001.	00000	02-2110200				Pathfinder Renewable Wind			Janimoria GALO Horuringa, ELO	0 #1101 3111 p	100.0	OL1 L001		
00000	Sammons Enterprises, Inc. ESOT.	00000	26-3181274				Energy, LLC	WY	NIA	DC Solutions LLC	Ownership	100.0	SEI ESOT	N	
							Sammons Energy Storage Holdings		1	Pathfinder Renewable Wind					
00000	Sammons Enterprises, Inc. ESOT.	00000					LLC	WY	NIA	Energy, LLC	Ownership	100.0	SET ESOT		
	·									Pathfinder Renewable Wind					
00000	Sammons Enterprises, Inc. ESOT.	00000					Laramie Wind LLC	WY	NIA	Energy, LLC	Ownership	100.0	SEI ESOT	N	
00000	0	00000					Range Energy Storage Systems	WV	ALL A	Sammons Energy Storage	0	50.0	051 5007		
00000	Sammons Enterprises, Inc. ESOT.	00000					LLU	WY	NIA	Holdings LLC Sammons Energy Storage	Ownership	50.0	SEI ESOT		
00000	Sammons Enterprises, Inc. ESOT.	00000					DS Energy Storage Systems LLC	DE	NIA	Holdings LLC	Ownership	50.0	SEI ESOT	NI NI	
00000	Janinons Enterprises, inc. Loui.	00000					Pathfinder Power Transmission		N 1 A	Thorumgs LLG	Owner Sirrp		OLI LOUI		
00000	Sammons Enterprises, Inc. ESOT.	00000					LLC	WY	NIA	Laramie Wind LLC	Ownership.	100 0	SEI ESOT	l N	
00000	Sammons Enterprises, Inc. ESOT.	00000					Whirlwind 1, LLC	WY	NIA	Laramie Wind LLC	Ownership.	100.0	SET ESOT.	l N	
00000	Sammons Enterprises, Inc. ESOT.	00000					Pathfinder-Zephyr Wind, LLC	WY	NIA	Laramie Wind LLC	Ownership.	100.0	SET ESOT	N	
	,, . =						Sammons Renewable Energy				'				
00000	Sammons Enterprises, Inc. ESOT.	00000	81-4744404				Holdings, Inc	DE	NIA	Sammons Infrastructure, Inc	Ownership	100.0	SEI ESOT	N	
1	[1	Sammons Renewable Energy	·				
00000	Sammons Enterprises, Inc. ESOT.	00000	81-2577924				SRE OpCo, Inc	DE	NIA	Holdings, Inc.	Ownership	100.0	SEI ESOT	N	
00000	Sammons Enterprises, Inc. ESOT.	00000	81-4750081				SRE Solar OpCo, Inc.	DE	NIA	SRE Opčo, Inc.	Ownership		SEI ESOT	<u>N</u>	
00000	Sammons Enterprises, Inc. ESOT.	UUUUU	81-4848700				SRE Blocker #1, Inc	DE	NIA	SRE Solar OpCo, Inc	Ownership	100.0	SEI ESOT	N	
00000	Sammons Enterprises, Inc. ESOT.	00000	82-1592062				SRE/Franklin Park Utility Solar	DE	NIA	SRE Blocker #1, Inc	Ownerchin	00.5	SEI ESOT	, , , , , , , , , , , , , , , , , , ,	
00000	oaninons Enterprises, Inc. ESUL	UUUUU	02 - 1092002				LLU	DE	N I A	JONE DIOCKET #1, INC	Ownership	J99.5	OE1 EOU1	. [

1	2	3	4	5	6	7	8	9	10	11	12	13	14	15	16
						Name of					Type of Control				
						Securities					(Ownership,				
						Exchange if			Relationship		Board,	If Control is		Is an SCA	
		NAIC		1		Publicly	Names of		to		Management,	Ownership	l <u>.</u>	Filing	
Group		Company	ID	Federal	0114	Traded (U.S. or		Domiciliary	Reporting		Attorney-in-Fact,	Provide	Ultimate Controlling	Required?	
Code	Group Name	Code	Number	RSSD	CIK	International)	Or Affiliates	Location	Entity	(Name of Entity/Person)	Influence, Other)	Percentage	Entity(ies)/Person(s)	(Y/N)	
00000	Sammons Enterprises, Inc. ESOT.	00000	82-1592268				SRE Utility Solar 1, LLC	DE	NIA	SRE/Franklin Park Utility Solar 1, LLC	O	100.0	SEI ESOT		
00000	Sammons Enterprises, Inc. ESOT.	00000	02-1092200				Heelstone Energy, LLC	DE DE	NIA	SRE Utility Solar 1, LLC	Ownership Ownership	100.0	SEL ESOT		
00000	Sammons Enterprises, Inc. ESOT.	00000					Dement Farm, LLC	NC	NIA	Heelstone Energy, LLC	Management	100.0	SET ESOT		
00000	Commons Enterprises, IIIC. ESUI	00000					Dement Solar Farm, LLC	NC	NIA	Heelstone Energy, LLC	Ownership	0.0	SEL ESOT		
00000	Sammons Enterprises, Inc. ESOT. Sammons Enterprises, Inc. ESOT.	00000					DG Solar Lessee. LLC	NC	NIA	Heelstone Energy, LLC	Ownership	0.0	SEL ESOT		
00000	Sammons Enterprises, Inc. ESOT.	00000					Raeford Farm, LLC	NC	NIA	Heelstone Energy, LLC	Ownership	100.0	SET ESOT		
00000	Sammons Enterprises, Inc. ESOT.	00000					Raeford Solar Farm, LLC	NC	NIA	Heelstone Energy, LLC	Ownership	0.00	SEL ESOT		
00000	Sammons Enterprises, Inc. ESOT.	00000					Duplin Solar II. LLC	NC	NIA	Heelstone Energy, LLC	Management	0.0	SET ESOT		
	Sammons Enterprises, Inc. ESOT.	00000					North Carolina Solar III, LLC	NC		Heelstone Energy, LLC	Management	0.0	SET ESOT	1N	
00000	Sammons Enterprises, Inc. ESOT.	00000					Heelstone Energy II, LLC	DE	NIA	SRE Utility Solar 1, LLC	Ownership	100.0	SET ESOT	N	
00000	odililions Enterprises, me. 2001.	00000					Heelstone Energy Investor I.	DL		lone ottility dorai i, Leo	0 W 110 1 3111 p		061 6001		
00000	Sammons Enterprises, Inc. ESOT.	00000					IIIC	DE	NIA	Heelstone Energy II, LLC	Ownership	9.0	SEI ESOT	l N	
00000	cammons Enterprises, me. 2001.	00000								Heelstone Energy Investor I,	о и пот оттр		021 2001	1	
00000	Sammons Enterprises, Inc. ESOT.	00000					ABV Holdings, LLC	NC	NIA	LLC.	Ownership	90.0	SEI ESOT	l N	
	Sammons Enterprises, Inc. ESOT.						ABV Lessee, LLC.	NC	NIA	Heelstone Energy II, LLC	Ownership	1 0	SET ESOT.	N	
00000	Sammons Enterprises, Inc. ESOT I	00000					Albemarle Solar Center, LLC	NC.	NIA	ABV Holdings, LLC	Ownership.	100.0	SET ESOT.	N	
00000	Sammons Enterprises, Inc. ESOT. Sammons Enterprises, Inc. ESOT.	00000					Broadway Solar Center, LLC	NC	NIA	ABV Holdings, LLC	Ownership	100.0	SET ESOT	N	
00000	Sammons Enterprises. Inc. ESOT	00000					Van Slyke Solar Center, LLC	NC		ABV Holdings, LLC	Ownership	100.0	SET ESOT	N	
00000	Sammons Enterprises, Inc. ESOT.	00000					Heelstone Energy III, LLC	DE	NIA	SRE Utility Solar 1, LLC	Ownership	100.0	SET ESOT.	N	
							Heelstone Energy Investor II,			· · · · · · · · · · · · · · · · · · ·	, , , , , , , , , , , , , , , , , , , ,				
00000	Sammons Enterprises, Inc. ESOT.	00000					LLC	DE	NIA	Heelstone Energy III, LLC	Ownership	9.0	SET ESOT	N	
	· ·									Heelstone Energy Investor II,	·				
00000	Sammons Enterprises, Inc. ESOT.	00000					SRK Holdings, LLC	NC	NIA	LLC	Ownership	90.0	SET ESOT	N	
00000	Sammons Enterprises, Inc. ESOT.	00000					SRK Lessee, LLC	NC	NIA	Heelstone Energy III, LLC	Ownership	1.0	SET ESOT	N	
00000	Sammons Enterprises, Inc. ESOT.	00000					Kenansville Solar Farm, LLC	NC	NIA	SRK Holdings, LLC	Ownership	100.0	SET ESOT		
00000	Sammons Enterprises, Inc. ESOT.	00000					Red Hill Solar Center, LLC	NC	NIA	SRK Holdings, LLC	Ownership	100.0	SEI ESOT		
00000	Sammons Enterprises, Inc. ESOT.	00000					Samarcand Solar Farm, LLC	NC	NIA	SRK Holdings, LLC	Ownership	100.0	SEI ESOT	N	
00000	Sammons Enterprises, Inc. ESOT.	00000					Heelstone Energy IV, LLC	DE	NIA	SRE Utility Solar 1, LLC	Ownership	100.0	SEI ESOT	N	
							Heelstone Energy Investor III,	5.5					051 5007	ll	
00000	Sammons Enterprises, Inc. ESOT.	00000					LLC	DE	N I A	Heelstone Energy IV, LLC	Ownership	1.0	SEI ESOT	N	
00000	0	00000					DV Day 'and Hald' and L. H.O.	NO	NII A	Heelstone Energy Investor	0	00.0	051 5007		
	Sammons Enterprises, Inc. ESOT.						PV Project Holdings I, LLC	NC	NIA	Heelstone Energy IV, LLC	Ownership	90.0	SEI ESOT		
00000	Sammons Enterprises, Inc. ESOT. Sammons Enterprises, Inc. ESOT.	00000					PV Project Lessee I, LLCBRE NC Solar 1, LLC	NC	NIA		Ownership	100.0	SET ESOT		
00000	Sammons Enterprises, Inc. ESUL	00000		····				NC	N I A	PV Project Holdings I, LLC	Ownership	100.0	DE1 E001	N	
00000	Sammons Enterprises, Inc. ESOT.	00000					Shelby Randolph Road Solar I,	NC	NIA	PV Project Holdings I, LLC	Ownership	100.0	SEI ESOT	N.	
00000	Sammons Enterprises, Inc. ESOT.	00000					Lafayette Solar I, LLC	NC	NIA	PV Project Holdings I, LLC PV Project Holdings I, LLC	Ownership	100.0	SET ESOT		
00000	Sammons Enterprises, Inc. ESUL	00000					Rockingham Solar, LLC	NC	NIA	PV Project Holdings I, LLC	Ownership	100.0	SEL ESOT		
00000	Sammons Enterprises, Inc. ESOT. Sammons Enterprises, Inc. ESOT.	00000					SID Solar 1, LLC	NC NC		PV Project Holdings 1, LLC	Ownership	100.0	SEI ESOT		
00000	Sammons Enterprises, Inc. ESOT.	00000		[York Road Solar I, LLC	NC	NIA	PV Project Holdings 1, LLC	Ownership	100.0	SEI ESOT	N	
00000	Sammons Enterprises, Inc. ESOT.	00000					Heelstone Energy V, LLC	DE	NIA	SRE Utility Solar 1, LLC	Ownership		ISET ESOT		
00000	ounnois Enterprises, Inc. Loui.	00000		[Heelstone Energy Investor IV.	الا	·······	Jone Ottility Goldi I, ELG	οπιιοι σιτιμ	100.0	OLI LOVI		
00000	Sammons Enterprises, Inc. ESOT.	00000					ILLC	DE	NIA	Heelstone Energy V, LLC	Ownership	1 0	SEI ESOT	N	
00000	CaOld Enterprised, 1110. E001.									Heelstone Energy Investor IV,			021 2001		
00000	Sammons Enterprises, Inc. ESOT.	00000					PV Project Holdings II, LLC	NC	NIA	LLC.	Ownership	90 0	SEI ESOT	N	
	Sammons Enterprises, Inc. ESOT.						PV Project Lessee II, LLC	NC		Heelstone Energy V, LLC.	Ownership	1.0	SET ESOT.	N	
00000	Sammons Enterprises, Inc. ESOT.	00000					Aspen Solar. LLC.	NC		PV Project Holdings II, LLC	Ownership		SET ESOT	N N	
				1			1 -1		1	1 - 1		1	1	1	

													_		
1	2	3	4	5	6	7	8	9	10	11	12	13	14	15	16
						Name of Securities					Type of Control (Ownership,				
						Exchange if			Relationship		Board.	If Control is		Is an SCA	
		NAIC				Publicly	Names of		to		Management,	Ownership		Filing	
Group		Company	ID	Federal		Traded (U.S. or	Parent. Subsidiaries	Domiciliary		Directly Controlled by	Attorney-in-Fact,	Provide	Ultimate Controlling	Required?	
Code	Group Name	Code	Number	RSSD	CIK	International)	Or Affiliates	Location	Entity	(Name of Entity/Person)		Percentage	Entity(ies)/Person(s)	(Y/N)	*
00000	Sammons Enterprises Inc FSOT	00000				,	Balsam Solar, LLC	NC	NIA	PV Project Holdings II, LLC	Ownership	100 0	ISEL ESOT	N	
00000	Sammons Enterprises, Inc. ESOT	00000					Cedar Solar, LLC	NC	NIA	PV Project Holdings II, LLC	Ownership	100 0	SEL ESOT	N	
00000	Sammons Enterprises, Inc. ESOT. Sammons Enterprises, Inc. ESOT.	00000					Elm Solar, LLC	NC	NIA	PV Project Holdings II, LLC	Ownership	100.0	SEI ESOTSEI ESOT	N	
00000	Sammons Enterprises, Inc. ESOT	00000					Sweetgum Solar, LLC	NC	N I A	PV Project Holdings II, LLC	Ownership	100.0	SET ESOT	N	
00000	Sammons Enterprises, Inc. ESOT.	00000					Heelstone Energy VI, LLC	DE	NIA	SRE Utility Solar 1, LLC	Ownership	100.0	SEI ESOT	N	
							Heelstone Energy Investor V,								
00000	Sammons Enterprises, Inc. ESOT.	00000					LLC	DE	NIA	Heelstone Energy VI, LLC	Ownership	1.0	SEI ESOT	N	
	5									Heelstone Energy Investor V,			051 5007		
00000	Sammons Enterprises, Inc. ESOT.	00000					PV Project Holdings III, LLC	NC	NIA	LLU	Ownership	90.0	SEI ESOT	N	
00000	Sammons Enterprises, Inc. ESOT	00000					PV Project Lessee III, LLC	NC	NIA	Heelstone Energy VI, LLC	Ownership	1.00	SET ESOT	N	
00000	Sammons Enterprises, Inc. ESOT.	00000					Morgan Farm, LLC	NC	NIA		Ownership	100.0	SEI ESOTSEI ESOT	N	
00000	Sammons Enterprises, Inc. ESOT. Sammons Enterprises, Inc. ESOT. Sammons Enterprises, Inc. ESOT.	00000					Laurinburg Solar, LLC Nashville Farms, LLC	NCNC	NIA NIA	PV Project Holdings III, LLC PV Project Holdings III, LLC	Ownership	100.0	SET ESOT	N	
00000	Sammone Enterprises, INC. ESUL	00000					ESA Newton Grove 1 NC, LLC	NC	NIA	PV Project Holdings III, LLC	Ownership	100.0	SET ESOT		
00000	Sammons Enterprises, Inc. ESOT.	00000					ESA Selma NC 1, LLC	NC	NIA	PV Project Holdings III, LLC	Ownership	100.0	SET ESOT	NI	
00000	Sammons Enterprises, Inc. ESOT. Sammons Enterprises, Inc. ESOT.	00000					ESA Smithfield 1 NC, LLC	NC	NIA	PV Project Holdings III, LLC	Ownership	100.0	SEI ESOT	NI	
00000	Sammons Enterprises, Inc. ESOT.	00000					Heestone Energy VII, LLC	DE	NIA	SRE Utility Solar 1, LLC	Ownership	100.0	SET ESOT	N.	
00000	Commons Enterprises, The Econ	00000					Heelstone Energy Investor VI,			ONE OTTITY GOTAL 1, EEG	о и пот оптр		001 0001	,,,	
00000	Sammons Enterprises, Inc. ESOT.	00000					III C	DE	NIA	Heelstone Energy VII, LLC	Ownership	1 0	SEI ESOT	N	
00000	Commone Enterprises, The Essi	00000								Heelstone Energy Investor VI,	о и пот оптр				
00000	Sammons Enterprises, Inc. ESOT.	00000					PV Project Holdings IV, LLC	NC	NIA	LLC.	Ownership	90.0	SET ESOT	l N	
00000	Sammons Enterprises, Inc. ESOT.	00000					PV Project Lessee IV. LLC	NC	NIA	Heelstone Energy VII, LLC	Ownership	10	ISEL ESOT	N	
00000	Sammons Enterprises, Inc. ESOT.	00000					Durham Solar, LLC	NC	NIA	PV Project Holdings IV. LLC	Ownership	100.0	SET ESOT	N	
00000	Sammons Enterprises, Inc. ESOT.	00000					Innovative Solar 23, LLC	NC	NIA		Ownership	100.0	SET ESOT.	N	
							Red Toad 1425 A Powatan Road,								
00000	Sammons Enterprises, Inc. ESOT.	00000					LLC	NC	NIA	PV Project Holdings IV, LLC	Ownership	100.0	SEI ESOT	N	
00000	Sammons Enterprises, Inc. ESOT.	00000					ZV Solar 3, LLC	NC	NIA		Ownership	100.0	SET ESOT	N	
00000	Sammons Enterprises, Inc. ESOT.	00000					Heelstone Energy VIII, LLC	DE	NIA	SRE Utility Solar 1, LLC	Ownership	100.0	SEI ESOT	N	
00000		00000					Heelstone Energy Investor VII,	55					051 5007		
00000	Sammons Enterprises, Inc. ESOT.	00000					LLC	DE	NIA	Heelstone Energy VIII, LLC	Ownership	1.0	SEI ESOT	N	
00000	Commono Entorny:	00000					DV Droject Holdings V 110	NO	NI A	Heelstone Energy Investor	Ownorch:-	400.0	CEL FOOT	A.1	
00000	Sammons Enterprises, Inc. ESOT. Sammons Enterprises, Inc. ESOT.	00000					PV Project Holdings V, LLC	NCNC	NIA	VII, LLCPV Project Holdings V, LLC	Ownership Ownership	100.0	SEI ESOT	N	
	Sammons Enterprises, Inc. ESUI	00000					Cornwall Solar Center, LLC	NC NC	NIA	IPV Project Holdings V, LLC		100.0	SET ESOT	N	
00000	Sammons Enterprises, Inc. ESOT.						Crestwood Solar Center, LLC Harrell's Hill Solar Center,	JNC	NIA	PV Project Holdings V, LLC	Ownership	100.0	JOL I EOU I		
00000	Sammons Enterprises, Inc. ESOT.	00000					LLC	NC	NIA	PV Project Holdings V, LLC	Ownership	100.0	SEI ESOT	N	
00000	Sammons Enterprises, Inc. ESOT.	00000					Highland Solar Center, LLC	NC	NIA	PV Project Holdings V, LLC	Ownership	100.0	SET ESOT	I	
00000	Sammons Enterprises, Inc. ESOT.	00000					Littlefield Solar Center, LLC	NC	NIA	PV Project Holdings V, LLC	Ownership	100.0	SET ESOT	N NI	
00000	Sammons Enterprises, Inc. ESOT.	100000					PV Project Lessee V-2015, LLC	DE	NIA		Management	0.0	SET ESOT	NI	
00000	Sammons Enterprises, Inc. ESOT.	00000					Heelstone Land Holdings, LLC	DE	NIA	SRE Utility Solar 1, LLC	Ownership.	100 0	SET ESOT	N.	
00000	Sammons Enterprises, Inc. ESOT.	00000	31-4678378				SRE Focalpoint Holdings, Inc	DE	NIA	SRE Solar OpCo, Inc	Ownership	100.0	SET ESOT	N	
	Commono Enterprison, 1110. E001.		. 1010010				SRE/Franklin Park Focalpoint.				σ				
00000	Sammons Enterprises, Inc. ESOT.	100000	31-4749765				LLC	JDE.	NIA	SRE Focalpoint Holdings, Inc.,	Ownership	99.5	SEI ESOT	N	
										SRE/Franklin Park Focalpoint.	2. 2 F				
00000	Sammons Enterprises, Inc. ESOT.	00000	31-4738175				SRE Focalpoint Member, LLC	DE	NIA	LLC	Ownership	100.0	SET ESOT	N	
	' '						·			Sammons Renewable Energy	,			"	
00000	Sammons Enterprises, Inc. ESOT.	000008	31-4721371				SRE DevCo, Inc.	DE	NIA	Holdings, Inc.	Ownership	100.0	SEI ESOT	N	
00000	Sammons Enterprises, Inc. ESOT.						SRE Hydro DevCo, Inc	DE	NIA	SRE DevCo, Inc	Ownership	100.0	SET ESOT	N	

1	2	3	4	5	6	7	8	9	10	11	12	13	14	15	16
						Name of					Type of Control				
						Securities					(Ownership,				
		NAIG				Exchange if	N. C		Relationship		Board,	If Control is		Is an SCA	
0		NAIC	ID	F		Publicly	Names of Parent. Subsidiaries	Domiciliary	to Reporting	Discording Company to all his	Management,	Ownership Provide	Ultimate Controlling	Filing Required?	
Group Code	Group Name	Company Code	Number	Federal RSSD	CIK	Traded (U.S. or International)	Or Affiliates	Location	Entity	Directly Controlled by (Name of Entity/Person)	Attorney-in-Fact,		Entity(ies)/Person(s)		*
Code	Group Name	Code	Number	KOOD	CIK	international)	SRE/Franklin Park Hydro Canada-	Location	Ellily	(Name of Entity/Ferson)	inilidence, Other)	reiceillage	Enuty(les)/Ferson(s)	(1/N)	
00000	Sammons Enterprises, Inc. ESOT.	00000	81-4898487				11. LLC	DE	NIA	SRE Hydro DevCo, Inc	Ownership	99.5	SEI ESOT.	N	
00000	Commons Enterprises, me. 2001.	00000	01 4000407	-			Sammons Renewable Energy Canada			SRE/Franklin Park Hydro	ожногонтр		021 2001		
00000	Sammons Enterprises, Inc. ESOT.	00000					Holdings Inc.		NIA	Canada-1, LLC	Ownership	100 0	SEI ESOT	l N	
00000	Cammono 211(0) p. 1000 ; 1110 1 200 1								1	Sammons Renewable Energy	о шпот оттр		021 2001		
00000	Sammons Enterprises, Inc. ESOT.	00000					SRE Hydro Canada Corp		NIA	Canada Holdings Inc	Ownership	100.0	SET ESOT	N	
	, , ,						SRE Hydro Canada General								
00000	Sammons Enterprises, Inc. ESOT.	00000					Services Ltd.		NIA	SRE Hydro Canada Corp	Ownership	100.0	SET ESOT	N	
00000	Sammons Enterprises, Inc. ESOT	00000					Clemina Hydro Power LP			SRE Hydro Canada Corp	Ownership	99.0	SET ESOT	N	
00000	Sammons Enterprises, Inc. ESOT. Sammons Enterprises, Inc. ESOT. Sammons Enterprises, Inc. ESOT.	00000					Clemina Hydro Power GP Ltd		NIA	SRE Hydro Canada Corp	Ownership	100.0	SET ESOTSET ESOT	N	
00000	Sammons Enterprises, Inc. ESOT.	00000					Clemina Hydro Power LP			Clemina Hydro Power GP Ltd	Ownership	0.0	SE1 ES0T	N	
00000	Sammons Enterprises, Inc. ESOT.	00000					Serpentine Hydro Power LP		NIA	SRE Hydro Canada Corp	Ownership	99.0	SEI ESOT	N	
00000	Sammons Enterprises, Inc. ESOT.	00000					Serpentine Hýdro Power GP Ltd		NIA	SRE Hydro Canada Corp Serpentine Hydro Power GP	Ownership	100.0	SEI ESOT	N	
										Serpentine Hydro Power GP			051 5007		
00000	Sammons Enterprises, Inc. ESOT.	00000					Serpentine Hydro Power LP		NIA	Ltd.	Ownership	0.0	SEI ESOT	N	
00000	Sammons Enterprises, Inc. ESOT.	00000					Columbia Mountains Power LP.		NIA	SRE Hydro Canada Corp	Ownership	99.0	SEI ESOT	N	
00000	Commons Enteresises Inc. ECOT	00000					Columbia Mountains Power GP		NII A	CDE Illudge Conside Cons	O	100 0	SEI ESOT	N.	
00000	Sammons Enterprises, Inc. ESOT.	00000					Ltd		NIA	SRE Hydro Canada Corp Columbia Mountains Power GP	Ownership	100.0	SET ESUI	JN	
00000	Sammons Enterprises, Inc. ESOT.	00000					Columbia Mountains Power LP		NIA	Ltd	Ownership	0.0	CEL ECOT	N.	
00000	Sammons Enterprises, Inc. ESUI.	00000					English Hydro Power GP Ltd		NIA	SRE Hydro Canada Corp	Ownership	100.0	ISEL ESOL	NIN	
00000	Sammons Enterprises, Inc. ESOT. Sammons Enterprises, Inc. ESOT.	00000		1			English Hydro Power LP		NIA	English Hydro Power GP Ltd	Ownership	0.0	SEI ESOTSEI ESOTSEI ESOTSEI ESOTSEI ESOT	N.	
00000	Sammons Enterprises Inc ESOT	00000					English Hydro Power LP		NIA	Columbia Mountains Power LP	Ownership	99 0	SET ESOT	N N	
00000	Sammons Enterprises Inc. ESOT	00000					Fosthall Creek Power LP		NIA	SRE Hydro Canada Corp	Ownership	99 0	SEL ESOT	N	
00000	Sammons Enterprises, Inc. ESOT. Sammons Enterprises, Inc. ESOT. Sammons Enterprises, Inc. ESOT.	00000					SRE Wind OpCo Inc.	DE	NIA	SRE OpCo, Inc.	Ownership.	100.0	SEI ESOTSEI ESOT	N	
00000	ISammons Enterprises Inc. FSOTI	100000 I E	81-4849495	1			SRE Blocker #2, Inc	DE	NIA	SRE Wind OpCo, Inc	Ownership.	100 0	ISEL ESOT	N	
00000	Sammons Enterprises, Inc. ESOT.	00000					SRE/Franklin Park Midway LLC	DE	NIA	SRE Blocker #2, Inc	Ownership.	100.0	SEL ESOT	N	
00000	Sammons Enterprises, Inc. ESOT. Sammons Enterprises, Inc. ESOT.	00000					SRE/Franklin Park Midway #2 LLC	DE	NIA	SRE Blocker #2. Inc	Ownership	100.0	SET ESOT	N	
	1						SRE Midway Member LLC (Class A			SRE/Franklin Park Midway #2	· ·				
00000	Sammons Enterprises, Inc. ESOT.	00000					shares)	DE	NIA	LLC	Ownership	100.0	SET ESOT	N	
00000	Sammons Enterprises, Inc. ESOT.	00000					SRE Midway HoldCo LLC	DE	NIA	SRE/Franklin Park Midway LLC	Ownership	100.0	SEI ESOT	N	
							SRE Midway Member LLC (Class B	==	l				051 5007		
00000	Sammons Enterprises, Inc. ESOT.	00000					shares)	DE	NIA	SRE Midway HoldCo LLC.	Ownership	100.0	SEI ESOT	N	
00000	Sammons Enterprises, Inc. ESOT.	00000	04 4050000				Midway Wind, LLC	DE	NIA	SRE Midway Member LLC	Ownership	100.0	SET ESOT	N	
00000	Sammons Enterprises, Inc. ESOT.	00000 8	81-4858288	-			SRE Blocker #3, Inc	DE	NIA	SRE Wind OpCo, Inc	Ownership	1	SEI ESOT	N	
00000	Sammons Enterprises, Inc. ESOT.	00000	83-2182362				SRE/Franklin Park Rio Bravo,	DE	N I A	SRE Blocker #3, Inc	Ownership	100.0	SEI ESOT	NI NI	
00000	Sammons Enterprises, Inc. ESUI.	00000	03-2102302				LLU	D⊑	N I A	ISRE/Franklin Park Rio Bravo.	ownership	100.0	SET ESUT	JN	
00000	Sammons Enterprises, Inc. ESOT	00000					Rio Bravo Wind Renewables. LLC	DE	NIA	LLC	Ownership	100.0	SEI ESOT	N	
00000	Journal Litter pri 1969, 1116. LOUI.			1			This blave will hellewables, LLC	الا		Rio Bravo Wind Renewables.	οπιιστοιτιμ	100.0	OL1 L001	[JN]	
00000	Sammons Enterprises, Inc. ESOT.	00000	37 - 1895548				Rio Bravo Wind Capital, LLC	DE	NIA	LLC	Ownership	100.0	SEL ESOT	N	
00000	Sammons Enterprises, Inc. ESOT.	00000	0. 10000-0				Rio Bravo Wind Holdings, LLC	DE	NIA	Rio Bravo Wind Capital, LLC	Ownership	100.0	SEI ESOT	N	
00000	Sammons Enterprises, Inc. ESOT.	00000	47 - 4551073				Rio Bravo Windpower, LLC	DE	NIA	Rio Bravo Wind Holdings, LLC	Ownership	100.0	SET ESOT	N	
									1	Sammons Renewable Energy	× * · · · F				
00000	Sammons Enterprises, Inc. ESOT.	00000	81-4858370				SRE Blocker #4, Inc	DE	NIA	Holdings, Inc.	Ownership	100.0	SET ESOT	N	
	· · · ·			1					1	Sammons Renewable Energy	i '				
00000	Sammons Enterprises, Inc. ESOT.	000008	81-4877990				SRE Blocker #5, Inc	DE	NIA	Holdings, Inc.	Ownership	100.0	SET ESOT	N	

1	2	3	4	5	6	7 Name of Securities	8	9	10	11	12 Type of Control (Ownership.	13	14	15	16
						Exchange if			Relationship		Board.	If Control is		Is an SCA	
		NAIC				Publicly	Names of		to		Management,	Ownership		Filing	
Group		Company	ID	Federal		Traded (U.S. or	Parent. Subsidiaries	Domiciliary		Directly Controlled by	Attorney-in-Fact,	Provide	Ultimate Controlling		
Code	Group Name	Code	Number	RSSD	CIK	International)	Or Affiliates	Location	Entity	(Name of Entity/Person)	Influence, Other)		Entity(ies)/Person(s)		*
						,			,	Sammons Renewable Energy	, - ,	Ŭ	, , , , , , , , , , , , , , , , , , ,		
00000	Sammons Enterprises, Inc. ESOT.	00000	81-4878045				SRE Blocker #6, Inc.	DE	NIA	Holdings, Inc.	Ownership	100.0	SET ESOT	N	
	·									Sammons Renewable Energy					
00000	Sammons Enterprises, Inc. ESOT.	00000	82-3869035				SRE Blocker #7, Inc	DE	NIA	Holdings, Inc.	Ownership	100.0	SET ESOT	. N	
										Sammons Renewable Energy					
00000	Sammons Enterprises, Inc. ESOT.	00000	82-3877769				SRE Blocker #8, Inc	DE	NIA	Holdings, Inc.	Ownership	100.0	SEI ESOT	. N	
00000	Sammons Enterprises, Inc. ESOT.	00000	81-1190748				PR Holdings Inc.	DE WY	NIA	Sammons Infrastructure, Inc	Ownership	100.0	SET ESOT	. N	
00000	Sammons Enterprises, Inc. ESOT.	00000	46 - 3173187	-			Pathfinder Ranches, LLC Sweetwater River Conservancy.	WY	NIA	PR Holdings Inc.	Ownership	100.0	SEI ESOT	. N	
00000	Sammons Enterprises, Inc. ESOT.	00000	46-3173187				lic	l wy	NIA	Pathfinder Ranches, LLC.	Ownership	100.0	SEI ESOT	N	
00000	Joannillons Litterprises, Inc. Loui.	00000	40-31/310/	-			Sweetwater River Conservancy		NTA	ratiii iiidei italiciles, ELG	Owner sirrp	100.0	OLI LOUI	- ·····JN	
							Greater Sage-Grouse Habitat			Sweetwater River Conservancy.					
00000	Sammons Enterprises, Inc. ESOT.	00000	47 - 1868169				Bank, LLC	WY	NIA	III C	Ownership	100 0	SEI ESOT	l N	
		00000					Sweetwater River Conservancy			Sweetwater River Conservancy.					
00000	Sammons Enterprises, Inc. ESOT.	00000	47 - 1894969				Bald and Golden Eagle Bank, LLC.	WY	NIA	LLC.	Ownership	100.0	SET ESOT	N	
	' '	İ					Sweetwater River Conservancy			Sweetwater River Conservancy,					
00000	Sammons Enterprises, Inc. ESOT.	00000	47 - 1832295				Stream and Riparian Bank, LĹC	WY	NIA	LLC	Ownership	100.0	SET ESOT	N	
										Pathfinder Land and Ranch					
00000	Sammons Enterprises, Inc. ESOT.	00000					Pathfinder Bison Bend, LLC	WY	NIA	Management, LLC	Ownership	100.0	SEI ESOT	. N	
00000	Commons Fatanasiana Inc. FCOT	00000					Pathfinder Buzzard Bird Ranch,	l wy	NII A	Pathfinder Land and Ranch	O	100.0	SEI ESOT	N.	
00000	Sammons Enterprises, Inc. ESOT.	00000					Pathfinder Cardwell Access	WY	NIA	Management, LLC Pathfinder Land and Ranch	Ownership	100.0	SET ESUI		
00000	Sammons Enterprises, Inc. ESOT.	00000					Ranch. LLC	WY	NIA	Management, LLC	Ownership	100.0	SEI ESOT	N	
00000	Joannions Enterprises, me. 2001.	00000					Narion, ELO			Pathfinder Land and Ranch	. O #1101 3111 p	1100.0	061 6001		
00000	Sammons Enterprises, Inc. ESOT.	00000					Pathfinder Cardwell Ranch, LLC	WY	NIA	Management, LLC.	Ownership	100.0	SEI ESOT	N	
]						1		1	Pathfinder Land and Ranch					
00000	.Sammons Enterprises, Inc. ESOT.	00000					Pathfinder Dumbell Ranch, LLC	WY	NIA	Management, LLC	Ownership	100.0	SET ES0T	N	
	·						Pathfinder Miracle Mile Ranch,			Pathfinder Land and Ranch					
00000	.Sammons Enterprises, Inc. ESOT.	00000					LLC.	WY	NIA	Management, LLC	Ownership	100.0	SEI ESOT	. N	
							Pathfinder Pathfinder Ranch,	110.6		Pathfinder Land and Ranch			051 5007		
00000	Sammons Enterprises, Inc. ESOT.	00000					LLC	WY	NIA	Management, LLC Pathfinder Land and Ranch	Ownership	100.0	SEI ESOT	N	
00000	Sammons Enterprises, Inc. ESOT	00000					Pathfinder Perkins Ranch, LLC	WY WY	NIA	Management, LLC	Ownership.	100.0	SEI ESOT	N N	
00000	. Joannions Litterprises, 1110. ESUI.	00000					Traciii iilugi reikiiis nailuii, LLU	······	N I A	Pathfinder Land and Ranch	Owner 2111h	100.0	OLI LOUI	- JN	
00000	.Sammons Enterprises, Inc. ESOT.	00000					Pathfinder Sand Creek. LLC	WY	NIA	Management, LLC	Ownership	100.0	SEI ESOT	N	
							Pathfinder Stewart Creek Ranch,		1	Pathfinder Land and Ranch					
00000	Sammons Enterprises, Inc. ESOT.	00000					LLC	WY	NIA	Management, LLC	Ownership	100.0	SEI ESOT	N	
	' '									Pathfinder Land and Ranch					
00000	Sammons Enterprises, Inc. ESOT.	00000					Pathfinder Sun Ranch, LLC	WY	NIA	Management, LLC	Ownership	100.0	SET ESOT	N	
1									1	Pathfinder Land and Ranch	l				
00000	Sammons Enterprises, Inc. ESOT.	00000		.			Pathfinder Two Iron Ranch, LLC	WY	NIA	Management, LLC	Ownership	100.0	SEI ESOT	. N	
00000		00000	00 0070000				Pathfinder Land and Ranch	WOY	l			100 0	051 5007]	
00000	Sammons Enterprises, Inc. ESOT.	00000	90-0879029	-			Management, LLC	WY	NIA	Pathfinder Ranches, LLC	Ownership	1	SEI ESOT	. N	
00000	Sammons Enterprises, Inc. ESOT.	00000					Beulah Belle Grazing Association, LLC	l wy	NIA	Pathfinder Dumbell Ranch, LLC	Ownership	100.0	SEI ESOT	N.	
00000	Joannions Enterprises, Inc. ESUL	00000					Two Crosses Grazing		N I A	Pathfinder Buzzard Bird	. ownership	1	OLI EOUI	. N	
00000	Sammons Enterprises, Inc. ESOT	00000					Association. LLC	WY	NIA	Ranch. LLC	Ownership	25 0	SEI ESOT	N	
_ 00000	400 LITTOTPI 1000, 1110. LOUI.	00000					41100001011011, EEO	4	······	[TOTTOTT, ELO	[~ "1101 0111 p	∠∪.U	IOF : FOO :	-[· · · · · · · · · · · · · · · · · · ·	

	1				,	•						ı			
1	2	3	4	5	6	7	8	9	10	11	12	13	14	15	16
						Name of Securities					Type of Control (Ownership,				
						Exchange if			Relationship		Board.	If Control is		Is an SCA	
		NAIC				Publicly	Names of		to		Management,	Ownership		Filing	
Group		Company	ID	Federal		Traded (U.S. or	Parent. Subsidiaries	Domiciliary		Directly Controlled by	Attorney-in-Fact,	Provide	Ultimate Controlling		
Code	Group Name	Code	Number	RSSD	CIK	International)	Or Affiliates	Location	Entity	(Name of Entity/Person)			Entity(ies)/Person(s)		*
						,	Two Crosses Grazing			Pathfinder Pathfinder Ranch,	,	Ŭ	1 '	1 ' '	
00000	Sammons Enterprises, Inc. ESOT.	00000					Association, LLC	WY	NIA	LLC	Ownership	25.0	SEI ESOT	N	
	·						Two Crosses Grazing			Pathfinder Miracle Mile					
00000	Sammons Enterprises, Inc. ESOT.	00000					Association, LLC	WY	NIA	Ranch, LLC	Ownership	25.0	SEI ESOT	. N	
							Two Crosses Grazing							l	
00000	Sammons Enterprises, Inc. ESOT.	00000					Association, LLC	WY	NIA	Pathfinder Sand Creek, LLC	Ownership	25.0	SEI ESOT	. N	
00000	0	00000					Wooden Rifle Grazing	WY	NII A	Pathfinder Cardwell Ranch,	O	00.0	SEI ESOT	l M	
00000	Sammons Enterprises, Inc. ESOT.	00000		1			Association, LLCWooden Rifle Grazing	WY	NIA	LLC.	Ownership	20.0	SET ESUI	- N	
00000	Sammons Enterprises, Inc. ESOT.	00000					Association, LLC	WY	NIA	Pathfinder Bison Bend, LLC	Ownership.	20.0	SEI ESOT	l N	
00000	Janinons Litterprises, inc. Loui.	00000					Wooden Rifle Grazing		N I A	ratiii iildei bisoii beild, LLo	Owner Sirrp	20.0	JOLI LOUI	- JV	
00000	Sammons Enterprises, Inc. ESOT.	00000					Association, LLC	WY	NIA	Pathfinder Perkins Ranch, LLC.	Ownershin	20.0	SEI ESOT	l N	
00000	Joannions Enterprises, me. 2001.	00000		1			Wooden Rifle Grazing	1		Pathfinder Cardwell Access.	0 WII G 1 3 1 1 1 P	20.0	001 001		
00000	Sammons Enterprises, Inc. ESOT.	00000					Association, LLC	WY	NIA	LLC.	Ownership.	20.0	SET ESOT.	l N	
	1						Wooden Rifle Grazing			Pathfinder Two Iron Ranch,					
00000	Sammons Enterprises, Inc. ESOT.	00000					Association, LLC	WY	NIA	LLC	Ownership	20.0	SET ESOT	N	
							Stewart Creek Grazing				·			l i	
00000	Sammons Enterprises, Inc. ESOT.	00000					Association, LLC	WY	NIA	Pathfinder Sun Ranch, LLC	Ownership	50.0	SET ESOT	N	
							Stewart Creek Grazing			Pathfinder Stewart Creek					
00000	Sammons Enterprises, Inc. ESOT.	00000					Association, LLC	WY	NIA	Ranch, LLC	Ownership	50.0	SEI ESOT	. N	
00000		00000	45 0000000				5	DE		Consolidated Investment	0 1:	400.0	051 5007		
00000	Sammons Enterprises, Inc. ESOT. Sammons Enterprises, Inc. ESOT.	0000002	45-2838232				Sammons Equity Alliance, Inc	DE	NIA	Services, Inc	Ownership	100.0	SEI ESOTSEI ESOT	. N	
00000	Sammons Enterprises, Inc. ESUL.	00000	75-2178848 46-2093595				Compatriot Capital, Inc	DEDE.		Sammons Équity Alliance, Inc Compatriot Capital, Inc		100.0	SEL ESOT	- N	
00000	Sammons Enterprises, Inc. ESOT.	000002	40 <i>-</i> 2093393 30 <i>-</i> 0299888				ASG Mortgage Investors, LLC)DE	NIA NIA	Compatriot Capital, Inc	Ownership Ownership.	35.3	SET ESOT	N	
00000	Sammons Enterprises, Inc. ESOT.	00000	30 - 0299000				DBI/ASG Advisors. LP	DE		ASG Mortgage Investors, LLC		1/ 0	SET ESOT	N N	
00000	Joannions Enterprises, Inc. Eson.	00000	0233302				DBI/ASG Mortgage Acquisition		N I //	Not mortgage Trivestors, LLC	Owner 3111 p	14.0	JOL 1 LOUI	N	
00000	Sammons Enterprises, Inc. ESOT.	100000 la	80-0299393				Fund I. LP	DE	NIA	Compatriot Capital, Inc	Ownership	55 4	SEL ESOT	l N	
00000	ISammons Enterprises, Inc. ESOT.	00000	47 - 2566 125				CCI Historic, Inc.	DE	NIA	Compatriot Capital, Inc.	Ownership.	100.0	SEI ESOTSEI ESOT	NN	
00000	Sammons Enterprises, Inc. ESOT.	000008	31-2775585				Village Green Consolidated LLC	DE	NIA	CCI Historic, Inc.	Ownership	100.0	SEI ESOT	N	
	·									Village Green Consolidated	'			i i	
00000	Sammons Enterprises, Inc. ESOT.	000008	83-4414103				Albion Residential LLC	DE	NIA	LLC	Ownership	100.0	SEI ESOT	. N	
00000	Sammons Enterprises, Inc. ESOT.	000008	83-4444468				Albion Construction LLC	DE	NIA	Albion Residential LLC	Ownership	100.0	SEI ESOT	N	
00000	Sammons Enterprises, Inc. ESOT.	00000	31-2775585				Albion Columbus 1, LLC	DE	NIA	Albion Residential LLC	Ownership	100.0	SEI ESOT	. N	
00000	0	00000	00 4054000				Albion Columbus Investors 1,	DE	NII A	Alleia Oalambaa 4 110	Owner and the	00.0	051 5007		
00000	Sammons Enterprises, Inc. ESOT.	00000	36 - 4854802				LLC	DE	NIA	Albion Columbus 1, LLC	Ownership	20.0	SEI ESOT	- N	
00000	Sammons Enterprises, Inc. ESOT.	00000	35-2580846				Albion WM 1. LLC	DE	NIA	Albion Columbus Investors 1,	Ownership.	100.0	SEI ESOT	N.	
00000	Joannions Enterprises, Inc. ESUL	00000	JJ-2J0U04U				Albion at Evanston Investors I.	⊐ע	N I A	LLV	ownersinp	100.0	JULI EUUI	-	
00000	Sammons Enterprises, Inc. ESOT.	00000					III C.	DF	NIA	Albion Residential LLC	Ownership	100 0	SEI ESOT.	N	
00000				1				J	N 17	Albion at Evanston Investors	οπιοι σιτιρ	100.0	021 2001		
00000	Sammons Enterprises, Inc. ESOT.	00000					Albion at Evanston, LLC	DE	NIA	1. LLC	Ownership	100 0	SEI ESOT	N	
00000	Sammons Enterprises, Inc. ESOT.	00000					Albion at Oak Park Member, LLC	DE	NIA	Albion Residential LLC	Ownership	100.0	SET ESOT	N N	
]						Albion at Oak Park Investors I,			Albion at Oak Park Member,	2. 4 F				
00000	Sammons Enterprises, Inc. ESOT.	000008	82-5240902				LLC	DE	NIA	LLC	Ownership	35.0	SEI ESOT	. N	
	· ·									Albion at Oak Park Investors	· ·				
00000	Sammons Enterprises, Inc. ESOT.						Albion at Oak Park, LLC	DE	NIA	I , LLC	Ownership	100.0	SET ESOT	. N	
00000	Sammons Enterprises, Inc. ESOT.	00000					Albion DeVille Member LLC	DE	NIA	Albion Residential LLC	Ownership	100.0	SET ESOT	. N	

1	2	3	4	5	6	7	8	9	10	11	12	13	14	15	16
						Name of					Type of Control				
						Securities					(Ownership,				
						Exchange if			Relationship		Board,	If Control is		Is an SCA	
		NAIC				Publicly	Names of		to		Management,	Ownership		Filing	
Group		Company	ID	Federal		Traded (U.S. or	Parent, Subsidiaries	Domiciliary	Reporting	Directly Controlled by	Attorney-in-Fact,	Provide	Ultimate Controlling	Required?	
Code	Group Name	Code	Number	RSSD	CIK	International)	Or Affiliates	Location	Entity	(Name of Entity/Person)	Influence, Other)	Percentage	Entity(ies)/Person(s)	(Y/N)	*
00000	Sammons Enterprises, Inc. ESOT.	00000	82-4664891				Albion at Beachwood LLC	DE	NIA	Albion DeVille Member LLC	Ownership	50.0	SEI ESOT	N	
00000	Sammons Enterprises, Inc. ESOT.	00000	82-4683762				Beachwood Apartments LLC	DE	NIA	Albion at Beachwood LLC	Ownership	100.0	SET ESOT	N	
00000	Sammons Enterprises, Inc. ESOT.	00000					Albion at Parklane GP, LLC	DE	NIA	Albion Residential LLC	Ownership	100.0	SET ESOT.	N	
	·						Albion at Parklane Limited								
00000	Sammons Enterprises, Inc. ESOT.	00000	83-4423717				Partner, LLC	DE	NIA	Albion Residential LLC	Ownership	100.0	SEI ESOT		
	,									Albion at Parklane Limited				i i	
00000	Sammons Enterprises, Inc. ESOT.	00000	25 - 1425737				Pent House Associates	DE	NIA	Partner, LLC	Ownership	100.0	SEI ESOT	lN	
00000	Sammons Enterprises, Inc. ESOT.	00000					Albion at Highland Park, LLC	DE	NIA	Albion Residential LLC	Ownership	100.0	SEI ESOT	N	
00000	Sammons Enterprises, Inc. ESOT	00000	84-2514861				AJ Highland Park Investors, LLC.	DE	NIA	Albion at Highland Park, LLC	Ownership	100.0	SET ESOT	lN	
	' '						Albion Jacobs Highland Park,			AJ Highland Park Investors,					
00000	Sammons Enterprises, Inc. ESOT.	00000					LLC.	DE	NIA	LLC	Ownership	100.0	SET ESOT	lN	
	' '									Village Green Consolidated					
00000	Sammons Enterprises, Inc. ESOT.	00000	32-0497080				VGH/Dallas LLC	DE	NIA	LLC	Ownership	70.0	SET ESOT	lN	
00000	Sammons Enterprises, Inc. ESOT.	00000	45-3536429				Village Green Holding LLC	DE	NIA	VGH/Dallas LLC	Ownership	100.0	SEI ESOT	İNİ	
	' '						Village Green Management				İ '			İ	
00000	Sammons Enterprises, Inc. ESOT.	00000	45-3536429				Company LLC	DE	NIA	Village Green Holding LLC	Ownership	100.0	SET ESOT	lN	
	' '						Village Green Communications				İ '			İ	
00000	Sammons Enterprises, Inc. ESOT.	00000	45-3536429				LLC	DE	NIA	Village Green Holding LLC	Ownership	100.0	SET ESOT	l	
00000	Sammons Enterprises, Inc. ESOT.	00000	45-3536429				V-Suites LLC	DE		Village Green Holding LLC	Ownership	100.0	SET ESOT	N	
00000	Sammons Enterprises, Inc. ESOT.	00000	36-4839030				Southside Works Holding LLC	DE		CCI Historic, Inc.	Ownership	50.0	SEI ESOT	N	
	' '						Southside Works City Apartments			,	İ '			İ	
00000	Sammons Enterprises, Inc. ESOT.	00000	30-0832966				LLC	DE	NIA	Southside Works Holding LLC	Ownership	10.0	SEI ESOT	lN	
00000	Sammons Enterprises, Inc. ESOT.	00000	37 - 1829701				Morrow Park Holding LLC	DE		CCI Historic, Inc	Ownership	50.0	SET ESOT	N	
00000	Sammons Enterprises, Inc. ESOT.	00000	46-5393796				VG ECU Holdings LLC	DE		CCI Historic, Inc.	Ownership	100.0	SET ESOT	N	
00000	Sammons Enterprises, Inc. ESOT. Sammons Enterprises, Inc. ESOT.	00000	81-2765840				CCI/HTC, Inc.	DE	NIA	CCI Historic, Inc	Ownership	100.0	SEI ESOT	N	
00000	Sammons Enterprises, Inc. ESOT.	00000	38-4005137				VGH Credit LLC	DE	NIA	CCI/HTC, Inc	Ownership	100.0	SEI ESOT	N	
00000	Sammons Enterprises, Inc. ESOT.	00000	36-4740768				SLBCA Developer LLC	DE	NIA	VGH Credit LLC	Ownership	50.0	SEI ESOT	N	
00000	Sammons Enterprises, Inc. ESOT. Sammons Enterprises, Inc. ESOT. Sammons Enterprises, Inc. ESOT.	00000	36-4740768				SLBCA Developer LLC	DE	NIA	SLBCA Holding LLC	Ownership	50.0	SEI ESOT	N	
00000	Sammons Enterprises, Inc. ESOT.	00000	38-3885114				SLBCA Holding LLC	DE	NIA	CCI/HTC, Inc	Ownership	90.0	SEI ESOT	N	
00000	Sammons Enterprises, Inc. ESOT.	00000	38-3885114				SLBCA Holding LLC	DE	NIA	VGH Credit LLC	Ownership	10.0	SEI ESOT	N	
00000	Sammons Enterprises, Inc. ESOT. Sammons Enterprises, Inc. ESOT.	00000	36-4742309				SLBCA Tenant LLC	DE	NIA	SLBCA Holding LLC	Management		SEI ESOT	N	
00000	Sammons Enterprises, Inc. ESOT.	00000	36-4742309				SLBCA Tenant LLC	DE	NIA	Compatriot Capital, Inc	Ownership	100.0	SEI ESOT	N	
1	<u>_</u>			1			Soo Line Building City			L	l				
00000	Sammons Enterprises, Inc. ESOT.	00000	45-3072487				Apartments LLC	DE	NIA	SLBCA Holding LLC	Ownership		SEI ESOT	N	
1	[<u>-</u>		l				Soo Line Building City			L					
00000	Sammons Enterprises, Inc. ESOT.	00000	45-3072487				Apartments LLC	DE	NIA	SLBCA Tenant LLC	Ownership	15.0	SEI ESOT	N	
00000	Sammons Enterprises, Inc. ESOT.	00000	20 - 1962246				E2M Holdings, LLC	DE	NIA	Compatriot Capital, Inc	Ownership	30.0	SEI ESOT	N	
00000	Sammons Enterprises, Inc. ESOT.	00000	20 - 1962023				E2M Partners, LLC	DE		E2M Holdings, LLC	Ownership	100.0	SEI ESOT	<u>N</u>	
00000	Sammons Enterprises, Inc. ESOT. Sammons Enterprises, Inc. ESOT. Sammons Enterprises, Inc. ESOT.	00000	26 - 2746954				E2M General Partner II, LLC	DE	NIA	Compatriot Capital, Inc	Ownership	<u>1/</u> .4	SEI ESOT	<u>N</u>	
00000	Sammons Enterprises, Inc. ESOL	00000	26 - 2747456				E2M Fund Holdco, LP	DE	NIA	Compatriot Capital, Inc.	Ownership	4/.8	SEI ESOT	<u>N</u>	
00000	Sammons Enterprises, Inc. ESOT. Sammons Enterprises, Inc. ESOT. Sammons Enterprises, Inc. ESOT.	00000	26 - 2747456				E2M Fund Holdco, LP	DE		E2M General Partner II, LLC	Ownership	25.0	SEI ESOT	<u>-</u> N	
00000	Sammons Enterprises, Inc. ESOI.	00000	26 - 2782503				E2M/SRC Investment Company, LLC.	DE	NIA	Compatriot Capital, Inc	Ownership	3/.0	SEI ESOT	N	
00000	Sammons Enterprises, Inc. ESOI.	UUUUU	26 - 2782503				E2M/SRC Investment Company, LLC	DE	NIA	E2M Fund Holdco, LP	Ownership		SEI ESOT	N	
00000	Commons Enternalisms Inc. 5007	00000	00 0044400	1			MDC Haldiana IIIC	DE.	NII A	E2M/SRC Investment Company,	O	50.0	CEL FOOT		
00000	Sammons Enterprises, Inc. ESOT.	00000	26-2811198				KDC Holdings, LLC	DE	NIA	LLU	Ownership	50.0	SEI ESOTSEI ESOT	N	
00000	Sammons Enterprises, Inc. ESOT.	00000	45-2790635 45-2762819				E2M General Partner III, LLC	DE DE	NIA	Compatriot Capital, Inc	Ownership		SEL ESOT	N	
00000	Sammons Enterprises, Inc. ESOT.	00000	45-2702019				E2M Strategic Fund (Fund A), LP.		NIA	Compatriot Capital, Inc	Ownership	20.3	OET FOOT	JN	
00000	Sammons Enterprises, Inc. ESOT.	UUUUU	45-2762819				E2M Strategic Fund (Fund A), LP	DE	NIA	E2M General Partner III, LLC	Ownership		SEI ESOT	[N]	

1	2	3	4	5	6	7	8	9	10	11	12	13	14	15	16
						Name of					Type of Control				
						Securities			L		(Ownership,			l l	
						Exchange if			Relationship		Board,	If Control is		Is an SCA	
		NAIC	ID.			Publicly	Names of		to	D: # 0 + # 11	Management,	Ownership		Filing	
Group	O No	Company	ID Nameda an	Federal RSSD	Oll	Traded (U.S. or	Parent, Subsidiaries	Domiciliary	Reporting Entity	Directly Controlled by	Attorney-in-Fact,	Provide	Ultimate Controlling	Required?	
Code	Group Name	Code	Number	KSSD	CIK	International)	Or Affiliates E2M/CCI Villas at RPW Holdings.	Location	Entity	(Name of Entity/Person)	influence, Other)	Percentage	Entity(ies)/Person(s)	(Y/N)	
00000	Sammons Enterprises, Inc. ESOT.	00000	36-4837648				LLC	TX	NIA	Compatriot Capital, Inc.	Ownership.	90 1	SEI ESOT.	l N	
00000	Sammons Enterprises, Inc. ESOT.		38-4004306				E2M Villas at RPW, LLC	TX	NIA	Compatriot Capital, Inc.	Ownership	70 3	SET ESOT	N	
00000	Joannions Enterprises, me. 2001.	00000	30-4004300				LZW 111143 4t N.W. LLO			E2M/CCI Villas at RPW	0 willor 3111 p		061 6001		
00000	Sammons Enterprises, Inc. ESOT.	00000	38-4004306				E2M Villas at RPW, LLC	ТХ	NIA	Holdings, LLC	Ownership	20.0	SEI ESOT	l N	
00000	Sammons Enterprises Inc ESOT	00000	35-2497885				VG Morrow Park Capital LLC	DE	NIA	Compatriot Capital, Inc.	Ownership.	84 8	SET ESOT	N	
00000	Sammons Enterprises, Inc. ESOT. Sammons Enterprises, Inc. ESOT.	00000	35-2497885				VG Morrow Park Capital LLC	DE	NIA	Morrow Park Holding LLC	Ownership.	15.2	SET ESOT	N N	
00000	Sammons Enterprises, Inc. ESOT. Sammons Enterprises, Inc. ESOT.	00000	32-0419928				Morrow Park City Apartments LLC.	DE		VG Morrow Park Capital LLC	Ownership.	65.7	ISEL ESOT	N	
00000	Sammons Enterprises, Inc. ESOT.	00000	38-3880287				JLB Partners LLC	DE	NIA	Compatriot Capital, Inc.	Ownership	40.0	SEL ESOT	N	
00000	Sammons Enterprises, Inc. ESOT	00000	26-1997454				JLB BUILDERS LLC	TX	NIA	JLB Partners LLC	Ownership	100.0	SEI ESOT	N .	
00000	Sammons Enterprises, Inc. ESOT.	00000	26-0153203				JLB REALTY LLC	TX		JLB Partners LLC	Ownership	100.0	SET ESOT		
00000	Sammons Enterprises, Inc. ESOT. Sammons Enterprises, Inc. ESOT. Sammons Enterprises, Inc. ESOT.	00000	36-4702578				JLB RESIDENTIAL LLC	TX	NIA	JLB Partners LLC	.Ownership	100.0	SET ESOT		
00000	Sammons Enterprises, Inc. ESOT. Sammons Enterprises, Inc. ESOT.	00000	36 - 48 177 66				JLB Stafford Land LP	TX	NIA	JLB Partners LLC	.Ownership	100.0	SET ESOT		
00000	Sammons Enterprises, Inc. ESOT.	00000	35-2441843				JLB 2728 Cedar Springs, LP	ТХ	NIA	JLB Partners LLC	Ownership	30.0	SEI ESOT.	N .	
00000	Sammons Enterprises, Inc. ESOT. Sammons Enterprises, Inc. ESOT.	00000	35-2441843				JLB 2728 Cedar Springs, LP	TX		Compatriot Capital, Inc	Ownership	/0.0	SEI ESOT	N .	
00000	Sammons Enterprises, Inc. ESUL	00000	90-0982090				JLB McLean LLC	DE	NIA	Compatriot Capital, Inc	Ownership	39.0	SEI ESOT	N.	
00000	Sammons Enterprises, Inc. ESOT. Sammons Enterprises, Inc. ESOT. Sammons Enterprises, Inc. ESOT.	00000	90-0982090				JLB McLean LLC	DE		JLB McLean Partners LP	Ownership	21.9	SET ESOT	N .	
00000	Sammons Enterprises, Inc. ESUL	00000	90-0982090				JLB McLean Partners LP	TX	NIA	JLB Partners LLC	Ownership		SET ESOT	N	
00000	Sammons Enterprises, Inc. ESUI.	00000	32-0507004 32-0507004				JLB Chapman LP JLB Chapman LP	TX	NIA NIA	Compatriot Capital, Inc JLB Chapman GP LLC	Ownership	100.0	SEI ESOT		
00000	Sammons Enterprises, Inc. ESUI.	00000	32-030/004				JLB Chapman GP LLC	TX	NIA	Compatriot Capital, Inc	Ownership Ownership	100.0	SET ESOT		
00000	Sammons Enterprises, Inc. ESOT. Sammons Enterprises, Inc. ESOT. Sammons Enterprises, Inc. ESOT. Sammons Enterprises, Inc. ESOT. Sammons Enterprises, Inc. ESOT.	00000	37 - 1763066				JLB Center Street, LP	TX	NIA	Compatriot Capital, Inc.	Ownership	70.0	SET ESOT		
00000	Sammons Enterprises, Inc. ESOT	00000	37 - 1763066				JLB Center Street, LP	TX	NIA	JLB Partners LLC.	Ownership	30.0	SET ESOT	1N	
00000	Sammons Enterprises Inc. ESOT	00000	37 - 1763047				JLB Winhall, LP	TX	NIA	Compatriot Capital, Inc.	Ownership.	70.0	SET ESOT	N N	
00000	Sammons Enterprises, Inc. ESOT.	00000	37 - 1763047				JLB Winhall, LP.	TX		JLB Partners LLC.	Ownership	30.0	SET ESOT	l N	
00000	Sammons Enterprises Inc ESOT	00000	47 - 5455599				JLB 99 West Paces Ferry LLC	ТХ		Compatriot Capital, Inc	Ownership	70.0	SEI ESOT	N	
00000	Sammons Enterprises, Inc. ESOT. Sammons Enterprises, Inc. ESOT. Sammons Enterprises, Inc. ESOT.	00000	47 - 5455599				JLB 99 West Paces Ferry LLC	TX	NIA	JLB Partners LLC	Ownership.	30.0	ISEL ESOT	N	
00000	Sammons Enterprises, Inc. ESOT.	00000	32-0410379				JLB Portales Partners Mgr L.P	TX	NIA	Compatriot Capital, Inc	Ownership	23.9	SET ESOT	N	
00000	Sammons Enterprises, Inc. ESOT.	00000	32-0410379				JLB Portales Partners Mgr L.P	TX	NIA	JLB Partners LLC	Ownership	76.1	SET ESOT	N	
										JLB Portales Partners Mgr					
00000	Sammons Enterprises, Inc. ESOT.	00000	37 - 1641185				JLB Portales Partners LLC	DE	NIA	L.P	.Ownership	50.0	SEI ESOT	N	
00000	Sammons Enterprises, Inc. ESOT	00000	35-2621511				JLB Stafford Phase I L.P	TX		Compatriot Capital, Inc	Ownership	70.0	SEI ESOT	N .	
00000	Sammons Enterprises, Inc. ESOT.	00000	35-2621511				JLB Stafford Phase L.P.	TX	N!A	JLB Partners LLC.	Ownership	30.0	SEI ESOT		
00000	Sammons Enterprises, Inc. ESOT.	00000	35-2621511				JLB Stafford Phase I L.P.	TX	NIA	JLB Stafford Phase I GP LLC	. Management	0.0	SET ESOT		
00000	Sammons Enterprises, Inc. ESOT. Sammons Enterprises, Inc. ESOT.	00000	04.070000				JLB Stafford Phase I GP LLC	<u>T</u> X	NIA	JLB Partners LLC	Ownership	1100.0	SET ESOT	N -	
00000	Sammons Enterprises, Inc. ESUL	00000	84 - 2762823 84 - 2762823				JLB Stafford Phase Two L.P	TX		Compatriot Capital, Inc	Ownership	85.0	SEI ESOTSEI ESOT	. IN	
00000	Sammons Enterprises, Inc. ESOT. Sammons Enterprises, Inc. ESOT. Sammons Enterprises, Inc. ESOT.	00000	84-2762823 84-2762823				JLB Stafford Phase Two L.P JLB Stafford Phase Two L.P	TX	NIA NIA	JLB Partners LLCJLB Stafford Phase Two GP LLC	Ownership Management	0.0	SET ESOT	JN -	
00000	Sammone Enterprises, IIIC. ESUL	00000 00000	04-2102023				JLB Stafford Phase Two GP LLC	TX	NIA	JLB Starrord Phase Two GP LLC	Ownership	100 0	SET ESOT		
00000	Sammons Enterprises, Inc. ESOT.	00000	84-3458126	1			JLB West Paces Phase I L.P	TX	NIA	Compatriot Capital, Inc.	Ownership	20 n	SET ESOT		
00000	Sammons Enterprises Inc. ESOT	00000	84-3458126				JLB West Paces Phase I L.P	TX	NIA	JLB Partners LLC	Ownership	19 0	SET ESOT	[
00000	Sammons Enterprises Inc FSOT	00000	84-3458126				JLB West Paces Phase L.P	TX		JLB West Paces Phase I GP LLC		1 0	SET ESOT	N N	
00000	Sammons Enterprises, Inc. ESOT. Sammons Enterprises, Inc. ESOT. Sammons Enterprises, Inc. ESOT.	00000					JLB West Paces Phase I GP LLC	TX	NIA	JLB Partners LLC	.Ownership	100.0	SEL ESOT	l N	
00000	Sammons Enterprises, Inc. ESOT	00000	11-3732440				Longhorn Trail Ranch II, Ltd	TX	NIA	Compatriot Capital, Inc.	Ownership.	40.0	SET ESOT	lnl	
00000	ISammons Enterprises. Inc. ESUL	00000	75-2885037				Ski Partners, LLC	DE	NIA	Compatriot Capital, Inc.	Ownership	32.7	SET ESOT.	N	
00000	Sammons Enterprises, Inc. ESOT.	00000	83-0389296				SP Land Company, LLC	DE	NIA	Ski Partners, LLC	Ownership	80.0	SET ESOT	N	
00000	Sammons Enterprises, Inc. ESOT.	00000	20-8563569				Ski Partners II, LLC	DE	NIA	Compatriot Capital, Inc	Ownership	32.8	SET ESOT	N .	
							Woodbine Legacy Investment	_	1						
00000	Sammons Enterprises, Inc. ESOT.	00000	37 - 1845293				Partners, LP	DE	NIA	Compatriot Capital, Inc	Ownership	45.7	SEI ESOT	[N].	

1		_														
Securities Code Company Code Company Code Co	1	2	3	4	5	6	7	8	9	10	11		13	14	15	16
Concustration Concustratio																
Circup Cough Name Company Corporation Corporatio										Dalatianahin		(- , , , , , , , , , , , , , , , , , ,	If Cantral in		la an CCA	
Group Name			NAIC					Names of								
Code Group Name Code Number RSSD CIK International Code Number RSSD CIK International Code Number RSSD CIK International Code Number RSSD CIK International Code Number RSSD CIK International Code Number RSSD CIK International Code Number RSSD CIK Code Number RSSD CIK Code Number RSSD CIK Code Number RSSD CIK Code Number RSSD CIK Code Number RSSD CIK Code Number RSSD CIK Code Number RSSD CIK Code Number RSSD CIK Code Number RSSD CIK Code Number RSSD CIK Code Number RSSD CIK Code Number RSSD CIK Code Number RSSD CIK Code Number RSSD CIK Code Number RSSD CIK Code Number RSSD CIK Code RSSD Cik Code RSSD Cik Code RSSD Cik Code RSSD Cik Code RSSD Cik Code RSSD Cik Code RSSD Cik Code RSSD Cik Code RSSD Cik Code RSSD Cik Code RSSD Cik Code RSSD Cik Code RSSD Cik Code RSSD Cik Code RSSD Cik Code RSSD Cik Code RSSD Cik Code RSSD Cik Code RSSD Cik Code RSSD Cik	Group		I I	ID	Fodoral				Domicilian		Directly Controlled by					
Samons Enterprises Inc. ESVI (2000) Samons Enterprises Inc. ESVI (2000) 20-816551 Series		Group Name				CIK						Influence Other	Percentage	Entity/ies\/Person(s)	(V/NI)	*
Samons Enterprises, Inc. ESVT, 100002, 20-8166691 Gerrity Retail Fand 3, L. P. DE. NIA. Comparinot Capital, Inc. Comership, 40,0 SEE ESVT. N. N. Comparinot Capital, Inc. Comership, 40,0 SEE ESVT. N. N. Comparinot Capital, Inc. Comership, 40,0 SEE ESVT. N. N. Comparinot Capital, Inc. Comership, 40,0 SEE ESVT. N. N. Comparinot Capital, Inc. Comership, 40,0 SEE ESVT. N. N. Comparinot Capital, Inc. Comership, 40,0 SEE ESVT. N. N. Comparinot Capital, Inc. Comership, 40,0 SEE ESVT. N. N. Comparinot Capital, Inc. Comership, 41,0 SEE ESVT. N. N. Comparinot Capit					ROOD	Ont	internationary						40.0	ISEL ESOT	(1/1 4)	
		Sammons Enterprises Inc FSOT	00000	20-8156591									100 0	SEL ESOT	N	
Control Cont															N	
Description Control]]			,				
Description Control	00000	Sammons Enterprises, Inc. ESOT.	00000	82-5494752				Gerrity Retail Fund 3, L.P	DE	NIA	LLC.	Management	0.0	SET ESOT	.lN	
Common Sammons Enterprises, Inc. EST Common Set EST Common Set EST Common Set EST Common Set EST Common Set EST Common Set EST Common Set EST Common Set EST Common Set EST Common Set EST Common Set EST Common Set EST Common Set EST Common Set	00000	Sammons Enterprises, Inc. ESOT.	00000	20-8156591				Gerrity Retail Partners 3, LLC		NIA	Gerrity Group, LLC	Ownership	100.0	ISEL ESOT	N	
00000 Samons Enterprises, Inc. ES0T, 00000 82-5513736 Service Serv	00000	Sammons Enterprises, Inc. ESOT.	00000	82-5494752				Gerrity Retail Fund 3, L.P	DE	NIA	GRF Special, LLC	Ownership	4.3	SEI ESOT	N	
D00000 Sammors Enterprises, Inc. ESDT D000000 23-5513736 GRF Special, LLC DE NIA LLC Dwership, 100.0 SE ESDT N	00000	Sammons Enterprises, Inc. ESOT.	00000	82-5513736				GRF Special, LLC	DE	NIA	Gerrity Group, LLC	Management	0.0	SET ESOT	. N	
DODOL Sammors Enterprises, Inc. ESOT DODOL 83-0526222. Serrity Retail Investors 3, LLC DE NIA Serrity Group, LLC Ownership 94.7 SE ESOT N	1								_		Gerrity Retail Investors 3,					
00000 Sammors Enterprises Inc. ESOT, 000000 27-5182016 Sammors Capital, Inc. DE NIA. Gerrity Group, LLC. Ownership, 100.0 SEI ESOT N.								GRF Special, LLC			LLC		100.0	SEI ESOT	. N	
000000 Sammons Enterprises, Inc. ESOT, 00000. 20-8166591. Management, LLC DE NIA Gerrity Group, LLC Demership. 100.0 SEI ESOT N 00000 Sammons Enterprises, Inc. ESOT, 00000. 25-152016 Sammons Enterprises, Inc. ESOT, 00000. 25-152016 Sammons Enterprises, Inc. ESOT, 00000. 25-152016 Sammons Enterprises, Inc. ESOT, 00000. 25-152016 Sammons Enterprises, Inc. ESOT, 00000. 25-267653 Sammons Enterprises, Inc. ESOT, 00000. 25-267653 Sammons Enterprises, Inc. ESOT, 00000. 25-267653 Sammons Enterprises, Inc. ESOT, 00000. 25-267653 Sammons Enterprises, Inc. ESOT, 00000. 27-267653 Sammons Enterprises, Inc. ESOT, 00000. 27-267653 Sammons Enterprises, Inc. ESOT, 00000. 27-267653 Sammons Enterprises, Inc. ESOT, 00000. 27-267653 Sammons Enterprises, Inc. ESOT, 00000. 27-267653 Sammons Enterprises, Inc. ESOT, 00000. 27-267653 Sammons Enterprises, Inc. ESOT, 00000. 27-267653 Sammons Enterprises, Inc. ESOT, 00000. 27-267653 Sammons Enterprises, Inc. ESOT, 00000. 27-267653 Sammons Enterprises, Inc. ESOT, 00000. 27-267653 Sammons Enterprises, Inc. ESOT, 00000. 27-267653 Sammons Enterprises, Inc. ESOT, 00000. 27-267653 Sammons Enterprises, Inc. ESOT, 00000. 27-267653 Sammons Enterprises, Inc. ESOT, 00000. 27-267653 Sammons Enterprises, Inc. ESOT, 00000. 27-267653 Sammons Enterprises, Inc. ESOT, 00000. 27-267653 Sammons Enterprises, Inc. ESOT, 00000. 27-2677653 Sammons Enterprises, Inc. ESOT, 00000. 27-2677653 Sammons Enterprises, Inc. ESOT, 00000. 27-2677663 Sammons Enterprises, Inc. ESOT, 00000. 27-2677663 Sammons Enterprises, Inc. ESOT, 00000. 27-2677663 Sammons Enterprises, Inc. ESOT, 00000. 27-2677663 Sammons Enterprises, Inc. ESOT, 00000. 27-2677663 Sammons Enterprises, Inc. ESOT, 00000. 27-2677663 Sammons Enterprises, Inc. ESOT, 00000. 27-2677663 Sammons Enterprises, Inc. ESOT, 000000. 27-2677663 Sammons Enterprises, Inc. ESOT, 00000. 27-2677663 Sammons Enterprises,	00000	Sammons Enterprises, Inc. ESOT.	00000	83-0526222	[Gerrity Retail Investors 3, LLC.	DE	NIA	Gerrity Group, LLC	Ownership	94.7	SEI ESOT	. N	
D00000 Sammons Enterprises, Inc. ESOT D00000 26-0460383 Enterhealth, LLC. TX NIA Sammons Capit y Alliance, Inc. Ownership. 21.3 SEI ESOT. N NIA Sammons Enterprises, Inc. ESOT D0000 T5-2879653 Sammons Power Development, Inc. DE NIA Sammons Equity Alliance, Inc. Ownership. D00.0 Sei ESOT. N NIA Sammons Equity Alliance, Inc. Ownership. D00.0 Sei ESOT. N Sammons Enterprises, Inc. ESOT. D0000 Sammons Enterprises, Inc. ESOT. D	00000		00000	00 0450504							l	0 1:	400 -	051 5007		
000000 Sammons Enterprises Inc. ESOT 000000 26-0460383 Enterhealth LLC. TX NIA Sammons Equity Aliance, Inc. Ownership. 21.3 SEI ESOT N N Sammons Equity Aliance, Inc. Ownership. 100.0 Sei ESOT N N Sammons Equity Aliance, Inc. Ownership. 100.0 Sei ESOT N N Sammons Equity Aliance, Inc. Ownership. 100.0 Sei ESOT N Sammons Equity Aliance, Inc. Ownership. 100.0 Sei ESOT N N Sammons Equity Aliance, Inc. Ownership. 100.0 Sei ESOT N Sammons Equity Aliance, Inc. Ownership. 100.0 Sei ESOT N Sammons Equity Aliance, Inc. Ownership. 100.0 Sei ESOT N Sammons Equity Aliance, Inc. Ownership. 100.0 Sei ESOT N Sammons Equity Aliance, Inc. Ownership. 100.0 Sei ESOT N Sammons Equity Aliance, Inc. Ownership. 100.0 Sei ESOT N Sammons Equity Aliance, Inc. Ownership. 100.0 Sei ESOT N Sammons Equity Aliance, Inc. Ownership. 100.0 Sei ESOT N Sammons Equity Aliance, Inc. Ownership. 100.0 Sei ESOT N Sammons Equity Aliance, Inc. Ownership. 100.0 Sei ESOT N N Sammons Equity Aliance, Inc. Ownership. 100.0 Sei ESOT N Sammons Equity Aliance, Inc. Ownership. 100.0 Sei ESOT N Sammons Equity Aliance, Inc. Ownership. 100.0 Sei ESOT N Sammons Equity Aliance, Inc. Ownership. 100.0 Sei ESOT N Sammons Equity Aliance, Inc. Ownership. 100.0 Sei ESOT N Sammons Enterprises, Inc. ESOT 100000 26-3396056 Sei ESOT N Sammons Enterprises, Inc. ESOT 100000 26-3396056 Sei ESOT N Sammons Enterprises, Inc. ESOT 100.0 Sei ESOT N Sei ESOT N Sammons Enterprises, Inc. ESOT 100.0 Sei ESOT N Sei ESOT N Sei ESOT N Sei ESOT N Sei ESOT N Sei ESOT N Sei ESOT N Sei ESOT N Sei ESOT N Sei ESOT N Sei ESOT N Sei ESOT N Sei ESOT N Sei ESOT N Sei ESOT N Sei ESOT N Sei ESOT Sei ESOT N Sei ESOT N Sei ESO		Sammons Enterprises, Inc. ESOT.	00000										100.0	SE ESU	- <u>-</u> N	
D00000 Sammons Enterprises, Inc. ESOT D00000 75-2879653 Sammons Power Development, Inc. DE NIA Sammons Equity Alliance, Inc. Double of Sammons Power Development, Inc. DE NIA Sammons Power Development, Inc. Development, I		.JSammons Enterprises, Inc. ESUI.	00000	75-1152016				Sammons Capital, Inc	JDE		Sammons Equity Alliance, Inc.		1	SET ESUI	. N	
00000 Samons Enterprises, Inc. ESOT. 00000 73-1186819 0 0 0 0 0 0 0 0 0		Sammons Enterprises, Inc. ESUI	00000	20 - U40U303									Z1.3	SET ESUT	IN	
Oncoording Onc	00000	Joannions Enterprises, INC. ESUI.	00000	10-2019000				Janimons Power Development, Inc		N I A		ownersinp	100.0	DE1 E301	- JN	
Name	00000	Commons Enterprises Inc. ECOT	00000	72 1106010				Ottor Inc	OK	NIIA		Ownership	100.0	CEL ECOT	N	
D00000 Sammons Enterprises Inc. ESDT D00000 75-2880167 SAGE Assets Inc. DE NIA Inc. Ownership 50.0 SEI ESDT N	00000	Joannions Enterprises, inc. Esti-	00000	73-1100019				.0(16), 1110	UK	N I A		ownersinp	100.0	SET ESUI		
D0000 Sammons Enterprises Inc. ESOT 00000 26-3960584 SAGE Assets Inc DE NIA Sammons Enterprises Inc. ESOT 00000 36-3489656 Guggenheim Capital LLC DE NIA SAGE Assets Inc Ownership 36.5 SE ESOT N N Ownership Ownership SE ESOT N N Ownership Ow	00000	Sammons Enterprises Inc ESOT	00000	75-2880167				Gila Rend Power Partners IIC	DE	NIA	1:: : : : : : : : : : : : : : : : : : :	Ownerchin	50.0	SEL ESOT	N N	
00000 Sammons Enterprises, Inc. ESOT, 00000 36-4358656. Guggenheim Capital, LLC. DE NIA SAGE Assets, Înc. Ownership. 36.5 SE ESOT N.		Sammons Enterprises, Inc. ESOT	00000						DF		Sammons Equity Alliance Inc		100.0	ISEL ESOT	N N	
D00000 Sammons Enterprises Inc ESOT 00000 94-3489008 Guggenheim Partners LLC DE NIA Guggenheim Capital LLC Ownership 100.0 SE ESOT N N N N N N N N N		Sammons Enterprises Inc ESOT	00000	36-4358656									36.5	SEL ESOT	N	
00000. Sammons Enterprises, Inc. ESOT, 00000. 20-8734966. IGP Holdco, LLC. DE. NIA. Guggenheim Manager, Inc. Management. 0.0 SEI ESOT. N 00000. Sammons Enterprises, Inc. ESOT. 00000. 20-8735034. IGP Holdco, LLC. DE. NIA. GP Holdco, LLC. Ownership. 100.0 SEI ESOT. N 00000. Sammons Enterprises, Inc. ESOT. 00000. 27-4332886. LLC. DE. NIA. GP Holdco, LLC. Guggenheim Insurance Holdco, LLC. Guggenheim Insur		Sammons Enterprises, Inc. ESOT	00000										100 0	SEL ESOT	N	
00000. Sammons Enterprises, Inc. ESOT, 00000. 20-8734966. Image: Company of the co		Sammons Enterprises, Inc. ESOT	00000										99.5	SET ESOT	N	
00000 Sammons Enterprises Inc. ESOT 00000 20-8735034 GPFT Holdco LLC DE NIA GP Holdco LLC Ownership 100.0 SEI ESOT NIA GP Holdco LLC Ownership 100.0 SEI ESOT NIA GP Holdco LLC Ownership 100.0 SEI ESOT NIA GP Holdco LLC Ownership 100.0 SEI ESOT NIA GP Holdco LLC Ownership 100.0 SEI ESOT NIA GP Holdco LLC Ownership 100.0 SEI ESOT NIA GP Holdco LLC Ownership 100.0 SEI ESOT NIA CP Holdings LLC Cougenheim Insurance Holdco LLC Ownership 100.0 SEI ESOT NIA CP Holdings LLC Cougenheim Insurance Holdco LLC Ownership 100.0 SEI ESOT NIA CP Holdings LLC Cougenheim Insurance Holdco CP Holdings LLC Cougenheim Insurance Holdco CP Holdings LLC Cougenheim Insurance Holdco CP Holdings LLC COugenheim Insurance Holdco CP Holdings LLC LLC CP Holdings LLC		JSammons Enterprises, Inc. ESOT.	00000	20-8734966				GP Holdco, LLC.	DE	NIA	Guggenheim Manager, Inc.	Management	0.0	SET ESOT	N	
00000 Sammons Enterprises Inc. ESOT 00000 27-4332886 C ESOT 00000 27-4333886 C ESOT 00000 27-4333880 C ESOT 00000 27-4333580 C ESOT 00000 27-4333580 C ESOT 00000 27-4333580 C ESOT 00000 27-4333580 C ESOT 00000 27-4333580 C ESOT 00000 27-4333580 C ESOT 00000 27-4333580 C ESOT 00000 27-4333580 C ESOT 00000 27-2839662 C ESOT 00000 27-2839662 C ESOT 00000 27-2839662 C ESOT 00000 00000 ENTERPRISES Inc. ESOT 00000 27-2839662 C ESOT 00000 00000 ENTERPRISES Inc. ESOT 00000 ENTERPRISES Inc. ESOT 00000 ESOT 00000 ENTERPRISES Inc. ESOT 00000 ESOT 000000 ESOT 00000 ESOT 0000	00000	Sammons Enterprises, Inc. ESOT.	00000	20-8735034				GPFT Holdco, LLC	DE							
00000. Sammons Enterprises, Inc. ESOT. 00000. 27-4333580. PLIC Holdings, LLC. DE. NIA LLC. Ownership. 100.0 SEI ESOT. N 00000. Sammons Enterprises, Inc. ESOT. 00000. 43-1380564. DE. NIA LLC. Ownership. 15.0 SEI ESOT. N 00000. Sammons Enterprises, Inc. ESOT. 00000. 27-2839662. DE. NIA LLC. Ownership. 100.0 SEI ESOT. N 00000. Sammons Enterprises, Inc. ESOT. 00000. 27-2839662. DE. NIA LLC. Ownership. 100.0 SEI ESOT. N 00000. Sammons Enterprises, Inc. ESOT. 00000. 27-2839662. DE. NIA LLC. Ownership. 100.0 SEI ESOT. N 00000. Sammons Enterprises, Inc. ESOT. 00000. DE. NIA Services, LLC. Ownership. 100.0 SEI ESOT. N 00000. Sammons Enterprises, Inc. ESOT. 00000. DE. NIA Services, LLC. Ownership. 100.0 SEI ESOT. N		' '						Guggenheim Insurance Holdco,				·				
00000. Sammons Enterprises, Inc. ESOT. 00000. 27-4333580. PLIC Holdings, LLC. DE. NIA. LLC. Ownership. 100.0 SEI ESOT. N 00000. Sammons Enterprises, Inc. ESOT. 00000. 43-1380564. Company. DE. IA. PLIC Holdings, LLC. Ownership. 15.0 SEI ESOT. N 00000. Sammons Enterprises, Inc. ESOT. 00000. 27-2839662. LLC. DE. NIA. LLC. Ownership. 100.0 SEI ESOT. N 00000. Sammons Enterprises, Inc. ESOT. 00000. 27-2839662. BE ESOT. N 00000. Sammons Enterprises, Inc. ESOT. 00000. DE. NIA. DE. NIA. DE. NIA. DE. NIA. DE. NIA. DE. NIA. DE. NIA. DE. NIA. DE. NIA. DE. NIA. DE. NIA. DE. NIA. DE. NIA. DE. NIA. DE. NIA. DE. NIA. DE. NIA. <td>00000</td> <td>. Sammons Enterprises, Inc. ESOT.</td> <td>00000</td> <td>27 - 4332886</td> <td></td> <td></td> <td></td> <td>LLČ</td> <td>DE</td> <td>NIA</td> <td></td> <td>Ownership</td> <td>100.0</td> <td>SET ESOT</td> <td>N</td> <td></td>	00000	. Sammons Enterprises, Inc. ESOT.	00000	27 - 4332886				LLČ	DE	NIA		Ownership	100.0	SET ESOT	N	
00000 Sammons Enterprises Inc. ESOT 00000 43-1380564 Guggenheim Life and Annuity DE IA PLIC Holdings LLC Ownership 15.0 SEI ESOT N Guggenheim Insurance Services LLC Ownership 100.0 Sel ESOT N Guggenheim Insurance N Sel ESOT N Guggenheim Insurance N Sel ESOT Sel ESOT N Sel ESOT Sel ESOT N Sel ESOT Sel																
00000. Sammons Enterprises, Inc. ESOT. 00000. 43-1380564. Company. DE JA PLIC Holdings, LLC. Ownership. 15.0 SEI ESOT. N Guggenheim Insurance Services, LLC. DE NIA LLC. Ownership. 100.0 SEI ESOT. N Guggenheim Insurance Holdco, Guggenheim Insurance Nonership. 100.0 SEI ESOT. N Guggenheim Insurance Ownership. 100.0 SEI ESOT. N Guggenheim Insurance Ownership. 100.0 SEI ESOT. N Ownership. 100.0 SEI ESOT. N	00000	. Sammons Enterprises, Inc. ESOT.	00000	27 - 4333580					DE	NIA	LLC	Ownership	100.0	SE1 ES0T	. N	
Guggenheim Insurance Services, LLC. O0000. Sammons Enterprises, Inc. ESOT. O0000. Sa				10 1000501					==	l	L		45.5]	
00000. Sammons Enterprises, Inc. ESOT. 00000. 27-2839662. LLC. DE. NIA. LLC. Ownership. 100.0 SEI ESOT. N Ownership. 100.0 SEI ESOT. Ownership. 10	00000	[Sammons Enterprises, Inc. ESOT	00000	43-1380564	[Company	DE	I A		Ownership	15.0	SET ESUL	. N	
GIS Administrative Services, Guggenheim Insurance ULC	00000	Commons Fatauraiana las FOOT	00000	07 0000000				Guggenheim Insurance Services,	_ n=	NII A		O	100.0	OF L FOOT		
00000 Sammons Enterprises, Inc. ESOT. 00000	00000	Joannons Enterprises, inc. ESUI	UUUUU	Z1 -Z83966Z	[CLC Administrative Commission	VE	N I A		ownersnip	100.0	DE1 E901	- N	
	00000	Commono Enterprises Inc. FOOT	00000					ILLO AUMINISTRATIVE SERVICES,	DE	NI A	Learning III Insurance	Ownershin	100.0	CEL EGOT	N.	
	00000	Joannions Enterprises, Inc. ESOI.	00000		·····			LLU	JE	IN I A		ownersinp	100.0	DE1 E301	- N	
00000. Sammons Enterprises, Inc. ESOT. 00000. Ownership. 100.0 SEI ESOT. N	00000	Sammons Enterprises Inc ESOT	00000					GIS Asset Company IIC	DE.	NIA		Ownership	100 0	SEL ESOT	N	
Guggenheim Insurance Holdco.	00000		00000		1			TOTO ASSET COMPANY, LLC	µ∟			יייין ווופו סוווף	100.0	UL1 LUU1	- JN	
00000Sammons Enterprises, Inc. ESOT, 00000	00000	Sammons Enterprises Inc ESOT	00000					DIPG LLC	DF	NIA		Ownership	100 0	SEL ESOT	N	
00000 Sammons Enterprises, Inc. ESOT 00000 61-1801988 DLPG I Executive, LLC DE NIA DLPG LLC Management D. O SEI ESOT NIA DLPG DE DE NIA DLPG DE DE DE DE DE DE DE D				61-1801988	1					NIA	DIPG LLC		0.0	SEL ESOT	N	
Guagenheim-meZoci i a Guagenheim-meZoci i a		1		. 1001000												
00000. Sammons Enterprises, Inc. ESOT. 00000.	00000	Sammons Enterprises. Inc. ESOT	00000		J			LLC	DE	NIA	GPFT Holdco, LLC	Ownership	100.0	SET ESOT	N	
Guagenheim-meZoclia Holdinas.		1										21 4111 F				
100000 Sammons Enterprises Inc FSOT 00000 41.8 SEL FSOT N	00000	Sammons Enterprises, Inc. ESOT.	00000		<u> </u>			meZocliq LLC.	DE	NIA		Ownership	41.8	SEI ESOT	N	
00000 Sammons Enterprises, Inc. ESOT 00000 27-1454227 GRAC Holdings, LLC DE NIA GPFT Holdco, LLC Ownership 100.0 SEI ESOT N	00000	Sammons Enterprises, Inc. ESOT.	00000	27 - 1454227				GLAC Holdings, LLC		NIA	GPFT Holdco, LLC		100.0	SET ESOT	N	
00000	00000	Sammons Enterprises, Inc. ESOT.	00000		ļ					NIA	GLAC Holdings, LLC	Ownership	100.0	SEI ESOT	N	
00000. Sammons Enterprises, Inc. ESOT 00000. 34.2 SEI ESOT. N NIA Biscay GSTF III, LLC. Ownership 34.2 SEI ESOT. N	00000	Sammons Enterprises, Inc. ESOT.	00000		ļ			My Io, LLC		NIA	Biscay GSTF III, LLC	Ownership	34.2	SET ESOT	N	
00000								Seguros Receivables, LLC	DE	NIA	Biscay GSTF III, LLC	Ownership				

1	2	3	4	5	6	7	8	9	10	11	12	13	14	15	16
						Name of					Type of Control				
						Securities					(Ownership,				
						Exchange if			Relationship		Board,	If Control is		Is an SCA	
		NAIC				Publicly	Names of		to		Management,	Ownership		Filing	
Group		Company	ID	Federal		Traded (U.S. or		Domiciliary	1 5	Directly Controlled by	Attorney-in-Fact,	Provide	Ultimate Controlling	Required?	_
Code	Group Name	Code	Number	RSSD	CIK	International)	Or Affiliates	Location	Entity	(Name of Entity/Person)			Entity(ies)/Person(s)	(Y/N)	*
00000	Sammons Enterprises, Inc. ESOT.	00000					GL Marketing, LLC]DE	NIA	GLAC Holdings, LLC	Ownership	100.0	SEI ESOT	N	
00000	Sammons Enterprises, Inc. ESOT	00000					Gallahan Funding, LLC	DE	NIA	GL Marketing, LLC	Ownership	100.0	SEI ESOT	N	
00000	Sammons Enterprises, Inc. ESOT. Sammons Enterprises, Inc. ESOT.	00000					Hesa GSTF V, LLC	DE		GLAC Holdings, LLC	Ownership	24.0	SET ESOT	N	
00000	Sammons Enterprises, Inc. ESUL	00000					AxiaTP Holdings, LLC	DE	NIA	Hesa GSTF V, LLC	Ownership	34.0	DE1 E301	JN	
00431	Sammons Enterprises, Inc. ESOT.	02607	43 - 1380564				Guggenheim Life and Annuity	DE	I A	GLAC Holdings, LLC	Ownership	05.0	SEI ESOT	l M	
00431	Sammons Enterprises, mc. Eson.	03007	43-1300304				Company Guggenheim Life Reinsurance		I A	Guggenheim Life and Annuity	Owner Sirrp	0.00	OE1 EOU1	JN	
00000	Sammons Enterprises, Inc. ESOT.	00000	82-4073543				(U.S.) Corporation	DE	I A	Company	Ownership.	100 0	SEI ESOT	l N	
00000	Joannions Litterprises, Inc. Loui.	00000	02-4070040				GLAC Investment Holdings II.	DL		Guggenheim Life and Annuity	Owner 3111 P	100.0	OL1 L001		
00000	Sammons Enterprises, Inc. ESOT	00000					LLC	DE	NIA	Company	Ownership.	100 0	SEI ESOT	l N	
00000	Joannions Enterprises, me. 2001.						GLAC Investment Holdings III.			Guggenheim Life and Annuity	0 #1101 3111 p	100.0	021 2001		
00000	Sammons Enterprises, Inc. ESOT.	00000					LLC	DE	NIA	Company	Ownership	100 0	SEI ESOT	N	
00000	Commone Enterprises, The Eesti						Clear Spring Life Insurance			Guggenheim Life and Annuity	0 #1101 0111 p		021 2001		
00431	Sammons Enterprises, Inc. ESOT.	15691	47 - 3023521				Company	ТХ	IA	Company	Ownership	100.0	SEI ESOT.	l N	
							,			Guggenheim Life and Annuity					
00000	Sammons Enterprises, Inc. ESOT.	00000	47 - 4661883				Conway Capital, LLC	DE	NIA	Company	Ownership	50.0	SET ESOT	N	
	' '									Guggenheim Life and Annuity					
00000	Sammons Enterprises, Inc. ESOT.	000004	45-4656320				Elsmere Insurance Agency, LLC	DE	NIA	Company	Ownership	100.0	SET ESOT	N	
							Guggenheim Life 1099 Reporting			Guggenheim Life and Annuity					
00000	Sammons Enterprises, Inc. ESOT.	000004	47 - 1323214				Company, LLC	DE	NIA	Company	Ownership	100.0	SEI ESOT	N	
	1									Guggenheim Life and Annuity					
00000	Sammons Enterprises, Inc. ESOT.	00000					GLAC Investment Holdings, LLC	DE	NIA	Company	Ownership	100.0	SEI ESOT	N	
1							L			Guggenheim Life and Annuity				l	
00000	Sammons Enterprises, Inc. ESOT.	00000					Paragon GBM Investco, LLC	DE	NIA	Company	Ownership	100.0	SEI ESOT	N	
00000	Sammons Enterprises, Inc. ESOT.	00000					Efland Funding 2015-1, LLC	DE		Elsmeré Insurance Agency, LLC		100.0	SEI ESOT	N	
00000	Sammons Enterprises, Inc. ESOT.	00000					Efland Funding 2015-2, LLC	DE	NI A	Elsmere Insurance Agency, LLC	Ownership	100.0	SEI ESOT	N	
00000	Sammons Enterprises, Inc. ESOT. Sammons Enterprises, Inc. ESOT.	00000					Efland Funding 2015-3, LLCEfland Funding 2015-4, LLC	DE DE	NIA NIA	Elsmere Insurance Agency, LLC. Elsmere Insurance Agency, LLC.	Ownership	100.0	SEI ESOT	N	
00000	Sammons Enterprises, Inc. ESOT.	00000					Effand Funding 2016-4, LLC	DE	NIA	Elsmere Insurance Agency, LLC	Ownership	100.0	SET ESOT	N	
00000	Sammone Enterprises, Inc. ESOT	00000					Efland Funding 2016-2, LLC	DE	NIA	Elsmere Insurance Agency, LLC		100.0	SET ESOT	NI	
00000	Sammons Enterprises, Inc. ESOT. Sammons Enterprises, Inc. ESOT. Sammons Enterprises, Inc. ESOT.	nnnnn					Efland Parent 2015-3, LLC	DE		Elsmere Insurance Agency, LLC		100.0	SET ESOT	N N	
00000	Sammons Enterprises, Inc. ESOT	00000					Efland Parent 2016-1, LLC	DE	NIA	Elsmere Insurance Agency, LLC	Ownership	100.0	SEI ESOT	N	
00000	Sammons Enterprises, Inc. ESOT	00000		1			ELSL Funding V, LLC	DE	NIA	Elsmere Insurance Agency, LLC	Ownership	100.0	SET ESOT	N N	
00000	Sammons Enterprises, Inc. ESOT	00000		[ELSL Funding VI, LLC	DE	NIA	Elsmere Insurance Agency, LLC	Ownership	100.0	SET ESOT	N	
00000	Sammons Enterprises, Inc. ESOT.	00000					ELSL Funding VII, LLC	DE	NIA	Elsmere Insurance Agency, LLC		100.0	SEI ESOT	N	
									1	Guggenheim Life and Annuity					
00000	Sammons Enterprises, Inc. ESOT.	00000					GLAC GBM Investco, LLC	DE	NIA	Company	Ownership	100.0	SEI ESOT	N	
		ļ								Guggenheim Life and Annuity	'				
00000	Sammons Enterprises, Inc. ESOT	00000					IDF I, LLC	DE	NIA	Company	Ownership	100.0	SEI ESOT	N	
										Guggenheim Life and Annuity					
00000	Sammons Enterprises, Inc. ESOT.	00000					IDF II, LLC	DE	NIA	Company	Ownership	100 . 0	SEI ESOT	N	
			15 1050							Guggenheim Life and Annuity			054 5007		
00000	Sammons Enterprises, Inc. ESOT.	000004	45-4656095				Saganaw Insurance Agency, LLC	DE	NIA	Company	Ownership	100.0	SEI ESOT	N	
00000	Sammons Enterprises, Inc. ESOT.	00000					SGIA Funding I, LLC	DE	NIA	Saganaw Insurance Agency, LLC		100.0	SEI ESOT	N	
00000	Sammons Enterprises, Inc. ESOT.						SGIA Funding II, LLC	DE	NIA	Saganaw Insurance Agency, LLC			SEL ESOT	N	
00000	Sammons Enterprises, Inc. ESOT.						SIA Funding, LLC	DE	NIA	Saganaw Insurance Agency, LLC	ownership	100.0	SEI ESOT	JN	
00000	Commono Entorprisos Inc. FOOT	00000					Saganaw Receivables, LLC f/k/a	DE	NILA	Saganaw Ingurance Access 110	Ownorchin	100 0	SEI ESOT	A.I	
00000	Sammons Enterprises, Inc. ESOT.	UUUUU					SG Parent, LLC	שב	A I NI	Saganaw Insurance Agency, LLC.	pownership	100.0	DE1 E901	[]	

1																
Part Part	1	2	3	4	5	6		8	9	10	11		13	14	15	16
Composition Composition																
Column										D			15.0			
Company Comp			NAIO					N								
Column C	0		-	ID	Fadanal				D:-		Diagraphy Company land by					
Sammer Stripping No. Sammer No. S		Craum Nama				CIIC		,	,	1 5						*
Sames Enterprises, Inc. BST (0000) Sames Ent				Number	KSSD	CIK	international)								(Y/IN)	
Section Sect								Sentry Funding 2015-1 IIC					100.0	SEL ESOT	NIN	
Service Settory Let Service		Sammone Enterprises, Inc. ESOT	00000		1								100.0	SEL ESUL	N.	
Samons Enterprises Inc. EST 0.000 Samons Enterprises Inc.		Sammons Enterprises, Inc. ESOT	00000										100.0	SEL ESOT	N.	
Samons Enterprises Co. 631 Goldo		Sammons Enterprises Inc FSOT	00000										100.0	SEL ESOT	N.	
Sammes Enterprises, Inc. ESTI 00000 Samm		Sammons Enterprises Inc ESOT	00000								Saganaw Insurance Agency IIC	Ownershin	100.0	ISEL ESOT	N N	
Samous Enterprises, Inc. ENT (0000) Samous Enterprises, Inc. ENT (Sammons Enterprises Inc ESOT	00000					Scottwell Funding IIC			Saganaw Insurance Agency IIC	Ownership	100.0	SEL ESOT	N	
DOOD Samos Enterprises Inc. EST 0000								Saxondale Funding IIC			Saganaw Insurance Agency IIC	Ownership	100.0	SEL ESOT	N	
Samons Enterprises, Inc. EST 00000 Samons Enterpris	00000	Commission 2000 1000 1000 2000						canonidato tanarng, 220			Guagenheim Life and Annuity	o		02. 200		
Samons Enterprises, inc. EST 00000 Samons Enterprises, inc. EST 00000 Sec. Sec. 00000 Sec. 00	00000	Sammons Enterprises. Inc. ESOT	00000					Tomorrow. LLC	DE	NIA		Ownership	100.0	SET ESOT	N	
0,0000 Sammos Enterprises Inc. ESVI (0,0000 Sevential 1,0000 Sevential 1,0000 Sevential 1,0000 Sevential 1,000000 Sevential 1,000000 Sevential 1,000000 Sevential 1,000000 Sevential 1,0000000 Sevential 1,000000 Sevential 1,000000 Sevential 1,0000000 Sevential 1,0000000 Sevential 1,00000000 Sevential 1,000000000 Sevential 1,0000000000000000000000000000		Sammons Enterprises, Inc. FSOT	00000								GLAC Holdings. LLC		100.0	SET ESOT	N	
0,0000 0,00000 0,000000 0,00000 0,00000 0,00000 0,00000 0,00000 0,00000 0,00000 0,000000 0,000000 0,000000 0,000000 0,000000 0,000000 0,000000 0,000000 0,000000 0,000000 0,0000000 0,000000 0,000000 0,000000 0,000000 0,0000000 0,0000000 0,0000000 0,0000000 0,0000000 0,0000000 0,00000000		Sammons Enterprises, Inc. ESOT.	00000	99-0372310									100.0	SET ESOT	N	
		Sammons Enterprises. Inc. ESOT.	00000	61 - 1664380					DE				100.0	ISEL ESOT	N	
Samons Enterprises Inc. ESIT 100000 20-5289865 GMH, LC DE NIA GPFF Holdtoo LC Ownership 99 7 SEL ESIT N N Ownership 100 0 SEL ESIT N Ownership 100 0		Sammons Enterprises, Inc. ESOT.	00000	35-2525124					DE	NIA	GLAC Holdings, LLC.	Ownership	100 0	SEL ESOT	N	
Samons Enterprises, Inc. EST 00000 36-47/0151 Suggenhein Fund Solutions, LLC DE NIA Suggenhein Fund Solutions, LLC Ownership 100 0 SE EST N 00000 Samons Enterprises, Inc. EST 00000 45-137876 Suggenhein Enderprises, Inc. EST 00000 45-137876 Suggenhein Enderprises, Inc. EST 00000 45-137876 Suggenhein Enderprises, Inc. EST 00000 45-137876 Suggenhein Enderprises, Inc. EST 00000 45-137876 Suggenhein Enderprises, Inc. EST 00000 45-137876 Suggenhein Enderprises, Inc. EST 00000 45-137876 Suggenhein Enderprises, Inc. EST 00000 Samons Enterprises, Inc. EST 00000 55-787375 Suggenhein Enderprises, Inc. EST 00000 Samons Enterprises, Inc. EST	00000	Sammons Enterprises, Inc. ESOT.	00000						DE	NIA	GPFT Holdco, LLC	Ownership	99.7	SET ESOT	N	
	00000	Sammons Enterprises, Inc. ESOT	00000	36-4710131				Guggenheim Fund Solutions, LLC	DE	NIA	GPFT Holdco, LLC	Ownership	100.0	SET ESOT	N	
		·						GFS Management (Ireland)			Guggenheim Fund Solutions,	,				
00000 Sammons Enterprises Inc. ESDT 00000 01-062639 01	00000	Sammons Enterprises, Inc. ESOT.	00000					Limited	IRL	NIA	LLC	Ownership	100.0	SET ESOT	N	
Description Description		Sammons Enterprises, Inc. ESOT.	00000					Guggenheim Holdco Sub II, LLC		NIA			100.0	SET ESOT	N	
Samons Enterprises, Inc. ESOT, 00000. Samo	00000	Sammons Enterprises, Inc. ESOT.	00000	45-3137763					DE	N I A	GPFT Holdco, LLC	Ownership	100.0	SE ESOT	N	
00000 Samons Enterprises, Inc. ESOT 00000 55-0787375 Suggenheim Management, LLC DE NIA Management, LLC Suggenheim Advisors, LLC Suggenheim Advisors, LLC Suggenheim Advisors, LLC Ownership 100.0 SEI ESOT N 00000 Samons Enterprises, Inc. ESOT 00000 Management, LLC DE NIA Management, LLC Ownership 100.0 SEI ESOT N 00000 Samons Enterprises, Inc. ESOT 000																
Samons Enterprises, Inc. EST 00000. 56-0787375. Suggenhe Management, LLC. DE NIA Nañagement, LLC. Ounership. 100.0 SE EST. NIA Nanagement, LLC. Ounership. 100.0 SE EST. NIA Nanagement, LLC. Ounership. 100.0 SE EST. NIA Nanagement, LLC. Ounership. 100.0 SE EST. NIA Nanagement, LLC. Ounership. 100.0 SE EST. NIA Nanagement, LLC. Ounership. 100.0 SE EST. NIA Nanagement, LLC. Ounership. 100.0 SE EST. NIA Nanagement, LLC. Ounership. 100.0 SE EST. NIA Oungenhe month of the price of	00000	Sammons Enterprises, Inc. ESOT.	00000	01-0625839				Management, LLC	DE	NIA		Ownership	100.0	SE ESOT	N	
00000	1															
00000 Sammons Enterprises Inc. ESOT 00000 47-0877775 Guggenheim Advisors LLC DE NIA Management LLC Ownership 100 0 SE ESOT N 00000 Semmons Enterprises Inc. ESOT	00000	Sammons Enterprises, Inc. ESOL	00000	55 - 0787375				Guggenheim Management, LLC	DE	NIA		Ownership	100.0	SET ESOT	N	
00000 Sammons Enterprises Inc. ES0T. 000000 Sammons Enterprises Inc. ES0T. 000000 Sammons Enterprises Inc. ES0T. 000000 Sammons Enterprises Inc. ES0T. 000000 Sammons Enterprises Inc. ES0T. 000000 Sammons Enterprises Inc. ES0T. 000000 Sammons Enterprises Inc. ES0T. 000000 Sammons Enterprises Inc. ES0T. 000000 Sammons	1															
Sammons Enterprises, Inc. ESOT 00000. Sammons Enterprises, Inc. ES		Sammons Enterprises, Inc. ESOI.		47 - 0877775							Management, LLC		100.0	SE ESO	N	
Couggenheim Portfolio Company Co		Sammons Enterprises, Inc. ESUL	00000					GPC 76, LLC					100.0	SE ES0	N	
None	00000	Sammons Enterprises, Inc. ESUL	00000						DE	NIA	Guggenheim Advisors, LLC	Ownership	100.0	SET ESUI	N	
Sammons Enterprises, Inc. ESOT 00000 47-0877754. Suggenheim Portfolio Company X, LLC DE NIA Guggenheim Advisors, LLC Ownership. 100.0 SEI ESOT N Owner	00000	Commons Fotograpions Inc. FCOT	00000	04 0504000					DE	NII A	Common haring Advisor and LLC	O	100.0	OF L FOOT	N.	
00000 Sammons Enterprises Inc. ESOT 00000 47-0877754 LLC DE NIA Guggenheim Advisors LLC Ownership 100.0 SEI ESOT N Ownership	00000	Sammons Enterprises, Inc. Eson.	00000	01-0001023					ν⊏	N I A	Guggerine ili Advisors, LLG	ownership	100.0	SEI ESUI	JN	
Sammons Enterprises, Inc. ESOT. 00000 45-2348325 Estate Finance, LLC Description 100.0 SEI ESOT. No.	00000	Sammons Enterprises Inc ESAT	00000	/7 N97775/				Touggerine III Fortrollo Collipany X,	DE	NIA	Guagophoim Advisors IIC	Ownerchin	100 0	SET EGUT	N	
00000 Sammons Enterprises, Inc. ESOT. 00000 45-2348325 ESTate Finance, LLC DE NIA GPFT Holdco, LLC Guggenheim Commercial Real Estate Finance (CA), Inc. DE NIA Estate Finance, LLC Ownership. 100.0 SEI ESOT. N DE NIA Estate Finance, LLC Ownership. 100.0 SEI ESOT. N DE NIA GPFT Holdco, LLC Ownership. 100.0 SEI ESOT. N DE NIA DE STATE Finance, LLC Ownership. 100.0 SEI ESOT. N DE STATE Fin	00000	Janiiiions Litterprises, Inc. Loui	00000	47 -00777 54				Guagenheim Commercial Real		N I A	duggerine riii Auv 15015, LLC	ownersirip	100.0	OL1 L301	JV	
O0000. Sammons Enterprises, Inc. ESOT. O0000. 32-0459105. Estate Finance (CA), Inc. DE NIA. Estate Finance, LLC. Ownership. 100.0 SEI ESOT. N O0000. Sammons Enterprises, Inc. ESOT. O0000. 98-0603093. ULC. Guggenheim Partners India Limited (Cayman) O0000. Sammons Enterprises, Inc. ESOT. O0000. 26-3553951. ULC. Ownership. 100.0 SEI ESOT. N O0000. Sammons Enterprises, Inc. ESOT. O0000. 26-3553951. ULC. Ownership. 100.0 SEI ESOT. N O0000. Sammons Enterprises, Inc. ESOT. O0000. 20-5637417. Sammons Enterprises, Inc. ESOT. O0000. 98-0635974. GP India Opportunities Feeder O0000. Sammons Enterprises, Inc. ESOT. O0000. 98-0635974. GP India Opportunities Feeder Fund, L.P. Guggenheim Partners India GP, LLC. Guggenheim	00000	Sammons Enterprises Inc FSOT		45-2348325					DE	NIA	GPET Holden IIC	Ownershin	100 0	SEL ESOT	N	
00000 Sammons Enterprises, Inc. ESOT. 00000 32-0459105 Estate Finance (CA), Inc. DE NIA Estate Finance, LLC. Ownership 100.0 SEI ESOT. N Ouggenheim Partners India Holdings, LLC. Ownership 100.0 SEI ESOT. N Ouggenheim Partners India Ouggenheim Partners India Limited (Cayman) CYM. NIA Holdings, LLC. Ownership 100.0 SEI ESOT. N Ouggenheim Partners India Ownership 100.0 Ownership 100.0 SEI ESOT. N Ouggenheim Partners India Ownership 100.0 SEI ESOT. N Ouggenheim Partners India Ownership 100.0 Ownership 100.0 Ownership 100.0 Ownership 100.0 Ownership 100.0 Ownership 100.0 Ownership 100.0	00000	Commons Enterprises, Inc. Eddi.		-0 20 1 0020						1		omioi 3111p	100.0	021 2001	JV	
Sammons Enterprises, Inc. ESOT. 00000. Sammons Enterprise	00000	Sammons Enterprises Inc ESOT	00000	32-0459105					DF	NIA	Estate Finance IIC	Ownership	100 0	SEL ESOT	N	
00000. Sammons Enterprises, Inc. ESOT. 00000. 26-3419734. Holdings, LLC. DE NIA. GPFT Holdco, LLC. Ownership 100.0 SEI ESOT. N Guggenheim Partners India Holdings, LLC. Ownership 100.0 SEI ESOT. N Guggenheim Partners India Holdings, LLC. Ownership 100.0 SEI ESOT. N Holdings, LLC. Ownership 100.0 SEI ESOT. N Guggenheim Partners India GP, LLC. Ownership 100.0 SEI ESOT. N Holdings, LLC. Ownership 100.0 SEI ESOT. N SEI ESOT. N SEI ESOT. N SEI ESOT. N SEI ESOT. N SEI ESOT. N SEI ESOT. N SEI ESOT. N SEI ESOT. N SEI ESOT. N SEI ESOT. N SEI ESOT. N SEI ESOT. N SEI ESOT. N SEI ESOT. N SE		Cammono Enterprisos, 1116. E001.		O_ 0400100						1	Locato i manoo, Leo	0 milot offip		02. 2001		
Guggenheim Partners India Limited (Cayman)	00000	Sammons Enterprises Inc ESOT	00000	26-3419734					DF	NIA	GPET Holdco. LLC	Ownership	100 0	SEL ESOT	N	
00000 Sammons Enterprises, Inc. ESOT. 00000 98-0603093. Limited (Cayman) CYM NIA Holdings, LLC Ownership 100.0 SEI ESOT. N Guggenheim Partners India GP, LLC Guggenheim Partners India GP, Thomas Weisel India Opportunity O0000 Sammons Enterprises, Inc. ESOT. 00000 20-5637417. GP India Opportunities Feeder O0000 Sammons Enterprises, Inc. ESOT. 00000 98-0635974. Grund, L.P. CYM NIA LLC. Management 0.0 SEI ESOT. N GP India Opportunities Feeder Fund, L.P. CYM NIA LLC. Management 0.0 SEI ESOT. N Guggenheim Partners India GP, LLC. Guggenheim Partners India GP, LLC. Management 0.0 SEI ESOT. N Guggenheim Partners India GP, LLC. Guggenheim Partners India GP, LLC. Management 0.0 SEI ESOT. N Guggenheim Partners India GP, LLC. Guggenheim Partners India GP, LLC. Management 0.0 SEI ESOT. N Guggenheim Partners India GP, LLC. Guggenheim Partners India GP, LLC. Management 0.0 SEI ESOT. N				0						1						
Guggenheim Partners India GP, LLC. DE NIA Holdings, LLC. Guggenheim Partners India GP, Company Compa	00000	Sammons Enterprises, Inc. ESOT	00000	98-0603093					CYM	NIA	Holdings, LLC	Ownership	100.0	SET ESOT	N	
00000. Sammons Enterprises, Inc. ESOT. 00000. 26-3553951. LLČ. DE. NIA. HoTdings, LLC. Ownership. 33.3 SEI ESOT. N Thomas Weisel India Opportunity 00000. Sammons Enterprises, Inc. ESOT. 00000. 20-5637417. DE. NIA. LLČ. Guggenheim Partners India GP, LLC. Ownership. 33.3 SEI ESOT. N GP India Opportunities Feeder Fund, LP. CYM. NIA. LC. Ownership. 33.3 SEI ESOT. N Georgenheim Partners India GP, LLC. Ownership. 33.3 SEI ESOT. N Georgenheim Partne											Guggenheim Partners India	. 1				
Thomas Weisel India Opportunity Fund, L.P. DE NIA LLC. Management DE DE DE DE DE DE DE D	00000	Sammons Enterprises, Inc. ESOT.	00000	26 - 3553951				LLC	DE		Holdings, LLC	Ownership	33.3	SEI ESOT	N	
00000. Sammons Enterprises, Inc. ESOT. 00000. 20-5637417. Fund, L.P. DE. NIA LLČ. Management. 0.0 SEI ESOT. N GP India Opportunities Feeder 00000. Sammons Enterprises, Inc. ESOT. 00000. 98-0635974. Fund, LP. CYM. NIA LLC. Management. 0.0 SEI ESOT. N Guggenheim Partners India GP, LLC. Management. 0.0 SEI ESOT. N Guggenheim Partners India								Thomas Weisel India Opportunity				1				
GP India Opportunities Feeder Gym. NIA. LLC. Management. 0.0 SEI ESOT. NIA. LLC. Management. 0.0 SEI ESOT. NIA. LLC. Management. 0.0 SEI ESOT. NIA. LLC. Management. NIA. LLC. M	00000	Sammons Enterprises, Inc. ESOT.	00000	20-5637417				Fund, L.P.	DE	NIA		Management	0.0	SET ESOT	N	
00000Sammons Enterprises, Inc. ESOT. 0000098-0635974		' '						GP India Opportunities Feeder			Guggenheim Partners India GP,	· ·				
	00000	Sammons Enterprises, Inc. ESOT.	00000	98-0635974				Fund, LP	CYM	NIA	LLC	Management	0.0	SET ESOT	N	
00000 Sammons Enterprises, Inc. ESOT. 00000 26-3553827	1											-				
	00000	Sammons Enterprises, Inc. ESOT.	00000	26 - 3553827				Management, LLC	DE	NIA	Holdings, LLC	Ownership	100.0	SE ESOT	N	

1	2	3	4	5	6	7	8	9	10	11	12	13	14	15	16
						Name of					Type of Control				
						Securities					(Ownership,				
						Exchange if			Relationship		Board,	If Control is		Is an SCA	
		NAIC				Publicly	Names of	L	to		Management,	Ownership		Filing	
Group		Company		Federal	0117	Traded (U.S. or		Domiciliary		Directly Controlled by	Attorney-in-Fact,	Provide	Ultimate Controlling		
Code	Group Name	Code	Number	RSSD	CIK	International)	Or Affiliates	Location	Entity	(Name of Entity/Person) Guggenheim Partners India	Influence, Other)	Percentage	Entity(ies)/Person(s)	(Y/N)	
00000	Sammons Enterprises, Inc. ESOT.	00000	98-0602518				Guggenheim Capital Management (Asia) Private Limited	IND	NIA	Holdings, LLC	Ownership	00.0	SEI ESOT	N	
00000	Sammons Enterprises, Inc. ESOT.	00000	13-4196055				Nominee Holding Company, LLC	DE	NIA	GPFT Holdco, LLC	Ownership	100.0	SEL ESOT		
00000	Joannillons Litterprises, Inc. Loui	00000	13-4190033	-			Channel Capital Group Holdings,		N I A	GFT T HOTOGO, ELG	. Ownersinp	100.0	OLI LOUI		
00000	Sammons Enterprises, Inc. ESOT.	00000	45-2809805				Tile capital droup nordings,	DE	NIA	Nominee Holding Company, LLC	Ownerchin	38.3	SEI ESOT	N	
00000	I Sallilloris Litterprises, Tilo. Loui.	00000	43-2009003				LLU	DL	N I A	Channel Capital Group	. Ownersinp		OL LOUI		
00000	Sammons Enterprises, Inc. ESOT.	00000					Channel Capital Group LLC	DE	NIA	Holdings, LLC	Ownership	100.0	SEI ESOT	N	
00000	Sammons Enterprises, Inc. ESOT.	00000					ACEI Holdco, LLC	DE	NIA	GPFT Holdco, LLC.	Ownership.	100.0	SET ESOT	N N	
00000	Sammons Enterprises, Inc. ESOT.	00000	27-2767496				Pillar Financial, LLC.	DE	NIA	GPFT Holdco, LLC	Ownership	19.6	SET ESOT.	N N	
00000	Sammons Enterprises, Inc. ESOT.	00000	27 - 2767591				Pillar Multifamily, LLC	DE	NIA	Pillar Financial, LLC	Ownership.	100.0	SET ESOT	N N	
	- Commission Enterprised, 1110. E001.		1 - 2, 0, 00 ,				Cohen Financial Services (DE).		1	The state of the s			02. 2001	' -	
00000	Sammons Enterprises, Inc. ESOT.	00000	1				LLC.	DE	NIA	Pillar Financial, LLC	Ownership	100 0	SEI ESOT	N	
00000	Sammons Enterprises Inc ESOT	00000					GI Holdco II LLC.	DE	NIA	Guggenheim Partners, LLC	Ownership	100.0	SET ESOT	N	
00000	Sammons Enterprises, Inc. ESOT. Sammons Enterprises, Inc. ESOT.	00000	47 - 2601294				GI Holdco II Sub LLC	DE		GI Holdco II LLC	Ownership	100.0	SET ESOT	N	
00000	Sammons Enterprises, Inc. ESOT.	00000					GI Holdco LLC	DE		GI Holdco II LLC	Ownership	100.0	SET ESOT	N	
							Guggenheim Partners Investment								
00000	Sammons Enterprises, Inc. ESOT	00000	27 - 1566073				Management Holdings, LLC	DE	N I A	GI Holdco LLC	Ownership	99.5	SET ESOT	N .	
	' '						Guggenheim Partners Investment				'				
00000	Sammons Enterprises, Inc. ESOT.	00000	27 - 1566073				Management Holdings, LLC	DE	NIA	GMI GPIMH, LLC	. Management	0.0	SET ESOT	N	
										Guggenheim Partners					
00000	Sammons Enterprises, Inc. ESOT.	00000	35-2476100				AT Funding Note Issuer, LLC	DE	NIA	Investment Management, LLC	.Management	0.0	SET ESOT	N	
	·									Guggenheim Partners					
00000	Sammons Enterprises, Inc. ESOT.	00000	45-2746953				Internet Radio Funding, LLC	DE	NIA	Investment Management, LLC	Management	0.0	SET ESOT		
										Guggenheim Partners					
00000	Sammons Enterprises, Inc. ESOT.	00000	90-1008179				Internet Radio Funding II, LLC	DE	NIA	Investment Management, LLC	Management	0.0	SEI ESOT	. N .	
										Guggenheim Partners					
00000	Sammons Enterprises, Inc. ESOT.	00000					AECORN, LLC	DE	NIA	Investment Management, LLC	.Management	0.0	SEI ESOT	. N .	
										Guggenheim Partners					
00000	Sammons Enterprises, Inc. ESOT.	00000	81-3818222				CSCN LLC.	DE	NIA	Investment Management, LLC	Management	0.0	SEI ESOT	. N .	
00000		00000					EIM MILLO	55		Guggenheim Partners		400.0	051 5007		
00000	Sammons Enterprises, Inc. ESOT.	00000	84-3882697				Rosales Funding LLC.	DE	NIA	Investment Management, LLC	Ownership	100.0	SEI ESOTSEI ESOT		
00000	Sammons Enterprises, Inc. ESOT.	00000		-				DE DE	NIA	Rosales Holdco LLC	Ownership	19.8	ISEL ESOT	- N	
00000	Sammons Enterprises, Inc. ESOT.	00000	84-3882697				Rosales Funding LLC	⊅⊏	NIA	Guggenheim Partners	Ownership		DE1 E001	- ^{JN} -	
00000	Sammons Enterprises, Inc. ESOT.	00000	84-3882697				Rosales Funding LLC	DE	NIA	Investment Management, LLC	Management	0.0	SEI ESOT	N.	
00000	Janinons Enterprises, Inc. ESUL	00000	04-300209/				nosates fulluling LLG	DE	N I A	Guggenheim Partners	. management	۵. لا	DE1 E001	- ^N -	
00000	Sammons Enterprises, Inc. ESOT.	00000	84-3904333				Rosales Holdco LLC	DE	NIA	Investment Management, LLC	Management	0.0	SEI ESOT	N	
00000	Sammons Enterprises, Inc. ESOT.	00000	84-3888862				Ulmus Funding LLC	DE	NIA	ETUR C-G LLC	Ownership	10 0	SEL ESOT	- I	
00000	Sammons Enterprises, Inc. ESOT.	00000	84-3888862	-			Ulmus Funding LLC	DE	NIA	Ulmus Holdco LLC	Ownership	76.5	SEI ESOT	- N	
00000	Commons Enterprises, Inc. Ecol.	00000	. 0-7 '0000002				Johnson andring ELO			Guggenheim Partners	. o #1101 3111 p		OL1 L001		
00000	Sammons Enterprises, Inc. ESOT.	00000	84-3888862				Ulmus Funding LLC	DE	N I A		.Management	0.0	SET ESOT	N	
00000	Commono Enterprises, Inc. E001.	00000					ormas ranaring EE0			Guggenheim Partners	, managomorre		OE1 E001		
00000	Sammons Enterprises, Inc. ESOT.	00000	84-3925515				Ulmus Holdco LLC	DE	NIA	Investment Management, LLC	Management	0.0	SEI ESOT	N	
			1]]]	Guggenheim Partners]			1	
										Investment Management					
00000	Sammons Enterprises, Inc. ESOT.	00000	90-0421378				GC Orpheus Investors, LLC	DE	NIA	Holdings, LLC	Ownership.	21.7	SEI ESOT	N	
00000	Sammons Enterprises, Inc. ESOT.	00000	90-0421378				GC Orpheus Investors, LLC	DE		Guggenheim Partners, LLC	Management	0.0	SET ESOT.	N	
										, , , , , , , , , , , , , , , , , , , ,					

1	2	3	4	5	6	7 Name of	8	9	10	11	12 Type of Control	13	14	15	16
						Securities					(Ownership,				
						Exchange if			Relationship		Board,	If Control is		Is an SCA	
Group		NAIC Company	ID	Federal		Publicly Traded (U.S. or	Names of Parent, Subsidiaries	Domiciliary	to Reporting	Directly Controlled by	Management, Attorney-in-Fact,	Ownership Provide	Ultimate Controlling	Filing Required?	
Code	Group Name	Code	Number	RSSD	CIK	International)	Or Affiliates	Location		(Name of Entity/Person)			Entity(ies)/Person(s)		*
						,				Guggenheim Partners	,	, ,	, , ,	, ,	
00000	Sammons Enterprises, Inc. ESOT.	00000					GIES Managing Member, LLC	DE	NIA	Investment Management, LLC	Ownership	100.0	SEI ESOT	N	
00000	Sammons Enterprises, Inc. ESOT	00000	84-1777067				GIES Investment. LLC	DE	NIA	Guggenheim Partners Investment Management, LLC	Management	0.0	SEI ESOT.	N	
00000	cammons Enterprises, me. 2001.	00000	1777007				O'LO TIWOSTIMOTT, LLO			Guggenheim Partners	mariagomorre				
00000	Sammons Enterprises, Inc. ESOT.		83-3766718				GIES Holdco, LLC	DE	NIA	Investment Management, LLC			SEI ESOT	N	
00000	Sammons Enterprises, Inc. ESOT.	00000	83-3780564				GIES, LLC	DE	NIA	GIES Holdco, LLC Guggenheim Partners	Ownership	89.8	SEI ESOT	N	
00000	Sammons Enterprises, Inc. ESOT	00000	83-3780564				GIES. LLC	DE	NIA	Investment Management, LLC	Management	0.0	SEL ESOT	l N	
00000			00 01 0000 1				0.20, 220			Guggenheim Partners	aragomorre		02. 200		
										Investment Management					
00000	Sammons Enterprises, Inc. ESOT.	00000	38-3975034				GPIMH Sub, LLC	DE	NIA	Holdings, LLCGuggenheim Partners	Ownership	100.0	SEI ESOT	N	
										Investment Management					
00000	Sammons Enterprises, Inc. ESOT.	00000	38-4089233				GPIMH Sub Holdco, Inc	DE	NIA	Holdings, LLC	Ownership	100.0	SEI ESOT	N	
00000	0	00000	00 0500047				Guggenheim Partners Europe	IRL		OD IMIL Outs Haldes Las	0	400.0	051 5007		
00000	Sammons Enterprises, Inc. ESOT.	00000	98-0530847				Limited Guggenheim Partners Fund	IKL	NIA	GPIMH Sub Holdco, Inc	Ownership	100.0	SEI ESOT	N	
00000	Sammons Enterprises, Inc. ESOT.	00000					Management (Europe) Limited	IRL	NIA	GPIMH Sub Holdco, Inc	Ownership	100.0	SEI ESOT	N	
	•									Guggenheim Partners	i i				
00000	Sammons Enterprises, Inc. ESOT.	00000	00 0644052				Guggenheim Partners Investment Management. LLC	DE	NIA	Investment Management	Ownership	00.0	SEL ESOT	N	
00000	Samillons Enterprises, Inc. ESOI.	00000	00-0044000				Guggenheim Partners Investment	ν⊏		HOTUTINGS , LLC	. Ownersinp	99.9	SET ESUT	N	
00000	Sammons Enterprises, Inc. ESOT.	00000	27 - 1566073				Management, LLC.	DE	NIA		Management	0.0	SEI ESOT	N	
00000		00000	05 0470000					DE		Guggenheim Partners	l.,		051 5007	,	
00000	Sammons Enterprises, Inc. ESOT.	00000	35-24/6386				I-SAIL, LLC	JDE	NIA	Investment Management, LLC Guggenheim Partners	Management	J	SEI ESOT	N	
00000	Sammons Enterprises, Inc. ESOT.	00000					SAIL 4 VFN NOTE ISSUER, LLC	DE	NIA	Investment Management, LLC	Management	0.0	SEI ESOT	N	
	_ ' . '		 							Guggenheim Partners		l			
00000	Sammons Enterprises, Inc. ESOT.	00000	90-0980791				SAILS-3, LLC.	DE	NIA	Investment Management, LLC Guggenheim Partners	Management	J0.0	SEI ESOT	N	
00000	Sammons Enterprises, Inc. ESOT.	00000					MERLIN Series 2015-A LLC	DE	NIA	Investment Management, LLC	Management	0.0	SEI ESOT	N	
	·									Guggenheim Partners					
00000	Sammons Enterprises, Inc. ESOT.	00000					MERLIN Series 2015-B LLC	DE	NIA	Investment Management, LLC	Management	0.0	SEI ESOT	N	
00000	Sammons Enterprises, Inc. ESOT.	00000					MERLIN Series 2015-C LLC	DE	NIA	Guggenheim Partners Investment Management, LLC	Management	0.0	SEI ESOT	N	
	' '									Guggenheim Partners					
00000	Sammons Enterprises, Inc. ESOT.	00000					REST, LLC	DE	NIA	Investment Management, LLC	Management	0.0	SEI ESOT	N	
00000	Sammons Enterprises, Inc. ESOT	00000	81-0935545				REST-NY, LLC	DE		Guggenheim Partners Investment Management, LLC	Management	0.0	SEI ESOT	NI NI	
00000	oaiiiiona Liiterpriaes, iiic. E301.	00000	01-0333343						N I M	Guagenheim Partners	. manayomont			JN	
00000	Sammons Enterprises, Inc. ESOT.	00000					SAILES 4-0, LLC	DE	NIA	Investment Management, LLC	Management	0.0	SEI ESOT	N	
00000	Common Fotomorios In 5007	00000					Caria Fundina II C		ALL A	Guggenheim Partners	O	100.0	051 5007		
00000	Sammons Enterprises, Inc. ESOT. Sammons Enterprises, Inc. ESOT.	00000					Corio Funding, LLC Corio RR Funding, LLC	DE		Investment Management, LLC Corio Funding, LLC	Ownership Ownership.	100.0 100.0	SEI ESOTSEI ESOT	N NI	
00000	Sammons Enterprises, Inc. ESOT	00000					Corio RR Finance Co., LLC	DE	NIA	Corio RR Funding, LLC	Ownership	100.0	SET ESOT	N	
00000	Sammons Enterprises, Inc. ESOT	00000					Corio RR Finance Co2, LLC	DE	NIA	Corio RR Funding, LLC	Ownership	100.0	SEI ESOT	N	

1	2	3	4	5	6	7 Name of	8	9	10	11	12 Type of Control	13	14	15	16
						Securities			L		(Ownership,			l	
		NAIO				Exchange if			Relationship		Board,	If Control is		Is an SCA	
Group		NAIC Company	ID	Federal		Publicly Traded (U.S. or	Names of Parent, Subsidiaries	Domiciliary	to Reporting	Directly Controlled by	Management, Attorney-in-Fact,	Ownership Provide	Ultimate Controlling	Filing Required?	
Code	Group Name	Code	Number	RSSD	CIK	International)	Or Affiliates	Location	Entity	(Name of Entity/Person)	Influence, Other)		Entity(ies)/Person(s)	(Y/N)	*
Code	Group Name	Code	Number	NOOD	OIIX	international	Of Affiliates	Location	Littly	Guggenheim Partners	initidence, Other)	rercentage	Littly(les)/i erson(s)	(1/14)	
							Guggenheim Partners Advisors.			Investment Management					
00000	Sammons Enterprises, Inc. ESOT.	00000	32-0489340				LLČ	DE	NIA	Holdings, LLC	Ownership	100.0	SEI ESOT	N	
	' '									Guggenheim Partners	i i				
00000	Sammons Enterprises, Inc. ESOT.	00000	27 - 1566193				GPAM Holdings II, LLC	DE	NIA	Investment Management, LLC	Ownership	100.0	SEI ESOT	N	
							Guggenheim Partners			Guggenheim Partners					
00000	0	00000	00 0500404				Opportunistic Investment Grade	OVM	NII A	Opportunistic Investment	M		051 5007		
00000	Sammons Enterprises, Inc. ESOT.	00000	98-0598461				Securities Master Fund, Ltd	CYM	NIA	Grade Securities Fund, Ltd Guggenheim Partners	Management		SEI ESOT	N	
										Opportunistic Investment					
										Grade Securities Master Fund.					
00000	Sammons Enterprises, Inc. ESOT.	00000					ETUR C-G LLC	DE	NIA	Ltd	Ownership	100 0	SEI ESOT	l N	
	' '									Guggenheim Partners	0 11101 0111 p				
00000	Sammons Enterprises, Inc. ESOT.	00000					ETUR C-G LLC	DE	NIA	Investment Management, LLC	Management	0.0	SEI ESOT	N	
	·									Guggenheim Partners					
00000	Sammons Enterprises, Inc. ESOT.						ETUR C-B LLC.	DE CYM	NIA		Management	0.0	SEI ESOT	N	
00000	Sammons Enterprises, Inc. ESOT.	00000					NZCG Feeder 1, L.P.	CYM	NIA	GPIM Holdings VIII, Ltd	Management	0.0	SEI ESOT	N	
00000	0	00000					ODIM Hald'ana VIII I I II	OVM	NII A	Guggenheim Partners	0	400.0	051 5007		
00000	Sammons Enterprises, Inc. ESOT.	00000					GPIM Holdings VIII, Ltd Guggenheim Aircraft Opportunity	CYM	NIA	Investment Management, LLC Guggenheim Partners	Ownersnip	100.0	SEI ESOT	N	
00000	Sammons Enterprises, Inc. ESOT.	00000	36-4747864				GP, LLC	DE	NIA	Investment Management, LLC	Ownerchin	100.0	SEI ESOT.	l N	
00000	oaninons Enterprises, inc. 2001.	00000	30-4747004				Guggenheim Aircraft Opportunity			Guggenheim Aircraft	. Owner sirrp	100.0	OL1 L001		
00000	Sammons Enterprises, Inc. ESOT.	00000	90-0912854				Fund, L.P.	DE	NIA	Opportunity GP, LLC	Management	0.0	SEI ESOT	N	
							Guggenheim Aircraft Opportunity		1	Guggenheim Aircraft					
00000	Sammons Enterprises, Inc. ESOT.	00000	30-0756810				Master Fund, L.P	DE	NIA	Opportunity GP, LLC	Management	0.0	SET ESOT	N	
										Guggenheim Aircraft					
00000	Sammons Enterprises, Inc. ESOT.	00000					GX 9568 Holdings I, LLC	DE	NIA	Opportunity Master Fund, L.P	Ownership	100.0	SEI ESOT	N	
00000	0	00000					07.0500 11-1-11		NII A	Guggenheim Aircraft	0	400.0	SEI ESOT		
00000	Sammons Enterprises, Inc. ESOT. Sammons Enterprises, Inc. ESOT.						IGX 9568 Holdings II, LLCIGIobal 6000 9568 Limited LDC	DE	NIA	Opportunity Master Fund, L.P., GX 9568 Holdings I, LLC	Ownership	100.0	SEL ESOT	N	
00000	Sammons Enterprises, Inc. ESOT.	00000					Global 6000 9568 Limited LDC	CYM	NIA	IGX 9568 Holdings II, LLC	Ownership		ISEL ESOT	NI	
00000	oaninons Enterprises, inc. 2001.	00000					Totobat 0000 9300 Etilited Ebc			Guggenheim Partners	. Owner sirrp		OL1 L001		
							Guggenheim Global Investments			Investment Management					
00000	Sammons Enterprises, Inc. ESOT.	00000					Public Limited Company	IRL	NIA	Holdings, LLC	Ownership	100.0	SEI ESOT	N	
	' '						Guggenheim Global Investments			Guggenheim Partners Fund					
00000	Sammons Enterprises, Inc. ESOT.	00000					Public Limited Company	IRL	NIA	Management (Europe) Limited	Management	0.0	SEI ESOT	N	
							Guggenheim Partners								
							Opportunistic Investment Grade								
00000	Commono Enternrisco Inc. FCOT	00000	27 1750605				Securities Private Pensions	DF	NIA	Guggenheim Partners	Managamant		SEI ESOT.	N.	
00000	Sammons Enterprises, Inc. ESOT.	UUUUU	31 - 17 09090				Fund, LLCGuggenheim Partners		N I A	Investment Management, LLC	ımanayenlent		DE1 E901		
							Opportunistic Investment Grade			Guggenheim Partners					
00000	Sammons Enterprises, Inc. ESOT.	00000	32-0450778	1			Securities Fund 2015. LLC	DE	NIA	Investment Management, LLC	Management	0.0	SEI ESOT	N	
			0.00//0				Guggenheim Partners]	13 timorit inariagomorit, ELU		1			
							Opportunistic Investment Grade			Guggenheim Partners					
00000	Sammons Enterprises, Inc. ESOT.	00000	26-2886445				Securities Fund, LLC	DE	NIA	Investment Management, LLC	Management	0.0	SEI ESOT	N	
1				1			Guggenheim Private Debt Fund			Guggenheim Partners					
00000	Sammons Enterprises, Inc. ESOT.	00000	32-0466249				2.0 Managing Member, LLC	DE	NIA	Investment Management, LLC	Ownership	J100 . 0	SEI ESOT	[N]	

Guggenheim Private Debt Fund Cougenheim Private Debt Fund	nip Filing Filing Required?
Securities Securities Exchange if Publicly Names of Parent, Subsidiaries Domiciliary Security Se	Description Description
Summons Enterprises, Inc. ESOT. Code Company Code Composition Code Company Code C	Description Description
Group Group Name Group	Description Description
Group Code Group Name Code Number RSSD CIK International) Sammons Enterprises, Inc. ESOT. 00000. Sammons Enterprises, Inc. ESOT. 00000	Ultimate Controlling Required? (Y/N) *
Code Group Name Code Number RSSD CIK International) Or Affiliates Location Entity (Name of Entity/Person) Influence, Other) Percental Guggenheim Private Debt Fund (O0000. Sammons Enterprises, Inc. ESOT. O0000. 37-1784155. O0000. 37-1784155. O0000. 37-1784155. O0000. 37-1784155. O0000. Sammons Enterprises, Inc. ESOT. O0000. Sammons Enterprises, Inc. ESOT. O0000. 81-3149694. O0000. Sammons Enterprises, Inc. ESOT. O0000. 36-4810710. O0000. Sammons Enterprises, Inc. ESOT. O0000. Sammon	age Entity(ies)/Person(s) (Y/N) * .0 SEI ES0T .N .0 SEI ES0T .N .0 SEI ES0T .N .0 SEI ES0T .N
Guggenheim Private Debt Fund Note Issuer 2.0, LLC. DE NIA 2.0 Managing Member, LLC. Guggenheim Private Debt Fund O0000. Sammons Enterprises, Inc. ESOT. 00000. 81-3149694. O0000. Sammons Enterprises, Inc. ESOT. 00000. 81-3149694. O0000. Sammons Enterprises, Inc. ESOT. 00000. 36-4810710. O0000. Sammons Enterprises, Inc. ESOT. 00000. 36-4810710. O0000. Sammons Enterprises, Inc. ESOT. 00000. 36-4810710. O0000. Sammons Enterprises, Inc. ESOT. 00000. 36-4810710. O0000. Sammons Enterprises, Inc. ESOT. 00000. 36-4810710. O0000. Sammons Enterprises, Inc. ESOT. 00000. 81-2077566. O0000. Sammons Enterprises, Inc. ESOT. 00000. 81-2077566. O0000. Sammons Enterprises, Inc. ESOT. 00000. 81-2077566. O0000. Sammons Enterprises, Inc. ESOT. 00000. 81-2077566. O00000. Sammons Enterprises, Inc. ESOT. 00000. 81-2077566. O0000. Sammons Enterprises, Inc. ESOT. 00000. 81-2077566. O0000. Sammons Enterprises, Inc. ESOT. 00000. 81-2077566. O0000. Sammons Enterprises, Inc. ESOT. 00000. 81-2077566. O0000. Sammons Enterprises, Inc. ESOT. 00000. 81-2077566. O0000. Sammons Enterprises, Inc. ESOT. 00000. 81-2077566. O0000. Sammons Enterprises, Inc. ESOT. 00000. 81-2077566. O0000. Sammons Enterprises, Inc. ESOT. 00000. 81-2077566. O0000. Sammons Enterprises, Inc. ESOT. 00000. 81-2077566. O0000. Sammons Enterprises, Inc. ESOT. 00000. 81-2077566. O0000. Sammons Enterprises, Inc. ESOT. 00000. 81-2077566. O0000. Sammons Enterprises, Inc. ESOT. 00000. 81-2077566. O0000. Sammons Enterprises, Inc. ESOT. 00000. 81-2077566. O00000. Sammons Enterprises, Inc. ESOT. 00000. 81-2077566. O0000. Sammons Enterprises, Inc. ESOT. 00000. 81-2077566. O0000. Sammons Enterprises, Inc. ESOT. 00000. 81-2077566. O0000. Sammons Enterprises, Inc. ESOT. 00000. 81-2077566. O0000. Sammons Enterprises, Inc. ESOT. 00000. 81-2077566. O0000. Sammons Enterprises, Inc. ESOT. 00000. 81-2077566. O0000. Sammons Enterprises, Inc. ESOT. 00000. 81-2077566. O0000. Sammons Enterprises, Inc. ESOT. 00000. 81-2077566. O0000. Sammons Enterprises, Inc. ESOT. 0000	.0 SEI ESOT
00000. Sammons Enterprises, Inc. ESOT. 00000. 37-1784155.	.0 SEI ESOT
Guggenheim Private Debt Fund 2.0-1, LLC. O0000. Sammons Enterprises, Inc. ESOT. O0000. Sammons	.0 SEI ESOT
Guggenheim Private Debt Fund 2.0, LtC. DE. NIA 2.0 Managing Member, LtC. Management 2.0, Ltd. Guggenheim Private Debt Fund 2.0, Ltd. Gu	.0 SEI ESOT
00000. Sammons Enterprises, Inc. ESOT. 00000. 36-4810710. 2.0 LtC. Guggenheim Private Debt Fund 2.0, Ltd. CYM. NIA. 2.0 Managing Member, LtC. Management 00000. Sammons Enterprises, Inc. ESOT. 00000. 81-2077566. 2.0 LtC. Guggenheim Private Debt Master Fund 2.0, LtC. Guggenheim Private Debt Master Fund 2.0, LtC. DE. NIA. 2.0 Managing Member, LtC. Management 00000. Sammons Enterprises, Inc. ESOT. 00000. 81-2077566. 54-2077566	.0 SEI ESOTN
Guggenheim Private Debt Fund 2.0, Ltd. CYM. NIA 2.0 Managing Member, LLC. Management 00000. Sammons Enterprises, Inc. ESOT. 00000. Sammons Enterprises, Inc. ESOT. 00000. 81-2077566. Guggenheim Private Debt Master Fund 2.0, LLC. DE NIA 2.0, Ltd. Ownership. 74 Guggenheim Private Debt Fund 2.0, LLC. DE NIA 2.0, Ltd. Ownership. 12	.0 SEI ESOTN
00000. Sammons Enterprises, Inc. ESOT. 00000. Sammons Enterprises, Inc. ESOT. 00000. 81-2077566. 2.0, Ltd. Cym. NIA. 2.0 Managing Member, LLC. Management 00000. Sammons Enterprises, Inc. ESOT. 00000. 81-2077566. DE NIA. 2.0, Ltd. Ownership. 74 Guggenheim Private Debt Master Fund 2.0, LLC. DE NIA. 2.0, Ltd. Ownership. 12 NIA. 2.0, Ltd. Ownership. 2.0, Ltd.	
Guggenheim Private Debt Master O0000. Sammons Enterprises, Inc. ESOT. O0000. 81-2077566. Fund 2.0, LLC. DE NIA. 2.0, Ltd. Ownership. 74 Guggenheim Private Debt Master Guggenheim Private Debt Master Fund 2.0, LLC. DE NIA. 2.0, LLC. Ownership. 12	
00000 Sammons Enterprises, Inc. ESOT 00000 81-2077566 Fund 2.0, LLC DE NIA 2.0, Ltd Ownership 74 Guggenheim Private Debt Master Guggenheim Private Debt Fund 12 Ownership 13 Ownership 14 Ownership 15 Own	.6 SEI ESOTN
Guggenheim Private Debt Master Guggenheim Private Debt Fund 2.0. LLC. Ownership 12.0. LLC. Ow	.0 021 2001
00000 Sammons Enterprises, Inc. ESOT 00000 81-2077566 00000 81-2077566 00000 12.0	
	.4 SEI ESOTN
Guggenheim Private Debt Master Guggenheim Private Debt Fund	
	.1 SE ESOTN
Guggenheim Private Debt Master Guggenheim Private Debt Fund	
	.0 SE ESOT
Guggenheim Private Debt MFLTB Guggenheim Private Debt O0000. Sammons Enterprises, Inc. ESOT. 00000. 38-4028256. 2.0, LLC. DE NIA. Master Fund 2.0, LLC. Ownership. 100	.0 SEI ESOTN
Guggenheim Private Debt Fund Guggenheim Partners	.U SET ESUT
00000Sammons Enterprises, Inc. ESOT. 00000	.0 SEI ESOTN
Guggenheim Partners	
	.0 SE ESOTN
Guggenheim Partners	
	.0 SEI ESOT
Guggenheim Partners Guggenheim Partners DE NIA Investment Management, LLC. Management 00000	.0 SEI ESOTN
00000 Sammons Enterprises, Inc. ESOT. 00000 30-0887520 5180-2 CLO LP DE NIA Investment Management, LLC Management 00000 Sammons Enterprises, Inc. ESOT. 00000 06-1566500 Bingham CDO L.P CYM NIA GIM GP Ltd Management 00000 06-1566500 Management 00000 06-1566500 DE NIA Investment NIA GIM GP Ltd Management 00000 06-1566500 Management 00000 06-1566500 Management 00000 06-1566500 00000 06-1566600 00000 06-1566600 00000 06-1566600 00000 06-1566600 00000 06-1566600 00000 06-1566600	.0 SE1 ES01
Guggenheim Partners	.0 961 6001
00000. Sammons Enterprises, Inc. ESOT, 00000. Copper River CLO Ltd. CYM. NIA. Investment Management, LLC. Management	.0 SEI ESOTN
Guggenheim Partners	
	.0 SE ESOT
Guggenheim Partners	0 051 5007
00000 Sammons Enterprises, Inc. ESOT 00000 84-2623504 GIBSL CN, LLC DE NIA Investment Management, LLC Management 00000 Guggenheim Partners	.0 SEI ESOTN
	.0 SEI ESOTN
Guggenheim Partners Guggenheim Partners	.0 0L1 L001
00000Sammons Enterprises, Inc. ESOT. 0000045-2943395	.0 SEI ESOTN
	.0 SE ESOTN
Guggenheim High-Yield Plus Fund Guggenheim Partners	0 051 5007
	.0 SE ESOTN
Guggenheim High-Yield Plus Fund Guggenheim Partners O0000	.0 SEI ESOTN
Guggenheim High-Yield Plus Guggenheim Partners Guggenheim High-Yield Plus Guggenheim Partners	.U OL EOU
00000. Sammons Enterprises, Inc. ESOT. 00000. Management Management, LLC. Management 00000. Sammons Enterprises, Inc. ESOT. 00000. Management 00000. Master Fund SPC. Section 1.1.	.0 SEI ESOTN
Guggenheim Partners	
00000	.0 SEI ESOTN

1	2	3	4	5	6	7	8	9	10	11	12	13	14	15	16
						Name of					Type of Control				
						Securities					(Ownership,				
		NAIG				Exchange if			Relationship		Board,	If Control is		Is an SCA	
Group		NAIC Company	ID	Federal		Publicly Traded (U.S. or	Names of Parent. Subsidiaries	Domiciliarv	to Reporting	Directly Controlled by	Management, Attorney-in-Fact,	Ownership Provide	Ultimate Controlling	Filing Required?	
Code	Group Name	Code	Number	RSSD	CIK	International)	Or Affiliates	Location	Entity	(Name of Entity/Person)			Entity(ies)/Person(s)	(Y/N)	*
Code	Group Name	Code	Number	ROOD	OIIX	international)	Of Affiliates	Location	Littly	Guggenheim Partners	militaerice, Other)	rercentage	Littly(les)/i elsoli(s)	(1/14)	
00000	Sammons Enterprises, Inc. ESOT	00000	46-2991676				Guggenheim Loan Fund, LLC	DE	NIA		Management	0.0	SEI ESOT	l N	
							Guggenheim NSA Napoli-Mirabella			Guggenheim Partners	1				
00000	Sammons Enterprises, Inc. ESOT.	00000					Trust 2019	DE	NIA	Investment Management, LLC	Management	0.0	SEI ESOT	N	
							Guggenheim Private Debt Fund			Guggenheim Partners					
00000	Sammons Enterprises, Inc. ESOT.	00000					Managing Member, LLC	DE	NIA	Investment Management, LLC	Ownership	100.0	SEI ESOT	N	
00000	0	00000	00 0045000				Guggenheim Private Debt Fund,	DE	ALL A	Guggenheim Private Debt Fund	M 4	0.0	051 5007		
00000	Sammons Enterprises, Inc. ESOT.	00000	90-0815983	-			Guggenheim Private Debt Master	DE	NIA	Managing Member, LLC Guggenheim Private Debt Fund	Management	0.0	SEI ESOT	N	
00000	Sammons Enterprises, Inc. ESOT	00000	32-0374613				Fund. LLC	DE	NIA		Management	0.0	SET ESOT.	l N	
00000	Joannions Enterprises, me. 2001.	00000	02-007-010				Guggenheim Private Debt Fund.	DL		Guggenheim Private Debt Fund	managoniont		OL1 L001		
00000	Sammons Enterprises, Inc. ESOT.	00000	61-1758762				Ltd.	CYM	NIA	Managing Member, LLC	Management	0.0	SEI ESOT	l N	
							Guggenheim Private Debt Fund		1	Guggenheim Private Debt Fund,					
00000	Sammons Enterprises, Inc. ESOT.	00000	26-2254634				Trinity Investco, LLC	DE	NIA	Ltd.	Ownership	100.0	SEI ESOT	N	
							Guggenheim Private Debt Master			Guggenheim Private Debt Fund	ļ			ll	
00000	Sammons Enterprises, Inc. ESOT.	00000	61 - 1758762				Fund Investco III, LLC	DE	NIA	Managing Member, LLC	Management	0.0	SET ESOT	N	
00000	0	00000	00 0004040				Guggenheim Private Debt Fund	DE	ALL A	Guggenheim Private Debt Fund		0.0	051 5007		
00000	Sammons Enterprises, Inc. ESOT.	00000	26-3304818				Note Issuer, LLCGuggenheim Private Debt Fund	DE	NIA	Managing Member, LLC Guggenheim Private Debt Fund,	Management		SEI ESOT	N	
00000	Sammons Enterprises, Inc. ESOT.	00000	52-2144923				Throne Investco, LLC	DE	NIA	Ltd.	Ownership	100 0	SET ESOT	l N	
00000	Joannions Enterprises, Inc. Econ.	00000	02-2144020				Guggenheim Private Debt Fund	DL		Guggenheim Private Debt Fund	. Owner sirrp	100.0	OL LOU		
00000	Sammons Enterprises, Inc. ESOT.	00000	26-0898051				Throne Investco, LLC	DE	NIA	Managing Member, LLC	Management	0.0	SEI ESOT	l N	
	' ´						Iron Hill CLO Designated			Guggenheim Partners Europe					
00000	Sammons Enterprises, Inc. ESOT.	00000	98 - 1231263				Activity Company	IRL	NIA	Limited	Management	0.0	SEI ESOT	N	
							l., <u>-</u> .,			Guggenheim Partners	l			l	
00000	Sammons Enterprises, Inc. ESOT.	00000	20-0158747				Kennecott Funding Ltd	CYM	NIA		Management	0.0	SEI ESOT	N	
00000	Sammons Enterprises, Inc. ESOT.	00000	20-3577179				AMC Investor Holdings LLC	DE	NIA	Guggenheim Partners Investment Management, LLC	Managamant	0.0	SET ESOT	l N	
00000	l sammons Enterprises, mc. Eson.	00000	20-3377 179	-			I ANNO THIVESTON HONORINGS ELG	DE	N I A	Guggenheim Partners	. Manayement		SET ESUT	JN	
00000	Sammons Enterprises, Inc. ESOT.	00000					Bronco Media MM LLC	DE	NIA	Investment Management, LLC	Ownership	100 0	SEI ESOT	l N	
	Commission	00000					2.0.00		1	Guggenheim Partners			02. 200		
00000	Sammons Enterprises, Inc. ESOT	00000	36-4917915				Magma WCFF II Ltd	CYM	NIA	Investment Management, LLC	Management	0.0	SEI ESOT	N	
	<u> </u>						<u></u>		l	Guggenheim Partners	l				
00000	Sammons Enterprises, Inc. ESOT.	00000	20-8144136	-[NZC Guggenheim Fund Limited	CYM	NIA	Investment Management, LLC	Management	0.0	SEI ESOT	N	
00000	Commono Entornaissa Las 5007	00000	00 0500045				N7C Cuggophoim Fired LLC	pr-	NI LA	Guggenheim Partners	Managament	0.0	SEI ESOT	A.1	
00000	Sammons Enterprises, Inc. ESOT.	UUUUU	80-0586015	-			NZC Guggenheim Fund LLC NZC Guggenheim Master Fund	DE	NIA	Investment Management, LLC Guggenheim Partners	Management	J	DE1 E001	N	
00000	Sammons Enterprises, Inc. ESOT	00000	61-1879383				ILimited	CYM	NIA	Investment Management, LLC	Management	0.0	SET ESOT	N	
00000	Sammons Enterprises, Inc. ESOT.	00000	36-4464896				Heroult Holdinas LLC	DE	NIA	NZC Guggenheim Fund Limited	Ownership	100 0	SET ESOT.	N N	
00000	Sammons Enterprises, Inc. ESOT.	00000	90-0135327				GHW Holdco, LLČ	DE	NIA	NZC Guggenheim Fund LLC	Ownership	66.7	SEI ESOT	N	
00000	Sammons Enterprises, Inc. ESOT.		98 - 1473135				BBEP Legacy Holdings, LLC	DE	NIA	NZC Guggenheim Fund Limited	Ownership	100.0	SEI ESOT	N	
1	<u> </u>								1	NZC Guggenheim Master Fund	l				
00000	Sammons Enterprises, Inc. ESOT.	00000	77 - 0709769	-			NZCG Funding Ltd	CYM	NIA	Limited	Ownership	100.0	SEI ESOT	N	
00000	Sammons Enterprises, Inc. ESOT.	00000	98 - 1374616	-			NZCG Funding LLC	DE	NIA	NZCG Funding Ltd.	Ownership	100.0	SEI ESOT	N	
00000	Sammons Enterprises, Inc. ESOT.	00000	20-3422885				Orpheus Funding LLC	DE	NIA	Guggenheim Partners Investment Management, LLC	Management	0.0	SEI ESOT	NI NI	
00000	Janinions Litterprises, Inc. E501.	00000	ZU-J4ZZ00U				Torphous runumy LLG		N 1 A	Guggenheim Partners	manayoniont	J	OL1 LOUI	JN	
00000	Sammons Enterprises, Inc. ESOT.	00000	20-3423059				Orpheus Holdings LLC	DE	NIA	Investment Management, LLC	Management	0.0	SET ESOT	N	
	1001.	00000	1-0 0 120000	-1			1 p		4	Cottainorit mariagomorit, ELO	1aa.goo	1	10=. =001	1	

1	2	3	4	5	6	7 Name of Securities	8	9	10	11	12 Type of Control (Ownership.	13	14	15	16
						Exchange if			Relationship		Board,	If Control is		Is an SCA	
		NAIC				Publicly	Names of		to		Management,	Ownership		Filing	
Group		Company	ID	Federal		Traded (U.S. or	Parent, Subsidiaries	Domiciliary		Directly Controlled by	Attorney-in-Fact,	Provide	Ultimate Controlling		
Code	Group Name	Code	Number	RSSD	CIK	International)	Or Affiliates	Location	Entity	(Name of Entity/Person)			Entity(ies)/Person(s)	(Y/N)	*
00000	Sammons Enterprises, Inc. ESOT.	00000					Lionel Investors LLC	DE	NIA	Orpheus Holdings LLC Guggenheim Partners	Ownership	44.0	SEI ESOT	N	
00000	Sammons Enterprises, Inc. ESOT.	00000					Sands Point Funding Ltd.	CYM	NIA		Management	0.0	SEI ESOT	N	
		00000					danas rome ranamy zeam			Guggenheim Partners	. managomorre		021 2001		
00000	Sammons Enterprises, Inc. ESOT.	00000	98 - 1252874				Seven Sticks CLO Ltd	CYM	NIA	Investment Management, LLC	Management	0.0	SET ESOT	N	
								0.44		Guggenheim Partners	l., .		051 5007	ll	
00000	Sammons Enterprises, Inc. ESOT.	00000					Stellar Funding, Ltd	CYM	NIA	Investment Management, LLC Guggenheim Partners	Management	J	SEI ESOT	N	
00000	Sammons Enterprises, Inc. ESOT	00000	84-2798835				Promenade-C LLC	DE	NIA	Investment Management, LLC	Management	0.0	SEI ESOT	N	
00000	commons Enterprises, me. Econ.	00000	2700000				1 Tomoridae o EEG	DL		Guggenheim Partners	managomorre		021 2001	,,	
00000	Sammons Enterprises, Inc. ESOT.	00000	84-2646081				Promenade Funding LLC	DE	NIA	Investment Management, LLC	Management	0.0	SEI ESOT	N	
			l							Guggenheim Partners	l			ll	
00000	Sammons Enterprises, Inc. ESOT.	00000	84-2/8/6/1				Promenade Holdco LLC	DE	NIA	Investment Management, LLC	Management	0.0	SEI ESOT	N	
00000	Sammons Enterprises, Inc. ESOT.	00000					Promenade MM LLC	DE	N I A	Guggenheim Partners Investment Management, LLC	Ownerchin	100.0	SEI ESOT	N	
00000	Janimons Enterprises, Inc. 2001.	00000					Guggenheim Corporate	DL		Guggenheim Partners	. Owner 3111 p	100.0	JOL 1 LOUT	JN	
00000	Sammons Enterprises, Inc. ESOT.	00000					Opportunity Fund GP, LLC	DE	NIA	Investment Management, LLC	Ownership	100.0	SEI ESOT	N	
	·						Guggenheim Corporate			Guggenheim Partners					
00000	Sammons Enterprises, Inc. ESOT.	00000					Opportunity Fund ILP, LLC	DE	NIA	Investment Management, LLC	Ownership	100.0	SEI ESOT	N	
00000	Sammons Enterprises, Inc. ESOT.	00000	81-2036358				Guggenheim Corporate Opportunity Fund, L.P.	DE	NIA	Guggenheim Corporate Opportunity Fund GP, LLC	Management	0.0	SEI ESOT	N N	
00000	Saminons Litterprises, Inc. Loui.	00000	01-2030330				Guggenheim Corporate		N 1 A	I	i mai iayeiilerri	J	JET LOUT		
							Opportunity Fund (Cayman			Guggenheim Corporate					
00000	Sammons Enterprises, Inc. ESOT.	00000	98 - 1361473				Islands), L.P	CYM	NIA	Opportunity Fund GP, LLC	Management	0.0	SEI ESOT	N	
							Guggenheim Corporate			<u> </u>					
00000	Sammons Enterprises, Inc. ESOT.	00000	00 1261462				Opportunity Fund Investment Vehicle, L.P	CYM	JNIA	Guggenheim Corporate Opportunity Fund GP, LLC	Management	0.0	SEI ESOT	N N	
00000	Saminons Enterprises, Inc. ESUI.	00000	90 - 130 1402				veiiicle, L.F	b T IVI	N I A	Guggenheim Partners	, warrayemerri	J	SET ESUI	JN	
00000	Sammons Enterprises, Inc. ESOT.	00000	90-1020107				SAIL 4 Finance, LLC	DE	NIA	Investment Management, LLC	Management	0.0	SEI ESOT	N	
	,						·			Guggenheim Partners					
00000	Sammons Enterprises, Inc. ESOT.	00000	80-0955343				CardCash Holdings, LLC	DE	NIA		Management	0.0	SEI ESOT	N	
00000	Sammons Enterprises, Inc. ESOT.	00000	47 - 3809007				Guagenheim Core Plus Fund. LLC	DE	NIA	Guggenheim Partners Investment Management, LLC	Management	0.0	SEI ESOT	N N	
00000	Janimons Enterprises, Inc. Edoi.	00000	47 -3003007				l ouggermenii core i rus runu, ELC	DL		Guggenheim Partners	. management		JOL 1 LOUI		
										Investment Management					
00000	Sammons Enterprises, Inc. ESOT.	00000	80-0782975				Guggenheim Funds Services, LLC	DE	NIA	Holdings, LLC	Ownership	100.0	SEI ESOT	N	
00000	0 5 1 5 1 5007	00000	00 0000074				Guggenheim Corporate Funding,	DE		Guggenheim Funds Services,		400 0	051 5007	l ,,	
00000	Sammons Enterprises, Inc. ESOT.	00000	20-0399374				Guggenheim Funds Investment	DE	NIA	Guggenheim Funds Services.	Ownership	100.0	SEI ESOT	N	
00000	Sammons Enterprises, Inc. ESOT.	00000	84-1631676				Advisors. LLC	DE	NIA	ITTC	Ownership.	100.0	SEI ESOT	N	
00000	commons Enterprises, me. Econ.	00000	1001070				Guggenheim Investor Services.			Guggenheim Funds Services,	0 #1101 5111 p	1	021 2001	,,	
00000	Sammons Enterprises, Inc. ESOT.	00000	30-0003311				LLČ	DE	NIA	LLČ	Ownership	100.0	SEI ESOT	N	
00000		00000	40 4475 : 7 :				Guggenheim Funds Distributors,	5-		Guggenheim Funds Services,			051 5007		
00000	Sammons Enterprises, Inc. ESOT.	00000	48-1175174				LLC	DE	NIA	LLC Guagenheim Funds Services.	Ownership	100.0	SEI ESOT	N	
00000	Sammons Enterprises, Inc. ESOT.	00000	83-4525194				GSA. LLC	DF	NIA	Touggerine iii runds bervices,	Ownership	100 0	SEL ESOT	N	
00000	Cammono Enterprisos, Inc. Loui.		1020104				001, 110	ا		Guggenheim Partners	- σπιστοιτιρ	1			
										Investment Management					
00000	Sammons Enterprises, Inc. ESOT.	00000	26-0614356				Rydex Holdings, LLC	KS	NIA	Holdings, LLC	Ownership	100.0	SET ESOT	N	

1	2	3	4	5	6	7	8	9	10	11	12	13	14	15	16
						Name of Securities					Type of Control				
						Securities Exchange if			Relationship		(Ownership, Board,	If Control is		Is an SCA	
		NAIC				Publicly	Names of		to		Management,	Ownership		Filing	
Group		Company	ID	Federal		Traded (U.S. or	Parent, Subsidiaries	Domiciliary		Directly Controlled by	Attorney-in-Fact,	Provide	Ultimate Controlling		
Code	Group Name	Code	Number	RSSD	CIK	International)	Or Affiliates	Location	Entity	(Name of Entity/Person)	Influence, Other)		Entity(ies)/Person(s)		*
00000	Sammons Enterprises, Inc. ESOT.	00000	48-1183041				Security Investors, LLC	KS	NIA	Rydex Holdings, LLC	Ownership		SET ÉSOT.	N	
										Guggenheim Partners					
00000		00000	00 0754700					DE		Investment Management		50.0	051 5007		
00000	Sammons Enterprises, Inc. ESOT	00000	20-0751796				GS Gamma Management, LLC	DE	NIA	Holdings, LLC	Ownership	50.0	SEI ESOTSEI ESOT	N	
00000	Sammons Enterprises, Inc. ESOT.	00000	20-0963388				GS Gamma Investments, LLC		NIA	GS Gamma Management, LLC Guggenheim Partners	Management	J	SET ESUI	.	
										Investment Management					
00000	Sammons Enterprises, Inc. ESOT.	00000	71-0983554				GS Gamma Advisors, LLC	DE	NIA	Holdings, LLC	Ownership	50.0	SEI ESOT	l N	
										Guggenheim Partners					
										Investment Management					
00000	Sammons Enterprises, Inc. ESOT.	00000	27 - 1273264				GPAM Holdings, Inc	DE	NIA	Holdings, LLC	Ownership	100.0	SET ESOT	N	
										Guggenheim Partners					
00000	Commons Enterprises Inc. FCOT	00000	06 4756460				Cuggophaim Apalou Haldinga IIC	DE	NIA	Investment Management	Ownership	100.0	SEI ESOT	l M	
00000	Sammons Enterprises, Inc. ESOT.	00000	20-4730400				Guggenheim Apsley Holdings, LLC	ΣΕ	N I A	Guggenheim Apsley Holdings,	Ownership	100.0	SET ESUI	- ·············	
00000	Sammons Enterprises, Inc. ESOT.	00000					Guggenheim Apsley Fund, L.P	CYM	NIA	III C	Management	0.0	SEI ESOT.	l N	
00000	Commond Enterprised, The Econ	00000					l daggorino i ii ripo roy i ana, 2:1 :			Guggenheim Partners	managomorre		021 2001	1	
										Investment Management					
00000	Sammons Enterprises, Inc. ESOT.	00000	20-0570314				Guggenheim Credit Services, LLC	DE	NIA	Holdings, LLC	Ownership	100.0	SET ESOT		
										Guggenheim Credit Services,				l	
00000	Sammons Enterprises, Inc. ESOT.	00000	32-0412624				3200 West Twain Holdings I LLC	DE	NIA	LLC	Management	0.0	SEI ESOT	. N	
00000	Sammons Enterprises, Inc. ESOT.	00000	80-0922431				AAFT-MSN 29573 Lender LLC	DE	NIA	Guggenheim Credit Services,	Ownership	100.0	SEI ESOT	N N	
00000	Joannillons Enterprises, Inc. Econ.	00000	00-0322431				AAI 1-MON 293/3 Leilder ELG	DL		Guagenheim Credit Services.	Owner 3111 P	100.0	JOL 1 LOUI	-	
00000	Sammons Enterprises, Inc. ESOT	00000	90-0980027				AAFT-MSN 29574 Lender LLC	DE	NIA	LLC	Ownership.	100.0	SET ESOT.	lN	
										Guggenheim Credit Services,	i i				
00000	Sammons Enterprises, Inc. ESOT.	00000	80-0923092				AAFT-MSN 31163 Lender LLC	DE	NIA	LLC.	Ownership	100.0	SEI ESOT	N	
00000	0	00000	00 0000000				AAET MON 04407 Landa III.O	DE	NII A	Guggenheim Credit Services,	Own and by	400.0	051 5007		
00000	Sammons Enterprises, Inc. ESOT.	00000	90-0980606				AAFT-MSN 31167 Lender LLC	DE	NIA	Guagenheim Credit Services.	Ownership	100.0	SEI ESOT	- N	
00000	Sammons Enterprises, Inc. ESOT.	00000	80-0923219				AAFT-MSN 33227 Lender LLC	DE	NIA	III C	Ownership	100.0	SEI ESOT	l N	
00000	Commond Enterprised, The Econ.	00000	00 0020210				770 1 MON GOZZI ZGNGGI ZZG			Guggenheim Credit Services,	0 #1101 0111 p		021 2001	1	
00000	Sammons Enterprises, Inc. ESOT.	00000	80-0922330				AAFT-MSN 33229 Lender LLC	DE	NIA	LLČ	Ownership	100.0	SEI ESOT	N	
							[<u></u>		l	Guggenheim Credit Services,					
00000	Sammons Enterprises, Inc. ESOT.	00000	32-0409298				AAFT-MSN 33321 Lender LLC	DE	NIA	LLC	Ownership	100.0	SEI ESOT	N	
00000	Sammons Enterprises, Inc. ESOT.	00000	32-0409425				 AAFT-MSN 33486 Lender LLC	DE	NIA	Guggenheim Credit Services,	Ownership	100 0	SEI ESOT	N	
00000	Joannions Enterprises, Inc. ESUL	00000	32-0409423				AAI I - MON 33400 LEHUET LLU		N I A	Guagenheim Credit Services.	Ownersith	100.0	JOLI EOUI	- IN	
00000	Sammons Enterprises, Inc. ESOT	00000	35-2477543				Acsal Holdco LLC	DE	NIA	ILLLC	Management	0.0	SEI ESOT	N	
00000	Sammons Enterprises, Inc. ESOT	00000					AAFT-MSN 29573 Holdco LLC	DE	NIA	Acsal Holdco LLC.	Ownership	100.0	SET ESOT	N	
00000	Sammons Enterprises Inc. FSOT	00000					AAFT-MSN 29574 Holdco LLC	DE	NIA	Acsal Holdco LLC	Ownership	100.0	SET ESOT		
00000	Sammons Enterprises, Inc. ESOT. Sammons Enterprises, Inc. ESOT. Sammons Enterprises, Inc. ESOT.	00000		ļ			AAFT-MSN 31163 Holdco LLC	DE	N A	Acsal Holdco LLC	Ownership	100.0	SEI ESOT	N	
00000	Sammons Enterprises, Inc. ESOT.	00000					AAFT-MSN 31167 Holdco LLC	DE	NIA	Acsal Holdco LLC	Ownership	100.0	SEI ESOTSEI ESOT	- N	
00000	Sammons Enterprises, Inc. ESUI.	00000					AAFT-MSN 33227 Holdco LLCAAFT-MSN 33229 Holdco LLC	DEDE	NIA NIA	Acsal Holdco LLCAcsal Holdco LLC	Ownership Ownership	100.0	SET ESOT		
00000	Sammons Enterprises, Inc. ESOT. Sammons Enterprises, Inc. ESOT.	00000					AAFT-MSN 33321 Holdco LLC	DE	NIA	Acsal Holdco LLC	Ownership	100.0	SET ESOT	N	
00000	Sammons Enterprises, Inc. ESOT	00000					AAFT-MSN 33486 Holdco LLC	DE	NIA	Acsal Holdco LLC.	Ownership	100.0	SET ESOT	N	
00000	Sammons Enterprises, Inc. ESOT.	00000					AAFT-MSN 29573 LLC	DE	NIA	AAFT-MSN 29573 Holdco LLC	Ownership	100.0	SET ESOT	N	
00000	Sammons Enterprises, Inc. ESOT.	00000					AAFT-MSN 29574 LLC	DE	NIA	AAFT-MSN 29574 Holdco LLC	Ownership	100.0	SET ESOT	N	

1	2	3	4	5	6	7	8	9	10	11	12	13	14	15	16
						Name of					Type of Control				
						Securities					(Ownership,				
						Exchange if			Relationship		Board,	If Control is		Is an SCA	
		NAIC				Publicly	Names of		to		Management,	Ownership		Filing	
Group		Company	ID	Federal		Traded (U.S. or	Parent, Subsidiaries	Domiciliary		Directly Controlled by	Attorney-in-Fact,	Provide	Ultimate Controlling		
Code	Group Name	Code	Number	RSSD	CIK	International)	Or Affiliates	Location	Entity	(Name of Entity/Person)			Entity(ies)/Person(s)	(Y/N)	*
00000	Sammons Enterprises, Inc. ESOT. Sammons Enterprises, Inc. ESOT.	00000					AAFT-MSN 31163 LLC	DE	NIA	AAFT-MSN 31163 Holdco LLC	Ownership	100.0	SEI ESOT	N	
00000	Sammons Enterprises, Inc. ESUL	00000					AAFT-MSN 31167 LLC	DE	NIA	AAFT-MSN 31167 Holdco LLC	Ownership	100.0	SET ESUT	- N	
00000	Sammons Enterprises, Inc. ESOT. Sammons Enterprises, Inc. ESOT.	00000					AAFT-MSN 33227 LLC AAFT-MSN 33229 LLC	DE DE	NIA	AAFT-MSN 33227 Holdco LLC AAFT-MSN 33229 Holdco LLC	Ownership	100.0	SEL ESOT		
00000	Sammons Enterprises, Inc. ESUL Sammons Enterprises, Inc. ESUL	00000					AAFT-MSN 33229 LLC	DE	NIA	AAFT-MSN 33321 Holdco LLC	Ownership	100.0	SET ESOT	N	
00000	Sammons Enterprises, Inc. ESUI.	00000						DE DE			Ownership	100.0	SEL ESOT		
00000	Sammons Enterprises, Inc. ESOT.	00000					AAFT-MSN 33486 LLC	D⊑	NIA	AAFT-MSN 33486 Holdco LLC Guagenheim Credit Services.	Ownership	100.0	SET ESUI		
00000	Sammons Enterprises, Inc. ESOT	00000					Lionel Investors LLC	DE	NIA	LLLC	Management	0.0	SET ESOT	N	
00000	Janiiiions Litterprises, Inc. Loui	00000					Lioner investors LLG	⊔∟	N I A	Guggenheim Partners	. Wanayellent		JOLI LOUI		
										Investment Management					
00000	Sammons Enterprises, Inc. ESOT.	00000					Guggenheim Energy LLC	DE	NIA	Holdings, LLC	Ownership	100.0	SET ESOT	N	
00000	Joannions Litterprises, Inc. Loui.	00000					Guggenheim Energy Opportunities	DL	NI/\	liorarigs, LLo	. Owner sirrp	100.0	JOL 1 LOUT		
00000	Sammons Enterprises, Inc. ESOT.	00000	26-2726468				Fund. LP	DE	NIA	Guggenheim Energy LLC	Management	0.0	SET ESOT	N	
00000	Joannions Enterprises, me. 2001.	00000	20 2120400				T GITG, EI			Guggenheim Partners	managomorre		001 001		
							Guggenheim Loan Services			Investment Management					
00000	Sammons Enterprises, Inc. ESOT.	00000					Company, LLC.	DE	NIA	Holdings, LLC	Ownership	100 0	SET ESOT.	l N	
00000	Commission 2000 Private 1000 1000 2000						Guggenheim Loan Services			Guggenheim Loan Services				1	
00000	Sammons Enterprises, Inc. ESOT.	00000	46-2093280				Company, Inc	CA	NIA	Company, LLC	Ownership	100.0	SET ESOT	N	
							, ,			Guggenheim Partners					
							Guggenheim Transparent Value,			Investment Management					
00000	Sammons Enterprises, Inc. ESOT.	00000	26-3304818				LLČ	DE	NIA	Holdings, LLC	Ownership	99.5	SET ESOT	N	
	' ´						Guggenheim Transparent Value,				İ '			i i	
00000	Sammons Enterprises, Inc. ESOT.	00000	26-3304818				LLČ	DE	NIA	GPIMH Sub, LLC	Management	0.0	SEI ESOT		
										Guggenheim Transparent Value,					
00000	Sammons Enterprises, Inc. ESOT.	00000	30-0268934				Transparent Value, L.L.C	DE	NIA	LLC	Ownership	100.0	SEI ESOT	. N	
							Transparent Value Private								
00000	Sammons Enterprises, Inc. ESOT.	00000					Limited	IND	NIA	Transparent Value, L.L.C	Ownership	100.0	SEI ESOT	. N	
			40 0400000				Guggenheim Partners Advisory	0.5				400.0	051 5007		
00000	Sammons Enterprises, Inc. ESOT.	00000	46-0438962				Company	SD		Guggenheim Partners, LLC	Ownership	100.0	SEI ESOT	N	
00000	Sammons Enterprises, Inc. ESOT. Sammons Enterprises, Inc. ESOT.	00000	20-5833056				SBTree, Inc.	DE		Guggenheim Partners, LLC	Ownership	100.0	SEI ESOT	N	
00000	Sammons Enterprises, Inc. ESUL	00000	20-1101914				South Blacktree Agency, LLC	DE	N!A	SBTree, Inc	Ownership	100.0	SEI ESOT		
00000	Sammons Enterprises, Inc. ESOT. Sammons Enterprises, Inc. ESOT.	00000	20-8738804				Links Holdings, Inc.	DE		Guggenheim Partners, LLC	Ownership	100.0	SEI ESOT	N	
00000	Sammons Enterprises, Inc. ESUI	00000	52-2144923				Links Holdings LLC	DE	NIA	Guggenheim Partners, LLC	Ownership	99.5	SEI ESOT	- N	
00000	Sammons Enterprises, Inc. ESOT.	00000	52-2144923				Links Holdings LLC	DE		Guggenheim Manager, Inc	Management		SEL ESOT	- N	
00000	Sammons Enterprises, Inc. ESOT.	UUUUU	52-2144448				Guggenheim Securities, LLC	DE	NIA	Links Holdings LLC	Ownership	100.0	SEI ESOT	- N	
00000	Sammons Enterprises, Inc. ESOT.	00000	81 - 1559031				Croton Liquid Markets LLC f/k/a GLM Securities, LLC	DE	NI A	Links Holdings LLC	Ownorchin	100.0	SEI ESOT	N.	
00000	Sammons Enterprises, Inc. ESUL Sammons Enterprises, Inc. ESUL		20-5717564				Guggenheim Trust Assets, LLC	DE DE	NIA NIA	Links Holdings LLCGuggenheim Securities, LLC	Ownership Ownership		ISET ESUT		
00000	Janiiiions Enterprises, Inc. E301.	00000	20-37 17 304				Guggenheim Securities	⊅⊑	N I A	ouggenneriii securri res, LLC	. Owner Sirip	100.0	JOL 1 EOU 1		
00000	Sammons Enterprises, Inc. ESOT.	00000					International. Ltd.	GBR	NIA	Links Holdings LLC	Ownership.	100 0	SEI ESOT	N	
00000	Sammons Enterprises, Inc. ESOT.	00000					Guggenheim Partners Japan, Ltd	JPN		Links GPJL Holdco, LLC	Ownership	100.0	SEI ESOT		
00000	Joannions Enterprises, Inc. Edul.	00000					Guggenheim Securities Credit			LITING OF TE HOTOLO, LEG	ο πιιοι σιτιμ		021 2001	-	
00000	Sammons Enterprises, Inc. ESOT.	00000					Partners, LLC	DE	NIA	Links Holdings LLC	Ownership	100 0	SEI ESOT	N	
10000	- Commond Enterprison, 1110. E001.						Guggenheim KBBO Partners								
00000	Sammons Enterprises, Inc. ESOT.	00000					Limited	ARE	NIA	Links GKPL Holdco. LLC	Ownership.	50.0	SEI ESOT	N	
00000	Sammons Enterprises, Inc. ESOT	00000	30-1130409				Links GKPL Holdco, LLC.	DE	NIA	Links Holdings LLC	Ownership.	100.0	SET ESOT.	N N	
00000	Sammons Enterprises, Inc. ESOT	00000	35-2647677				Links GPJL Holdco, LLC	DE	NIA	Links Holdings LLC.	Ownership	100.0	SET ESOT	l N	
00000	Sammons Enterprises, Inc. ESOT.	00000	26-0898051				GWM Holdco, LLC	DE	NIA	Guggenheim Partners, LLC	Ownership	99.5	SET ESOT	N	
00000	Sammons Enterprises, Inc. ESOT.	00000	26-0898051				GWM Holdco, LLC	DE		Guggenheim Manager, Inc	Manageme'nt	0.0	SET ESOT	N	

1	2	3	4	5	6	7	8	9	10	11	12	13	14	15	16
						Name of					Type of Control				
						Securities					(Ownership,				
						Exchange if			Relationship		Board,	If Control is		Is an SCA	
		NAIC				Publicly	Names of		to		Management,	Ownership		Filing	
Group		Company	ID	Federal		Traded (U.S. or	Parent, Subsidiaries	Domiciliary	Reporting	Directly Controlled by	Attorney-in-Fact,	Provide	Ultimate Controlling	Required?	
Code	Group Name	Code	Number	RSSD	CIK	International)	Or Affiliates	Location	Entity	(Name of Entity/Person)	Influence, Other)	Percentage	Entity(ies)/Person(s)	(Y/N)	*
00000	Sammons Enterprises, Inc. ESOT.	00000	26 - 0887580				Asset Consulting Group, LLC	DE	N I A	GWM Holdco, LLC	.Ownership	100.0	SET ESOT	N	
00000	Sammons Enterprises, Inc. ESOT	00000	20-4095774				GP Feeder Fund Management, LLC	DE	NIA	GWM Holdco, LLC	Ownership	100.0	SET ESOT.	N	
00000	Sammons Enterprises, Inc. ESOT	00000	98-1231727				GIA Europe Holdings, Ltd	CYM.	NIA	GWM Holdco, LLC	Ownership	100.0	SET ESOT	N	
	·						Guggenheim Investment Advisors								
00000	Sammons Enterprises, Inc. ESOT.	00000	98 - 1231263				(Europe) Limited	GBR	NIA	GIA Europe Holdings, Ltd	Ownership	100.0	SET ESOT		
	' '						Guggenheim Investment Advisors,								
00000	Sammons Enterprises, Inc. ESOT.	00000	26-2634714				LLČ	DE	NIA	GWM Holdco, LLC	Ownership	100.0	SET ES0T	N	
00000	Sammons Enterprises, Inc. ESOT	00000	20-0158747				TEK Financial, LLC	DE	NIA	Guggenheim Partners, LLC	Ownership	99.5	SET ESOT.	N	
00000	Sammons Enterprises, Inc. ESOT. Sammons Enterprises, Inc. ESOT.	00000	20-0158747				TEK Financial, LLC	DE	NIA	Guggenheim Manager, Inc	Management	0.0	SET ESOT.	N	
00000	Sammons Enterprises, Inc. ESOT	00000					PLUS Funding IV, LLC	DE	NIA	TEK Financial, LLC	Management	0.0	SET ESOT.	N	
00000	Sammons Enterprises, Inc. ESOT.	00000	20-3577179				GSF1, LLC	DE	NIA	Guggenheim Partners, LLC	Ownership	70.0	SET ESOT	N	
00000	Sammons Enterprises, Inc. ESOT. Sammons Enterprises, Inc. ESOT. Sammons Enterprises, Inc. ESOT.	00000	20-3577179				IGSF1. LLC	DE	N I A	Guggenheim Partners, LLC	Management	0.0	SET ESOT	N	
00000	Sammons Enterprises, Inc. ESOT.	00000	41-2218591				JLx3, LLC	DE	NIA	Guggenheim Partners, LLC	Ownership	61.1	SET ESOT	N	
00000	Sammons Enterprises, Inc. ESOT	00000	20-3577179				GSF1, LLC	DE	NIA	JLx3, LLC	Ownership	30.0	ISEL ESOT	N	
00000	Sammons Enterprises, Inc. ESOT. Sammons Enterprises, Inc. ESOT. Sammons Enterprises, Inc. ESOT.	00000	74-3170540				Generation Financial Group LLC	DE	NIA	JLx3, LLC	Ownership	50.0	SET ESOT	N	
00000	Sammons Enterprises, Inc. ESOT	00000	74-3170540				Generation Financial Group LLC	DE	NIA	Guggenheim Partners, LLC	Ownership	50.0	SET ESOT	N	
	·						·			Generation Financial Group					
00000	Sammons Enterprises, Inc. ESOT.	00000	65-1276716				IPEX LLC	DE	NIA	LLC	Ownership	100.0	SET ESOT	N	
00000	Sammons Enterprises, Inc. ESOT	00000					IPEX Services, LLC	DE	NIA	IPEX LLC	Ownership	100.0	SET ESOT	N	
	·						Generation Mortgage Company,								
00000	Sammons Enterprises, Inc. ESOT.	00000	27 - 0016233				LLC	CA	N I A	GFMH, LLC	Ownership	100.0	SET ESOT	N	
00000	Sammons Enterprises, Inc. ESOT. Sammons Enterprises, Inc. ESOT.	00000					GPH Funding II, LLC	DE	NIA	Guggenheim Partners, LLC	Ownership	100.0	SET ESOT	N	
00000	Sammons Enterprises, Inc. ESOT.	00000					GPH Funding I, LLC	DE	NIA	GPH Funding II, LLC	Ownership	100.0	SEI ESOT	N	
							Guggenheim Partners Holdings,								
00000	Sammons Enterprises, Inc. ESOT.	00000					LLC.	DE		GPH Funding I, LLC	Ownership	100.0	SEI ESOT	N	
00000	Sammons Enterprises, Inc. ESOT.	00000	46-5629811				GPM: Fundrise, LLC	DE	NIA	Guggenheim Capital, LLC	Ownership	100.0	SEI ESOT		
00000	Sammons Enterprises, Inc. ESOT.	00000	36-4482919				Guggenheim Payroll Agent, LLC	DE	NIA	Guggenheim Capital, LLC	Ownership	100.0	SET ESOT	N	
00000	Sammons Enterprises, Inc. ESOT.	00000	26-0745813				GC Parent Holdings, LLC	DE	NIA	Guggenheim Capital, LLC	Ownership	100.0	SET ESOT	N	
00000	Sammons Enterprises, Inc. ESOT.	00000	36-4917915				GRREP Holdings, LLC.	DE		GC Parent Holdings, LLC	Ownership	99.5	SET ESOT.	N	
00000	Sammons Enterprises, Inc. ESOI.	00000	36-4917915				GRREP Holdings, LLC.	DE	NIA	Guggenheim Manager, Inc	Management	0.0	SEI ESOT.	N	
00000	Sammons Enterprises, Inc. ESOT. Sammons Enterprises, Inc. ESOT. Sammons Enterprises, Inc. ESOT. Sammons Enterprises, Inc. ESOT. Sammons Enterprises, Inc. ESOT. Sammons Enterprises, Inc. ESOT.	00000	90-0593190				Cainhoy Land & Timber, LLC	DE	NIA	GC Parent Holdings, LLC	Ownership		SEI ESOT	N	
00000	Sammons Enterprises, Inc. ESOT. Sammons Enterprises, Inc. ESOT.	00000					Seven Sticks, LLC	SC	NIA	Cainhoy Land & Timber, LLC	Ownership	100.0	SEI ESOT	N	
00000	Sammons Enterprises, Inc. ESUL	00000	20-8818434				GFPID, LLC.	DE		GC Parent Holdings, LLC	Ownership	40.0	SEI ESOT	N	
00000	Sammons Enterprises, Inc. ESOT	00000	98-0545986				GFPIC, L.P.	CYM	NIA	GFPID, LLC	Ownership	34.5	SEI ESOT	N	
00000	Sammons Enterprises, Inc. ESOT. Sammons Enterprises, Inc. ESOT.	00000	98-0545987				GGIC, Ltd	CYM	NIA	GFPIC, L.P.	Ownership	/5.6	SEI ESOT		
00000	Sammons Enterprises, Inc. ESOI.	00000					GGIC KTI Holdings Ltd	CYM	NIA	GGIC, Ltd.	Ownership	100.0	SEI ESOT	N	
00000	Sammons Enterprises, Inc. ESUL	00000	00 4407405				GFP Green Inc	CYM	NIA	GGIC, Ltd.	Ownership	100.0	SET ESOT	N	
00000	Sammons Enterprises, Inc. ESOT. Sammons Enterprises, Inc. ESOT. Sammons Enterprises, Inc. ESOT.	00000	26-1197465				GFP Peru Dunas Holdings, Inc	CYM		GGIC, Ltd.	Ownership	100.0	SET ESOT	N	
00000	Sammons Enterprises, Inc. ESOI	00000		ļ			GGIC Greenbacker Funding Ltd	CYM	NIA	GGIC, Ltd.	Ownership	100.0	SEI ESOT	N	
00000	Sammons Enterprises, Inc. ESOT. Sammons Enterprises, Inc. ESOT. Sammons Enterprises, Inc. ESOT.	00000		ł			GGIC IIP Holdings, L.P.	CYM	NIA	GGIC IIP Holdings Ltd.	Management	J	SEI ESOT	N	
00000	Sammons Enterprises, Inc. ESUI.	00000		ł			GGIC IIP Holdings, L.P		NIA	GGIC, Ltd	Ownership		DE EOUT	N	
00000	Commons Enterprises, Inc. ESUI.	00000		ł			Franklin Park (Čyprus) Limited	CYP CYM	NIA	GGIC IIP Holdings LP	Ownership	100.0	SEI ESOT		
00000	Sammons Enterprises, Inc. ESOT. Sammons Enterprises, Inc. ESOT.	00000	39-2080411	1			GGIC IIP Holdings Ltd	DE	NIA	GGIC, Ltd	Ownership Ownership	100.0	ISET ESUT		
00000	Janunons Enterprises, Inc. ESOI.	UUUUU	აყ•∠∪0U411				GGIC Manager, LLC	J	IN I A	UUIU, LIU	ownership	100.0	DE1 E001		
00000	Commono Entorprisos Inc. FCOT	00000	20-3310881	1			Guggenheim Golf Properties	DE	NI A	GC Parent Holdings, LLC	Ownerchin	00 5	SEI ESOT	, A1	
00000	Sammons Enterprises, Inc. ESOT.	00000	20-33 1000 I				Guggenheim Golf Properties		NIA	TOO FAIRIR HUININGS, LLC	Ownership		JOLI EOUI	JN	
00000	Sammons Enterprises, Inc. ESOT.	00000	20-3310881				Investor, LLC	DE	NIA	Guggenheim Manager, Inc	.Management	0.0	SET ESOT	M	
L 00000	Joannii Jing Ling	00000	ZU -UU 1000 1	I			IIIV GO LUI , LLU	ן		Touggerine iii manager, iiic	ı manaycındır	υ. υ	ULI LUVI		

	-	_		_					1				T		
1	2	3	4	5	6	7 Name of	8	9	10	11	12 Type of Control	13	14	15	16
						Securities					(Ownership,				
						Exchange if			Relationship		Board,	If Control is		Is an SCA	
Group		NAIC Company	ID	Federal		Publicly Traded (U.S. or	Names of Parent, Subsidiaries	Domiciliary	to Reporting	Directly Controlled by	Management, Attorney-in-Fact,	Ownership Provide	Ultimate Controlling	Filing Required?	
Code	Group Name	Code	Number	RSSD	CIK	International)	Or Affiliates	Location	Entity	(Name of Entity/Person)			Entity(ies)/Person(s)		*
	·				9.1.1	,,,,,,,,,,,,,,,,,,,,,,,,,,,,,,,,,,,,,,,	Guggenheim-Nicklaus Fund I,			Guggenheim Golf Properties	,		, , , , , , , , , , , , , , , , , , ,	1 (1111)	
00000	Sammons Enterprises, Inc. ESOT.	00000	20-4669817				Ltd.	FL	NIA	Investor, LLC	Ownership	89.5	SEI ESOT	N	
00000	Sammons Enterprises, Inc. ESOT	00000	20-4669817				Guggenheim-Nicklaus Fund I,	FI	NIA	GN Fund I, LLC	Management	0.0	SEI ESOT	l N	
00000	Jamillons Enterprises, Inc. Eson	00000	20-4009017					J L	NIA	Guggenheim Nicklaus Partners,	. Mariayellerit		OLI LOUI	- JN	
00000	Sammons Enterprises, Inc. ESOT.	00000	20-8144058				GNP-BA, LLC	FL	NIA	ILLČ	Ownership	100.0	SEI ESOT	N	
00000	Sammons Enterprises, Inc. ESOT.	00000	98-0535371				GNP-BA S.R.L.	ARG	NIA	GNP-BA, LLC	Ownership	95.0	SEI ESOT	N	
00000	Sammons Enterprises, Inc. ESOT.	00000	20-3160999				Guggenheim Nicklaus Partners,	DE	NIA	GC Parent Holdings, LLC	Ownership	70.0	SEI ESOT	l M	
00000	Janiillons Enterprises, Inc. Eson	00000	20-3100999				LLU		N I A	Guggenheim-Nicklaus Fund	Ownersinp		OE1 EOU1	- I ^N	
00000	Sammons Enterprises, Inc. ESOT.	00000	20-5737003				GNP-IC, LLC	DE	NIA	Ltd.	Ownership	100.0	SEI ESOT	l	
										Guggenheim-Nicklaus Fund I,					
00000	Sammons Enterprises, Inc. ESOT.	00000	20-8392416				GNP-MR, LLC	ID	NIA	Ltd	Ownership	100.0	SEI ESOT	N	
							Carmocela Investimentos Imobiliarios e Turisticosm								
00000	Sammons Enterprises, Inc. ESOT.	00000					Unipessoal, Lda	PRT	NIA	GNP-MR, LLC	Ownership	100.0	SEI ESOT	l	
										Guggenheim Nicklaus Partners,	·				
00000	Sammons Enterprises, Inc. ESOT.	00000	20-4669663				GN Fund I, LLC	FL	NIA	LLC	Ownership		SEI ESOT	- N	
00000	Sammons Enterprises, Inc. ESOT. Sammons Enterprises, Inc. ESOT.	00000	27 - 1493411 20 - 8716009				GDP - Pilara Lotes, LLC GC Pilar Golf Investment, LLC	DE DE	NIA NIA	GC Parent Holdings, LLC	Ownership Ownership	100.0	SEI ESOT	N	
00000	Sammons Enterprises, Inc. ESOT.	00000	20-8144136				Pilar Holdings, LLC	FL	NIA	GC Pilar Golf Investment, LLC.		88.4	SET ESOT	N	
	,									Guggenheim Nicklaus Partners,					
00000	Sammons Enterprises, Inc. ESOT.	00000	20-8144136				Pilar Holdings, LLC	FL	NIA	LLC	Management	0.0	SEI ESOT	N	
00000	Sammons Enterprises, Inc. ESOT. Sammons Enterprises, Inc. ESOT.	00000					Toledo-MNG, ĹLC Toledo-SLS. LLC	DE DE	NIA NIA	GC Pilar Golf Investment, LLC. GC Pilar Golf Investment, LLC.	Ownership		SEI ESOTSEI ESOT		
00000	dimions Enterprises, me. Eoon.	00000					Guggenheim Retail Real Estate		N 1 /\	loo i i i ai oo i i ii vostilloitt, EEo.	ожногэнтр		0001 0001		
00000	Sammons Enterprises, Inc. ESOT.	00000	20-2035275				Partners, LLC	DE	NIA	GRREP Holdings, LLC	Ownership	100.0	SEI ESOT		
00000	Commons Fatanasiana Las FCOT	00000	80-0586065				Guggenheim Development	DE	NII A	Guggenheim Retail Real Estate	Owner web in	100.0	SEI ESOT	l M	
00000	Sammons Enterprises, Inc. ESOT.	00000	00-0000000				Services, LLC	JDE	NIA	Partners, LLC	Ownership	100.0	SET ESUT	N	
00000	Sammons Enterprises, Inc. ESOT.	00000					LLC.	DE	NIA	Services, LLC	Ownership	100.0	SEI ESOT	l	
							Java Acquisition Company 0013,			Guggenheim Retail Real Estate	·			1	
00000	Sammons Enterprises, Inc. ESOT.	00000	20-5132465				Java Acquisition Company 0031,	DE	NIA	Partners, LLC	Ownership	100.0	SEI ESOT	- N	
00000	Sammons Enterprises, Inc. ESOT.	00000	20-3475826				LLC	DF	NIA	Partners. LLC	Ownership	100.0	SEI ESOT	l N	
	' '						Java Acquisition Company 0049,			Guggenheim Retail Real Estate	0 #1101 0111 p			1	
00000	Sammons Enterprises, Inc. ESOT.	00000	20-3475413				LLC	DE	NIA	Partners, LLC	Ownership	100.0	SEI ESOT	N.	
00000	Sammons Enterprises, Inc. ESOT.	00000	32-0554458				Lansing 824 Retail, LLC	DE	NIA	Guggenheim Retail Real Estate Partners, LLC	Ownership.	100.0	SEI ESOT	l N	
00000	Jamillons Enterprises, Inc. Eson	00000	. 32 -0334430				Lansing 024 Netail, LLO		NIA	Guggenheim Retail Real Estate	Ownersinp	100.0	OLI LOUI	- J ^N	
00000	Sammons Enterprises, Inc. ESOT.	00000	36-4776739				SB Newington 433, LLC	DE	NIA	Partners, LLC	Ownership	100.0	SET ESOT	N	
00000		00000	00 4505000							Guggenheim Retail Real Estate		400.0	051 5007		
00000	Sammons Enterprises, Inc. ESOT.	UUUUU	83-4535380				Stonebriar JL Hamburg 1301, LLC. Stonebriar JL Irondequoit 1252,	DE	NIA	Partners, LLCGuggenheim Retail Real Estate	Ownership	1	SEI ESOT	- N	
00000	Sammons Enterprises, Inc. ESOT.	00000					LLC	DE	NIA	Partners, LLC	Ownership	100.0	SET ESOT	N.	
	' · · ·						Stonebriar JL Milwaukee 1397,			Guggenheim Retail Real Estate	· '				
00000	Sammons Enterprises, Inc. ESOT.	00000					LLC	DE	NIA	Partners, LLC	Ownership	100.0	SEI ESOT	N	
00000	Sammons Enterprises, Inc. ESOT.	00000	38-3940929				Stonebridge Investors III, LLC	DE	NIA	Guggenheim Retail Real Estate Partners, LLC	Ownership	100 0	SEI ESOT	N	
L 00000	Todillions Filterbrises, Illo. ESAT.	00000	00-00408Z8				potonourruge investors iii, LLU	⊔∟	1		0#11619111P	1	OLI LOVI	-	

1	2	3	4	5	6	7	8	9	10	11	12	13	14	15	16
						Name of					Type of Control				
						Securities					(Ownership,				
						Exchange if			Relationship		Board,	If Control is		Is an SCA	
		NAIC				Publicly	Names of		to		Management,	Ownership		Filing	
Group		Company	ID	Federal		Traded (U.S. or		Domiciliary		Directly Controlled by	Attorney-in-Fact,	Provide	Ultimate Controlling	Required?	
Code	Group Name	Code	Number	RSSD	CIK	International)	Or Affiliates	Location	Entity	(Name of Entity/Person)	Influence, Other)	Percentage	Entity(ies)/Person(s)	(Y/N)	*
00000	Sammons Enterprises, Inc. ESOT.		80-0586015				Stonebridge Investors I, LLC	DE		GC Parent Holdings, LLC	Ownership	99.5	SEI ÉSOT	N .	
00000	Sammons Enterprises, Inc. ESOT.	00000	80-0586015				Stonebridge Investors I, LLC	DE		Guggenheim Manager, Inc	Management	0.0	SEI ESOT	N .	
										Stonebridge Investors III,					
00000	Sammons Enterprises, Inc. ESOT.	00000	46 - 4285653				Retail Investors III, LLC	DE		LLC	Management	0.0	SEI ESOT	N .	
										Guggenheim Life and Annuity				ll	
00000	Sammons Enterprises, Inc. ESOT.	00000	46-4285653				Retail Investors III, LLC	DE		Company	Ownership	99.5	SEI ESOT	N .	
00000	Sammons Enterprises, Inc. ESOT.		32-0507993				FD Orange Beach 859, LLC	DE		Retail Investors III, LLC	Ownership	100.0	SEI ESOT	N .	
00000	Sammons Enterprises, Inc. ESOT.	00000	32-0508568				NE Lewiston 820, LLC.	DE		Retail Investors III, LLC	Ownership	100.0	SEI ESOT	N .	
00000	Sammons Enterprises, Inc. ESOT	00000	61-1806677				GW Phoenix 799, LLC	DE		Retail Investors III, LLC	Ownership	100.0	SEI ESOT	N .	
00000	Sammons Enterprises, Inc. ESOT	00000	38-4083766				DT Riverdale 0971, LLC	DE		Retail Investors III, LLC	Ownership	100.0	SEI ESOT	N .	
00000	Sammons Enterprises, Inc. ESOT.	00000	38-3922242				NC Lincolnshire 624, LLC	DE		Retail Investors III, LLC	Ownership	100.0	SEI ESOT	N .	
00000	Sammons Enterprises, Inc. ESOT.	00000	37 - 1754019				NC Little Rock 642, LLC	DE		Retail Investors III, LLC	Ownership	100.0	SEI ESOT	N	
00000	Sammons Enterprises, Inc. ESOT. Sammons Enterprises, Inc. ESOT.	00000	32-0446081				NC Mentor 636, LLC	DE		Retail Investors III, LLC	Ownership	100.0	SEI ESOT	N .	
00000	Sammons Enterprises, Inc. ESOI.	00000	30-0834128				NC Morrisville 644, LLC	DE		Retail Investors III, LLC	Ownership	100.0	SEI ESOT	N .	
00000	Sammons Enterprises, Inc. ESOT. Sammons Enterprises, Inc. ESOT.	00000	90-1036369				NC Naperville 623, LLC	DE		Retail Investors III, LLC	Ownership	100.0	SEI ESOT	N .	
00000	Sammons Enterprises, Inc. ESUL	00000	68-0683773				NC San Antonio 628, LLC	DE		Retail Investors III, LLC	Ownership	100.0	SEI ESOT	N .	
00000	Sammons Enterprises, Inc. ESOT	00000	37 - 1754262				NC Tulsa 627, LLC	DE		Retail Investors III, LLC	Ownership	100.0	SEI ESOT	N .	
00000		00000	05 0045000				00 11 51: 1 111 1000 110	55		Guggenheim Retail Real Estate	A	400.0	051 5007	١.,	
00000	Sammons Enterprises, Inc. ESOT.	00000	35-2645909				SC-H Elizabethtown 1292, LLC	DE		Partners, LLC	Ownership	100.0	SEI ESOT	N .	
00000	0	00000	00 0504400				00 11 1 1 11 - 4000 110	DE		Guggenheim Retail Real Estate	O	400.0	051 5007		
00000	Sammons Enterprises, Inc. ESOT.	00000	32-0584139				SC-H Louisville 1262, LLC	DE		Partners, LLC	Ownership	100.0	SEI ESOT	N .	
00000	Commons Fatanasiana Inc. FCOT	00000	20 0504204				00 II Madiana 1001 II 0	DE		Guggenheim Retail Real Estate	O	100.0	SEI ESOT		
00000	Sammons Enterprises, Inc. ESOT.	00000	32-0584294				SC-H Madison 1261, LLC	DE	NIA	Partners, LLC	Ownership	100.0	SET ESUI	N	
00000	Commono Entorprisos Inc. FCOT	00000	38-4099578				SC-H North Vernon 1291, LLC	DE			Ownershin	100.0	SEI ESOT	N	
00000	Sammons Enterprises, Inc. ESOT.	00000	30-4099370				30 - H NOTEH VEHIOH 1291, LLC	⊅⊏		Partners, LLC	Ownership	100.0	OE1 E001		
00000	Sammons Enterprises, Inc. ESOT.	00000	32-0584526				SC-H Scottsburg 1268, LLC	DE		Partners, LLC	Ownership	100.0	SEI ESOT	l N	
00000	Sammons Enterprises, Inc. ESOT.	00000	38-4096359				SE Sacramento 1224, LLC	DE		Retail Investors III, LLC	Ownership	100.0	SET ESOT		
00000	Sammons Enterprises, Inc. ESOT.	00000	37 - 1912667				SE Orangevale 1223, LLC	DE		Retail Investors III, LLC	Ownership	100.0	SET ESOT	N	
00000	Sammons Enterprises, Inc. ESOT.	00000	32-0582430				SE Union City 1247, LLC	DE	NIA	Retail Investors III, LLC	Ownership	100.0	SET ESOT	N	
00000	Joannions Enterprises, me. Loon.	00000	02-0002400				OL OHIOH OTTY 1247 , ELO			Guggenheim Retail Real Estate	ownersinp	100.0			
00000	Sammons Enterprises, Inc. ESOT.	00000	61-1879383				TCFBK Richton Park 866. LLC	DE		Partners. LLC	Ownership.	100 0	SEI ESOT	N	
00000	Sammons Enterprises, Inc. ESOT.		30-0921756				TB-JL Biddeford 794. LLC	DE		Retail Investors III, LLC	Ownership	100.0	SET ESOT	N	
00000	Sammons Enterprises, Inc. ESOT.	00000	37 - 1872507				TLEXP Ellisville 926. LLC	DE		Retail Investors III, LLC	Ownership	100.0	SET ESOT	N	
00000	Sammons Enterprises, Inc. ESOT.	00000	36-4915976				TLEXP Kansas City 1250, LLC	DE	1	Retail Investors III. LLC	Ownership	100.0	SET ESOT	N	
00000	Sammons Enterprises Inc FSOT	00000	30-1140283				TLEXP Overland Park 978. LLC	DE		Retail Investors III, LLC	Ownership	100.0	SEI ESOT	N	
00000	Sammons Enterprises, Inc. ESOT. Sammons Enterprises, Inc. ESOT.	00000	38-4051268				TLEXP St. Peters 899. LLC	DE		Retail Investors III, LLC	Ownership	100.0	SET ESOT	N	
00000	Sammons Enterprises. Inc. FSOT	00000	38-4093611				TLEXP St. Peters 1200, LLC	DE		Retail Investors III, LLC	Ownership	100.0	SET ESOT	N	
00000	Sammons Enterprises. Inc. ESOT	00000	35-2553419				GM Lansing 824, LLC	DE	1	Retail Investors III, LLC.	Ownership	100.0	ISEL ESOT	N	
00000	Sammons Enterprises, Inc. ESOT. Sammons Enterprises, Inc. ESOT. Sammons Enterprises, Inc. ESOT.	00000	84-2619926				JL Appleton 980, LLC	DE		Retail Investors III, LLC.	Ownership	100.0	SET ESOT.	N	
00000	Sammons Enterprises, Inc. ESOT. Sammons Enterprises, Inc. ESOT.	00000	84-3757335				JL Atascocita 1305, LLC	DE		Retail Investors III, LLC	Ownership	100.0	SET ESOT	N	
00000	Sammons Enterprises, Inc. ESOT.	00000	84-3526145				JL Bentonville 1412, LLC	DE		Retail Investors III, LLC	Ownership	100.0	SEL ESOT	N	
00000	ISammons Enterprises, Inc. ESOTI	00000	61-1892195				JL Bryan 991, LLC	DE		Retail Investors III, LLC	Ownership	100.0	SET ESOT	N	
00000	Sammons Enterprises, Inc. ESOT. Sammons Enterprises, Inc. ESOT.	00000	84-3735577				JL Delavan 1363, LLC	DE		Retail Investors III, LLC	Ownership	100.0	SET ESOT	N	
00000	Sammons Enterprises, Inc. ESOT	00000	84-3800257				JL Dripping Springs 1369, LLC	DE	NIA	Retail Investors III, LLC	Ownership	100.0	SET ESOT	N	
00000	Sammons Enterprises, Inc. ESOT.	00000	84-3839771				JL Fort Worth 1393, LLC	DE		Retail Investors III, LLC	Ownership	100.0	SET ESOT	N	
00000	Sammons Enterprises, Inc. ESOT	00000	32-0579772				JL Grand Chute 1216, LLC	DE		Retail Investors III, LLC	Ownership		SEI ESOT	N .	
00000	Sammons Enterprises, Inc. ESOT.	00000	36-4916316				JL Hamburg 1301, LLC	DE	NIA	Retail Investors III, LLC	Ownership	100.0	SEI ESOT	N .	

1	2	3	4	5	6	7	8	9	10	11	12	13	14	15	16
						Name of					Type of Control				
						Securities					(Ownership,				
						Exchange if			Relationship		Board,	If Control is		Is an SCA	
		NAIC				Publicly	Names of		to		Management,	Ownership		Filing	
Group		Company	ID	Federal		Traded (U.S. or	Parent, Subsidiaries	Domiciliary	Reporting	Directly Controlled by	Attorney-in-Fact,	Provide	Ultimate Controlling	Required?	
Code	Group Name	Code	Number	RSSD	CIK	International)	Or Affiliates	Location	Entity	(Name of Entity/Person)			Entity(ies)/Person(s)	(Y/N)	*
00000	Sammons Enterprises, Inc. ESOT.	00000	36-4916258				JL Henrietta 1273, LLC	DE	NIA	Retail Investors III, LLC	Ownership	100.0	SET ESOT	N	
00000	Sammons Enterprises, Inc. ESOT.	00000	84-3612315				JL Huntley 797, LLC	DE	NIA	Retail Investors III, LLC	Ownership	100.0	SET ESOT.	N.	
00000	Sammons Enterprises, Inc. ESOT.	00000	84-2633589				JL Irondequoit 1252, LLC	DE	NIA	Retail Investors III, LLC	Ownership	100.0	SET ESOT	N	
00000	Isammons Enterprises, Inc. ESOT	00000	84-3582527				JL Joplin 1391, LLC	DE	NIA	Retail Investors III, LLC	Ownership	100.0	SET ESOT.	N	
00000	Sammons Enterprises, Inc. ESOT.	00000	37 - 1911317				JL Katy 916, LLC	DE	NIA	Retail Investors III, LLC	Ownership	100.0	SEI ESOT	N	
00000	Sammons Enterprises, Inc. ESOT. Sammons Enterprises, Inc. ESOT.	00000	61-1891186				JL Lubbock 1229, LLC	DE	NIA	Retail Investors III, LLC	Ownership	100.0	ISEL ESOT	N	
00000	Sammons Enterprises, Inc. ESOT.	00000	84-3705866				JL Manitowoc 1257, LLC	DE	NIA	Retail Investors III, LLC	Ownership		SET ESOT	N	
00000	Sammons Enterprises, Inc. ESOT. Sammons Enterprises, Inc. ESOT.	00000	61-1888158				JL McKinney 823, LLC	DE	NIA	Retail Investors III, LLC	Ownership	100.0	SET ESOT	N	
00000	Sammons Enterprises, Inc. ESOT	00000	84-3811046				JL Midland 1410, LLC	DE	NIA	Retail Investors III, LLC	Ownership	100.0	SET ESOT.	N	
00000	Sammons Enterprises, Inc. ESOT	00000	84-2639102				JL Milwaukee 1397, LLC	DE	NIA	Retail Investors III, LLC	Ownership	100.0	SET ESOT.	N	
00000	Sammons Enterprises Inc FSOT	00000					JL Morton 1375, LLC	DE	NIA	Retail Investors III, LLC	Ownership	100.0	SET ESOT	N	
00000		00000	36-4914963				JL Muskego 1263, LLC	DE	NIA	Retail Investors III. LLC	Ownership	100.0	SET ESOT	N	
00000	Sammons Enterprises, Inc. ESOT.	00000	84-3512756				JL Nicholasville 1389, LLC	DE	NIA	Retail Investors III, LLC	Ownership	100.0	SET ESOT	N	
00000	ISammons Enterprises. Inc. ESOT.	00000	84-2655056				JL Normal 1378, LLC	DE	NIA	Retail Investors III, LLC	Ownership	100.0	SET ESOT	N	
00000	Sammons Enterprises, Inc. ESOT.	00000	84-3741955				JL Pflugerville 1370, LLC	DE	NIA	Retail Investors III, LLC	Ownership	100.0	SET ESOT	N	
00000	Sammons Enterprises, Inc. ESOT.	00000	84-2678796				JL Plover 1320, LLC	DE	NIA	Retail Investors III, LLC	Ownership	100.0	ISEL ESOT.	N	
00000	Sammons Enterprises, Inc. ESOT.	00000	84-3793426				JL Princeton 1332, LLC	DE	NIA	Retail Investors III, LLC	Ownership.	100.0	SET ESOT.	N	
00000	Sammons Enterprises, Inc. ESOT.	00000	84-2684887				JL Providence Village 1239, LLC.	DE	NIA	Retail Investors III, LLC	Ownership		SET ESOT.	N	
00000	Sammons Enterprises, Inc. ESOT.	00000	84-3687299				JL Rib Mountain 1319. LLC	DE	NIA	Retail Investors III. LLC	Ownership		SET ESOT.	N	
00000	Sammons Enterprises, Inc. ESOT.	00000	38-4098384				JL Richmond 1314. LLC.	DE	NIA	Retail Investors III, LLC	Ownership	100.0	SET ESOT	N	
00000	Sammons Enterprises, Inc. ESOT.	00000	84-2701309				JL Romeoville 1318, LLC.	DE	NIA	Retail Investors III, LLC	Ownership	100.0	SET ESOT.	N	
00000	Sammons Enterprises, Inc. ESOT.	00000	84-3691854				JL Round Rock 1371. LLC.	DE	NIA	Retail Investors III, LLC	Ownership.	100.0	SET ESOT.	N	
00000	Sammons Enterprises, Inc. ESOT.	00000	36-4914844				JL San Antonio 813, LLC.	DE	NIA	Retail Investors III, LLC.	Ownership.		SET ESOT.	N	
00000	Sammons Enterprises, Inc. ESOT.	00000	84-3768363				JL Somers 1403. LLC	DE	NIA	Retail Investors III, LLC.	Ownership.		SET ESOT	N	
00000	Sammons Enterprises, Inc. ESOT.	00000	84-3626820				JL Spring 1384, LLC.	DE	NIA	Retail Investors III, LLC.	Ownership.	100.0	SET ESOT	N	
00000	Sammons Enterprises, Inc. ESOT.	00000	84-3568404				JL Springdale 1357, LLC	DE	N I A	Retail Investors III, LLC	Ownership	100.0	SET ESOT	N	
00000	Sammons Enterprises, Inc. ESOT.	00000	84-3599745				JL Sycamore 1379, LLC	DE	NIA	Retail Investors III, LLC	Ownership	100.0	SET ESOT	N	
00000	Sammons Enterprises Inc ESOT	00000	32-0584004				JL Wylie 814, LLC	DE	NIA	Retail Investors III, LLC	Ownership	100.0	SET ESOT	N	
00000	Sammons Enterprises, Inc. ESOT. Sammons Enterprises, Inc. ESOT.	00000	84-3541018				JLSB Fort Smith 1405, LLC	DE	NIA	Retail Investors III, LLC	Ownership.	100.0	SET ESOT	N	
00000	Sammons Enterprises, Inc. ESOT.	00000	36-4910922				SE Valleio 1248. LLC	DE	NIA	Retail Investors III, LLC	Ownership.		SET ESOT	N	
00000	daminorio Errerpi 1303, Tilo: E001.	00000	100 40 10022				Stonebriar JL Grand Chute 1216,				0 #1101 3111 p		021 2001		
00000	Sammons Enterprises, Inc. ESOT	00000	83-4499720				LLC.	DE	NIA	Retail Investors III, LLC	Ownership.	100 0	SEI ESOT	N	
00000	Joannions Enterprises, me. 2001.	00000	100 44007 20				Stonebriar JL Henrietta 1273.				0 #1101 3111 p		021 2001		
00000	Sammons Enterprises, Inc. ESOT.	00000	84-2184075				LLC.	DE	NIA	Retail Investors III, LLC	Ownership.	100 0	SEI ESOT	N	
00000	Sammons Enterprises, Inc. ESOT.	00000	83-4520285				Stonebriar JL Muskego 1263, LLC	DE	NIA	Retail Investors III. LLC	Ownership		SEI ESOT	M	
00000	Sammons Enterprises, Inc. ESOT.	00000	36-4464896				Guggenheim Services, LLC	DE	NIA	Guggenheim Capital, LLC	Ownership	90.5	SET ESOT		
00000	Sammons Enterprises, Inc. ESOT.	00000	36-4464896	1			Guggenheim Services, LLC	DE	NIA	Guggenheim Manager, Inc	Management	0.0	SET ESOT		
00000	Sammons Enterprises, Inc. ESOT.		32-0575985	1			GC Disbursement Agent, LLC	DF	NIA	Guggenheim Services, LLC	Ownership	100.0	ISET ESOT		
00000	Joannions Litterprises, IIIC. Loui.	00000	. 02 -001 0000				Guggenheim Disbursement Agent,			Ouggonneriii Oervices, LLC	, υπιιστοιτιμ	100.0	OL1 LOUI	⁻	
00000	Sammons Enterprises, Inc. ESOT.	00000	27 - 4297522					DE	NIA	Guggenheim Services, LLC	Ownership.	100.0	SET ESOT	N	
00000	Joannions Litterprises, IIIC. Loui.	00000	LI "4201 UZZ				Guggenheim Receivable	الا		l ouggonneriii oervroes, LLC	υπιιστοιτιμ	100.0	OL1 LOUI	- ^{JN} -	
00000	Sammons Enterprises, Inc. ESOT.	00000					Financing, LLC	DE	NIA	Guggenheim Services, LLC	Ownership	100.0	SEI ESOT	N	
00000	Sammons Enterprises, Inc. ESOT.	00000	36-4406374	1			Guggenheim Manager, Inc	DE	NIA	Guggenheim Capital, LLC	Ownership		ISET ESOT	- NI	
00000	Sammons Enterprises, Inc. ESOT.	00000	00-44003/4				GMI GPIMH, LLC	DE	NIA	Guggenheim Manager, Inc	Ownership	100.0	SET ESOT	- NI	
00000	Sammons Enterprises, Inc. ESOT.	00000					IGMI GPIMH, LLC	DE	NIA	Guggenheim Manager, Inc Guggenheim Manager, Inc	Ownership		ISET ESOT	- N	
00000		00000	90-0135327				Guggenheim Premises I, LLC	DE	NIA	Guggenheim Capital, LLC			ISET ESOT	- JN -	
00000	Sammons Enterprises, Inc. ESOT.		90-0135327				Guggenheim Premises I, LLC	DE	NIA		Ownership Management		SEL ESOT	- JN -	
00000	Joannions Enterprises, IIIC. ESUL	00000	. 30-0133321					⊅⊏	IN I A	Guggenheim Manager, Inc	ı wanayelleri	J	JOLI EOUI	- ^{JN} -	
00000	Commono Enterprises Inc. FOOT	00000	00 1470105				Guggenheim Partners London	GBR	NIA	Cuagophoim Conital IIC	Ownerchin	100.0	SEI ESOT	, I	
00000	Sammons Enterprises, Inc. ESOT.	J UUUUU	98-1473135	<u> </u>			Premises Limited	אסט	NIA	Guggenheim Capital, LLC	Ownership	1	JOLI EOVI		

1	2	3	4	5	6	7	8	9	10	11	12	13	14	15	16
						Name of Securities					Type of Control (Ownership,				
						Exchange if			Relationship		Board.	If Control is		Is an SCA	
		NAIC				Publicly	Names of		to		Management,	Ownership		Filing	
Group		Company	ID	Federal		Traded (U.S. or	Parent, Subsidiaries	Domiciliary	Reporting	Directly Controlled by	Attorney-in-Fact,	Provide	Ultimate Controlling	Required?	
Code	Group Name	Code	Number	RSSD	CIK	International)	Or Affiliates	Location	Entity	(Name of Entity/Person)			Entity(ies)/Person(s)	(Y/N)	*
00000	Sammons Enterprises, Inc. ESOT.	00000	20-4863472				GC Deferred Compensation I, LLC	DE	NIA	Guggenheim Capital, LLC	Ownership	100.0	SET ESOT		
00000	Commons Enterprises Inc. ECOT	00000	83-0415853				AC Storage, LLC	DE	NIA	GC Deferred Compensation I,	Ownership.	100.0	SEI ESOT	NI NI	
00000	Sammons Enterprises, Inc. ESOT.	00000	03-0413033				Collectible Antiquities		N I A	GC Deferred Compensation I,	ownersinp	100.0	OE1 E301		
00000	Sammons Enterprises, Inc. ESOT.	00000	26-0822684				Company, LLC	DE	NIA	III C	Ownership	100.0	SEI ESOT	N	
00000		00000	20 002200				Guggenheim Opportunities			GC Deferred Compensation I.			02.1 2001		
00000	Sammons Enterprises, Inc. ESOT.	00000	26-2684884				Investors I-B, LLC	DE	NIA	LLC	Ownership	100.0	SET ESOT	N	
	_ `						Guggenheim Opportunities			GC Deferred Compensation I,					
00000	Sammons Enterprises, Inc. ESOT.	00000	20-8368645				Investors IV, LLC	DE	NIA	LLC	Ownership	100.0	SEI ESOT	N	
00000	Commons Fatorasions Inc. FCOT	00000	00 0544464				Guggenheim Opportunities	DE	NII A	GC Deferred Compensation I,	O	100.0	SEI ESOT	N.	
00000	Sammons Enterprises, Inc. ESOT.	00000	20-8511161				Investors V, LLC Guggenheim Opportunities	DE	NIA	GC Deferred Compensation I,	Ownership	100.0	SET ESUT		
00000	Sammons Enterprises, Inc. ESOT.	00000	26.3682058				Investors VI, LLC	DE	NIA	LLC	Ownership	100 0	SEI ESOT	N	
00000	Cammono Enterprises, me. 2001.	00000	20 0002000				1111/00/1010 11, E20			GC Deferred Compensation I,	0 #1101 3111 p				
00000	Sammons Enterprises, Inc. ESOT.	00000					Pilara Lotes II, LLC	DE	NIA	ILLC	Ownership	100.0	SET ESOT	N	
	, ,						White Oak Guggenheim Feeder			GC Deferred Compensation I,					
00000	Sammons Enterprises, Inc. ESOT.	00000	20-5433411				Fund, LLC.	DE	NIA	LLC.	Ownership	29.2	SEI ESOT	N	
00000		00000	00 5400444				White Oak Guggenheim Feeder	DE			 .		051 5007		
00000	Sammons Enterprises, Inc. ESOT. Sammons Enterprises, Inc. ESOT.	00000	20 - 5433411 77 - 0709769				Fund, LLCLiberty Hampshire Holdings, LLC	DE DE	NIA	Guggenheim Partners, LLC	Management	0.0	SEI ESOTSEI ESOT	N	
00000	Sammons Enterprises, Inc. ESOT.	00000	77 -0709769				Liberty Hampshire Holdings, LLC Liberty Hampshire Holdings, LLC		NIA	Guggenheim Capital, LLC	Ownership Management	99.5	SET ESOT		
00000	oaiiiilons Enterprises, mc. Eoor.	00000	11-0103103				Guggenheim Treasury Services,			Liberty Hampshire Holdings,	I management		OL1 L001	JN	
00000	Sammons Enterprises, Inc. ESOT.	00000	45-3935220				LLC	DE	NIA	LLC.	Ownership	100.0	SET ESOT.	N .	
	·						The Liberty Hampshire Company,		1	Guggenheim Treasury Services,					
00000	Sammons Enterprises, Inc. ESOT.	00000	36-4068485				LLC.	DE	NIA	LLC.	Ownership	100.0	SEI ESOT	N	
			40 4074050				250 0 11 10	25		The Liberty Hampshire		400.0	051 5007	ll	
00000	Sammons Enterprises, Inc. ESOT.	00000	13-4074350				BFC Capital Company, LLC	. DE	NIA	Company, LLC	Ownership	100.0	SEI ESOT		
00000	Sammons Enterprises, Inc. ESOT.	00000	13-3957679				Chelsea Creek Capital Company,	DE	NIA	The Liberty Hampshire Company, LLC	Ownership	100.0	SEI ESOT	N	
00000	oaiiiilons Enterprises, mc. Eoor.	00000	10-0001010							The Liberty Hampshire	1 Owner Sirip	100.0	OL1 L001	JN	
00000	Sammons Enterprises, Inc. ESOT.	00000					Jasmine Asset Funding Limited	CYM	NIA	Company, LLC.	Ownership	100.0	SEI ESOT	N	
	' '						Kemps Landing Capital Company,			The Liberty Hampshire	·				
00000	Sammons Enterprises, Inc. ESOT.	00000	13-3957675				LLC	DE	NIA	Company, LLC	Ownership	100.0	SEI ESOT	N	
00000	0	00000	00.4000007				Kips Bay Capital Company #1,	0./44	NI A	The Liberty Hampshire	0	400.0	051 5007		
00000	Sammons Enterprises, Inc. ESOT.	UUUUU	98 - 1362987				King Pay Capital Company #2	CYM	NIA	Company, LLC	Ownership	100.0	SEI ESOT	N	
00000	Sammons Enterprises, Inc. ESOT.	00000	98-1363646				Kips Bay Capital Company #2,	CYM	NIA	The Liberty Hampshire Company, LLC	Ownership	100.0	SEI ESOT	N	
00000	Cammons Enterprises, Inc. E301.	00000	50-1505040				Kips Bay Capital Company #3,	UIW	IN I W	The Liberty Hampshire	οπιιστοιτίμ	100.0	OLI LUVI	IN	
00000	Sammons Enterprises, Inc. ESOT	00000	98 - 1363881				LLC.	CYM	NIA	Company, LLC.	Ownership.	100.0	SEI ESOT	N	
	' '						Kips Bay Capital Company #4,			The Liberty Hampshire	F				
00000	Sammons Enterprises, Inc. ESOT.	00000	98-1364107				LLC	CYM	NIA	Company, LĹC	Ownership	100.0	SET ESOT	N	
	[Kips Bay Capital Company #5,	0.44		The Liberty Hampshire		400 -	051 5007		
00000	Sammons Enterprises, Inc. ESOT.	00000	98 - 1364203				LLC.	CYM	NIA	Company, LLC	Ownership	100.0	SEI ESOT		
00000	Sammons Enterprises, Inc. ESOT.	00000	98-0519573				Guggenheim Treasury Services International Limited	CYM	NIA	The Liberty Hampshire Company. LLC	Ownership	100.0	SEI ESOT	NI NI	
00000	oaninons Enterprises, inc. ESUL	00000	90-0019070				Guggenheim Treasury Services		N I A	Guggenheim Treasury Services	Ownersiiih	100.0	OLI EOUI	JN	
00000	Sammons Enterprises, Inc. ESOT.	00000	98-1231174				(Europe) Limited	GBR	NIA	International Limited	Ownership	100 0	SEI ESOT.	N	
			=	1			1 (4	1 2 2 2 200	1	1	1	1	

1									,							
Part	1	2	3	4	5	6	7	8	9	10	11	12	13	14	15	16
Process																
Part										D			15.0			
Composition Composition			NAIG				5					,	-			
Control Cont	0			ID	F				D : -:::		Diagraphy Country Hold by					
More's Greek Capital Company Life		Craum Nama				CIIV										*
Compared Compared	Code	Group Name	Code	Number	ROOD	CIK	international)		Location	Entity		iriliuerice, Otrier)	Percentage	Enuty(les)/Ferson(s)	(T/N)	
Some Street Price Some Street Some Str	00000	Sammons Enterprises Inc ESOT	00000	71_0078028					DE	NΙΔ		Ownershin	100 0	SEL ESOT	N	
Samous Entroprises, Inc., EST 0000 Samous Entropris	00000	Odminorio Errerpi 1303, 1110. E001.	00000	7 1 0070020				001 por at 1011				0 W1101 3111 P	100.0	021 2001		
Deciding Services Inc. EST 00000 20-2210174 Company LE	00000	Sammons Enterprises, Inc. ESOT	00000					Forrestal Portfolios LLC	DE	NIA		Ownership	100.0	SEL ESOT	N	
Samoras Enterprises, Inc. 850 0000 25-270774 Suggentes in leasury Services Suggentes																
Summore Enterprises, Inc. EST 00000 13-9892/15 Suggimental Treasury Services Dec. NA Company, LC 10000 Services 10000 25-2802/79 Semination Misrs Capital Dec. NA Company, LC Dec. Nat.	00000	Sammons Enterprises, Inc. ESOT.	00000	26-2310174					DE	NIA		Ownership	100.0	SEI ESOT	N	
Samons Enterprises, Inc. ESST 0000 Samons Enterpris		, , ,						Guggenheim Treasury Services			The Liberty Hampshire					
Samons Enterprises, Inc. ESST 00000 25-2828279	00000	Sammons Enterprises, Inc. ESOT.	00000	13-3959215					DE	NIA		Ownership	100.0	SET ESOT	N	
Semons Enterprises, Inc. EST 0000 4-2-847694 Bound Froek Capital Corporation, Cater Springs Capital Corporation,																
Samons Enterprises, Inc. ESIT 00000 Samo	00000	Sammons Enterprises, Inc. ESOL	00000	26 - 2826279				Company, LLC	DE	NIA		Ownership	100.0	SET ESOT	N	
Declar Springs Capital Company, LLC Company, LL	00000		00000	40.0047004				B 18 10 11 10 11	DE				400.0	051 5007		
Samons Enterprises, Inc. ESIT 00000 24-1548166 L.C. L.C. DE NIAL Company, LLC Co	00000	Sammons Enterprises, Inc. ESUL	00000	46-284/694	-				DE	N I A		Ownership	100.0	SET ESUI	N	
Samons Enterprises, Inc. EST 0000 Samons Enterprises, Inc. EST	00000	Commons Enterprises Inc. FCOT	00000	40 4E40466				Luc Springs Capital Company,	חר	NIIA		Ownershin	100.0	CEL FOOT	N.	
Concord Nationes Enterprises, Inc., ESDT Concord Nationes Country Con	00000	Sammons Enterprises, Inc. Eson.	00000	42 - 1340 100	-			LLU		N I A		Owner Sirrp	100.0	SET ESUT	JN	
Concord Minutemer Capital DE NIA Company, LLC Ownership 100.0 Sel ESOT N NIA Company,	00000	Sammons Enterprises Inc ESOT	00000					Cedar Springs (Cayman) Itd	CVM	NΙΔ		Ownershin	100 0	SEL ESOT	N	
Samons Enterprises, Inc. EST, 00000 Samons Enterprises, Inc. EST,	00000	Joannions Enterprises, me. 2001.	00000								The Liberty Hampshire	Owner 3111 p	100.0	OL1 L001		
00000 Samons Enterprises Inc. ESST 00000 20-0240846 LC Coron Point Capital Company, LLC DE NIA Company, LLC DE NIA Company, LLC Coron Point Capital Company, LLC DE NIA Company, LLC Coron Point Capital Company, LLC DE NIA Coron Point Capital Company, LLC DE NIA Coron Point Capital Coron Point Capi	00000	Sammons Enterprises Inc ESOT	00000	36-4203696					DF	NIA		Ownership	100 0	SEL ESOT	N	
Decoration Company C	00000	Commons 2.1(0. p. 1000, 1110 1 2001	00000									0 11 10 10 11 p				
Description	00000	Sammons Enterprises, Inc. ESOT.	00000	13-4033531				LLC	DE	NIA		Ownership	100.0	SEI ESOT	N	
Document Document											The Liberty Hampshire					
Samons Enterprises, Inc. ESOT, 00000. Samo	00000	Sammons Enterprises, Inc. ESOT.	00000	20-0240846				Legacy Capital Company, LLC	DE	NIA		Ownership	100.0	SET ESOT	N	
Name				10 1071010					25				400.0	051 5007		
Samons Enterprises, Inc. EST. 00000. Samons Enterprises, Inc. EST. 00000. Samons Enterprises, Inc. EST. 00000. 46-2685787. Samons Enterprises, Inc. EST. 00000. 46-2685787. Samons Enterprises, Inc. EST. 00000. 46-2685787. Samons Enterprises, Inc. EST. 00000. Company, LLC	00000	Sammons Enterprises, Inc. ESUL	00000	13-40/4348	-			Optimus Funding Company, LLC	DE	NIA		Ownership	100.0	SET ESUI	N	
Companies Comp	00000	Commons Fatoranians Inc. FCOT	00000					Didentiald Funding Company 110		NII A		O	100.0	OF L FOOT	NI NI	
00000 Sammons Enterprises, Inc. ESOT 00000 46-2685787. Corporation DE NIA Company, LLC Compan	00000	Sammons Enterprises, Inc. Eson.	00000						ν⊑	N I A		ownership	100.0	SET ESUI		
Valcour Bay Capital Company, LLC. DE NIA Company, LLC. Ownership. 100.0 SEI ESOT. N	00000	Sammons Enterprises Inc ESOT	00000	46-2685787					DE	NΙΔ		Ownershin	100 0	SEL ESOT	N	
Company LLC. DE	00000	Joannions Enterprises, me. 2001.	00000	40-2000/0/							The Liberty Hampshire	Owner 3111 p	100.0	061 6001		
White Plains Capital Company, LLC LLC	00000	Sammons Enterprises. Inc. ESOT	00000	20-4313228					DE	NIA	Company, LLC	Ownership	100.0	SEI ESOT	NN	
October Company Comp		, , ,		. ,							The Liberty Hampshire	F				
00000 Sammons Enterprises, Inc. ESOT. 00000. 26-0419808. GIFS Capital Company, LLC. CYM. NIA. Company, LLC. Ownership. 100.0 SEI ESOT. N 00000. Sammons Enterprises, Inc. ESOT. 00000. 98-1374616. GIFMS Capital Company, LLC. CYM. NIA. Guggenheim Manager, Inc. Ownership. 99.5 SEI ESOT. N 00000. Sammons Enterprises, Inc. ESOT. 00000. 98-1408448. LLC. CYM. NIA. GIFMS Capital Company, LLC. Ownership. 99.5 SEI ESOT. N 00000. Sammons Enterprises, Inc. ESOT. 00000. 98-1408448. LLC. CYM. NIA. GIFMS Capital Company, LLC. Ownership. 100.0 SEI ESOT. N 00000. Sammons Enterprises, Inc. ESOT. 00000. 98-1420448. LLC. CYM. NIA. GIFMS Capital Company, LLC. Ownership. 100.0 SEI ESOT. N 00000. Sammons Enterprises, Inc. ESOT. 00000. 98-1420448. LLC. CYM. NIA. GIFMS Capital Company, LLC.	00000	Sammons Enterprises, Inc. ESOT.	00000					LLC	DE	NIA	Company, LĹC	Ownership	100.0	SEI ESOT	N	
Sammons Enterprises, Inc. ESOT 00000 Sammons Enterprises, Inc. ESOT 00000 98-1374616. GIFMS Capital Company, LLC. CYM NIA Company, LLC. Cym NIA Company, LLC. Cym NIA Company, LLC. Cym NIA Company, LLC. Cym NIA Company, LLC. Cym NIA Company, LLC. Cym NIA Company, LLC. Cym NIA Company, LLC. Cym NIA Company, LLC. Cym NIA Company, LLC. Cym NIA Company, LLC. Cym NIA Cym Cy																
00000. Sammons Enterprises, Inc. ESOT. 00000. 98-1374616. GIFMS Capital Company, LLC. CYM. NIA. Company, LLC. Ownership. 99.5 SEI ESOT. N 00000. Sammons Enterprises, Inc. ESOT. 00000. 98-1374616. GIFMS Capital Company, LLC. CYM. NIA. Guggenheim Manager, Inc. Management. .0.0 SEI ESOT. N 00000. Sammons Enterprises, Inc. ESOT. 00000. 98-1420448. Blanford Capital Company #2, LLC. CYM. NIA. GIFMS Capital Company, LLC. Ownership. 100.0 SEI ESOT. N 00000. Sammons Enterprises, Inc. ESOT. 00000. 98-1420448. LLC. CYM. NIA. GIFMS Capital Company, LLC. Ownership. 100.0 SEI ESOT. N 00000. Sammons Enterprises, Inc. ESOT. 00000. 98-1420464. LLC. CYM. NIA. GIFMS Capital Company, LLC. Ownership. 100.0 SEI ESOT. N 00000. Sammons Enterprises, Inc. ESOT. 00000. 98-1425479. Blanford Capital Company #4, LLC. CYM. <td>00000</td> <td>Sammons Enterprises, Inc. ESOT.</td> <td>00000</td> <td>26-0419808</td> <td>-</td> <td></td> <td></td> <td>GIFS Capital Company, LLC</td> <td>CYM</td> <td>NIA</td> <td></td> <td>Ownership</td> <td>100.0</td> <td>SEL ESOT</td> <td>N</td> <td></td>	00000	Sammons Enterprises, Inc. ESOT.	00000	26-0419808	-			GIFS Capital Company, LLC	CYM	NIA		Ownership	100.0	SEL ESOT	N	
00000. Sammons Enterprises, Inc. ESOT. 00000. 98-1374616. GIFMS Capital Company, LLC. CYM. NIA. Guggenheim Manager, Inc. Management. 0.0 SEI ESOT. N 00000. Sammons Enterprises, Inc. ESOT. 00000. 98-1408448. LLC. CYM. NIA. GIFMS Capital Company, LLC. Ownership. 100.0 SEI ESOT. N 00000. Sammons Enterprises, Inc. ESOT. 00000. 98-1420448. LLC. CYM. NIA. GIFMS Capital Company, LLC. Ownership. 100.0 SEI ESOT. N 00000. Sammons Enterprises, Inc. ESOT. 00000. 98-1420464. LLC. CYM. NIA. GIFMS Capital Company, LLC. Ownership. 100.0 SEI ESOT. N 00000. Sammons Enterprises, Inc. ESOT. 00000. 98-1420464. Blanford Capital Company #4, LLC. CYM. NIA. GIFMS Capital Company, LLC. Ownership. 100.0 SEI ESOT. N 00000. Sammons Enterprises, Inc. ESOT. 00000. 98-1425479. Blanford Capital Company #5. CYM. NIA.	00000		00000	00 4074040				OLEMO OSSISTA O	01/14	NI A	The Liberty Hampshire	O	20.5	051 5007		
Blanford Capital Company #1, LLC Ownership 100.0 Sel ESOT N O0000. Sammons Enterprises, Inc. ESOT 00000. 98-1420448. O0000. Sammons Enterprises, Inc. ESOT 00000. 98-1420448. O0000. Sammons Enterprises, Inc. ESOT 00000. 98-1420448. O0000. Sammons Enterprises, Inc. ESOT 00000. 98-1420448. O0000. Sammons Enterprises, Inc. ESOT 00000. 98-1420464. O0000. Sammon	00000				-						Company, LLC		99.5	SE ESU	. N	
00000. Sammons Enterprises, Inc. ESOT. 00000. 98-1408448. LLC. CYM. NIA. GIFMS Capital Company, LLC. Ownership. 100.0 SEI ESOT. N 00000. Sammons Enterprises, Inc. ESOT. 00000. 98-1420448. LLC. CYM. NIA. GIFMS Capital Company, LLC. Ownership. 100.0 SEI ESOT. N 00000. Sammons Enterprises, Inc. ESOT. 00000. 98-1420464. LLC. CYM. NIA. GIFMS Capital Company, LLC. Ownership. 100.0 SEI ESOT. N 00000. Sammons Enterprises, Inc. ESOT. 00000. 98-1420464. LLC. CYM. NIA. GIFMS Capital Company, LLC. Ownership. 100.0 SEI ESOT. N 00000. Sammons Enterprises, Inc. ESOT. 00000. 98-1425479. LLC. CYM. NIA. GIFMS Capital Company, LLC. Ownership. 100.0 SEI ESOT. N Blanford Capital Company #5. Blanford Capital Company #5. Blanford Capital Company #5. Ownership. 100.0 SEI ESOT. N	00000	Jamimons Enterprises, Inc. ESUL	UUUUU	90-13/4010	-				LYM	N I A	buggennerm wanager, inc	management	J	DE1 E901	N	
Blanford Capital Company #2, LLC. Ownership. 100.0 Sel ESOT. Ownership. 100.0 Sel ESOT. N Sammons Enterprises, Inc. ESOT. O0000. 98-1420464. Blanford Capital Company #3, LLC. CYM. NIA. GIFMS Capital Company, LLC. Ownership. 100.0 Sel ESOT. N Blanford Capital Company #3, LLC. CYM. NIA. GIFMS Capital Company, LLC. Ownership. 100.0 Sel ESOT. N Blanford Capital Company #4, LLC. CYM. NIA. GIFMS Capital Company, LLC. Ownership. 100.0 Sel ESOT. N Blanford Capital Company #4, LLC. CYM. NIA. GIFMS Capital Company, LLC. Ownership. 100.0 Sel ESOT. N Blanford Capital Company #4, LLC. CYM. NIA. GIFMS Capital Company, LLC. Ownership. 100.0 Sel ESOT. N Blanford Capital Company #5, Sel ESOT. N Blanford Capital Company #5, Sel ESOT. N Blanford Capital Company #5, Sel ESOT. S	00000	Sammone Enterprises Inc ESAT	00000	Q8_1/\Q8//\8					CVM	NIA	GIEMS Capital Company IIC	Ownershin	100.0	SEL ESOT	N	
00000. Sammons Enterprises, Inc. ESOT. 00000. 98-1420448. LLC. CYM. NIA. GIFMS Capital Company, LLC. Ownership. 100.0 SEI ESOT. N 00000. Sammons Enterprises, Inc. ESOT. 00000. 98-1420464. LLC. CYM. NIA. GIFMS Capital Company, LLC. Ownership. 100.0 SEI ESOT. N 00000. Sammons Enterprises, Inc. ESOT. 00000. 98-1420464. LC. CYM. NIA. GIFMS Capital Company, LLC. Ownership. 100.0 SEI ESOT. N 00000. Sammons Enterprises, Inc. ESOT. 00000. 98-1425479. Blanford Capital Company #5. CYM. NIA. GIFMS Capital Company, LLC. Ownership. 100.0 SEI ESOT. N	00000	, oanimona Enterprisea, inc. Eaul.	00000	JU-1400440	1				VIW		топ то барттат болграну, сто	O#1101 9111 P	100.0	OL1 LOV1	- JN	
Blanford Capital Company #3, LLC. Ownership. 100.0 Sel ESOT. NIA. GIFMS Capital Company, LLC. Ownership. 100.0 Sel ESOT. NIA. Blanford Capital Company #4, LLC. CYM. NIA. GIFMS Capital Company, LLC. Ownership. 100.0 Sel ESOT. NIA. Blanford Capital Company #5.	00000	Sammons Enterprises Inc ESOT	00000	98-1420448				IIIC	CYM	NIA	GIEMS Capital Company IIC	Ownership	100 0	SEL ESOT	N	
00000. Sammons Enterprises, Inc. ESOT. 00000. 98-1420464 LLC		- Commond Enterprison, 1110. E001.		00 1120110				Blanford Capital Company #3.			on me supredi sompariy, ELS	5]	
00000. Sammons Enterprises, Inc. ESOT. 00000. 98-1425479. Blanford Capital Company #4, LLC. CYM. NIA. GIFMS Capital Company, LLC. Ownership. 100.0 SEI ESOT. N	00000	Sammons Enterprises, Inc. ESOT.	00000	98 - 1420464				LLC	CYM	NIA	GIFMS Capital Company, LLC	Ownership	100.0	SEI ESOT	N	
00000Sammons Enterprises, Inc. ESOT. 0000098-1425479		·						Blanford Capital Company #4,			, , ,	·				
Blanford Capital Company #5, 00000 Sammons Enterprises, Inc. ESOT 00000 98-1425486 LLC CYM NIA GIFMS Capital Company, LLC Ownership 100.0 SEI ESOT N	00000	Sammons Enterprises, Inc. ESOT.	00000	98 - 1425479	.			LLC	CYM	NIA	GIFMS Capital Company, LLC	Ownership	100.0	SEI ESOT	N	
00000 Sammons Enterprises, Inc. ESUI 00000 98-1425486 100.0 SEL ESUT 100.0	1							Blanford Capital Company #5,			<u> </u>	<u>.</u>]	
	00000	[Sammons Enterprises, Inc. ESOT]	00000	98 - 1425486	.			LLC	<u>CYM</u>	NIA	GIFMS Capital Company, LLC	Ownership	100.0	SEL ESUL	N	

				_			1								
1	2	3	4	5	6	7 Name of	8	9	10	11	12 Type of Control	13	14	15	16
						Securities					(Ownership,				
		NAIC				Exchange if	Names of		Relationship		Board,	If Control is		Is an SCA	
Group		NAIC Company	ID	Federal		Publicly Traded (U.S. or	Names of Parent, Subsidiaries	Domiciliary	to Reporting	Directly Controlled by	Management, Attorney-in-Fact,	Ownership Provide	Ultimate Controlling	Filing Required?	
Code	Group Name	Code	Number	RSSD	CIK	International)	Or Affiliates	Location	Entity	(Name of Entity/Person)			Entity(ies)/Person(s)		*
00000							Blanford Capital Company #6,	0)/44		0.540		400.0	051 5007		
00000	Sammons Enterprises, Inc. ESOT.	00000	98 - 1442968	-			LLC Blanford Capital Company #7,	CYM	NIA	GIFMS Capital Company, LLC	Ownership	100.0	SEI ESOT	N	
00000	Sammons Enterprises, Inc. ESOT.	00000	98-1447231				LLC	CYM	NIA	GIFMS Capital Company, LLC	Ownership	100.0	SET ESOT	N	
	•						Blanford Capital Company #8,								
00000	Sammons Enterprises, Inc. ESOT.	00000	98 - 1457600				LLC	CYM	NIA	GIFMS Capital Company, LLC	Ownership	100.0	SEI ESOT	N	
00000	Sammons Enterprises, Inc. ESOT.	00000	98 - 1458988				Blanford Capital Company #9,	CYM	NIA	GIFMS Capital Company, LLC	Ownership	100 0	SET ESOT	l N	
	' '						Blanford Capital Company #10,				'				
00000	Sammons Enterprises, Inc. ESOT.	00000	98 - 1458993	-			LLC	CYM	NIA	GIFMS Capital Company, LLC	Ownership	100.0	SET ESOT	N	
00000	Sammons Enterprises, Inc. ESOT.	00000	98-1471119				Blanford Capital Company #11,	CYM	NIA	GIFMS Capital Company, LLC	Ownershin	100 0	SET ESOT	l N	
00000	Zammene Zinterpriese, mer 2001.						Blanford Capital Company #12,			on me capital company, 220	o				
00000	Sammons Enterprises, Inc. ESOT.	00000	98 - 1471189				LLC	CYM	NIA	GIFMS Capital Company, LLC	Ownership	100.0	SEI ESOT	N	
00000	Sammons Enterprises, Inc. ESOT.	00000	98-1471178				Blanford Capital Company #13,	CYM	NIA	GIFMS Capital Company, LLC	Ownership	100 0	SEI ESOT	N	
	·						Blanford Capital Company #14,				'				
00000	Sammons Enterprises, Inc. ESOT.	00000	98 - 1472672	-			LLC	CYM	NIA	GIFMS Capital Company, LLC	Ownership	100.0	SET ESOT	N	
00000	Sammons Enterprises, Inc. ESOT.	00000	98-1473165				Blanford Capital Company #15,	CYM	NIA	GIFMS Capital Company, LLC	Ownership	100 0	SEI ESOT	N	
	·						Blanford Capital Company #16,				,				
00000	Sammons Enterprises, Inc. ESOT.	00000	98 - 1473196				LLC	CYM	NIA	GIFMS Capital Company, LLC	Ownership	100.0	SEI ESOT	N	
00000	Sammons Enterprises, Inc. ESOT.	00000	98 - 1484583				Blanford Capital Company #17, LLC	CYM	NIA	GIFMS Capital Company, LLC	Ownership	100.0	SET ESOT	N	
	·						Blanford Capital Company #18,				· '				
00000	Sammons Enterprises, Inc. ESOT.	00000	98 - 1485538	-			LLCBlanford Capital Company #19,	CYM	N I A	GIFMS Capital Company, LLC	Ownership	100.0	SEI ESOT	N	
00000	Sammons Enterprises, Inc. ESOT.	00000	98 - 1486468				LLC	CYM	NIA	GIFMS Capital Company, LLC	Ownership	100.0	SET ESOT	N	
	' '						Blanford Capital Company #20,				'				
00000	Sammons Enterprises, Inc. ESOT.	00000	98 - 1506701	-			LLCBlanford Capital Company #21,	CYM	NIA	GIFMS Capital Company, LLC	Ownership	100.0	SEI ESOT	N	
00000	Sammons Enterprises, Inc. ESOT.	00000	98 - 1506708				LLC	CYM	NIA	GIFMS Capital Company, LLC	Ownership	100.0	SEI ESOT	N	
	•						Blanford Capital Company #22,				,				
00000	Sammons Enterprises, Inc. ESOT.	00000	98 - 1508270	-			LLCBlanford Capital Company #23.	CYM	NIA	GIFMS Capital Company, LLC	Ownership	100.0	SEI ESOT	N	
00000	Sammons Enterprises, Inc. ESOT.	00000	98 - 1523545				LLC.	CYM	NIA	GIFMS Capital Company, LLC	Ownership	100.0	SET ESOT	N	
	' '						Blanford Capital Company #24,				i i				
00000	Sammons Enterprises, Inc. ESOT.	00000	98 - 1523557				LLC Blanford Capital Company #25,	CYM	NIA	GIFMS Capital Company, LLC	Ownership	100.0	SEI ESOT	N	
00000	Sammons Enterprises, Inc. ESOT_	00000	98 - 1523592				LLC	CYM	N I A	GIFMS Capital Company, LLC	Ownership.	100.0	SET ESOT.	N	
	Sammons Enterprises, Inc. ESOT.						GIFM Holdings Trust	DE	NIA	GIFS Capital Company, LLC	Ownership		SET ESOT	N	
00000	Sammons Enterprises, Inc. ESOT.	00000					Saratoga Springs Capital Company. LLC	DE	NIA	GIFS Capital Company, LLC	Ownership	100.0	SEI ESOT	N	
00000	Sammons Enterprises, Inc. ESUL Sammons Enterprises, Inc. ESUL						Saratoga (Cayman), Ltd	CYM	NIA	GIFS Capital Company, LLC	Ownership	100.0	SET ESOT		
	' '						Sandy Point Capital Company,								
00000	Sammons Enterprises, Inc. ESOT.	00000					LLC.	DE	NIA	GIFS Capital Company, LLC	Ownership	100.0	SET ESOT	N	

1	2	3	4	5	6	7	8	9	10	11	12	13	14	15	16
						Name of					Type of Control				
						Securities			D-1-4:		(Ownership,	If Control is		 	
		NAIC				Exchange if Publicly	Names of		Relationship		Board, Management,	Ownership		Is an SCA Filing	
Group		Company	ID	Federal		Traded (U.S. or		Domiciliary	Reporting	Directly Controlled by	Attorney-in-Fact,	Provide	Ultimate Controlling		
Code	Group Name	Code	Number	RSSD	CIK	International)	Or Affiliates	Location		(Name of Entity/Person)			Entity(ies)/Person(s)		*
							Lexington Parker Capital			The Liberty Hampshire					
00000	Sammons Enterprises, Inc. ESOT.	00000	36-4145892				Company, L.L.C.	DE	NIA	Company, LLC	Ownership	100.0	SEI ESOT	N	
00000	Sammons Enterprises, Inc. ESOT.	00000					Great Bridge Capital Company,	l DE	NIA	The Liberty Hampshire Company, LLC	Ownership	100.0	SEI ESOT	N	
00000	I Sammons Enterprises, mc. Eson.	00000					Washington Lee Capital Company,		N 1 A	The Liberty Hampshire	Towner Sirip	100.0	OL1 LOUI	- JN	
00000	Sammons Enterprises, Inc. ESOT.	00000					LLC	DE	NIA	Company, LLC	Ownership	100.0	SEI ESOT	l	
	,						Relationship Funding (Cayman)			The Liberty Hampshire					
00000	Sammons Enterprises, Inc. ESOT.	00000					Ltd	CYM	NIA	Company, LLC	Ownership	100.0	SEI ESOT	N	
00000	Sammons Enterprises, Inc. ESOT.	00000	26 4220552				KLD Funding, LLC	DF	NIA	The Liberty Hampshire Company, LLC	Ownership.	100.0	SEI ESOT	l M	
00000	l sammons Enterprises, mc. Eson.	00000	30-4220000				Sammons Distribution Holdings,		N I A	Consolidated Investment	Towner Strip	100.0	OE1 EOU1	- JN	
00000	Sammons Enterprises, Inc. ESOT.	00000	75-2738314				Inc.	DE	NIA	Services, Inc	Ownership	100.0	SEI ESOT	l N	
	·									Sammons Distribution	'				
00000	Sammons Enterprises, Inc. ESOT.	00000	75-0155260				Sammons BW, Inc	DE	NIA	Holdings, Inc	Ownership	100.0	SET ESOT	N	
00000	Commons Fotossas Inc. FCOT	00000	75 0700700				Darlaway Mantagan Lag	חר	NIA	Consolidated Investment	O	100.0	051 5001	l M	
00000	Sammons Enterprises, Inc. ESOT.	00000	175-2700799				Parkway Mortgage, Inc	DE	N I A	Services, Inc	Ownership	100.0	SEI ESOT	- ^N	
										-					
										-					
				1										1	
										-				·	

Asterisk	Explanation

S

SCHEDULE Y

PART 2 - SUMMARY OF INSURER'S TRANSACTIONS WITH ANY AFFILIATES

1	2	3	4	5	6	7	8	9	10	11	12	13
					Purchases, Sales or	Income/						Reinsurance
					Exchanges of	(Disbursements) Incurred in						Reinsurance Recoverable/
					Loans, Securities,	Connection with		Income/		Any Other Material		(Payable) on
					Real	Guarantees or		(Disbursements)		Activity Not in the		Losses and/or
NAIC	15		0	0 11 1	Estate, Mortgage	Undertakings for the	Management	Incurred Under		Ordinary Course of the Insurer's		Reserve Credit
Company Code	ID Number	Names of Insurers and Parent, Subsidiaries or Affiliates	Shareholder Dividends	Capital Contributions	Loans or Other Investments	Benefit of any Affiliate(s)	Agreements and Service Contracts	Reinsurance Agreements	*	the insurers Business	Totals	Credit Taken/(Liability)
	46-0441748	SAMMONS FINANCIAL GROUP INC	222,306,000	Continuations	investments	Allillate(5)	Service Contracts	Agreements	 	Dusiness	222,306,000	rakeri/(Liability)
66044	46-0164570	MIDLAND NATIONAL LIFE INSURANCE COMPANY.	(222,306,000)	(52,422,095)							(274,728,095)	(58,098,192) 2,521,937,275
66974	36-2428931	MIDLAND NATIONAL LIFE INSURANCE COMPANY. NORTH AMERICAN CO FOR LIFE & HEALTH INS. SAMMONS ENTERPRISES, INC.							ļ		0	2 , 521 , 937 , 275
	75-6027423	SAMMONS ENTERPRISES, INC							ļ		0	/455 500 400
00000	27 - 4013872 61 - 1583842	MNL RE. SOLBERG RE.							·····		0	(155,586,408) (925,978,309)
00000	27 - 1454227	IGLAC Holdings IIC	51,000,000	L	·····			·····	†		51,000,000	(७८७,७४०,३0७)
83607	43-1380564	GUAC Holdings, LLC GUGGENHEIM LIFE AND ANNUITY COMPANY. CLEAR SPRING LIFE INSURANCE COMPANY.	(55.000.000)						1		(55,000,000)	(747, 260, 290)
15691	47 - 3023521	CLEAR SPRING LIFE INSURANCE COMPANY	(5,000,000) 9,000,000								(5,000,000)	(160,575,774)
	27 - 4333580	PLIC Holdings, LLC. CANAL RE	9,000,000	50 400 005					ļ		9,000,000	(474, 400, 000)
	84-3081181	CANAL RE		52 , 422 , 095					ł		52,422,095	(474,438,302)
									†			
									1			
									ļ			
									ļ			
									·····			
									+	•		
									1			
									ļ			
									ļ			
									ł	•		
									†····			
									1			
									ļ			
									ļ			
									ł			
									†			
									1			
									ļ			
									ļ			
								ļ	ļ			
					 				ł			
									İ			
9999999	Control Totals		0	0	0	0	0	0	XXX	0	0	0

SUPPLEMENTAL EXHIBITS AND SCHEDULES INTERROGATORIES

The following supplemental reports are required to be filed as part of your statement filing unless specifically waived by the domiciliary state. However, in the event that your domiciliary state waives the filing requirement, your response of **WAIVED** to the specific interrogatory will be accepted in lieu of filing a "NONE" report and a bar code will be printed below. If the supplement is required of your company but is not being filed for whatever reason enter **SEE EXPLANATION** and provide an explanation following the interrogatory questions.

Responses

	MARCH FILING	
1.	Will the Supplemental Compensation Exhibit be filed with the state of domicile by March 1?	YES
2.	Will the confidential Risk-based Capital Report be filed with the NAIC by March 1?	SEE EXPLANATION
3.	Will the confidential Risk-based Capital Report be filed with the state of domicile, if required, by March 1?	YES
4.	Will an actuarial opinion be filed by March 1?	YES
	APRIL FILING	
_		VEO
5.	Will Management's Discussion and Analysis be filed by April 1?	YES
6.	Will the Life, Health & Annuity Guaranty Association Model Act Assessment Base Reconciliation Exhibit be filed with the state of domicile and the NAIC by April 1? (Not applicable to fraternal benefit societies)	SEE EXPLANATION
7.	Will the Adjustments to the Life, Health & Annuity Guaranty Association Model Act Assessment Base Reconciliation Exhibit (if required) be filed with the state of domicile and the NAIC by April 1? (Not applicable to fraternal benefit societies)	SEE EXPLANATION
8.	Will the Supplemental Investment Risks Interrogatories be filed by April 1?	YES
	JUNE FILING	
9.	Will an audited financial report be filed by June 1?	YES
10	Will Accountants Letter of Qualifications be filed with the state of domicile and electronically with the NAIC by June 1?	SEE EXPLANATION
	AUGUST FILING	
11.	Will the regulator-only (non-public) Communication of Internal Control Related Matters Noted in Audit be filed with the state of domicile and electronically with the NAIC (as a regulator-only non-public document) by August 1?	SEE EXPLANATION
Howeve accepte	lowing supplemental reports are required to be filed as part of your annual statement filing if your company is engaged in the type of business of er, in the event that your company does not transact the type of business for which the special report must be filed, your response of NO to the sed in lieu of filing a "NONE" report and a bar code will be printed below. If the supplement is required of your company but is not being filed for water and provide an explanation following the interrogatory questions.	pecific interrogatory will be
	MARCH FILING	
12.	Will Schedule SIS (Stockholder Information Supplement) be filed with the state of domicile by March 1? (Not applicable to fraternal benefit societies)	SEE EXPLANATION
13.	Will the Medicare Supplement Insurance Experience Exhibit be filed with the state of domicile and the NAIC by March 1?	NO
14.	Will the Trusteed Surplus Statement be filed with the state of domicile and the NAIC by March 1?	N0
15.	Will the actuarial opinion on participating and non-participating policies as required in Interrogatories 1 and 2 to Exhibit 5 be filed with the state of domicile and electronically with the NAIC by March 1?	N0
16.	Will the actuarial opinion on non-guaranteed elements as required in interrogatory #3 to Exhibit 5 be filed with the state of domicile and electronically with the NAIC by March 1?	NO
17.	Will the actuarial opinion on X-Factors be filed with the state of domicile and electronically with the NAIC by March 1?	YES
18.	Will the actuarial opinion on Separate Accounts Funding Guaranteed Minimum Benefit be filed with the state of domicile and electronically with the NAIC by March 1?	NO
19.		NO
20.		NO
21.	Will the Reasonableness and Consistency of Assumptions Certification required by Actuarial Guideline XXXV be filed with the state of domicile and electronically with the NAIC by March 1?	NO
22.	Will the Reasonableness of Assumptions Certification for Implied Guaranteed Rate Method required by Actuarial Guideline XXXVI be filed with the state of domicile and electronically with the NAIC by March 1?	NO
23.	Will the Reasonableness and Consistency of Assumptions Certification required by Actuarial Guideline XXXVI (Updated Average Market Value) be filed with the state of domicile and electronically with the NAIC by March 1?	N0
24.	Will the Reasonableness and Consistency of Assumptions Certification required by Actuarial Guideline XXXVI (Updated Market Value) be	
	filed with the state of domicile and electronically with the NAIC by March 1?	NO

SUPPLEMENTAL EXHIBITS AND SCHEDULES INTERROGATORIES

26.	Will the C-3 RBC Certifications required under C-3 Phase II be filed with the state of domicile and electronically with the NAIC by March 1?	NO						
27.	Will the Actuarial Certifications Related to Annuity Nonforfeiture Ongoing Compliance for Equity Indexed Annuities be filed with the state of domicile and electronically with the NAIC by March 1?	NO						
28.	Will the actuarial opinion required by the Modified Guaranteed Annuity Model Regulation be filed with the state of domicile and electronically with the NAIC by March 1?	NO						
29.	Will the Actuarial Certifications Related to Hedging required by Actuarial Guideline XLIII be filed with the state of domicile and electronically with the NAIC by March 1?	NO						
30.	Will the Financial Officer Certification Related to Clearly Defined Hedging Strategy required by Actuarial Guideline XLIII be filed with the state of domicile and electronically with the NAIC by March 1?	NO						
31.	Will the Management Certification That the Valuation Reflects Management's Intent required by Actuarial Guideline XLIII be filed with the state of domicile and electronically with the NAIC by March 1?	NO						
32.	Will the Actuarial Certification Related to the Reserves required by Actuarial Guideline XLIII be filed with the state of domicile and electronically with the NAIC by March 1?	NO						
33	Will the Actuarial Certification regarding the use of 2001 Preferred Class Tables required by the Model Regulation Permitting the Recognition of Preferred Mortality Tables for Use in Determining Minimum Reserve Liabilities be filed with the state of domicile and electronically with the NAIC by March 1?	N0						
34.	Will the Workers' Compensation Carve-Out Supplement be filed by March 1? (Not applicable to fraternal benefit societies)	NO						
35.	Will Supplemental Schedule O be filed with the state of domicile and the NAIC by March 1?	N0						
36.	Will the Medicare Part D Coverage Supplement be filed with the state of domicile and the NAIC by March 1?	N0						
37.	Will an approval from the reporting entity's state of domicile for relief related to the five-year rotation requirement for lead audit partner be filed electronically with the NAIC by March 1?	NO						
38.	Will an approval from the reporting entity's state of domicile for relief related to the one-year cooling off period for independent CPA be filed electronically with the NAIC by March 1?	NO						
39.	Will an approval from the reporting entity's state of domicile for relief related to the Requirements for Audit Committees be filed electronically with the NAIC by March 1?	NO						
40.	Will the VM-20 Reserves Supplement be filed with the state of domicile and the NAIC by March 1?	N0						
	APRIL FILING							
41.	Will the confidential Regulatory Asset Adequacy Issues Summary (RAAIS) required by the Valuation Manual, be filed with the state of domicile by April 1?	NO						
42.	Will the Long-Term Care Experience Reporting Forms be filed with the state of domicile and the NAIC by April 1?	NO						
43.	Will the Credit Insurance Experience Exhibit be filed with the state of domicile and the NAIC by April 1? (Not applicable to fraternal benefit societies)	NO						
44.	Will the Accident and Health Policy Experience Exhibit be filed by April 1?	NO						
45.	Will the Supplemental Health Care Exhibit (Parts 1, 2 and 3) be filed with the state of domicile and the NAIC by April 1?	NO						
46.	Will the regulator only (non-public) Supplemental Health Care Exhibit's Allocation Report be filed with the state of domicile and the NAIC by April 1?	NO						
47.	Will the confidential Actuarial Memorandum required by Actuarial Guideline XXXVIII 8D be filed with the state of domicile by April 30?	SEE EXPLANATION						
48.	Will the Supplemental Term and Universal Life Insurance Reinsurance Exhibit be filed with the state of domicile and the NAIC by April 1?	NO						
49.	Will the Variable Annuities Supplement be filed with the state of domicile and the NAIC by April 1?	NO						
	AUGUST FILING							
50.	Will Management's Report of Internal Control Over Financial Reporting be filed with the state of domicile by August 1?	YES						
plan	ation:							

- 2.As captive reinsurer, domiciled in lowa, the Company is not required to file any financial statements (including RBC) with the NAIC.
- 6.Exhibit will be filed with lowa, but not the NAIC.
- 7.Exhibit will be filed with lowa, but not the NAIC.
- 10.Exhibit will be filed with lowa, but not the NAIC.
- 11.Does not meet the threshold.

SUPPLEMENTAL EXHIBITS AND SCHEDULES INTERROGATORIES

12.100% owned and controlled by one stockholder, therefore none of the disclosures in Schedule SIS are relevant.
13.Business not written
14.Business not written
15.Business not written
16.Business not written
18.Business not written
19.Business not written
20.Business not written
21.Business not written
22.Business not written
23.Business not written
24.Business not written
25.Business not written
26.Business not written
27.Business not written
28.Business not written
29.Business not written
30.Business not written
31.Business not written
32.Business not written
33.Business not written
34.Business not written
35.Business not written
36.Business not written
37.Business not written
38.Business not written
39.Business not written
40.Business not written
41.Business not written
42.Business not written
43.Business not written
44.Business not written
45.Business not written

SUPPLEMENTAL EXHIBITS AND SCHEDULES INTERROGATORIES


46.Business not written

47.Exhibit will be filed with lowa, but not with the NAIC


48.Business not written

49. Business not written

Bar code:



SUPPLEMENTAL EXHIBITS AND SCHEDULES INTERROGATORIES



SUPPLEMENTAL EXHIBITS AND SCHEDULES INTERROGATORIES





ALPHABETICAL INDEX

ANNUAL STATEMENT BLANK

Analysis of Increase in Reserves During the Year	7.1
Analysis of Operations by Lines of Business	6
Asset Valuation Reserve	29
Asset Valuation Reserve Default Component	30
Asset Valuation Reserve Equity and Other Invested Asset Component	32
Asset Valuation Reserve Replications (Synthetic) Assets	35
Assets	2
Cash Flow	5
Exhibit 1 – Part 1 – Premiums and Annuity Considerations for Life and Accident and Health Contracts	9
Exhibit 1 – Part 2 – Dividends and Coupons Applied, Reinsurance Commissions and Expense	10
Exhibit 2 – General Expenses	11
Exhibit 3 – Taxes, Licenses and Fees (Excluding Federal Income Taxes)	11
Exhibit 4 – Dividends or Refunds	11
Exhibit 5 – Aggregate Reserve for Life Contracts	12
Exhibit 5 – Interrogatories	13
Exhibit 5A – Changes in Bases of Valuation During The Year	13
Exhibit 6 – Aggregate Reserves for Accident and Health Contracts	14
Exhibit 7 – Deposit-Type Contracts	15
Exhibit 8 – Part 1 – Claims for Life and Accident and Health Contracts	16
Exhibit 8 – Part 2 – Claims for Life and Accident and Health Contracts	17
Exhibit of Capital Gains (Losses)	8
Exhibit of Life Insurance	25
Exhibit of Net Investment Income	8
Exhibit of Nonadmitted Assets	18
Exhibit of Number of Policies, Contracts, Certificates, Income Payable and Account Values	27
Five-Year Historical Data	22
Form for Calculating the Interest Maintenance Reserve (IMR)	28
General Interrogatories	20
Jurat Page	1
Liabilities, Surplus and Other Funds	3
Life Insurance (State Page)	24
Notes to Financial Statements	19
Overflow Page for Write-Ins	55
Schedule A – Part 1	E01
Schedule A – Part 2	E02
Schedule A – Part 3	E03
Schedule A – Verification Between Years	SI02
Schedule B – Part 1	E04
Schedule B – Part 2	E05
Schedule B – Part 3	E06

ALPHABETICAL INDEX

ANNUAL STATEMENT BLANK (Continued)

Schedule B – Verification Between Years	SI02
Schedule BA – Part 1	E07
Schedule BA – Part 2	E08
Schedule BA – Part 3	E09
Schedule BA – Verification Between Years	SI03
Schedule D – Part 1	E10
Schedule D – Part 1A – Section 1	SI05
Schedule D – Part 1A – Section 2	SI08
Schedule D – Part 2 – Section 1	E11
Schedule D – Part 2 – Section 2	E12
Schedule D – Part 3	E13
Schedule D – Part 4	E14
Schedule D – Part 5	E15
Schedule D – Part 6 – Section 1	E16
Schedule D – Part 6 – Section 2	E16
Schedule D – Summary By Country	SI04
Schedule D – Verification Between Years	SI03
Schedule DA – Part 1	E17
Schedule DA – Verification Between Years	SI10
Schedule DB – Part A – Section 1	E18
Schedule DB – Part A – Section 2	E19
Schedule DB – Part A – Verification Between Years	SI11
Schedule DB – Part B – Section 1	E20
Schedule DB – Part B – Section 2	E21
Schedule DB – Part B – Verification Between Years	SI11
Schedule DB – Part C – Section 1	SI12
Schedule DB – Part C – Section 2	SI13
Schedule DB – Part D – Section 1	E22
Schedule DB – Part D – Section 2	E23
Schedule DB – Part E	E24
Schedule DB – Verification	SI14
Schedule DL – Part 1	E25
Schedule DL – Part 2	E26
Schedule E – Part 1 – Cash	E27
Schedule E – Part 2 – Cash Equivalents	E28
Schedule E – Part 2 – Verification Between Years	SI15
Schedule E – Part 3 – Special Deposits	E29
Schedule F	36
Schedule H – Part 1 – Accident and Health Exhibit	37
Schedule H – Part 2, Part 3 and Part 4	38
Schedule H – Part 5 – Health Claims	39
Schedule S – Part 1 – Section 1	40
Schedule S – Part 1 – Section 2	41

ALPHABETICAL INDEX

ANNUAL STATEMENT BLANK (Continued)

Schedule S – Part 2	42
Schedule S – Part 3 – Section 1	43
Schedule S – Part 3 – Section 2	44
Schedule S – Part 4	45
Schedule S – Part 5	46
Schedule S – Part 6	47
Schedule S – Part 7	48
Schedule T – Part 2 – Interstate Compact	50
Schedule T – Premiums and Annuity Considerations	49
Schedule Y – Part 1 – Information Concerning Activities of Insurer Members of a Holding Company Group	51
Schedule Y – Part 1A – Detail of Insurance for Holding Company System	52
Schedule Y – Part 2 – Summary of Insurer's Transactions With Any Affiliates	53
Summary Investment Schedule	SI01
Summary of Operations	4
Supplemental Exhibits and Schedules Interrogatories	54



ANNUAL STATEMENT

For the Year Ended December 31, 2019 OF THE CONDITION AND AFFAIRS OF THE

MNL Reinsurance Company

	00431 , 0043 nt Period) , (Prior Pe		npany Code	00000	Employer's	ID Number	27-4013872		
Curre Organized under the Laws of	,	lowa	State	of Domicile or I	Port of Entry		lowa		
Country of Domicile				d States	on on Linay		<u>,</u>		
			_						
Licensed as business type:	·			rnal Benefit Sod	cieties []	40/24/20	40		
Incorporated/Organized Statutory Home Office	12/30/201 4350 V	u Vestown Parkway	_ Commenced	Business	West Dee	12/31/20			
Statutory Florite Office		reet and Number)		_ '		Moines, IA, US State, Country and			
	(3)	reet and Number)	1050		, ,	State, Country and	zip code)		
Main Administrative Office				Westown Parks Street and Number)	way				
West Des	Moines, IA, US 50266		,	,	515-440-5	500			
(City or Town	n, State, Country and Zip Code)			(Are	ea Code) (Telep	ohone Number)			
Mail Address	4350 Westown F		,			nes, IA, US 502			
	(Street and Number or	P.O. Box)		((City or Town, State	, Country and Zip Co	ode)		
Primary Location of Books an	d Records			4350 West	own Parkway				
				(Street a	nd Number)				
	Moines, IA, US 50266 n, State, Country and Zip Code)	,		(Area Code	515-440-5) (Telephone No		ion)		
, ,	, , , , , , , , , , , , , , , , , , , ,			N/A	, (Totophone Ni	Joij (Exicits)	···,		
Internet Web Site Address _				IN/A					
Statutory Statement Contact	Da	niel E Edsen	,			515-440-5500			
DEDSEN	@SFGMEMBERS.COM	(Name)		(Area Code) (Telephone Number) (Extension) 877-586-0249					
	(E-Mail Address)				(Fax Numb	er)			
		OF	FICERS						
Name		Title		Name			Title		
Estanduan Emush Dinaha	,	Chairman and Chief		nian Damal Han		CVD Company	O		
Esfandyar Eruch Dinsha	<u>. Exec</u>	utive Officer	<u> </u>	rian Darrel Han	sen, _		Counsel & Secretary orate Actuary &		
David Christopher Attawa	y #, Chief F	inancial Officer		Timothy Al Reu	ier,		nted Actuary		
		OTHER	OFFICE	RS					
Theresa Baird Kuiper	, AVP	& Treasurer			,				
		DIDECTOR	COD TOU	CTEEC					
Donald Thomas Lyons	Fefandya	DIRECTORS r Eruch Dinshaw		る I EEる rian Darrel Han	cen	Steven (Craig Palmitier		
Heather Lynn Kreager		I LIUCII DIIISIIAW		nan Daner Han		Stevenic	naig Faiitillei		
State of	lowa								
County of	Polk	ss							
,									
The officers of this reporting entit									
above, all of the herein described that this statement, together with									
liabilities and of the condition and									
and have been completed in acco									
may differ; or, (2) that state rules knowledge and belief, respectivel	or regulations require diffe	rences in reporting not of this attestation by th	t related to accou	inting practices a	nd procedures, a	ccording to the b	est of their information		
when required, that is an exact of									
regulators in lieu of or in addition			3,			0 ,	,		
Esfandyar Eruch			Darrel Hansen		D	avid Christophe	er Attaway		
President, Chairman and C	nief Executive Officer	SVP, Genera	al Counsel & Se	ecretary		Chief Financia	l Officer		
				a. Is this	an original filing	?	Yes [X] No []		
Subscribed and sworn to before				b. If no:					
day of	, 2020	•			ite the amendmei	nt number			
					te filed mber of pages att	tached			
				S. INUI	innei oi hades all	.acritcu			

SUMMARY INVESTMENT SCHEDULE

	Gross Investment		Admitted Assets as Reported					
	Holdin	gs		in the Annual S	tatement	_		
	1	Percentage of Column 1	3	4 Securities Lending Reinvested Collateral	5 Total (Col. 3+4)	6 Percentage of Column 5		
Investment Categories	Amount	Line 13	Amount	Amount	Amount	Line 13		
Long-Term Bonds (Schedule D, Part 1):	5 070 404	0.040	5 070 404		5 070 404	0.040		
1.01 U.S. governments		6.349	5,379,404			6.349		
1.02 All other governments		0.000				0.000		
1.03 U.S. states, territories and possessions, etc. guaranteed 1.04 U.S. political subdivisions of states, territories, and possessions, guaranteed		0.000			0	0.000		
1.05 U.S. special revenue and special assessment obligations, etc. non-guaranteed		22.672				22 .672		
1.06 Industrial and miscellaneous		50.379	42,687,429			50.379		
1.07 Hybrid securities		0.000			0	0.000		
1.08 Parent, subsidiaries and affiliates		0.000				0.000		
1.09 SVO identified funds		0.000			0	0.000		
1.10 Unaffiliated bank loans		0.000			0	0.000		
1.11 Total long-term bonds		79 .399	67,277,609	0		79.399		
Preferred stocks (Schedule D, Part 2, Section 1):								
2.01 Industrial and miscellaneous (Unaffiliated)	2,000,000	2.360	2,000,000		2,000,000	2.360		
2.02 Parent, subsidiaries and affiliates		0.000	I			0.000		
2.03 Total preferred stocks		2.360	2,000,000	0	2,000,000	2.360		
3. Common stocks (Schedule D, Part 2, Section 2):								
3.01 Industrial and miscellaneous Publicly traded (Unaffiliated)	0	0.000			0	0.000		
3.02 Industrial and miscellaneous Other (Unaffiliated)		0.000			0	0.000		
3.03 Parent, subsidiaries and affiliates Publicly traded					0	0.000		
3.04 Parent, subsidiaries and affiliates Other					0	0.000		
3.05 Mutual funds		0.000			0	0.000		
3.06 Unit investment trusts		0.000	I I		0	i		
3.07 Closed-end funds		0.000			0			
3.08 Total common stocks		0.000	0	0	0	0.000		
Mortgage loans (Schedule B):								
4.01 Farm mortgages	0	0.000			0	0.000		
	0	0.000			0	0.000		
4.03 Commercial mortgages		0.000			0	0.000		
4.04 Mezzanine real estate loans					0			
4.05 Total mortgage loans				0	0			
5. Real estate (Schedule A):								
5.01 Properties occupied by company	0	0.000	0		0	0.000		
5.02 Properties held for production of income		0.000	0		0	0.000		
5.03 Properties held for sale	0	0.000	0		0	0.000		
5.04 Total real estate	0	0.000	0	0	0	0.000		
6. Cash, cash equivalents and short-term investments:								
6.01 Cash (Schedule E, Part 1)	10,405,911	12 . 281	10,405,911		10,405,911	12.281		
6.02 Cash equivalents (Schedule E, Part 2)		4 . 130	3,499,148		3 , 499 , 148	4.130		
6.03 Short-term investments (Schedule DA)		0.00	0			0.000		
6.04 Total cash, cash equivalents and short-term investments		16 . 410	13,905,059	0	13,905,059	16.410		
7. Contract loans		0.000	0		0	0.000		
8. Derivatives (Schedule DB)		0.000	0		0	0.000		
Other invested assets (Schedule BA)		1.830	1,550,682		1,550,682	1.830		
10. Receivables for securities		0.00	0		0	0.000		
11. Securities Lending (Schedule DL, Part 1)		0.000	0	XXX		ХХХ		
12. Other invested assets (Page 2, Line 11)	0	0.000	0		0	0.000		
13. Total invested assets	84,733,351	100.000	84,733,351	0	84,733,351	100.000		

SCHEDULE A – VERIFICATION BETWEEN YEARS

Real Estate

1.	Book/adjusted carrying value, December 31 of prior year.	0
	Cost of acquired:	
	2.1 Actual cost at time of acquisition (Part 2, Column 6))
	2.2 Additional investment made after acquisition (Part 2, Column 9)	0
3.	Current year change in encumbrances:	
	3.1 Totals, Part 1, Column 13)
	3.2 Totals. Part 3. Column 11	00
4.	Total gain (loss) on disposals, Part 3, Column 18	0
5.	Total gain (loss) on disposals, Part 3, Column 18 Deduct amounts received on disposals, Part 3, Column 15	0
6.	Total foreign exchange change in book/adjusted carrying valua	
	6.1 Totals, Part 1, Column 15)
	6.2 Totals, Part 3, Column 13.	00
7.	Deduct current year's other-than-temporary impairment recognized:	
	7.1 Totals, Part 1, Column 12)
	7.2 Totals, Part 3, Column 10	0
8.	Deduct current year's depreciation:	
	8.1 Totals, Part 1, Column 11)
	8.2 Totals, Part 3, Column 9	0
	Book/adjusted carrying value at the end of current period (Lines 1+2+3+4-5+6-7-8)	
	Deduct total nonadmitted amounts	
11.	Statement value at end of current period (Line 9 minus Line 10)	0

SCHEDULE B – VERIFICATION BETWEEN YEARS

Mortgage Loans

1	Book value/recorded investment excluding accrued interest, December 31 of prior year	0
2	Cost of acquired:	
	2.1 Actual cost at time of acquisition (Part 2, Column 7).	0
	2.2 Additional investment made after acquisition (Part 2, Column 8)	0 0
3	Capitalized deferred interest and other:	
0.	3.1 Totals, Part 1, Column 12	n
	3.2 Totals, Part 3, Column 11	0 0
1	Accrual of discount	
_	Unrealized valuation in areases (decreases).	
٥.	5.1 Totals, Part 1, Column 9 5.2 Totals, Part 3, Column 8 Total gain (loss) on disposals, Part 3, Column 18. Deduct amounts received on disposals, Part 3, Column 15	N
	5.2 Totals, Part 3, Column 8	0 0
6	Total gain (loss) on disposals, Part 3, Column 18.	
7	Todal galli (loss) oli uisposais, Part 3, Columni 10.	
7. 8.	Deduct amounts received on disposals, Part 3, Column 15	0
9.	Total foreign exchange change in book value/recorded investment excluding accrued interest:	0
	9.1 Totals, Part 1, Column 13	U 0
4.0		UU
10.	Deduct current year's other-than-temporary impairment recognized:	0
	10.1 Totals, Part 1, Column 11	U
	10.2 Totals, Part 3, Column 10	00
11.		
12.	Total valuation allowance	
13.	Subtotal (Line 11 plus Line 12)	
14.	Deduct total nonadmitted amounts	
15.	Statement value of mortgages owned at end of current period (Line 13 minus Line 14)	0

SCHEDULE BA – VERIFICATION BETWEEN YEARS

Other Long-Term Invested Assets

1.	Book/adjusted carrying value, December 31 of prior year.		1,551,454
2.	Cost of acquired:		
	2.1 Actual cost at time of acquisition (Part 2, Column 8)	0	
	2.1 Actual cost at time of acquisition (Part 2, Column 8) 2.2 Additional investment made after acquisition (Part 2, Column 9)	0	0
3.	Capitalized deferred interest and other:		
	3.1 Totals, Part 1, Column 16	0	
	3.2 Totals, Part 3, Column 12	.0	0
4.	3.1 Totals, Part 1, Column 16. 3.2 Totals, Part 3, Column 12. Accrual of discount		306
5.	Unrealized valuation increase (decrease):		
	5.1 Totals, Part 1, Column 13 5.2 Totals, Part 3, Column 9 Total gain (loss) on disposals, Part 3, Column 19.	0	
	5.2 Totals, Part 3, Column 9	.0	0
6.	Total gain (loss) on disposals, Part 3, Column 19		0
7.	Deduct amounts received on disposals. Part 3. Column 16.		0
8.	Deduct amortization of premium and depreciation		1,078
9.	Total foreign exchange change in book/adjusted carrying value:		
	9.1 Totals, Part 1, Column 17	0	
	9.2 Totals, Part 3, Column 14.	.0	0
10.	Deduct current year's other-than-temporary impairment recognized:		
	10.1 Totals, Part 1, Column 15	0	
	10.1 Totals, Part 1, Column 15	.0	0
11.	Book/adjusted carrying value at end of current period (Lines 1+2+3+4+5+6-7-8+9-10)		1,550,682
12.	Deduct total nonadmitted amounts		
13.	Statement value at end of current period (Line 11 minus Line 12)		.1,550,682

SCHEDULE D – VERIFICATION BETWEEN YEARS

Bonds and Stocks

1.	Book/adjusted carrying value, December 31 of prior year		78.015.944
2.			89 476
3.			461.865
1	Unrealized valuation increase (decrease):		401,000
٦.	4.1 Part 1, Column 12	Λ	
	4.1 Part 1, Column 12	0	
	4.3 Part 2, Section 2, Column 13.	0	
	4.4 Part 4, Column 11	0	0
5.			
6.			
7.	Deduct amortization of premium		
8.	Total foreign exchange change in book/adjusted carrying value:		
	8.1 Part 1, Column 15.	0	
	8.2 Part 2, Section 1, Column 19	0	
	8.3 Part 2, Section 2, Column 16	0	
	8.4 Part 4, Column 15	0	0
9.	Deduct current year's other-than-temporary impairment recognized:		
	9.1 Part 1, Column 14	0	
	9.2 Part 2. Section 1. Column 17	0	
	9.3 Part 2, Section 2, Column 14	0	
	9.3 Part 2, Section 2, Column 14. 9.4 Part 4, Column 13.	0	0
10.	Total investment income recognized as a result of prepayment penalties and/or acceleration fees. Note 5Q, Line (2)		
11.	Book/adjusted carrying value at end of current period (Lines 1+2+3+4+5-6-7+8-9+10)		69,277,610
12.	Deduct total nonadmitted amounts		
13.			69, 277, 610

SCHEDULE D - SUMMARY BY COUNTRY

	Lo	ng-Term Bonds and Stocks	OWNED December 31 of	f Current Year		
Description			1 Book/Adjusted Carrying Value	2 Fair Value	3 Actual Cost	4 Par Value of Bonds
BONDS	1	United States			4,963,634	6.700.000
Governments (including all obligations	2.	Canada				
guaranteed by governments)	3.	Other Countries				
guaranteeu zy gevenimentey	4.	Totals	5,379,404	5,812,431	4,963,634	6,700,000
U.S. States, Territories and Possessions					· · ·	
(direct and guaranteed)	5.	Totals	0	0	0	0
U.S. Political Subdivisions of States, Territories						
and Possessions (direct and guaranteed)	6.	Totals	0	0	0	0
U.S. Special Revenue and Special Assessment						
Obligations and all Non-Guaranteed						
Obligations of Agencies and Authorities of						
Governments and their Political Subdivisions	7.		19,210,776	23,250,973	17,412,053	28,756,677
Industrial and Miscellaneous, SVO Identified	8.	United States	38,391,491	41,532,645	38,438,935	38,087,410
Funds, Unaffiliated Bank Loans and Hybrid	9.	Canada	, , , , , , , , , , , , , , , , , , ,	1 , 187 , 163	, ,	1,085,000
Securities (unaffiliated)	10.	Other Countries	' ' '	3,471,369		3, 196, 194
	11.	Totals	42,687,428	46,191,177	42,741,979	42,368,604
Parent, Subsidiaries and Affiliates	12.	Totals	0	0	0	0
	13.	Total Bonds	67,277,608	75,254,581	65,117,666	77,825,281
PREFERRED STOCKS	14.	United States	2,000,000	2,121,000	2,000,000	
Industrial and Miscellaneous (unaffiliated)	15.	Canada				
	16.	Other Countries				
	17.	Totals	2,000,000	2,121,000	2,000,000	
Parent, Subsidiaries and Affiliates	18.	Totals	0	0	0	
	19.	Total Preferred Stocks	2,000,000	2,121,000	2,000,000	
COMMON STOCKS	20.	United States				
Industrial and Miscellaneous (unaffiliated)	21.	Canada				
	22.	•				
	23.	Totals	0	0	0	
Parent, Subsidiaries and Affiliates	24.	Totals	0	0	0	
	25.	Total Common Stocks	0	0	0	
	26.	Total Stocks	2,000,000	2,121,000	2,000,000	
	27.	Total Bonds and Stocks	69,277,608	77,375,581	67,117,666	

SCHEDULE D - PART 1A - SECTION 1

Quality and Maturity Distribution of All Bonds Owned December 31, at Book/Adjusted Carrying Values by Major Types of Issues and NAIC Designations

	1	2 Over 1 Year Through	3 Over 5 Years	4 Over 10 Years	5	6 No Maturity	7 Total	8 Col. 7 as a	9 Total from Col. 7	10 % From Col. 8	11 Total Publicly	12 Total Privately
NAIC Designation	1 Year or Less	5 Years	Through 10 Years	Through 20 Years	Over 20 Years	Date	Current Year	% of Line 11.7	Prior Year	Prior Year	Traded	Placed (a)
1. U.S. Governments	1 1001 01 2000	0 Touro	Through to route	Through 20 Touro	07012010010	Bato	Guirone Four	70 OI EIIIO 11.1	1 1101 1 001	T Hot Tour	Hudod	1 14004 (4)
1.1 NAIC 1	3,499,148		.999,759	4,379,645		XXX	8,878,552	12.5	5,271,729	6.9	8,878,552	
1.2 NAIC 2			,,,000	, 7, 07 0 , 0 10		XXX	0,070,002	0.0	0,271,720	0.0		
1.3 NAIC 3						XXX	0	0.0	0	0.0		
1.4 NAIC 4						XXX	0	0.0	0	0.0		
1.5 NAIC 5						XXX	0	0.0	0	0.0		
1.6 NAIC 6						XXX	0	0.0	0	0.0		
1.7 Totals	3,499,148	0	999,759	4,379,645	0	XXX	8,878,552	12.5	5,271,729	6.9	8,878,552	
2. All Other Governments	0,400,140	0	330,733	4,070,040	0	ΛΛΛ	0,070,002	12.0	0,211,125	0.0	0,010,002	
2.1 NAIC 1						XXX	٥	0.0	250,942	0.3		
2.2 NAIC 2						XXX	ο Λ	0.0	200,342	0.0		
2.3 NAIC 3						XXX	Λ	0.0	0	0.0		
2.4 NAIC 4						XXX	0	0.0	Λ	0.0		
2.5 NAIC 5						XXX	o	0.0	Λ	0.0		
2.6 NAIC 6						XXX	o	0.0		0.0		
2.7 Totals	0	0	0	0	0	XXX	0	0.0	250,942	0.3	0	
		·	U	U	U	۸۸۸	U	0.0	230,942	0.3	U	
B. U.S. States, Territories an	d Possessions, etc., (Juaranteed				VVV		0.0		0.0		
3.1 NAIC 1						XXX	0	0.0	0	0.0		
3.2 NAIC 2						XXX	0	0.0	0	0.0		
3.3 NAIC 3						XXX	0	0.0	0	0.0		
3.4 NAIC 4						XXX	0	0.0	0	0.0		
3.5 NAIC 5						XXX	0	0.0	0	0.0		
3.6 NAIC 6						XXX	0	0.0	0	0.0		
3.7 Totals	0	V	0	0	0	XXX	0	0.0	0	0.0	0	
U.S. Political Subdivisions	of States, Territories	and Possessions, Gua	aranteed									
4.1 NAIC 1						XXX	0	0.0	0	0.0		
4.2 NAIC 2						XXX	0	0.0	0	0.0		
4.3 NAIC 3						XXX	0	0.0	0	0.0 .		
4.4 NAIC 4						ХХХ	0	0.0	0	0.0		
4.5 NAIC 5						XXX	0	0.0	0	0.0		
4.6 NAIC 6						XXX	0	0.0	0	0.0		
4.7 Totals	0	0	0	0	0	XXX	0	0.0	0	0.0	0	
5. U.S. Special Revenue & S												
5.1 NAIC 1	240,397		5,206,350	4,189,441	4,839,347	XXX	18,967,680	26.8	19,841,490	26.1	18,967,680	
5.2 NAIC 2		243,095				XXX	243,095	0.3	1,432,688	1.9	243,095	
5.3 NAIC 3						XXX	0	0.0	0	0.0		
5.4 NAIC 4						XXX	0	0.0	0	0.0		
5.5 NAIC 5						XXX	0	0.0	0	0.0		
5.6 NAIC 6						XXX	0	0.0	0	0.0		
5.7 Totals	240,397	4,735,240	5,206,350	4,189,441	4,839,347	XXX	19,210,775	27.1	21,274,178	28.0	19,210,775	

SCHEDULE D - PART 1A - SECTION 1 (Continued) Quality and Maturity Distribution of All Bonds Owned December 31, at Book/Adjusted Carrying Values by Major Types of Issues and NAIC Designations

	1	2	3	4	5	6	7	8	9	10	11	12
NAIC Designation	1 Year or Less	Over 1 Year Through 5 Years	Over 5 Years Through 10 Years	Over 10 Years Through 20 Years	Over 20 Years	No Maturity Date	Total Current Year	Col. 7 as a % of Line 11.7	Total from Col. 7 Prior Year	% From Col. 8 Prior Year	Total Publicly Traded	Total Privately Placed (a)
6. Industrial and Miscellane	eous (unaffiliated)											
6.1 NAIC 1			4,567,574	3,807,852	8,351,785	XXX	20 , 284 , 558	28.7	25,672,338	33.8	8,244,741	12,039,81
6.2 NAIC 2		3,555,550	8,393,634	4,365,014	5 , 521 , 089	XXX	21 , 899 , 177	30.9	22,792,583	30.0	11 , 545 , 155	10,354,02
6.3 NAIC 3			503,692			XXX	503,692	0.7	754 , 173	1.0	503,692	
6.4 NAIC 4						XXX	0	0.0	0	0.0		
6.5 NAIC 5						XXX	0	0.0	0	0.0		
6.6 NAIC 6						XXX	0	0.0	0	0.0		
6.7 Totals	167,638	7,009,149	13,464,900	8,172,866	13,872,874	XXX	42,687,427	60.3	49,219,094	64.7	20,293,588	22,393,83
7. Hybrid Securities												
7.1 NAIC 1						XXX	0	0.0	0	0.0		
7.2 NAIC 2						XXX	0	0.0	0	0.0		
7.3 NAIC 3						XXX	0	0.0	0	0.0		
7.4 NAIC 4						XXX	0	0.0	0	0.0		
7.5 NAIC 5						XXX	0	0.0	0	0.0		
7.6 NAIC 6						XXX	0	0.0	0	0.0		
7.7 Totals	0	0	0	0	0	XXX	0	0.0	0	0.0	0	
8. Parent. Subsidiaries a	and Affiliates			-	-			****		***	•	
8.1 NAIC 1						XXX	0	0.0	0	0.0		
8.2 NAIC 2						XXX	0	0.0	0	0.0		
8.3 NAIC 3						XXX	0	0.0	0	0.0		
8.4 NAIC 4						XXX	0	0.0	0	0.0		
8.5 NAIC 5						XXX	0	0.0	0	0.0		
8.6 NAIC 6						XXX	0	0.0	0	0.0		
8.7 Totals		0	0	0	0	XXX	0	0.0	0	0.0	0	
9. SVO-Designated Sec	٥	U	U	U	U	۸۸۸	U	0.0	U	0.0	U	
9.1 NAIC 1	XXX	XXX	XXX	XXX	XXX		0	0.0	0	0.0		
9.2 NAIC 2	XXX	XXX	XXX	XXX	XXX		0 1	0.0	Λ	0.0		
9.3 NAIC 3	XXX	XXX	XXX	XXX	XXX			0.0	Δ	0.0		
9.4 NAIC 4	XXX	XXX	XXX	XXX	XXX		0	0.0	0	0.0		
9.5 NAIC 5	XXX	XXX	XXX	XXX	XXX			0.0		0.0		
9.6 NAIC 6	XXX	XXX	XXX	XXX	XXX		U	0.0	U 	0.0		
	XXX						0		0		0	
9.7 Totals		XXX	XXX	XXX	XXX	0	0	0.0	U	0.0	0	
10. Unaffiliated Bank Loan	S I					VVV	2	0.0	_			
10.1 NAIC 1		-				XXX		0.0	ļ0	0.0		
10.2 NAIC 2		-				XXX	0	0.0	ļ0	0.0		
10.3 NAIC 3						XXX	0	0.0	ļ	0.0		
10.4 NAIC 4						XXX	0	0.0	J0	0.0		
10.5 NAIC 5						XXX	0	0.0	J0	0.0		
10.6 NAIC 6						XXX	0	0.0	0	0.0		
10.7 Totals	0	1 0	0	0	0	XXX	0	0.0	0	0.0	0	

SCHEDULE D - PART 1A - SECTION 1 (Continued) Quality and Maturity Distribution of All Bonds Owned December 31 at Book/Adjusted Carrying Values by Major Types of Jesues and NAIC Decimant

			Quality and	Maturity Distribution of	of All Bonas Owned De	cember 31, at Book/Ad	djusted Carrying Values	s by Major Types of Is:	sues and NAIC Desigr	nations			
		1	2	3	4	5	6	7	8	9	10	11	12
			Over 1 Year Through	Over 5 Years	Over 10 Years		No Maturity	Total	Col. 7 as a	Total from Col. 7	% From Col. 8	Total Publicly	Total Privately Placed
	AIC Designation	1 Year or Less	5 Years	Through 10 Years	Through 20 Years	Over 20 Years	Date	Current Year	% of Line 11.7	Prior Year	Prior Year	Traded	(a)
	al Bonds Current Year												
	NAIC 1	(d)3,843,293	7 , 945 , 744	10,773,683	12,376,938	13 , 191 , 132	0	48 , 130 , 790	68.0	XXX	XXX	36,090,973	
	NAIC 2	^(d) 63,890	3,798,645	8,393,634	4,365,014	5 , 521 , 089	0	22,142,272	31.3	XXX	XXX	11,788,250	
	NAIC 3	(a)0	0	503,692	[0	0	0	503,692	0.7	XXX	XXX	503,692	0
	NAIC 4	(a)0	0	0	0	0	0	0	0.0	XXX	ХХХ	0	0
	NAIC 5	(a)0	[0	0	0	0	0 <u></u>	c)0	0.0	XXX	XXX	<u>0</u>	0
	NAIC 6	(a) 0	0	0	0	0	0 (c) 0	0.0	XXX	XXX	0	0
11.7	Totals	3,907,183	11,744,389	19,671,009	16,741,952	18,712,221	0		100.0	ХХХ	XXX	48,382,915	
11.8	Line 11.7 as a % of Col. 7	5.5	16.6	27.8	23.7	26.4	0.0	100.0	XXX	XXX	XXX	68.4	31.6
12. Tota	al Bonds Prior Year												
12.1	NAIC 1		4 , 544 , 114	13,280,767	14, 139, 701	18, 237, 611	0	XXX	XXX	51,036,499	67.1	35,372,295	
12.2	NAIC 2	58,207	2,061,878	10,061,575	4,452,899	7,590,712	0	XXX	XXX	24,225,271	31.9	12,974,452	11,250,820
12.3	NAIC 3	0	250,000	504,173	0	0	0	XXX	XXX	754, 173	1.0	504, 173	250,000
12.4	NAIC 4	0	0	0	0	0	0	XXX	XXX	0	0.0	0	0
	NAIC 5	0	0	0	0	0	0	ХХХ	ХХХ	(c)0	0.0	0	0
12.6	NAIC 6	0	0	0	0	0	0	XXX	XXX	(c) 0	0.0	0	0
12.7	Totals	892,513	6,855,992	23,846,515	18,592,600	25,828,323	0	XXX	XXX	(b)76,015,943	100.0	48 , 850 , 920	27 , 165 , 024
12.8	Line 12.7 as a % of Col. 9	1.2	9.0	31.4	24.5	34.0	0.0	XXX	XXX	100	XXX	64.3	35.7
13. Tota	al Publicly Traded Bonds												
13.1	NAIC 1	3,796,153	5,275,327	6,702,781	12 , 105 , 807	8,210,905		36,090,973	51.0	35,372,295	46.5	36,090,973	XXX
13.2	NAIC 2		1,498,615	6,289,636	1,000,000	3,000,000		11,788,251	16.7	12,974,452	17.1	11,788,251	XXX
13.3	NAIC 3			503,692				503,692	0.7	504,173	0.7	503,692	
13.4	NAIC 4							0	0.0	0	0.0	0	XXX
13.5	NAIC 5							0	0.0	0	0.0	0	XXX
13.6	NAIC 6							0	0.0	0	0.0	0	XXX
13.7	Totals	3,796,153	6,773,942	13,496,109	13,105,807	11,210,905	0	48 , 382 , 916	68.4	48 , 850 , 920	64.3	48, 382, 916	ХХХ
13.8	Line 13.7 as a % of Col. 7.	7.8	14.0	27.9	27 . 1	23.2	0.0	100.0	XXX	ХХХ	XXX	100.0	XXX
13.9	Line 13.7 as a % of Line												
	11.7, Col. 7, Section 11	5.4	9.6	19.1	18.5	15.8	0.0	68.4	XXX	XXX	XXX	68.4	XXX
14. Tota	al Privately Placed												
Bonds	1												
	NAIC 1	47 , 140	2,670,417	4,070,901	271,132	4,980,226		12,039,816	17.0	15,664,204	20.6	XXX	12,039,816
	NAIC 2	63,890	2,300,031	2,103,998	3,365,014	2,521,089		10,354,022	14.6	11,250,820	14.8	XXX	10,354,022
	NAIC 3							0	0.0	250,000	0.3	XXX	. 0
	NAIC 4							0	0.0	0	0.0	XXX	
	NAIC 5							0	0.0	ļ	0.0	XXX	0
	NAIC 6							0	0.0	0	0.0	XXX	0
	Totals	111,030	4,970,448	6 , 174 , 899	3,636,146	7 , 501 , 315	0	22,393,838	31.6	27 , 165 , 024	35.7	XXX	22,393,838
	Line 14.7 as a % Col. 7	0.5	22.2	27.6	16.2	33.5	0.0	100.0	XXX	XXX	XXX	XXX	
	Line 14.7 as a % of Line												
	11.7, Col. 7, Section 11	0.2	7.0	8.7	5.1	10.6	0.0	31.6	XXX	XXX	XXX	XXX	31.6

⁽a) Includes \$.20,619,022 freely tradable under SEC Rule 144 or qualified for resale under SEC Rule 144A.

^{...}current year of bonds with Z designations, and\$....... prior year of bonds with Z designations. The letter "Z" means the NAIC designation was not assigned by the Securities Valuation Office (SVO) at the date of the statement. (b) Includes \$

reliance on the insurer's certification that the issuer is current in all principal and interest payments. "6*" means the NAIC designation was assigned by the SVO due to inadequate certification of principal and interest payments.

SCHEDULE D - PART 1A - SECTION 2

	Ma	aturity Distribution	of All Bonds Owned	December 31, At B	ook/Adjusted Carry	ing Values by Majo	r Type and Subtype	of Issues				
Distribution by Type	1 1 Year or Less	2 Over 1 Year Through 5 Years	3 Over 5 Years Through 10 Years	4 Over 10 Years Through 20 Years	5 Over 20 Years	6 No Maturity Date	7 Total Current Year	8 Col. 7 as a % of Line 11.08	9 Total from Col. 7 Prior Year	10 % From Col. 8 Prior Year	11 Total Publicly Traded	12 Total Privately Placed
1. U.S. Governments				Ů								
1.01 Issuer Obligations	3,499,148		999,759	4,379,645		XXX	8,878,552	12.5	5,271,729	6.9	8,878,552	
1.02 Residential Mortgage-Backed Securities						XXX	0	0.0	0] 0.0		
1.03 Commercial Mortgage-Backed Securities						XXX	0	0.0	0	0.0		
1.04 Other Loan-Backed and Structured Securities						XXX	0	0.0	0	0.0		
1.05 Totals	3,499,148	0	999,759	4,379,645	0	XXX	8,878,552	12.5	5,271,729	6.9	8,878,552	0
All Other Governments 2.01 Issuer Obligations						XXX	0	0.0	250,942	0.3		
2.02 Residential Mortgage-Backed Securities						XXX	l0	0.0	0	0.0		
2.03 Commercial Mortgage-Backed Securities						XXX	l0	0.0	0	0.0		
2.04 Other Loan-Backed and Structured Securities						XXX	0	0.0	0	0.0		
2.05 Totals	0	0	0	0	0	XXX	0	0.0	250,942	0.3	0	0
U.S. States, Territories and Possessions, Guaranteed 3.01 Issuer Obligations	-	-				XXX	0	0.0	0	0.0	-	-
3.02 Residential Mortgage-Backed Securities						XXX	T n	0.0	Û	0.0		
3.03 Commercial Mortgage-Backed Securities		• • • • • • • • • • • • • • • • • • • •		• • • • • • • • • • • • • • • • • • • •		XXX	i n	0.0	0	0.0		
3.04 Other Loan-Backed and Structured Securities		***************************************			• • • • • • • • • • • • • • • • • • • •	XXX	0	0.0	n n	0.0		•••••
3.05 Totals	0	0	0	0	0	XXX	0		0	0.0	0	Λ
U.S. Political Subdivisions of States, Territories and Possess 4.01 Issuer Obligations	ı	0	0	0	0	XXX	0	0.0	0	0.0	0	0
4.02 Residential Mortgage-Backed Securities						XXX	1	0.0	0	0.0		
						XXX		0.0	0	0.0		
4.03 Commercial Mortgage-Backed Securities 4.04 Other Loan-Backed and Structured Securities						XXX	u	0.0	0	0.0		
4.04 Other Loan-Backed and Structured Securities		0	Λ.	۸	Λ	XXX	0	0.0	0	0.0	۸	۸
5. U.S. Special Revenue & Special Assessment Obligations, etc.	<u> </u>	U	U	U	U	۸۸۸	U	0.0	U	0.0	U	U
5.01 Issuer Obligations	[3,965,730	4,674,808	3,799,068	2,649,586	XXX	15,089,192	21.3	16,483,580	21.7	15,089,192	
5.02 Residential Mortgage-Backed Securities	240,397	769,510	531,542	390,374	24,088	XXX	1,955,911	2.8	2,591,657	3.4	1,955,910	
5.03 Commercial Mortgage-Backed Securities					2,165,674	XXX	2,165,674	3.1	2,198,939	2.9	2, 165, 674	
5.04 Other Loan-Backed and Structured Securities						XXX	0	0.0	0	0.0		
5.05 Totals	240,397	4,735,240	5,206,350	4,189,442	4,839,348	XXX	19,210,777	27.1	21,274,176	28.0	19,210,776	0
6. Industrial and Miscellaneous 6.01 Issuer Obligations	88,432	2,704,232	10 , 047 , 780	7 ,533 ,996	9 , 087 , 325	XXX	29,461,765	41.6	29,334,430	38.6	18 , 027 , 480	11,434,285
6.02 Residential Mortgage-Backed Securities					385,908	XXX	385,908	0.5	436 , 894	0.6	385,908	
6.03 Commercial Mortgage-Backed Securities	79,206	165,851			2,031,219	XXX	2,276,276	3.2	2,329,367	3.1	36,248	2,240,029
6.04 Other Loan-Backed and Structured Securities	·	4,139,066	3,417,120	638,869	2,368,421	XXX	10,563,476	14.9	17,118,404	22.5	1,843,953	8,719,524
6.05 Totals	167,638	7,009,149	13,464,900	8,172,865	13,872,873	XXX	42,687,425	60.3	49,219,095	64.7	20,293,589	22,393,838
7. Hybrid Securities 7.01 Issuer Obligations	,	, ,		, ,	, ,	XXX	0	0.0	0	0.0	, ,	, ,
7.02 Residential Mortgage-Backed Securities						XXX	10	0.0	0	0.0		
7.03 Commercial Mortgage-Backed Securities						XXX	0	0.0	0	0.0		
7.04 Other Loan-Backed and Structured Securities						XXX	T 0	0.0	0	0.0		
7.05 Totals	0	0	0	0	0	XXX	0	0.0	0	0.0	0	0
8. Parent, Subsidiaries and Affiliates 8.01 Issuer Obligations				0		XXX	0	0.0	0	0.0		0
8.02 Residential Mortgage-Backed Securities						XXX	I n	0.0	0	0.0		
8.03 Commercial Mortgage-Backed Securities						XXX	I n	0.0	0	0.0		
8.04 Other Loan-Backed and Structured Securities.						XXX	T n	0.0	0	0.0		
8.05 Affiliated Bank Loans – Issued						XXX	n n	0.0		[
8.06 Affiliated Bank Loans – Acquired						XXX	0	0.0				
8.07 Totals	n	n	0	0	n	XXX	0	0.0	0	0.0	n	0
	0	1 0	1 0	ı U	ı	7///	1	0.0	U	0.0	U	U

SCHEDULE D - PART 1A - SECTION 2 (Continued)

		Maturity Distribution	n of All Bonds Owne	ed December 31, at E	Book/Adjusted Carry	ying Values by Majo	or Type and Subtype	of Issues				
	1	2	3	4	5	6	7	8	9	10	11	12
		Over 1 Year	Over 5 Years	Over 10 Years		No Maturity	Total	Col. 7 as a	Total from Col. 7	% From Col. 8	Total Publicly	Total Privately
Distribution by Type	1 Year or Less	Through 5 Years	Through 10 Years	Through 20 Years	Over 20 Years	Date	Current Year	% of Line 11.08	Prior Year	Prior Year	Traded	Placed
9. SVO Identified Funds												i
9.01 Exchange Traded Funds Identified by the SVO	XXX	XXX	XXX	XXX	XXX		ļ0	0.0	[0	0.0		r
9.02 Bond Mutual Funds Identified by the SVO	XXX	XXX	XXX	XXX	XXX		0	0.0	0	0.0		<u> </u>
9.03 Totals	XXX	XXX	XXX	XXX	XXX	0	0	0.0	0	0.0	0	ļ
10. Unaffiliated Bank Loans						VVVV						i
10.01 Bank Loans - Issued						XXX	ļ	0.0	0	0.0		í
10.02 Bank Loans – Acquired						XXX	0	0.0	0	0.0		<u> </u>
10.03 Totals	0	0	0	0	0	XXX	0	0.0	0	0.0	0	<u> </u>
11. Total Bonds Current Year												
11.01 Issuer Obligations	3,587,580	6,669,962	15,722,347	15,712,709	11,736,911	XXX	53,429,509	75.5	XXX	XXX	41,995,224	11,434,28
11.02 Residential Mortgage-Backed Securities	240,397	769,510	531,542	390,374	409,996	XXX	2,341,819	3.3	XXX	XXX	2,341,818	t
11.03 Commercial Mortgage-Backed Securities	79,206	165,851	J0	0	4,196,893	XXX	4,441,950	6.3	XXX	XXX	2,201,922	2,240,02
11.04 Other Loan-Backed and Structured Securities	0	4,139,066	3,417,120	638,869	2,368,421	XXX	10 , 563 , 476	14.9	XXX	XXX	1,843,953	8,719,52
11.05 SVO Identified Funds	XXX	XXX	XXX	XXX	XXX	ļ0	J0	0.0	XXX	XXX	ļ0	ř
11.06 Affiliated Bank Loans						XXX	ļ0	0.0	XXX	XXX		<u> </u>
11.07 Unaffiliated Bank Loans	0	0	0	0	0	XXX	0	0.0	XXX	XXX	0	
11.08 Totals	3,907,183	11,744,389	19,671,009	16,741,952	18,712,221	۵		100.0	XXX	XXX	48,382,917	22,393,83
11.09 Lines 11.08 as a % Col. 7	5.5	16.6	27.8	23.7	26.4	0.0	100.0	XXX	XXX	XXX	68.4	31.
12. Total Bonds Prior Year												1
12.01 Issuer Obligations	550 , 183	4,214,435	20,751,254	15,696,396	10 , 128 , 413	XXX	XXX	XXX	51,340,681	67.5	41,521,902	9,818,78
12.02 Residential Mortgage-Backed Securities	294,539			563,748	511,539	XXX	XXX	XXX	3,028,551	4.0	3,028,551	ļ
12.03 Commercial Mortgage-Backed Securities	40,719		21,366	0	4,278,078	XXX	ДХХХ	XXX	4,528,306	6.0	2,245,819	2,282,48
12.04 Other Loan-Backed and Structured Securities	7,072	1,490,925	2,377,659	2,332,455	10,910,293	XXX	XXX	XXX	17 , 118 , 404	22.5	2,054,647	15,063,75
12.05 SVO Identified Funds	XXX	XXX	XXX	XXX	XXX	0	XXX	XXX	0	0.0	0	ļ
12.06 Affiliated Bank Loans	0	0	0	0	0	XXX	ХХХ	XXX	0	0.0	0	
12.07 Unaffiliated Bank Loans						XXX	XXX	XXX				l
12.08 Totals	892,513	6,855,991	23,846,516	18,592,599	25,828,323	0	XXX	XXX		100.0	48,850,919	27,165,02
12.09 Line 12.08 as a % of Col. 9	1.2	9.0	31.4	24.5	34.0	0.0	XXX	XXX	100.0	XXX	64.3	35.
13. Total Publicly Traded Bonds												1
13.01 Issuer Obligations	3,519,508	5,309,052	12,964,568	12,076,564	8,125,533	XXX	41,995,225	59.3	41,521,902	54.6	41,995,225	ХХХ
13.02 Residential Mortgage-Backed Securities	240,397	769,510	531,542	390,374	409,996	XXX	2,341,819	3.3	3,028,551	4.0	2,341,819	XXX
13.03 Commercial Mortgage-Backed Securities	36,248				2,165,674	XXX	2,201,922	3.1	2,245,819	3.0	2,201,922	XXX
13.04 Other Loan-Backed and Structured Securities						XXX	1,843,952	2.6	2,054,647	2.7	1,843,952	XXX
13.05 SVO Identified Funds	XXX	ХХХ	ДХХХ	XXX	XXX	Ω	0	0.0	0	0.0	ا ۵	XXX
13.06 Affiliated Bank Loans						XXX	0	0.0	0	0.0	0	XXX
13.07 Unaffiliated Bank Loans						XXX	0	0.0			0	XXX
13.08 Totals	3,796,153	6,773,942	13,496,110	13,105,807	11,210,906	0	48,382,918	68.4	48,850,919	64.3	48,382,918	XXX
13.09 Line 13.08 as a % of Col. 7	7.8	14.0	27.9	27.1	23.2	0.0		XXX	XXX	XXX	100.0	ХХХ
13.10 Line 13.08 as a % of Line 11.08, Col. 7, Section 11	5.4	9.6	19.1	18.5	15.8	0.0	68.4	XXX	XXX	XXX	68.4	XXX
14. Total Privately Placed Bonds												i
14.01 Issuer Obligations	68,072	1,360,911	2,757,779	3,636,145	3,611,378	XXX	11,434,285	16.2	9,818,780	12.9	XXX	11,434,28
14.02 Residential Mortgage-Backed Securities						XXX	1 0	0.0	0	0.0	ХХХ	i
14.03 Commercial Mortgage-Backed Securities	42,958	165,851			2,031,219	XXX	2,240,028	3.2	2,282,487	3.0	ХХХ	2,240,02
14.04 Other Loan-Backed and Structured Securities	· · · · · · · · · · · · · · · · · · ·	3,443,686	3,417,120		1,858,718	XXX	8,719,524	12.3	15,063,758	19.8	ХХХ	8,719,52
14.05 SVO Identified Funds	ХХХ	XXX	XXX	ХХХ	XXX	0	0	0.0	0	0.0	ХХХ	4
14.06 Affiliated Bank Loans						XXX	0	0.0	0	0.0	ХХХ	L
14.07 Unaffiliated Bank Loans						XXX	0	0.0			ХХХ	1
14.08 Totals	111,030	4,970,448	6,174,899	3,636,145	7,501,315	0	22,393,837	31.6	27,165,025	35.7	XXX	22,393,83
14.09 Line 14.08 as a % of Col. 7	0.5	22.2	27.6	16.2		0.0		XXX	XXX	XXX	ХХХ	100
14.10 Line 14.08 as a % of Line 11.08, Col. 7, Section 11	0.2	7.0	8.7	5.1	10.6	0.0		XXX	XXX	XXX	ххх	31.0

Schedule DA - Verification Between Yrs

NONE

Schedule DB - Part A - Verification NONE

Schedule DB - Part B - Verification NONE

Schedule DB - Part C - Section 1

NONE

Schedule DB - Part C - Section 2

NONE

Schedule DB - Verification NONE

SCHEDULE E - PART 2 - VERIFICATION BETWEEN YEARS

(Cash Equivalents) Money Market Total Bonds Mutual Funds Other (a) .0 ..0 1. Book/adjusted carrying value, December 31 of prior year... ...3,498,9073,498,907 2. Cost of cash equivalents acquired...... .241 ..0 4. Unrealized valuation increase (decrease)... ..0 5. Total gain (loss) on disposals... .0 6. Deduct consideration received on disposals... 7. Deduct amortization of premium.... ..0 8. Total foreign exchange change in book/adjusted carrying value. ..0 ..0 9. Deduct current year's other-than-temporary impairment recognized... 10. Book/adjusted carrying value at end of current period (Lines 1+2+3+4+5-6-7+8-9).... ..3,499,148 ...3,499,148 11. Deduct total nonadmitted amounts..... ..0 0 3,499,148 3,499,148 12. Statement value at end of current period (Line 10 minus Line 11)

 $⁽a)\ Indicate\ the\ category\ of\ such\ investments,\ for\ example,\ joint\ ventures,\ transportation\ equipment$

Schedule A - Part 1

NONE

Schedule A - Part 2

NONE

Schedule A - Part 3

NONE

Schedule B - Part 1

NONE

Schedule B - Part 2

NONE

Schedule B - Part 3

NONE

SCHEDULE BA - PART 1

						Sho	wing Other	Long-Term Ir	nvested Assets	OWNED D	ecember 31 of C	Current Year							
1	2	3	Locati	on	6	7	8	9	10	11	12		Change in B	ook/Adjusted Carr	ying Value		18	19	20
			4	5	7							13	14	15	16	17	1		
CUSIP Identification	Name or Description	Code	City	State	Name of Vendor or General Partner	NAIC Desig- nation and Admin- istrative Symbol	Date Originally Acquired	Type and Strategy	Actual Cost	Fair Value	Book / Adjusted Carrying Value Less Encumbrances	Unrealized Valuation Increase (Decrease)	Current Year's (Depreciation) or (Amortization)/ Accretion	Current Year's Other-Than- Temporary Impairment Recognized	Capitalized Deferred Interest and Other	Total Foreign Exchange Change in B./A.C.V.	Investment Income	Commitment for Additional Investment	Percentage of Ownership
300588-10-5	FARMERS EXCHANGE CAPITAL	П		1	FARMERS EYCHANGE CAPITAL	2FE	12/01/2016	ı	245,407	306,090	246,306	I		1		1	17,625	I	
i i		1			FARMERS EXCHANGE CAPITAL FARMERS EXCHANGE CAPITAL				1								i '		1
30958Q-AA-9	FARMERS EXCHANGE CAPITAL III					2FE	12/01/2016		1,000,000	1,151,460	1,000,000						54,540		
636792-AA-1	NATIONAL LIFE INSURANCE CO				CO	1FE	12/01/2017		306,466	412,605	304,376		(1,078)						
2799999 - Surp	lus Debentures, etc Unaffiliat	ed							1,551,873	1,870,155		0	(772)	0	0	0	98,415	0	XXX
						ļ	ļ		ļ										
		1				·			·				-	†		·	 		†
																			
													-	†		-	†		†
																	I		
							ļ		ļļ.					ļ			ļ		
													-			-	+		
		1							·····				-	†			†		†
														ļ			ļ		
									·				-	 		-	 		+
																	1		
									ļ										
							·										†		+
														ļ			ļ		
		·				ļ	ļ		 		-			 	-		 		+
		1							·····					†		·	t		†
		1												*			İ		.1
						ļ								ļ			ļ		
		·							ļ				-	 		· 	 		+
		1		·	+		†		†		-		†	†	-	·	†		†
		1												I			I		.1
	ototals - Unaffiliated	•							1,551,873	1,870,155	1,550,682	0	(* /		0		98,415	0	XXX
	ototals - Affiliated								0	0	0	0			0	Ů	0	0	XXX
5099999 Total	ls								1,551,873	1,870,155	1,550,682	0	(772)	0	0	0	98,415	0	XXX

Schedule BA - Part 2

NONE

Schedule BA - Part 3

NONE

SCHEDULE D - PART 1

									Showing All L	ong-Term BOI	IDS Owned Dece	mber 31 of Current '	Year								
1	2		Cod	les	6	7	Fair	Value	10	11	Ch	nange in Book / Adjust	ed Carrying Value				Interes	st		Da	tes
		3	4 F o r	5	NAIC		8	9			12	13	14 Current Year's Other	15 Total Foreign	16	17	18	19	20	21	22
			e		Designation	1	Rate Used			Book/	Unrealized		Than	Exchange				Admitted	Amount		Stated
CUSIP				Bond	and Admin- istrative	Actual	to Obtain Fair	Fair	Par	Adjusted Carrying	Valuation Increase/	Current Year's (Amortization)/	Temporary Impairment	Change In	Rate	Effective Rate	When	Amount Due &	Rec. During		Contractual Maturity
Identification	Description	Code	g	CHAR	Symbol	Cost	Value	Value	Value	Value	(Decrease)	Accretion	Recognized	B./A.C.V.	of	of	Paid	Accrued	Year	Acquired	Date
	Governments - Issuer Obligation		1 1	OTIVAT	Cymbol	1 0001	Value	T Value	Value	Value	(Booroado)	71001011011	rtooogriizou	D.,, t. O. V.	01	01	i ala	71001404	1 001	7 toquilou	Duto
3133EE-U2-4	FFCB 3.47 06/33	ļ	I		1	1,002,198	112.6710	1,126,710	1,000,000	1,001,760		(102)			3.470	3.450	JD	2,699	34,700	05/27/2015	06/03/2033
3133EG-KV-6	FFCB 2.5 07/27-07/17 (A)	ļ	ļļ.	1,2	11	999,663	98.9500	989,500	1,000,000	999,759		29			2.500	2.500	JJ	11,736	25,000	07/01/2016	07/12/2027
31358D-DG-6	FNMAP 0.00 1/30	ļģ	ļļ.		ļ <u>1</u>	1,976,130	78.8670	2,366,010	3,000,000	2,213,858		66,009				3.050	N/A			03/29/2016	01/15/2030
31358D-DR-2	FNMA.	@	Ligatio			985,643 4.963.634	78 . 2480 XXX	1,330,211	1,700,000	1,164,027 5,379,404	Λ	41,738 107.674	^	^	vvv	3.680 XXX	N/A	14 425	59.700	06/10/2015 XXX	05/15/2030
	Bonds - U.S. Governments - Issu Bonds - U.S. Governments - Subi				onte	4,963,634	XXX	5,812,431 5,812,431	6.700.000	5,379,404	0	107,674	0	0	XXX	XXX	XXX	14,435 14,435	59,700	XXX	XXX
	Special Revenue and Special A					7		- / - / -	-,,	.,,		. , .		0	۸۸۸		۸۸۸	14,455	39,700	۸۸۸	۸۸۸
	ALHSCD 0 8/1/2029	I	II	71 T gat Tollo	I 1FE	187,245	82.3150	567,974	690,000	350,309	T TOTTETOUT CUDUT	23,923	I			7.200	N/A			02/10/2011	08/01/2029
016066-BM-3	ALHSCD 0 8/1/2030 CA HOUSING FIN AGCY MFH III	<u>ő</u>			1FE	250,470	79.8750	798,750	1,000,000	470,606		32,350				7.250	N/A			02/10/2011	08/01/2030
13034P-UH-8	2015ACA HOUSING FIN AGCY MFH III		-	1,2	1FE	710,000	104.6160	742,774	710,000	710,000					3.650	3.650	FA	10,798	28,366	04/08/2015	08/01/2025
13034P-UJ-4	2015A	ļ	ļļ.	1,2	1FE	1,000,000	105.5010	1,055,010	1,000,000	1,000,000				ļ	4.050	4.050	FA	16,875	40,500	04/08/2015	08/01/2030
205759-GX-5	CSPSCD 6.3 5/1/2026		···	1,2	1FE	700,000	105.5910	739,137	700,000	700,000		407			6.300	6.300	MN	7,350	44 , 100	04/13/2011	05/01/2026
230337 - MJ - 3_ 232723 - HC - 3_	CULDEV 8.5 11/1/2024 CYPSCD 0 8/1/2028		 	1,2	2FE1FE	240 , 125 229 , 788	111 .8970 84 .1560	274,148 656,417	245,000 780,000	243,095 425,028		467 29.026			8.500	8.770 7.200	MN N/A	3,471	20,825	03/02/2011 04/15/2011	11/01/2024 08/01/2028
232723-HV-1	CYPSCD 6.65 8/1/2025	ļ	1		1FE	700.000	117.0910	819.637	700,000	700.000		20,020			6.650	6.650	FA	19.396	46.550	04/07/2011	08/01/2025
355514-MD-9_	FSRSCD 6.05 5/1/2026			1,2	1FE	1,500,000	105 . 1850	1,577,775	1,500,000	1,500,000					6.050	6.050	MN	15,125	90,750	04/20/2011	05/01/2026
357172-VA-0	FMTSCD 6.08 8/1/2026	ļ	. .		1FE	250,000	118 . 1050	295,263	250,000	250,000					6.080	6 . 080	FA	6,333	15,200	03/11/2011	08/01/2026
442000 FD F	TX HOUSTON SPORT SENIOR LIEN			4.0	455	4 040 000	20 5400	4 504 040	4 000 000	4 004 040		57.195				4 000	AL/A			04/00/0045	44/45/0044
413890 - EP - 5 45750T - AL - 7	2014A	·····@	····	1,2	1FE1FE	1,016,600 500,000	39.5460	1,581,840 523,425	4,000,000	1,261,813 500,000		57 , 195			4.232	4.690 4.230	N/A MS	7.053	21,160	04/29/2015 05/08/2014	11/15/2044 03/01/2022
	CA INLAND VALLEY REDEV 2014B		1	1 1	1FE	500,000	108 . 1080	540.540	500,000	500,000					4.432	4.430	MS	7,033	21,160	05/08/2014	09/01/2023
542433-ND-5	LONSCD 5.914 8/1/2025			· · · · · · · · · · · · · · · · · · ·	1FE	1,500,000	114.3060	1,714,590	1,500,000	1,500,000					5.914	5.910	FA		88,710	04/20/2011	08/01/2025
567389-TA-9	MARSCD 5.834 7/1/2025	ļ	.ll.	1	1FE	250,000	118.2100	295,525	250,000	250,000					5.834	5.830	JJ	7,293	14,585	03/18/2011	07/01/2025
59333N-NQ-2	FL MIAMI-DADE CNTY SPL OBLIG	·@	ļļ.		1FE	1,070,550	43 . 4850	2,174,250	5,000,000	1,387,773		67,387				5.040	N/A			10/08/2014	10/01/2045
	NJ TTF 2006C PCT 5.4 2/1/2026	@	·		1FE 1FE	1,053,650 273,951	70.3940 116.3720	1,759,850 349,116	2,500,000 300,000	1,345,408 286,352		62,829 1.790			5.400	4.840 6.310	N/A FA	6,750	16,200	11/18/2014 03/30/2011	12/15/2032 02/01/2026
723034-KL-2	CA SANTA CRUZ REDEV AGCY	·	†····†		†" -	273,931	110.3720	949,110		200,332		1,190				0.310	I A		10,200	93/30/2011	9270172020
80182Y-BS-5_	2015A	ļ		1,2	1FE	979,940	107 .2410	1,072,410	1,000,000	983,054		738			4.250	4.400	MS	14,167	42,500	04/17/2015	09/01/2035
988258-FP-9	YBCSCD 0 9/1/2027	@	<u>.ll.</u>		1FE	382,005	85.5470	1,082,170	1,265,000	725,754		50,736				7.380	N/A			02/17/2011	09/01/2027
2599999 -	Bonds - U.S. Special Revenue ar	nd Spec	cial As	ssessment	Ubligations																
	and all Non-Guaranteed Obliga Authorities of Governments an	aι⊓∪⊓S nd Th⊝i	∪ı Age ir Pol	itical Sub	u ndivisions -																
	Issuer Obligations	iu ilici	11 101	Titlear out	501 1 1 3 1 5 1 5 1 5	13,294,324	XXX	18,620,601	24,390,000	15,089,192	0	326,441	0	0	ХХХ	XXX	XXX	158,961	491,606	XXX	XXX
	Special Revenue and Special A	ssessm	ent Ob	ligations	and all Non-						ir Political Subdi		Mortgage-Backed S	Securities			'		,		
3136A8-SS-0	FNMA12-102	ļ	ļĪ.		11	365,000	91.9070	459,535	500,000	378,656		1,409			2.000	7.780	MON	833	10,000	06/25/2013	09/25/2042
3137A5-P2-4 3137B0-CQ-5	FHR 3795 VZFHR 4184 GZ	 	·····		ļ ₁	208,062 137,132	105.3740 96.8750	257,291 136,429	244,170 140,830	213 ,438 137 .665		4 , 114 393		†	4.000 3.000	6.610 3.350	MON MON	4,044 . 352	7,212 4.146	05/24/2011 03/05/2013	01/15/2041 03/15/2043
31397Q-G5-1	FNR 2011-18 ZE	†	††		1	429,657	107 .2200	514,496	479,851	436 ,881		7.995		†	4.500	6.450	MON	7 ,427	17,604	02/01/2011	03/25/2043
31397\$-G9-9_	FNR 2011-46 Z	1		· · · · · · · · · · · · · · · · · · ·	1	806,042	108.5920	961,628	885,542	789,270		(2,971)			4.500	6.910	MON	3,321	38,895	04/13/2011	05/25/2041
	Bonds - U.S. Special Revenue ar	nd Spec	cial A	ssessment	Obligations	<u> </u>						, , ,						· · · · · ·	,		
	and all Non-Guaranteed Obliga																	l			
	Authorities of Governments ar Residential Mortgage-Backed S			itical Sub	ourvisions -	1,945,893	XXX	2.329.379	2,250,393	1.955.910	n	10.940	n	0	XXX	XXX	l xxx	15.977	77,857	XXX	XXX
Bonds - U.S.	Special Revenue and Special A			ligations	and all Non-						ir Political Subdi		Mortgage-Backed Se			1 ^^^	۸۸۸	10,011	11,001	ΛΛΛ	ллл
	FNMA MF 30YR		ĪĪ		11	2,171,836	108.7280	2,300,993	2,116,284	2,165,674		(2,427)			4.130	3.890	MON	7,526	88,616	12/24/2015	01/01/2046
	Bonds - U.S. Special Revenue ar	nd Spec	cial A	ssessment	Obligations							, ,							,		
	and all Non-Guaranteed Obliga																				
	Authorities of Governments an			itical Sub	oaivisions -	2.171.836	XXX	2.300.993	2.116.284	2.165.674	_	(2.427)	_	0	XXX	XXX	l xxx l	7.526	88.616	XXX	XXX
	Commercial Mortgage-Backed Se	เ บนที่ได้ไ	162			∠, 1/1, ö3b	1 444	I ∠,300,993	I ∠,110,∠ŏ4	L ∠,100,0/4	0	(2,427)	1	1 0	\XX	1 ٧٧٧	YYY I	7,526	00,010	۸۸۸	7.7.7

SCHEDULE D - PART 1

								Showing All L	ong-Term BON		ember 31 of Current									
1 1	2		des	6	7		Value	10	11		nange in Book / Adjuste					Interes				ates
CUSIP		3 4 F o r e i	5 Bond	NAIC Designation and Admin- istrative	Actual	Rate Used to Obtain Fair	9 Fair	Par	Book/ Adjusted Carrying	12 Unrealized Valuation Increase/	13 Current Year's (Amortization)/	14 Current Year's Other Than Temporary Impairment	Total Foreign Exchange Change In	16 Rate	17 Effective Rate	18 When	Admitted Amount Due &	20 Amount Rec. During	21	Stated Contractual Maturity
Identification	Description	Code n	CHAR	Symbol	Cost	Value	Value	Value	Value	(Decrease)	` Accretion ´	Recognized	B./A.C.V.	of	of	Paid	Accrued	Year	Acquired	Date
3199999 - B	Bonds - U.S. Special Revenue ar																			
	and all Non-Guaranteed Obliga Authorities of Governments ar Subtotals – U.S. Special Reve Obligations and all Non-Guara	nd Their Po enue and Sp	Ĭitical Sι ecial Asse	ubdivisions - essment																
	Governments and Their Politic				17,412,053	XXX	23,250,973	28,756,677	19,210,776	0	334,954	0	0	XXX	XXX	XXX	182,464	658,079	XXX	XXX
	strial and Miscellaneous (Unaf	filiated) -	Issuer 0																	
	AMER AIRLN PT TRS 11-1	ļ		1 <u>FE</u>	108,604	102.8960	111,193	108,064	108,162		(100)			5.250	5 . 150	JJ	2,380	5,673	02/01/2011	
03765H-AB-7 037833-BW-9	APOLLO MANAGEMENT HOLDINGS LP.	 	ļ	1FE	999 , 120 497 , 650	107.6150	1,076,150 607,150	1,000,000 500,000	999,393 L		80		 	4 . 400	4.410 4.670	MN	4,156 8,251	44,000	05/24/2016	
	ARES FINANCE CO LLC	t	1,2	1FE 2FE		121.4300	999,720	1,000,000			83 1,701		·····	4.641 4.000	4.210	FA A0		22,500	02/16/2016 10/01/2014	02/23/2036 10/08/2024
	ARMY HAWAII FMLY HSING TRST	····	۱,۷	ZFE	JOU, 20E		, ชชซ , i 20	, , , , , , , , , , , , , , ,	,041		1,701		t		4.210	MU	ککک, لا	40,000	10/01/2014	10/00/2024
04250C-AB-8				1FE	500,000	113.3240	566,620	500,000	500,000					5.750	5.750	JD	1,278	28,750	04/15/2015	06/15/2050
04250G-AB-9		l]	1FE	500,000	113.3130	566,565	500,000	500,000					5.750	5.750	JD	1,278	28,750	04/15/2015	06/15/2050
"	FT BELVOIR LAND LLC			1FE	231,630	112.2400	336,720	300,000	238,932		1,067			5.400	7.250	JD	720	16,200	02/11/2011	12/15/2047
09776U-AB-2		ļ	ļ	2FE	500,000	113.0200	565,100	500,000	500,000					6.250	6.250	MN	5,208	31,250	05/14/2015	11/01/2035
	CPMRK 2007-AETC A1	 	ļ		796 , 126	109.2770	866,732	793 , 151	795,996		(562)			5.746	5.720	MON	2,659	46 , 177	02/11/2015	02/10/2052
20453K - AA - 3	COMPASS BANK		1,2	2FE	990 , 190	105.0210	1,050,210	1,000,000	994,346		945			3.875	3.990	A0	8,719	38,750	04/07/2015	04/10/2025
	FIRST MERIT BANK (OHIO)	 	ļ	2FE	1,000,000	107 .2790	1,072,790	1,000,000	1,000,000					4.270	4.270	MN	4,270	42,700	11/18/2014	11/25/2026
	FLNG LIQUEFACTION 2 LLC	 		2FE 2FE	986,300 488,878	95.3380	940,319 483,880	986,300 456,995	986,300 L		(769)			4 . 125 5 . 465	4 . 120 5 . 030	MS MON	10,284 1,457	40,685 24.979	07/12/2016 05/20/2016	03/31/2038
	GOLDMAN SACHS GROUP INC.	t	·····	2FE 1FE	1.479.914	139.8730	2,028,159	1.450.000	1.475.947		(594)			6.250	6.090	FA	37.760	24,979	04/25/2011	02/01/2041
	HARRIS CORPORATION	t		2FE	500,000	117 .9860	589,930	500,000	500,000		(394)			4.854	4.850	A0	4,315	24,270	04/22/2015	04/27/2035
	JPMORGAN CHASE & CO	†	1.2	2FE	1,000,000	100.7810	1,007,810	1,000,000	1.000.000					5.300	5.300	AO	9.569	53,000	04/14/2015	12/01/2049
	JUNIPER NETWORKS INC		1 1	2FE	491.935	108.2160	541,080	500.000	495.419		963			4.500	4.740	MS	6,625	22,500	02/23/2016	03/15/2024
	JUNIPER NETWORKS INCLMH SPE AM LLC / LMH SP 5.9		1,2	2FE	998,830	107 .5820	1,075,820	1,000,000	999,282		114			4.350	4.360	JD	1,933	43,500	02/25/2015	06/15/2025
50207#-AA-0			2	2PL	953,388	102.7000	979,130	953,388	953,388					5.900	5.900	JD	1,563	56,250	03/13/2015	06/21/2048
559080-AK-2	LP		1.2	2FE	749,063	112.8950	846,713	750,000	749,368					5.000	5.010	MS	12,500	37,500	02/22/2016	03/01/2026
	OHANA MILITARY COMM LLC.	I	1	1FE	378,834	129.5770	485,914	375,000	378,722		(100)			6.193	6.100	AO	5,806	23,224	04/28/2015	04/01/2049
677071-AK-8	OHANA 5.88 10/51	L		1FE	432,900	122.8220	574,192	467,500	436,635					5.880	6.500	A0	6,872	27 ,489	02/14/2012	10/01/2051
	OHIO NATIONAL FINANCIAL	1 1		1																
	SERVICES I	ļ	ļ1	2FE	1,495,365	109.2100	1,638,150	1,500,000	1,496,657		193			6.625	6.650	MN	16,563	99,375	04/19/2011	05/01/2031
	ORACLE CORPORATION	ļ	1,2	1 <u>FE</u>	473,960	111.4710	557 , 355	500,000	477,673		1,007		ļ	3.900	4.300	MN	2,492	19,500	02/09/2016	05/15/2035
	PHILLIPS 66	 	1,2	1FE	1,918,466	117 .4770	2,279,054	1,940,000	1,922,227		808		ļ	4.650	4.730	MN	11,527	90,210	11/13/2014	11/15/2034
	PRINCIPAL FINANCIAL GROUP INC.	 	1,2	2FE	1,000,000	100.5270	1,005,270	1,000,000	1,000,000		ļ		 	4.700	4.700	MN	6,006	47,000	05/04/2015	05/15/2055
	PRUDENTIAL FINANCIAL INC	 	1,2	2FE 2FE	1,000,000	108.2590	1,082,590 546,698	1,000,000 500,000	1,000,000					5.375 5.000	5.370 5.000	MN MS	6,868 7,361	53,750	05/13/2015 02/14/2017	05/15/2045 09/15/2037
	SIGNATURE BANK	t	1,2	2FE 2FE	1,500,000	101.7360	1,526,040	1,500,000	1,500,000					5.300	5.000	AO		25,000	02/14/2017 03/11/2016	04/22/2026
	STANCORP FINANCIAL GROUP INC	t	1 1,2	2FE	780,758	105.8560	793,920	750,000	760,000		(3,556)		†	5.000	4 . 450	FA	14 , 167	37,500	06/06/2013	08/15/2022
	SUNOCO LOGISTICS PARTNERS		1	1		100.0000					(0,000)		İ			A	14, 107			
86765B-AS-8	OPERATIO	<u> </u>	1,2	2FE	1,070,120	114.0670	1,140,670	1,000,000	1,046,640		(6,948)			5.950	4.990	JD	4,958	59,500	05/20/2016	12/01/2025
	MCGAFB 5.611 9/51	ļ		2FE	243 , 167	105.5890	307 ,752	291,462	249,153		1,163			5.611	7 .050	MS	4,815	16,354	02/04/2011	09/15/2051
77775*-BS-9	RESTR.	1	<u></u>	2PL	71,429	102.6730	73,338	71,429	71,429					6.400	6.400	JD	76	4,571	02/07/2011	02/25/2021
	CHRISTIE MANSON & WOODS LTD	L	22	2PL	250,000	102.8000	257,000	250,000	250,000					5.220	5.220	MS	3.299	13,050	02/18/2011	03/31/2021
	BROOKFIELD FINANCE INC	A	1,2	1FE	495 , 180	108.6660	543,330	500,000	496,672		440			4.250	4.370	JD	1,712	21,250	05/25/2016	06/02/2026
	MANULIFE FINANCIAL CORP	ļ	ļ	1FE	583,578	110.0570	643,833	585,000	584,054		132		ļ	4 . 150	4 . 180	MS	7,890	24,278	03/01/2016	03/04/2026
	BHP BILLITON FIN USA LTD		1,2	2FE	500,000	117 . 5690	587 ,845	500,000	500,000					6.750	6.750	A0	6,750	33,750	10/14/2015	10/19/2075
06738E-AP-0		ļ	ļ	3FE	505,306	109.7410	548,705	500,000	503,692		(481)		ļ	5.200	5.060	MN	3,539	26,000	05/20/2016	05/12/2026
2027A0-HR-3	COMMONWEALTH BANK OF AUSTRALIAMEIJI YASUDA LIFE INSURANCE	ļD		2FE	1,022,890	108.1220	1,081,220	1,000,000	1,015,308		(2,226)			4.500	4.200	JD	2,750	45,000	05/20/2016	12/09/2025
585270-AA-9.	CO CO	D	1.2	1FE	500,000	111.0270	555,135	500.000	500,000					5.200	5.200	A0	5,128	26,000	10/15/2015	10/20/2045
		r	· · · · · · · · · · · · · · · · · · ·		r	p					······			r		p				

SCHEDULE D - PART 1

Showing All Long Torm RONDS Owned December 31 of Current Veer

								Showing All Le	ong-Term BON	IDS Owned Dece	mber 31 of Current '	Year								
1	2		Codes	6	7	Fair \	√alue	10	11	Ch	ange in Book / Adjust	ed Carrying Value				Interes	st		Da	tes
			4 5 F o r	NAIC		8	9			12	13	14 Current Year's Other	15 Total Foreign	16	17	18	19	20	21	22
CUSIP			e i g Bond	Designation and Admin- istrative	Actual	Rate Used to Obtain Fair	Fair	Par	Book/ Adjusted Carrying	Unrealized Valuation Increase/	Current Year's (Amortization)/	Than Temporary Impairment	Exchange Change In	Rate	Effective Rate	When	Admitted Amount Due &	Amount Rec. During		Stated Contractual Maturity
	Description		n CHAR		Cost	Value	Value	Value	Value	(Decrease)	Accretion	Recognized	B./A.C.V.	of	of	Paid	Accrued	Year	Acquired	Date
	dustrial and Miscella	aneous (U	lnaffiliated) - Issuer																
Obligation	ons				29,476,261	XXX	32,539,802	29,528,289	29,461,765	0	(5,673)	0	0	XXX	XXX	XXX	267,964	1,510,360	XXX	XXX
Bonds - Industrial and		filiated)	- Resident	ial Mortgage-	Backed Securitie															
35563P-DD-8_ SCRT 2017				11	385,896	103.0560	398,702	386,878	385,908		123			2.750	2.750	MON	887	11,887	12/07/2017	06/01/2057
	dustrial and Miscella) -																
	ial Mortgage-Backed S				385,896	XXX	398,702	386,878	385,908	0	123	0	0	XXX	XXX	XXX	887	11,887	XXX	XXX
Bonds - Industrial and		filiated)	- Commerci	al Mortgage-B																
07388V-AG-3_BSCMS 200		ļl	5	1FM	37,229	99.3760 <u> </u>	35,821	36,046	36,248		(908)			5 . 513	(0.870)	MON	166	1,976	03/29/2011	01/12/2045
30292C-AJ-6 FREMF 201	4-K38 B		5	1FM	1,024,492	107 .0490	1,070,490	1,000,000	1,021,009		(676)			4.221	4.010	MON	3,518	42,862	08/06/2014	06/25/2047
30292G-AN-8 FREMF 201			5	1FM	1,012,042	106 . 4340	1,064,340	1,000,000	1,010,210		(364)			4 . 155	4.040	MON	3,463	42,086	09/04/2014	08/25/2047
682439-AA-2. AACMT 200		<u> </u>		1FM	217,976	107 . 1200	220,279	205,638	208,810		(1,332)			5.689	4.950	MON	650	11,700	02/18/2011	10/13/2037
3499999 - Bonds - In	dustrial and Miscella	aneous (U	lnaffiliated) -												l l				
	al Mortgage-Backed Se				2,291,739	XXX	2,390,930	2,241,684	2,276,277	0	(3,280)	0	0	XXX	XXX	XXX	7,797	98,624	XXX	XXX
Bonds - Industrial and		filiated)	ı - Other Lo																	
038779-AA-2. ARBYS 201	5-1A A2			2FE	960,000	102.8120	986,995	960,000	960,000					4.969	4.960	JAJ0	8,083	47 , 702	11/06/2015	10/30/2045
12479R-AB-3 CARS 2014	I-1 A			1FE	956,788	99.8550	955,975	957,364	956,989		95			3.660	3.700	MON	1,557	35,773	10/10/2014	10/15/2044
125634-AN-5. CLIF 2014	-1A A	ļ		1FE	456,339	100 . 1660	457,285	456,527	456,467		(16)			3.290	3.290	MON	542	15,020	06/17/2014	06/18/2029
14070E-AA-3 CPMRK 200	08-AMCW A1A	ļ		1 <u>FE</u>	937 ,836	132.3580	969,915	732,796	931,500		(3,072)			6.897	5.210	MON	2,948	50,541	05/20/2016	07/10/2055
14855J-AB-1. CLAST 201	6-1 A	 		1 <u>FE</u>	236,925	99.8490	236,637	236,995	237,035		(42)			4 . 450	4 . 440	MON	469	10,546	08/01/2016	08/15/2041
30256W-AC-1_ FDF 2015-		. 		1FE	992,500	99.7630	997,629	1,000,000	994,080		311			6.875	7.080	MN	9,358	68,750	10/23/2015	11/12/2030
46618H-AB-5 HENDR 201		łl		2FE	927 , 121	103.3730	958,619	927,340	927,219		(10)			4 . 400	4.400 5.260	MON	1,813	40,803	11/18/2014	06/15/2079
	GROUP HOUSING	·}		1FE 1FE	1,165,610	125.6910 100.4810	1,256,910	1,000,000	1,148,572		(4,444)			6 .503 3 .968		MON MON	2,890 .577	65,030	10/28/2015	08/15/2043
69144Y-AA-5_ OXFIN 2010 86213B-AB-3_ STR 2014-		 		1FE	327,246	105.2840	328,820	327 , 246	327 , 246 505 , 121		(2 602)				3.960	MON	743		06/07/2016	06/15/2024
86213C-AB-1 STR 2015-		t		1FE	510,401 1,454,980	103.2640	511,724 1,491,707	486,042 1,465,000	1,456,790		(2,602)			5.000 4.170	3.180 4.380	MON	1,867	24,302	07/30/2014 05/06/2015	04/20/2044 04/20/2045
87342R-AC-8_BELL 2016		†l		2FE	487,500	106.9720	521,489	487,500	487,500		090			4.970	4.960	FMAN	2.423	24,229	05/00/2015	05/25/2046
95058X-AC-2 WEN 2015-		·		2FE	478.750	102.2610	489,575	478,750	478,750					4.370	4 . 490	MJSD	957	24,229	06/02/2015	06/15/2045
37952U-AD-5. SEACO 201		†l	n	1FE	458,238	99.9140	457.939	458,334	478,730		(60)			3.190	3.190	MON	569	14.621	07/23/2014	07/17/2024
48244X-AA-0 KDAC 2017		·	D 2	1FE	237 .852	101.1200	240,524	237,860	237,864		(27)			4.212	4.210	MON	445	10,019	12/12/2017	12/15/2042
	dustrial and Miscella		·			101.1200			201,001		\21/							10,010	IET TETEOTT	127 107 20 12
	ked and Structured Se) - Other	10.588.086	l xxx l	10,861,743	10,211,754	10,563,479	0	(8.969)	0	٥	XXX	l xxx	l xxx	35,241	502,940	XXX	XXX
	dustrial and Miscella) - Subtotals	10,000,000	7///	10,001,140	10,211,104	10,000,170		(0,000)		· ·	7///	7,7,7,1	7///	00,271	002,010	7////	AAA
	rial and Miscellaneou) odbtotato	42.741.982	l xxx l	46.191.177	42.368.605	42.687.429	0	(17.799)	0	0	XXX	l xxx	I xxx I	311.889	2,123,811	XXX	XXX
	otal Bonds - Subtotals			ne	47.734.219	XXX	56,972,834	60,618,289	49.930.361	0	428,442	0	0	XXX	XXX	XXX	441.360	2.061.666	XXX	XXX
	otal Bonds - Subtotals				71,107,213	7///	30,312,004	30,010,203	10,000,001		720,442	0	· ·	AAA	7///	AAA	771,000	2,001,000	AAA	AAA
Securitie		. 110310	iontrai mort	gago baonou	2,331,789	l xxx l	2,728,081	2,637,271	2,341,818	0	11.063	0	٥	XXX	l _{xxx}	l xxx	16,864	89.744	XXX	XXX
7899999 - Ronds - To	ital Bonds – Subtotals	s - Commo	rcial Morto	ane-Backed	2,001,700	7///	2,120,001	2,001,211	2,041,010	0	11,000	0	0	ΛΛΛ	7///	AAA	10,004	00,144	AAA	AAA
Securiti		5 OUIIIIIG	norar morty	ago Daonou	4.463.575	l xxx l	4.691.923	4,357,968	4.441.951	n l	(5.707)	0	0	XXX	l _{xxx}	l xxx	15.323	187.240	XXX	XXX
	otal Bonds - Subtotals	. Other	I nan-Racko	d and	1,100,010	7001	1,001,020	1,001,000	1,111,001	•	(0,101)		Ů	7000	7007	7,7,7,1	10,020	101 ,2 10	7000	7001
	ed Securities	5 - OTHER	LUAII-DAUNG	u unu	10,588,086	l xxx l	10,861,743	10,211,754	10.563.479	n l	(8.969)	0	٥	XXX	l _{xxx}	l xxx	35.241	502.940	XXX	XXX
Ottactan	00 0000111100		1		10,000,000	AAA	10,001,170	10,211,104	10,000,710		(0,303)	0	· ·	AAA	7///	AAA	00,271	002,040	WW	AAA
		† ·		 	l											·				
		†	1	1																
		T	T	T											[[
																[]				
		1							I							[]				
		ļ				[<u> </u>				
		<u> </u>	<u></u>		<u> </u>	<u> </u>							<u> </u>	<u></u>	<u> </u>	<u> </u>		<u></u>		
8399999 Subtotals	- Total Bonds				65,117,669	XXX	75,254,581	77,825,282	67,277,609	0	424,829	0	0	XXX	XXX	XXX	508,788	2,841,590	XXX	XXX

SCHEDULE D - PART 2 - SECTION 1 Showing All PREFERRED STOCKS Owned December 31 of Current Year

								Shov	wing All PRE l	FERRED ST	FOCKS Owne	ed December 31	of Current Year							
1	2	Co	des	5	6	7	8	Fair \	Value	11		Dividends			Change in B	Book/Adjusted Carrying	y Value		20	21
		3	4					9	10	1	12	13	14	15	16	17	18	19	1	
																			NAIC	
								Rate Per										Total	Desig-	
								Share								Current Year's	Total	Foreign	nation	
					Par		Book/	Used to				Amount	Nonadmitted	Unrealized	Current	Other-Than-	Change	Exchange	and	
				Number	Value	Rate	Adjusted	Obtain			Declared	Received	Declared	Valuation	Year's	Temporary	In	Change	Admin-	
CUSIP				Of	Per	Per	Carrying	Fair	Fair	Actual	but	During	But	Increase/	(Amortization)	Impairment	B./A.C.V.	ln	istrative	Date
Identification	Description	Code	Foreign	Shares	Share	Share	Value	Value	Value	Cost	Unpaid	Year	Unpaid	(Decrease)	Accretion	Recognized	(15+16-17)	B./A.C.V.	Symbol	Acquired
Industrial and	Miscellaneous (Unaffiliated) Perpet	ual Prefe	erred		100.00	1		105 500			15.500								0.55	
19075Q-86-2			ļ	10,000.000	100.00	100.000		105.500		1,000,000	15,500	62,000					0		2FE	11/19/2014
8499999 - Indu	strial and Miscellaneous (Unaffiliat	ed) Perpe	etual Pret	erred			1,000,000	XXX	1,055,000	1,000,000	15,500	62,000	0	0	0	0	0	0	XXX	XXX
industrial and	Miscellaneous (Unaffiliated) Redeems	able Pret	errea	40.000.000	25.00	1 05 000	1 000 000	00.050	1 1 000 000	1 000 000	10 750	51,000		1			^		٥٢٢	1 04/02/2042
020002-30-9	Trial and Miscellaneous (Unaffiliate	d\ Dodc	noble Dord		Z5.00	25.000	1,000,000	26 . 650	1.066.000	1,000,000	12,750 12,750	51,000			^	^	U		2FE	01/03/2013
possess - Indus	iriai anu Miscellaneous (Unaffillate	u) Keaeer	iadie Pret	erred			1,000,000	XXX	1,000,000	1,000,000	12,750	51,000	0	0	U	0	U	1	XXX	XXX
			····				 												+	
			†				†												†	
							1												†	
																			I	
			ļ				<u> </u>												<u> </u>	
			ļ				ļ													ļ
			ļ				ļ		ļ									ļ		ļ
			····																	
			ł				 	····	ļ	·		ļ		ļ				·	+	
			·····				†												+	
			····				†												†	
							1												†	
							1												I	
			ļl				<u> </u>												<u> </u>	
			ļ				ļ													ļ
			ļ				ļ		ļ			ļ							+	ļ
			ļ				†	ļ	ļ	ļ		ļ	ļ	ļ				ļ	+	
		·	····				 												 	
			†			·	t	 	ļ	·	†	····		·····					t	†
			·			·	†		·		İ								†	İ
							İ												1	
							I												I	
			ļ																1	
			ļ						ļ	ļ		ļ								ļ
			ļ				ļ		ļ			ļ							‡	ļ
			<u> </u>						ļ	ļ		ļ		ļ				ļ	+	
			<u> </u>				 	ļ	ļ	ļ	ļ	ļ		ļ					†	ļ
			····			+	t		·	·····		····		····				·	t	ł
			†				t	·····	ļ	·	····	·····	·	·····	-			·	t	t
8000000 Tatal	Preferred Stocks		<u> </u>				2.000.000	XXX	2 121 000	2,000,000	28,250	113,000	۸	0	Λ	0	Λ	0	XXX	XXX
Deserved 10tal	FICICIICU OLUUKS						Z.000.000		Z. IZ I. UUU	2,000,000	20.200	110.000						. 0	1 AAA	I 000

SCHEDULE D - PART 2 - SECTION 2 Showing all COMMON STOCKS Owned December 31 of Current Year

						Show	ving all COMMON	STOCKS Owner	December 31 of	Current Year							
1	2	С	odes	5	6	Fair \	Value	9		Dividends			Change in Book/Adju	usted Carrying Value)	17	18
		3	4		Book / Adjusted	7 Rate per Share Used To Obtain	8		10	11 Amount	12 Nonadmitted	13 Unrealized Valuation	14 Current Year's Other-Than- Temporary	15 Total Change in B./A.C.V.	16 Total Foreign Exchange		NAIC
CUSIP Identification	Description	0 - 1 -	F	Number of Shares	Carrying Value	Fair	Fair	Actual Cost	Declared	Received	Declared	Increase/	Impairment	B./A.C.V.	Change in	Date	Desig-
identification	Description	Code	Foreign	Snares	value	Value	Value	Cost	but Unpaid	During Year	But Unpaid	(Decrease)	Recognized	(13-14)	B./A.C.V.	Acquired	nation
				1												[
																	
 				 												f	
				†····												1	
				ļ													
				 												ł	
																[
				ļ								ļ					
		· · · · · · · · · · · · · · · · · · ·		+												f	
 				†	····							·				t	
																[
																	
																	
				 												f	
				İ												[
				ļ								ļ				 	
				ł												t	
				†	····											ſ	
																4	
		ļ		ļ								ļ					
 				ł	····							ł				f	
		·····		†								t				ſ	1
				1												Ĺ	
				ļ													
		ļ		-	ļ				 			ļ				f	
		·····		†····	····											f	·
		İ	l	1													
9799999 Total	Common Stocks				0	XXX	0	0	0	0	0	0	0	0	0	XXX	ХХХ
9899999 Total I	Preferred and Common Stocks				2.000.000	XXX	2.121.000	2.000.000	28.250	113.000	0	0	0	0	0	XXX	XXX

SCHEDULE D - PART 3

Showing All Long-Term Bonds and Stocks ACQUIRED During Current Year

				nowing All Long-Term Bonds and Stocks ACQUIRED During Current Year				
1	2	3	4	5	6	7	8	9
CUSIP					Number of	Actual		Paid for Accrued
Identification	Description	Foreign	Date Acquired	Name of Vendor	Shares of Stock	Cost	Par Value	Interest and Dividends
Bonds - U.S. Special	Revenue and Special Assessment and all Non-Guaranteed (Obligations of Agencie	s and Authorities o	f Governments and Their Political Subdivisions				
3137A5-P2-4	FHR 3795 VZ. FHR 4184 GZ. FHR 4558 ZC.		09/.0.1/2019	CAPITALIZED INTEREST	XXX		7,271	
3137B0-CQ-5	FHR 4184 GZ		12/.3.1/2019	CAPITALIZED INTEREST	XXX		3,794	
3137BN-CP-7	FHR 4558 ZC		10/22/2019	CAPITALIZED INTEREST	XXX	16,267	16,267	ļ
I31397Q-G5-1	JFNR 2011-18 ZE		09/.0.1/2019	CAPITALIZED INTEREST. CAPITALIZED INTEREST.	XXX	20,698	20,698	
31397S-G9-9	FNR 2011-46 Z		12/01/2019	CAPITALIZED INTEREST	XXX	38,895		
3199999 - Bonds -	U.S. Special Revenue and Special Assessment and all Nor	n-Guaranteed Obligatio	ns of Agencies and a	Authorities of Governments and Their Political Subdivisions		86,925	86,925	0
Bonds - Industrial a	nd Miscellaneous (Unaffiliated)							
14069B-AA-2	CPMRK 2007-AETC A1		11/.14/.2019	CAPITALIZED INTEREST	XXX	3	3	
35563P-DD-8	SCRT 2017-4 HT		08/06/2019	CAPITALIZED INTEREST.	XXX	2,548	2,548	
	Industrial and Miscellaneous (Unaffiliated)					2,551	2,551	
	Subtotals – Bonds – Part 3					89,476	89,476	
8399999 - Bonds - 3	Subtotals - Bonds					89,476	89,476	0
								<u> </u>
								ļ
								↓
								↓
								
								
								
								ł
								†
								†
								†
								t
								†
								t
								t
								†
								†
9999999 Totals	I					89.476	XXX	
Baaaaaa iotais						89,476	λλλ	1

SCHEDULE D - PART 4

							SCF	1EDU	LE D -	PART	4								
					Showing all	Long-Term I	Bonds and St	ocks SOLD,	REDEEMED o		SPOSED OF D		Year						
1	2 3	4	5	6	7	8	9	10			Book/Adjusted Ca			16	17	18	19	20	21
CUSIP Identi-	F O r e i g n	Disposal		Number of Shares of				Prior Year Book/ Adjusted Carrying	11 Unrealized Valuation Increase/	12 Current Year (Amortization)/	Current Year's Other-Than- Temporary Impairment	Total Change in B./A.C.V.	15 Total Foreign Exchange Change in	at	Foreign Exchange Gain (Loss) on	(Loss) on	Total Gain (Loss) on	Bond Interest/Stock Dividends Received	Stated Contractual Maturity
fication	Description ther Governments	Date	Name of Purchaser	Stock	Consideration	Par Value	Actual Cost	Value	(Decrease)	Accretion	Recognized	(11+12-13)	B./A.C.V.	Disposal Date	Disposal	Disposal	Disposal	During Year	Date
		111/24/2019	MATURITY	I XXX	250.000	250.000	257.500	250.942		(942)		(942)		250.000			0	14.875	11/24/2019
	londs - All Other Governments	411/24/2010	I MILL TOTAL		250,000	250,000	257,500	250,942	0	(942)	0	(942)	0		0	0	0	14,875	
Bonds - U.S.	Special Revenue and Special Assessment	and all Non-Gua		cies and Authori	ties of Governmen	nts and Their P	olitical Subdivi	sions											
13034P-UH-8	CA HOUSING FIN AGCY MFH III 2015A	12/20/2019	SECURITY CALLED BY ISSUER at 100.000 SECURITY CALLED BY ISSUER	XXX	290,000	290,000	290,000	290,000				0		290,000			0	11,260	08/01/2025
18085P-LL-6 3137A5-P2-4	CLAAPT 6.881 7/1/2042FHR 3795 VZ	07/01/201912/01/2019	at 100.000. VARIOUS.	XXXXXX	250,000	250,000 37,466	239,370 31,868	240 ,771 37 ,206		116		116 260		240,887 37,466		9,113	9,113	17 , 203 986	07/01/2042
3137B0-CQ-5		12/01/2019	VARIOUS.	XXX	19,389	19,389	18,873	19,369		20		20		19,389			0	426	03/15/2043
	FHR 4558 ZC	11/15/2019	VARIOUS	XXX	566,707	566 , 707	566,395	566,363		344		344		566,707			0	17,920	
	FNR 2011-18 ZE	12/01/2019	VARIOUS	XXXXXX	111,530 .	111,530	99,611	110,673		858		858 (4,312)		111,530 1,185,748		20.000	0	3,095	
645913-AA-2 3138LC-X5-9	NJ ST EDA PENSION.	12/26/2019	VARIOUS	XXX	1,219,376 30.822	1,000,000	1,254,713	30.839		(16)		(4,312)		30.822		33,628	33,628	45 , 102 702	
	londs - U.S. Special Revenue and Special Agencies and Authorities of Governme	Assessment and	d all Non-Guaranteed Obligat		2,525,290	2,305,914	2,532,461	2,485,281	0	(2,730)	0	(2,730)	0	2,482,549	0	42.741	42,741	96,694	
	trial and Miscellaneous (Unaffiliated)		SINKING FUND REDEMPTION	I XXX	21,698	21,698	21,806	21,703		(5)		(5)		21,698		,,,,,,	,	854	
1	DIN 2014-1 A2		SECURITY CALLED BY ISSUER at 100.000.	XXX	987 .500	987,500	987,500	987.500		(3)		(3)		987 .500			٥	21,118	
	ARBYS 2015-1A A2.		MBS PAYDOWN	XXX	10,000	10,000	10,000	10,000				0					0	311	10/30/2045
	BSCMS 2007-T26 AM	12/12/2019	MBS PAYDOWN.	XXX	9,596	9,596	9,911	9,724		(128)		(128)		9,596			0	381	01/12/2045
12479R-AB-3	CARS 2014-1 A		MBS PAYDOWN	XXX	42,636	42,636	42,611	42,574		62		62		42,636			0	973	10/15/2044
	CLIF 2014-1A A		MBS PAYDOWN	XXXXXX	73,441	73,441	73,411	73,328		113		113		73,441			0	1,137	06/18/2029
14069B-AA-2 14070F-AA-3	CPMRK 2007-AETC A1	12/10/201912/10/2019	SINKING FUND REDEMPTION	XXX	149,331	149,331	149,891	149,340		(9)		(9)		149,331				6,994	02/10/2052
14855J-AB-1	CLAST 2016-1 A	12/15/2019		XXX	106,462	106,462	106,431	106,288		175		175		106.462			0	3,239	
	DELTA AIR LINES 2011-1		MATURITY.	XXX	221,964	221,964	221,964	221,964				0		221,964			0	5,882	
	FLNG LIQUEFACTION 2 LLC	09/30/2019	SINKING FUND REDEMPTION	XXX	13,700	13,700	13,700	13,700				0		13,700			0	565	03/31/2038
	SCRT 2017-4 HT	12/01/2019	VARIOUS.	XXX	53,665	53,665	53,528	53,657				7		53,665			0	925	
38012D-AB-3 44106M-AV-4	GMACN 2005-DRUM A HOSPITALITY PROPERTIES TRUST	12/10/2019	SINKING FUND REDEMPTION VARIOUS	XXXXXX	5,298	5,298	5,667	5,302		(4)		(4) 544		5,298		22.242		158	05/10/2050
	HENDR 2014-3A B		MBS PAYDOWN	XXX	68.951			490,001				544		491,425		22,343	22,343	1,680	
	LMH SPE AM LLC / LMH SP 5.9 21JUN48		SINKING FUND REDEMPTION	XXX	12,688	12,688	12,688	12,688				0		12,688			0	564	06/21/2048
	MORGAN STANLEY	06/12/2019	BANK OF AMERICA. SECURITY CALLED BY ISSUER	XXX	1,026,080	1,000,000	996,400	997,332		124		124		997 ,455		28,625	28,625	25,346	04/23/2027
	NWSTR 2016-1A C		at 100.000	XXX	1,000,000	1,000,000	1,000,000	1,000,000				0		1,000,000			0		02/25/2028
	OHANA 5.88 10/51 AACMT 2005-C6A A1	10/01/2019	SINKING FUND REDEMPTION	XXXXXX	4,728	4,728	4,378	4,725		3		(119)		4,728			0	201	10/01/2051
	0XFIN 2016-1A A		MBS PAYDOWN	XXX	431,086	431.086	42,305	431.086		(119)		(119)						9,727	06/15/2024.
	RPRO 2005-1A G.		MBS PAYDOWN	XXX	6,723	6,723	5,916	6,358				365		6,723			0	57	03/21/2024
84861C-AB-1	SPMF 2014-4A A2		MBS PAYDOWN	XXX	947,282	947 , 282	944,973	944,981		2,301		2,301		947 ,282			0	156,696	01/20/2045
	STR 2014-1A A2		MBS PAYDOWN	XXX	2,500	2,500	2,625	2,505		(5)		(5)		2,500			0	68	04/20/2044
	STR 2015-1A A2		MBS PAYDOWN	XXX	7,500	7,500	7,449	7,481		19		19		7,500			0	169	
	BELL 2016-1A A23		MBS PAYDOWN	XXX	5,0003,123	5,000	5,000	5,000				0		5,000			0	155	
	MCGAFB 5.611 9/51	09/15/2019 12/15/2019	SINKING FUND REDEMPTION	XXX	5.000	5,000	5,000	5,000						3,123 5,000				141	09/15/2051
	WLAKE 2016-1A D.		MBS PAYDOWN	XXX	472,047	472,047	471,971	472,009		38		38		472,047			0	6.967	09/15/2021
77775*-BS-9	ROSENTHAL + ROSEN 6.4 24JUN21 RESTR	06/25/2019	SINKING FUND REDEMPTION	XXX	35,714	35,714	35,714	35,714				0		35,714			0	1,143	
	MANULIFE FINANCIAL CORP	04/24/2019	VARIOUS	XXX	172,965	165,000	164,599	164,696		11		11		164,707		8,259	8,259	4,225	03/04/2026
	SEACO 2014-1A A1		MBS PAYDOWN	XXX	100,000	100,000	99,979	99,861		139		139		100,000		ļ	0	1,728	07/17/2024
	KDAC 2017-1A A	12/15/2019	MBS PAYDOWN	ХХХ	24,641 6,579,433	24,641		24,603	^	39		39	^	24,641		E0 007	0	555	12/15/2042
	onds – Industrial and Miscellaneous (Un londs – Subtotals – Bonds – Part 4	aiiiiiale0)			9.354.723	9.087.534	9,306,384	6,516,420 9,252,643	0	3,791 119	0	3,791 119	0	6,520,207 9,252,756	0	59,227 101,968	59,227 101.968	363,035 474,604	XXX
	londs - Subtotals - Bonds				9,354,723	9,087,534	9,306,384	9,252,643	0		0		0		0	101,968	101,968	474,604	XXX
9999999 T					9,354,723	XXX	9,306,384	9,252,643	0	119	0	119	0	9,252,756	0	101,968	101,968	474,604	XXX
	•														•			_	

Schedule D - Part 5

NONE

Schedule D - Part 6 - Section 1

NONE

Schedule D - Part 6 - Section 2

NONE

Schedule DA - Part 1

NONE

Schedule DB - Part A - Section 1

NONE

Schedule DB - Part A - Section 2

NONE

Schedule DB - Part B - Section 1

NONE

Schedule DB - Part B - Section 2

NONE

Schedule DB - Part D - Section 1

NONE

Schedule DB - Part D - Section 2

NONE

Schedule DB - Part E

NONE

Schedule DL - Part 1

Schedule DL - Part 2

NONE

SCHEDULE E - PART 1 - CASH

					•	
1	2	3	4	5	6	7
			Amount of Interest	Amount of Interest		
			Amount of Interest Received	Amount of Interest Accrued		
		Rate of	During	December 31 of		
Denository	Code	Interest	Year	Current Year	Balance	*
Depository OPEN DEPOSITORIES	Code	IIILEIESI	i cai	Ourient real	Dalatice	—
itiBank N.ANew York, NY		0.015	472,413		10,355,911	XX
0199998 Deposits in 1 depositories that do not exc	ceed the					1
allowable limit in any one depository - Open Depositories	XXX	XXX			50,000	ХХ
0199999 Totals - Open Depositories	XXX	XXX	472,413	0	10,405,911	ΧХ
						-
		ļ				-
						.
		ļ		ļ		
		ļ				
		ļ				
		ļ				
						-
		ļ				-
						-
						.
		ļ				
		ļ				
		ļ				-
		ļ				
		ļ			ļ	
						-
						.
0399999 Total Cash on Deposit	XXX	XXX	472,413	0	10,405,911	Х
0499999 Cash in Company's Office	XXX	XXX	XXX	XXX		X
0599999 Total Cash	XXX	XXX	472,413	0	10,405,911	X)

	TOTALS	OF DEPOSITORY E	BALANCES ON THE LAS	ST DAY OF EACH MO	NTH DURING THE CU	IRRENT YEAR	
1. January	21,570,827	4. April	24,398,942	7. July	23,011,166	10. October	19,949,380
2. February	22,653,364	5. May	25,757,028	8. August	24,067,654	11. November	17,950,226
3. March	23,504,559	6. June	22,232,852	9. September	19,378,121	12. December	10,405,911

E.2

8899999 Total Cash Equivalents

SCHEDULE E - PART 2 - CASH EQUIVALENTS

		Show I	Investments Owi	ned December 31 of Current Y	'ear			
1	2	3	4	5	6	7	8	9
			Date	Rate of	Maturity	Book/Adjusted	Amount of Interest	Amount Received
CUSIP	Description	Code	Acquired	Interest	Date	Carrying Value	Due & Accrued	During Year
Bonds - U.S. Governm	nents - Issuer Obligations	•						
	B 0.0 01/07/2020.		12/30/2019	1.435	01/07/2020			241
0199999 - Bonds -	U.S. Governments - Issuer Obligations					3,499,148	0	241
0599999 - Bonds -	U.S. Governments - Subtotals - U.S. Governments					3,499,148	0	241
7699999 - Bonds -	Total Bonds - Subtotals - Issuer Obligations					3,499,148	0	241
8399999 - Bonds -	Total Bonds - Subtotals - Bonds					3,499,148	0	241
								
					 			
					†			
								
			•		•			
			†		<u> </u>			
					<u></u>			
					_			
					-			
1	1	1	I	1	1			

SCHEDULE E - PART 3 - SPECIAL DEPOSITS

		1	2	Depos the Benefit of A	sits For All Policyholders	All Other Spe	ecial Deposits
	States, etc.	Type of Deposits	Purpose of Deposits	3 Book/Adjusted Carrying Value	4 Fair Value	5 Book/Adjusted Carrying Value	6 Fair Value
1	AlabamaAL		Deposits	Carrying value	Value	Carrying value	Value
i	Alaska Al						
i	Arizona Az	i					
i	Arkansas AF	i i					
1	California						
1	Colorado Co						
7.	Connecticut	-					
8.	Delaware DE	i				ļ	
9.	District of Columbia DO						
10.	Florida FL						
11.	Georgia G/	١					
i	Hawaii HI				<u> </u>		
13.	Idaho ID						
14.	Illinois IL						
i	Indiana IN				 	 	ļ
	lowaIA				 	-	
i	Kansas KS				 	-	
i	Kentucky K				 	 	<u> </u>
1	Louisiana LA				 	 	
i	Maine MI				t	 	
1	Maryland MI				t	 	
i	Massachusetts M.				t	 	
1	Michigan M				1		<u> </u>
ı	Minnesota Mi						
1	Mississippi Ms				<u> </u>	·	ļ
	Missouri M				 	-	
1	Montana Mi Nebraska NI	l l			1	1	
i					†	<u> </u>	
				\			
1	New Hampshire No. New Jersey No.				1		
1	New Mexico						
i	New York				T		
i	North Carolina						
ı	North Dakota NI						
i	Ohio Ol	i					
1	Oklahoma Ol						
ı	Oregon OI	l l					
1	Pennsylvania PA						
	Rhode Island RI						
1	South Carolina So	1					
i	South Dakota SI						
i	Tennessee TN	i i			<u> </u>	<u> </u>	ļ
i	Texas T>				ļ	ļ	
i .	UtahU				ļ	ļ	
46.	Vermont V7	·			ļ	ļ	
47.	VirginiaVA					_	
48.	Washington W	Α			ļ	ļ	
49.	West Virginia W	v					
50.	Wisconsin W	l				-	ļ
51.	Wyoming W	Υ					
52.	American Samoa AS	;			ļ	ļ	
1	Guam Gl				 		
i .	Puerto Rico PF						
1	US Virgin Islands VI				 	 	<u></u>
	Northern Mariana Islands MI				 	-	
1	Canada CA	l l			 	 	<u> </u>
	Aggregate Alien and Other O		XXX	0	0	0	ļ0
	Total	XXX	XXX	0	0	0	0
1	S OF WRITE-INS						
5801.					 	 	<u></u>
5802.							
5803.	Sum of romaining write inc f1:	no				-	
5898.	Sum of remaining write-ins for Li 58 from overflow page	XXX		0	0	0	0
5899.	Totals (Lines 5801 - 5803 + 5898	3)					0
5899.	Totals (Lines 5801 - 5803 + 5896 (Line 58 above)	XXX	XXX	0	0	0	

ALPHABETICAL INDEX

ANNUAL STATEMENT BLANK

Analysis of Increase in Reserves During the Year	7.1
Analysis of Operations by Lines of Business	6
Asset Valuation Reserve	29
Asset Valuation Reserve Default Component	30
Asset Valuation Reserve Equity and Other Invested Asset Component	32
Asset Valuation Reserve Replications (Synthetic) Assets	35
Assets	2
Cash Flow	5
Exhibit 1 – Part 1 – Premiums and Annuity Considerations for Life and Accident and Health Contracts	9
Exhibit 1 – Part 2 – Dividends and Coupons Applied, Reinsurance Commissions and Expense	10
Exhibit 2 – General Expenses	11
Exhibit 3 – Taxes, Licenses and Fees (Excluding Federal Income Taxes)	11
Exhibit 4 – Dividends or Refunds	11
Exhibit 5 – Aggregate Reserve for Life Contracts	12
Exhibit 5 – Interrogatories	13
Exhibit 5A – Changes in Bases of Valuation During The Year	13
Exhibit 6 – Aggregate Reserves for Accident and Health Contracts	14
Exhibit 7 – Deposit-Type Contracts	15
Exhibit 8 – Part 1 – Claims for Life and Accident and Health Contracts	16
Exhibit 8 – Part 2 – Claims for Life and Accident and Health Contracts	17
Exhibit of Capital Gains (Losses)	8
Exhibit of Life Insurance	25
Exhibit of Net Investment Income	8
Exhibit of Nonadmitted Assets	18
Exhibit of Number of Policies, Contracts, Certificates, Income Payable and Account Values	27
Five-Year Historical Data	22
Form for Calculating the Interest Maintenance Reserve (IMR)	28
General Interrogatories	20
Jurat Page	1
Liabilities, Surplus and Other Funds	3
Life Insurance (State Page)	24
Notes to Financial Statements	19
Overflow Page for Write-Ins	55
Schedule A – Part 1	E01
Schedule A – Part 2	E02
Schedule A – Part 3	E03
Schedule A – Verification Between Years	SI02
Schedule B – Part 1	E04
Schedule B – Part 2	E05
Schedule B – Part 3	E06

ALPHABETICAL INDEX

ANNUAL STATEMENT BLANK (Continued)

Schedule B – Verification Between Years	SI02
Schedule BA – Part 1	E07
Schedule BA – Part 2	E08
Schedule BA – Part 3	E09
Schedule BA – Verification Between Years	SI03
Schedule D – Part 1	E10
Schedule D – Part 1A – Section 1	SI05
Schedule D – Part 1A – Section 2	SI08
Schedule D – Part 2 – Section 1	E11
Schedule D – Part 2 – Section 2	E12
Schedule D – Part 3	E13
Schedule D – Part 4	E14
Schedule D – Part 5	E15
Schedule D – Part 6 – Section 1	E16
Schedule D – Part 6 – Section 2	E16
Schedule D – Summary By Country	SI04
Schedule D – Verification Between Years	SI03
Schedule DA – Part 1	E17
Schedule DA – Verification Between Years	SI10
Schedule DB – Part A – Section 1	E18
Schedule DB – Part A – Section 2	E19
Schedule DB – Part A – Verification Between Years	SI11
Schedule DB – Part B – Section 1	E20
Schedule DB – Part B – Section 2	E21
Schedule DB – Part B – Verification Between Years	SI11
Schedule DB – Part C – Section 1	SI12
Schedule DB – Part C – Section 2	SI13
Schedule DB – Part D – Section 1	E22
Schedule DB – Part D – Section 2	E23
Schedule DB – Part E	E24
Schedule DB – Verification	SI14
Schedule DL – Part 1	E25
Schedule DL – Part 2	E26
Schedule E – Part 1 – Cash	E27
Schedule E – Part 2 – Cash Equivalents	E28
Schedule E – Part 2 – Verification Between Years	SI15
Schedule E – Part 3 – Special Deposits	E29
Schedule F	36
Schedule H – Part 1 – Accident and Health Exhibit	37
Schedule H – Part 2, Part 3 and Part 4	38
Schedule H – Part 5 – Health Claims	39
Schedule S – Part 1 – Section 1	40
Schedule S – Part 1 – Section 2	41

ALPHABETICAL INDEX

ANNUAL STATEMENT BLANK (Continued)

Schedule S – Part 2	42
Schedule S – Part 3 – Section 1	43
Schedule S – Part 3 – Section 2	44
Schedule S – Part 4	45
Schedule S – Part 5	46
Schedule S – Part 6	47
Schedule S – Part 7	48
Schedule T – Part 2 – Interstate Compact	50
Schedule T – Premiums and Annuity Considerations	49
Schedule Y – Part 1 – Information Concerning Activities of Insurer Members of a Holding Company Group	51
Schedule Y – Part 1A – Detail of Insurance for Holding Company System	52
Schedule Y – Part 2 – Summary of Insurer's Transactions With Any Affiliates	53
Summary Investment Schedule	SI01
Summary of Operations	4
Supplemental Exhibits and Schedules Interrogatories	54