

ANNUAL STATEMENT

For the Year Ended December 31, 2020 OF THE CONDITION AND AFFAIRS OF THE

MNL Reinsurance Company

(Current Period)) (Prior Period)			
Organized under the Laws of	lowa	, State of Domicile or I	Port of Entry	lowa
Country of Domicile		United States		
Licensed as business type: Life, Ac	ocident and Health [¥]	Fraternal Benefit Soc	rieties []	
Incorporated/Organized	12/30/2010	Commenced Business	Sieties []	12/31/2010
Statutory Home Office	8300 Mills Civic Parkway	_ Confinenced Business	West Des	6 Moines, IA, US 50266
	(Street and Number)	,		n, State, Country and Zip Code)
	(Street and Number)		, ,	i, State, Country and Zip Code)
Main Administrative Office		8300 Mills Civic Park (Street and Number)	way	
West Des Moine	se IΔ IIS 50266	(Street and Number)	515-440-	5500
(City or Town, State, C		(Are		ephone Number)
Mail Address	9300 Millo Civio Dorlavov		Most Des Mai	man IA IIS 50266
	8300 Mills Civic Parkway (Street and Number or P.O. Box)			ines, IA, US 50266 e, Country and Zip Code)
	,		,	o, obunity and zip obder
Primary Location of Books and Reco	ords		Civic Parkway	
West Dec Mains	LA LIC FOOCE	(Street a	nd Number)	5500
West Des Moine (City or Town, State, C		,(Area Code	515-440-	
, ,	,	,	(Telephone I	(Extension)
Internet Web Site Address		N/A		
Statutory Statement Contact	Daniel E Edsen		51	5-440-5500
DEDOENGOEON	(Name)	(A		lephone Number) (Extension)
DEDSEN@SFGN (E-Mail A			877-586- (Fax Num	
(L-Wall A	·	FICEDO	(i ax ivaiii	boly
Name		FICERS		Tiu.
Name	Title	Name		Title
Esfandyar Eruch Dinshaw	President, Chairman and Chief , Executive Officer	Brian Darrel Han	sen,	SVP, General Counsel & Secretary
David Christopher Attaway	. Chief Financial Officer	Eric Yung Hsi Lir	n #	Senior Vice President & Corporate Actuary
	·		,	
Theresa Baird Kuiper	AVP & Treasurer	R OFFICERS	,	
	DIRECTORS	S OR TRUSTEES		
Donald Thomas Lyons	Esfandyar Eruch Dinshaw	Brian Darrel Han	isen	Steven Craig Palmitier
Heather Lynn Kreager		Brian Banci rian	13011	Oteven Graig Fairmite
	-	_		
State oflowa_				
	ss			
above, all of the herein described assets that this statement, together with related liabilities and of the condition and affairs and have been completed in accordance may differ; or, (2) that state rules or regul knowledge and belief, respectively. Further	duly sworn, each depose and say that th were the absolute property of the said relexhibits, schedules and explanations the of the said reporting entity as of the reporting the NAIC Annual Statement Instructional lations require differences in reporting not property in the scope of this attestation by the cept for formatting differences due to elect	eporting entity, free and clear from herein contained, annexed or refer irting period stated above, and of it ons and Accounting Practices and I to related to accounting practices a he described officers also includes	any liens or clai red to, is a full is income and de Procedures man nd procedures, the related corr	
Esfandyar Eruch Dinsha President, Chairman and Chief Exe		n Darrel Hansen al Counsel & Secretary		David Christopher Attaway Chief Financial Officer
•	•	•	s an original filing	
Subscribed and sworn to before me this day of	, 2021	b. If no: 1. Sta 2. Da'	ate the amendme	ent number
		3. Nur	mber of pages a	ttached

ASSETS

			Current Year		Prior Year
		1	2	3	4
		Assets	Nonadmitted Assets	Net Admitted Assets (Cols. 1 - 2)	Net Admitted Assets
	D 1 (0 1 1 1 D)			55,031,994	
1.	Bonds (Schedule D)				07 ,277 ,009
2.	Stocks (Schedule D):				
	2.1 Preferred stocks	2,000,000		2,000,000	2,000,000
	2.2 Common stocks				
3.	Mortgage loans on real estate (Schedule B):				
	3.1 First liens				
	3.2 Other than first liens				
4.	Real estate (Schedule A):				
٦.	· · · · · · · · · · · · · · · · · · ·				
	4.1 Properties occupied by the company (less				
	\$ encumbrances)				
	4.2 Properties held for the production of income				
	(less \$ encumbrances)				
	4.3 Properties held for sale (less				
	\$encumbrances)				
5.	Cash (\$1,336,429 , Schedule E-Part 1), cash equivalents				
	(\$, Schedule E-Part 2) and short-term				
		1 226 420		1 226 420	12 005 050
_	investments (\$, Schedule DA)				
6.	Contract loans (including \$premium notes)			i i	
7.	Derivatives (Schedule DB)				
8.	Other invested assets (Schedule BA)	1,549,842		1,549,842	1,550,682
9.	Receivables for securities				
10.	Securities lending reinvested collateral assets (Schedule DL)	1			
11.	Aggregate write-ins for invested assets				
12.	Subtotals, cash and invested assets (Lines 1 to 11)			59,918,266	
					04,733,331
13.	Title plants less \$				
	only)				
14.	Investment income due and accrued	447 , 446		447 , 446	537 , 034
15.	Premiums and considerations:				
	15.1 Uncollected premiums and agents' balances in the course of				
	collection				
	15.2 Deferred premiums, agents' balances and installments booked but				
	deferred and not yet due (including \$earned				
	but unbilled premiums)				
	15.3 Accrued retrospective premiums (\$) and				
	contracts subject to redetermination (\$)				
16.	Reinsurance:				
10.	16.1 Amounts recoverable from reinsurers				
				1,300,762,416	1 114 646 200
	16.2 Funds held by or deposited with reinsured companies			1,300,702,410	1, 114,040,290
	16.3 Other amounts receivable under reinsurance contracts				
17.	Amounts receivable relating to uninsured plans				
18.1	Current federal and foreign income tax recoverable and interest thereon	1,868,950		1,868,950	
18.2	Net deferred tax asset				
19.	Guaranty funds receivable or on deposit		i	i i	
20.	Electronic data processing equipment and software			i	
		T			
21.	Furniture and equipment, including health care delivery assets				
	(\$)				
22.	Net adjustment in assets and liabilities due to foreign exchange rates				
23.	Receivables from parent, subsidiaries and affiliates	15,420,166		15,420,166	1,346,179
24.	Health care (\$) and other amounts receivable				
25.	Aggregate write-ins for other-than-invested assets			1,025,964,106	i
26.	Total assets excluding Separate Accounts, Segregated Accounts and	, ===, ==, , , , , , , , , , , , , , ,		, , , , , , , , , , , , , , , , , , , ,	
20.		2 404 204 240		2,404,381,349	2 100 745 500
	Protected Cell Accounts (Lines 12 to 25)				∠, 180,7 13,309
27.	From Separate Accounts, Segregated Accounts and Protected				
	Cell Accounts	ļ			
28.	Total (Lines 26 and 27)	2,404,381,349		2,404,381,349	2,190,715,589
DETAIL	S OF WRITE-INS				
1101		<u> </u>			
1102.			İ		
i					
1103.					
1198.	Summary of remaining write-ins for Line 11 from overflow page	ļ			
1199.	Totals (Lines 1101 through 1103 plus 1198) (Line 11 above)	1			
2501.	LLC Note Guarantee.	1,025,964,106		1,025,964,106	989,452,736
2502.				, , , , , , , , , , , , , , , , , , , ,	
2503.					
			†		
2598.	Summary of remaining write-ins for Line 25 from overflow page		 	4 005 004 400	000 450 50
2599.	Totals (Lines 2501 through 2503 plus 2598) (Line 25 above)	1,025,964,106	<u> </u>	1,025,964,106	989,452,736

LIABILITIES, SURPLUS AND OTHER FUNDS

	, and the second	1 Current Year	2 Prior Year
1.	Aggregate reserve for life contracts \$2,326,726,522 (Exhibit 5, Line 9999999) less	Current real	FIIOI TEAI
	\$ included in Line 6.3 (including \$ Modco Reserve)		
	Aggregate reserve for accident and health contracts (including \$		
	Contract claims:		
	4.1 Life (Exhibit 8, Part 1, Line 4.4, Col. 1 less sum of Cols. 9, 10 and 11)		
5	4.2 Accident and health (Exhibit 8, Part 1, Line 4.4, sum of Cols. 9, 10 and 11)		
5.	unpaid (Exhibit 4, Line 10)		
6.	Provision for policyholders' dividends, refunds to members and coupons payable in following calendar year—estimated		
	amounts: 6.1 Policyholdere' dividende and refunde to members appertianed for neumant (including \$		
	6.1 Policyholders' dividends and refunds to members apportioned for payment (including \$		
	6.3 Coupons and similar benefits (including \$ Modco)		
	Amount provisionally held for deferred dividend policies not included in Line 6		
8.	Premiums and annuity considerations for life and accident and health contracts received in advance less \$		
	Part 1, Col. 1, sum of Lines 4 and 14)		
9.	Contract liabilities not included elsewhere:		
	9.1 Surrender values on canceled contracts		
	9.2 Provision for experience rating refunds, including the liability of \$accident and health experience rating refunds of which \$ is for medical loss ratio rebate per the Public		
	Health Service Act		
	9.3 Other amounts payable on reinsurance, including \$10,155,292 assumed and \$ceded	10,155,292	
10	9.4 Interest Maintenance Reserve (IMR, Line 6) Commissions to agents due or accrued-life and annuity contracts \$accident and health	1,403,299	892,153
10.	\$and deposit-type contract funds \$		
11.	Commissions and expense allowances payable on reinsurance assumed		
	General expenses due or accrued (Exhibit 2, Line 12, Col. 7)	971,437	898 , 155
13.	allowances recognized in reserves, net of reinsured allowances)		
14.	Taxes, licenses and fees due or accrued, excluding federal income taxes (Exhibit 3, Line 9, Col. 6)		
	Current federal and foreign income taxes, including \$ on realized capital gains (losses)		
	Net deferred tax liability		
	Amounts withheld or retained by reporting entity as agent or trustee		
	Amounts held for agents' account, including \$ agents' credit balances		
	Remittances and items not allocated		
	Liability for benefits for employees and agents if not included above		
22.	Borrowed money \$and interest thereon \$		
	Dividends to stockholders declared and unpaid		
24.	24.01 Asset valuation reserve (AVR, Line 16, Col. 7)		418,595
	24.02 Reinsurance in unauthorized and certified (\$) companies		
	24.03 Funds held under reinsurance treaties with unauthorized and certified (\$) reinsurers		
	24.04 Payable to parent, subsidiaries and affiliates 24.05 Drafts outstanding		
	24.06 Liability for amounts held under uninsured plans		
	24.07 Funds held under coinsurance		
	24.08 Derivatives		
	24.10 Payable for securities lending.		
	24.11 Capital notes \$and interest thereon \$		45 500 045
	Aggregate write-ins for liabilities Total liabilities excluding Separate Accounts business (Lines 1 to 25)	11,654,411 2,351,295,397	15,539,215 2,128,201,834
	From Separate Accounts statement		2,120,201,004
28.	Total liabilities (Lines 26 and 27)	2,351,295,397	2,128,201,834
	Common capital stock		100,000
	Preferred capital stock Aggregate write-ins for other than special surplus funds		
32.	Surplus notes		
33.	Gross paid in and contributed surplus (Page 3, Line 33, Col. 2 plus Page 4, Line 51.1, Col. 1)	16,400,000	2,400,000
34. 35	Aggregate write-ins for special surplus funds		(929 438 981)
	Less treasury stock, at cost:		
	36.1shares common (value included in Line 29 \$		
37	36.2shares preferred (value included in Line 30 \$	52,985,952	62,413,755
	Totals of Lines 29, 30 and 37 (Page 4, Line 55)	53,085,952	62,513,755
39.	Totals of Lines 28 and 38 (Page 2, Line 28, Col. 3)	2,404,381,349	2,190,715,589
	S OF WRITE-INS	11 GEA 411	15 520 215
	Unearned revenue	' '	15,539,215
2503.			
	Summary of remaining write-ins for Line 25 from overflow page		15 520 215
	Totals (Lines 2501 through 2503 plus 2598) (Line 25 above)	11,654,411	15,539,215
3103.			
	Summary of remaining write-ins for Line 31 from overflow page		
3199. 3401	Totals (Lines 3101 through 3103 plus 3198) (Line 31 above) LLC note guarantee	1 025 964 106	989,452,736
	LLC HOTE guarantee.		909,402,730
3403.			
	Summary of remaining write-ins for Line 34 from overflow page	1,025,964,106	989,452,736
∪ + 33.	Totalo (Ellico otto i tillough otto pius otto) (Ellic ot above)	1,020,004,100	303,432,130

SUMMARY OF OPERATIONS

	SUMMART OF OPERATIONS	1	2
1	Premiums and annuity considerations for life and accident and health contracts (Exhibit 1, Part 1, Line 20.4, Col. 1, less	Current Year	Prior Year
	Col. 11)		
	Considerations for supplementary contracts with life contingencies		
4.	Amortization of Interest Maintenance Reserve (IMR, Line 5)	135,567	118,980
5.	Separate Accounts net gain from operations excluding unrealized gains or losses		
	Commissions and expense allowances on reinsurance ceded (Exhibit 1, Part 2, Line 26.1, Col. 1)		
1	Miscellaneous Income:		
	8.1 Income from fees associated with investment management, administration and contract guarantees from Separate Accounts		
	8.2 Charges and fees for deposit-type contracts		
	8.3 Aggregate write-ins for miscellaneous income	53,067,700	48,715,662
9.	Totals (Lines 1 to 8.3)	188,394,339	186,655,393 3,418,813
	Matured endowments (excluding guaranteed annual pure endowments)		
	Annuity benefits (Exhibit 8, Part 2, Line 6.4, Cols. 4 + 8)		
	Disability benefits and benefits under accident and health contracts Coupons, guaranteed annual pure endowments and similar benefits		
	Surrender benefits and withdrawals for life contracts		
	Group conversions		
	Interest and adjustments on contract or deposit-type contract funds Payments on supplementary contracts with life contingencies		
19.	Increase in aggregate reserves for life and accident and health contracts	222,627,495	82,785,105
20.	Totals (Lines 10 to 19)	231,717,811	86,203,918
21.	Commissions on premiums, annuity considerations and deposit-type contract funds (direct business only) (Exhibit 1, Part 2, Line 31, Col. 1)		
22.	Commissions and expense allowances on reinsurance assumed (Exhibit 1, Part 2, Line 26.2, Col. 1)	15,026,896	10,529,438
23.	General insurance expenses and fraternal expenses (Exhibit 2, Line 10, Columns 1, 2, 3, 4 and 6)	3,666,108	3 , 887 , 382
24.	Insurance taxes, licenses and fees, excluding federal income taxes (Exhibit 3, Line 7, Cols. 1 + 2 + 3 + 5)	100	100
	Net transfers to or (from) Separate Accounts net of reinsurance		
	Aggregate write-ins for deductions		
	Totals (Lines 20 to 27)	250,410,915	100,620,837
29.	Net gain from operations before dividends to policyholders, refunds to members and federal income taxes (Line 9 minus) Line 28)	(62 016 576)	86 034 556
30.	Dividends to policyholders and refunds to members	(02,010,070)	
31.	Net gain from operations after dividends to policyholders, refunds to members and before federal income taxes (Line 29).	(00.040.570)	00.004.550
32	minus Line 30)	(2,043,244)	86,034,556 537,685
	Net gain from operations after dividends to policyholders, refunds to members and federal income taxes and before		·
	realized capital gains or (losses) (Line 31 minus Line 32)	(59, 973, 332)	85,496,871
34.	Net realized capital gains (losses) (excluding gains (losses) transferred to the IMR)		
35.	less capital gains tax of \$(excluding taxes of \$	(59,973,332)	85,496,871
	CAPITAL AND SURPLUS ACCOUNT		
	Capital and surplus, December 31, prior year (Page 3, Line 38, Col. 2)	62,513,755	76,419,262
	Net income (Line 35)		85,496,871
	Change in net unrealized foreign exchange capital gain (loss)		
	Change in net deferred income tax		
	Change in nonadmitted assets Change in liability for reinsurance in unauthorized and certified companies.		
43.	Change in reserve on account of change in valuation basis, (increase) or decrease		
	Change in asset valuation reserve.		
46.	Change in treasury stock (Page 3, Lines 36.1 and 36.2 Col. 2 minus Col. 1)		
47.	Other changes in surplus in Separate Accounts statement		
1	Change in surplus notes		
	Cumulative effect of changes in accounting principles		
	50.1 Paid in		
	50.2 Transferred from surplus (Stock Dividend)		
51.	50.3 Transferred to surplus		
	51.1 Paid in		
	51.2 Transferred to capital (Stock Dividend)		
	51.3 Transferred from capital		
	Dividends to stockholders		/00 5:-
	Aggregate write-ins for gains and losses in surplus	36,511,369	(99,545,644)
	Net change in capital and surplus for the year (Lines 37 through 53)	(9,427,803) 53,085,952	(13,905,507) 62,513,755
DETAIL	S OF WRITE-INS		
	Investment income - funds withheld coinsurance - ceded		39,189,975
08.302	Funding allowance		9 , 525 , 686
	Summary of remaining write-ins for Line 8.3 from overflow page		
08.399	Totals (Lines 08.301 through 08.303 plus 08.398) (Line 8.3 above)	53,067,700	48,715,662
2701. 2702.			
2702.			
2798.	Summary of remaining write-ins for Line 27 from overflow page		
2799. 5301.	Totals (Lines 2701 through 2703 plus 2798) (Line 27 above) Change in LLC note guarantee.	26 511 260	(99,545,644)
5301.	change in LLC note guarantee		(, , , ,
5303.			
5398.	Summary of remaining write-ins for Line 53 from overflow page	26 511 260	(00 545 644)
5399.	Totals (Lines 5301 through 5303 plus 5398) (Line 53 above)	36,511,369	(99,545,644)

CASH FLOW

		1 1	2
		Current Year	Prior Year
	Cash from Operations		
1.	Premiums collected net of reinsurance	132,638,217	(48,756,576)
	Net investment income	2,937,647	3,811,942
3.	Miscellaneous income	(136, 266, 145)	44,968,442
	Total (Lines 1 through 3)	(690,281)	23,808
5.	Benefit and loss related payments	7,545,919	(1,923,638)
	Net transfers to Separate Accounts, Segregated Accounts and Protected Cell Accounts		
7.	Commissions, expenses paid and aggregate write-ins for deductions	17 ,472 ,288	14,504,470
	Dividends paid to policyholders		
9.	Federal and foreign income taxes paid (recovered) net of \$tax on capital gains (losses)		4,166,117
10.	Total (Lines 5 through 9)	25,574,924	16,746,949
11.	Net cash from operations (Line 4 minus Line 10)	(26, 265, 205)	(16,723,141)
	Cash from Investments		
12.	Proceeds from investments sold, matured or repaid:		
	12.1 Bonds	13,696,575	9,354,723
	12.2 Stocks		
	12.3 Mortgage loans		
	12.4 Real estate		
	12.5 Other invested assets		
	12.6 Net gains or (losses) on cash, cash equivalents and short-term investments		
	12.7 Miscellaneous proceeds		
	12.8 Total investment proceeds (Lines 12.1 to 12.7)	13,696,575	9,354,723
13.	Cost of investments acquired (long-term only):		
	13.1 Bonds		
	13.2 Stocks		
	13.3 Mortgage loans		
	13.4 Real estate		
	13.5 Other invested assets		
	13.6 Miscellaneous applications		
	13.7 Total investments acquired (Lines 13.1 to 13.6)		
14.	Net increase (decrease) in contract loans and premium notes		
15.	Net cash from investments (Line 12.8 minus Line 13.7 minus Line 14)	13,696,575	9,354,723
	Cash from Financing and Miscellaneous Sources		
16.	Cash provided (applied):		
	16.1 Surplus notes, capital notes		
	16.2 Capital and paid in surplus, less treasury stock		
	16.3 Borrowed funds		
	16.4 Net deposits on deposit-type contracts and other insurance liabilities		
	16.5 Dividends to stockholders		
	16.6 Other cash provided (applied)		19,449,936
17.	Net cash from financing and miscellaneous sources (Lines 16.1 to 16.4 minus Line 16.5 plus Line 16.6)		19,449,936
	RECONCILIATION OF CASH, CASH EQUIVALENTS AND SHORT-TERM INVESTMENTS		
18.	Net change in cash, cash equivalents and short-term investments (Line 11, plus Lines 15 and 17)	[(12,568,630)]	12,081,518
19.	Cash, cash equivalents and short-term investments:		
	19.1 Beginning of year	13,905,059	1,823,542
	19.2 End of year (Line 18 plus Line 19.1)	1,336,429	13,905,059

Note:	Supplemental disclosures of cash flow information for non-cash transactions:		
20.0001.	Accrued capital contribution from parent (financing)	(14,000,000)	
20.0002.	Accrued capital contribution from parent (financing)	14,000,000	
	Capitalized interest (operating)		(86,749)
20.0004.	Capitalized Interest (investing)	77,538	
		, , , , , , , , , , , , , , , , , , ,	· · · · · · · · · · · · · · · · · · ·

ANALYSIS OF OPERATIONS BY LINES OF BUSINESS – SUMMARY

	,, <u> </u>								, 1411417-11 X	
		1	2	3	4 Individual	5 Group	6 Accident and	7	8 Other Lines of	9 YRT Mortality
		Total	Individual Life	Group Life	Annuities	Annuities	Health	Fraternal	Business	Risk Only
	Premiums and annuity considerations for life and accident and health contracts	131,752,857	131,752,857	vvv						VVV
2. (Considerations for supplementary contracts with life contingencies	0 400 045	XXX	XXX	-		XXX	XXX		XXX
3. 1	Net investment income	3,438,215	3,438,215							
4. /	Amortization of Interest Maintenance Reserve (IMR)	135,567	135,567							
	Separate Accounts net gain from operations excluding unrealized gains or losses							XXX		
	Commissions and expense allowances on reinsurance ceded						ļ	XXX		
	Reserve adjustments on reinsurance ceded							XXX		
	Miscellaneous Income:									
	Income from fees associated with investment management, administration and contract guarantees from Separate Accounts							XXX		
,	3.2 Charges and fees for deposit-type contracts						XXX	XXX		
	3.3 Aggregate write-ins for miscellaneous income	53.067.700	53,067,700							
	Fotals (Lines 1 to 8.3)	188.394.339	188,394,339							
	Death benefits		9.090.316				XXX	XXX		
			9,090,310				XXX	XXX		
	Matured endowments (excluding guaranteed annual pure endowments)		XXX	XXX			XXX	XXX		XXX
	Disability benefits and benefits under accident and health contracts							XXX		
	Coupons, guaranteed annual pure endowments and similar benefits							XXX		
15. 5	Surrender benefits and withdrawals for life contracts						XXX	XXX		
16 (Group conversions						1	XXX		
	nterest and adjustments on contract or deposit-type contract funds							XXX		
	Payments on supplementary contracts with life contingencies				1		XXX	XXX		
	ncrease in aggregate reserves for life and accident and health contracts	222,627,495	222,627,495					XXX		
	Fotals (Lines 10 to 19)	231,717,811	231.717.811					XXX		
	Commissions on premiums, annuity considerations and deposit-type contract funds (direct	231,717,011	231,717,011							XXX
	business only)	45,000,000	45.000.000					XXX		
22. (Commissions and expense allowances on reinsurance assumed	15,026,896	15,026,896							
23. (General insurance expenses and fraternal expenses.	3,666,108	3,666,108		T					
24. I	nsurance taxes, licenses and fees, excluding federal income taxes	100	100							
	ncrease in loading on deferred and uncollected premiums							XXX		
	Net transfers to or (from) Separate Accounts net of reinsurance							XXX		
27. /	Aggregate write-ins for deductions									
28.	Fotals (Lines 20 to 27)	250,410,915	250,410,915							
29. 1	Net gain from operations before dividends to policyholders, refunds to members and federal									
	income taxes (Line 9 minus Line 28)	(62,016,576)	(62,016,576)							
30. [Dividends to policyholders and refunds to members	, , , ,	, , , , ,					XXX		
	Net gain from operations after dividends to policyholders, refunds to members and before									
	federal income taxes (Line 29 minus Line 30)	(62,016,576)	(62,016,576)							
32. I	Federal income taxes incurred (excluding tax on capital gains)	(2,043,244)	(2,043,244)							
33. 1	Net gain from operations after dividends to policyholders, refunds to members and federal	, , , , ,								
	income taxes and before realized capital gains or (losses) (Line 31 minus Line 32)	(59,973,332)	(59,973,332)							
34.	Policies/certificates in force end of year							XXX		
	OF WRITE-INS									
	Investment income - funds withheld coinsurance.	43.631.260	43.631.260							
	unding allowance	9,436,440	9,436,440		T					
	unung di romano.				1		1	1		
					1		1	1		
	Total (Lines 08.301 through 08.303 plus 08.398) (Line 8.3 above)	53.067.700	53.067.700		1		†	†····		
	Total (Lines 06.50 Filliough 06.505 plus 06.596) (Line 6.5 above)		55,001,100		 		 	 		
								+		
					+		t	 		
					+		 	 	ļ	
	Summary of remaining write-ins for Line 27 from overflow page						+	+		
2799.	Total (Lines 2701 through 2703 plus 2798) (Line 27 above)									

ANALYSIS OF OPERATIONS BY LINES OF BUSINESS - INDIVIDUAL LIFE INSURANCE (b)

ANAL 1313 UF UPER	VALIO I	13 01 1		T DUS	IIAFOO -		IDUAL		SUIVAI	ICL		
	1 Total	2 Industrial Life	3 Whole Life	4 Term Life	5 Indexed Life	6 Universal Life	7 Universal Life With Secondary Guarantees	8 Variable Life	9 Variable Universal Life	10 Credit Life (c)	11 Other Individual Life	12 YRT Mortalit Risk Only
Premiums for life contracts (a)	131.752.857	industrial Life	vvnole Lile	Term Lile	7 . 196 . 851	Universal Life	124 . 556 . 007	variable Life	Lile	Credit Life (-)	Lile	RISK Offig
Considerations for supplementary contracts with life contingencies	XXX	XXX	XXX	XXX	XXX	XXX	XXX	XXX	XXX	XXX	XXX	XXX
Net investment income	3,438,215				184,054		3,254,161					
Met investment income Amortization of Interest Maintenance Reserve (IMR)	135.567		+		7,257		128.310			-		
Separate Accounts net gain from operations excluding unrealized gains or losses	133,307						120,310					***************************************
6. Commissions and expense allowances on reinsurance ceded			+	 	 	 						
7. Reserve adjustments on reinsurance ceded												
Miscellaneous Income: 8.1 Income from fees associated with investment management, administration and contract quarantees from Separate Accounts												
						•						
8.2 Charges and fees for deposit-type contracts	F2 007 700		+	 	0.040.007	 	FA 000 000					
8.3 Aggregate write-ins for miscellaneous income	53,067,700				2,840,807		50,226,893					
9. Totals (Lines 1 to 8.3)	188,394,339				10,228,969		178, 165, 371					
0. Death benefits	9,090,316						9,090,316					
Matured endowments (excluding guaranteed annual pure endowments)												
2. Annuity benefits	XXX	XXX	XXX	XXX	XXX	XXX	XXX	XXX	XXX	XXX	XXX	XXX
Annuity benefits						1						1
Coupons, guaranteed annual pure endowments and similar benefits												
Surrender benefits and withdrawals for life contracts												
6. Group conversions			· · · · · · · · · · · · · · · · · · ·	İ	1	1				-		
7. Interest and adjustments on contract or deposit-type contract funds												
Payments on supplementary contracts with life contingencies			+	·····	†	 						
	222,627,495				2 404 275	·····	040 400 400					
Increase in aggregate reserves for life and accident and health contracts					3,464,375		219, 163, 120					
0. Totals (Lines 10 to 19)	231,717,811				3,464,375		228,253,436					
21. Commissions on premiums, annuity considerations and deposit-type contract funds (direct business only)												XXX
22. Commissions and expense allowances on reinsurance assumed	15,026,896				804,416		14,222,480					
23. General insurance expenses	3,666,108				196,253		3,469,855					
4. Insurance taxes, licenses and fees, excluding federal income taxes	100				5							
Increase in loading on deferred and uncollected premiums Net transfers to or (from) Separate Accounts net of reinsurance												
7. Aggregate write-ins for deductions												
28. Totals (Lines 20 to 27)	250,410,915				4,465,050		245,945,865					
29. Net gain from operations before dividends to policyholders, refunds to members and federal	, -,				,,		- 7 7					
income taxes (Line 9 minus Line 28)	(62,016,576)				5.763.919		(67,780,495)					
30. Dividends to policyholders and refunds to members					1							
31. Net gain from operations after dividends to policyholders, refunds to members and before			+	 	 	+			+	+		†
federal income taxes (Line 29 minus Line 30)	(62,016,576)			1	5.763.919		(67.780.495)		1			
32. Federal income taxes incurred (excluding tax on capital gains)	(2,043,244)		1	†	189.902		(2,233,146)		1	†		1
33. Net gain from operations after dividends to policyholders, refunds to members and federal	(2,043,244)				100,902		(2,200,140)					+
	(59,973,332)			1	5,574,016		(65.547.348)		1			
income taxes and before realized capital gains or (losses) (Line 31 minus Line 32)	(350, 515, 552)		1	 	3,374,010	+	(00,041,040)		+	+		
34. Policies/certificates in force end of year												
AILS OF WRITE-INS												
O1. Investment income - funds withheld coinsurance	43,631,260				2,335,658		41,295,602					
O2. Funding allowance	9,436,440			ļ	505,149		8,931,291					ļ
03												ļ
198. Summary of remaining write-ins for Line 8.3 from overflow page					.							
99. Total (Lines 08.301 through 08.303 plus 08.398) (Line 8.3 above)	53,067,700			1	2,840,807		50,226,893		1			
01.					1 (1)		1					1
02.			T	T	Ī	T						
03.			1	1	1	1	1		1	1		
98. Summary of remaining write-ins for Line 27 from overflow page			†	†	†	†	1		1	†		1
99. Total (Lines 2701 through 2703 plus 2798) (Line 27 above)			+	·····		†						†
99. Total (Lines 2701 through 2703 plus 2798) (Line 27 above)			1	L					1			

⁽a) Include premium amounts for preneed plans included in Line 1

⁽a) Include premium amounts for preneed plans included in Line 1 (b) Indicate if blocks of business in run-off that comprise less than 5% of premiums and less than 5% of reserve and loans liability are aggregated with material blocks of business and which columns are affected.

⁽c) Individual and Group Credit Life are combined and included on page. (Indicate whether included with Individual or Group.)

Analysis of Operations - Group Life Insurance NONE

Analysis of Operations - Individual Annuities
NONE

Analysis of Operations - Group Annuities NONE

Analysis of Operations - Accident and Health NONE

ANALYSIS OF INCREASE IN RESERVES DURING THE YEAR - INDIVIDUAL LIFE INSURANCE (a)

1	2	3	4	5	6	7 Universal Life	8	9	10	11	12
						With Secondary		Variable		Other Individual	
Total	Industrial Life	Whole Life	Term Life	Indexed Life	Universal Life	Guarantees	Variable Life	Universal Life	(N/A Fraternal)	Life	Risk Only
Involving Life or Disability Contingencies (Reserves)											
(Net of Reinsurance Ceded)											
1. Reserve December 31 prior year)26			116,862,750		1,987,236,277		1			
2. Tabular net premiums or considerations)17			15 , 120 , 536		271,403,481					
Present value of disability claims incurred											
4. Tabular interest	502			5,028,425		88,905,076					
Tabular less actual reserve released											
6. Increase in reserve on account of change in valuation basis											
6.1 Change in excess of VM-20 deterministic/stochastic reserve over net premium reserve	XXX								ХХХ		
7. Other increases (net)											
8. Totals (Lines 1 to 7)	545			137,011,711		2,347,544,834					
9. Tabular cost	688			16,684,586		136,726,102					
10. Reserves released by death	336					4,419,336					
11. Reserves released by other terminations (net)											
12. Annuity, supplementary contract, and disability payments involving life contingencies			-								
13. Net transfers to or (from) Separate Accounts											
14. Total deductions (Lines 9 to 13))24			16,684,586		141,145,438					
15. Reserve December 31 current year 2,326,726,	522			120,327,125		2,206,399,397					
Cash Surrender Value and Policy Loans											
16. CSV Ending balance December 31, current year	560			107 , 210 , 656		427 , 922 , 904					
17. Amount Available for Policy Loans Based upon Line 16 CSV											

⁽a) Indicate if blocks of business in run-off that comprise less than 5% of premiums and less than 5% of reserve and loans liability are aggregated with material blocks of business and which columns are affected.

⁽b) Individual and Group Credit Life are combined and included on page. (Indicate whether included with Individual or Group.)

Analysis of Increase in Reserves - Group Life ${\color{blue}\mathsf{NONE}}$

Analysis of Increase in Reserves - Individual Annuities NONE

Analysis of Increase in Reserves - Group Annuities ${\color{blue}\mathsf{NONE}}$

EXHIBIT OF NET INVESTMENT INCOME

			1 Collected uring Year	D	2 Earned uring Year
1.	U.S. Government bonds	(a)	153 , 151		138,716
1.1	Bonds exempt from U.S. tax				,
1.2	Other bonds (unaffiliated)				3, 132, 559
1.3	Bonds of affiliates				
2.1	Preferred stocks (unaffiliated)				100,250
2.11	Preferred stocks of affiliates				
2.2	Common stocks (unaffiliated)				
2.21					
3.	Mortgage loans				
4.	Real estate	l \ /			
5.	Contract loans	(-)			
6.	Cash, cash equivalents and short-term investments		78,940		78,936
7.	Derivative instruments				
8.	Other invested assets		97,575		97,575
9.	Aggregate write-ins for investment income				
10.	Total gross investment income		3,637,628		3,548,036
	<u> </u>				
11. 12.	Investment expenses				109,821
	Investment taxes, licenses and fees, excluding federal income taxes			(0)	
13.	Interest expense			` '	
14.	Depreciation on real estate and other invested assets				
15.	Aggregate write-ins for deductions from investment income				400 004
16.	Total deductions (Lines 11 through 15)				109,821
17.	Net investment income (Line 10 minus Line 16)				3,438,215
	LS OF WRITE-INS				
0901.					
0902.					
0903.					
0998.	Summary of remaining write-ins for Line 9 from overflow page				
0999.	Totals (Lines 0901 through 0903 plus 0998) (Line 9 above)				
1501.					
1502.					
1503.					
1598.	Summary of remaining write-ins for Line 15 from overflow page				
1599.	Totals (Lines 1501 through 1503 plus 1598) (Line 15 above)				
	udes \$				
	udes \$accrual of discount less \$amortization of premium and less \$				
	udes \$accrual of discount less \$amortization of premium and less \$			interest	on purchases.
(d) Incl	udes \$for company's occupancy of its own buildings; and excludes \$ interes	t on encur	nbrances.		
(e) Incl	udes \$amortization of premium and less \$amortization of premium and less \$		paid for accrued	interest	on purchases.
	udes \$accrual of discount less \$amortization of premium.				
(0)	udes \$investment expenses and \$investment taxes, licenses and fees, exc	luding fed	eral income taxes	, attributa	ble to
	regated and Separate Accounts.				
	udes \$interest on surplus notes and \$interest on capital notes.				
(i) Incl	udes \$depreciation on real estate and \$depreciation on other invested asse	ts.			
(1) 11101	uepreciation on real estate and ψ uepreciation on other invested asse	io.			

EXHIBIT OF CAPITAL GAINS (LOSSES)

		O . O /	, O,	_ (•	
		1	2	3	4	5
		Realized Gain (Loss) On Sales or Maturity	Other Realized Adjustments	Total Realized Capital Gain (Loss) (Columns 1 + 2)	Change in Unrealized Capital Gain (Loss)	Change in Unrealized Foreign Exchange Capital Gain (Loss)
1.	U.S. Government bonds	906,785		906,785		
1.1	Bonds exempt from U.S. tax					
1.2	Other bonds (unaffiliated)	(88,161)		(88, 161)		
1.3	Bonds of affiliates					
2.1	Preferred stocks (unaffiliated)					
2.11	Preferred stocks of affiliates					
2.2	Common stocks (unaffiliated)					
2.21	Common stocks of affiliates					
3.	Mortgage loans					
4.	Real estate					
5.	Contract loans					
6.	Cash, cash equivalents and short-term investments.					
7.	Derivative instruments					
8.	Other invested assets					
9.	Aggregate write-ins for capital gains (losses)					
10.	Total capital gains (losses)	818,624		818,624		
DETAI	LS OF WRITE-INS					
0901.						
0902.						
0903.						
0998.	Summary of remaining write-ins for Line 9 from overflow page					
0999.	Totals (Lines 0901 through 0903 plus 0998) (Line 9 above)					

-

ANNUAL STATEMENT FOR THE YEAR 2020 OF THE MNL Reinsurance Company

EXHIBIT 1 - PART 1 - PREMIUMS AND ANNUITY CONSIDERATIONS FOR LIFE AND ACCIDENT AND HEALTH CONTRACTS

LAIIIDII	I - FAIXI I	- PREMIUM	O AND AN	TOTT CON	SIDLIVATIO		I L AND AC	CIDENT A	1D IILALIII	CONTINA	J13	
	1	2	Ord	linary	5		roup	T	Accident and Health		14	12
	1	2	3	4	٥	6	T 7	8	9	10	11 Aggregate of	Fraternal
					Credit Life (Group				Credit (Group and		All Other	(Fraternal Benefit
FIDOT VEAD (41 41 4 1 1 1)	Total	Industrial Life	Life Insurance	Individual Annuities	and Individual)	Life Insurance	Annuities	Group	Individual)	Other	Lines of Business	Societies Only)
FIRST YEAR (other than single) 1. Uncollected												
Deferred and accrued												
Deferred , accrued and uncollected:												
3.1 Direct												
3.2 Reinsurance assumed												
3.3 Reinsurance ceded												
3.4 Net (Line 1 + Line 2)												.
4. Advance												
Line 3.4 - Line 4 Collected during year:				·								+
6.1 Direct												
6.2 Reinsurance assumed												
6.3 Reinsurance ceded												
6.4 Net												
Prior year (uncollected + deferred and accrued -												
advance)												
First year premiums and considerations: Direct												
9.1 Direct 9.2 Reinsurance assumed				·								+
9.2 Reinsurance assumed								-				
9.4 Net (Line 7 - Line 8)				·				-	·			
SINGLE								-	1			İ
Single premiums and considerations:												
10.1 Direct												
10.2 Reinsurance assumed												
10.3 Reinsurance ceded		T		<u> </u>								
10.4 Net												
RENEWAL		İ										
11. Uncollected				<u> </u>	<u> </u>	<u> </u>				ļ		
12. Deferred and accrued												
Deferred, accrued and uncollected:												
13.1 Direct												
13.2 Reinsurance assumed												
13.3 Reinsurance ceded												
13.4 Net (Line 11 + Line 12)												
14. Advance				-				-				
16. Collected during year:			İ		İ	İ	·	†	1	t	1	1
16.1 Direct												
16.2 Reinsurance assumed	131.752.857	,	131.752.857		İ	İ	<u> </u>	 	1	İ	1	1
16.3 Reinsurance ceded												
16.4 Net	131,752,857	,	131,752,857									
17. Line 15 + Line 16.4	131,752,857	'	131,752,857		<u> </u>	<u> </u>						
18. Prior year (uncollected + deferred and accrued -												
advance)												
Renewal premiums and considerations:												
19.1 Direct					ļ	ļ				ļ		ļ
19.2 Reinsurance assumed	131,752,857	·	131,752,857	ļ	ļ	ļ	+	·	·	ļ		+
19.3 Reinsurance ceded	131.752.857	;-	131 .752 .857	-		····			-	 		
19.4 Net (Line 17 - Line 18)	131,732,837		131,732,837				+	+		-	+	+
20. Total premiums and annuity considerations:												
20. Total premiums and annuity considerations:												
20.2 Reinsurance assumed	131,752,857	,	131,752,857	T	İ	İ	<u> </u>	<u> </u>	1	İ	1	†
20.3 Reinsurance ceded					İ							1
20.4 Net (Lines 9.4 + 10.4 + 19.4)	131,752,857	·	131,752,857									

=

EXHIBIT 1 – PART 2 – POLICYHOLDERS' DIVIDENDS, REFUNDS TO MEMBERS AND COUPONS APPLIED, REINSURANCE COMMISSIONS AND EXPENSE ALLOWANCES AND COMMISSIONS INCURRED (Direct Business Only)

						Insu	rance					
	1	2	Ordi	nary	5	Gr	oup		Accident and Health		11	12
	Industrial Life	3 Life Insurance	4 Individual Annuities	Credit Life (Group and Individual)	6 Life Insurance	7 Annuities	8 Group	9 Credit (Group and Individual)	10 Other	Aggregate of All Other Lines of Business	Fraternal (Fraternal Benefi Societies Only)	
POLICYHOLDERS'S DIVIDENDS, REFUNDS TO MEMBERS AND COUPONS APPLIED (included in Part 1)												
21. To pay renewal premiums												
REINSURANCE COMMISSIONS AND EXPENSE ALLOWANCES INCURRED												
First year (other than single): 23.1 Reinsurance ceded												
23.2 Reinsurance assumed												
23.3 Net ceded less assumed			-				-	-				+
Single: 24.1 Reinsurance ceded												
24.2 Reinsurance assumed												
24.3 Net ceded less assumed												
25. Renewal:												
25.1 Reinsurance ceded												
25.2 Reinsurance assumed	15,026,896		15,026,896									
25.3 Net ceded less assumed	(15,026,896)		(15,026,896)									
26. Totals: 26.1 Reinsurance ceded (Page 6, Line 6)												
26.2 Reinsurance assumed (Page 6, Line 22)	15,026,896		15,026,896									
26.3 Net ceded less assumed	(15,026,896)		(15,026,896)									
COMMISSIONS INCURRED (direct business only)			(• • • • • • • • • • • • • • • • • • •									
27. First year (other than single)												
28. Single												
29. Renewal												
30. Deposit-type contract funds												
31. Totals (to agree with Page 6, Line 21)												

EXHIBIT 2 - GENERAL EXPENSES

	<u> </u>	, ,	Insurance Accident and Health 4			5	6	/
		1			⊣ ⁴	l		
		Life	2 Cost Containment	3 All Other	All Other Lines of Business	Investment	Fraternal	Total
1. Rent								
2. Salaries and w	ages							
3.11 Contributions f	or benefit plans for employees							
	or benefit plans for agents							
	mployees under non-funded benefit plans							
	gents under non-funded benefit plans							
	e welfare				1 1			
	e wellare							
	expenses							
	nation fees							
4.3 Inspection rep	ort fees	05.000						
4.4 Fees of public	accountants and consulting actuaries	25,000						25,0
	estigation and settlement of policy claims							
5.1 Traveling expe	nses							
5.2 Advertising								
5.3 Postage, expre	ess, telegraph and telephone							
5.4 Printing and st	ationery	1,065						1,0
5.5 Cost or depred	iation of furniture and equipment							
	oment							
	iation of EDP equipment and software							
	iodicals							
	sociation fees							
	ept on real estate							
	losses							
	bank service charges							3,2
6.6 Sundry genera	l expenses							
6.7 Group service	and administration fees	100,000						100,0
6.8 Reimbursemer	nts by uninsured plans							
7.1 Agency expens	se allowance							
7.2 Agents' balanc	es charged off (less							
\$	recovered)							
7.3 Agency confer	ences other than local meetings							
	tion (Fraternal Benefit Societies Only)							
	preme lodge meetings(Fraternal Benefit							
Conjetion O	nly)	vvv	vvv	vvv	XXX	vvv		
	penses							
						109,821		
9.2 Investment exp	penses not included elsewhere					109,021		109,8
9.3 Aggregate writ	e-ins for expenses	3,536,776				100.001		3,536,7
General expen	ses incurred	3,666,108					b)	
General expen	ses unpaid December 31, prior year	898 , 155						898 , 1
	ses unpaid December 31, current year					41,340		971,4
Amounts recei	vable relating to uninsured plans, prior year							
14. Amounts recei	vable relating to uninsured plans, current							
year								
General expen	ses paid during year (Lines 10+11-12-13+14)	3,634,165				68,481		3,702,6
TAILS OF WRITE-INS								
			I			l		
.301. LLC note guaran	tee fee	3,532,860						3,532,8
.302. Software		3,916						3,
.303								
	maining write-ins for Line 9.3 from overflow							
	maining write-ins for Line 9.5 from overnow							
399 Totals (Lines 0	9.301 through 09.303 + 09.398) (Line 9.3 above)	3,536,776						3.536.7
Includes managemen		ffiliaton cod f		to non -f	fliatos			3,330,1
	of this amount in the following categories (Frater	nniates and \$	tion Only)	to non-ar	ıııat e s.			
SHOW THE UISTIBUTION (or this amount in the following categories (Frater						al \$	

EXHIBIT 3 - TAXES, LICENSES AND FEES (EXCLUDING FEDERAL INCOMETAXES)

			0_001110			-
		Insurance		4	5	6
	1	2	3			
			All Other Lines of			
	Life	Accident and Health	Business	Investment	Fraternal	Total
Real estate taxes						
State insurance department licenses and fees	100					100
State taxes on premiums						
4. Other state taxes, incl. \$						
for employee benefits						
U.S. Social Security taxes						
All other taxes						
Taxes, licenses and fees incurred	100					100
8. Taxes, licenses and fees unpaid December 31, prior year						
9. Taxes, licenses and fees unpaid December 31, current year						
10. Taxes, licenses and fees paid during year (Lines 7 + 8 - 9)	100					100

EXHIBIT 4 - DIVIDENDS OR REFUNDS

		1	2
		Life	Accident and Health
1.	Applied to pay renewal premiums		
2.	Applied to shorten the endowment or premium-paying period		
3.	Applied to provide paid-up additions		
4.	Applied to provide paid-up annuities		
5.	Total Lines 1 through 4		
6.	Paid-in cash		
7.	Left on deposit Aggregate write-ins for dividend or refund options Total Lines 5 through 8 Amount due and unpaid Provision for dividends or refunds payable in the following calendar year Terminal dividends		ļ
8.	Aggregate write-ins for dividend or refund options		
9.	Total Lines 5 through 8		
10.	Amount due and unpaid		
11.	Provision for dividends or refunds payable in the following calendar year		
12.	Terminal dividends		
13.	Provision for deferred dividend contracts		
14.	Amount provisionally held for deferred dividend contracts not included in Line 13		
15.	Total Lines 10 through 14		
16.	Total from prior year		
17.	Total dividends or refunds (Lines 9 + 15 - 16)		
DETAIL	S OF WRITE-INS		
0801.			
0802.			
0803.			
0898.	Summary of remaining write-ins for Line 8 from overflow page		i e
0899.	Totals (Line 0801 through 0803 + 0898) (Line 8 above)		

EXHIBIT 5 - AGGREGATE RESERVE FOR LIFE CONTRACTS

EARIBIT 5 - AUGRE			<u> </u>		
1	2	3	4	5	6
				Credit	
Valuation Standard	Total (a)	Industrial	Ordinary	(Group and Individual)	Group
LIFE INSURANCE 100001. 80 CSO 4.0% CRVM 2006-2008	02 224 020		02 224 020		
100001. 80 CSO 4.0% CRVM 2000-2008	93,231,039 45,713,674				
1100003 2001 CSO 4 0% CRVM 2007-2012	730 538 428		730,538,428		
0100004. 2001 CSO 3.5% CRVM 2013-2014	730.761.851		730,761,851		
0100005. ADDITIONAL RESERVE FOR AG38.	481,545,031		481,545,031		
	2,081,790,024		2,081,790,024		
0199998 Reinsurance ceded					
0199999 Totals (Net)	2,081,790,024		2,081,790,024		
ANNUITIES (excluding supplementary contracts with life					
contingencies):					
0299997 Totals (Gross)		XXX	ļ	XXX	
0299998 Reinsurance ceded		XXX		XXX	
0299999 Totals (Net)		XXX		XXX	
SUPPLEMENTARY CONTRACTS WITH LIFE					
CONTINGENCIES:					
0399997 Totals (Gross)					
0399998 Reinsurance ceded					
0399999 Totals (Net)					
ACCIDENTAL DEATH BENEFITS:					
0499997 Totals (Gross)			<u> </u>		
0499999 Totals (Net)					
DISABILITY-ACTIVE LIVES: 0599997 Totals (Gross)					
					
0599998 Reinsurance ceded 0599999 Totals (Net)					
DISABILITY-DISABLED LIVES:	+				
0699997 Totals (Gross)					
0699998 Reinsurance ceded					
0699999 Totals (Net)	+		 		
MISCELLANEOUS RESERVES	-				
0700001. DEFICIENCY	244,936,498		244,936,498		
	,,,,,,				
			ļ		
			 	·	
			I		
			ļ		
			ļ	 	
			 		
			t	†	
			ļ		
			 		
			†		
			ļ		
			ļ	ļ	
0700007 T + 1 + (0 -)	044 000 400		044.000.000		
0799997 Totals (Gross)	244,936,498		244,936,498	 	
0799998 Reinsurance ceded	044 000 400		044 000 :==		
0799999 Totals (Net)	244,936,498		244,936,498		
9999999 Totals (Net) - Page 3, Line 1	2,326,726,522		2,326,726,522		

(a) included in the above table are amounts of (deposit-type contracts that originally co	ontained a mortality risk.			
Amounts of deposit-type contracts in Column 2	that no longer contain a mortality risk	are Life Insurance \$; Annuities \$		
Supplemental Contracts with	; Accidental Death	; Disability – Active	; Disability – Disabled	; Miscellaneous	
Life Contingencies \$	Benefits \$	Lives \$	Lives \$	Reserves \$	



EXHIBIT 5 - INTERROGATORIES

Has the reporting entity ever issued both participating and non-participating contracts?	Yes []	No	[X
f not, state which kind is issued:				
Does the reporting entity at present issue both participating and non-participating contracts?	Yes [1	No	[]
f not, state which kind is issued:				
Does the reporting entity at present issue or have in force contracts that contain non-guaranteed elements?	Yes []	No	[]
f so, attach a statement that contains the determination procedures, answers to the interrogatories and an actuarial opinion as described in the instructions.				
Has the reporting entity any assessment or stipulated premium contracts in force?	Yes []	No]
f so, state:				
Amount of insurance:\$				
Amount of reserve:\$				
Basis of reserve:				
Basis of regular assessments:				
Basis of special assessments:				
Assessments collected during the year:\$.				
f the contract loan interest rate guaranteed in any one or more of its currently issued contracts is less than 5%, not in advance, state the contract loan rate guarantees on any such contracts:				
Does the reporting entity hold reserves for any annuity contracts that are less than the reserves that would be held on a standard basis?	Yes []	No	[
f so, state the amount of reserve on such contracts on the basis actually held:\$				
That would have been held (on an exact or approximate basis) using the actual ages of the annuitants; the interest rate(s) used in 6.1; and the same mortality basis used by the reporting entity for the valuation of comparable annuity benefits susued to standard lives. If the reporting entity has no comparable annuity benefits for standard lives to be valued, the mortality basis shall be the table most recently approved by the state of domicile for valuing individual annuity benefits:\$.				
Attach statement of methods employed in their valuation.				
Does the reporting entity have any Synthetic GIC contracts or agreements in effect as of December 31 of the current year?	Yes [1	No	[
f yes, state the total dollar amount of assets covered by these contracts or agreements:\$.				
Specify the basis (fair value, amortized cost, etc.) for determining the amount				
State the amount of reserves established for this business:				
dentify where the reserves are reported in the blank				
Does the reporting entity have any Contingent Deferred Annuity contracts or agreements in effect as of December 31 of the current year?	Yes []	No]
f yes, state the total dollar amount of account value covered by these contracts or agreements:\$				
State the amount of reserves established for this business:				
dentify where the reserves are reported in the blank:				
Does the reporting entity have any Guaranteed Lifetime Income Benefit contracts, agreements or riders in effect as of December 31 of the current year?	Yes [1	No	ſ
f yes, state the total dollar amount of any account value associated with these contracts, agreements or riders:\$.				
State the amount of reserves established for this business:				
V				

EXHIBIT 5A - CHANGES IN BASES OF VALUATION DURING THE YEAR

1	Valuatio	Valuation Basis					
	2	3	Increase in Actuaria				
			Reserve Due to				
Description of Valuation Class	Changed From	Changed To	Change				
LIFE CONTRACTS (Including supplementary contracts set upon a basis other than that used to determine benefits) (Exhibit 5)							
0199999 Subtotal (Page 7, Line 6)	XXX	XXX					
ACCIDENT AND HEALTH CONTRACTS (Exhibit 6)							
0299999 Subtotal	XXX	XXX					
DEPOSIT-TYPE CONTRACTS (Exhibit 7)							
0399999 Subtotal	XXX	XXX					

Exhibit 6 - Agg. Res. for A&H Contracts NONE

Exhibit 7 - Deposit Type Contracts

NONE

Exhibit 8 - Part 1

EXHIBIT 8 - CLAIMS FOR LIFE AND ACCIDENT AND HEALTH CONTRACTS

PART 2 - Incurred During the Year											
	1	2		Ordinary		6	Gro	oup		Accident and Health	
			3	4	5] i	7	8	9	10	11
	Total	Industrial Life (a)	Life Insurance (b)	Individual Annuities	Supplementary Contracts	Credit Life (Group and Individual)	Life Insurance (c)	Annuities	Group	Credit (Group and Individual)	Other
Settlements during the year:											
1.1 Direct											
1.2 Reinsurance assumed	9,090,316		9,090,316								
1.3 Reinsurance ceded											
1.4 Net	(d)9,090,316		9,090,316								
Liability December 31, current year from Part 1: 2.1 Direct											
2.2 Reinsurance assumed											
2.3 Reinsurance ceded											
2.4 Net											
Amounts recoverable from reinsurers December 31, current year											
Liability December 31, prior year: 4.1 Direct											
4.2 Reinsurance assumed											
4.3 Reinsurance ceded											
4.4 Net											
Amounts recoverable from reinsurers December 31, prior year											
6. Incurred benefits:											
6.1 Direct											
6.2 Reinsurance assumed	9,090,316		9,090,316								
6.3 Reinsurance ceded											
6.4 Net	9,090,316		9,090,316								

(a) Including matured endowments (but not guaranteed annual pure endowments) an	nounting to \$	in Line 1.1, \$	in Line 1.4.
	\$	in Line 6.1 and \$	in Line 6.4.
(b) Including matured endowments (but not guaranteed annual pure endowments) an	nounting to \$	in Line 1.1, \$	in Line 1.4.
	\$	in Line 6.1 and \$	in Line 6.4.
(c) Including matured endowments (but not guaranteed annual pure endowments) an	nounting to \$	in Line 1.1, \$	in Line 1.4.
	\$	in Line 6.1 and \$	in Line 6.4.

(d) Includes \$ _____premiums waived under total and permanent disability benefits.

EXHIBIT OF NONADMITTED ASSETS

EARIBIT OF NONADIVITTED ASSETS					
		Current Year Total Nonadmitted Assets	2 Prior Year Total Nonadmitted Assets	Change in Total Nonadmitted Assets (Col. 2 - Col. 1)	
1	Bonds (Schedule D)	Nonadilitied / 133013	140Hadifilted 7155ct5	(001. 2 = 001. 1)	
	Stocks (Schedule D):				
	2.1 Preferred stocks				
	2.2 Common stocks				
3	Mortgage loans on real estate (Schedule B):				
0.	3.1 First liens				
	3.2 Other than first liens				
4	Real estate (Schedule A):				
٦.	4.1 Properties occupied by the company				
	4.2 Properties held for the production of income				
5	4.3 Properties held for sale				
3.	Cash (Schedule E-Part 1), cash equivalents (Schedule E-Part 2) and				
	short-term investments (Schedule DA)				
1	Contract loans				
i	Derivatives (Schedule DB).				
	Other invested assets (Schedule BA)				
İ	Receivables for securities				
	Securities lending reinvested collateral assets (Schedule DL)				
	Aggregate write-ins for invested assets		i	i	
l	Subtotals, cash and invested assets (Lines 1 to 11)				
	Title plants (for Title insurers only)				
14.	Investment income due and accrued		1	1	
15.	Premiums and considerations:				
	15.1 Uncollected premiums and agents' balances in the course of collection.				
	Deferred premiums, agents' balances and installments cooker but eren d and not yet due	NE			
	15.3 Accrued retrospective premiums and contracts subject to red erm ation	I V L			
16.	Reinsurance:				
	16.1 Amounts recoverable from reinsurers				
	16.2 Funds held by or deposited with reinsured companies				
	16.3 Other amounts receivable under reinsurance contracts				
İ	Amounts receivable relating to uninsured plans				
İ	Current federal and foreign income tax recoverable and interest thereon		1	1	
1	Net deferred tax asset				
19.	Guaranty funds receivable or on deposit				
20.	Electronic data processing equipment and software				
21.	Furniture and equipment, including health care delivery assets				
22.	Net adjustment in assets and liabilities due to foreign exchange rates				
23.	Receivables from parent, subsidiaries and affiliates				
24.	Health care and other amounts receivable				
25.	Aggregate write-ins for other-than-invested assets				
26.	Total assets excluding Separate Accounts, Segregated Accounts and Protected Cell Accounts (Lines 12 to 25)				
27.	From Separate Accounts, Segregated Accounts and Protected Cell Accounts				
	Total (Lines 26 and 27)				
	LS OF WRITE-INS				
1101.					
i					
1					
	Summary of remaining write-ins for Line 11 from overflow page				
	Totals (Lines 1101 through 1103 plus 1198) (Line 11 above)				
	Totals (Ellies The Tillough Thou plus Thou) (Ellie Thubove)				
i		i	i		
	Summary of remaining write-ins for Line 25 from overflow page				
		•	+	<u>+</u>	
2000.	Totals (Lines 2501 through 2503 plus 2598) (Line 25 above)	l	I		

1. Summary of Significant Accounting Policies and Going Concern

A. Accounting Practices

Under the certificate of authority granted as a limited purpose subsidiary company by the State of Iowa, the Company prepares its statutory basis financial statements in accordance with accounting practices prescribed or permitted by the Iowa Insurance Division. Prescribed statutory accounting practices include state laws, regulations and general administrative rules. Permitted practices encompass all accounting practices not so prescribed. The Company utilized a prescribed practice that allows a limited purpose subsidiary company domiciled in Iowa to carry a LLC note guarantee as an admitted asset.

	SSAP#	F/S <u>Page</u>	F/S <u>Line#</u>	<u>2020</u>	<u>2019</u>
NET INCOME (1) Company state basis (Page 4, Line 35, Columns 1 & 2)	XXX		XXX	\$(59,973,332)	\$85,496,871
(2) NAIC SAP	XXX	XXX	XXX	\$ (59,973,332)	\$ <u>85,496,871</u>
SURPLUS (3) Company state basis (Page 3, Line 38, Columns 1 & 2)		×	XXX	\$53,805,952	\$62,513,755
(4) State Prescribed Practices that are an increase/(decrease NAIC SAP: LLC note guarantee	00	3	34	\$1,025,964,106	\$989,452,736
(5) NAIC SAP (3-4=5)	XXX	XXX	XXX	\$ (972,878,154)	\$ (926,938,981)

- B. The preparation of financial statements in conformity with Statutory Accounting Principles requires management to make estimates and assumptions that affect the reported amounts of assets and liabilities. It also requires disclosures of contingent assets and liabilities at the date of the financial statements and the reported amounts of revenue and expenses during the period. Actual results could differ from those estimates.
- C. Life premiums are recognized as income over the premium-paying period of the related policies. Annuity considerations are recognized as revenue when received. Expenses incurred in connection with acquiring new insurance business, including acquisition cost such as sales commissions, are charged to operations as incurred.

In addition, the Company uses the following accounting policies:

- Short-term investments are stated at amortized cost.
- Bonds not backed by other loans are stated at amortized cost using the interest method.
- 3. The Company has no common stocks.
- 4. Preferred stocks are stated at cost in accordance with the guidance provided in SSAP No. 32, Preferred Stock.
- The Company has no mortgage loans.
- 6. Loan-backed bonds, CMO's and other structured securities are stated at amortized cost using the interest method including anticipated prepayments.
- 7. The Company has no investments in subsidiary, controlled, or affiliated companies.
- 8. The Company has no ownership interest in joint ventures, partnerships, or limited liability companies.
- 9. The Company has no derivative instruments.
- 10. The Company has no premium deficiency calculation for Individual and Group Accident and Health Contracts.
- 1. Unpaid losses and loss adjustment expenses include an amount determined from individual case estimates and loss reports and an amount, based on past experience, for losses incurred but not reported. Such liabilities are necessarily based on assumptions and estimated and while management believes the amount Is adequate, the ultimate liability may be in excess of or less than the amount provided. The methods for making such estimates and for establishing the resulting liabilities are continually reviewed and any adjustments are reflected in the period determined.
- The Company has not modified its capitalization policy from the prior period.
- 13. The Company does not have any pharmaceutical rebate receivables.

D. Going Concern

After evaluating the Company's ability to continue as a going concern, management was not aware of any conditions or events which raised substantial doubts concerning the Company's ability to continue as a going concern as of the filing of this statement.

2. Accounting Changes and Corrections of Errors.

The Company has no changes in accounting principles or corrections of errors during 2020.

3. Business Combinations and Goodwill

A. Statutory Purchase Method

The Company was not subject to any business combinations in 2020.

B. Statutory Merger

The Company does not carry any goodwill resulting from a statutory merger.

C. Assumption Reinsurance

The Company does not have goodwill resulting from assumption reinsurance.

D. Impairment Loss

The Company did not recognize an impairment loss on the transactions described above.

4. Discontinued Operations

The Company does not have any amounts related to Discontinued Operations.

5. Investments

A. Mortgage Loans, including Mezzanine Real Estate Loans

Not applicable to the Company.

B. Debt Restructuring

Not applicable to the Company.

C. Reverse Mortgages

Not applicable to the Company.

- D. Loan-backed Securities
 - 1. The Company obtains its prepayment assumptions on loan-backed securities from market observable sources and internal prepayment models.
 - 2. The Company has no loan-backed securities with a recognized other than temporary impairment to be disclosed in aggregate as of December 31, 2020.
 - 3. The Company has loan-backed securities with a recognized other than temporary impairment as of December 31, 2020.
 - 4. The following summarizes the aggregate unrealized losses and fair values of loan-backed securities with unrealized losses segregated by those loan-backed securities that have been at an unrealized loss position for less than twelve months and those in an unrealized loss position for greater than twelve months.
 - a. The aggregate amount of unrealized losses:

Less than 12 Months \$29,754
 12 Months or Longer \$7,408

b. The aggregate related fair value of securities with unrealized losses:

Less than 12 Months \$1,516,197
 12 Months or Longer \$517,758

- 5. Loan-backed securities primarily consist of residential mortgage-backed securities ("CMBS") and commercial mortgage-backed securities ("CMBS"). The unrealized losses on RMBS are concentrated in the non-agency sector and are primarily due to concerns regarding mortgage defaults on Alt-A and other risky mortgages. These concerns result in some illiquidity in the market and spread widening on those securities that are being traded. The unrealized losses on CMBS are primarily attributable to illiquidity in that sector and concerns regarding the potential for future commercial mortgage defaults. The Company continues to review payment performance, delinquency rates, and credit enhancements within the security structures and monitored the credit ratings of all its CMBS holdings. The Company performs various stress tests on the cash flow projections for its RMBS and CMBS securities and in situations where it is determined the projected cash flows cannot support the contractual amounts due the Company, an other-than-temporary impairment is recognized. In situations where the projected cash flows indicate the Company will receive the amounts it is contractually due and the Company has the intent and ability to hold the securities until recovery of its amortized cost, an other-than-temporary impairment is not recognized.
- E. Dollar Repurchase Agreements and/or Securities Lending Transactions

Not applicable to the Company.

F. Repurchase Agreements Transactions Accounted for as Secured Borrowing

Not applicable to the Company.

G. Reverse Repurchase Agreements Transactions Accounted for as Secured Borrowing

Not applicable to the Company.

H. Repurchase Agreements Transactions Accounted for as a Sale

Not applicable to the Company.

I. Reverse Repurchase Agreements Transactions Accounted for as a Sale

Not applicable to the Company.

J. Real Estate

Not applicable to the Company.

K. Low-Income Housing Tax Credits (LIHTC)

Not applicable to the Company.

L. Restricted Assets

Not applicable to the Company.

M. Working Capital Finance Investments

Not applicable to the Company.

N. Offsetting and Netting of Assets or Liabilities.

Not applicable to the Company.

O. 5Gl Securities

Not applicable to the Company.

P. Short Sales

Not applicable to the Company.

Prepayment Penalty and Acceleration Fees

General Account

(1) Number of CUSIPs

(2) Aggregate Amount of Investment Income

19,487

Joint Ventures, Partnerships and Limited Liability Companies

- The Company has no investments in Joint Ventures, Partnerships, or Limited Liability Companies that exceed 10% of its admitted assets.
- The Company did not recognize any impairment write down for its investments in Joint Ventures, Partnerships and Limited Liability Companies during the statement periods.

Investment Income

There was no due and accrued income excluded from investment income for 2020.

Derivative Instruments

1.

The Company has no derivative instruments.

9. Income Taxes

A Theo

Deferred Tax Assets Non-admitted Subtotal Net Admitted Deferred Tax Asset

Net Admitted Deferred Tax Asset/(Net Deferred Tax Liability)

(1c-1d) Deferred Tax Liabilities

(1e - 1f)

(f) (g)

compon	ents of the net deferred tax asset(liability) at December 31 are as follows:			
			12/31/2020	
		(1)	(2)	(3)
		Ordinary	Capital	(Col 1+2) Total
(a) (b) (c)	Gross Deferred Tax Assets Statutory Valuation Allowance Adjustments Adjusted Gross Deferred Tax Assets	\$	\$ \$	\$
(d) (e)	(1a - 1b) Deferred Tax Assets Non-admitted Subtotal Net Admitted Deferred Tax Asset		\$ \$	
()	(1c-1d)		\$	
(f)	Deferred Tax Liabilities	\$ 14,481,133	\$	\$14,481,133
(g)	Net Admitted Deferred Tax Asset/(Net Deferred Tax Liability) (1e - 1f)	\$	\$	\$
		(4)	(5)	(6)
		Ordinan (Conital	(Col 4+5) Total
	0.00	Ordinary	Capital	
(a) (b) (c)	Gross Deferred Tax Assets Statutory Valuation Allowance Adjustments Adjusted Gross Deferred Tax Assets		\$ \$	
()	(1a - 1b)	. , ,	\$	
(d) (e)	Deferred Tax Assets Non-admitted Subtotal Net Admitted Deferred Tax Asset	,	\$	•
(f) (g)	(1c-1d) Deferred Tax Liabilities Not Admitted Deferred Tax Asset/(Not Deferred Tax Liability)	\$17,351,766 \$17,351,766	\$ \$	\$ 17,351,766 \$ 17,351,766
(9)	Net Admitted Deferred Tax Asset/(Net Deferred Tax Liability) (1e - 1f)	\$	\$	\$
			Change	
		(7)	(8)	(9)
		(Col 1-4) Ordinary	(Col 2-5) Capital	(Col 7+8) Total
(a) (b)	Gross Deferred Tax Assets Statutory Valuation Allowance Adjustments Adjustment		\$ \$	
(c) (d)	Adjusted Gross Deferred Tax Assets (1a - 1b) Deferred Tax Assets Non-admitted		\$ \$	

.....(2,870,633) \$.....(2,870,633) \$.....

.....\$.....

....(2,870,633)(2,870,633)

.....\$....

			r		
2.			(4)	12/31/2020	(0)
			(1)	(2)	(3)
					(Col 1+2)
			Ordinary	Capital	Total
	Adm	ission Calculation Components SSAP No. 101			
	(a)	Federal Income Taxes Paid In Prior Years Recoverable Through Loss			
		Carry backs.	\$	\$	\$
	(b)	Adjusted Gross Deferred Tax Assets Expected To Be Realized (Excluding The Amount Of Deferred Tax Assets From 2(a) above) After			
		Application of the Threshold Limitation. (The Lesser of 2(b)1 and 2(b)2			
		Below)	\$	\$	\$
		Adjusted Gross Deferred Tax Assets Expected to be Realized Full Aution the Polymer Cleant Pote Output Defermed Tax Assets Expected to be Realized	Φ	\$	\$
		Following the Balance Sheet Date. 2. Adjusted Gross Deferred Tax Assets Allowed per Limitation	\$	\$	\$
		Threshold.	<u>xxx</u>	<u>xxx</u>	\$7,962,893
	(c)	Adjusted Gross Deferred Tax Assets (Excluding The Amount Of			
		Deferred Tax Assets From 2(a) and 2(b) above) Offset by Gross Deferred Tax Liabilities.	\$ 14 481 133	\$	\$14,481,133
	(d)	Deferred Tax Assets Admitted as the result of application of SSAP No.	ψ : ., .ο., .οο	Ψ	ψ
		101.	A 404 400	Φ.	Φ 44.404.400
		Total $(2(a) + 2(b) + 2(c))$	\$14,481,133	\$	\$ 14,481,133
			(1)	12/31/2019	(2)
			(4)	(5)	(6)
					(Col 4+5)
			Ordinary	Capital	` Total ´
	(0)	Ecdoral Incomo Tayon Poid In Prior Voorn Poon wrable Through Loop			
	(a)	Federal Income Taxes Paid In Prior Years Recoverable Through Loss Carry backs.	\$	\$	\$
	(b)	Adjusted Gross Deferred Tax Assets Expected To Be Realized	•	,	,
		(Excluding The Amount Of Deferred Tax Assets From 2(a) above) After Application of the Threshold Limitation. (The Lesser of 2(b)1 and 2(b)2			
		Application of the Threshold Limitation. (The Lesser of 2(b)) and 2(b)2 Below)	\$	\$	\$
		Adjusted Gross Deferred Tax Assets Expected to be Realized	•	,	,
		Following the Balance Sheet Date.	\$	\$	\$
		Adjusted Gross Deferred Tax Assets Allowed per Limitation Threshold.	XXX	XXX	\$9,377,063
	(c)	Adjusted Gross Deferred Tax Assets (Excluding The Amount Of	<u> </u>	700 .	ψ
		Deferred Tax Assets From 2(a) and 2(b) above) Offset by Gross	Φ 47.054.700	Φ.	Φ 47.054.700
	(d)	Deferred Tax Liabilities. Deferred Tax Assets Admitted as the result of application of SSAP No.	\$17,351,766	\$	\$ 17,351,766
	(u)	101.			
		Total $(2(a) + 2(b) + 2(c))$	\$ 17,351,766	\$	\$17,351,766
				Change	
			(7)	(8)	(9)
			(Col 1-4)	(Col 2-5)	(Col 7+8)
			Ordinary	Capital	Total
	(-\ <u>\</u>	Fordered Incomes Tourse Delittle Dilate Version D			
	(a)	Federal Income Taxes Paid In Prior Years Recoverable Through Loss Carry backs.	\$	\$	\$
	(b)	Adjusted Gross Deferred Tax Assets Expected To Be Realized	ψ	ψ	Ψ
		(Excluding The Amount Of Deferred Tax Assets From 2(a) above) After			
		Application of the Threshold Limitation. (The Lesser of 2(b)1 and 2(b)2 Below)	\$	\$	\$
		Adjusted Gross Deferred Tax Assets Expected to be Realized	ψ	ψ	ψ
		Following the Balance Sheet Date.	\$	\$	\$
		Adjusted Gross Deferred Tax Assets Allowed per Limitation Threshold.	<u>xxx</u>	<u>xxx</u>	\$(1,414,170)
	(c)	Adjusted Gross Deferred Tax Assets (Excluding The Amount Of	<u>////</u>	<u>7001</u>	ψ(1,+1+,170)
	` '	Deferred Tax Assets From 2(a) and 2(b) above) Offset by Gross			
	(4)	Deferred Tax Liabilities. Deferred Tax Assets Admitted as the result of application of SSAP No.	\$(2,870,633)	\$	\$(2,870,633)
	(d)	Deterred Tax Assets Admitted as the result of application of SSAP No. 101.			
		Total $(2(a) + 2(b) + 2(c))$	\$(2,870,633)	\$	\$(2,870,633)
3.			2020	2019]
	(2)	Potio Porcontoro I lood To Potorovino Posos and Posicial And Three death	0470/	F400/	
	(a)	Ratio Percentage Used To Determine Recovery Period And Threshold Limitation Amount.	317%	513%	
	(b)	Amount Of Adjusted Capital And Surplus Used To Determine Recovery	\$53,085,952	\$62,513,755	
		Period And Threshold Limitation In 2(b) 2 Above.			

	4.				12/31/202	20
	т.			(1)	1201/201	(2)
				Ordinary		Capital
	Impa (a)	act of Tax-Planning Strategies Determination Of Adjusted Gross Deferred Tax Assets And Net Admitted I Assets, By Tax Character As A Percentage. 1. Adjusted Gross DTAs Amount From Note 9A1(c) 2. Percentage Of Adjusted Gross DTAs By Tax Character Attributable To Tax Planning Strategies 3. Net Admitted Adjusted Gross DTAs Amount From Note 9A1(e) 4. Percentage Of Net Admitted Adjusted Gross DTAs By Tax Character A Because Of The Impact Of Tax Planning Strategies	The Impact Of	14,4	0.0% 81,133	
					12/31/20	19
				(3)		(4)
				Ordinary		Capital
	(a)	Adjusted Gross DTAs Amount From Note 9A1(c) Percentage Of Adjusted Gross DTAs By Tax Character Attributable To	The Impact Of			
		Tax Planning Strategies 3. Net Admitted Adjusted Gross DTAs Amount From Note 9A1(e) 4. Percentage Of Net Admitted Adjusted Gross DTAs By Tax Character A Because Of The Impact Of Tax Planning Strategies	dmitted			
				(5)	Change	(6)
				(Col 1-3) Ordinary		(Col 2-4) Capital
	(a)	 Adjusted Gross DTAs Amount From Note 9A1(c) Percentage Of Adjusted Gross DTAs By Tax Character Attributable To Tax Planning Strategies Net Admitted Adjusted Gross DTAs Amount From Note 9A1(e) Percentage Of Net Admitted Adjusted Gross DTAs By Tax Character A Because Of The Impact Of Tax Planning Strategies 		(2.87	0.0% 70,633)	
	(b)	Does the Company's tax-planning strategy include the use of reinsurance	?	Yes	No.	X
B.	Regarding o	leferred tax liabilities that are not recognized:				
	Not applicat	ole				
C.	Current inco	ome taxes incurred consist of the following major components:				
			(1)	(2))	(3)
			12/31/202	20 12/31/2	2019	(Col 1-2) Change
	1. Cum	ent Income Tax				
	(a)	Federal	\$(2,04	10,861) \$	537,687	\$(2,578.548)
	(b)	Foreign Subtotal	\$(2.0 ²	\$		\$(2,578,548)
	(d) (e)		\$1	71,911 \$	21,413	\$150,498 \$
	(f) (g)	Other	\$	(2,383) \$	(2)	\$(2,381) \$(2,430,431)

(1)	(2)	(3)
12/31/2020	12/31/2019	(Col 1-2) Change

Deferred Tax Assets:

3.

4.

(a)	Ordinary			
	 (1) Discounting of unpaid losses (2) Unearned premium reserve (3) Policyholder reserves (4) Investments (5) Deferred acquisition costs (6) Policyholder dividends accrual (7) Fixed assets (8) Compensation and benefits accrual (9) Pension accrual (10) Receivables – non-admitted (11) Net operating loss carry-forward (12) Tax credit carry-forward (13) Other (including items <5% of total ordinary tax assets) (99) Subtotal 	\$	\$	\$
(b)	Statutory valuation allowance adjustment Non-admitted		\$ 155,446,444 \$	
(d)	Admitted ordinary deferred tax assets (2a99 - 2b - 2c)	\$14,481,133	\$ 17,351,766	\$(2,870,633)
(e)	Capital:			
	 (1) Investments (2) Net capital loss carry-forward (3) Real estate (4) Other (including items <5% of total capital tax assets) (99) Subtotal 	\$ \$ \$	\$\$\$\$\$\$\$	\$ \$ \$
(f) (g)	Statutory valuation allowance adjustment Non-admitted	*	\$ \$	*
(h)	Admitted capital deferred tax assets (2e99 - 2f - 2g)	\$	\$	\$
(i)	Admitted deferred tax assets (2d + 2h)	\$14,481,133	\$ 17,351,766	\$(2,870,633)
Defe	rred Tax Liabilities:			
(a)	Ordinary			
	 (1) Investments (2) Fixed assets (3) Deferred and uncollected premium (4) Policyholder reserves (5) Other (including items<5% of total ordinary tax liabilities) (99) Subtotal 	\$ \$	\$	\$\$(2,888,628) \$(2,888,628)
(b)	Capital:			

(b)	Capit	tal:			
	(1) (2) (3)	Investments Real estate Other (including items <5% of total capital tax liabilities) (99) Subtotal	\$ \$ \$ \$	\$ \$ \$ \$	\$ \$ \$ \$
(c)	Defe	rred tax liabilities (3a99 + 3b99)	\$14,481,133	\$ 17,351,766	\$(2,870,633)
Net	deferre	d tax assets/liabilities (2i - 3c)	\$	\$	\$

The provision for federal and foreign income taxes incurred is different from that which would be obtained by applying the statutory Federal income tax rate to income before income taxes. The significant items causing this difference are as follows:

	12/31/2020	Effective Tax Rate
Provision computed at statutory rate	(12,851,570)	21.0%
IMR amortization	(28,469)	0.1%
Tax Exempt Income	(54,943)	0.1%
Change in Statutory Valuation Allowance	11,063,649	-18.1%
Total	(1,871,333)	3.1%
Federal and foreign income tax incurred	(1,871,333)	3.1%
Change in net deferred income taxes	-	0.0%
Total statutory income taxes	(1,871,333)	3.1%

E. Operating Loss and Tax Credit Carry-forwards and Protective Tax Deposits

- 1. At December 31, 2020, the Company did not have any unused operating loss or tax credit carry-forwards available to offset against future taxable income.
- 2. The following are income taxes on capital gains incurred in the current and prior years that will be available for recoupment in the event of a future capital loss:

Amount
\$0
\$0
\$0

- 3. The Company did not have any protective tax deposits under Section 6603 of the Internal Revenue Code.
- F. Consolidated Federal Income Tax Return
 - 1. The Company's Federal Income Tax return is consolidated with the following entities for the current year
 - Midland National Life Insurance Company, Solberg Reinsurance Company, Canal Reinsurance Company
 - 2. The method of federal income tax allocation is subject to a written agreement. Allocation is based upon separate return calculations with credit applied for losses as appropriate. The Company has the enforceable right to recoup prior year payments in the event of future losses.
- G. Federal or Foreign Federal Income Tax Loss Contingencies
 - The Company does not have any tax loss contingencies for which it is reasonably possible that the total liability will significantly increase within twelve months of the reporting date.
- H. Repatriation Transition Tax
 - 1. The Company has no outstanding liabilities related to the repatriation transition tax.
- I Alternative Minimum Tax Credit

		Amount
1.	Gross AMT Credit Recognized as:	
	a. Current year recoverable	NONE
	b. Deferred tax asset (DTA)	NONE
2.	Beginning Balance of AMT Credit Carryforward	NONE
3.	Amounts Recovered	NONE
4.	Adjustments	NONE
5.	Ending Balance of AMT Credit Carryforward (5=2-3-4)	NONE
6.	Reduction for Sequestration	NONE
7.	Nonadmitted by Reporting Entity	NONE
8.	Reporting Entity Balance (8=5-6-7)	NONE

10. Information Concerning Parent, Subsidiaries and Affiliates

- A,B,C No transactions were entered into by the Company or any affiliated insurer with any affiliate other than what is reflected on Schedule Y Part 2 of this statement. The transactions exclude any non-insurance transaction that involves less than 1/2 of 1% of the total assets of Midland National Life Insurance Company, which is the largest affiliated insurer, and cost allocation transactions that are based on generally accepted accounting principles.
- D. Amounts due/to from related parties at December 31, 2020 are presented on Page 2, Line 23 and Page 3, Line 24.04 of this statement. The terms of the settlement require that these amounts be settled within 90 days.
- E. The following describes the management or service contracts and all cost sharing arrangements involving the Company or any affiliated insurer with any affiliate during 2020.
 - The Company received management and administrative services from its parent, Midland National Life Insurance Company. Under the terms of
 the agreement, Midland National Life Insurance Company provides the Company with general management and administrative services, which
 include regulatory reporting, compliance services, legal, accounting, financial reporting, tax reporting and other services as may be required.
 - 2. The Company received investment management services from Guggenheim Partners Investment Management, LLC, in return for which the Company paid a fee.
- F. The Company is not a party to any guarantee or undertaking for the benefit of an affiliate, which results in a material contingent exposure of the Company or any affiliated insurer's assets or liabilities.
- G. The Company's outstanding shares are 100% owned by Midland National Life Insurance Company which is in turn 100% owned by Sammons Financial Group, Inc., which is in turn 100% owned by Consolidated Investment Services, Inc. (CISI), which is in turn 100% owned by SEI, which is in turn 100% owned by Sammons Enterprises, Inc. ESOT. More detailed information concerning the domiciliary of the above corporations and other affiliated corporations of the Company are reflected on the organizational chart of Schedule Y – Part 1 of this statement.
- H. The Company does not own shares, either directly or indirectly via a downstream subsidiary, controlled or affiliated company, of an upstream intermediate or ultimate parent.
- I. The Company does not hold a Subsidiary, Controlled or Affiliated Company that exceeds 10% of admitted assets of the insurer.
- J. The Company did not recognize an impairment write-down for investment in Subsidiary, Controlled, or Affiliated Companies in 2020.
- K. The Company has no investment in a foreign subsidiary.
- L. The Company does not hold any investments in a downstream noninsurance holding company.

M,N,O The Company has no SCA investments as of December 31, 2020.

11. Debt

- A. The Company has no debt.
- B. The Company does not hold any agreements with Federal Home Loan Bank (FHLB).

12. Retirement Plans, Deferred Compensation, Post Employment Benefits and Compensated Absences and Other Postretirement Benefit Plans

- A. Not applicable to the Company.
- B. Not applicable to the Company.
- C. Not applicable to the Company.

- D. Not applicable to the Company.
- E. Not applicable to the Company.
- F. Not applicable to the Company.
- G. Not applicable to the Company.
- H. Not applicable to the Company.
- I. Not applicable to the Company.

13. Capital and Surplus and Shareholder's Dividend Restrictions and Quasi-Reorganizations

- A. The Company has 100,000 shares authorized, issued, and outstanding.
- B. The Company has no preferred stock outstanding.
- C. Without prior approval of its domiciliary commissioner, the Company is unable to pay dividends to its shareholders.
- D. The Company has never paid dividends, either ordinary or extraordinary.
- E. Within the limitations of (C) above, there are no restrictions placed on the portion of the Company's profits that may be paid as ordinary dividends to its stockholders.
- F. The unassigned surplus of \$(989,378,153) is unrestricted and held for the benefit or obligation of the Company's stockholder.
- G. The Company has no unpaid advances to surplus.
- H. The Company holds no stock, including stock of affiliated companies, for special purposes such as conversion of preferred stock and employee stock options.
- I. The Company has a special surplus fund of \$1,025,964,106 which is due to a LLC note guarantee.
- J. The unassigned funds (surplus) has not been increased or decreased by unrealized gains or losses since they are zero.
- K. The Company has no surplus debentures outstanding.
- L, M The Company has never been involved in quasi-reorganization.

14. Liabilities, Contingencies and Assessments

A Contingent Commitments

At December 31, 2020, the Company had no outstanding capital commitments to limited partnerships.

B. Assessments

Not applicable to the Company.

C. Gain Contingencies

Not applicable to the Company.

D. Claims Related Extra Contractual Obligation and Bad Faith Losses Stemming from Lawsuits

The Company is not a defendant in any lawsuits.

E. Joint and Several Liabilities

Not applicable to the Company.

F. All Other Contingencies

Not applicable to the Company.

15. Leases

- A Lessee Operating Lease
 - (1) The Company has no leases.
 - (2) The Company has no rental commitments.
 - (3) The Company is not involved in any material sale-leaseback transactions.
- B. Lessor Leasing Arrangements
 - (1) Not applicable to the Company.

16. Information About Financial Instruments With Off-Balance Sheet Risk and Financial Instruments With Concentration of Credit Risk

The Company does not have any financial instruments with off-balance sheet risk.

17. Sale, Transfer and Servicing of Financial Assets and Extinguishment of Liabilities

A Transfers of Receivables Reported as Sales

Not applicable to the Company.

B. Transfer of Servicing of Financial Assets

Not applicable to the Company.

C. Wash Sales

Not applicable to the Company.

18. Gain or Loss to the Reporting Entity from Uninsured Plans and the Uninsured Portion of Partially Insured Plans

The Company does not administer an uninsured accident and health plan or a partially uninsured plan.

19. Direct Premium Written/Produced by Managing General Agents/Third Party Administrators

The Company had no direct premiums written through a managing general agent or third party administrator.

20. Fair Value Measurements

- A Not applicable to the Company.
- B. Not applicable to the Company.
- C. The Company is able to obtain a fair value for the following assets.

Type of Financial Instrument	Aggregate Fair Value	Admitted Assets	(Level 1)	(Level 2)	(Level 3)	Net Asset (NAV)	Practicable (Carrying Value)
Bonds\$	64,615,935	\$ 55,031,994	\$ 	\$ 63,629,545	\$ 986,390	\$ 	\$
Preferred stocks\$	2,212,800	\$ 2,000,000	\$ 	\$ 2,212,800	\$ 	\$ 	\$
Cash and short terms\$	1,336,429	\$ 1,336,429	\$ 1,336,429	\$ 	\$ 	\$ 	\$
Other invested assets\$	1,939,255	\$ 1,549,842	\$ <u></u>	\$ 1,939,255	\$ 	\$ 	\$
Total \$	70,104,419	\$ 59,918,265	\$ 1,336,429	\$ 67,781,600	\$ 986,390	\$ 	\$

Not

- D. Not applicable to the Company.
- E. Not applicable to the Company.

21. Other Items

A. Unusual or Infrequent Items

Not applicable to the Company.

B. Troubled Debt Restructuring: Debtors

Not applicable to the Company.

C. Other Disclosures

Not applicable to the Company.

D. Business Interruption Insurance Recoveries

Not applicable to the Company.

E. State Transferable and Non-transferable Tax Credits

Not applicable to the Company.

F. Subprime-Mortgage-Related Risk Exposure

Not applicable to the Company.

G. Retained Assets

Not applicable to the Company.

H. Insurance-Linked Securities (ILS) Contracts for Property and Title

Not applicable to the Company.

I. The Amount That Could Be Realized on Life Insurance Where the Reporting Entity is Owner and Beneficiary or Has Otherwise Obtained Rights to Control the Policy

Not applicable to the Company.

22. Events Subsequent

The Company is not aware of any recognized event occurring subsequent to the close of the books that would have a material effect on the financial condition of the Company. The date through which subsequent events have been evaluated is February 19, 2020.

23. Reinsurance

A. Ceded Reinsurance Report

Section 1 - General Interrogatories

- 1. Are any of the reinsurers, listed in Schedule S as non-affiliated, owned in excess of 10% or controlled, either directly or indirectly, by the company or by any representative, officer, trustee, or director of the company? Yes () No (X)
- 2. Have any policies issued by the company been reinsured with a company chartered in a country other than the United States (excluding U.S. Branches of such companies) which is owned in excess of 10% or controlled directly or indirectly by an insured, a beneficiary, a creditor or an insured or any other person not primarily engaged in the insurance business? Yes () No (X)

Section 2 - Ceded Reinsurance Report - Part A

1. Does the company have any reinsurance agreements in effect under which the reinsurer may unilaterally cancel any reinsurance for reasons other than for nonpayment of premium or other similar credits? Yes () No (X)

2. Does the company have any reinsurance agreements in effect such that the amount of losses paid or accrued through the statement date may result in a payment to the reinsurer of amount which, in aggregate and allowing for offset of mutual credit from other reinsurance agreements with the same reinsurer, exceeds the total direct premium collected under the reinsured policies? Yes () No (X)

Section 3 - Ceded Reinsurance Report - Part B

- 1. What is the estimated amount of the aggregate reduction in surplus, (for agreements other than those under which the reinsurer may unilaterally cancel for reasons other than for nonpayment of premium or other similar credits that are reflected in Section 2 above) of termination of all reinsurance agreements, by either party, as of the date of this statement? Not Applicable to the Company
- 2. Have any new agreements been executed by the company as of the effective date of the agreement? Yes () No (X)
- B. Uncollectible Reinsurance

Not applicable to the Company.

C. Commutation of Ceded Reinsurance

Not applicable to the Company.

D. Certified Reinsurer Rating Downgraded or Status Subject to Revocation

Not applicable to the Company

E,F Variable Annuity contracts or certificates with an affiliated captive reinsurer

Not applicable to the Company

G. Ceding Entities that Utilize Captive Reinsurers to Assume Reserves Subject to XXX/AXXX Captive Framework

The Company does not utilize captive reinsurers to reinsure XXX/AXXX reserves on business issued on or after January 1, 2015 subject to the XXX/AXXX Captive Framework.

H. Reinsurance Credit

No applicable to the Company

24. Retrospectively Rated Contracts & Contracts Subject to Redetermination

The Company does not have any retrospectively rated contracts and contracts subject to redetermination.

25. Change in Incurred Losses and Loss Adjustment Expenses

The Company did not have a change in incurred losses or loss adjustment expense during the reported year.

26. Intercompany Pooling Arrangements

The Company was not involved in any intercompany pooling arrangements.

27. Structured Settlements

The Company does not operate in the structured settlement market and carries no reserves associated with such products.

28. Health Care Receivables

The Company does not operate in the health care market and carries no receivables associated with such products.

29. Participating Policies

The Company has never issued participating policies.

30. Premium Deficiency Reserves

Liability carried for premium deficiency reserves
 Date of the most recent evaluation of this liability
 Was anticipated investment income utilized in the calculation?

5......12/31/2020 Yes[] No[X]

31. Reserves for Life Contracts and Annuity Contracts

- Not applicable for the Company.
- Extra premiums plus the regular gross premium for the true age are charged for substandard lives. Mean reserves are determined by computing the regular
 mean reserve for the plan at the true age and holding in addition, one-half (50%) of the extra premium charge for the year for fixed premium plans and one-half of the extra risk charge for the month for flexible premium plans.
- As of December 31, 2020, the Company had insurance in force for which the gross premiums are less than the net premiums according to the standard of
 valuation set by the State of Iowa. Reserves to cover the above insurance totaled \$244,936,498 at year end and are reported in Exhibit 5, Life Insurance and
 Annuities sections.
- 4. The Tabular Interest (Page 7, line 4) has been determined by formula as described in the instructions for Page 7. The Tabular Less Actual Reserve Released (Page 7, line 5) has been determined by formula as described in the instructions for Page 7. The Tabular Cost (Page 7, line 9) has been determined by formula as described in the instructions for Page 7.
- 5. The Tabular Interest (Page 7, line 4), Tabular Less Actual Reserve Released (Page 7, line 5) and Tabular Cost (Page 7, line 9) has been determined by the formula as described in the instructions for Page 7.
- Not applicable for the Company.

32. Analysis of Annuity Actuarial Reserves and Deposit Liabilities by Withdrawal Characteristics

The Company has no annuity reserves or deposit liabilities.

33. Analysis of Life Actuarial Reserves and Deposit Type Liabilities by Withdrawal Characteristics

The Company has no policies with cash value.

34. Premiums and Annuity Considerations Deferred and Uncollected

The Company has no deferred and uncollected life insurance premiums and annuity considerations.

35. Separate Accounts

The Company has no Separate Accounts.

36. Loss/Claim Adjustment Expenses

The Company has no loss/daim adjustment expenses.

GENERAL INTERROGATORIES

PART 1 - COMMON INTERROGATORIES

GENERAL

1.1	Is the reporting entity a member of an Insurance Holding Company Systewhich is an insurer?	em consisting of	two or more affiliated	persons, one or more o	of Yes [X] N	0 []
	If yes, complete Schedule Y, Parts 1, 1A and 2.					,	
1.2	If yes, did the reporting entity register and file with its domiciliary State Insur regulatory official of the state of domicile of the principal insurer in the H disclosure substantially similar to the standards adopted by the National A Insurance Holding Company System Regulatory Act and model regulations standards and disclosure requirements substantially similar to those require	lolding Company Association of Insons pertaining t	System, a registration surance Commissioners pereto, or is the report	statement providing (NAIC) in its Model ing entity subject to	s [X]No[] N/	A []
1.3	State Regulating? Iowa				-		
1.4	Is the reporting entity publicly traded or a member of a publicly traded group	?			Yes [] N	o [X]
1.5	If the response to 1.4 is yes, provide the CIK (Central Index Key) code issue	ed by the SEC fo	r the entity/group.				
2.1	Has any change been made during the year of this statement in the chartereporting entity?	er, by-laws, artic	les of incorporation, or	deed of settlement of the	Yes [•	o [X]
2.2	If yes, date of change:						
3.1	State as of what date the latest financial examination of the reporting entity State the as of date that the latest financial examination report became ava		•	the reporting entity. Thi		12/、	31/2016
3.2	date should be the date of the examined balance sheet and not the date the State as of what date the latest financial examination report became available.	e report was com	pleted or released.			12/3	31/2016
0.0	the reporting entity. This is the release date or completion date of the exam date).					04/2	20/2018
3.4	By what department or departments? Iowa Insurance Division						
3.5	Have all financial statement adjustments within the latest financial exami statement filed with Departments?	ination report be	en accounted for in a		s [] No [] N/	A [X]
3.6	Have all of the recommendations within the latest financial examination repo	ort been complie	d with?		s [] No [
	·	·			. , .	,	. ,
4.1	During the period covered by this statement, did any agent, broker, sale combination thereof under common control (other than salaried employe control a substantial part (more than 20 percent of any major line of busine premiums) of:	ees of the repores measured on	ting entity) receive cred] N	lo [X]
		4.12 rene	ewals?		Yes [] N	o [X]
4.2	During the period covered by this statement, did any sales/service organ affiliate, receive credit or commissions for or control a substantial part (m direct premiums) of:						
	direct premiums) of.	4.21 sale	s of new business?		Yes [] N	o [X]
		4.22 rene	ewals?		Yes [] N	o [X]
5.1	Has the reporting entity been a party to a merger or consolidation during the	e period covered	by this statement?		Yes [] N	o [X]
	If yes, complete and file the merger history data file with the NAIC.						
5.2	If yes, provide the name of the entity, NAIC company code, and state of coessed to exist as a result of the merger or consolidation.	domicile (use two	letter state abbreviatio	n) for any entity that ha	s		
	1		2	3			
	Name of Entity		NAIC Company Code	State of Domicile			
6.1	Has the reporting entity had any Certificates of Authority, licenses or regist or revoked by any governmental entity during the reporting period?	trations (includin	g corporate registration	, if applicable) suspende	ed Yes [] N	lo [X]
6.2	If yes, give full information						
7.1	Does any foreign (non-United States) person or entity directly or indirectly or	ontrol 10% or mo	ore of the reporting entity	<i>i</i> ?	Yes [] [No [X]
7.2	If yes,						
	7.21 State the percentage of foreign control						%
	7.22 State the nationality(s) of the foreign person(s) or entity(s manager or attorney-in-fact and identify the type of entity(s in-fact).						
					_		
	1		2				
	1 Nationality		2 Type of Entity				
					<u>-</u>		
					<u>-</u>		
					- 		
					-		

GENERAL INTERROGATORIES

Yes [] No [X]

8.1 Is the company a subsidiary of a bank holding company regulated by the Federal Reserve Board?

8.2 If response to 8.1 is yes, please identify the name of the bank holding company.								
8.3	Is the company affiliated with one or more banks, thrifts or	socurities firms?				Vac I V	(] No [1
	If response to 8.3 is yes, please provide the names and lo		ain office) of any affiliates	regulated by a	federal	169 [v	i j no i]
	financial regulatory services agency [i.e. the Federal Rese	rve Board (FRB), the Office of	the Comptroller of the Cu	rrency (OCC),	:he			
	Federal Deposit Insurance Corporation (FDIC) and the Se regulator.	curities Exchange Commissior	n (SEC)] and identify the a	ffiliate's primar	y federal			
	regulator.							
							-	
	1	2	3	4	5	6		
	Affiliate Name	Location (City, State)	FRB	occ	FDIC	SEC		
		St. Louis, MO	TIVE		1 110	YES	1	
	Guggenheim Funds Distributors, LLC	Chicago, IL				YES		
	Guggenheim Investment Advisors, LLC	New York, NY				YES		
	Security Investors, LLC dba Guggenheim Investments Guggenheim Partners Investment Management, LLC	New York, NYSanta Monica, CA				YESYES		
	IGS Gamma Advisors, LLC	New York, NY				YES	-	
	Guggenheim Funds Investment Advisors, LLC	Chicago, IL				YES		
	Guggenheim Securities, LLC	New York, NY				YES		
	Guggenheim Investor Services, LLC	New York, NY				YES		
	Sammons Financial Network, LLC	.West Des Moines, IA				YES	-	
	GSA, LLC	Chicago, IL				VES		
	Guggenheim Corporate Funding, LLC.	New York, NY				YES		
							-	
							1	
9.	What is the name and address of the independent certified	d public accountant or account	ing firm retained to conduc	et the appual a	ıdit?			
٥.	PricewaterhouseCoopers, LLP, 699 Walnut Street, Des Mo							
10 1	Has the insurer been granted any exemptions to the prof							
10.1	requirements as allowed in Section 7H of the Annual Fina							
	law or regulation?	1 3 3	, ,,	,		Yes [] No [Χ]
10.2	If the response to 10.1 is yes, provide information related t	to this exemption:						
10.3	Has the insurer been granted any exemptions related to	the other requirements of th	e Annual Financial Repo	rting Model Re	gulation as			
	allowed for in Section 18A of the Model Regulation, or sub	stantially similar state law or re	egulation?	_		Yes [] No [Χ]
10.4	If the response to 10.3 is yes, provide information related t	to this exemption:						
10.5	Has the reporting entity established an Audit Committee in	compliance with the domicilia	ry state insurance laws?		Yes [] No [] N/A [Χ]
10.6	If the response to 10.5 is no or n/a, please explain							
	As a captive reinsurer, the Company is exempt from esta	blishing an audit committee						
11.	What is the name, address and affiliation (officer/empl			sociated with	an actuarial			
	consulting firm) of the individual providing the statement of							
	Eric Lin, SVP & Corporate Actuary, 8300 Mills Civic Park	way, Des Moines, IA 50266						
12.1	Does the reporting entity own any securities of a real estat			•		Yes [] No [Χ]
		12.11	Name of real estate holding	ng company				
		12.12	Number of parcels involve	ed				
		12.13	Total book/adjusted carryi	ng value	\$			
12.2	If yes, provide explanation							
13.	FOR UNITED STATES BRANCHES OF ALIEN REPORTI							
13.1	What changes have been made during the year in the Unit	ted States manager or the Unit	ted States trustees of the	reporting entity	?			
13.2	Does this statement contain all business transacted for the	e reporting entity through its Ur	nited States Branch on risk	s wherever loc	ated?	Yes [] No []
13.3	Have there been any changes made to any of the trust ind	entures during the year?				Yes [] No]
13.4	If answer to (13.3) is yes, has the domiciliary or entry state	e approved the changes?			Yes [] No [] N/A []
14.1	4 1 7 1			ller, or persons	performing	V 5 V	, a N	,
	similar functions) of the reporting entity subject to a code		=			res [X	(] No	J
	a. Honest and ethical conduct, including the ethical hand	lling of actual or apparent cor	iflicts of interest between	personal and	professional			
	relationships;	- :- 41 :- 41	4 - 1 6 1 4 -	:				
	b. Full, fair, accurate, timely and understandable disclosure		ed to be filed by the report	ing entity;				
	c. Compliance with applicable governmental laws, rules ar	-						
	d. The prompt internal reporting of violations to an appropr	nate person or persons identific	eu in the code; and					
44.44	e. Accountability for adherence to the code.							
14.11	If the response to 14.1 is no, please explain:							
140	Handle and afaile f	-10				Vaa r	1 N= 1	V 1
	Has the code of ethics for senior managers been amended					Yes [] No	۷]
14.21	If the response to 14.2 is yes, provide information related t	to amenament(s).						
14.2	Have any provisions of the code of other barrens.	any of the consider! -ffi 0				1 20V	1 No. 1	у 1
	Have any provisions of the code of ethics been waived for	· ·				Yes [] No	v]
14.51	If the response to 14.3 is yes, provide the nature of any wa	aivei(S).						

GENERAL INTERROGATORIES

Yes [] No [X]

15.1 Is the reporting entity the beneficiary of a Letter of Credit that is unrelated to reinsurance where the issuing or confirming bank is not on the SVO Bank List?

	1	2		3	4	
	American Bankers Association					
	(ABA) Routing Number	Issuing or Confirming Bank Name		es That Can Trigger the Letter of Credit	Amount	_
		BOARD OF	DIRECTOR	s		
6.	Is the purchase or sale of all investments of thereof?	f the reporting entity passed upo	n either by the boa	ard of directors or a subordinate committ	ee Yes [X] No [
7.	Does the reporting entity keep a complete partner thereof?	permanent record of the proceed	lings of its board of	of directors and all subordinate committe	•	
18.	Has the reporting entity an established proceed the part of any of its officers, directors, trust such person?				on	
		FINANCIA	L			
19.	Has this statement been prepared using a bat Accounting Principles)?	sis of accounting other than Statu	utory Accounting Pr	inciples (e.g., Generally Accepted	Yes [] No []
0.1	Total amount loaned during the year (inclusiv	e of Separate Accounts, exclusive	e of policy loans):	20.11 To directors or other officers 20.12 To stockholders not officers	\$ \$	
				20.13 Trustees, supreme or grand (Fraternal only)	\$	
0.2	Total amount of loans outstanding at the end policy loans):	of year (inclusive of Separate Acc	counts, exclusive o	f 20.21 To directors or other officers	\$	
				20.22 To stockholders not officers 20.23 Trustees, supreme or grand (Fraternal only)	\$ \$	
1.1	Were any assets reported in this statement sobligation being reported in the statement?	ubject to a contractual obligation t	to transfer to anoth	er party without the liability for such	Yes [] No [
1.2	If yes, state the amount thereof at December	31 of the current year:	21.21 Rented f	rom others	\$	
			21.22 Borrowe		\$	
			21.23 Leased f	rom others	\$ \$	
2.1	Does this statement include payments for ass guaranty association assessments?	sessments as described in the <i>An</i>	21.24 Other nnual Statement Ins	tructions other than guaranty fund or	Yes [
2.2	If answer is yes:			paid as losses or risk adjustment paid as expenses	\$ \$	
			22.23 Other a		\$	
3.1	Does the reporting entity report any amounts	due from parent, subsidiaries or a	affiliates on Page 2	of this statement?	Yes [X] No [
3.2	If yes, indicate any amounts receivable from	parent included in the Page 2 amo	ount:		\$1	5,420,16
		INVE	STMENT			
1.01	Were all the stocks, bonds and other securities the actual possession of the reporting entity of				n Yes [X]] No [
.02	If no, give full and complete information, relat	ing thereto				
1.03	For securities lending programs, provide a whether collateral is carried on or off-balance				nd	
1.04	For the reporting entity's securities lending p Capital Instructions.	rogram, report amount of collater	ral for conforming p			
	For the reporting entity's securities lending pr	= -				
.06	Does your securities lending program requi outset of the contract?	re 102% (domestic securities) a	nd 105% (foreign		/es [] No [] NA [
.07	Does the reporting entity non-admit when the	collateral received from the coun	iterparty falls below] NA [
1 00	Does the reporting entity or the reporting enti	tv's securities lending agent utilize	e the Master Secur	ities Lending Agreement (MSLA) to		

GENERAL INTERROGATORIES

24.09	For the reporting	entity's securities lending program,	state the amour	t of the follo	wing as of December 31 of the current year:				
	24.091	Total fair value of reinvested collate	ral assets repo	rted on Sche	edule DL, Parts 1 and 2	\$			
	24.092	Total book adjusted/carrying value	of reinvested co	ollateral asse	ets reported on Schedule DL, Parts 1 and 2	\$			
	24.093	Total payable for securities lending	reported on the	liability pag	e	\$			
25.1	control of the rep	stocks, bonds or other assets of the	ne reporting en ity sold or trans	tity owned a	t December 31 of the current year not exclusively und ssets subject to a put option contract that is currently in	er the force?	Yes []	No [X]
25.2	If yes, state the a	mount thereof at December 31 of the	e current year:						
		25.21	Subject to rep	urchase agre	eements	\$			
		25.22	Subject to reve	erse repurch	ase agreements	\$			
		25.23	Subject to doll	ar repurchas	se agreements	\$			
		25.24	Subject to reve	erse dollar re	epurchase agreements	\$			
			Placed under			\$			
				-	estricted as to sale – excluding FHLB Capital Stock				
			FHLB Capital		g	·			
			On deposit wit			-			
			On deposit wit		latory hodies				
			·	•	cluding collateral pledged to an FHLB				
			_						
			_	ilateral to Fr	ILB – including assets backing funding agreements	-			
05.0	E		Other			\$			
25.3	For category (25.	26) provide the following:							
		1			2	T	3		7
		Nature of Restriction			Description		Amount		4
	If yes, has a com	g entity have any hedging transactic prehensive description of the hedgin scription with this statement.	-			Yes [Yes [] No [·	No [X] /A [X]
		: FOR LIFE/FRATERNAL REPORT g entity utilize derivatives to hedge v			subject to fluctuations as a result of interest		Yes [1	No [X]
26.4	If the response to	26.3 is YES, does the reporting ent	ity utilize:					•	
		26.41	Special accou	nting provisi	on of SSAP No. 108		Yes []	No []
		26.42	Permitted acco	ounting prac	tice		Yes []	No []
		26.43	Other account	ing guidance			Yes []	No []
26.5	By responding YE	ES to 26.41 regarding utilizing the sp	ecial accountin	g provisions	of SSAP No. 108, the reporting entity attests to				
	the following:						Yes []	No []
	The re	eporting entity has obtained explicit a	approval from th	ne domiciliar	y state.				
	 Hedg 	ing strategy subject to the special ac	counting provis	ions is consi	stent with the requirements of VM-21.				
					dging strategy is incorporated within the establishment e Actuarial Guideline Conditional Tail Expectation Amou				
	Hedg		he Clearly Defi		the hedging strategy meets the definition of a Clearly D g Strategy is the hedging strategy being used by the co				
27.1	Were any preferr the issuer, conve		ember 31 of the	e current yea	r mandatorily convertible into equity, or, at the option of		Yes [)	(] 1	No []
27.2	If yes, state the a	mount thereof at December 31 of the	e current year.			\$		1,0	112,988
28.	entity's offices, va pursuant to a cus Considerations, F	aults or safety deposit boxes, were a todial agreement with a qualified bar	ll stocks, bonds nk or trust comp	and other so pany in acco	loans and investments held physically in the reporting ecurities, owned throughout the current year held rdance with Section 1, III – General Examination greements of the NAIC Financial Condition Examiners		V		
28.01	Handbook? For agreements t	hat comply with the requirements of	the NAIC Finar	ncial Conditio	on Examiners Handbook, complete the following:		Yes [X	.] N	No []
		1			2	٦			
		Name of Cus			Custodian's Address	4			
		CitiBank N.A			388 Greenwich Street, New York, NY 10013				

GENERAL INTERROGATORIES

28.02	For all agreements that do not comply with the requirements of the NAIC Financial Condition Examiners Handbook, provide the name,	
	location and a complete explanation:	

1	2	3
1 '	l	
Name(s)	Location(s)	Complete Explanation(s)

28.03	B Have there been any changes, including name changes, in the custodian(s) identified in 28.01 during the current year?	Yes [1	No [
28 04	If you give full and complete information relating thereto:			

1	2	3	4
		Date of	
Old Custodian	New Custodian	Change	Reason
		l	

28.05 Investment management – Identify all investment advisors, investment managers, broker/dealers, including individuals that have the authority to make investment decisions on behalf of the reporting entity. For assets that are managed internally by employees of the reporting entity, note as such. ["...that have access to the investment accounts"; "...handle securities"]

1	2
Name of Firm or Individual	Affiliation
Guggenheim Partners Investment Management, LLC	A

28.0597 For those firms/individuals listed in the table for Question 28.05, do any firms/individuals unaffiliated with the reporting entity (i.e., designated with a "U") manage more than 10% of the reporting entity's invested assets?

Yes [] No [X]

Χ]

28.0598 For firms/individuals unaffiliated with the reporting entity (i.e., designated with a "U") listed in the table for Question 28.05, does the total assets under management aggregate to more than 50% of the reporting entity's invested assets?

Yes [] No [X]

28.06 For those firms or individuals listed in the table for 28.05 with an affiliation code of "A" (affiliated) or "U" (unaffiliated), provide the information for the table below.

1 Central Registration Depository Number	2 Name of Firm or Individual	3 Legal Entity Identifier (LEI)	4 Registered With	5 Investment Management Agreement (IMA) Filed
' '	Guggenheim Partners Investment Management, LLC	, ,	Securities Exchange Commission	DS.

Does the reporting entity have any diversified mutual funds reported in Schedule D - Part 2 (diversified according to the Securities and Exchange Commission (SEC) in the Investment Company Act of 1940 [Section 5 (b) (1)])?
 If yes, complete the following schedule:

Yes	[i		Vo	Γ.	X	l

1	2	3
CUSIP#	Name of Mutual Fund	Book/Adjusted Carrying Value
29.2999 TOTAL		

29.3 For each mutual fund listed in the table above, complete the following schedule:

1	2	3	4
		Amount of Mutual Fund's	
Name of Mutual Fund	Name of Significant Holding of the Mutual Fund	Book/Adjusted Carrying Value	
(from above table)	of the Mutual Fund	Attributable to the Holding	Date of Valuation
			••••••

GENERAL INTERROGATORIES

20.		1 Statement (Admitted) Value	2 Fair Value	3 Excess of Statement over Fair Value (-), or Fair Value over Statement (+)		
30.	1 Bonds		64,615,935	9,583,941		
30.2	2 Preferred Stocks		2,212,800	212,800		
30.3	3 Totals	57,031,994	66,828,735	9,796,741		
Descri	be the sources or methods u	tilized in determining the fair values:				
Third p	party pricing services, indepe	ndent broker quotes and pricing models				
Was th	ne rate used to calculate fair	value determined by a broker or custodian	for any of the securities in Sche	dule D?	Yes [X] No	0 []
	answer to 31.1 is yes, does to brokers or custodians used a	he reporting entity have a copy of the brok is a pricing source?	er's or custodian's pricing policy	/ (hard copy or electronic copy)	Yes [] No	o [X]
value f	for Schedule D:	e the reporting entity's process for determine				
		ormed quarterly				
	0 1	he Purposes and Procedures Manual of the	e NAIC Investment Analysis Offi	ce been followed?	Yes [X] No	0 []
If no, li	st exceptions:					
By self-designating 5GI securities, the reporting entity is certifying the following elements of each self-designated 5GI security: a.Documentation necessary to permit a full credit analysis of the security does not exist or an NAIC CRP credit rating for an FE or PL security is not available. b.Issuer or obligor is current on all contracted interest and principal payments. c.The insurer has an actual expectation of ultimate payment of all contracted interest and principal. Has the reporting entity self-designated 5GI securities?					Voc. []	No I V
Has th	e reporting entity seit-design	ated 5GI securities?			Yes []	No [X
b. T c. T v re d. T	The NAIC Designation was devinich is shown on a current pegulators.	a capital commensurate with the NAIC Designation of the credit rating assigned by an orivate letter rating held by the insurer and a mitted to share this credit rating of the PL s	NAIC CRP in its legal capacity available for examination by stat	as an NRSRO	Yes []	No [X
design a. 1 b. 1 c. T	ated FE fund: The shares were purchased proces	g capital commensurate with the NAIC Designation of the commensurate with the NAIC Designation of the cassignation of the commensurate with the properties of the commensuration of the commensuration was derived from the public credits of the commensuration was derived from the public credits.	gnation reported for the security ed by an NAIC CRP in its legal o	capacity as an NRSRO prior		
d. 1 e. 1 f. T		annual surveillance assigned by an NAIC E to Schedule BA non-registered private fu		e criteria?	Yes []	No [X
d. 1 e. 1 f. T Has th By rolli (identii a. 1 b. I r c. Ii	e reporting entity assigned F ing/renewing short-term or capited through a code (%) in the The investment is a liquid assift the investment is with a nor enewal completed at the disciplent of the transaction for which of the transaction for which cost of the transaction for equivale criteria in 36.a -36.c are repo	E to Schedule BA non-registered private further ash equivalent investments with continued in cose investment schedules), the reporting enter that can be terminated by the reporting enterlated party or nonaffiliated then it reflects cretion of all involved parties. Ited party or affiliate, then the reporting entitle cumentation is available for regulator revient investments that have been renewed/roluted as long-term investments.	nds that complied with the above reporting on Schedule DA, Part nity is certifying to the following: entity on the current maturity date an arms-length transaction with the things of the completed robust re-under the definition of the prior period that do led from the prior period that do	1 or Schedule E Part 2 i.e. i.e. erwriting not meet the		
d. 1 e. 1 f. T Has th By rolli (identii a. 1 b. I r c. Ii	e reporting entity assigned F ing/renewing short-term or capited through a code (%) in the The investment is a liquid assift the investment is with a nor enewal completed at the disciplent of the transaction for which of the transaction for which cost of the transaction for equivale criteria in 36.a -36.c are repo	E to Schedule BA non-registered private further support of the properties of the continued	nds that complied with the above reporting on Schedule DA, Part nity is certifying to the following: entity on the current maturity date an arms-length transaction with the things of the completed robust re-under the definition of the prior period that do led from the prior period that do	1 or Schedule E Part 2 i.e. i.e. erwriting not meet the		
d. 1 e. 1 f. T Has th By rolli (identii a. 1 b. I r c. Ii	e reporting entity assigned F ing/renewing short-term or capited through a code (%) in the The investment is a liquid assift the investment is with a nor enewal completed at the disciplent of the transaction for which of the transaction for which cost of the transaction for equivale criteria in 36.a -36.c are repo	E to Schedule BA non-registered private further such as hequivalent investments with continued in cose investment schedules), the reporting enter that can be terminated by the reporting enterelated party or nonaffiliated then it reflects cretion of all involved parties, atted party or affiliate, then the reporting entitiocumentation is available for regulator revient investments that have been renewed/rolated as long-term investments.	nds that complied with the above reporting on Schedule DA, Part nitty is certifying to the following: entity on the current maturity date an arms-length transaction with the second completed robust re-underew. It is a completed robust re-underew. It is a completed robust re-underew. It is a completed robust re-underew.	1 or Schedule E Part 2 i.e. i.e. erwriting not meet the		
d. 1 e. 1 f. T Has th By rolli (identii a. 1 b. I r c. If	e reporting entity assigned F ing/renewing short-term or capited through a code (%) in the The investment is a liquid assist the investment is with a nor enewal completed at the disc of the investment is with a relation for which discontinuous and the transaction for which discontinuous and cash equivaled criteria in 36.a -36.c are reported in 36.a -36.c are reported e reporting entity rolled/renerous and cash equivalents.	E to Schedule BA non-registered private further such as the equivalent investments with continued in cose investment schedules), the reporting entitle that can be terminated by the reporting entitle that can be terminated by the reporting entitle that it reflects cretion of all involved parties. It is a part of all involved parties are the party or affiliate, then the reporting entitle that investments that have been renewed/rolated as long-term investments. We will short-term or cash equivalent investments.	reporting on Schedule DA, Part nitty is certifying to the following: entity on the current maturity date an arms-length transaction with ty has completed robust re-undeew. Iled from the prior period that do ents in accordance with these cr	1 or Schedule E Part 2 i.e. in erwriting not meet the iteria? Yes		
d. 1 e. 1 f. T Has th By roll (identii a. 1 b. I r c. Ii d. S Has th	e reporting entity assigned F ing/renewing short-term or ca fied through a code (%) in the The investment is a liquid ass f the investment is with a nor enewal completed at the disc f the investment is with a rela of the transaction for which o Short-term and cash equivale criteria in 36.a -36.c are repo e reporting entity rolled/rene and of payments to trade assoc e name of the organization	E to Schedule BA non-registered private further such as hequivalent investments with continued in cose investment schedules), the reporting enter that can be terminated by the reporting enterelated party or nonaffiliated then it reflects cretion of all involved parties, atted party or affiliate, then the reporting entitiocumentation is available for regulator revient investments that have been renewed/rolated as long-term investments.	reporting on Schedule DA, Part thity is certifying to the following: entity on the current maturity date an arms-length transaction with ty has completed robust re-undew. Ided from the prior period that doents in accordance with these creates in accordance with the acc	1 or Schedule E Part 2 i.e. rewriting not meet the iteria? Yes		
d. 1 e. 1 f. T Has th By roll (identii a. 1 b. I r c. Ii d. S Has th	e reporting entity assigned F ing/renewing short-term or ca fied through a code (%) in the The investment is a liquid ass f the investment is with a nor enewal completed at the disc f the investment is with a rela of the transaction for which o Short-term and cash equivale criteria in 36.a -36.c are repo e reporting entity rolled/rene and of payments to trade assoc e name of the organization	E to Schedule BA non-registered private further such as a equivalent investments with continued in cose investment schedules), the reporting entered that can be terminated by the reporting entered that can be terminated by the reporting entered that can be terminated by the reporting entered that can be terminated by the reporting entered that can be terminated than it reflects cretion of all involved parties, atted party or affiliate, then the reporting entitiocumentation is available for regulator revient investments that have been renewed/rolated as long-term investments, we deshort-term or cash equivalent investments and statistical and the amount paid if any such payments.	reporting on Schedule DA, Part thity is certifying to the following: entity on the current maturity date an arms-length transaction with ty has completed robust re-undew. Ided from the prior period that doents in accordance with these creates in accordance with the acc	1 or Schedule E Part 2 i.e. rewriting not meet the iteria? Yes		
d. 1 e. 1 f. T Has th By roll (identii a. 1 b. I r c. Ii d. S Has th	e reporting entity assigned F ing/renewing short-term or ca fied through a code (%) in the The investment is a liquid ass f the investment is with a nor enewal completed at the disc f the investment is with a rela of the transaction for which o Short-term and cash equivale criteria in 36.a -36.c are repo e reporting entity rolled/rene and of payments to trade assoc e name of the organization	E to Schedule BA non-registered private further such as hequivalent investments with continued in the pose investment schedules), the reporting entered that can be terminated by the reporting enterelated party or nonaffiliated then it reflects pretion of all involved parties. It is party or affiliate, then the reporting entitiocumentation is available for regulator revient investments that have been renewed/roluted as long-term investments. In wed short-term or cash equivalent investments and the amount paid if any such payment, and statistical or rating bureaus during the	reporting on Schedule DA, Part thity is certifying to the following: entity on the current maturity date an arms-length transaction with ty has completed robust re-undew. Ided from the prior period that doents in accordance with these creates in accordance with the acc	1 or Schedule E Part 2 i.e.		
d. 1 e. 1 f. T Has th By roll (identii a. 1 b. I r c. Ii d. S Has th	e reporting entity assigned F ing/renewing short-term or ca fied through a code (%) in the The investment is a liquid ass f the investment is with a nor enewal completed at the disc f the investment is with a rela of the transaction for which o Short-term and cash equivale criteria in 36.a -36.c are repo e reporting entity rolled/rene and of payments to trade assoc e name of the organization	E to Schedule BA non-registered private further such as hequivalent investments with continued in the pose investment schedules), the reporting entire that can be terminated by the reporting entire that can be terminated by the reporting entire that can be terminated by the reporting entire that can be terminated by the reporting entire that can be a simple that the properties are the party or affiliate, then the reporting entire to commentation is available for regulator revient investments that have been renewed/roluted as long-term investments. We describe the that the properties of the properti	reporting on Schedule DA, Part thity is certifying to the following: entity on the current maturity date an arms-length transaction with ty has completed robust re-undew. Ided from the prior period that doents in accordance with these creates in accordance with the acc	1 or Schedule E Part 2 i.e. rewriting not meet the iteria? Yes		

GENERAL INTERROGATORIES

38.1	Amount of payments for	or legal expenses, if any?		
				\$
38.2	List the name of the fit the period covered by	m and the amount paid if any such payment represented 25% or more of the total payments this statement.	for legal expenses duri	ing
		1	2	1
		Name	Amount Paid	
			\$	
			\$	
			s	
			Ψ	
				1
39.1	Amount of payments for	or expenditures in connection with matters before legislative bodies, officers, or departments	of government, if any?	\$
39.2		m and the amount paid if any such payment represented 25% or more of the total payment e gislative bodies, officers, or departments of government during the period covered by this stat		ion
		1	2]
		Name	Amount Paid	

GENERAL INTERROGATORIES

PART 2 – LIFE, ACCIDENT AND HEALTH COMPANIES/FRATERNAL BENEFIT SOCIETIES INTERROGATORIES

fe, A	ccident and Health Co	mpanies/Fraternal Benefit Soci	eties:						
1.1	Does the reporting ent	ity have any direct Medicare Supp	lement Insurance in force	?				Yes [] No [X]
1.2	If yes, indicate premiu	m earned on U. S. business only.					 \$		
1.3	What portion of Item (1.2) is not reported on the Medicar	e Supplement Insurance	Experience	Exhibit?		\$		
	1.31 Reaso	n for excluding:							
1.4		rned premium attributable to Cana							
1.5	Indicate total incurred	claims on all Medicare Supplemer	nt insurance				\$		
1.6	Individual policies:								
	·	Most o	current three years:						
			otal premium earned				\$		
			otal incurred claims						
			lumber of covered lives						
			ars prior to most current the						
		•	otal premium earned	•			\$		
			otal incurred claims				•		
			lumber of covered lives						
17	Group policies:	1.001	idilibor of obvorod livoo						
1.7	Group policies.	Most	current three years:						
			otal premium earned				¢		
			·						
			otal incurred claims				•		
			lumber of covered lives						
		-	ars prior to most current th	-			•		
			otal premium earned						
			otal incurred claims				•		
	=	1.76 N	lumber of covered lives						
2.	Health Test:				1		2		
					Current Year		Prior Year		
		2.1	Premium Numerator	\$		\$			
		2.2	Premium Denominator	\$	131,752,857	\$	133,574,173		
		2.3	Premium Ratio (2.1/2.2	<u>'</u>)					
		2.4	Reserve Numerator	\$		\$			
		2.5	Reserve Denominator	\$	2,081,790,024	\$	1,871,050,559		
		2.6	Reserve Ratio (2.4/2.5))					
			,	,					
3.1	Does this reporting en	tity have Separate Accounts?						Yes [] No [X]
		Accounts statement been filed wit] No [] N/A [X]
		l and surplus funds of the reportin						1 [1 []
0.0		he Separate Accounts to the gene							
3.4	State the authority und	der which Separate Accounts are r	naintained:						
3.5	Was any of the reporti	ng entity's Separate Accounts bus	iness reinsured as of Dec	cember 31?				Yes [] No []
3.6	Has the reporting entit	y assumed by reinsurance any Se	parate Accounts business	s as of Dec	ember 31?			Yes [] No [X]
3.7		nas assumed Separate Accounts sreserve expense allowances is ir							
4.	For reporting entities	having sold annuities to another in	surer where the insurer p	urchasing t	he annuities has obtaine	d a release	ss of liability from the	claiman	t (payee)
11		rchase of an annuity from the repo					•		
4.1		res established by these annuities	,						
4.2	List the name and loc	ation of the insurance company pu	urchasing the annuities ar	nd the state	ment value on the purcha	ase date of	the annuities.		
		1	1		2				
		P&C Insurance C		Statem	ent Value on Purchase D		ities		
		and Location	on		(i.e., Present Valu	e)			

GENERAL INTERROGATORIES

PART 2 – LIFE, ACCIDENT AND HEALTH COMPANIES/FRATERNAL BENEFIT SOCIETIES INTERROGATORIES

5.1	Do you act as a	custodian for health savings	accounts?					Yes [] N	lo [X]
5.2		rovide the amount of custodia							
5.3 5.4		in administrator for health sar rovide the balance of the fund							
6.1 6.2	-	captive affiliates reported on 3		s authorized reinsu	rers?		Ye	es [] No [] N/	A [X]
							0 " D	0 111	
		1	2 NAIC	3	4	5 Assets	Supporting Reserv 6	e Credit 7	
		Company Name	Company Code	Domiciliary Jurisdiction	Reserve Credit	Letters of Credit	Trust Agreements	Other	
							, igreemente		
7.	Provide the folloassumed or ced	owing for individual ordinary l	life insurance* policies	7.1 Direc	t Premium Written		\$		
				7.3 Numl	ber of Covered Live	±S			
			*Ordinarv	Life Insurance In	cludes				
		Term (whether full under							
		Whole Life (whether full	underwriting, limited ι	ınderwriting, jet issi	ue, "short form app	")			
		Variable Life (with or with	nout secondary guara	ntee)					
		Universal Life (with or wi	thout secondary guar	antee)					
		Variable Universal Life (with or without second	dary guarantee)					
-	Are personnel o	ealth Companies Only: or facilities of this reporting estreporting entity (except for udies)?	activities such as ad	lministration of join	tly underwritten gro	oup contracts and j	oint mortality or	Yes [X]	No [
9.2	Net reimbursem	nent of such expenses between	en reporting entities:						
								100 , 000	
							•		
	•	ting entity write any guarante		·				Yes []	No [X]
10.2	If yes, what amo	ount pertaining to these item	s is included in:						
				1	0.22 Page 4, Line 1	1	\$		
11.	-	ting entities only:						40, 400, 000	n
	·	aid in by stockholders as sur paid stockholders since orga		·	rting entity:		\$	16 , 400 , 000	J
12.	Total dividends	paid stockholders since orga	anization of the report		12.11 Cash		\$		
13.1	Does the repor	ting entity reinsure any Work Reinsurance (including ret benefits of the occupationa written as workers' comper	rocessional reinsurar	nce) assumed by li	fe and health insu	rers of medical, wa	age loss and death	1	No [X]
	-	reporting entity completed th	· · · · · · · · · · · · · · · · · · ·		•	nual Statement?		Yes [] M	No []
				1 Reinsur		2 nsurance	3 Net		
	13.31	Farnad promium		Assun		Ceded	Retained		
	13.31	Earned premium							
	13.33	Claim liability and reserve (
	13.34	Claim liability and reserve (

GENERAL INTERROGATORIES

PART 2 – LIFE, ACCIDENT AND HEALTH COMPANIES/FRATERNAL BENEFIT SOCIETIES INTERROGATORIES

13.4 If reinsurance assumed included amounts with attachment points below \$1,000,000, the distribution of the amounts reported in Lines 13.31 and 13.34 for Column (1) are:

		Attachment Point	1 Earne Premiu		2 Claim Liability and Reserve						
	13.41	<\$25,000									
	13.42	405.000 00.000									
	13.43	\$100,000 – 249,999									
	13.44	\$250,000 – 999,999									
	13.45	44 000 000									
	·		nn 1 was assumed from	pools?		\$					
Fratern	nal Benefit Societies C	only:									
14.	Is the reporting entity of	organized and conducted on the loc	dge system, with ritualis	tic form of work a	and representative form of government?		Yes] No	[]	
15.	How often are meeting	gs of the subordinate branches requ	uired to be held?								
16.	How are the subordina	ate branches represented in the sup	oreme or governing bod	y?							
17.	What is the basis of re	presentation in the governing body	?								
18.1	How often are regular	meetings of the governing body he	ld?								
18.2	When was the last reg	ular meeting of the governing body	held?								
18.3	When and where will t	he next regular or special meeting	of the governing body b	e held?							
18.4	How many members of	of the governing body attended the	last regular meeting?								
18.5	How many of the same	e were delegates of the subordinate	e branches?								
19.	How are the expenses	of the governing body defrayed?									
20.	When and by whom ar	re the officers and directors elected	?								
21.	What are the qualificat	tions for membership?									
22.	What are the limiting a	ages for admission?									
23.	What is the minimum a	and maximum insurance that may b	oe issued on any one life	e?							
24.	Is a medical examinati	ion required before issuing a benefi	it certificate to applicant	s?			Yes	[] No	[]	
25.	Are applicants admitte	ed to membership without filing an a	application with and become	oming a member	of a local branch by ballot and initiation?		Yes	[] No	[]	
26.1	Are notices of the payr	ments required sent to the member	s?			Yes [] No	[] N/A	[]	
26.2	If yes, do the notices s	state the purpose for which the mon	ey is to be used?				Yes	.]] No	[]	
27.	What proportion of firs	t and subsequent year's payments	may be used for manag	ement expenses	s?						
		27.11 First \	Year							%	
		27.12 Subse								%	
28.1	Is any part of the mort		•	ns from or payme	ents for the same, used for expenses?		.,] No		
										. ,	
		tity pay an old age disability benefit					Yes	ſ] No		
	· -	es the benefit commence?								. ,	
	•	r have the laws of the reporting enti	ty been amended during	the vear?			Yes	[] No	[]	
		, ,	,	, ,						. ,	
		s Department all forms of benefit co			ion and all of the laws, rules and regulation		Yes	[] No	[]	
32.1	State whether all or a	portion of the regular insurance co	ontributions were waive	d during the cur	rent year under premium-paying certificate	es					
		ting attained age or membership re	quirements.				Yes] No		
	•	al reserve included in Exhibit 5?				Yes [] No	[] N/A	[]	
33.1	Has the reporting entit	y reinsured, amalgamated with, or	absorbed any company	, order, society, o	or association during the year?		Yes	[] No	[]	
33.2	trustee, or any other	er person, or firm, corporation, soon ny nature whatsoever in connection	ciety or association, rece	eived or is to rec	d, by means of which any officer, director, seive any fee, commission, emolument, or ce, amalgamation, absorption, or transfer	Yes [] No	.]] N/A	[]	
34.		rmer officer, director, trustee, income whatsoever against this reporting			rm, corporation, society or association, ar	ny	Yes	ſ	1 No	, []	
35.1	Ť	tity have outstanding assessments	•		· ·		Yes	[] No		
		e of the original lien and the total ou	· ·		·		. 50		,	. 1	
		Date			Outstanding Lien Amount						

FIVE-YEAR HISTORICAL DATA

Show amounts in whole dollars only, no cents; show percentages to one decimal place, i.e., 17.6. \$000 omitted for amounts of life insurance

	\$000 omitted for an	nounts of life insurance	2	4	
	1 2020	2 2019	3 2018	4 2017	5 2016
Life Insurance in Force					
(Exhibit of Life Insurance)					
Ordinary-whole life and endowment (Line 34, Col. 4)	255,203	211,568	161,941	102,112	52,294
2. Ordinary-term (Line 21, Col. 4, less Line 34, Col. 4) .					
3. Credit life (Line 21, Col. 6)					
4. Group, excluding FEGLI/SGLI (Line 21, Col. 9 less Lines 43 & 44, Col. 4)					
5. Industrial (Line 21, Col. 2)					
6. FEGLI/SGLI (Lines 43 & 44, Col. 4)					
7. Total (Line 21, Col. 10)	255,203	211,568	161,941	102,112	52,294
7.1 Total in force for which VM-20 deterministic/ stochastic reserves are calculated					ХХХ
New Business Issued (Exhibit of Life Insurance)					
8. Ordinary-whole life and endowment (Line 34, Col. 2)					
9. Ordinary-term (Line 2, Col. 4, less Line 34, Col. 2)					
10. Credit life (Line 2, Col. 6)					
11. Group (Line 2, Col. 9)					
12. Industrial (Line 2, Col. 2)					
13. Total (Line 2, Col. 10)					
Premium Income - Lines of Business (Exhibit 1 – Part 1)					
14. Industrial life (Line 20.4, Col. 2)	131 752 857	133 574 173	132 075 162	132 776 337	132,641,535
15.2 Ordinary individual annuities (Line 20.4, Col. 4)		1			
16. Credit life, (group and individual) (Line 20.4, Col. 4)					
17.1 Group life insurance (Line 20.4, Col. 6)					
17.2 Group annuities (Line 20.4, Col. 7)					
18.1 A & H-group (Line 20.4, Col. 8)				i	
18.2 A & H-credit (group and individual) (Line 20.4, Col.					
18.3 A & H-other (Line 20.4, Col. 10)					
19. Aggregate of all other lines of business (Line 20.4,					
Col. 11)			==		
20. Total	131, /52,85/	133,574,173	132,975,162	132,776,337	132,641,535
Balance Sheet (Pages 2 and 3)					
21. Total admitted assets excluding Separate Accounts					
, , ,	2,404,381,349	2,190,715,589	2, 104, 830, 586	1,942,914,453	1,632,931,886
22. Total liabilities excluding Separate Accounts business (Page 3, Line 26)	2 351 205 307	2,128,201,834	2 028 411 324	1 850 518 554	1 510 605 085
23. Aggregate life reserves (Page 3, Line 1)		2,104,099,026			1,508,564,172
23.1 Excess VM-20 deterministic/stochastic reserve over					, ,000,004,172
NPR related to Line 7.1					XXX
24. Aggregate A & H reserves (Page 3, Line 2)					
25. Deposit-type contract funds (Page 3, Line 3)					
26. Asset valuation reserve (Page 3, Line 24.01)		418,595			453,744
27. Capital (Page 3, Lines 29 & 30)		100,000			100,000
28. Surplus (Page 3, Line 37)	52,985,952	62,413,755	76,319,262	92,295,900	113,225,901
Cash Flow (Page 5)	(00,005,005)	(40.700.44)	(04 077 470)	// 000 700	/40 404 045
29. Net cash from operations (Line 11)	(26,265,205)	(16,723,141)	(34,277,476)	(4,088,732)	(12,101,214)
Risk-Based Capital Analysis 30. Total adjusted capital	E2 470 207	62,932,350	76 004 100	02 056 522	110 770 645
31. Authorized control level risk-based capital		12,274,147			8,313,432
Percentage Distribution of Cash, Cash Equivalents and	080,180,01	12,214,141	10,000,044	1 ,131 ,024	0,313,432
Invested Assets (Page 2, Col. 3) (Line No./Page 2, Line 12, Col. 3) x 100.0					
32. Bonds (Line 1)		79.4	93.4	94.6	95.4
33. Stocks (Lines 2.1 and 2.2)	3.3	2.4	2.5	1.7	1.7
34. Mortgage loans on real estate (Lines 3.1 and 3.2)	i	i	i		
35. Real estate (Lines 4.1, 4.2 and 4.3)					
36. Cash, cash equivalents and short-term investments (Line 5)					1.9
37. Contract loans (Line 6)					
38. Derivatives (Page 2, Line 7)					
39. Other invested assets (Line 8)					1.1
40. Receivables for securities (Line 9)					
41. Securities lending reinvested collateral assets (Line 10)					
42. Aggregate write-ins for invested assets (Line 11)					
43. Cash, cash equivalents and invested assets (Line 12)	100.0	100.0	100.0	100.0	100.0
14)	100.0	100.0	100.0	100.0	100.0

FIVE-YEAR HISTORICAL DATA

(Continued) 2020 2019 2018 2017 2016 Investments in Parent, Subsidiaries and Affiliates 44. Affiliated bonds (Sch. D Summary, Line 12, Col. 1) 45. Affiliated preferred stocks (Sch. D Summary, Line 18, Col. 1) .. 46. Affiliated common stocks (Sch. D Summary, Line 24, Col. 1) .. 47. Affiliated short-term investments (subtotal included in Schedule DA Verification, Col. 5, Line 10) 48. Affiliated mortgage loans on real estate 49. All other affiliated . 50. Total of above Lines 44 to 49 51. Total investment in parent included in Lines 44 to 49 above. Total Nonadmitted and Admitted Assets 52. Total nonadmitted assets (Page 2, Line 28, Col. 2) 53. Total admitted assets (Page 2, Line 28, Col. 3) .2.404.381.349 2.190.715.589 2.104.830.586 .1.942.914.453 .1.632.931.886 **Investment Data** 54. Net investment income (Exhibit of Net Investment .39.750.136 22.365.206 .3.438.215 4.246.579 .29.632.762 Income). 55. Realized capital gains (losses) (Page 4, Line 34, Column 1).. 56. Unrealized capital gains (losses) (Page 4, Line 38, Column 1).. 57. Total of above Lines 54, 55 and 56 3,438,215 4,246,579 39,750,136 29,632,762 22,365,206 Benefits and Reserve Increase (Page 6) 58. Total contract/certificate benefits-life (Lines 10, 11, 12, 13, 14 and 15, Col. 1 minus Lines 10, 11, 12, 13, 14 and 15, Cols. 6, 7 and 8)9,090,316 .3,418,813 ..1,036,708 .539,491 .605,669 59. Total contract/certificate benefits-A & H (Lines 13 & 14, Col. 6) ... 60. Increase in life reserves-other than group and annuities (Line 19, Col. 2) 222,627,495 82.785.105 203.222.719 309.527.030 239.965.835 61. Increase in A & H reserves (Line 19, Col. 6) 62. Dividends to policyholders and refunds to members (Line 30, Col. 1). Operating Percentages 63. Insurance expense percent (Page 6, Col. 1, Lines 21, 22 & 23 less Line 6)/(Page 6 Col. 1, Line 1 plus Exhibit 7, Col. 2, Line 2) x 100.00 14 2 10.8 9.6 7.8 5.9 64. Lapse percent (ordinary only) [(Exhibit of Life Insurance, Column 4, Lines 14 & 15) / ½ (Exhibit of Life Insurance, Column 4, Lines 1 & 21)] x 100.00 65. A & H loss percent (Schedule H, Part 1, Lines 5 & 6, 66. A & H cost containment percent (Schedule H, Part 1, Line 4, Col. 2) 67. A & H expense percent excluding cost containment expenses (Schedule H, Part 1, Line 10, Col. 2) A & H Claim Reserve Adequacy 68. Incurred losses on prior years' claims-group health (Sch. H, Part 3, Line 3.1, Col. 2) 69. Prior years' claim liability and reserve-group health (Sch. H, Part 3, Line 3.2, Col. 2) 70. Incurred losses on prior years' claims-health other than group (Sch. H, Part 3, Line 3.1, Col. 1 less Col. 2) 71. Prior years' claim liability and reserve-health other than group (Sch. H, Part 3, Line 3.2, Col. 1 less Col. 2) Net Gains From Operations After Dividends to Policyholders/Members' Refunds and Federal Income Taxes by Lines of Business (Page 6.x, Line 33) 72. Industrial life (Page 6.1, Col. 2) ... 73. Ordinary-life (Page 6.1, Col. 1 less Cols. 2, 10 and 12) ..(59,973,332) .85,496,871 ...(137,330,515) ..(77,713,872) ...(34,668,674) 74. Ordinary-individual annuities (Page 6, Col. 4)... 75. Ordinary-supplementary contracts XXX 76. Credit life (Page 6.1, Col. 10 plus Page 6.2, Col. 7) 77. Group life (Page 6.2, Col.1 Less Cols. 7 and 9) ... 78. Group annuities (Page 6, Col. 5) 79. A & H-group (Page 6.5, Col. 3) 80. A & H-credit (Page 6.5, Col. 10) .. 81. A & H-other (Page 6.5, Col. 1 less Cols. 3 and 10). 82. Aggregate of all other lines of business(Page 6, Col. 8) 83. Fraternal (Page 6, Col. 7)... 84. Total (Page 6, Col. 1) (59,973,332)85,496,871 (34,668,674) (137, 330, 515)(77,713,872)

NOTE: If a party to a merger, have the two most recent years of this exhibit been restated due to a merger in compliance with the disclosure requirements of SSAP No. 3—Accounting Changes and Correction of Errors?

Yes [] No [] If no, please explain



DIRECT BUSINESS IN THE STATE OF Consolidated

DURING THE YEAR 2020

DIRECT PREMIUMS AND ANNUTY CONSIDERATIONS Ordinary 1. Life insurance 2. Annuity considerations 3. Deposity-type contract funds 4. Other considerations 5. Totals (Sum of Lines 1 to 4) DIRECT DIVIDENDS TO POLICYHOLDERS/REFUNDS Life insurance: 6.1 Palid in cash or left on deposit 6.2 Applied to pay renewal premiums 6.3 Applied to provide paid-up additions or shorten the endowment or premium-paying period 6.4 Other 7.1 Palid in cash or left on deposit 7.2 Applied to provide paid-up annuities 7.3 Other 7.4 Totals (Sum of Lines 6.1 to 6.4) Annuities: 7.5 Totals (Sum of Lines 6.5 + 7.4) DIRECT CLAIMS AND BENEFITS PAID 9. Death benefits 10. Metured endowments 11. Annuity benefits 12. Surrender values and withdrawals for life contracts 13. Aggregate write-ins for miscellaneous direct claims and benefits paid 14. All other benefits, except accident and health 15. Totals DETAILS OF WRITE-INS 1301. 1302. 1309. Total (Lines 101 through 1303 + 1398) (Line 13 above)	NAIC (Group Code 00431	LIFE	INSURANC	E	NAIC Company	Code 00000
1. Life insurance 2. Annuity considerations 3. Deposit-type contract funds 4. Other considerations 5. Totals (Sum of Lines 1 to 4) DIRECT DIVIDENDS TO POLICYHOLDERS/REFUNDS TO MEMBERS Life insurance: 6. 1 Paid in cash or left on deposit 6. 2 Applied to pay renewal premiums 6.3 Applied to provide paid-up additions or shorten the endowment or premium-paying period 6.4 Other 6.5 Totals (Sum of Lines 6, 1 to 6, 4) Annuities: 7.1 Paid in cash or left on deposit 7.2 Applied to provide paid-up annuities 7.3 Other 7.4 Totals (Sum of Lines 7, 1 to 7, 3). 8. Grand Totals (Lines 6, 5 + 7, 4) DIRECT CLAIMS AND BENEFITS PAID 9. Death benefits 10. Matured endowments 11. Annuity benefits 12. Surrender values and withdrawals for life contracts 13. Aggregate write-in-s for miscellaneous direct claims and benefits paid 14. All other benefits, except accident and health 15. Totals DETAILS OF WRITE-INS 1998. Summary of remaining write-ins for Line 13 from overflow page			1	2	3	4	5
1. Life insurance 2. Annuity considerations 3. Deposit-type contract funds 4. Other considerations 5. Totals (Sum of Lines 1 to 4) DIRECT DIVIDENDS TO POLICYHOLDERS/REFUNDS TO MEMBERS Life insurance: 6. I Paid in cash or left on deposit 6. 2 Applied to provide paid-up additions or shorten the endowment or premium-paying period 6. 4 Other 6. 5 Totals (Sum of Lines 6.1 to 6.4) Annuities: 7.1 Paid in cash or left on deposit 7.2 Applied to provide paid-up annuities 7.3 Other 7.4 Totals (Sum of Lines 6.1 to 6.5 7. 4) DIRECT CLAIMS AND BENEFITS PAID 9. Death benefits 10. Matured endowments 11. Annuity benefits 12. Surrender values and withdrawals for life contracts. 12. Surrender values and withdrawals for life contracts. 13. Aggregate write-ins for miscellaneous direct claims and benefits paid 14. All other benefits, except accident and health 15. Totals DETAILS OF WRITE-INS 3031. 3032. 3039. Summary of remaining write-ins for Line 13 from overflow page		AND ANNUITY CONSIDERATIONS	0 "				-
2. Annuity considerations		1.0	Ordinary	and Individual)	Group	Industrial	lotal
3. Deposit-type contract funds 4. Other considerations 5. Totals (Sum of Lines 1 to 4) DIRECT DIVIDENDS TO POLICYHOLDERS/REFUNDS TO MEMBERS Life insurance: 6.1 Paid in cash or left on deposit 6.2 Applied to pay renewal premiums 6.3 Applied to provide paid-up additions or shorten the endowment or premium-paying period 6.4 Other 6.5 Totals (Sum of Lines 6.1 to 6.4) Annutites: 7.1 Paid in cash or left on deposit 7.2 Applied to provide paid-up annutites 7.3 Other 7.4 Totals (Sum of Lines 7.1 to 7.3) 8. Grand Totals (Lines 6.5 + 7.4) DIRECT CLAIMS AND BENEFITS PAID 9. Death benefits 10. Matured endowments 11. Annuity benefits 12. Surrender values and withdrawals for life contracts. 13. Aggregate write-ins for miscellaneous direct claims and benefits paid 1.4. All other benefits, except accident and health 15. Totals DETAILS OF WRITE-INS DETAILS OF WRITE-INS 1930. 1930. Summary of remaining write-ins for Line 13 from overflow page.	1.	Life insurance					
4. Other considerations				VVV		vvv	
5. Totals (Sum of Lines 1 to 4) DIRECT DIVIDENDS TO POLICYHOLDERS/REFUNDS If e insurance: 6.1 Paid in cash or left on deposit. 6.2 Applied to pay renewal premiums 6.3 Applied to provide paid-up additions or shorten the endowment or premium-paying period. 6.4 Other. 6.5 Totals (Sum of Lines 6.1 to 6.4). Annuties: 7.1 Paid in cash or left on deposit. 7.2 Applied to provide paid-up annutites. 7.3 Other. 7.4 Totals (Sum of Lines 7.1 to 7.3). 8. Grand Totals (Lines 6.5 + 7.4) DIRECT CLAIMS AND BENEFITS PAID 9. Death benefits. 10. Matured endowments. 11. Annuity benefits. 12. Surrender values and withdrawals for life contracts. 13. Aggregate write-ins for miscellaneous direct claims and benefits paid. 14. All other benefits, except accident and health. 15. Totals DETAILS OF WRITE-INS DETAILS OF WRITE-INS Summary of remaining write-ins for Line 13 from overflow page.				 			
DIRECT DIVIDENDS TO POLICYHOLDERS/REFUNDS TO MEMBERS Life insurance: 6.1 Paid in cash or left on deposit 6.2 Applied to pay renewal premiums 6.3 Applied to provide paid-up additions or shorten the endowment or premium-paying period 6.4 Other 6.5 Totals (Sum of Lines 6.1 to 6.4) Annutites: 7.1 Paid in cash or left on deposit 7.2 Applied to provide paid-up annutites 7.3 Other 7.4 Totals (Sum of Lines 7.1 to 7.3) 8. Grand Totals (Lines 6.5 + 7.4) DIRECT CLAIMS AND BENEFITS PAID 9. Death benefits 10. Matured endowments 11. Annuity benefits 12. Surrender values and withdrawals for life contracts. 13. Aggregate write-ins for miscellaneous direct claims and benefits paid 14. All other benefits, except accident and health 15. Totals DETAILS OF WRITE-INS 1300. 1301. 1301. 1302. 1303. 13098. Summary of remaining write-ins for Line 13 from overflow page.							
TO MEMBERS Life insurance: 6.1 Paid in cash or left on deposit. 6.2 Applied to pay renewal premiums 6.3 Applied to provide paid-up additions or shorten the endowment or premium-paying period. 6.4 Other 6.5 Totals (Sum of Lines 6.1 to 6.4). Annutities: 7.1 Paid in cash or left on deposit. 7.2 Applied to provide paid-up annutities. 7.3 Other 7.4 Totals (Sum of Lines 7.1 to 7.3). 8. Grand Totals (Lines 6.5 + 7.4) DIRECT CLAIMS AND BENEFITS PAID 9. Death benefits 10. Matured endowments. 11. Annuity benefits. 12. Surrender values and withdrawals for life contracts. 13. Aggregate write-ins for miscellaneous direct claims and benefits paid. 14. All other benefits, except accident and health 15. Totals DETAILS OF WRITE-INS 1300. 1301. 1302. 1303. 1308. Summary of remaining write-ins for Line 13 from overflow page.	5.						
6.1 Paid in cash or left on deposit 6.2 Applied to pay renewal premiums 6.3 Applied to provide paid-up additions or shorten the endowment or premium-paying period 6.4 Other 6.5 Totals (Sum of Lines 6.1 to 6.4) Annutities: 7.1 Paid in cash or left on deposit 7.2 Applied to provide paid-up annutities 7.3 Other 7.4 Totals (Sum of Lines 7.1 to 7.3) 8. Grand Totals (Lines 6.5 + 7.4) DIRECT CLAIMS AND BENEFITS PAID 9. Death benefits 10. Matured endowments 11. Annutly benefits 12. Surrender values and withdrawals for life contracts. 13. Aggregate write-ins for miscellaneous direct claims and benefits paid. 14. All other benefits, except accident and health 15. Totals DETAILS OF WRITE-INS 1303. 1303. 1308. Summary of remaining write-ins for Line 13 from overflow page.		TO MEMBERS					
6.2 Applied to pay renewal premiums 6.3 Applied to provide paid-up additions or shorten the endowment or premium-paying period 6.4 Other 6.5 Totals (Sum of Lines 6.1 to 6.4) Annuities: 7.1 Paid in cash or left on deposit 7.2 Applied to provide paid-up annuities 7.3 Other 7.4 Totals (Sum of Lines 7.1 to 7.3) 8. Grand Totals (Lines 6.5 + 7.4) DIRECT CLAIMS AND BENEFITS PAID 9. Death benefits 10. Matured endowments 11. Annuity benefits 12. Surrender values and withdrawals for life contracts 13. Aggregate write-ins for miscellaneous direct claims and benefits paid 14. All other benefits, except accident and health 15. Totals DETAILS OF WRITE-INS 1301. 1302. 1303. 1398. Summary of remaining write-ins for Line 13 from overflow page		=					
6.3 Applied to provide paid-up additions or shorten the endowment or premium-paying period 6.4 Other 6.5 Totals (Sum of Lines 6.1 to 6.4) Annuities: 7.1 Paid in cash or left on deposit 7.2 Applied to provide paid-up annuities 7.3 Other 7.4 Totals (Sum of Lines 7.1 to 7.3) 8. Grand Totals (Lines 6.5 + 7.4) DIRECT CLAIMS AND BENEFITS PAID 9. Death benefits 10. Matured endowments 11. Annuity benefits 12. Surrender values and withdrawals for life contracts 13. Aggregate write-ins for miscellaneous direct claims and benefits paid 14. All other benefits, except accident and health 15. Totals DETAILS OF WRITE-INS 1301. 1302. 1303. 1398. Summary of remaining write-ins for Line 13 from overflow page							
endowment or premium-paying period 6.4 Other 6.5 Totals (Sum of Lines 6.1 to 6.4) Annuities: 7.1 Paid in cash or left on deposit 7.2 Applied to provide paid-up annuities 7.3 Other 7.4 Totals (Sum of Lines 7.1 to 7.3) 8. Grand Totals (Lines 6.5 + 7.4) DIRECT CLAIMS AND BENEFITS PAID 9. Death benefits 10. Matured endowments 11. Annuity benefits 12. Surrender values and withdrawals for life contracts. 13. Aggregate write-ins for miscellaneous direct claims and benefits paid 14. All other benefits, except accident and health 15. Totals DETAILS OF WRITE-INS 1301. 1302. 1303. Summary of remaining write-ins for Line 13 from overflow page.							
6.4 Other 6.5 Totals (Sum of Lines 6.1 to 6.4) Annutites: 7.1 Paid in cash or left on deposit 7.2 Applied to provide paid-up annutites 7.3 Other 7.4 Totals (Sum of Lines 7.1 to 7.3) 8. Grand Totals (Lines 6.5 + 7.4) DIRECT CLAIMS AND BENEFITS PAID 9. Death benefits 10. Matured endowments 11. Annuity benefits 12. Surrender values and withdrawals for life contracts. 13. Aggregate write-ins for miscellaneous direct claims and benefits paid 14. All other benefits, except accident and health 15. Totals DETAILS OF WRITE-INS 1301. 1302. 1303. Summary of remaining write-ins for Line 13 from overflow page.							
7.1 Paid in cash or left on deposit 7.2 Applied to provide paid-up annuities 7.3 Other 7.4 Totals (Sum of Lines 7.1 to 7.3) 8. Grand Totals (Lines 6.5 + 7.4) DIRECT CLAIMS AND BENEFITS PAID 9. Death benefits 10. Matured endowments 11. Annuity benefits 12. Surrender values and withdrawals for life contracts. 13. Aggregate write-ins for miscellaneous direct claims and benefits paid. 14. All other benefits, except accident and health 15. Totals DETAILS OF WRITE-INS 1302. 1303. 1398. Summary of remaining write-ins for Line 13 from overflow page.		endowment or premium-paying period					
7.1 Paid in cash or left on deposit 7.2 Applied to provide paid-up annuities 7.3 Other 7.4 Totals (Sum of Lines 7.1 to 7.3) 8. Grand Totals (Lines 6.5 + 7.4) DIRECT CLAIMS AND BENEFITS PAID 9. Death benefits 10. Matured endowments 11. Annuity benefits 12. Surrender values and withdrawals for life contracts. 13. Aggregate write-ins for miscellaneous direct claims and benefits paid. 14. All other benefits, except accident and health 15. Totals DETAILS OF WRITE-INS 1302. 1303. 1398. Summary of remaining write-ins for Line 13 from overflow page.		6.4 Other		···· B			
7.1 Paid in cash or left on deposit 7.2 Applied to provide paid-up annuities 7.3 Other 7.4 Totals (Sum of Lines 7.1 to 7.3) 8. Grand Totals (Lines 6.5 + 7.4) DIRECT CLAIMS AND BENEFITS PAID 9. Death benefits 10. Matured endowments 11. Annuity benefits 12. Surrender values and withdrawals for life contracts. 13. Aggregate write-ins for miscellaneous direct claims and benefits paid. 14. All other benefits, except accident and health 15. Totals DETAILS OF WRITE-INS 1302. 1303. 1398. Summary of remaining write-ins for Line 13 from overflow page.		6.5 Totals (Sum of Lines 6.1 to 6.4)	\				
7.2 Applied to provide paid-up annuities 7.3 Other 7.4 Totals (Sum of Lines 7.1 to 7.3) 8. Grand Totals (Lines 6.5 + 7.4) DIRECT CLAIMS AND BENEFITS PAID 9. Death benefits 10. Matured endowments 11. Annuity benefits 12. Surrender values and withdrawals for life contracts. 13. Aggregate write-ins for miscellaneous direct claims and benefits paid 14. All other benefits, except accident and health 15. Totals DETAILS OF WRITE-INS 1301. 1302. 1303. 1398. Summary of remaining write-ins for Line 13 from overflow page.		Amunes.					
7.3 Other 7.4 Totals (Sum of Lines 7.1 to 7.3) 8. Grand Totals (Lines 6.5 + 7.4) DIRECT CLAIMS AND BENEFITS PAID 9. Death benefits 10. Matured endowments 11. Annuity benefits 12. Surrender values and withdrawals for life contracts 13. Aggregate write-ins for miscellaneous direct claims and benefits paid 14. All other benefits, except accident and health 15. Totals DETAILS OF WRITE-INS 1301. 1302. 1303. 1398. Summary of remaining write-ins for Line 13 from overflow page.				·			
7.4 Totals (Sum of Lines 7.1 to 7.3) 8. Grand Totals (Lines 6.5 + 7.4) DIRECT CLAIMS AND BENEFITS PAID 9. Death benefits 10. Matured endowments 11. Annuity benefits 12. Surrender values and withdrawals for life contracts. 13. Aggregate write-ins for miscellaneous direct claims and benefits paid 14. All other benefits, except accident and health 15. Totals DETAILS OF WRITE-INS 1301. 1302. 1308. Summary of remaining write-ins for Line 13 from overflow page.							
8. Grand Totals (Lines 6.5 + 7.4) DIRECT CLAIMS AND BENEFITS PAID 9. Death benefits 10. Matured endowments 11. Annuity benefits 12. Surrender values and withdrawals for life contracts. 13. Aggregate write-ins for miscellaneous direct claims and benefits paid 14. All other benefits, except accident and health 15. Totals DETAILS OF WRITE-INS 1301. 1302. 1398. Summary of remaining write-ins for Line 13 from overflow page.							
DIRECT CLAIMS AND BENEFITS PAID 9. Death benefits 10. Matured endowments 11. Annuity benefits 12. Surrender values and withdrawals for life contracts 13. Aggregate write-ins for miscellaneous direct claims and benefits paid 14. All other benefits, except accident and health 15. Totals DETAILS OF WRITE-INS 1301. 1302. 1398. Summary of remaining write-ins for Line 13 from overflow page.	۵						
9. Death benefits 10. Matured endowments 11. Annuity benefits 12. Surrender values and withdrawals for life contracts 13. Aggregate write-ins for miscellaneous direct claims and benefits paid 14. All other benefits, except accident and health 15. Totals DETAILS OF WRITE-INS 1301. 1302. 1308. Summary of remaining write-ins for Line 13 from overflow page.	0.						
10. Matured endowments 11. Annuity benefits 12. Surrender values and withdrawals for life contracts 13. Aggregate write-ins for miscellaneous direct claims and benefits paid 14. All other benefits, except accident and health 15. Totals DETAILS OF WRITE-INS 1301. 1302. 1308. Summary of remaining write-ins for Line 13 from overflow page.	٥						
11. Annuity benefits							
12. Surrender values and withdrawals for life contracts. 13. Aggregate write-ins for miscellaneous direct claims and benefits paid. 14. All other benefits, except accident and health 15. Totals DETAILS OF WRITE-INS 1301. 1302. 1303. 1398. Summary of remaining write-ins for Line 13 from overflow page.				1			
13. Aggregate write-ins for miscellaneous direct claims and benefits paid							
benefits paid							
14. All other benefits, except accident and health 15. Totals DETAILS OF WRITE-INS 1301. 1302. 1303. 1398. Summary of remaining write-ins for Line 13 from overflow page.	10.						
15. Totals DETAILS OF WRITE-INS 1301. 1302. 1303. 1398. Summary of remaining write-ins for Line 13 from overflow page.	14.			i i			
1301							
1302. 1303. 1398. Summary of remaining write-ins for Line 13 from overflow page.		DETAILS OF WRITE-INS					
1302. 1303. 1398. Summary of remaining write-ins for Line 13 from overflow page.	1301.						
1303	1302.						
page	1303.						
page	1398.	Summary of remaining write-ins for Line 13 from overflow					
1399. Total (Lines 1301 through 1303 + 1398) (Line 13 above)		page				ļ	
	1399.	Total (Lines 1301 through 1303 + 1398) (Line 13 above)					

				edit Life		_				
	0	rdinary	(Group a	nd Individual)	(Group	In	dustrial		Total
DIRECT DEATH	1	2	3	4	5	6	7	8	9	10
BENEFITS AND MATURED			No. of							
	No. of Pols.		Ind. Pols.&		No. of		No. of Pols.		No. of Pols.	
INCURRED	& Certifs.	Amount	Gr. Certifs.	Amount	Certifs.	Amount	& Certifs.	Amount	& Certifs.	Amount
16. Unpaid December 31, prior year										
17. Incurred during current										
year										
Settled during current year:	:									
18.1 By payment in full										
18.2 By payment on										
compromised claims				<u></u>	ļ <u></u> <u></u>	<u></u>				
18.3 Totals paid										
18.4 Reduction by			 							
18.4 Reduction by compromise					ļ					
18.5 Amount rejected					ļ .					
18.6 Total settlements					ļ .					
19. Unpaid Dec. 31, current										
year (16 + 17 - 18.6)										
POLICY EXHIBIT					No. of Policies					
20. In force December 31,				(a)						
prior year					<u> </u>					
21. Issued during year					<u> </u>					
22. Other changes to in force (Net)										
23. In force December 31				(a)						
of current year										
a) Includes Individual Credit I	ife Insurance	e: prior year \$,cl	irrent vear \$				•	

Includes Group Credit Life Insurance: Loans less than or equal to 60 months at issue, prior year \$, current year \$ Loans greater than 60 months at issue BUT NOT GREATER THAN 120 MONTHS prior year \$, current year \$, current year \$

ACCIDENT AND HEALTH INSURANCE

ACCIL					
	1	2	3	4	5
			Policyholder Dividends		
			Paid, Refunds to		
		Direct Premiums	Members or Credited		Direct Losses
	Direct Premiums	Earned	on Direct Business	Direct Losses Paid	Incurred
24. Group policies (b)					
24.1 Federal Employees Health Benefits Plan premium (b). 24.2 Credit (Group and Individual)					
24.2 Credit (Group and Individual)			<u> </u>		
24.3 Collectively renewable policies/certificates (b).					
24.4 Medicare Title XVIII exempt from state taxes or fees					
Other Individual Policies:					
25.1 Non-cancelable (b)					
25.2 Guaranteed renewable (b)					
25.3 Non-renewable for stated reasons only (b)					
25.4 Other accident only					
25.5 All other (b)					
25.6 Totals (sum of Lines 25.1 to 25.5)					
26. Totals (Lines 24 + 24.1 + 24.2 + 24.3 + 24.4 + 25.6)			I		

indemnity only products

EXHIBIT OF LIFE INSURANCE

	II	(\$000 Omitted for Amounts of Life Insurance) Industrial Ordinary Credit Life (Group and Individual) Group								40
<u> </u>				/			NI	Group		10
	1 Number of Policies	2 Amount of Insurance	3 Number of Policies	4 Amount of Insurance	5 Number of Individual Policies and Group Certificates	6 Amount of Insurance	7 Policies	ber of 8 Certificates	9 Amount of Insurance	Total Amount of Insurance
In force end of prior year	1 0110100	mouranoo	4,183	211,568	Continuated	modranos	1 0110100	Continuation	modranoo	211,56
Issued during year										
Reinsurance assumed			1,411	52,718						52,71
Revived during year										
Increased during year (net)										
6. Subtotals, Lines 2 to 5			1,411	52,718						52 , 71
7. Additions by dividends during year	XXX		XXX		XXX		XXX	XXX		
Aggregate write-ins for increases			ļļ.							
9. Totals (Lines 1 and 6 to 8)			5,594	264 , 286						264 , 28
Deductions during year:										
10. Death			123	9,082			XXX			9 , 08
11. Maturity			ļļ.				XXX			
12. Disability							XXX			
13. Expiry										
14. Surrender			ļļ.							
15. Lapse			ļļ.							
16. Conversion			ļļ.				XXX	XXX	XXX	
17. Decreased (net)			ļļ.							
18. Reinsurance			ļļ.							
19. Aggregate write-ins for decreases										
20. Totals (Lines 10 to 19)			123							9,08
21. In force end of year (b) (Line 9 minus Line 20)			. 5,471 . .	255,203						255,20
22. Reinsurance ceded end of year	XXX		XXX		XXX		XXX	XXX		
23. Line 21 minus Line 22	XXX		XXX	255,203	XXX	(a)	XXX	XXX		255,20
DETAILS OF WRITE-INS										
0801.										
0802.			l							
0803.			ll.		l					
0898. Summary of remaining write-ins for Line 8 from overflow page										
0899. Totals (Lines 0801 through 0803 plus 0898) (Line 8 above)										
1901.										
1902.								1		
1903.								1		
1998. Summary of remaining write-ins for Line 19 from overflow page										
1999. Totals (Lines 1901 through 1903 plus 1998) (Line 19 above)										

Elic, Acoldent and Fledith Companies Only.
(a) Group \$; Individual \$
Fraternal Benefit Societies Only:
(b) Paid-up insurance included in the final totals of Line 21 (including additions to certificates) number of certificates, Amount \$
Additional accidental death benefits included in life certificates were in amount \$
If not, how are such expenses met?

EXHIBIT OF LIFE INSURANCE

(\$000 Omitted for Amounts of Life Insurance) (Continued)

ADDITIONAL INFORMATION ON INSURANCE IN FORCE END OF YEAR

	Indu	<u>stri</u> al	Ordinary		
	1	2	3	4	
	I um et of Folice	Amount of Insurance	Number of Policies	Amount of Insurance	
24. Additions by dividends	X Y		XXX		
25. Other paid-up insurance					
26. Debit ordinary insurance	XXX	XXX			

ADDITIONAL INFORMATION ON ORDINARY INSURANCE

		uring Year in Line 2)	In Force End of Year (Included in Line 21)		
	1	2	3	4	
Term Insurance Excluding Extended Term Insurance	Number of Policies	Amount of Insurance	Number of Policies	Amount of Insurance	
27. Term policies-decreasing					
28. Term policies-other					
29. Other term insurance-decreasing	XXX		XXX		
30. Other term insurance	XXX		XXX		
31. Totals, (Lines 27 to 30)					
Reconciliation to Lines 2 and 21:					
32. Term additions	XXX		XXX		
33. Totals, extended term insurance	XXX	XXX			
34. Totals, whole life and endowment			5,471	255,203	
35. Totals (Lines 31 to 34)			5,471	255,203	

CLASSIFICATION OF AMOUNT OF INSURANCE BY PARTICIPATING STATUS


	Issued Du (included	ıring Year in Line 2)	In Force End of Year (included in Line 21)			
	1 Non-Participating	2 Participating	3 Non-Participating	4 Participating		
36. Industrial						
37. Ordinary			255, 203			
38. Credit Life (Group and Individual)						
39. Group						
40. Totals (Lines 36 to 39)			255,203			

ADDITIONAL INFORMATION ON CREDIT LIFE AND GROUP INSURANCE

	Credi	t Life	Gro	oup
	1	2	3	4
	Number of Individual	Amount	Number	Amount
	Policies and Group	of	of	of
	(a tifica es	Insurance	Certificates	Insurance
41. Amount of insurance included in Line 2 ceded to other companies	XX		XXX	
42. Number in force end of year if the number under shared groups is sourced.	JINL			
on a pro-rata basis		ХХХ		XXX
43. Federal Employees' Group Life Insurance included in Line 21				
44. Servicemen's Group Life Insurance included in Line 21				
45. Group Permanent Insurance included in Line 21				



BASIS OF CALCULATION OF ORDINARY TERM INSURANCE



POLICIES WITH DISABILITY PROVISIONS

		Industrial		Ordinary		Credit	Group	
	1	2	3	4	5	6	7 Number of	8
	Number of	Amount of	Number of	Amount of	Number of	Amount of	Certificate	Amount of
Disability Provision	Policies	Insurance	Policie	suran e	Policies	Insurance	s	Insurance
48. Waiver of Premium								
49. Disability Income			\\					
50. Extended Benefits			Χλλ	ХХХ				
51. Other								
52. Total		(a)		(a)		(a)		(a)

⁽a) See the Annual Audited Financial Reports section of the annual statement instructions.

EXHIBIT OF NUMBER OF POLICIES, CONTRACTS, CERTIFICATES, INCOME PAYABLE AND ACCOUNT VALUES IN FORCE FOR SUPPLEMENTARY CONTRACTS, ANNUITIES, ACCIDENT & HEALTH AND OTHER POLICIES

	SUPPLEMENTARY CONTRACTS			
	Ord	dinary	Gr	oup
	1	2	3	4
	Involving Life	Not Involving Life	Involving Life	Not Involving Life
	Contingencies	Contingencies	Contingencies	Contingencies
In force end of prior year				
2. Issued during year				
Reinsurance assumed				
4. Increased during year (net)	\			
Increased during year (net) Total (Lines 1 to 4)				
Deductions during year:				
6. Decreased (net)		Ţ		
7. Reinsurance ceded				
8. Totals (Lines 6 and 7)				
9. In force end of year (line 5 minus line 8)				
10. Amount on deposit		(a)]	(a)
11. Income now payable				
12. Amount of income payable	(a)	(a)	(a)	(a)

	ANNUITIES				
	Ord	linary	Group		
	1	2	3	4	
	Immediate	Deferred	Contracts	Certificates	
In force end of prior year					
Issued during year					
In force end of prior year Issued during year Reinsurance assumed					
4. Increased during year (net)					
5. Totals (Lines 1 to 4)					
Deductions during year:					
6. Decreased (net)					
Decreased (net) Reinsurance ceded	ノINL				
8. Totals (Lines 6 and 7)					
8. Totals (Lines 6 and 7) 9. In force end of year (line 5 minus line 8)					
Income now payable:					
10. Amount of income payable	(a)	XXX	XXX	(a)	
Deferred fully paid:					
11. Account balance	XXX	(a)	XXX	(a)	
Deferred not fully paid:					
12. Account balance	XXX	(a)	XXX	(a)	

		ACCIDENT ANI	HEALTH INSURAN	NCE			
	Gr	oup		Credit	Other		
	1 Certificates	2 Premiums in Force	3 Policies	4 Premiums in Force	5 Policies	6 Premiums in Force	
In force end of prior year Issued during year				i i			
3. Reinsurance assumed 4. Increased during year (net) 5. Tatala (Linea 1 to 1)		XXX		XXX		XXX	
5. Totals (Lines 1 to 4) Deductions during year:			/ N L	AAA		AAA	
Conversions Decreased (net)		XXX	XXX	XXX	XXX	XXXXXX	
Reinsurance ceded		XXX		XXX		XXX	
9. Totals (Lines 6 to 8) 10. In force end of year		XXX		XXX		XXX	
(line 5 minus line 9)		(a)		(a)		(a)	

DEPOSIT FUNDS AND DIVIDEND ACCUMULATIONS									
	1	2							
		Dividend							
	Deposit Funds	Accumulations							
	Contracts	Contracts							
In force end of prior year									
2. Issued during year									
3. Reinsurance assumed									
4. Increased during year (net)									
5. Totals (Lines 1 to 4)									
Deductions during year:									
6. Decreased (net)									
7. Reinsurance ceded									
8. Totals (Lines 6 and 7)									
9. In force end of year (line 5 minus line 8)		·							
10. Amount of account balance	(a)	(a)							

⁽a) See the Annual Audited Financial Reports section of the annual statement instructions.

FORM FOR CALCULATING THE INTEREST MAINTENANCE RESERVE

Interest Maintenance Reserve	
	1 Amount
Reserve as of December 31, prior year	892 , 153
Current year's realized pre-tax capital gains/(losses) of \$	646 ,713
Adjustment for current year's liability gains/(losses) released from the reserve	
4. Balance before reduction for amount transferred to Summary of Operations (Line 1 + Line 2 + Line 3)	1,538,866
5. Current year's amortization released to Summary of Operations (Amortization, Line 1, Column 4)	
6. Reserve as of December 31, current year (Line 4 minus Line 5)	1,403,299

	Amortization	2	3	4
Year of Amortization	Reserve as of December 31, Prior Year	Current Year's Realized Capital Gains/(Losses) Transferred into the Reserve Net of Taxes	Adjustment for Current Year's Liability Gains/(Losses) Released From the Reserve	Balance Before Reduction for Current Year's Amortization (Cols. 1+2+3)
1. 2020	104,258	31,309		135,567
2. 2021		65,233		153,251
3. 2022		67 , 444		140,891
4. 2023	62,208	69,656		131,864
5. 2024	56,294	71,429		127 ,723
6. 2025	51,756	73,640		125,397
7. 2026	46,064	70,000		116,064
8. 2027	43,234	59,492		102,726
9. 2028	42,646	48,507		91 , 153
10. 2029	40,529	37,411		77 ,940
11. 2030	36,997	26,066		63,063
12. 2031	34,436	18 , 108		52 , 544
13. 2032	31,220	14,095		45,315
14. 2033	28,071	9,833		37,904
15. 2034	24,862	5,363		30,225
16. 2035	22,320	813		23 , 133
17. 2036	20,039	(1,462)		18,578
18. 2037	18,115	(1,501)		16,614
19. 2038		(1,541)		15,252
20. 2039	14,692	(1,620)		13,072
21. 2040		(1,620)		10,628
22. 2041	9,169	(1,699)		7 , 471
23. 2042	6,467	(1,738)		4,729
24. 2043	3,700	(1,817)		1,883
25. 2044	1,793	(1,817)		(24)
26. 2045	1,258	(1,936)		(677)
27. 2046		(1,738)		(882)
28. 2047		(1,383)		(885)
29. 2048		(988)		(823)
30. 2049		(632)		(632)
31. 2050 and Later		(198)		(198)
32. Total (Lines 1 to 31)	892,153	646,713		1,538,866

ASSET VALUATION RESERVE

	7.002.	Default Component			Equity Component		
	1 Other Than Mortgage Loans	2 Mortgage Loans	3 Total (Cols. 1+2)	4 Common Stock	5 Real Estate and Other Invested Assets	6 Total (Cols. 4+5)	7 Total Amount (Cols. 3+6)
Reserve as of December 31, prior year	404,379		404,379		14,215	14,215	418,595
Realized capital gains/(losses) net of taxes-General Account							
Realized capital gains/(losses) net of taxes-Separate Accounts							
4. Unrealized capital gains/(losses) net of deferred taxes-General Account							
5. Unrealized capital gains/(losses) net of deferred taxes-Separate Accounts							
6. Capital gains credited/(losses charged) to contract benefits, payments or reserves							
7. Basic contribution	68,410		68,410		2,770	2,770	71,179
8. Accumulated balances (Lines 1 through 5 - 6 + 7)	472,789		472,789			16,985	489,774
9. Maximum reserve	370,220		370,220			14,215	384,435
10. Reserve objective	210,932		210,932		8,464	8,464	219,396
11. 20% of (Line 10 - Line 8)	(52,371)		(52,371)		(1,704)	(1,704)	(54,076)
12. Balance before transfers (Lines 8 + 11)	420,418		420 ,418			15,281	435 , 698
13. Transfers							
14. Voluntary contribution							
15. Adjustment down to maximum/up to zero	(50, 197)		(50, 197)		(1,066)	(1,066)	(51,263)
16. Reserve as of December 31, current year (Lines 12 + 13 + 14 + 15)	370,220		370,220		14,215	14,215	384,435

ح

ASSET VALUATION RESERVE (Continued) BASIC CONTRIBUTION, RESERVE OBJECTIVE AND MAXIMUM RESERVE CALCULATIONS DEFAULT COMPONENT

			1	2	3	4	Basi	c Contribution	Rese	erve Objective	Maxir	num Reserve
Line Num- ber	NAIC Designation	Description	Book/Adjusted Carrying Value	Reclassify Related Party Encumbrances	Add Third Party Encumbrances	Balance for AVR Reserve Calculations (Cols. 1+2+3)	5 Factor	6 Amount (Cols. 4x5)	7 Factor	8 Amount (Cols. 4x7)	9 Factor	10 Amount (Cols. 4x9)
		LONG-TERM BONDS										
1		Exempt Obligations		XXX	XXX							
2.1	1	NAIC Designation Category 1.A	4,218,172	XXX	ХХХ	4,218,172	0 .0005	2,109	0.0016	6,749	0.0033	13,920
2.2	1	NAIC Designation Category 1.B	498,039	ХХХ	XXX	498,039	0 .0005	249	0.0016	797	0 .0033	1,644
2.3	1	NAIC Designation Category 1.C	6,459,044	XXX	XXX	6,459,044	0 .0005		0.0016	10,334	0 .0033	21,315
2.4	1	NAIC Designation Category 1.D	4,532,540	XXX	XXX	4,532,540	0 .0005	2,266	0.0016	7,252	0.0033	14,957
2.5	1	NAIC Designation Category 1.E	6,864,855	XXX	XXX	6,864,855	0 .0005	3,432	0.0016	10,984	0 .0033l	22,654
2.6	1	NAIC Designation Category 1.F	4,941,118	ХХХ	XXX	4,941,118	0 .0005	2,471	0.0016	7 ,906	0 .0033	16,306
2.7	1	NAIC Designation Category 1.G	4,584,690	XXX	XXX	4,584,690	0 .0005	2,292	0.0016	7 , 336	0.0033	15,129
2.8		Subtotal NAIC 1 (2.1+2.2+2.3+2.4+2.5+2.6+2.7)	32,098,458	XXX	XXX	32,098,458		16,049		51,358	ļ	105,925
3.1	2	NAIC Designation Category 2.A	8,940,858	ХХХ	XXX	8,940,858	0.0021	18,776	0 .0064		0 .0106l	
3.2	2	NAIC Designation Category 2.B	10,590,677	XXX	XXX	10,590,677	0 .0021	22,240	0 .0064	67,780	0 .0106	112,261
3.3	2	NAIC Designation Category 2.C	3,402,001	ХХХ	XXX	3,402,001	0.0021	7 , 144	0 .0064	21,773	0.0106	36,061
3.4		Subtotal NAIC 2 (3.1+3.2+3.3)	22,933,536	ХХХ	XXX	22,933,536		48 , 160		146,775		243,095
4.1	3	NAIC Designation Category 3.A		XXX	XXX		0 .0099		0.0263		0 .0376l	
4.2	3	NAIC Designation Category 3.B		XXX	XXX		0 .0099		0.0263		0.0376	
4.3	3	NAIC Designation Category 3.C		XXX	XXX		0.0099		0.0263		0.0376	
4.4		Subtotal NAIC 3 (4.1+4.2+4.3)		XXX	XXX							
5.1	4	NAIC Designation Category 4.A		XXX	XXX		0.0245		0.0572		0 .0817	
5.2	4	NAIC Designation Category 4.B		XXX	ХХХ		0.0245		0.0572		0.0817	
5.3	4	NAIC Designation Category 4.C		XXX	XXX		0.0245		0.0572		0.0817	
5.4		Subtotal NAIC 4 (5.1+5.2+5.3)		XXX	XXX							
6.1	5	NAIC Designation Category 5.A		XXX	XXX		0.0630		0 . 1128		0 . 1880	
6.2	5	NAIC Designation Category 5.B		XXX	XXX		0.0630		0.1128		0.1880	
6.3	5	NAIC Designation Category 5.C		XXX	XXX		0.0630		0.1128		0 . 1880	
6.4		Subtotal NAIC 5 (6.1+6.2+6.3)		ХХХ	XXX							
7	6	NAIC 6		XXX	XXX				0.2370		0.2370	
8		Total Unrated Multi-class Securities Acquired by Conversion		XXX	XXX		XXX		XXX		XXX	
9		Total Long-Term Bonds (1+2.8+3.4+4.4+5.4+6.4+7+8)	55,031,994	XXX	XXX	55,031,994	XXX	64,210	XXX	198,132	XXX	349,020
		PREFERRED STOCKS										
10	1	Highest Quality		Lxxx	XXX	L	0.0005		0.0016		0.0033	
11	2	High Quality	2,000,000	XXX	XXX	2,000,000	0.0021	4,200	0.0064	12,800	0.0106	21,200
12	3	Medium Quality		ХХХ	XXX		0.0099		0.0263		0.0376	,
13	4	Low Quality		XXX	XXX		0 .0245		0.0572		0.0817	
14	5	Lower Quality		XXX	XXX		0.0630		0.1128		0 . 1880	
15	6	In or Near Default		ХХХ	XXX				0.2370		0.2370	
16		Affiliated Life with AVR		XXX	XXX							
17		Total Preferred Stocks (Sum of Lines 10 through 16)	2.000.000	XXX	XXX	2,000,000	XXX	4,200	XXX	12,800	XXX	21,200

ASSET VALUATION RESERVE (Continued) BASIC CONTRIBUTION, RESERVE OBJECTIVE AND MAXIMUM RESERVE CALCULATIONS DEFAULT COMPONENT

			1	2	3	4	Basic	Contribution	Rese	rve Objective	Maxim	num Reserve
Line Num-	NAIC		Book/Adjusted	Reclassify Related	Add Third Party	Balance for AVR Reserve Calculations	5	6 Amount	7	8 Amount	9	10 Amount
ber	Designation		Carrying Value	Party Encumbrances	Encumbrances	(Cols. 1+2+3)	Factor	(Cols. 4x5)	Factor	(Cols. 4x7)	Factor	(Cols. 4x9)
		SHORT-TERM BONDS										
18		Exempt Obligations		ХХХ	XXX				ļ		ļļ	
19.1	1	NAIC Designation Category 1.A		XXX	XXX		0 .0005		0.0016		0.0033	
19.2	1	NAIC Designation Category 1.B		XXX	XXX		0 .0005		0 .0016		L0 .0033L	
19.3	1	NAIC Designation Category 1.C		XXX	XXX		0 .0005		J0 .0016		L0.0033L	
19.4	1	NAIC Designation Category 1.D		XXX	XXX		0 .0005		0 .0016		0.0033	
19.5	1	NAIC Designation Category 1.E		XXX	XXX		0 .0005		0.0016		L0.0033L	
19.6	1	NAIC Designation Category 1.F		XXX	XXX		0 .0005		0.0016l		0.0033	
19.7	1	NAIC Designation Category 1.G		XXX	XXX		0 .0005		0.0016l		L0.0033L	
19.8		Subtotal NAIC 1 (19.1+19.2+19.3+19.4+19.5+19.6+19.7)		XXX	XXX						ļl	
20.1	2	NAIC Designation Category 2.A		XXX	XXX		0 .0021l		0 .0064		L0.0106L	
20.2	2	NAIC Designation Category 2.B		XXX	XXX		0 .0021		0.0064		0.0106L	
20.3	2	NAIC Designation Category 2.C		XXX	XXX		0 .0021		0.0064		0.0106	
20.4		Subtotal NAIC 2 (20.1+20.2+20.3)		XXX	ХХХ						ļl	
21.1	3	NAIC Designation Category 3.A		XXX	XXX		0 .0099l		0.0263l		L0.0376L	
21.2	3	NAIC Designation Category 3.B		XXX	XXX		0 .0099		0.0263		L0.0376L	
21.3	3	NAIC Designation Category 3.C		XXX	ХХХ		0 .0099		0.0263		L0.0376L	
21.4		Subtotal NAIC 3 (21.1+21.2+21.3)		XXX	ХХХ						<u> </u>	
22.1	4	NAIC Designation Category 4.A		XXX	XXX		0 .0245		0 .0572		l0.0817l	
22.2	4	NAIC Designation Category 4.B		XXX	ХХХ		0 .0245		0.0572		l0.0817l	
22.3	4	NAIC Designation Category 4.C		XXX	ХХХ		0 .0245		0.0572		l0.0817l	
22.4		Subtotal NAIC 4 (22.1+22.2+22.3)		XXX	ХХХ						ll	
23.1	5	NAIC Designation Category 5.A		XXX	XXX		0 .0630		0 . 1128l		l0.1880l	
23.2	5	NAIC Designation Category 5.B		XXXL	XXX	.1	0.0630		0.1128		L0.1880L	
23.3	5	NAIC Designation Category 5.C		XXX	XXX		0 .0630		0.1128		L0 . 1880 L	
23.4		Subtotal NAIC 5 (23.1+23.2+23.3)		XXX	XXX						ll	
24	6	NAIC 6		XXX	XXX				0.2370		0.2370	
25		Total Short-Term Bonds (18+19.8+20.4+21.4+22.4+23.4+24)		XXX	XXX		XXX		XXX		XXX	
		DERIVATIVE INSTRUMENTS										
26		Exchange Traded		XXX	XXX		0.0005		0.0016		0.0033	
27	1	Highest Quality		ХХХ	XXX		0 .0005	•	0.0016		10.0033	
28	ż	High Quality		XXX	XXX		0.0021		0.0064	•	0.0106	
29	3	Medium Quality		XXX	XXX	<u> </u>	0.0099		0.0263	•	0.0376	
30	4	Low Quality		XXX	XXX	†	0.0245		0.0572		0.0817	
31	5	Lower Quality		XXX	XXX	1	0.0630	•	0.1128		0.1880	
32	6	In or Near Default		XXX	XXX	1		•	0.2370		0.2370	
33	J	Total Derivative Instruments		XXX	XXX		XXX		XXX		XXX	
34			57.031.994	XXX	XXX	57.031.994	XXX	68.410	XXX	210,932	XXX	370,220
34		Total (Lines 9 + 17 + 25 + 33)	37,031,994	۸۸۸	۸۸۸	57,031,994	۸۸۸	1 00,410	٨٨٨	210,932	1 1	310,220

Č

ASSET VALUATION RESERVE (Continued) BASIC CONTRIBUTION, RESERVE OBJECTIVE AND MAXIMUM RESERVE CALCULATIONS DEFAULT COMPONENT

			1	2	3	4	Basic	Contribution	Rese	rve Objective	Maxim	um Reserve
			•	_		'	5	6	7	8	9	10
Line						Balance for AVR						
Num-	NAIC		Book/Adjusted	Reclassify Related	Add Third Party	Reserve Calculations		Amount		Amount		Amount
ber	Designation	Description	Carrying Value	Party Encumbrances	Encumbrances	(Cols. 1+2+3)	Factor	(Cols. 4x5)	Factor	(Cols. 4x7)	Factor	(Cols. 4x9)
		MORTGAGE LOANS										
		In Good Standing:										
35		Farm Mortgages - CM1 - Highest Quality			XXX	ļ	0.0011		0.0057		0.0074	
36		Farm Mortgages - CM2 - High Quality			XXX		0.0040		0.0114		0.0149	
37		Farm Mortgages - CM3 - Medium Quality			XXX		0.0069		0.0200		0.0257	
38		Farm Mortgages - CM4 - Low Medium Quality			XXX		0 .0120		0.0343		0 .0428	
39		Farm Mortgages - CM5 - Low Quality			XXX		0 .0183		0.0486		0.0628	
40		Residential Mortgages - Insured or Guaranteed			XXX		0 .0003		0.0007		0.0011	
41		Residential Mortgages - All Other			XXX		0 .0015		0.0034		0 .0046	
42		Commercial Mortgages - Insured or Guaranteed			XXX		0 .0003		0.0007		0.0011	
43		Commercial Mortgages - All Other - CM1 - Highest Quality			XXX		0 .0011		0.0057		0.0074	
44		Commercial Mortgages - All Other - CM2 - High Quality			XXX		0.0040		0.0114		0.0149	
45		Commercial Mortgages - All Other - CM3 - Medium Quality			XXX		0 .0069		0.0200		0.0257	
46		Commercial Mortgages - All Other - CM4 - Low Medium Quality			XXX		0 .0120		0.0343		0.0428	
47		Commercial Mortgages - All Other - CM5 - Low Quality			XXX		0.0183		0.0486		0.0628	
		Overdue, Not in Process:										
48		Farm Mortgages			XXX		0 .0480		0.0868		0.1371	
49		Residential Mortgages - Insured or Guaranteed			XXX		0 .0006		0.0014		0.0023	
50		Residential Mortgages - All Other			XXX		0.0029		0.0066		0.0103	
51		Commercial Mortgages - Insured or Guaranteed			XXX	ļ	0.0006		0.0014		0 .0023	
52		Commercial Mortgages - All Other			XXX		0 .0480		0.0868		0 . 1371	
		In Process of Foreclosure:										
53		Farm Mortgages			XXX	ļ			0.1942		0.1942	
54		Residential Mortgages - Insured or Guaranteed			XXX	ļ			0.0046		0 .0046	
55		Residential Mortgages - All Other			XXX				0.0149		0.0149	
56		Commercial Mortgages - Insured or Guaranteed			XXX				0.0046		0.0046	
57		Commercial Mortgages - All Other			XXX				0.1942		0.1942	
58		Total Schedule B Mortgages (Sum of Lines 35 through 57)			XXX		XXX		XXX		XXX	
59		Schedule DA Mortgages			XXX		0.0034		0.0114		0.0149	
60		Total Mortgage Loans on Real Estate (Lines 58 + 59)			XXX		XXX		XXX		XXX	

ASSET VALUATION RESERVE BASIC CONTRIBUTION, RESERVE OBJECTIVE AND MAXIMUM RESERVE CALCULATIONS EQUITY AND OTHER INVESTED ASSET COMPONENT

			1	2	3	4	BASIC CO	ONTRIBUTION	RESERV	E OBJECTIVE	MAXIMU	M RESERVE
Line Number	NAIC Designation	Description	Book/Adjusted Carrying Value	Reclassify Related Party Encumbrances	Add Third Party Encumbrances	Balance for AVR Reserve Calculations (Col. 1 + 2 + 3)	5 Factor	6 Amount (Cols. 4 x 5)	7 Factor	8 Amount (Cols. 4 x 7)	9 Factor	10 Amount (Cols. 4 x 9)
		COMMON STOCK										
1		Unaffiliated Public		XXX	XXX				0 . 1580 (a)		0 . 1580 (a)	
2		Unaffiliated Private		XXX	XXX				0 . 1945		0 . 1945	
3		Federal Home Loan Bank		XXX	XXX				0.0061		0.0097	
4		Affiliated Life with AVR		LXXX	XXX						ļ	
		Affiliated Investment Subsidiary:										
5		Fixed Income Exempt Obligations					XXX		XXX		ХХХ	
6		Fixed Income Highest Quality					XXX		XXX		XXX	
7		Fixed Income High Quality					XXX		XXX		XXX	
8		Fixed Income Medium Quality					XXX		XXX		L XXX I	
9		Fixed Income Low Quality					XXX		XXX		XXX	
10		Fixed Income Lower Quality					XXX		XXX		XXX	
11		Fixed Income In or Near Default					XXX		XXX		XXX	
12		Unaffiliated Common Stock Public							0.1580 ^(a)		0.1580 ^(a)	
13		Unaffiliated Common Stock Private							0.1945		0.1945	
14		Real Estate					(b)		(b)		(b)	
15		Affiliated-Certain Other (See SVO Purposes & Procedures Manual)		XXX	XXX				0.1580		0 . 1580	
16		Affiliated - All Other		XXX	XXX				0.1945		0.1945	
17		Total Common Stock (Sum of Lines 1 through 16)					XXX		XXX		XXX	
		REAL ESTATE					AAA		AAA		AMA	
18		Home Office Property (General Account only)							0.0912		0.0912	
19		Investment Properties							0.0912		0.0912	
20		Properties Acquired in Satisfaction of Debt							0.1337		0.1337	
21		Total Real Estate (Sum of Lines 18 through 20)					XXX		XXX		XXX	
		OTHER INVESTED ASSETS					ΛΛΛ		7///		AAA	
		INVESTMENTS WITH THE UNDERLYING CHARACTERISTICS OF BONDS										
22		Exempt Obligations		l xxx	XXX							
23	1	Highest Quality		XXX	XXX		0.0005		0.0016		0.0033	
23 24	2	High Quality		XXX	XXX		0.0003		0.0064		0.0106	
25	3	Medium Quality		XXX	XXX		0.0021		0.0263		0.0376	
25 26	4			XXX	XXX		0.0245		0.0572	·····	0.0817	
26 27	5	Low Quality Lower Quality	·····	XXX	XXX		0.0630		0.1128		0.1880	
	_	1		XXX	XXX				0.2370		0.2370	
28	6	In or Near Default					VVV					
29		Total with Bond Characteristics (Sum of Lines 22 through 28)	1	XXX	XXX		XXX	1	XXX	l	XXX	

ASSET VALUATION RESERVE (Continued) BASIC CONTRIBUTION, RESERVE OBJECTIVE AND MAXIMUM RESERVE CALCULATIONS EQUITY AND OTHER INVESTED ASSET COMPONENT

			1 11	2	3	1 1		ONTRIBUTION	RESEDV/	E OBJECTIVE	MAXIMI	M RESERVE
Line	NAIC		Pools/Adinot-	Reclassify Related	S Add Third Party	Balance for AVR Reserve Calculations	5	6	7	8	9	10 Amount
	Designation	Description	Book/Adjusted Carrving Value	Party Encumbrances	Encumbrances	(Col. 1 + 2 + 3)	Factor	Amount (Cols. 4 x 5)	Factor	Amount (Cols. 4 x 7)	Factor	(Cols. 4 x 9)
INGITIDE	Designation	INVESTMENTS WITH THE UNDERLYING	Carrying value	Liteuribiances	Liteumbrances	(001.11213)	i actor	(0013. 4 x 3)	1 actor	(0013. 4 x 1)	i actor	(COI3. 4 X 3)
		CHARACTERISTICS OF PREFERRED STOCKS										
30	1	Highest Quality	303,207	ХХХ	XXX	303,207	0 .0005	152	0.0016	485	0 .0033	1,001
31	2	High Quality	1,246,635	XXX	XXX	1,246,635	0.0021	2,618	0.0064	7,978	0 .0106	13,214
32	3	Medium Quality		XXX	XXX	ļ	0.0099		0.0263		0.0376	
33	4	Low Quality		ДХХХ	XXX		0.0245		0.0572		0.0817	
34	5	Lower Quality		XXX	XXX	ļ	0 .0630		0 . 1128		0 . 1880	
35	6	In or Near Default		XXX	XXX	ļ			0.2370		0.2370	
36		Affiliated Life with AVR.		XXX	XXX							
37		Total with Preferred Stock Characteristics (Sum of Lines 30 through 36)	1,549,842	XXX	XXX	1,549,842	XXX	2,770	XXX	8,464	XXX	14,215
		INVESTMENTS WITH THE UNDERLYING CHARACTERISTICS OF MORTGAGE LOANS In Good Standing Affiliated:										
38		Mortgages - CM1 - Highest Quality			XXX		0.0011		0.0057		0.0074	
39		Mortgages - CM2 - High Quality			XXX	T	0.0011		0.0114		0.0149	
40		Mortgages - CM3 - Medium Quality			XXX		0.0040		0.0200		0.0257	
41		Mortgages - CM4 - Low Medium Quality			XXX	†	0.0120		0.0343		0.0428	
42		Mortgages - CM5 - Low Quality			XXX		0.0183		0.0486		0.0628	
43		Residential Mortgages - Insured or Guaranteed			XXX		0.0003		0.0007		0.0011	
44		Residential Mortgages - All Other		ХХХ	XXX		0.0015		0.0034		0.0046	
45		Commercial Mortgages - Insured or Guaranteed			XXX		0 .0003		0.0007		0.011	
		Overdue, Not in Process Affiliated:										
46	İ	Farm Mortgages			XXX		0 .0480		0 . 0868		0.1371	
47		Residential Mortgages - Insured or Guaranteed			XXX		0.0006		0.0014		0.0023	
48		Residential Mortgages - All Other			XXX	ļ	0.0029		0.0066		0 .0103	
49		Commercial Mortgages - Insured or Guaranteed			XXX		0 .0006		0.0014		0.0023	
50		Commercial Mortgages - All Other			XXX	ļ	0 .0480		0 . 0868		0.1371	
		In Process of Foreclosure Affiliated:										
51		Farm Mortgages			XXX				0 . 1942		0.1942	
52		Residential Mortgages - Insured or Guaranteed			XXX				0.0046		0.0046	
53		Residential Mortgages - All Other			XXX	····			0.0149 0.0046		0.0149 0.0046	
54		Commercial Mortgages - Insured or Guaranteed	-		XXXXXX	ł			0.1942		0.046 0.1942	
55 56		Commercial Mortgages - All Other	-		XXX	 	XXX		XXX		U.1942 XXX	
		Total Affiliated (Sum of Lines 38 through 55)										
57		Unaffiliated - In Good Standing With Covenants			XXX		(c)		(c)		(c)	
58		Unaffiliated - In Good Standing Defeased With Government Securities			XXX		0.0011		0.0057		0.0074	
59	[Unaffiliated - In Good Standing - Primarily Senior			XXX	ļ	0.0040		0.0114		0.0149	
60	[Unaffiliated - In Good Standing All Other			XXX		0.0069		0.0200		0.0257	
61		Unaffiliated - Overdue, Not in Process			XXX		0.0480		0.0868		0.1371	
62		Unaffiliated - In Process of Foreclosure			XXX				0.1942		0.1942	
63	[Total Unaffiliated (Sum of Lines 57 through 62)			XXX		XXX		XXX		XXX	
64		Total with Mortgage Loan Characteristics (Lines 56 + 63)			XXX		XXX		XXX		XXX	

ASSET VALUATION RESERVE (Continued) BASIC CONTRIBUTION, RESERVE OBJECTIVE AND MAXIMUM RESERVE CALCULATIONS EQUITY AND OTHER INVESTED ASSET COMPONENT

		1	2	3	4	BASIC C	ONTRIBUTION	RESERV	E OBJECTIVE	MAXIMU	JM RESERVE
Line NAIC		Book/Adjusted	Reclassify Related Party	Add Third Party	Balance for AVR Reserve Calculations	5	6 Amount	7	8 Amount	9	10 Amount
Number Designation		Carrying Value	Encumbrances	Encumbrances	(Col. 1 + 2 + 3)	Factor	(Cols. 4 x 5)	Factor	(Cols. 4 x 7)	Factor	(Cols. 4 x 9)
	INVESTMENTS WITH THE UNDERLYING CHARACTERISTICS OF COMMON STOCK										
65	Unaffiliated Public		XXX	XXX				0 . 1580 (a)		0 . 1580 ^(a)	ļ
66	Unaffiliated Private		ХХХ	XXX				0 . 1945		0 . 1945	
67	Affiliated Life with AVR		XXX	XXX							ļ
68	Affiliated Certain Other (See SVO Purposes & Procedures Manual)		ХХХ	XXX				0 . 1580		0.1580	ļ
69	Affiliated Other - All Other		XXX	XXX				0.1945		0.1945	
70	Total with Common Stock Characteristics (Sum of Lines 65 through 69)		XXX	XXX		XXX		XXX		XXX	
	INVESTMENTS WITH THE UNDERLYING CHARACTERISTICS OF REAL ESTATE										
71	Home Office Property (General Account only)							0.0912		0.0912	
72	Investment Properties							0.0912		0.0912	
73	Properties Acquired in Satisfaction of Debt							0.1337		0.1337	
74	Total with Real Estate Characteristics (Sum of Lines 71 through 73)					XXX		XXX		XXX	
	LOW INCOME HOUSING TAX CREDIT INVESTMENTS										
75	Guaranteed Federal Low Income Housing Tax Credit					0 .0003		0 .0006		0.0010	
76	Non-guaranteed Federal Low Income Housing Tax Credit					0.0063		0 .0120		0.0190	
77	Guaranteed State Low Income Housing Tax Credit					0 .0003		0 .0006		0.0010	
78	Non-guaranteed State Low Income Housing Tax Credit					0.0063		0.0120		0.0190	
79	All Other Low Income Housing Tax Credit					0.0273		0.0600		0.0975	
80	Total LIHTC (Sum of Lines 75 through 79)					XXX		XXX		XXX	
	ALL OTHER INVESTMENTS										
81	NAIC 1 Working Capital Finance Investments		ххх	• • • • • • • • • • • • • • • • • • • •		· · · · · · · · · · · · · · · · · · ·		0.0042		0.0042	
82	NAIC 2 Working Capital Finance Investments		XXX				<u> </u>	0.0137		0.0137	ļ
83	Other Invested Assets - Schedule BA		XXX				<u> </u>	0 . 1580		0 . 1580	ļ
84	Other Short-Term Invested Assets - Schedule DA		XXX					0.1580		0.1580	
85	Total All Other (Sum of Lines 81, 82, 83 and 84)		XXX			XXX		XXX		XXX	
86	Total Other Invested Assets - Schedules BA & DA										
	(Sum of Lines 29, 37, 64, 70, 74, 80 and 85)	1.549.842			1.549.842	XXX	2.770	XXX	8.464	XXX	14,215

⁽a) Times the company's weighted average portfolio beta (Minimum .1215, Maximum .2431).

⁽b) Determined using same factors and breakdowns used for directly owned real estate.

⁽c) This will be the factor associated with the risk category determined in the company generated worksheet.

Asset Valuation Reserve RSA

NONE

Schedule F - Claims

NONE

Schedule H - Part 1

NONE

Schedule H - Part 2

NONE

Schedule H - Part 3

NONE

Schedule H - Part 4

NONE

Schedule H - Part 5 - Health Claims

NONE

SCHEDULE S - PART 1 - SECTION 1

Reinsurance Assumed Life Insurance, Annuities, Deposit Funds and Other Liabilities

			Without Life or Disability Contingencies	s, and Related Benefit	s Listed by Rein	sured Compa	any as of December 3	1, Current Year				
1	2	3	4	5	6	7	8	9	10	11	12	13
NAIC			Name		Type of	Type of	Amount of			Reinsurance	Modified	
Company	ID	Effective	of	Domiciliary	Reinsurance	Business	In Force			Payable on Paid	Coinsurance	Funds Withheld
Code	Number	Date	Reinsured	Jurisdiction	Assumed	Assumed	at End of Year	Reserve	Premiums	and Unpaid Losses	Reserve	Under Coinsurance
		es - U.S Captiv	re							· · · · · · · · · · · · · · · · · · ·		•
	ount - Affiliates											
66044	46 - 0164570	12/10/2010	MIDLAND NATL LIFE INS CO	I A	COFW/I	AXXX	157 , 954 , 447	1,067,683,016	60,844,969			626 ,777 ,768
66974	36-2428931		NORTH AMER CO LIFE & HLTH INS.	IA	COFW/I	AXXX	97,248,879	1,259,043,506	70,907,888			673,984,648
		- Affiliates - U.					255,203,326	2,326,726,522	131,752,857			1,300,762,416
		- Affiliates - U.					255,203,326	2,326,726,522	131,752,857			1,300,762,416
		s - Non-U.S Cap										
		s - Non-U.S Oth										
		- Affiliates - To					255,203,326	2,326,726,522	131,752,857			1,300,762,416
		ates - U.S. Non-Af										
		ates - Non-U.S. N										
		- Total General A					255,203,326	2,326,726,522	131,752,857			1,300,762,416
		es - U.S Capti										
		es - U.S Other										
		es - Non-U.S (
		es - Non-U.S (
		liates - U.S. Nor										
		liates - Non-U.S.	Non-Affiliates 199, 1499999 and 1999999)				055 000 000	0 000 700 500	404 750 057			4 200 700 440
2399999 -	10tal 0.5. (Sum	01 0399999, 08999	99 , 1499999 and 1999999)	1			255,203,326	2,326,726,522	131,752,857			1,300,762,416
		 								 		
		İ										
		ļ								ļ		
		ļ								ļ		
		-										
		ł								 		+
		 								 		
		†								·		-
		I										
		ļ								ļ		
		ļ										
		ļ								ļ		
		ļ								ļ		
9999999	<u> </u>	ļ										
	Totale						255,203,326	2,326,726,522	131,752,857	1		1,300,762,416

Schedule S - Part 1 - Section 2

NONE

Schedule S - Part 2

NONE

Schedule S - Part 3 - Section 1

NONE

Schedule S - Part 3 - Section 2

NONE

Schedule S - Part 4

NONE

Schedule S - Part 5

NONE

Schedule S - Part 6

NONE

SCHEDULE S - PART 7

	Restatement of Balance Sheet to Identify Net Credit F	For Ceded Reinsurance	2	3
		As Reported (net of ceded)	Restatement Adjustments	Restated (gross of ceded)
	ASSETS (Page 2, Col. 3)			
1.	Cash and invested assets (Line 12)	59,918,266		59,918,266
2.	Reinsurance (Line 16)	1,300,762,416	(1,300,762,416)	
3.	Premiums and considerations (Line 15)			
4.	Net credit for ceded reinsurance	XXX	1,300,762,416	1,300,762,416
5.	All other admitted assets (balance)	1,043,700,667		1,043,700,667
6.	Total assets excluding Separate Accounts (Line 26)	2,404,381,349		2,404,381,349
7.	Separate Account assets (Line 27)			
8.	Total assets (Line 28)	2,404,381,349		2,404,381,349
	LIABILITIES, CAPITAL AND SURPLUS (Page 3)			
9.	Contract reserves (Lines 1 and 2)	2,326,726,522		2,326,726,522
10.	Liability for deposit-type contracts (Line 3)			
11.	Claim reserves (Line 4)			
12.	Policyholder dividends/member refunds/reserves (Lines 5 through 7)			
13.	Premium & annuity considerations received in advance (Line 8)			
14.	Other contract liabilities (Line 9)	11,558,591		11,558,591
15.	Reinsurance in unauthorized companies (Line 24.02 minus inset amount)			
16.	Funds held under reinsurance treaties with unauthorized reinsurers (Line 24.03 minus inset amount)			
17.	Reinsurance with Certified Reinsurers (Line 24.02 inset amount)			
18.	Funds held under reinsurance treaties with Certified Reinsurers (Line 24.03 inset amount)			
19.	All other liabilities (balance)	13,010,284		13,010,284
20.	Total liabilities excluding Separate Accounts (Line 26)	2,351,295,397		2,351,295,397
21.	Separate Account liabilities (Line 27)			
22.	Total liabilities (Line 28)	2,351,295,397		2,351,295,397
23.	Capital & surplus (Line 38)	53,085,952	XXX	53,085,952
24.	Total liabilities, capital & surplus (Line 39)	2,404,381,349		2,404,381,349
	NET CREDIT FOR CEDED REINSURANCE			
25.	Contract reserves			
26.	Claim reserves			
27.	Policyholder dividends/reserves			
28.	Premium & annuity considerations received in advance			
29.	Liability for deposit-type contracts.			
30.	Other contract liabilities			
31.	Reinsurance ceded assets	1,300,762,416		
32.	Other ceded reinsurance recoverables			
33.	Total ceded reinsurance recoverables	1,300,762,416		
34.	Premiums and considerations			
35.	Reinsurance in unauthorized companies			
36.	Funds held under reinsurance treaties with unauthorized reinsurers.			
37.	Reinsurance with Certified Reinsurers			
38.	Funds held under reinsurance treaties with Certified Reinsurers			
39.	Other ceded reinsurance payables/offsets			
40.	Total ceded reinsurance payable/offsets			

1,300,762,416

SCHEDULE T—PREMIUMS AND ANNUITY CONSIDERATIONS (b) Direct Business Only Life Contracts Accident and Health Insurance Premiums, Including Policy, Membership and Other Fe Total Columns 2 through 5 (b) Life Insurance Premiums Active Annuity Consideration Other Deposit - Type (a) Alabama .. AL 2. Alaska . ΑK Arizona Δ7 Ν AR .N. Arkansas California CA Colorado CO .N. Connecticut .CT Delaware DE .N. District of Columbia DC 10. Florida Ν Georgia GA .N. 12. Idaho ID .N.. 14. Illinois IL 15. Indiana INI Ν 16. lowa .. ΙA 17. KS Ν 18. Kentucky ΚY .N.. 19. Louisiana LA 20. Maine ME Ν 21. 22. Maryland N. MD Massachusetts МА Michigan MI. .N.. 24. Minnesota 25. Mississippi MS N 26. Missouri . МО 27. Montana мт Ν 28. Nebraska NE .N.. 29. Nevada. New Hampshire NH Ν. 31. New Jersey NJ 32. New Mexico MM N 33. New York . NY .N.. 34. North Dakota ND N 36. Ohio . ОН 37. Oklahoma OK Ν 38. Oregon .. OR .N. 39. Rhode Island RI .N. 41. South Dakota SD Ν 43. Tennessee .. TN 44. Texas N 45. Utah .. UT .N. 46. Vermont . 47. Virginia , VA Ν 48. Washington WA 49. West Virginia ۱۸/۱ N 50. Wisconsin. WI .N.. 51. WY N. Wyoming American Samoa AS Ν 53. GU. Guam .. Puerto Rico PR. Ν 55. US Virgin Islands. .VI 56. Northern Mariana Islands... MP Canada, CAN .N.. 58 Aggregate Other Alien 59. Subtotal XXX Subtotal
Reporting entity contributions for employee
benefits plans
Dividends or refunds applied to purchase paid-up
additions and annuities
Dividends or refunds applied to shorten
endowment or premium paying period
Premium or annuity considerations waived under
disability or other contract provisions 90. XXX 91. XXX XXX. ХХХ. Aggregate other amounts not allocable by State XXX ХХХ. Totals (Direct Business) 96. Plus reinsurance assumed XXX. .131.752.857 131.752.857 .131,752,857 .131,752,857 Totals (All Business). XXX. 98. XXX. Less reinsurance ceded 99. (c) ХХХ 131,752,857 131,752,857 Totals (All Business) less Reinsurance Ceded DETAILS OF WRITE-INS XXX. 58002. XXX. XXX. 58998. Summary of remaining write-ins for Line 58 from XXX. 58999 XXX 9401 .XXX.. 9402 XXX XXX.

(a) Active Status Counts	
L – Licensed or Chartered – Licensed insurance carrier or domiciled RRG	1 R – Registered – Non-domiciled RRGs
E – Eligible – Reporting entities eligible or approved to write surplus lines in the state (other than their state of	
domicile – See DSLI)	Q – Qualified – Qualified or accredited reinsurer
N – None of the above – Not allowed to write business in the state.	

XXX.

XXX

9498.

9499

Summary of remaining write-ins for Line 94 from

⁽b) Explanation of basis of allocation by states, etc., of premiums and annuity considerations All premiums are reinsurance assumed and does not require an allocation by state.. (c) Column 4 should balance with Exhibit 1, Lines 6.4, 10.4 and 16.4, Cols. 8, 9 and 10, or with Schedule H, Part 1, Column 1, Line 1 indicate which; Exhibit 1.

SCHEDULE T – PART 2 INTERSTATE COMPACT – EXHIBIT OF PREMIUMS WRITTEN Allocated By States and Territories

Allocated By States and Territories Direct Business Only										
		1 Life (Group and	2 Annuities (Group	3 Disability Income (Group and	4 Long-Term Care (Group and	5 Deposit-Type	6			
States, Etc.		Individual)	and Individual)	Individual)	Individual)	Contracts	Totals			
1. Alabama	AL									
2. Alaska	AK									
3. Arizona	AZ									
4. Arkansas	AR									
5. California	CA									
6. Colorado	co									
7. Connecticut	СТ									
8. Delaware	DE									
9. District of Columbia	DC									
10. Florida	FL									
11. Georgia	GA									
12. Hawaii	1									
13. Idaho										
14. Illinois										
15. Indiana										
16. lowa	I									
17. Kansas	KS									
18. Kentucky	l l						1			
19. Louisiana							1			
	I						·			
20. Maine	ME		-			····	·			
21. Maryland							-			
22. Massachusetts							-			
23. Michigan							-			
24. Minnesota										
25. Mississippi										
26. Missouri										
27. Montana	TM									
28. Nebraska	i i									
29. Nevada	NV									
30. New Hampshire						ļ				
31. New Jersey										
32. New Mexico	NM									
33. New York	NY									
34. North Carolina	NC									
35. North Dakota	ND									
36. Ohio	OH									
37. Oklahoma	OK									
38. Oregon	OR									
39. Pennsylvania	1									
40. Rhode Island										
41. South Carolina							1			
42. South Dakota							1			
43. Tennessee	1									
44. Texas	TX						1			
45. Utah	I						1			
46. Vermont	I						1			
	VA						1			
47. Virginia	I				-	l	1			
48. Washington							1			
49. West Virginia	I						-			
50. Wisconsin					·	···	· 			
51. Wyoming					-		· 			
52. American Samoa							-			
53. Guam										
54. Puerto Rico						ļ	-			
55. US Virgin Islands					.		.			
56. Northern Mariana Islands							.			
57. Canada	CAN						.			
58. Aggregate Other Alien	TO									
59. Totals	i					İ				

NAME	Federal ID Number	NAIC Co. Code	Domicile	Footnot
Sammons Enterprises, Inc. ESOT				
Sammons Enterprises, Inc.				
Consolidated Investment Services, Inc.				
Constitution, LLC				
Community Investments, Inc.				
Nextgen Re Holdings, LLC				
Sammons Corporation				
Sammons Financial Group, Inc.				
Sammons Securities, Inc.				
Sammons Financial Network, LLC				
Midland National Life Insurance Company	46-0164570	66044	IA	
MNL Reinsurance Company	27-4013872		IA	
Solberg Reinsurance Company	61-1583842		IA	
Canal Reinsurance Company	84-3081181		IA	
My Financial Freedom LLC	30-1012500			
North American Company for Life and Health Insurance	36-2428931	66974	IA	
Sammons Institutional Group, Inc.				
Property Disposition, Inc.				
Westown Financial LLC	61-1863087			
Sammons Industrial, Inc.				
Briggs International, Inc.				
Sync Storage Solutions, Inc.				
Industrial US Holdings, Inc.				
Briggs Equipment, Inc.				
Controladora Briggs de Mexico, S. de R.L. de C.V.				
Forklift Operations de Mexico, S.A. de C.V.				
Mexcolift Servicios de Personnel, S. de R.L. de C.V.				
Montacargas Yale de Mexico, S.A. de C.V.				
Briggs Equipment, S.A. de C.V.				

NAME		Federal ID Number	NAIC Co. Code	Domicile	Footnote
	Briggs Equipment Mexico, Inc. Controladora Briggs de Mexico S. de R.L. de C.V. Forklift Operations de Mexico, S.A. de C.V. Mexcolift Servicios de Personnel, S. de R.L. de C.V.				
	Montacargas Yale de Mexico, S.A. de C.V.				
	Briggs Equipment, S.A. de C.V.				
	SitePro Rentals, Inc.				
	Briggs UK Holdings, Inc.				
	Briggs Equipment UK Limited Hitec Lift Trucks Limited				
	BE Finance Limited				
	Briggs Equipment Ireland Limited				
	Balloo Hire Centre Limited				
	Northern Forklift (Scotland) Limited				
	Hiremech Holdings Limited				
	Hiremech Limited				
	AmeyBriggs Services Holding Limited				
	AmeyBriggs Services Limited				
	GFL Holdings Limited				
	Gwynedd Forklifts Limited				
	GFL Access Limited				
	Sammons Infrastructure, Inc.				
	550 Capital, Inc.				
	Sammons CAES Holdings, LLC				
	DC Solutions LLC				
	Pathfinder Renewable Wind Energy, LLC				
	Sammons Energy Storage Holdings LLC				
	Range Energy Storage Systems LLC				
	DS Energy Storage Systems LLC				

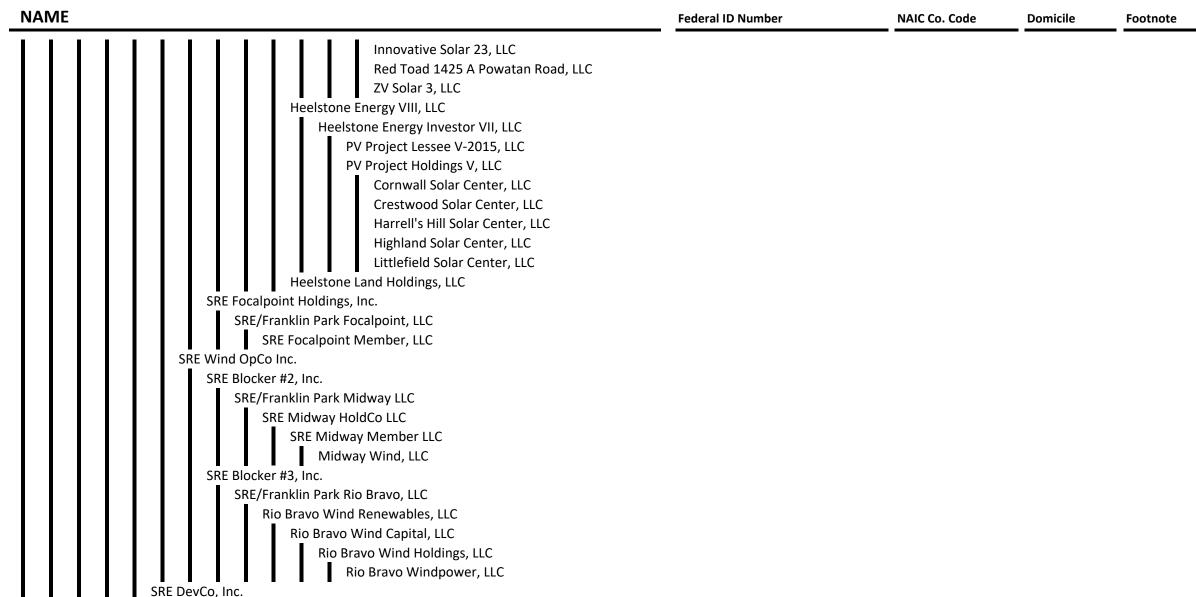
NAME		Federal ID Number	NAIC Co. Code	Domicile	Footnote
NAME	Laramie Wind LLC Pathfinder Power Transmission LLC Whirlwind 1, LLC Pathfinder-Zephyr Wind, LLC Sammons Renewable Energy Holdings, Inc. SRE OpCo, Inc. SRE Solar OpCo, Inc. SRE Blocker #1, Inc. SRE/Franklin Park Utility Solar 1, LLC Heelstone Energy, LLC Dement Farm, LLC Duplin Solar II, LLC North Carolina Solar III, LLC Raeford Farm, LLC Heelstone Energy II, LLC ABV Holdings, LLC ABV Holdings, LLC Van Slyke Solar Center, LLC Van Slyke Solar Center, LLC Heelstone Energy III, LLC SRK Holdings, LLC Kenansville Solar Farm, LLC Red Hill Solar Center, LLC Red Hill Solar Center, LLC Red Hill Solar Center, LLC Red Hill Solar Center, LLC Red Hill Solar Center, LLC Red Hill Solar Center, LLC Red Hill Solar Center, LLC	Federal ID Number	NAIC Co. Code	Domicile	Footnote
	SRK Holdings, LLC Kenansville Solar Farm, LLC				
	Heelstone Energy IV, LLC				

ME		Federal ID Number	NAIC Co. Code	Domicile	Footnote
	Heelstone Energy Investor III, LLC				
	PV Project Holdings I, LLC				
	BRE NC Solar 1, LLC				
	Shelby Randolph Road Solar I, LLC				
	Lafayette Solar I, LLC				
	Rockingham Solar, LLC				
	SID Solar I, LLC				
	York Road Solar I, LLC				
	PV Project Lessee I, LLC				
	PV Project Holdings I, LLC				
	BRE NC Solar 1, LLC				
	Shelby Randolph Road Solar I, LLC				
	Lafayette Solar I, LLC				
	Rockingham Solar, LLC				
	SID Solar I, LLC				
111111	York Road Solar I, LLC				
	Heelstone Energy V, LLC				
	Heelstone Energy Investor IV, LLC				
	PV Project Holdings II, LLC				
	Aspen Solar, LLC				
	Balsam Solar, LLC				
	Cedar Solar, LLC				
	Elm Solar, LLC				
	Sweetgum Solar, LLC				
	PV Project Lessee II, LLC				
	PV Project Lessee II, LLC PV Project Holdings II, LLC				
111111	Aspen Solar, LLC				
	Balsam Solar, LLC Cedar Solar, LLC				

IAME		Federal ID Number	NAIC Co. Code	Domicile	Footnote
	Elm Solar, LLC				· ·
111111	Sweetgum Solar, LLC				
111111	Heelstone Energy VI, LLC				
	Heelstone Energy Investor V, LLC				
111111	PV Project Holdings III, LLC				
111111	Morgan Farm, LLC				
111111	Laurinburg Solar, LLC				
	Nashville Farms, LLC				
	ESA Newton Grove 1 NC, LLC				
111111	ESA Selma NC 1, LLC				
11111	ESA Smithfield 1 NC, LLC				
111111	PV Project Lessee III, LLC				
11111	PV Project Holdings III, LLC				
111111	Morgan Farm, LLC				
111111	Laurinburg Solar, LLC				
	Nashville Farms, LLC				
11111	ESA Newton Grove 1 NC, LLC				
11111	ESA Selma NC 1, LLC				
11111	ESA Smithfield 1 NC, LLC				
	Heelstone Energy VII, LLC				
	Heelstone Energy Investor VI, LLC				
11111	PV Project Holdings IV, LLC				
11111	Durham Solar, LLC				
111111	Innovative Solar 23, LLC				
111111	Red Toad 1425 A Powatan Road, LLC				
111111	ZV Solar 3, LLC				
111111	PV Project Lessee IV, LLC				
	PV Project Holdings IV, LLC				
11111	Durham Solar, LLC				

SCHEDULE Y - INFORMATION CONCERNING ACTIVITIES OF INSURER MEMBERS OF A HOLDING COMPANY GROUP PART 1 - ORGANIZATIONAL CHART

STATEMENT AS OF December 31, 2020



IAME		Federal ID Number	NAIC Co. Code	Domicile	Footnote
	SRE Hydro DevCo, Inc.				
111	SRE/Franklin Park Hydro Canada-1, LLC				
	Sammons Renewable Energy Canada Holdings Inc.				
111	SRE Hydro Canada Corp				
111	SRE Hydro Canada General Services Ltd.				
111	Clemina Hydro Power LP				
111	Clemina Hydro Power GP Ltd.				
111	Clemina Hydro Power LP				
111	Serpentine Hydro Power LP				
111	Serpentine Hydro Power GP Ltd.				
111	Serpentine Hydro Power LP				
111	Columbia Mountains Power LP				
111	Columbia Mountains Power GP Ltd.				
111	Columbia Mountains Power LP				
111	English Hydro Power GP Ltd.				
111	English Hydro Power LP				
111	Fosthall Creek Power LP				
111	SRE Blocker #4, Inc.				
111	SRE Blocker #5, Inc.				
111	SRE Blocker #6, Inc.				
111	SRE Blocker #7, Inc.				
111	SRE Blocker #8, Inc.				
111	PR Holdings, Inc.				
111	Pathfinder Ranches, LLC				
111	Sweetwater River Conservancy, LLC				
111	Sweetwater River Conservancy Greater Sage-Grouse Habitat Bank,	LLC			
\mathbf{I}	Sweetwater River Conservancy Bald and Golden Eagle Bank, LLC				
	Sweetwater River Conservancy Stream and Riparian Bank, LLC				
	Pathfinder Land and Ranch Management, LLC				

IAME		Federal ID Number	NAIC Co. Code	Domicile	Footnote
1 1 1 1	Pathfinder Bison Bend, LLC				
	Wooden Rifle Grazing Association, LLC				
	Pathfinder Buzzard Bird Ranch, LLC				
	Two Crosses Grazing Association, LLC				
	Pathfinder Cardwell Access Ranch, LLC				
	Wooden Rifle Grazing Association, LLC				
	Pathfinder Cardwell Ranch, LLC				
	Wooden Rifle Grazing Association, LLC				
	Pathfinder Dumbell Ranch, LLC				
	Beulah Belle Grazing Association, LLC				
	Pathfinder Miracle Mile Ranch, LLC				
	Two Crosses Grazing Association, LLC				
	Pathfinder Pathfinder Ranch, LLC				
	Two Crosses Grazing Association, LLC				
	Pathfinder Perkins Ranch, LLC				
	Wooden Rifle Grazing Association, LLC				
	Pathfinder Sand Creek, LLC				
	Two Crosses Grazing Association, LLC				
	Pathfinder Stewart Creek Ranch, LLC				
	Stewart Creek Grazing Association, LLC				
	Pathfinder Sun Ranch, LLC				
	Stewart Creek Grazing Association, LLC				
	Pathfinder Two Iron Ranch, LLC				
	Wooden Rifle Grazing Association, LLC				
Sammo	ns Equity Alliance, Inc.				
	mpatriot Capital, Inc.				
	CCE Funding LLC				
	K2 Development, LLC				
	ASG Mortgage Investors, LLC				

NAME		Federal ID Number	NAIC Co. Code	Domicile	Footnote
1111	DBI/ASG Advisors, LP				
	DBI/ASG Mortgage Acquisition Fund I, LP				
	CCI Historic, Inc.				
	Village Green Consolidated LLC				
	Albion Residential LLC				
	Albion Construction LLC				
	Albion Columbus 1, LLC				
	Albion Columbus Investors 1, LLC				
	Albion WM 1, LLC				
	Albion at Evanston Investors I, LLC				
	Albion at Evanston, LLC				
	Albion at Oak Park Member, LLC				
	Albion at Oak Park Investors I, LLC				
	Albion at Oak Park, LLC				
	Albion DeVille Member LLC				
	Albion at Beachwood LLC				
	Beachwood Apartments LLC				
	Albion at Parklane GP, LLC				
	Albion at Parklane Limited Partner, LLC				
	Pent House Associates				
	Albion at Highland Park, LLC				
	AJ Highland Park Investors, LLC				
	Albion Jacobs Highland Park, LLC				
	Albion at New Forum Member, LLC				
	New Forum Apartments JV Investors, LLC				
	New Forum Owner LLC				
	Albion in the Gulch Member, LLC				
	Albion in the Gulch Investors, LLC				
	Albion in the Gulch, LLC				

NAME		Federal ID Number	NAIC Co. Code	Domicile	Footnote
	Albion at Renaissance Place, LLC				
	AJ Renaissance Place Investors, LLC				
	Albion Jacobs Renaissance Place, LLC				
1111	VGH/Dallas LLC				
	Village Green Holding LLC				
	Village Green Management Company LLC				
	Village Green Communications LLC				
	V-Suites LLC				
1111	Southside Works Holding LLC				
	Southside Works City Apartments LLC				
	LAV MP Holding, LLC				
	Morrow Park City Apartments LLC				
	Morrow Park Holding LLC				
	VG Morrow Park Capital LLC				
	Morrow Park City Apartments LLC				
	VG ECU Holdings LLC				
	CCI/HTC, Inc.				
	VGH Credit LLC				
	SLBCA Holding LLC				
	Soo Line Building City Apartments LLC				
	SLBCA Tenant LLC				
	Soo Line Building City Apartments LLC				
	SLBCA Developer LLC				
	SLBCA Tenant LLC				
	E2M Holdings, LLC				
	E2M Partners, LLC				
	E2M Holdings II, LP				
	E2M Investment II, LP				
	E2M General Partner II, LLC				

NAME		Federal ID Number	NAIC Co. Code	Domicile	Footnote
	E2M Fund II Holdco, LP				
	E2M/SRC Investment Company, LLC				
	KDC Holdings, LLC				
	E2M Villas at RPW, LLC				
	AHC Villas Richmond, LLC				
	VG Morrow Park Capital LLC				
	Morrow Park City Apartments LLC				
	JLB Partners LLC				
	JLB BUILDERS LLC				
	JLB REALTY LLC				
	JLB RESIDENTIAL LLC				
	JLB Stafford Land LP				
	JLB 2728 Cedar Springs, LP				
	JLB McLean LLC				
	JLB Chapman LP				
	JLB Chapman GP LLC				
	JLB Center Street, LP				
	JLB Winhall, LP				
	JLB Portales Partners Mgr L.P.				
	JLB Portales Partners LLC				
	JLB Stafford Phase I L.P.				
	JLB Stafford Phase I GP LLC				
	JLB Stafford Phase Two L.P.				
	JLB Stafford Phase Two GP LLC				
	JLB West Paces Phase I L.P.				
	JLB West Paces Phase I GP LLC				
	Longhorn Trail Ranch II, Ltd.				
	Ski Partners, LLC				
	SP Land Company, LLC				

	Federal ID Number	NAIC Co. Code	Domicile	Footnote
Ski Partners II, LLC				
Woodbine Legacy Investment Partners, LP				
Woodbine Legacy Holdings, LLC				
Woodbine Legacy Pref Partners, LP				
Woodbine Legacy Holdings, LLC				
Gerrity Holdings LLC				
Gerrity Group, LLC				
Gerrity Retail Fund 3 Management, LLC				
Gerrity Retail Partners 3, LLC				
Gerrity Retail Fund 3, LP				
Gerrity Retail Investors 3, LLC				
GRF Special, LLC				
Gerrity Retail Fund 3, LP				
Gerrity Retail Fund 3, LP				
CCI Tysons SL, LLC				
Silverstone Tysons, LP				
CCI Bethesda SL LLC				
Sammons Capital, Inc.				
Enterhealth, LLC				
Sammons Power Development, Inc.				
Otter, Inc.				
Gila Bend Power Partners, LLC				
SAGE Assets, Inc.				
Guggenheim Capital, LLC				
Guggenheim Partners, LLC				
GPH Funding II, LLC				
GPH Funding I, LLC				
Guggenheim Partners Holding	s, LLC			
GP Holdco, LLC				

NAME		Federal ID Number	NAIC Co. Code	Domicile	Footnot
1 1 1 1 1	GPFT Holdco, LLC				
	GFMH, LLC f/k/a Generation Financial Mortgage, LLC				
	Generation Mortgage Company, LLC f/k/a Generation Mo	rtgage Company			
	Guggenheim-meZocliq Holdings, LLC	tgage company			
	meZocliq LLC				
1111	Guggenheim Insurance Holdco, LLC				
	PLIC Holdings, LLC				
	Guggenheim Life and Annuity Company				
	Guggenheim Insurance Services, LLC				
	GIS Administrative Services, LLC				
	GIS Asset Company, LLC				
	DLPG, LLC				
	DLPG II Executive, LLC				
	GLAC Holdings, LLC				
	Guggenheim Life and Annuity Company	43-1380564	83607	DE	
	Guggenheim Life Reinsurance (U.S.) Corporation	82-4073543		DE	
	Clear Spring Life Insurance Company	47-3023521	15691	TX	
	GLAC Investment Holdings, LLC				
	GLAC Investment Holdings II, LLC				
	GLAC Investment Holdings III, LLC				
	Paragon GBM Investco, LLC				
	Elsmere Insurance Agency, LLC				
	ELSL Funding V, LLC				
1111	ELSL Funding VI, LLC				
	ELSL Funding VII, LLC				
	Elsmere Renewable Energy, LLC				
	Efland Funding 2015-1, LLC				
	Efland Funding 2015-2, LLC				
1	Efland Funding 2015-3, LLC				

NAME		Federal ID Number	NAIC Co. Code	Domicile	Footnote
	Efland Funding 2015-4, LLC	_			
11111	Efland Funding 2016-1, LLC				
	Efland Funding 2016-2, LLC				
	Efland Parent 2015-3, LLC				
11111	Efland Parent 2016-1, LLC				
	GLAC GBM Investco, LLC				
	IDF I, LLC				
11111	IDF II, LLC				
11111	Saganaw Insurance Agency, LLC				
	Saganaw Receivables, LLC f/k/a SG Parent, LLC				
	Retail Investors III, LLC				
	Tomorrow, LLC				
	Guggenheim Life 1099 Reporting Company, LLC				
11111	Fashion Funding, LLC				
11111	Hesa GSTF V, LLC				
	Kerauno Holdings, LLC				
	Advanced Software, LLC				
	K Launch, LLC				
11111	AxiaTP Development, LLC				
11111	AxiaTP Resources, LLC				
	BellTech, LLC				
11111	GL Marketing, LLC f/k/a Fifth Ave GSTF II, LLC				
	Gallahan Funding, LLC				
	Biscay GSTF III, LLC				
	Mylo, LLC				
	Seguros Receivables, LLC				
	Venice GSTF I, LLC				
	Corporate Funding VI, LLC				
11111					
	Corporate Funding V, LLC				

NAME		Federal ID Number	NAIC Co. Code	Domicile	Footnote
NAME	Guggenheim Holdco Sub II, LLC Guggenheim Loan Agent, LLC Guggenheim Alternative Asset Management, LLC Guggenheim Management, LLC Guggenheim Advisors, LLC Guggenheim Portfolio Company VII, LLC Guggenheim Portfolio Company X, LLC Guggenheim Partners India Holdings, LLC Guggenheim Partners India GP, LLC Thomas Weisel India Opportunity Fund, L.P. GP India Opportunities Feeder Fund, LP Guggenheim Partners India Management, LLC Nominee Holding Company, LLC Channel Capital Group Holdings, LLC Channel Capital Group LLC ACEI Holdco, LLC GI Holdco LLC GUggenheim Partners Investment Management Holdings, LLC GC Orpheus Investors, LLC GPIMH Sub Holdco, Inc.	Federal ID Number	NAIC Co. Code	Domicile	Footnote
	Guggenheim Partners Investment Management Holdings, LLC GC Orpheus Investors, LLC GPIMH Sub Holdco, Inc. Guggenheim Partners Europe Limited Iron Hill CLO Designated Acivity Company				
	Guggenheim Partners Fund Management (Europe) Lin Guggenheim Global Investments Public Limited C GPIMH Sub, LLC Guggenheim Funds Services, LLC				

IAME		Federal ID Number	NAIC Co. Code	Domicile	Footnot
11111	Guggenheim Funds Investment Advisors, LLC				
	Guggenheim Funds Distributors, LLC				
	GSA, LLC				
1 1 1 1 1 1	Guggenheim Corporate Funding, LLC				
1 1 1 1 1 1	Guggenheim Investor Services, LLC				
11111	Guggenheim Partners Advisors, LLC				
11111	Guggenheim Partners Investment Management, LLC				
11111	AECORN, LLC				
	Artemis Aircraft Investments, LLC				
11111	AT Funding Note Issuer, LLC				
11111	Bronco Media Holdings LLC				
	Bronco Media MM LLC				
11111	ELM 2 MM Funding LLC				
11111	ELM MM LLC				
11111	ETMF C-B LLC				
11111					
11111	ETMF C-G LLC				
11111	ETUR C-B LLC ETUR C-G LLC				
1 1 1 1 1 1	ETUR C-G 2 LLC				
11111	Fitzcarraldo Funding LLC				
1 1 1 1 1 1	ETGP AMZ 1 Venture, LP				
1 1 1 1 1 1	G-Ficus MM LLC				
11111	G-Ficus Holdings LLC				
11111	GIBSL SN, LLC				
	GPF SMLP, LLC				
	Molly Aida Funding LLC				
111111	ETGP AMZ 2 Venture, LP				
	Rosales Funding LLC				
	Rosales Holdco LLC				
1 1 1 1 1 1	Ulmus Funding LLC				

AME		Federal ID Number	NAIC Co. Code	Domicile	Footnot
1 1 1 1 1 1	Ulmus Holdco LLC				
111111	GIES Managing Member, LLC				
	GIES Investment, LLC				
	GIES Holdco, LLC				
	GIES, LLC				
11111	Hyperscale MM Funding LLC				
11111	Hyperscale Funding LLC				
11111	Internet Radio Funding, LLC				
11111	Internet Radio Funding II, LLC				
11111	Corio Funding, LLC				
11111	Corio RR Funding, LLC				
11111	Corio RR Finance Co., LLC				
11111	Corio RR Finance Co2, LLC				
11111	CSCN, LLC				
11111	I-SAIL, LLC				
	SAIL 4 Finance, LLC				
1 1 1 1 1 1	SAIL 4 VFN NOTE ISSUER, LLC				
	MERLIN Series 2015-A LLC				
1 1 1 1 1 1	MERLIN Series 2015-B LLC				
	MERLIN Series 2015-C LLC				
11111	REST, LLC				
11111	REST-NY, LLC				
11111	SAILS-3, LLC				
11111	SAILES 4-O, LLC				
11111	CardCash Holdings, LLC				
11111	Guggenheim Core Plus Fund, LLC				
I I I I I I I	Guggenheim Corporate Opportunity Fund GP, LL	.C			
$ $ $ $ $ $ $ $ $ $	Guggenheim Corporate Opportunity Fund, I				
	Guggenheim Corporate Opportunity Fund (

NAME		Federal ID Number	NAIC Co. Code	Domicile	Footnote
	Guggenheim Corporate Opportunity Fund In	nvestment Vehicle, L.P.			
	Guggenheim Corporate Opportunity Fund ILP, LL				
	AMC Investor Holdings LLC				
	GPAM Holdings II, LLC				
	GPIM Holdings VIII, Ltd.				
	Guggenheim Partners Opportunistic Investm	nent Grade Securities Master Fund. Ltd.			
	NZCG Feeder 1, L.P.				
	Guggenheim Aircraft Opportunity GP, LLC				
	Guggenheim Aircraft Opportunity Fund, LP				
	Guggenheim Aircraft Opportunity Master Fu	ınd, L.P.			
	GX 9568 Holdings I, LLC	,			
	Global 6000 9568 Limited LDC				
	GX 9568 Holdings II, LLC				
	Global 6000 9568 Limited LDC				
	Guggenheim NSA Napoli-Mirabella Trust 2019				
	Guggenheim Partners Opportunistic Investment	Grade Securities Private Pensions Fund, LLC			
	Guggenheim Partners Opportunistic Investment	Grade Securities Fund 2015, LLC			
	Guggenheim Partners Opportunistic Investment	Grade Securities Fund, LLC			
	Guggenheim Private Debt Fund 2.0 Managing Me	ember, LLC			
	Guggenheim Private Debt Fund Note Issuer	2.0, LLC			
	Guggenheim Private Debt Fund 2.0-I, LLC				
	Guggenheim Private Debt Master Fund	2.0, LLC			
	Guggenheim Private Debt Fund 2.0, LLC				
	Guggenheim Private Debt MFLTB 2.0, LI	LC			
	Guggenheim Private Debt Master Fund	2.0, LLC			
	Guggenheim Private Debt Fund 2.0, Ltd.				
	Guggenheim Private Debt Master Fund	2.0, LLC			
	Guggenheim Private Debt Master Fund 2.0,	LLC			
111111	Guggenheim Private Debt Fund 3.0 Managing Me				
	GW Ocean, LLC	•			
1	5180 CLO LP				

ΛE		Federal ID Number	NAIC Co. Code	Domicile	Footno
	5180-2 CLO LP				
	Copper River CLO Ltd.				
	Energy Asset Holdings LLC				
	GIM GP Ltd.				
	Bingham CDO L.P.				
1111	GPM Center Court, LLC				
1111	Guggenheim High-Yield Fund, LLC				
	Guggenheim High-Yield Plus Fund LLC				
	Guggenheim High-Yield Plus Fund SPC				
	Guggenheim High-Yield Plus Master Fund SPC				
	Guggenheim Investors Fund LLC				
	Guggenheim Loan Fund, LLC				
	Guggenheim Private Debt Fund Managing Memb	er, LLC			
	Guggenheim Private Debt Master Fund, LLC				
	Guggenheim Private Debt Fund, Ltd.				
	Guggenheim Private Debt Fund, LLC				
	Guggenheim Private Debt Fund Trinity I	nvestco, LLC			
	Guggenheim Private Debt Fund Throne	Investco, LLC			
	Guggenheim Private Debt Fund Note Issuer,	LLC			
	Guggenheim Private Debt Fund Throne Inves	stco, LLC			
	Kennecott Funding Ltd.				
	Magma WCFF II Ltd				
	NZC Guggenheim Fund Limited				
	NZC Guggenheim Fund LLC				
	NZC Guggenheim Master Fund Limited				
	NZCG Funding Ltd.				
	NZCG Funding LLC				
	BBEP Legacy Holdings, LLC				
	Orpheus Funding LLC				

IE .		Federal ID Number	NAIC Co. Code	Domicile	Footnote
1 1 1 1	Orpheus Holdings LLC	<u> </u>			
	Promenade-C LLC				
	Promenade-C 2 LLC				
	Promenade Funding LLC				
	Promenade Holdco LLC				
	Promenade MM LLC				
	Sands Point Funding Ltd.				
	Seven Sticks CLO Ltd.				
	Stellar Funding, Ltd.				
	Rydex Holdings, LLC				
	Security Investors, LLC				
	GS Gamma Management, LLC				
	GS Gamma Investments, LLC				
	GS Gamma Advisors, LLC				
	GPAM Holdings, Inc.				
	Guggenheim Apsley Holdings, LLC				
	Guggenheim Apsley Fund, L.P.				
	Guggenheim Credit Services, LLC				
	3200 West Twain Holdings I LLC				
	AAFT-MSN 29573 Lender LLC				
	AAFT-MSN 29574 Lender LLC				
	AAFT-MSN 31163 Lender LLC				
	AAFT-MSN 31167 Lender LLC				
	AAFT-MSN 33227 Lender LLC				
	AAFT-MSN 33229 Lender LLC				
	AAFT-MSN 33321 Lender LLC				
	AAFT-MSN 33486 Lender LLC				
	A <u>c</u> sal Holdco LLC				
	AAFT-MSN 29573 Holdco LLC				

NAME	Federal ID Number	NAIC Co. Code	Domicile	Footnot
AAFT-MSN 29574 Hol	dco LLC	· · · · · · · · · · · · · · · · · · ·		
AAFT-MSN 31163 Hol	dco LLC			
AAFT-MSN 31167 Hol	dco LLC			
AAFT-MSN 33227 Hol	dco LLC			
AAFT-MSN 33229 Hol	dco LLC			
AAFT-MSN 33321 Hol	dco LLC			
AAFT-MSN 33486 Hol	dco LLC			
AAFT-MSN 29573	3 LLC			
AAFT-MSN 29574	4 LLC			
AAFT-MSN 31163	3 LLC			
AAFT-MSN 3116	7 LLC			
AAFT-MSN 3322	7 LLC			
AAFT-MSN 33229	9 LLC			
AAFT-MSN 3332:	1 LLC			
AAFT-MSN 33486	5 LLC			
Lionel Investors LLC				
Guggenheim Energy LLC				
Guggenheim Energy Opportuni	ities Fund, LP			
Guggenheim Loan Services Compan	y, LLC			
Guggenheim Loan Services Cor	npany, Inc.			
Guggenheim Real Estate, LLC (fka G	uggenheim Commercial Real Estate Finance, LLC)			
Guggenheim Real Estate (CA),	nc. (fka Guggenheim Commercial Real Estate Finance (CA	A), Inc.)		
Guggenheim Transparent Value, LLC				
Transparent Value, L.L.C.				
Transparent Value Private	Limited			
GI Holdco II Sub LLC				
Guggenheim Partners Advisory Company				
SBTree, Inc.				
South Blacktree Agency, LLC				

NAME		Federal ID Number	NAIC Co. Code	Domicile	Footnote
1 1 1 1	Links Holdings, Inc.				
	Links Holdings LLC				
	Links GKPL Holdco, LLC				
	Guggenheim KBBO Partners Limited				
	Links GPJL Holdco, LLC				
	Guggenheim Partners Japan, Ltd.				
	Guggenheim Securities Credit Partners, LLC				
	Croton Liquid Markets, LLC f/k/a GLM Securities, LLC				
	Guggenheim Securities International, Ltd.				
	Guggenheim Securities, LLC				
	Guggenheim Trust Assets, LLC				
	GWM Holdco, LLC				
	Asset Consulting Group, LLC				
	GP Feeder Fund Management, LLC				
	GIA Europe Holdings, Ltd.				
	Guggenheim Investment Advisors (Europe) Limited				
	Guggenheim Investment Advisors, LLC				
	TEK Financial, LLC				
	PLUS Funding IV, LLC				
	GSFI, LLC				
	JLx3, LLC				
	GSFI, LLC				
	Generation Financial Group LLC				
	Generation Financial Group, LLC				
	IPEX LLC				
	IPEX Services, LLC				
	GC Orpheus Investors, LLC				
	White Oak Guggenheim Feeder Fund, LLC				
	Guggenheim Payroll Agent, LLC				

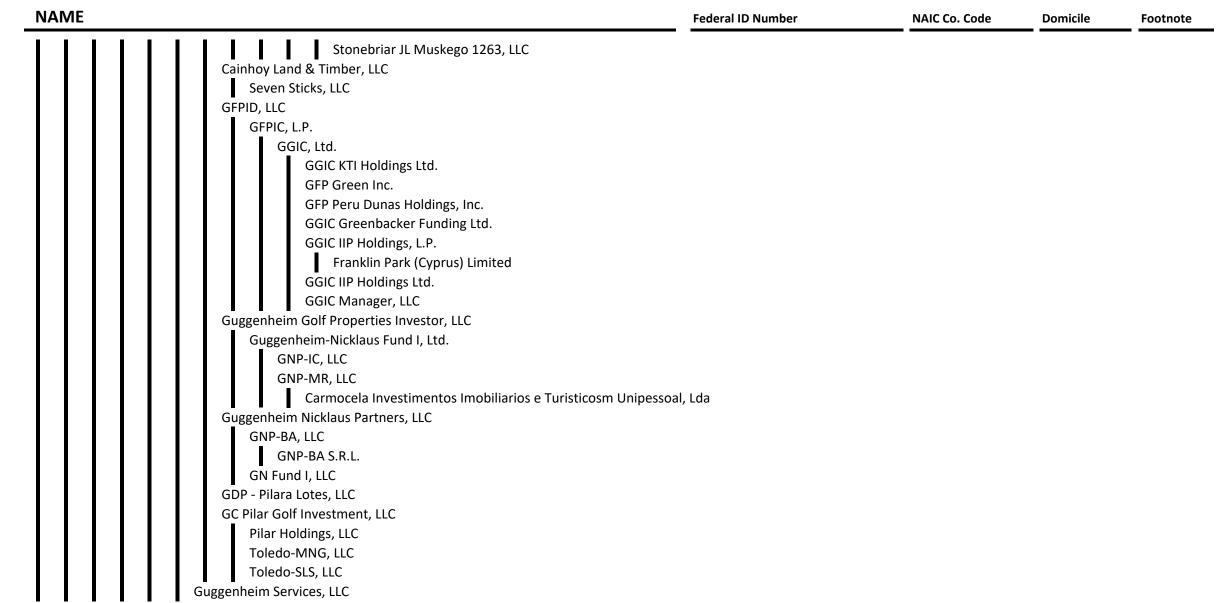
NAME		Federal ID Number	NAIC Co. Code	Domicile	Footnote
1 1 1	GC Parent Holdings, LLC				
	GRREP Holdings, LLC				
	Guggenheim Retail Real Estate Partners, LLC f/k/a Guggenhe	im Retail Real Estate Partners, Inc.			
	Guggenheim Development Services, LLC fka Terrabyte D				
	West Coast QSR Acquisitions, LLC	,			
	Java Acquisition Company 0013, LLC				
	Java Acquisition Company 0031, LLC				
	Java Acquisition Company 0049, LLC				
	JL Ada 1846, LLC				
	JL Bedford 1458, LLC				
	JL Beloit 1365, LLC				
	JL Cape Girardeau 1502, LLC				
	JL Chattanooga 1491, LLC				
	JL Chickasha 1476, LLC				
	JL Corpus Christi 1454, LLC				
	JL Cortlandville 1462, LLC				
	JL Delavan 1363, LLC				
	JL Dripping Springs 1369, LLC				
	JL Evansville 1459, LLC				
	JL Fort Worth 834, LLC				
	JL Fort Worth 1393, LLC				
	JL Frankfort 1460, LLC				
	JL Georgetown 1407, LLC				
	JL Jeffersonville 1440, LLC				
	JL Lake Hallie 1434, LLC				
	JL Machesney Park 1388, LLC				
	JL Manitowoc 1257, LLC				
	JL New Hartford 1463, LLC				
	JL Nixa 1386, LLC				

SCHEDULE Y - INFORMATION CONCERNING ACTIVITIES OF INSURER MEMBERS OF A HOLDING COMPANY GROUP PART 1 - ORGANIZATIONAL CHART

AME		Federal ID Number	NAIC Co. Code	Domicile	Footnote
11111	JL Owensboro 1461, LLC				
	JL Rockford 1428, LLC				
11111	JL Springfield 1433, LLC				
	JL Springfield 1495, LLC				
11111	Lansing 824 Retail, LLC				
1111	SB Newington 433, LLC				
1111	SC-H Elizabethtown 1292, LLC				
1111	SC-H Louisville 1262, LLC				
	SC-H Madison 1261, LLC				
1111	SC-H North Vernon 1291, LLC				
	SC-H Scottsburg 1268, LLC				
1111	SE Napa 1279, LLC				
	SE Orangevale 1223, LLC				
	SE Stockton 1394 LLC				
	TCFBK Richton Park 866, LLC				
	Stonebridge Investors III, LLC				
	National Brand Investors I, LLC				
1111	Retail Investors III, LLC				
1111	FD Orange Beach 859, LLC				
	NE Lewiston 820, LLC				
	GW Phoenix 799, LLC				
	NC Lincolnshire 624, LLC				
1111	NC Little Rock 642, LLC				
1111	NC Naperville 623, LLC				
1111	NC San Antonio 628, LLC				
1111	SE Sacramento 1224, LLC				
	SE Union City 1247, LLC				
1111	TLEXP Ellisville 926, LLC				
	TLEXP Kansas City 1250, LLC				

52.2

NAME		Federal ID Number	NAIC Co. Code	Domicile	Footnote
1 1 1 1 1 1	TLEXP Overland Park 978, LLC				
	TLEXP St. Peters 899, LLC				
	TLEXP St. Peters 1200, LLC				
	GM Lansing 824, LLC				
11111	JL Appleton 980, LLC				
11111	JL Bentonville 1412, LLC				
11111	JL Cypress 821, LLC				
	JL Cypress 1433, LLC				
	JL Hamburg 1301, LLC				
	JL Huntley 797, LLC				
	JL Irondequoit 1252, LLC				
	JL Joplin 1391, LLC				
	JL Katy 916, LLC				
	JL Milwaukee 1397, LLC				
	JL Nicholasville 1389, LLC				
	JL Normal 1378, LLC				
	JL Plover 1320, LLC				
	JL Porter 1414, LLC				
	JL Princeton 1332, LLC				
	JL Providence Village 1239, LLC				
11111	JL Rib Mountain 1319, LLC				
	JL Romeoville 1318, LLC				
	JL Somers 1403, LLC				
	JL Spring 1384, LLC				
	JL Springdale 1357, LLC				
11111	JL Sycamore 1379, LLC				
11111	JLSB Fort Smith 1405, LLC				
11111	Stonebriar JL Grand Chute 1216, LLC				
1 1 1 1 1 1	Stonebriar JL Henrietta 1273, LLC				



NAME		Federal ID Number	NAIC Co. Code	Domicile	Footnote
1111	GC Disbursement Agent, LLC				
	Guggenheim Disbursement Agent, LLC				
	Guggenheim Receivable Financing, LLC				
	Guggenheim Manager, Inc.				
	GMI GPIM, LLC				
	GMI GPIMH, LLC				
	Guggenheim Premises I, LLC				
	GPM: Fundrise, LLC				
	GC Deferred Compensation I, LLC				
	AC Storage, LLC				
	Collectibles Antiquities Company, LLC				
	Pilara Lotes II, LLC				
	Guggenheim Opportunities Investors I-B, LLC				
	Guggenheim Opportunities Investors IV, LLC				
	Guggenheim Opportunities Investors V, LLC				
	Guggenheim Opportunities Investors VI, LLC				
	White Oak Guggenheim Feeder Fund, LLC				
	Liberty Hampshire Holdings, LLC				
	Guggenheim Treasury Services, LLC				
	The Liberty Hampshire Company, LLC				
	GIFMS Capital Company, LLC				
	Blanford Capital Company #1, LLC				
	Blanford Capital Company #2, LLC				
	Blanford Capital Company #3, LLC				
	Blanford Capital Company #4, LLC				
	Blanford Capital Company #5, LLC				
	Blanford Capital Company #6, LLC				
	Blanford Capital Company #7, LLC				
	Blanford Capital Company #8, LLC				

AME		Federal ID Number	NAIC Co. Code	Domicile	Footno
1 1 1 1 1 1	Blanford Capital Company #9, LLC			-	
	Blanford Capital Company #10, LLC				
	Blanford Capital Company #11, LLC				
	Blanford Capital Company #12, LLC				
	Blanford Capital Company #13, LLC				
	Blanford Capital Company #14, LLC				
	Blanford Capital Company #15, LLC				
	Blanford Capital Company #16, LLC				
	Blanford Capital Company #17, LLC				
	Blanford Capital Company #18, LLC				
	Blanford Capital Company #19, LLC				
	Blanford Capital Company #20, LLC				
	Blanford Capital Company #21, LLC				
	Blanford Capital Company #22, LLC				
	Blanford Capital Company #23, LLC				
	Blanford Capital Company #24, LLC				
	Blanford Capital Company #25, LLC				
	GIFS Capital Company, LLC				
	GIFM Holdings Trust				
	Sandy Point Capital Company, LLC				
	Saratoga Springs Capital Company, LLC				
	Saratoga (Cayman) Ltd.				
	BFC Capital Company, LLC				
	Bound Brook Capital Corporation				
	Chelsea Creek Capital Company, LLC				
	Jasmine Asset Funding Limited				
111111	Kemps Landing Capital Company, LLC				
111111	Kips Bay Capital Company #1, LLC				
_	Kips Bay Capital Company #2, LLC				

NAME	Federal ID Number	NAIC Co. Code	Domicile	Footnote
Kips Bay Capital Company #3, LLC				
Kips Bay Capital Company #4, LLC				
Kips Bay Capital Company #5, LLC				
Guggenheim Treasury Services International Limited				
Guggenheim Treasury Services (Europe) Limited				
Moore's Creek Capital Corporation				
Forrestal Portfolios, LLC				
The Liberty Hampshire Capital Company, LLC				
Guggenheim Treasury Services Corporation (N.Y.)				
Bennington Stark Capital Company, LLC				
Cedar Springs Capital Company, LLC				
Cedar Springs (Cayman) Ltd.				
Concord Minutemen Capital Company, LLC				
Crown Point Capital Company, LLC				
Legacy Capital Company, LLC				
Optimus Funding Company, LLC				
Ridgefield Funding Company, LLC				
Thomas Creek Capital Corporation				
Valcour Bay Capital Company, LLC				
White Plains Capital Company, LLC				
Lexington Parker Capital Company, L.L.C.				
Great Bridge Capital Company, LLC				
Washington Lee Capital Company, LLC				
Relationship Funding (Cayman) Ltd.				
Sammons Distribution Holdings, Inc.				
Sammons BW, Inc.				
Parkway Mortgage, Inc.				

S

1	2	3	4	5	6	7	8	9	10	11	12	13	14	15	16
						Name of					Type of Control				
						Securities					(Ownership,				
						Exchange if			Relationship		Board,	If Control is		Is an SCA	
		NAIC				Publicly	Names of		to		Management,	Ownership		Filing	
Group		Company	ID	Federal		Traded (U.S. or	Parent, Subsidiaries	Domiciliary	Reporting	Directly Controlled by	Attorney-in-Fact,	Provide	Ultimate Controlling	Required?	
Code	Group Name	Code	Number	RSSD	CIK	International)	Or Affiliates	Location	Entity	(Name of Entity/Person)	Influence, Other)	Percentage	Entity(ies)/Person(s)	(Y/N)	*
00000	Sammons Enterprises, Inc. ESOT.	00000	30-6332515				Sammons Enterprises, Inc. ESOT	TX	UIP					N	
	·						· ·						Sammons		
										Sammons Enterprises, Inc.			Enterprises, Inc.		
00000	Sammons Enterprises, Inc. ESOT.	00000	75-6027423				Sammons Enterprises, Inc	DE	UIP	ES0T	Ownership	100.0	ESOT (SELESOT)	N	
							Consolidated Investment								
00000	Sammons Enterprises, Inc. ESOT.	00000	88-0214301				Services, Inc	NV	UIP	Sammons Enterprises, Inc	Ownership	100.0	SET ESOT	N	
	· ·						Asheville Resolution			Consolidated Investment	· ·				
00000	Sammons Enterprises, Inc. ESOT.	00000	59-1275568				Corporation	DE	NIA	Services, Inc.	Ownership	100.0	SET ESOT	N	
	·									Asheville Resolution	· ·				
00000	Sammons Enterprises, Inc. ESOT.	00000	20-5664082	.			GPI Ventures, LLC	DE	NIA	Corporation	Ownership	100.0	SET ESOT	N	
	·									Consolidated Investment					
00000	Sammons Enterprises, Inc. ESOT.	00000		.			Community Investments, Inc	DE	NIA	Services, Inc	Ownership	100.0	SET ES0T	N	
	· · · · · ·									Consolidated Investment					
00000	Sammons Enterprises, Inc. ESOT.	00000	84-3256643				Constitution, LLC.	DE	NIA	Services, Inc.	Ownership	100.0	SET ESOT	N	
	<u>'</u>									Consolidated Investment					
00000	Sammons Enterprises, Inc. ESOT.	00000					Nextgen Re Holdings, LLC	DE		Services, Inc.	Ownership	100.0	SET ESOT		
	1									Consolidated Investment	· ·				
00000	Sammons Enterprises, Inc. ESOT.	00000	75-0864422				Sammons Corporation	DE	NIA	Services, Inc.	Ownership	100.0	SET ESOT	N	
	·									Consolidated Investment	· ·				
00000	Sammons Enterprises, Inc. ESOT.		46-0441748				Sammons Financial Group, Inc	DE	JUIP	Services, Inc.	Ownership	100.0	SET ESOT	N	
00000	Sammons Enterprises, Inc. ESOT.	00000	81-0569064				Sammons Securities, Inc	DE	NIA	Sammons Financial Group, Inc.,	Ownership	100.0	SET ESOT	N	
00000	Sammons Enterprises, Inc. ESOT.	00000	45-2586652				Sammons Financial Network, LLC	DE	NIA	Sammons Securities, Inc	Ownership	100.0	SET ESOT	N	
	<u>'</u>						Midland National Life Insurance			·					
00431	Sammons Enterprises, Inc. ESOT.	66044	46-0164570				Company	I A	RE	Sammons Financial Group, Inc.	Ownership	100.0	SET ESOT	N	
	·									Midland National Life	· ·				
00431	Sammons Enterprises, Inc. ESOT.	00000	27 - 40 13872				MNL Reinsurance Company	I A	IA	Insurance Company	Ownership	100.0	SET ESOT	N	
										Midland National Life					
00431	Sammons Enterprises, Inc. ESOT.	00000	61-1583842				Solberg Reinsurance Company	I A	I A	Insurance Company	Ownership	100.0	SET ESOT	N	
										Midland National Life					
00431	Sammons Enterprises, Inc. ESOT.		84-3081181				Canal Reinsurance Company	I A	IA	Insurance Company	Ownership	100.0	SEI ESOT	N	
00000	Sammons Enterprises, Inc. ESOT.	00000					My Financial Freedom LLC	DE	NIA	Sammons Financial Group, Inc.	Ownership	100.0	SEI ESOT	N	
							North American Company for Life								
00431	Sammons Enterprises, Inc. ESOT.	66974	36-2428931	.			and Health Insurance	I A	I A	Sammons Financial Group, Inc.	Ownership	100.0	SEI ESOT	N	
							Sammons Institutional Group,								
00000	Sammons Enterprises, Inc. ESOT.	00000	45-3005562	.			Inc	DE	NIA	Sammons Financial Group, Inc.	Ownership	100.0	SEI ESOT	N	
00000	Sammons Enterprises, Inc. ESOT.	00000	45-4150950				Property_Disposition, Inc	DE	NIA	Sammons Financial Group, Inc.	Ownership	100.0	SET ESOT	N	
00000	Sammons Enterprises, Inc. ESOT.	00000					Westown Financial LLC	DE	NIA	Sammons Financial Group, Inc.	Ownership	100.0	SEI ESOT	. N	
1										Consolidated Investment					
00000	Sammons Enterprises, Inc. ESOT	00000	85-2888760	.			Sammons Industrial, Inc.	DE	NIA	Services, Inc.	Ownership	100.0	SEI ESOT		
00000	Sammons Enterprises, Inc. ESOT	00000	36-4732426	.			Briggs International, Inc.	DE	NIA	Sammons Industrial, Inc	Ownership	100.0	SEI ESOT	N	
00000	Sammons Enterprises, Inc. ESOT. Sammons Enterprises, Inc. ESOT.	00000		.			Sync Storage Solutions, Inc	DE	NIA	Briggs International, Inc	Ownership	100.0	SEI ESOTSEI ESOT	N	
00000	Sammons Enterprises, Inc. ESOT.	00000	85-2869108	.			Industrial US Holdings, Inc	DE		Briggs International, Inc	Ownership	100.0	SE ESOT		
00000	JSammons Enterprises, Inc. ESOT.	00000	85-3345393	.			SitePro_Rentals, Inc	DE	NIA	Industrial US Holdings, Inc	Ownership	100.0	SEI ESOT	N	
00000	Sammons Enterprises, Inc. ESOT.	00000	75-2622734				Briggs Equipment, Inc	DE	NIA	Industrial US Holdings, Inc	Ownership	100.0	SEI ESOT.	. N	
00000	Sammons Enterprises, Inc. ESOT.	00000	75-2659334				Briggs Equipment Mexico, Inc	DE	NIA	Briggs Equipment, Inc	Ownership	100.0	SEI ESOT	N	
1							Controladora Briggs de Mexico,								
00000	Sammons Enterprises, Inc. ESOT.	00000					S. de R.L. de C.V.	MEX	NIA	Briggs Equipment, Inc	Ownership	J99.0	SEI ESOT	.jN	

1	2	3	4	5	6	7 Name of Securities	8	9	10	11	12 Type of Control (Ownership,	13	14	15	16
						Exchange if			Relationship		Board.	If Control is		Is an SCA	
		NAIC				Publicly	Names of		to		Management.	Ownership		Filing	
Group		Company		Federal		Traded (U.S. or	Parent, Subsidiaries	Domiciliary		Directly Controlled by	Attorney-in-Fact,	Provide	Ultimate Controlling	Required?	
Code	Group Name	Code	Number	RSSD	CIK	International)	Or Affiliates	Location	Entity	(Name of Entity/Person)	Influence, Other)	Percentage	Entity(ies)/Person(s)	(Y/N)	*
00000	Commons Enteresises Inc. ECOT	00000					Controladora Briggs de Mexico,	MEX.	NII A	Daises Favianest Mayine Inc	O	4.0	SEI ESOT		
00000	Sammons Enterprises, Inc. ESOT.	00000					S. de R.L. de C.V. Forklift Operations de Mexico,	JVI⊏∧	NIA	Briggs Equipment Mexico, Inc Controladora Briggs de	ownership	1.0	SEI ESUI	JN	
00000	Sammons Enterprises, Inc. ESOT	00000					IS.A. de C.V.	MEX	NIA	Mexico, S. de R.L. de C.V	Ownershin	99 0	SET ESOT	N	
00000	Commons Enterprises, me. 2001.	00000					Forklift Operations de Mexico,			moxico, c. do n.e. do c.v.	0 milor 6111 p		021 2001		
00000	Sammons Enterprises, Inc. ESOT.	00000					S.A. de C.V	MEX	NIA	Briggs Equipment Mexico, Inc.	Ownership	1.0	SET ESOT	N	
	, ,						Mexcolift Servicios de			Controladora Briggs de	'				
00000	Sammons Enterprises, Inc. ESOT.	00000					Personnel, S. de R.L. de C.V	MEX	NIA	Mexico, S. de R.L. de C.V	Ownership	99.0	SEI ESOT	N	
00000	Common Fatanaiana In: 5007	00000					Mexcolift Servicios de	MEY	ALL A	Daises Favianest Mavie: 1::	O	1.0	051 5007		
00000	Sammons Enterprises, Inc. ESOT.	UUUUU					Personnel, S. de R.L. de C.V	MEX	NIA	Briggs Equipment Mexico, Inc.	ownersnip	1.0	SEI ESOT	N	
00000	Sammons Enterprises, Inc. ESOT.	00000					Montacargas Yale de Mexico, S.A. de C.V.	MEX	NIA	Briggs Equipment, Inc	Ownership	م م	SEI ESOT	M	
00000	Commons Enterprises, Inc. ESUL	00000					Montacargas Yale de Mexico,	J¶L/\	IN I //	рттууз считршент, тно	υπιωι διτιμ			JV	
00000	Sammons Enterprises, Inc. ESOT.	00000					S.A. de C.V.	MEX	NIA	Briggs Equipment Mexico, Inc.	Ownership	1.0	SEI ESOTSEI ESOT	N	
00000	Sammons Enterprises, Inc. ESOT.	00000					Briggs Equipment, S.A. de C.V	MEX	NIA	Briggs Equipment, Inc.	Ownership	99.0	SET ESOT	N	
00000	Sammons Enterprises, Inc. ESOT.	00000					Briggs Equipment, S.A. de C.V	MEX	NIA	Briggs Equipment Mexico, Inc.		1.0	SET ESOT.	N	
00000	Sammons Enterprises, Inc. ESOT.	00000	20-5197776				Briggs UK Holdings, Inc.	DE	NIA	Briggs International, Inc	Ownership	100.0	SEI ESOT	N	
00000	Sammons Enterprises, Inc. ESOT.		75-3223561	-			Briggs Equipment UK Limited	GBR	NIA	Briggs UK Holdings, Inc.	Ownership	100.0	SEI ESOT	N	
00000	Sammons Enterprises, Inc. ESOT.	00000					BE Finance Limited Hitec Lift Trucks Limited	GBR GBR	NIA NIA	Briggs Equipment UK Limited Briggs Equipment UK Limited	Ownership Ownership	100.0	SEI ESOT		
00000	Sammons Enterprises, Inc. ESOT.	00000					Balloo Hire Centre Limited	NDN	NIA	Briggs Equipment UK Limited	Ownership	100.0	SET ESOT	NI	
00000	Sammons Enterprises, Inc. ESOT.	00000					Hiremech Holdings Limited	GBR	NIA	Briggs Equipment UK Limited	Ownership	100.0	SET ESOT	N.	
00000	Sammons Enterprises, Inc. ESOT.	00000					Hiremech Limited	GBR	NIA	Hiremech Holdings Limited	Ownership		SET ESOT.	N	
	'						Northern Forklift (Scotland)								
00000	Sammons Enterprises, Inc. ESOT.	00000					Limited	GBR	NIA	Briggs Equipment UK Limited	Ownership	100.0	SEI ESOT	N	
00000		00000					Briggs Equipment Ireland				0 1:	400.0	051 5007	۱., ا	
00000	Sammons Enterprises, Inc. ESOT.	00000					Limited AmeyBriggs Services Holding		NIA	Briggs Equipment UK Limited	Ownership	100.0	SEI ESOT	N	
00000	Sammons Enterprises, Inc. ESOT.	00000					Limited	GBR		Briggs Equipment UK Limited	Ownership	50.0	SEI ESOT		
00000	Janiinons Enterprises, inc. 2001.	00000					1	.		AmeyBriggs Services Holding	ownersinp		JULI LOUI		
00000	Sammons Enterprises, Inc. ESOT.	00000					AmeyBriggs Services Limited	GBR		Limited	Ownership	100.0	SEI ESOT		
00000	, 111, 1 211	00000					GFL Holdings Limited	GBR	NIA	Briggs Equipment UK Limited	Ownership	100.0	SEL ESOT	N	
00000		00000					Gwynedd Forklifts Limited	GBR	NIA	GFL Holdings Limited	Ownership	100.0	ISEL ESOT	N	
00000		00000					GFL Access Limited.	GBR	NIA	Gwynedd Forklifts Limited	Ownership	100.0	SEI ESOT	N	
00000	Commono Enterprises Les 5001	00000					Commono Infrastructura Inc	DE	NI A	Consolidated Investment	Ownorch:-	400.0	051 5001		
00000	Sammons Enterprises, Inc. ESOT. Sammons Enterprises, Inc. ESOT.	00000					Sammons Infrastructure, Inc 550 Capital, Inc	DE DE	NIA NIA	Services, Inc Sammons Infrastructure, Inc	Ownership	100.0	SEI ESOTSEI ESOT		
00000	Sammons Enterprises, Inc. ESOT.	00000					Sammons CAES Holdings, LLC	DE	NIA	Sammons Infrastructure, Inc	Ownership	100.0	SET ESOT		
00000	Sammons Enterprises, Inc. ESOT.	00000	82-2115280				DC Solutions LLC	DE	NIA	Sammons CAES Holdings, LLC	Ownership	100.0	SET ESOT	N.	
			2200				Pathfinder Renewable Wind	1						[
00000	Sammons Enterprises, Inc. ESOT.	00000	26-3181274				Energy, LLC	ЖҮ	NIA	DC Solutions LLC	Ownership	100.0	SET ESOT	N	
							Sammons Energy Storage Holdings			Pathfinder Renewable Wind					
00000	Sammons Enterprises, Inc. ESOT.	00000					_ LLC	WY	NIA	Energy, LLC	Ownership	100.0	SEI ESOT	N	
00000	Commono Enterprises Les 5001	00000					Laramia Wind LLC	WY	NI A	Pathfinder Renewable Wind	Ownorch:-	400.0	051 5001		
00000	Sammons Enterprises, Inc. ESOT.	UUUUU					Laramie Wind LLC Range Energy Storage Systems	Y W	NIA	Energy, LLCSammons Energy Storage	Ownership	100.0	SEI ESOT	N	
00000	Sammons Enterprises, Inc. ESOT.	00000					Thange Lifergy Storage Systems	WY	NIA	Holdings LLC	Ownership.	50.0	SEI ESOT	N	
_ 00000	Tournous Futtorbitions, Inc. Foot	00000	<u> </u>	4			- L-V	4		moramgo LLO	v#11013111p		TOL : LOUI		

53.2

1	2	3	4	5	6	7	8	9	10	11	12	13	14	15	16
						Name of					Type of Control				
						Securities					(Ownership,				
						Exchange if			Relationship		Board,	If Control is		Is an SCA	
		NAIC				Publicly	Names of		to		Management,	Ownership		Filing	
Group		Company	ID	Federal		Traded (U.S. or	Parent, Subsidiaries	Domiciliary	Reporting	Directly Controlled by	Attorney-in-Fact,	Provide	Ultimate Controlling	Required?	
Code	Group Name	Code	Number	RSSD	CIK	International)	Or Affiliates	Location	Entity	(Name of Entity/Person)	Influence, Other)	Percentage	Entity(ies)/Person(s)	(Y/N)	*
										Sammons Energy Storage					
00000	Sammons Enterprises, Inc. ESOT.	00000					DS Energy Storage Systems LLC	DE	NIA	Holdings LLC	Ownership	50.0	SEI ESOT	N	
							Pathfinder Power Transmission								
00000	Sammons Enterprises, Inc. ESOT.	00000					LLC.	WY	NIA	Laramie Wind LLC	Ownership	100.0	SEI ESOT	N .	
00000	Sammons Enterprises, Inc. ESOT.	00000					Whirlwind 1, LLC	WY	NIA	Laramie Wind LLC	Ownership	100.0	SEI ESOT	N	
00000	Sammons Enterprises, Inc. ESOT.	00000					Pathfinder-Zephyr Wind, LLC	WY	NIA	Laramie Wind LLC	Ownership	100.0	SEI ESOT	N .	
							Sammons Renewable Energy								
00000	Sammons Enterprises, Inc. ESOT.	00000	81-4744404				Holdings, Inc.	DE	NIA	Sammons Infrastructure, Inc	Ownership	100.0	SEI ESOT	N .	
										Sammons Renewable Energy					
00000	Sammons Enterprises, Inc. ESOT		81-2577924				SRE OpCo, Inc.	DE	NIA	Holdings, Inc.	Ownership	100.0	SEI ESOT	N	
00000	Sammons Enterprises, Inc. ESOT.	00000	81-4750081				SRE Solar OpCo, Inc.	DE		SRE OpCo, Inc.	Ownership	100.0	SEI ESOT	N	
00000	Sammons Enterprises, Inc. ESOT.	00000	81-4848700				SRE Blocker #1, Inc	DE	NIA	SRE Solar OpCo, Inc	Ownership	100.0	SEI ESOT	N .	
00000		00000	00 4500000				SRE/Franklin Park Utility Solar	55		005 01 1 1/4 1			051 5007		
00000	Sammons Enterprises, Inc. ESOT.	00000	82-1592062				1, LLC	DE	NIA	SRE Blocker #1, Inc	Ownership	99.5	SEI ESOT	N .	
00000	0	00000	00 4500000				ODE 114 11 14 14 0 14 14 14 14 14 14 14 14 14 14 14 14 14	DE	NII A	SRE/Franklin Park Utility	O	400.0	051 5007		
00000	Sammons Enterprises, Inc. ESOT.		82-1592268				SRE Utility Solar 1, LLC	DE	NIA	Solar 1, LLC.	Ownership	100.0	SEI ESOT	N	
00000	Sammons Enterprises, Inc. ESOT. Sammons Enterprises, Inc. ESOT.	00000					Heelstone Energy, LLC Dement Farm, LLC.	DENC.	NIA NIA	SRE Utility Solar 1, LLC	Ownership Ownership	100.0	SEI ESOTSEI ESOT	N	
00000	Sammons Enterprises, Inc. ESOT.	00000					Raeford Farm, LLC	NC	NIA	Heelstone Energy, LLC		100.0	SET ESOT	JN .	
00000	Commons Enterprises, Inc. ESUL	00000					Duplin Solar II, LLC	NC	NIA	Heelstone Energy, LLC	Ownership Ownership	100.0	SET ESOT		
00000	Sammons Enterprises, Inc. ESOT. Sammons Enterprises, Inc. ESOT. Sammons Enterprises, Inc. ESOT.	00000					North Carolina Solar III, LLC	NC	NIA	Heelstone Energy, LLC	Ownership	100.0	SET ESOT	NI	
00000	Sammone Enterprises, Inc. ESOT	00000					Heelstone Energy II, LLC	DE	NIA	SRE Utility Solar 1, LLC	Ownership	100.0	SEI ESOT	N	
00000	Sammons Enterprises, Inc. ESOT.	00000		1			ABV Holdings, LLC	NC	NIA	Heelstone Energy II, LLC	Ownership	100.0	SEI ESOT	N	
00000	Sammons Enterprises, Inc. ESOT	00000		1			Albemarle Solar Center, LLC	NC	NIA	ABV Holdings, LLC	Ownership	100.0	SET ESOT	N	
00000	Sammons Enterprises, Inc. ESOT. Sammons Enterprises, Inc. ESOT.	00000					Broadway Solar Center, LLC	NC	NIA	ABV Holdings, LLC	Ownership	100.0	SET ESOT	N	
00000	Sammons Enterprises, Inc. ESOT.	00000					Van Slyke Solar Center, LLC	NC	NIA	ABV Holdings, LLC	Ownership.	100.0	SET ESOT	N N	
	Sammons Enterprises, Inc. ESOT.	00000					Heelstone Energy III, LLC	DE	NIA	SRE Utility Solar 1, LLC	Ownership	100.0	SET ESOT	N	
00000	Commons Enterprises, 1116. 2001.	00000					liborotono Energy TTT, EEG			Heelstone Energy Investor II,	0 "1101 0111 p		021 2001		
00000	Sammons Enterprises, Inc. ESOT.	00000					SRK Holdings, LLC	NC	NIA	LLC	Ownership	90.0	SEI ESOT	l N	
00000	Sammons Enterprises, Inc. ESOT	00000					Kenansville Solar Farm, LLC	NC.	NIA	SRK Holdings, LLC	Ownership	100.0	SET ESOT.	N	
00000	Sammons Enterprises Inc FSOT	00000					Red Hill Solar Center, LLC.	NC	NIA	SRK Holdings, LLC.	Ownership.	100.0	SET ESOT.	N N	
00000	Sammons Enterprises, Inc. ESOT.	00000					Samarcand Solar Farm, LLC	NC	NIA	SRK Holdings, LLC.	Ownership	100.0	SET ESOT	N .	
00000	Sammons Enterprises, Inc. ESOT.						Heelstone Energy IV, LLC	DE		SRE Utility Solar 1, LLC	Ownership		SET ESOT.	N	
	· ·						Heelstone Energy Investor III,			, , , , , , , , , , , , , , , , , , , ,					
00000	Sammons Enterprises, Inc. ESOT.	00000					LLC.	DE	NIA	Heelstone Energy IV, LLC	Ownership	100.0	SET ESOT	N .	
İ	' '									Heelstone Energy Investor	İ '			İ	
00000	Sammons Enterprises, Inc. ESOT.	00000					PV Project Holdings I, LLC	NC	NIA	IIII, LLC	Ownership	90.0	SET ESOT	N .	
00000	Sammons Enterprises, Inc. ESOT	00000					PV Project Holdings I, LLC	NC	NIA	PV Project Lessee I, LLC	Ownership	10.0	SEI ESOT.	N	
00000		00000					PV Project Holdings I, LLC	NC	NIA	Heelstone Energy IV, LLC	Management				
00000	Sammons Enterprises, Inc. ESOT.	00000					PV Project Lessee I, LLC	NC	NIA	Heelstone Energy IV, LLC	Ownership	1.0	SEI ESOT	N	
00000	Sammons Enterprises, Inc. ESOT.	00000					BRE NC Solar 1, LLC	NC	NIA	PV Project Holdings I, LLC	Ownership	100.0	SEI ESOT	N .	
							Shelby Randolph Road Solar I,								
00000	Sammons Enterprises, Inc. ESOT.	00000					LLC	NC		PV Project Holdings I, LLC	Ownership	100.0	SEI ESOT	N .	
00000	Sammons Enterprises, Inc. ESOT.	00000					Lafayette Solar I, LLC	NC	NIA	PV Project Holdings I, LLC	Ownership	100.0	SEI ESOT	N .	
00000	Sammons Enterprises, Inc. ESOT.	00000					Rockingham Solar, LLC	NC	NIA	PV Project Holdings I, LLC	Ownership	100.0	SEI ESOT	N .	
00000	Sammons Enterprises, Inc. ESOT.	00000		ļ			SID Solar I, LLC.	NC	N!A	PV Project Holdings I, LLC	Ownership		SEI ESOT	<u>N</u> .	
00000	Sammons Enterprises, Inc. ESOT.	00000		ļ			York Road Solar I, LLC	NC	NIA	PV Project Holdings I, LLC	Ownership	100.0	SET ESOT	[N	

53.3

1	2	3	4	5	6	7	8	9	10	11	12	13	14	15	16
						Name of					Type of Control				
						Securities					(Ownership,				
						Exchange if			Relationship		Board,	If Control is		Is an SCA	
		NAIC				Publicly	Names of		to		Management,	Ownership		Filing	
Group		Company	ID	Federal		Traded (U.S. or		Domiciliary		Directly Controlled by	Attorney-in-Fact,	Provide	Ultimate Controlling	Required?	
Code	Group Name	Code	Number	RSSD	CIK	International)	Or Affiliates	Location	Entity	(Name of Entity/Person)			Entity(ies)/Person(s)	(Y/N)	*
00000	Sammons Enterprises, Inc. ESOT.	00000					Heelstone Energy V, LLC	DE	NIA	SRE Utility Solar 1, LLC	Ownership	100.0	SET ÉSOT	N .	
00000	0	00000					Heelstone Energy Investor IV,	DE	NII A	Harlatan Francis V 110	O	400.0	051 5007		
00000	Sammons Enterprises, Inc. ESOT.	00000					LLC	DE	NIA	Heelstone Energy V, LLC	Ownership	100.0	SEI ESOT	N .	
00000	0	00000					DV Day 'and Hald' and H. H.O.	NC		Heelstone Energy Investor IV,	O	00.0	SEI ESOT		
00000	Sammons Enterprises, Inc. ESOT.						PV Project Holdings II, LLC	NC	NIA NIA	LLC PV Project Lessee I , LLC	Ownership Ownership		ISET ESOT		
00000	Sammons Enterprises, Inc. ESOT.	00000					PV Project Holdings II, LLC PV Project Holdings II, LLC	NC	NIA	Heelstone Energy V, LLC	Management	10.0	DE1 E001	IN	
00000	Sammons Enterprises, Inc. ESOT.	00000					PV Project Hordings II, LLC	NC		Heelstone Energy V, LLC	Management	1 0	SEI ESOT.	NI	
00000	Sammons Enterprises, Inc. ESOT.	00000					Aspen Solar, LLC	NC NC		PV Project Holdings II, LLC	Ownership	100 0	SET ESOT.	N N	
00000	Sammons Enterprises, Inc. ESOT.	00000					Balsam Solar, LLC.	NC			Ownership	100.0	SET ESOT	N	
	Sammons Enterprises, Inc. ESOT.	00000					Cedar Solar, LLC	NC		PV Project Holdings II, LLC	Ownership	100.0	SET ESOT	N N	
00000	Sammons Enterprises, Inc. ESOT.	00000					Elm Solar. LLC	NC		PV Project Holdings II, LLC	Ownership	100.0	SET ESOT	N N	
00000	Sammons Enterprises, Inc. ESOT.	00000					Sweetgum Solar, LLC	NC	NIA	PV Project Holdings II, LLC	Ownership	100.0	SET ESOT	N	
00000	Sammons Enterprises, Inc. ESOT.	00000					Heelstone Energy VI, LLC.	DE	NIA	SRE Utility Solar 1, LLC	Ownership.	100.0	SET ESOT	N	
00000							Heelstone Energy Investor V,			One stricty soral 1, 220	o		02. 200		
00000	Sammons Enterprises, Inc. ESOT.	00000					LLC	DE	NIA	Heelstone Energy VI, LLC	Ownership	100.0	SEI ESOT.	N	
										Heelstone Energy Investor V.					
00000	Sammons Enterprises, Inc. ESOT.	00000		JI			PV Project Holdings III, LLC	NC	NIA	LLC	Ownership	90.0	SEI ESOT	N	
00000	Sammons Enterprises, Inc. ESOT.	00000					PV Project Holdings III, LLC	NC	N I A	PV Project Lessee III, LLC	Ownership		SEI ESOT	N	
00000	·	00000					PV Project Holdings III, LLC	NC	NIA	Heelstone Energy VI, LLC	Management				
00000	Sammons Enterprises, Inc. ESOT.	00000					PV Project Lessee III, LLC	NC	NIA	Heelstone Energy VI, LLC	Management	1.0	SEI ESOT	N	
00000	Sammons Enterprises, Inc. ESOT. Sammons Enterprises, Inc. ESOT.	00000					Morgan Farm, LLC	NC	NIA		Ownership	100.0	SEI ESOT	N	
00000	Sammons Enterprises, Inc. ESOT.	00000					Laurinburg Śolar, LLC	NC	NIA	PV Project Holdings III, LLC	Ownership	100.0	SEI ESOT	N .	
00000	Sammons Enterprises, Inc. ESOT.	00000					Nashville Farms, LLC	NC	NIA		Ownership	100.0	SEI ESOT	N	
00000	Sammons Enterprises, Inc. ESOT	00000					ESA Newton Grove 1 NC, LLC	NC	NIA	PV Project Holdings III, LLC	Ownership	100.0	SEI ESOT	N .	
00000	Sammons Enterprises, Inc. ESOT.	00000					ESA Selma NC 1, LLC	NC	NIA	PV Project Holdings III, LLC	Ownership	100.0	SEI ESOT	N .	
00000	Sammons Enterprises, Inc. ESOT.	00000					ESA Smithfield 1 NC, LLC	NC	NIA	PV Project Holdings III, LLC	Ownership	100.0	SEI ESOT	N .	
00000	Sammons Enterprises, Inc. ESOT.	00000					Heestone Energy VII, LLC	DE	NIA	SRE Utility Solar 1, LLC	Ownership	100.0	SEI ESOT	N	
00000	Commons Fotograpions Inc. FCOT	00000					Heelstone Energy Investor VI,	DE	NII A	Haalatara Faaray VIII II C	Managanan	1.0	SEL ESOT	I	
00000	Sammons Enterprises, Inc. ESOT.	00000					LL6	DE	NIA	Heelstone Energy VII, LLC Heelstone Energy Investor VI.	Management	1.0	SET ESUI		
00000	Sammons Enterprises, Inc. ESOT	00000					PV Project Holdings IV, LLC	NC	NIA	LLC	Ownership	00.0	SEI ESOT	l N	
00000	Sammons Enterprises, Inc. ESOT						PV Project Holdings IV, LLC	NC		PV Project Lessee IV, LLC	Ownership	10.0	ISEI ESOT	NI	
00000	Janimons Litterprises, Inc. Loui.	00000					PV Project Holdings IV, LLC	NC		Heelstone Energy VII, LLC	Management	10.0	OL1 L301	JN	
00000	Sammons Enterprises, Inc. ESOT.						PV Project Lessee IV, LLC	NC	NIA	Heelstone Energy VII, LLC	Management	1 0	SET ESOT	N	
00000	Sammons Enterprises, Inc. ESOT.	00000					Durham Solar, LLC	NC		PV Project Holdings IV, LLC	Ownership	100.0	SEI ESOT	N N	
00000	Sammons Enterprises, Inc. ESOT.	00000					Innovative Solar 23. LLC.	NC		PV Project Holdings IV, LLC	Ownership	100.0	SET ESOT	N N	
1 30000	Cammono Enterprises, 1110. E001.						Red Toad 1425 A Powatan Road,			l 110,000 nordings 11, EE0	• •		02. 2001		
00000	Sammons Enterprises, Inc. ESOT.	00000					LLC	NC	N I A	PV Project Holdings IV, LLC	Ownership	100 0	SEI ESOT	l N	
00000	Sammons Enterprises, Inc. ESOT.	00000					ZV Solar 3, LLC	NC		PV Project Holdings IV, LLC	Ownership	100.0	SET ESOT.	N	
	Sammons Enterprises, Inc. ESOT.	00000					Heelstone Energy VIII, LLC	DE		SRE Utility Solar 1, LLC	Ownership		SEI ESOT	N	
	,						Heelstone Energy Investor VII,			,					
00000	Sammons Enterprises, Inc. ESOT.	00000					LLC	DE	N I A	Heelstone Energy VIII, LLC	Management	1.0	SEI ESOT	N	
	' '									Heelstone Energy Investor					
00000	Sammons Enterprises, Inc. ESOT.						PV Project Holdings V, LLC	NC	NIA	VII, LLC.	Ownership	100.0	SEI ESOT	N	
00000		00000					PV Project Holdings V, LLC	NC		Heelstone Energy VIII, LLC	Manageme'nt			ļ	
00000	Sammons Enterprises, Inc. ESOT.	00000					Cornwall Solar Center, LLC	NC	NIA	PV Project Holdings V, LLC	Ownership		SEI ESOT	N	
00000	Sammons Enterprises, Inc. ESOT.	00000					Crestwood Solar Center, LLC	NC	NIA	PV Project Holdings V, LLC	Ownership	100.0	SEI ESOT	N	

1																
Part Part	1	2	3	4	5	6	7	8	9	10	11	12	13	14	15	16
Process Compare Comp							Name of					Type of Control				
Property Compared							Securities					(Ownership,				
Cough Name Congress Congres							Exchange if			Relationship		Board,	If Control is		Is an SCA	
Cough Name Congress Congres			NAIC				Publicly	Names of		to .		Management.	Ownership		Filina	
Concess Concess Number Concess Number Concess Conces	Group		Company	ID	Federal		Traded (U.S. or	Parent, Subsidiaries	Domiciliary	Reporting	Directly Controlled by	Attorney-in-Fact,	Provide	Ultimate Controlling	Required?	
Amount State Principle 10, 10, 10, 10, 10, 10, 10, 10, 10, 10,	Code	Group Name	Code	Number	RSSD	CIK	International)	Or Affiliates	Location	Entity		Influence, Other)	Percentage	Entity(ies)/Person(s)	(Y/N)	*
Sources Enterprises, Inc. EST 0000.		·					•	Harrell's Hill Solar Center,								
Sames Enterprises, inc. 801 0000	00000	Sammons Enterprises, Inc. ESOT.	00000					LLC	NC	NIA	PV Project Holdings V, LLC	Ownership	100.0	SET ESOT	N	
Sames Enterprises, Inc. ESD1 (0000) Sames Enterprises, Inc. ESD1 (00000	Sammons Enterprises, Inc. ESOT	00000					Highland Solar Center, LLC	NC	NIA	PV Project Holdings V, LLC	Ownership.	100.0	SET ESOT	N	
Semons Enterprises, Inc. BST 00000 St-4747675 SE Froat-point Relatings, Inc. BST 0000 SE EST N 0000 St-4747675 SE EST N 0000 SE EST N 0000 St-4747675 SE EST 0000 SE EST N 0000 SE	00000	Sammons Enterprises, Inc. ESOT.	00000					Littlefield Solar Center, LLC	NC.	NIA	PV Project Holdings V, LLC	Ownership.	100.0	ISEL ESOT	N	
Semons Enterprises, Inc. BST 00000 St-4747675 SE Froat-point Relatings, Inc. BST 0000 SE EST N 0000 St-4747675 SE EST N 0000 SE EST N 0000 St-4747675 SE EST 0000 SE EST N 0000 SE	00000	Sammons Enterprises, Inc. ESOT.	00000		l			PV Project Lessee V-2015, LLC	DE		Heelstone Energy VIII. LLC	Management		SEL ESOT	lN	
Semons Enterprises, Inc. BST 00000 St-4747675 SE Froat-point Relatings, Inc. BST 0000 SE EST N 0000 St-4747675 SE EST N 0000 SE EST N 0000 St-4747675 SE EST 0000 SE EST N 0000 SE	00000	Sammons Enterprises, Inc. ESOT	00000						DE	NIA	SRE Utility Solar 1. LLC		100.0	SEL ESOT	N	
Samons Enterprises, Inc. EST 00000 81-4749755 SEF Focal point DE NIA SEF Focal point DE NIA SEF Focal point DE NIA SEF Focal point DE NIA SEF Focal point DE NIA SEF Focal point DE NIA SEF Focal point DE NIA SEF Focal point DE NIA SEF Focal point DE NIA SEF Focal point DE NIA SEF Focal point DE NIA SEF Focal point DE NIA SEF Focal point DE NIA SEF Focal point DE NIA SEF Focal point DE NIA SEF Focal point DE DE DE DE DE DE DE D	00000	Sammons Enterprises, Inc. ESOT.	00000	81-4678378					DE	NIA	SRE Solar OpCo. Inc.	Ownership.			N	
Samons Enterprises, Inc. EST 10000 34-479875 SEE Focalpoint Member, LC DE M.A. SEE Focalpoint Holdings, Inc. 1000 M. See Focalpoint Holdings, Inc. 1000 M. See Focalpoint Member, LC DE M.A. See Focalpoint Member, LC DE DE DE DE DE DE DE D																
Semant Enterprises, Inc. EST 0000 Semant Enterprises, Inc. EST	00000	Sammons Enterprises. Inc. ESOT	00000	81-4749765					DE	NIA	SRE Focalpoint Holdings. Inc.	Ownership.	99.5	SET ESOT	N	
Samous Enterprises, Inc. EST Color Samous Enterprises, Inc. EST Color SEE ST SEE											SRE/Franklin Park Focalpoint.					
Second Second	00000	Sammons Enterprises Inc FSOT	00000	81-4738175				SRE Focalpoint Member IIC	DF	NIA		Ownership	100 0	SEL ESOT	N	
See Devol. Fig. See Devol.																
Section Sect	00000	Sammons Enterprises, Inc. ESOT	00000	81-4721371				SRE DevCo. Inc.	DE	NIA	Holdings. Inc.	Ownership	100.0	SEL ESOT	l N	
Samons Enterprises Inc. EST 00000 81-4594847 SEF Frank In Park Hydro Canada DE NIA SRE Hydro DevCo, Inc. Ownership. 99.5 SEF EST N	00000	Sammons Enterprises, Inc. ESOT							DE		SRE DevCo. Inc.		100.0	SEL ESOT	N	
								SRE/Franklin Park Hydro Canada-								
Samons Enterprises, Inc. ESU 00000 Samons Enterprises, Inc. ESU 00000 Samons Enterprises, Inc. ESU 00000 Set ESU N N Set Hydro Canada Corp. N N A Set Hydro Canada Corp. N N N Set Hydro Canada Corp. N N N N N N N N N	00000	Sammons Enterprises, Inc. ESOT	00000	81-4898487				11. LLC	DE	NIA	SRE Hydro DevCo. Inc.	Ownership	99.5	SEL ESOT	l N	
Semant S								Sammons Renewable Energy Canada			SRE/Franklin Park Hydro					
00000 Samons Enterprises Inc. ESST 00000 SEE ESST 00000	00000	Sammons Enterprises. Inc. ESOT	00000							NIA		Ownership	100.0	SET ESOT	N	
SEE Hydro Canada Corp. SEE Hydro Canada Corp. SEE Hydro Canada Corp. SEE Hydro Canada Corp. SEE Hydro Canada Corp. SEE Hydro Canada Corp. SEE Hydro Canada Corp. SEE Hydro Canada Corp. SEE Hydro Canada Corp. SEE Hydro Canada Corp. See Hydro Canada Co										1	Sammons Renewable Energy					
SKE Hydro Canada Corp. SKE Hydro Canada Corp. Ownership. 100.0 SE ESOT. N	00000	Sammons Enterprises, Inc. ESOT	00000					SRE Hydro Canada Corp		NIA		Ownership	100.0	SEL ESOT	l N	
Services Ed. Services Servi								SRE Hydro Canada General			l					
Description Description	00000	Sammons Enterprises, Inc. ESOT	00000							NIA	SRE Hydro Canada Corp	Ownership	100.0	SEL ESOT	l N	
Clemina Hydro Power GP Ltd	1 00000	Sammons Enterprises Inc FSOT	00000					Clemina Hydro Power LP			SRE Hydro Canada Corp		99.0	SEL ESOT	N N	
Separatine Hydro Power LP	00000	Sammons Enterprises, Inc. ESOT	00000										100.0	ISEL ESOT	N	
Separatine Hydro Power LP	00000	Sammons Enterprises, Inc. ESOT	00000								Clemina Hydro Power GP Ltd.			SET ESOT	N	
Serpentine Hydro Power GP Ltd	00000	Sammons Enterprises, Inc. ESOT	00000					Serpentine Hydro Power LP		NIA	SRE Hydro Canada Corp	Ownership	99.0	SET ESOT	N	
Sammons Enterprises, Inc. ESOT, 00000. Sammons Enterprises, Inc. ESOT, 000	00000	Sammons Enterprises, Inc. ESOT	00000					Serpentine Hydro Power GP Ltd.							N	
00000 Sammons Enterprises Inc. ESOT 00000 Sementine Hydro Power LP NIA Ltd. Ownership SET ESOT N								1 , , , , , , , , , , , , , , , , , , ,			Serpentine Hydro Power GP	, ,				
Columbia Mountains Power LP. NIA SRE Hydro Canada Corp. Ownership. 99.0 SEI ESOT. N	00000	Sammons Enterprises. Inc. ESOT.	00000					Serpentine Hydro Power LP		NIA		Ownership		SET ESOT	N	
Columbia Mountains Power GP	00000	Sammons Enterprises, Inc. ESOT.	00000								SRE Hydro Canada Corp.		99.0	SET ESOT.	N	
00000 Sammons Enterprises Inc. ESOT 00000 SEI ESOT Nammons Enterprises Inc. ESOT 00000 SEI ESOT Nammons Enterprises Inc. ESOT 00000 SEI ESOT Nammons Enterprises Inc. ESOT 00000 SEI ESOT Nammons Enterprises Inc. ESOT 00000 SEI ESOT Nammons Enterprises Inc. ESOT 00000 SEI ESOT Nammons Enterprises Inc. ESOT 00000 SEI ESOT Nammons Enterprises Inc. ESOT 00000 SEI ESOT Nammons Enterpri																
Columbia Mountains Power GP Columbia Mountains Power LO Columbia Mountains Power LO Colu	00000	Sammons Enterprises. Inc. ESOT	00000							NIA	SRE Hydro Canada Corp	Ownership	100.0	SET ESOT	l N	
00000 Sammons Enterprises Inc. ESOT 00000 Sammons Enterprises		' '									Columbia Mountains Power GP	,				
00000 Sammons Enterprises Inc. ESOT 00000 Sammons Enterprises	00000	Sammons Enterprises, Inc. ESOT	00000]			Columbia Mountains Power LP		NIA		Ownership		SET ESOT	N	
00000 Sammons Enterprises Inc. ESOT. 00000 SEI ESOT. Namons Enterprises Inc. ESOT. 00000 SEI ESOT. Namons Enterprises Inc. ESOT. 00000 SEI ESOT. Namons Enterprises Inc. ESOT. 00000 SEI ESOT. Namons Enterprises Inc. ESOT. 00000 SEI ESOT. Namons Enterprises Inc. ESOT. 00000 SEI ESOT. Namons Enterprises Inc. ESOT. 00000 SEI ESOT. Namons Enterprises Inc. ESOT. 00000 SEI ESOT. Namons Enterprises Inc. ESOT. 00000 SEI ESOT. Namons Enterprises Inc. ESOT. 00000 SEI ESOT. Namons Enterprises Inc. ESOT. 00000 SEI ESOT. Namons Enterprises Inc. ESOT. 00000 SEI ESOT. Namons Ente	00000	Sammons Enterprises Inc FSOT	00000										100.0	SET ESOT.	N	
SRE Wind OpCo Inc. DE NIA SRE OpCo, Inc. Ownership. 100.0 SEI ESOT N	00000	Sammons Enterprises, Inc. ESOT.	00000								English Hydro Power GP Ltd			SET ESOT	N	
SRE Wind OpCo Inc. DE NIA SRE OpCo, Inc. Ownership. 100.0 SEI ESOT N	00000	Sammons Enterprises, Inc. ESOT	00000							NIA	Columbia Mountains Power LP		99.0	SET ESOT.	N	
SRE Wind OpCo Inc. DE NIA SRE OpCo, Inc. Ownership. 100.0 SEI ESOT N	00000	Sammons Enterprises, Inc. ESOT	00000								SRE Hydro Canada Corp		99.0	SET ESOT	N	
00000 Sammons Enterprises, Inc. ESOT, 100000 SRE/Franklin Park Midway LLC. DE NIA SRE Blocker #2, Inc. Ownership. 99.5 SEI ESOT. NI Ownership. 00000 Sammons Enterprises, Inc. ESOT, 10000 SRE Midway HoldCo LLC DE NIA SRE/Franklin Park Midway LLC. Ownership. 100.0 SEI ESOT. NI Ownership. 100.0 SEI ESOT. NI SRE Midway HoldCo LLC. DE NIA SRE Midway HoldCo LLC. Ownership. 100.0 SEI ESOT. NI Ownership. 100.0 SEI ESOT. NI Ownership. 100.0 SEI ESOT. NI SRE Midway Member LLC. DE NIA SRE Midway Member LLC. Ownership. 100.0 SEI ESOT. NI Ownership. 100.0 SEI ESOT. NI SRE Midway Member LLC. Ownership. 100.0 SEI ESOT. SRE Midway Member LLC. Ownership. 100.0 SEI ESOT. SRE Midway Member LLC. Ownership. 100.0 SEI ESOT. SRE Midway Member	00000	Sammons Enterprises, Inc. ESOT	00000]			SRE Wind OpCo Inc.	DE	NIA	SRE OpCo, Inc.		100.0	SET ESOT	N	
00000 Sammons Enterprises, Inc. ESOT, 100000 SRE/Franklin Park Midway LLC. DE NIA SRE Blocker #2, Inc. Ownership. 99.5 SEI ESOT. NI Ownership. 00000 Sammons Enterprises, Inc. ESOT, 10000 SRE Midway HoldCo LLC DE NIA SRE/Franklin Park Midway LLC. Ownership. 100.0 SEI ESOT. NI Ownership. 100.0 SEI ESOT. NI SRE Midway HoldCo LLC. DE NIA SRE Midway HoldCo LLC. Ownership. 100.0 SEI ESOT. NI Ownership. 100.0 SEI ESOT. NI Ownership. 100.0 SEI ESOT. NI SRE Midway Member LLC. DE NIA SRE Midway Member LLC. Ownership. 100.0 SEI ESOT. NI Ownership. 100.0 SEI ESOT. NI SRE Midway Member LLC. Ownership. 100.0 SEI ESOT. SRE Midway Member LLC. Ownership. 100.0 SEI ESOT. SRE Midway Member LLC. Ownership. 100.0 SEI ESOT. SRE Midway Member	00000	Sammons Enterprises, Inc. ESOT	00000	81-4849495				SRE Blocker #2, Inc.	DE	NIA			100.0	SET ESOT	N N	
00000. Sammons Enterprises, Inc. ESOT. 00000. SRE Midway HoldCo LLC. DE. NIA. SRE/Franklin Park Midway LLC. 0wnership. 100.0 SEI ESOT. N 00000. Sammons Enterprises, Inc. ESOT. 00000. SRE Midway Member LLC. DE. NIA. SRE Midway HoldCo LLC. Ownership. 100.0 SEI ESOT. N 00000. Sammons Enterprises, Inc. ESOT. 00000. Midway Wind, LLC. DE. NIA. SRE Midway Member LLC. Ownership. 100.0 SEI ESOT. N 00000. Sammons Enterprises, Inc. ESOT. 00000. 81-4858288. SRE Blocker #3, Inc. DE. NIA. SRE Wind OpCo, Inc. Ownership. 100.0 SEI ESOT. N	1.00000	Sammons Enterprises Inc. FSOTI	00000		[DE				99.5	SEL ESOT	N	
00000 Sammons Enterprises, Inc. ESOT. 00000 81-4858288	00000	Sammons Enterprises, Inc. ESOT.	00000					SRE Midway HoldCo LLC	DE	NIA			100.0	SET ESOT	N	
00000 Sammons Enterprises, Inc. ESOT. 00000 81-4858288	00000	Sammons Enterprises, Inc. ESOT.	00000					SRE Midway Member LLC	DE				100.0	SET ESOT	N	
00000 Sammons Enterprises, Inc. ESOT. 00000 81-4858288	00000	Sammons Enterprises, Inc. ESOT.	00000					Midway Wind, LLC	DE	NIA	SRE Midway Member LLC	Ownership	100.0	SET ESOT	N	
SRE/Franklin Park Rio Bravo.	00000	Sammons Enterprises, Inc. ESOT	00000	81-4858288						NIA	SRE Wind OpCo, Inc.		100.0	SET ESOT.	N	
00000 Sammons Enterprises, Inc. ESOT 00000 83-2182362 LLC DE NIA SRE Blocker #3, Inc. Ownership 99.5 SEI ESOT NIA SEI ESOT SEI ESOT NIA SEI ESOT		,,									' '					
	00000	Sammons Enterprises, Inc. ESOT.	00000	83-2182362	[LLC	DE	NIA	SRE Blocker #3, Inc	Ownership	99.5	SET ESOT	N	

1	2	3	4	5	6	7	8	9	10	11	12	13	14	15	16
						Name of					Type of Control				
						Securities					(Ownership,				
						Exchange if			Relationship		Board,	If Control is		Is an SCA	
		NAIC				Publicly	Names of		to		Management,	Ownership		Filing	
Group		Company	, ID	Federal	0117	Traded (U.S. or	Parent, Subsidiaries	Domiciliary		Directly Controlled by	Attorney-in-Fact,	Provide	Ultimate Controlling	Required?	_
Code	Group Name	Code	Number	RSSD	CIK	International)	Or Affiliates	Location	Entity	(Name of Entity/Person)	Influence, Other)	Percentage	Entity(ies)/Person(s)	(Y/N)	
00000	Sammons Enterprises, Inc. ESOT	00000					Rio Bravo Wind Renewables. LLC	DE	NIA	SRE/Franklin Park Rio Bravo,	Ownership.	100.0	SEI ESOT	l N	
00000	Sammons Enterprises, Inc. ESUL	00000					IKTO BLAVO WITTO REHEWADIES, LLC	ν⊏	NIA	Rio Bravo Wind Renewables.	ownership	100.0	DE1 E301	I ^N [
00000	Sammons Enterprises, Inc. ESOT.	00000	37 - 1895548				Rio Bravo Wind Capital, LLC	DE	NIA	ILLO	Ownership.	100 0	SEI ESOT	l N	
00000	Sammons Enterprises, Inc. ESOT.		31 - 1093340				Rio Bravo Wind Gapital, ELG Rio Bravo Wind Holdings, LLC	DE	NIA	Rio Bravo Wind Capital, LLC	Ownership	100.0	SEI ESOT		
00000	Sammons Enterprises, Inc. ESOT.	00000	47 - 4551073				Rio Bravo Windpower, LLC	DE	NIA	Rio Bravo Wind Holdings, LLC	Ownership	100.0	SET ESOT		
00000	Janimons Enterprises, inc. Esor.	00000	47 -433 107 3				INTO BLAVO #THOPOWEL, LLO		N 1 /	Sammons Renewable Energy	. Owner sirrp	1100.0	OLI LOUI		
00000	Sammons Enterprises, Inc. ESOT.	00000	81-4858370				SRE Blocker #4, Inc	DE	NIA	Holdings, Inc.	Ownership.	100 0	SEI ESOT.	l N	
00000	Commons Enterprises, The Econ	00000	01-4000070				I DIOCKET #4, THE	DL		Sammons Renewable Energy	. O #1101 3111 P	1100.0	061 6001		
00000	Sammons Enterprises, Inc. ESOT.	00000	81-4877990				SRE Blocker #5. Inc.	DE	NIA	Holdings, Inc.	Ownership	100 0	SEI ESOT	N	
00000	Commons Enterprises, The Econ	00000	01 40//000				ONE Brooker #0, The			Sammons Renewable Energy	0 #1101 3111 p	1	021 2001	'	
00000	Sammons Enterprises, Inc. ESOT.	00000	81-4878045				SRE Blocker #6. Inc	DE	NIA	Holdings, Inc	Ownership	100 0	SEI ESOT	l N	
00000	Commons Enterprises, The Esser	00000	01 107 00 10				ONE Brooker we, The			Sammons Renewable Energy	0 "1101 0111 p		021 2001	1	
00000	Sammons Enterprises, Inc. ESOT.	00000	82-3869035				SRE Blocker #7. Inc.	DE	NIA	Holdings, Inc.	Ownership	100 0	SET ESOT.	l N	
00000	Commone 2.1(0.p. 1000, 11101 2001.		02 0000000				0.12 2.00.00. 11. 7			Sammons Renewable Energy			02.1 2001	1	
00000	Sammons Enterprises, Inc. ESOT.	00000	82-3877769				SRE Blocker #8. Inc.	DE	NIA	Holdings. Inc.	Ownership.	100.0	SET ESOT.	N	
00000	Sammons Enterprises, Inc. ESOT.	00000	81-1190748				PR Holdings Inc.	DE	NIA	Sammons Infrastructure, Inc	Ownership		SET ESOT.	N	
00000	Sammons Enterprises, Inc. ESOT.	00000	46-3173187				Pathfinder Ranches, LLC.	WY	NIA	PR Holdings Inc.	Ownership_	100.0	SET ESOT	N	
	' '						Sweetwater River Conservancy,			Ŭ	'				
00000	Sammons Enterprises, Inc. ESOT.	00000	46-3173187				LLC	WY	NIA	Pathfinder Ranches, LLC	Ownership	100.0	SET ESOT		
	' '						Sweetwater River Conservancy				· '	İ		i i	
							Greater Sage-Grouse Habitat			Sweetwater River Conservancy,					
00000	Sammons Enterprises, Inc. ESOT.	00000	47 - 1868169				Bank, LLC	WY	NIA	LLC	Ownership	100.0	SET ESOT	N	
							Sweetwater River Conservancy			Sweetwater River Conservancy,					
00000	Sammons Enterprises, Inc. ESOT.	00000	47 - 1894969				Bald and Golden Eagle Bank, LLC	WY	NIA	LLC	Ownership	100.0	SET ESOT	N	
							Sweetwater River Conservancy			Sweetwater River Conservancy,					
00000	Sammons Enterprises, Inc. ESOT.	00000	47 - 1832295				Stream and Riparian Bank, LLC	WY	NIA	LLC	Ownership	100.0	SEI ESOT	. N	
										Pathfinder Land and Ranch		400 0	051 5007	ll	
00000	Sammons Enterprises, Inc. ESOT.	00000					Pathfinder Bison Bend, LLC	WY	NIA	Management, LLC	Ownership	100.0	SEI ESOT	. N	
00000	0	00000					Pathfinder Buzzard Bird Ranch,	WY	NII A	Pathfinder Land and Ranch	O	400.0	051 5007		
00000	Sammons Enterprises, Inc. ESOT.	00000					LLCPathfinder Cardwell Access	WY	NIA	Management, LLCPathfinder Land and Ranch	Ownership	100.0	SEI ESOT		
00000	Sammons Enterprises, Inc. ESOT	00000					Ranch. LLC	WY	NIA	Management, LLC	Ownership.	100.0	SET ESOT	l N	
00000	Janinons Enterprises, Inc. Eson	00000					Nation, LLG		NIA	Pathfinder Land and Ranch	. Ownership	100.0	OE1 E301		
00000	Sammons Enterprises, Inc. ESOT.	00000					 Pathfinder Cardwell Ranch. LLC	WY	NIA	Management, LLC	Ownership	100.0	SEI ESOT	N	
00000	Janimons Enterprises, Inc. Eson.	00000					l attititider cardwerr Kancii, ELC			Pathfinder Land and Ranch	. Owner sirrp	1100.0	OLI LOUI		
00000	Sammons Enterprises, Inc. ESOT.	00000					Pathfinder Dumbell Ranch, LLC	WY	NIA	Management, LLC	Ownership	100.0	SET ESOT	N	
00000	Commons Enterprises, The Econ.	00000					Pathfinder Miracle Mile Ranch,			Pathfinder Land and Ranch	0 #1101 3111 p	1	021 2001	1	
00000	Sammons Enterprises, Inc. ESOT	00000					LLC	WY	NIA	Management, LLC.	Ownership.	100 0	SET ESOT	l N	
00000							Pathfinder Pathfinder Ranch.			Pathfinder Land and Ranch	0 O		021 2001	1	
00000	Sammons Enterprises, Inc. ESOT.	00000]			LLC	WY	NIA	Management, LLC	Ownership	100.0	SEI ESOT	N	
	2001]	Pathfinder Land and Ranch					
00000	Sammons Enterprises, Inc. ESOT.	00000					Pathfinder Perkins Ranch, LLC	WY	NIA	Management, LLC	Ownership	100.0	SEI ESOT	N	
	,,									Pathfinder Land and Ranch	i '	İ			
00000	Sammons Enterprises, Inc. ESOT.	00000					Pathfinder Sand Creek, LLC	WY	NIA	Management, LLC	Ownership	100.0	SET ESOT	N	
	' · · ·						Pathfinder Stewart Creek Ranch,			Pathfinder Land and Ranch	·				
00000	Sammons Enterprises, Inc. ESOT.	00000					LLC	WY	NIA	Management, LLC	Ownership	100.0	SEI ESOT	N	

										1	1				
1 1	2	3	4	5	6	7	8	9	10	11	12	13	14	15	16
						Name of					Type of Control				
						Securities					(Ownership,				
						Exchange if			Relationship	1	Board,	If Control is		Is an SCA	
0		NAIC	ın	Fadanal		Publicly	Names of	D : -:::	to	Discotto Controllo di boo	Management,	Ownership		Filing	
Group Code	Group Name	Company Code	ID Number	Federal RSSD	CIK	Traded (U.S. or International)	Parent, Subsidiaries Or Affiliates	Domiciliary Location	Reporting Entity	Directly Controlled by (Name of Entity/Person)	Attorney-in-Fact, Influence, Other)	Provide	Ultimate Controlling Entity(ies)/Person(s)		*
Code	Group Name	Code	Nullibel	KOOD	CIK	international)	Of Allillates	Location	Entity	Pathfinder Land and Ranch	iniliderice, Other)	reiceillage	Enuty(les)/Ferson(s)	(1/N)	
00000	Sammons Enterprises, Inc. ESOT.	00000					Pathfinder Sun Ranch, LLC	WY	NIA	Management, LLC	Ownership	100.0	SEI ESOT	l N	
00000	odililions Enterprises, me. 2001.	00000					Trathirmoor our Kanon, ELo			Pathfinder Land and Ranch	. Owner 3111p	100.0	OL1 L001		
00000	Sammons Enterprises, Inc. ESOT.	00000					Pathfinder Two Iron Ranch, LLC	WY	NIA	Management, LLC	Ownership.	100 0	SEI ESOT	l N	
00000	cammono Enterprisee, me. 2001.	00000					Pathfinder Land and Ranch			l l l l l l l l l l l l l l l l l l l	. o milor or rip		021 2001	1	
00000	Sammons Enterprises, Inc. ESOT.	00000	90-0879029				Management, LLC	WY	NIA	Pathfinder Ranches, LLC	Ownership	100 0	SEI ESOT	l N	
00000		00000	00 00.0020				Beulah Belle Grazing			l atti masi nanonos, 220				1	
00000	Sammons Enterprises, Inc. ESOT.	00000					Association, LLC.	WY	NIA	Pathfinder Dumbell Ranch, LLC	Ownership.	100.0	SET ESOT.	N	
	'						Two Crosses Grazing			Pathfinder Buzzard Bird	'			i i	
00000	Sammons Enterprises, Inc. ESOT.	00000					Association, LLC	WY	NIA	Ranch, LLC	Ownership	25.0	SET ESOT	N	
	·						Two Crosses Grazing			Pathfinder Pathfinder Ranch,					
00000	Sammons Enterprises, Inc. ESOT.	00000					Association, LLC	WY	N I A	LLC	.Ownership	25.0	SEI ESOT		
	•						Two Crosses Grazing			Pathfinder Miracle Mile					
00000	Sammons Enterprises, Inc. ESOT.	00000					Association, LLC	WY	NIA	Ranch, LLC	Ownership	25.0	SEI ESOT	N	
							Two Crosses Grazing							ll	
00000	Sammons Enterprises, Inc. ESOT.	00000					Association, LLC	WY	NIA	Pathfinder Sand Creek, LLC	Ownership	25.0	SEI ESOT		
00000	0 5 1 5 1 5007	00000					Wooden Rifle Grazing	W/V		Pathfinder Cardwell Ranch,		00.0	051 5007	ll	
00000	Sammons Enterprises, Inc. ESOT.	00000					Association, LLC	WY	NIA	LLC	Ownership	20.0	SEI ESOT		
00000	Commons Fotograpions Inc. FCOT	00000					Wooden Rifle Grazing	WY	NILA	Dathfindan Diana Dand 110	O	20.0	SET ESOT	l ,	
00000	Sammons Enterprises, Inc. ESOT.	00000					Association, LLCWooden Rifle Grazing		NIA	Pathfinder Bison Bend, LLC	. ownership	ZU.U	SET ESUI		
00000	Sammons Enterprises, Inc. ESOT.	00000					Association, LLC	WY	NIA	Pathfinder Perkins Ranch, LLC	Ownerchin	20.0	SEI ESOT	N	
00000	Saminons Litterprises, Inc. Loui.	00000					Wooden Rifle Grazing		N I A	Pathfinder Cardwell Access.	. Ownersinp	ZU.U	JOLI LOUI	1IV	
00000	Sammons Enterprises, Inc. ESOT.	00000					Association, LLC	WY	NIA	LLC.	Ownership.	20.0	SET ESOT	N	
00000	cammons Enterprises, me. Leen.	00000					Wooden Rifle Grazing			Pathfinder Two Iron Ranch,	. o #1101 3111 p	20.0	001 0001	1'\	
00000	Sammons Enterprises, Inc. ESOT.	00000					Association. LLC	WY	NIA	LLC	Ownership	20.0	SEI ESOT	l N	
							Stewart Creek Grazing								
00000	Sammons Enterprises, Inc. ESOT.	00000					Association, LLC	WY	NIA	Pathfinder Sun Ranch, LLC	Ownership	50.0	SET ESOT	lN.	
İ	' '						Stewart Creek Grazing			Pathfinder Stewart Creek	İ '			i i	
00000	Sammons Enterprises, Inc. ESOT.	00000					Association, LLC	YW	NIA	Ranch, LLC	Ownership	50.0	SEI ESOT	N	
	•									Consolidated Investment					
00000	Sammons Enterprises, Inc. ESOT.	00000	45-2838232				Sammons Equity Alliance, Inc	DE	NIA	Services, Inc.	Ownership	100.0	SEI ESOT	N	
00000	Sammons Enterprises, Inc. ESOT	00000	75-2178848				Compatriot Capital, Inc	DE	NIA	Sammons Equity Alliance, Inc.		100.0	SEI ESOT	N.	
00000	Sammons Enterprises, Inc. ESOT.	00000	46-2093595				CCE Funding LLC.	DE	NIA	Compatriot Capital, Inc	Ownership	100.0	SEI ESOT		
00000	Sammons Enterprises, Inc. ESOT. Sammons Enterprises, Inc. ESOT.	00000					K2 Development, LLC	DE	NIA	Compatriot Capital, Inc	Ownership	100.0	SEI ESOT		
00000	Sammons Enterprises, Inc. ESUL	00000	80-0299888				ASG Mortgage Investors, LLC	DE	NIA	Compatriot Capital, Inc	Ownership	35.3	SEI ESOT	N	
00000	Sammons Enterprises, Inc. ESOT.	00000	80-0299902				DBI/ASG Advisors, LP	DE	NIA	ASG Mortgage Investors, LLC	Ownership	14.0	SEI ESOT		
00000	Commons Enterprises Inc. FCOT	00000	80-0299393				DBI/ASG Mortgage Acquisition Fund I, LP	DE	NIIA	Compatriot Capital Inc	Ownership	55 4	SEI ESOT	N.	
00000	Sammons Enterprises, Inc. ESOT. Sammons Enterprises, Inc. ESOT.	00000	47 - 2566 125	[CCI Historic, Inc.	DE DE	NIA	Compatriot Capital, Inc	Ownership	100.0	SET ESUT		
	Sammons Enterprises, Inc. ESOT.		81-2775585				Village Green Consolidated LLC	DE		CCI Historic, Inc	Ownership	100.0	SET ESOT		
00000	oaiiiiiolis Litterprises, IIIc. ESUL	00000	01-2113303	[Trinage Green Consultated LLC		IN I W	Village Green Consolidated	. Owner sin b	100.0	OLI LOUI		
00000	Sammons Enterprises, Inc. ESOT.	00000	83-4414103				Albion Residential LLC	DE	N I A	LLC	Ownership	100.0	SET ESOT	N	
	Sammons Enterprises, Inc. ESOT.	00000	83-4444468				Albion Construction LLC.	DE	NIA	Albion Residential LLC	Ownership.	100.0	SET ESOT	N	
	Sammons Enterprises, Inc. ESOT.		81-2775585				Albion Columbus 1. LLC	DE	NIA	Albion Residential LLC	Ownership.		SET ESOT	N	
	'						Albion Columbus Investors 1.]	
00000	Sammons Enterprises, Inc. ESOT.	00000	36-4854802				LLC	DE	NIA	Albion Columbus 1, LLC	Ownership	20.0	SEI ESOT	N	
				-			•			•		•	•	-	

53.7

1	2	3	4	5	6	7	8	9	10	11	12	13	14	15	16
						Name of					Type of Control				
						Securities			D-1-4:		(Ownership,	15 0 4 1 :-		I COA	
		NAIC				Exchange if Publicly	Names of		Relationship to		Board, Management,	If Control is Ownership		Is an SCA Filing	
Group		Company	ID	Federal		Traded (U.S. or		Domiciliary	Reporting	Directly Controlled by	Attorney-in-Fact,	Provide	Ultimate Controlling		
Code	Group Name	Code	Number	RSSD	CIK	International)	Or Affiliates	Location	Entity	(Name of Entity/Person)	Influence. Other)		Entity(ies)/Person(s)	(Y/N)	*
0000	0.000	0000	. (450.	.1.002	0		0.7.mates	2000		Albion Columbus Investors 1.	minuonios, ounor)	Ŭ	1	(1,11)	
00000	Sammons Enterprises, Inc. ESOT.	00000	35-2580846				Albion WM 1, LLC	DE	NIA	LLC	Ownership	100.0	SET ESOT	N	
	' '						Albion at Evanston Investors I,				,				
00000	Sammons Enterprises, Inc. ESOT.	00000					LLC	DE	NIA	Albion Residential LLC	Ownership	100.0	SET ESOT	N	
										Albion at Evanston Investors					
00000	Sammons Enterprises, Inc. ESOT.		83-4523474				Albion at Evanston, LLC	DE	NIA	I, LLC	Ownership	100.0	SEI ESOT	N	
00000	Sammons Enterprises, Inc. ESOT.	00000					Albion at Oak Park Member, LLC	DE	NIA	Albion Residential LLC	Ownership	100.0	SEI ESOT	. N	
00000	Commons Fatorasions Inc. FCOT	00000	82-5240902				Albion at Oak Park Investors I,	DE	NII A	Albion at Oak Park Member,	O	25.0	SEI ESOT	N.	
00000	Sammons Enterprises, Inc. ESOT.	00000	82-5240902				LLC	νΕ	NIA	LLCAlbion at Oak Park Investors	Ownership	35.0	SET ESUT		
00000	Sammons Enterprises, Inc. ESOT.	00000					Albion at Oak Park. LLC	DE	N I A	1. LLC	Ownership	100.0	SET ESOT	N	
00000	Sammons Enterprises, Inc. ESOT.	00000		1			Albion DeVille Member LLC	DE	NIA	Albion Residential LLC	Ownership	100.0	SET ESOT		
00000	Sammons Enterprises Inc. ESOT	00000	82-4664891				Albion at Beachwood LLC	DE	NIA	Albion Deville Member LLC	Ownership	50.0	SET ESOT	N N	
00000	Sammons Enterprises, Inc. ESOT. Sammons Enterprises, Inc. ESOT.	00000	82-4683762				Beachwood Apartments LLC	DE	NIA	Albion at Beachwood LLC	Ownership.	100.0	SET ESOT	N	
00000	Sammons Enterprises, Inc. ESOT.	00000					Albion at Parklane GP, LLC	DE	N I A	Albion Residential LLC	Ownership.	100.0	SET ESOT.	N	
	,						Albion at Parklane Limited				İ '			1	
00000	Sammons Enterprises, Inc. ESOT.	00000	83-4423717				Partner, LLC	DE	NIA	Albion Residential LLC	Ownership	100.0	SET ESOT	N	
	·									Albion at Parklane Limited					
00000	Sammons Enterprises, Inc. ESOT.	00000	25 - 1425737				Pent House Associates	DE	NIA	Partner, LLC	Ownership	100.0	SEI ESOT	N	
00000	Sammons Enterprises, Inc. ESOT.	00000					Albion at Highland Park, LLC	DE	N!A	Albion Residential LLC	Ownership	100.0	SEI ESOT	N	
00000	Sammons Enterprises, Inc. ESOT.	00000	84-2514861				AJ Highland Park Investors, LLC.	DE	NIA	Albion at Highland Park, LLC	Ownership	100.0	SEI ESOT	. N	
00000	Commono Enterprises Inc. FCOT	00000					Albion Jacobs Highland Park, LLC	DE	NII A	AJ Highland Park Investors, LLC	Ownership	100.0	SEI ESOT	N.	
00000	Sammons Enterprises, Inc. ESOT. Sammons Enterprises, Inc. ESOT.	00000					Albion at New Forum Member, LLC	DE	NIA NIA	Albion Residential LLC	Ownership Ownership	100.0	SET ESOT		
00000	Janinons Enterprises, Inc. ESOI.	00000		1			New Forum Apartments JV	 		Albion at New Forum Member,	Owner Sirrp	100.0	OLI LOUI	·	
00000	Sammons Enterprises, Inc. ESOT.	00000	84-2514861				Investors, LLC	DE	NIA	LLC	Ownership.	10.0	SEI ESOT	N	
00000			0. 20. 100							New Forum Apartments JV			02.1 2001	1	
00000	Sammons Enterprises, Inc. ESOT.	00000					New Forum Owner LLC	DE	N I A	Investors, LLC	Ownership	100.0	SET ESOT	N	
00000	Sammons Enterprises, Inc. ESOT.	00000					Albion in the Gulch Member, LLC	DE	NIA	Albion Residential LLC	Ownership	100.0	SET ESOT	N	
	·						Albion in the Gulch Investors,			Albion in the Gulch Member,					
00000	Sammons Enterprises, Inc. ESOT.	00000	85-2667963				LLC	DE	NIA	LLC	Ownership	100.0	SEI ESOT	. N	
00000	0	00000					Albiro in the Outstall IIO	DE	NII A	Albion in the Gulch	O	400.0	051 5007		
00000	Sammons Enterprises, Inc. ESOT.	00000					Albion in the Gulch, LLC Albion at Renaissance Place.	DE	NIA	Investors, LLC	Ownership	100.0	SEI ESOT		
00000	Sammons Enterprises, Inc. ESOT.	00000					LLC	DF	NIA	Albion Residential LLC	Ownership	100.0	SET ESOT	N	
00000	Saminons Enterprises, inc. ESOI.	00000					AJ Renaissance Place Investors,	ν⊏	N I A	Albion at Renaissance Place.	Owner Sirrp	100.0	SET ESUT		
00000	Sammons Enterprises, Inc. ESOT.	00000	85-4134562				ILLC	DF	NIA	III C	Ownership	100 0	SEI ESOT	N	
00000	Cammono Enterprises, me. 2001.	00000	00 +10+002				Albion Jacobs Renaissance			AJ Renaissance Place	0 #1101 3111 p		021 2001		
00000	Sammons Enterprises, Inc. ESOT	00000					Place. LLC	DE	NIA	Investors, LLC.	Ownership.	100.0	SET ESOT	N N	
							,			Village Green Consolidated					
00000	Sammons Enterprises, Inc. ESOT.	00000	32-0497080				VGH/Dallas LLC	DE		LLC	Ownership	70.0	SET ESOT	N	
00000	Sammons Enterprises, Inc. ESOT.	00000	45-3536429				Village Green Holding LLC	DE	NIA	VGH/Dallas LLC	Ownership	100.0	SEI ESOT	N	
							Village Green Management			<u> </u>					
00000	Sammons Enterprises, Inc. ESOT.	00000	45-3536429				Company LLC.	DE	NIA	Village Green Holding LLC	Ownership	100.0	SEI ESOT	N	
00000	0	00000	45 0500400				Village Green Communications	DE	L	William Ones Helding IIO	0	400.0	051 5007		
00000	Sammons Enterprises, Inc. ESOT.	00000	45-3536429 45-3536429	-			LLC	DE DE		Village Green Holding LLC	Ownership		SEI ESOTSEI ESOT	- N	
00000	Sammons Enterprises, Inc. ESOT. Sammons Enterprises, Inc. ESOT.	00000	45-3536429 36-4839030	-			V-Suites LLCSouthside Works Holding LLC)DE	NIANIA	Village Green Holding LLC CCI Historic, Inc	Ownership Ownership		SET ESOT	- NI	
UUUUU	DaiiiiiOHS EHLEFPFTSES, HIC. ESUL	00000	JU -40J9UJU	.			Southstue Works notuing LLC	ν⊏	NIA	וויסנטוונ, ווונ	Owner2111h	J	OLI EOVI		

1	2	3	4	5	6	7	8	9	10	11	12	13	14	15	16
						Name of					Type of Control				
						Securities					(Ownership,				
						Exchange if			Relationship		Board,	If Control is		Is an SCA	
		NAIC	ID.			Publicly	Names of		to	D: # 0 . # 11	Management,	Ownership		Filing	
Group Code	Group Name	Company Code	ID Number	Federal RSSD	CIK	Traded (U.S. or International)	Parent, Subsidiaries Or Affiliates	Domiciliary Location	Reporting Entity	Directly Controlled by (Name of Entity/Person)	Attorney-in-Fact, Influence, Other)	Provide	Ultimate Controlling Entity(ies)/Person(s)	Required? (Y/N)	*
Code	Group Name	Code	Number	RSSD	CIK	international)	Southside Works City Apartments	Location	Enuty	(Name of Entity/Person)	iniliuerice, Other)	Percentage	Enuty(les)/Person(s)	(Y/N)	
00000	Sammons Enterprises, Inc. ESOT	00000	30-0832966				LLC	DE	NIA	Southside Works Holding LLC	Ownership.	10.0	SEI ESOT	N	
00000			37 - 1829701				Morrow Park Holding LLC	DE	NIA	CCI Historic, Inc.	Ownership	50.0	SET ESOT	N	
00000	Sammons Enterprises, Inc. ESOT.	00000	46-5393796				VG ECU Holdings LLC.	DE	NIA	CCI Historic, Inc.	Ownership	100.0	SET ESOT	N	
00000	Sammons Enterprises Inc ESOT	00000	10 0000700				LAV MP Holding, LLC	DE	NIA	CCI Historic, Inc.	Ownership	100.0	SET ESOT	N	
00000	Sammons Enterprises Inc ESOT	00000	32-0419928				Morrow Park City Apartments LLC	DE	NIA	LAV MP Holding, LLC	Ownership.	34 3	SET ESOT	N	
00000	Sammons Enterprises, Inc. ESOT. Sammons Enterprises, Inc. ESOT. Sammons Enterprises, Inc. ESOT.	00000	81-2765840				CCI/HTC, Inc.	DE	NIA	CCI Historic. Inc.	Ownership.	100.0	SEI ESOT	N N	
00000	Sammons Enterprises, Inc. ESOT. Sammons Enterprises, Inc. ESOT.	00000	38-4005137				VGH Credit LLC	DE	NIA	CCI/HTC, Inc.	Ownership	100.0	SEI ESOT	N	
00000	Sammons Enterprises, Inc. ESOT.	00000	36-4740768				SLBCA Developer LLC.	DE	NIA	VGH Credit LLC	Ownership	50.0	SEI ESOT	N	
00000	Sammons Enterprises Inc FSOT	00000	36-4740768				SLBCA Developer LLC	DE	NIA	SLBCA Holding LLC	Ownership	50.0	SEI ESOT	N	
00000	Sammons Enterprises, Inc. ESOT. Sammons Enterprises, Inc. ESOT.	00000	38 - 3885114				SLBCA Holding LLC	DE	NIA	CCI/HTC, Inc	Ownership	90.0	SEI ESOT	N	
00000	Sammons Enterprises, Inc. ESOT.	00000	38 - 3885114				SLBCA Holding LLC	DE	NIA	VGH Credit LLC	Ownership	10.0	SET ESOT	N	
00000	Sammons Enterprises, Inc. ESOT.	00000	36-4742309				SLBCA Tenant LLC	DE	NIA	SLBCA Holding LLC	Management		SEI ESOT	N	
00000	Sammons Enterprises, Inc. ESOT.	00000	36-4742309				SLBCA Tenant LLC	DE	NIA	Compatriot Capital, Inc	Ownership	100.0	SEI ESOT		
			45 0070407				Soo Line Building City	25		0.50		25.0	051 5007		
00000	Sammons Enterprises, Inc. ESOT.	00000	45-3072487				Apartments LLC	DE	NIA	SLBCA Holding LLC	Ownership	85.0	SEI ESOT	N	
00000	Commons Enteresises Inc. ECOT	00000	45 2072407				Soo Line Building City	DE	NII A	CLDCA Tanant IIIC	O	45.0	SEI ESOT	N.	
00000	Sammons Enterprises, Inc. ESOT		45-3072487				Apartments LLC	DE	NIA	SLBCA Tenant LLC	Ownership	15.0	SET ESOT		
00000	Sammons Enterprises, Inc. ESOT. Sammons Enterprises, Inc. ESOT.	00000	20 - 1962246 20 - 1962023				E2M Holdings, LLCE2M Partners, LLC	DE	NIA NIA	Compatriot Capital, Inc E2M Holdings, LLC	Ownership	100.0	SET ESUT		
00000	Sammons Enterprises, Inc. ESOT.	00000	26-2746592				E2M Holdings II, LP	DE	NIA	Compatriot Capital, Inc	Ownership Ownership	62.5	SET ESOT		
00000	Sammone Enterprises, Inc. ESOT.	00000	26-2746655				E2M Investment II, LP	DE	NIA	Compatriot Capital, Inc	Ownership	82.5	SET ESOT	NI	
00000	Sammons Enterprises, Inc. ESOT. Sammons Enterprises, Inc. ESOT. Sammons Enterprises, Inc. ESOT.	00000	26-2746954				E2M General Partner II, LLC	DE	NIA	Compatriot Capital, Inc	Ownership	17 A	SET ESOT	N.	
00000	Sammons Enterprises Inc. ESOT	00000	26 - 2746954				E2M General Partner II. LLC	DE	NIA	E2M Holdings II, LP.	Ownership	75.4	SET ESOT	N	
00000	Sammons Enterprises, Inc. ESOT	00000	26-2746954				E2M General Partner II, LLC	DE		E2M Investment II, LP	Ownership.	0.7	SET ESOT	N	
00000	Sammons Enterprises, Inc. ESOT. Sammons Enterprises, Inc. ESOT.	00000	26-2747456				E2M Fund II Holdco, LP	DE.	NIA	Compatriot Capital, Inc.	Ownership	38.5	SEL ESOT	N	
00000	Sammons Enterprises, Inc. ESOT. Sammons Enterprises, Inc. ESOT. Sammons Enterprises, Inc. ESOT.	00000	26-2747456				E2M Fund II Holdco, LP	DE	NIA	E2M General Partner II, LLC	Ownership	20.0	SEL ESOT	N	
00000	Sammons Enterprises, Inc. ESOT.	00000	26-2747456				E2M Fund II Holdco, LP	DE	NIA	E2M Investment II, LP	Ownership	2.3	SEL ESOT	N	
00000	Sammons Enterprises, Inc. ESOT.	00000	26-2782503				E2M/SRC Investment Company, LLC	DE	NIA	Compatriot Capital, Inc	Ownership	37.0	SET ESOT	N	
00000	Sammons Enterprises, Inc. ESOT. Sammons Enterprises, Inc. ESOT.	00000	26-2782503				E2M/SRC Investment Company, LLC	DE	NIA	E2M Fund II Holdco, LP	Ownership	60.0	SEI ESOT	N	
00000	Sammons Enterprises, Inc. ESOT.	00000	26-2782503				E2M/SRC Investment Company, LLC	DE	NIA	E2M Holdings II, LP	Ownership	3.0	SEI ESOT	N	
			00 0044400				WD0 11 1 11	25		E2M/SRC Investment Company,		50.0	051 5007	ll	
00000	Sammons Enterprises, Inc. ESOT.		26-2811198				KDC Holdings, LLC	DE	NIA	LLC	Ownership	50.0	SEI ESOT	N	
00000	Sammons Enterprises, Inc. ESOT	00000	38-4004306				E2M Villas at RPW, LLC	TX	NIA	Compatriot Capital, Inc.	Ownership	/9.3	SET ESOT	N	
00000	Sammons Enterprises, Inc. ESOT.	00000	81-2858194				AHC Villas Richmond, LLC	TX	NIA	E2M Villas at RPW, LLC	Ownership		SEI ESOT	N	
00000	Sammons Enterprises, Inc. ESOT. Sammons Enterprises, Inc. ESOT.	00000	35-2497885 35-2497885				VG Morrow Park Capital LLC	DE	NIA	Compatriot Capital, Inc	Ownership		SEI ESOTSEI ESOT	N	
00000	Sammone Enterprises, IIIC. ESUL	00000 00000	32-0419928				VG Morrow Park Capital LLC Morrow Park City Apartments LLC.	DE	NIA	Morrow Park Holding LLCVG Morrow Park Capital LLC	Ownership Ownership	10.Z	SET ESOT	JN	
00000	Sammons Enterprises, Inc. ESOT. Sammons Enterprises, Inc. ESOT.	00000 00000	38-3880287				JLB Partners LLC	DE DE	NIA	Compatriot Capital, Inc.	Ownership	/\	SET ESOT	JN	
00000	Sammons Enterprises, Inc. ESOT.	00000	26-1997454				JLB BUILDERS LLC	TX	NIA	JLB Partners LLC.	Ownership	100 0	SET ESOT	NI	
00000	Sammons Enterprises, Inc. ESOT.		26-0153203				JLB REALTY LLC	TX	NIA	JLB Partners LLC	Ownership	100.0	SET ESOT	N N	
00000	Sammons Enterprises Inc FSOT	00000	36-4702578				JLB RESIDENTIAL LLC	TX	NIA	JLB Partners LLC	Ownership	100.0	SET ESOT	N	
00000	Sammons Enterprises, Inc. ESOT. Sammons Enterprises, Inc. ESOT.	00000	36-4817766				JLB Stafford Land LP	TX	NIA	JLB Partners LLC	Ownership	100.0	ISEL ESOT	N	
00000	ISammons Enterprises, Inc. ESOT	00000	35-2441843				JLB 2728 Cedar Springs, LP	TX	NIA	JLB Partners LLC.	Ownership.	30.0	SET ESOT.	N	
00000	Sammons Enterprises, Inc. ESOT.	00000	35-2441843				JLB 2728 Cedar Springs, LP	TX	NIA	Compatriot Capital, Inc.	Ownership	70.0	SET ESOT.	N	
00000	Sammons Enterprises, Inc. ESOT. Sammons Enterprises, Inc. ESOT.	00000	90-0982090				JLB McLean LLC	DE	NIA	Compatriot Capital, Inc	Ownership	39.0	SET ESOT	N	
00000	Sammons Enterprises, Inc. ESOT	00000	90-0982090				JLB McLean LLC	DE	NIA	JLB McLean Partners LP	Ownership	21.9	SEI ESOT	N	
00000	Sammons Enterprises, Inc. ESOT.	00000	90-0982090				JLB McLean Partners LP	DE	NIA	JLB Partners LLC	Ownership	65.7	SEI ESOT	N	
00000	Sammons Enterprises, Inc. ESOT.	00000	32-0507004				JLB Chapman LP	ТХ	NIA	Compatriot Capital, Inc	Ownership	100.0	SET ESOT	N	

53.9

1	2	3	4	5	6	7	8	9	10	11	12	13	14	15	16
						Name of					Type of Control				
						Securities					(Ownership,				
						Exchange if			Relationship		Board,	If Control is		Is an SCA	
		NAIC				Publicly	Names of		to		Management,	Ownership		Filing	
Group		Company	, ID	Federal	0114	Traded (U.S. or		Domiciliary		Directly Controlled by	Attorney-in-Fact,	Provide	Ultimate Controlling	Required?	_
Code	Group Name	Code	Number	RSSD	CIK	International)	Or Affiliates	Location	Entity	(Name of Entity/Person)	Influence, Other)	Percentage	Entity(ies)/Person(s)	(Y/N)	
00000	Sammons Enterprises, Inc. ESOT.	00000	32-0507004				JLB Chapman LP	TX	NIA	JLB Chapman GP LLC	Ownership	100.0	SEI ESOT	N	
00000	Sammons Enterprises, Inc. ESOT. Sammons Enterprises, Inc. ESOT.	00000	37 - 1763066	ł			JLB Chapman GP LLC	TX	NIA	Compatriot Capital, Inc.	Ownership	1	SEL ESOT	N	
00000	Sammons Enterprises, Inc. ESUI	00000	37 - 1763066				JLB Center Street, LP JLB Center Street, LP	TX TX.	NIA	Compatriot Capital, Inc JLB Partners LLC	Ownership	70.0	SET ESOT	N	
00000	Commons Enterprises, Inc. ESUI	00000	37 - 1763047				JLB Center Street, LP	TX		Compatriot Capital, Inc	Ownership Ownership.	30.0	SEL ESOT	JN .	
00000	Sammons Enterprises, Inc. ESOT. Sammons Enterprises, Inc. ESOT. Sammons Enterprises, Inc. ESOT. Sammons Enterprises, Inc. ESOT.	00000	37 - 1763047				JLB Winhall, LP	TX	NIA	JLB Partners LLC	Ownership	20.0	SET ESOT		
00000	Sammons Enterprises, Inc. ESUI.	00000	32-0410379				JLB Portales Partners Mgr L.P	TX	NIA	Compatriot Capital, Inc	Ownership	22.0	SET ESOT		
00000	Sammons Enterprises, Inc. ESOT.	00000	32-0410379				JLB Portales Partners Mgr L.P	TX	NIA	JLB Partners LLC	Ownership	76 1	SET ESOT		
00000	Joannillons Litterprises, Inc. Loui	00000	32 -04 103/ 9				JED FOITAIES FAITHEIS MY L.F	/ A	N I A	JLB Portales Partners Mgr	Owner Sirrp		OL1 L301	JN -	
00000	Sammons Enterprises, Inc. ESOT.	00000	37 - 1641185				JLB Portales Partners LLC	DE	NIA	IL.P.	Ownership.	50.0	SEI ESOT.	N	
00000	Sammons Enterprises, Inc. ESOT.	00000	35-2621511				JLB Stafford Phase I L.P	TX		Compatriot Capital, Inc	Ownership	70.0	SET ESOT	N	
00000	Sammons Enterprises, Inc. ESOT.	00000	35-2621511				JLB Stafford Phase L.P	TX	NIA	JLB Partners LLC	Ownership	30.0	SET ESOT	N .	
00000	Sammons Enterprises, Inc. ESOT	00000	35-2621511				JLB Stafford Phase L.P	TX	NIA	JLB Stafford Phase GP LLC	Management	1	SET ESOT	N N	
00000	Sammons Enterprises, Inc. ESOT. Sammons Enterprises, Inc. ESOT.	00000	00 2021011				JLB Stafford Phase GP LLC	TX	NIA	JLB Partners LLC	Ownership	100 0	SET ESOT	N	
00000	Sammons Enterprises, Inc. ESOT. Sammons Enterprises, Inc. ESOT. Sammons Enterprises, Inc. ESOT.	00000	84-2762823				JLB Stafford Phase Two L.P.	TX	NIA	Compatriot Capital, Inc.	Ownership.	85.0	SEL ESOT	N	
00000	Sammons Enterprises, Inc. ESOT	00000	84-2762823				JLB Stafford Phase Two L.P.	TX	NIA	JLB Partners LLC.	Ownership.	15.0	SEI ESOTSEI ESOT	N	
00000	Sammons Enterprises, Inc. ESOT	00000	84-2762823				JLB Stafford Phase Two L.P	ΤX		JLB Stafford Phase Two GP LLC	Management		SEL ESOT	N	
00000	Sammons Enterprises, Inc. ESOT	00000					JLB Stafford Phase Two GP LLC	TX	NIA	JLB Partners LLC.	Ownership.	100.0	ISEL ESOT	N	
00000	Sammons Enterprises, Inc. ESOT. Sammons Enterprises, Inc. ESOT. Sammons Enterprises, Inc. ESOT.	00000	84-3458126				JLB West Paces Phase I L.P	ТХ	NIA	Compatriot Capital, Inc	Ownership	80.0	SET ESOT	N	
00000	Sammons Enterprises, Inc. ESOT.	00000	84-3458126				JLB West Paces Phase I L.P.	TX	NIA	JLB Partners LLC.	Ownership	19.0	ISEL ESOT	N	
00000	Sammons Enterprises, Inc. ESOT. Sammons Enterprises, Inc. ESOT. Sammons Enterprises, Inc. ESOT.	00000	84-3458126				JLB West Paces Phase I L.P	TX	NIA	JLB West Paces Phase I GP LLC.	Management	1.0	SET ESOT	N	
00000	Sammons Enterprises, Inc. ESOT.	00000					JLB West Paces Phase I GP LLC	TX	NIA	JLB Partners LLC	Ownership	100.0	SEL ESOT	N	
00000	Sammons Enterprises, Inc. ESOT	00000	11-3732440				Longhorn Trail Ranch II, Ltd	TX	NIA	Compatriot Capital, Inc	Ownership	40.0	SEI ESOT	N	
00000	Sammons Enterprises, Inc. ESOT	00000	75-2885037				Ski Partners, LLC	DE	NIA	Compatriot Capital, Inc	Ownership	32.7	ISEL ESOT	N .	
00000	Sammons Enterprises, Inc. ESOT. Sammons Enterprises, Inc. ESOT.	00000	83-0389296				SP Land Company, LLC	DE	NIA	Ski Partners, LLC	Ownership	80.0	SEI ESOT	N	
00000	Sammons Enterprises, Inc. ESOT	00000	20-8563569				Ski Partners II, LLC	DE	NIA	Compatriot Capital, Inc	Ownership	32.8	SEI ESOT.	N	
							Woodbine Legacy Investment								
00000	Sammons Enterprises, Inc. ESOT.	00000	37 - 1845293				Partners, LP	DE	NIA	Compatriot Capital, Inc	Ownership	45.7	SEI ESOT	N	
							Woodbine Legacy Pref Partners,								
00000	Sammons Enterprises, Inc. ESOT.	00000	86 - 1367956				LP	DE	NIA		Ownership	42.1	SEI ESOT	N .	
			00 1007010							Woodbine Legacy Investment			051 5007		
00000	Sammons Enterprises, Inc. ESOT.	00000	86 - 1367046				Woodbine Legacy Holdings, LLC	DE	NIA	Partners, LP	Ownership	42.1	SEI ESOT	N	
00000	Commono Entornaissa Las ECOT	00000	86-1367046				Woodhine Loggey Haldings 110	חר		Woodbine Legacy Pref	Ownershi-	40.4	SEI ESOT	,	
00000	Sammons Enterprises, Inc. ESOT.	00000	84-2200867				Woodbine Legacy Holdings, LLC	DE DE	NIA	Partners, LP	Ownership	42.1	SEL ESOT	N	
00000	Commons Enterprises, Inc. ESUI.	00000					Gerrity Holdings LLC)DE		Compatriot Capital, Inc	Ownership	100.0	SET ESOT		
00000	Sammons Enterprises, Inc. ESOT. Sammons Enterprises, Inc. ESOT. Sammons Enterprises, Inc. ESOT.	00000	20-8156591 82-5494752				Gerrity Group, LLC Gerrity Retail Fund 3, L.P)DE DE	NIA	Gerrity Holdings LLC Compatriot Capital, Inc	Ownership Ownership	1	SEL ESOT		
00000	Sammons Enterprises, Inc. Esoi.	00000	02-3494/32				Gerrity Retail Fund 5, L.P	ν⊏	N I A	Gerrity Retail Partners 3,	ownership	40.0	DE1 E001	N	
00000	Sammons Enterprises, Inc. ESOT.	00000	82-5494752				Gerrity Retail Fund 3, L.P	DE	NIA		Managamant		SET ESOT.	N	
00000	Sammons Enterprises, Inc. ESOT.	00000	20-8156591				Gerrity Retail Fund 3, E.P Gerrity Retail Partners 3, LLC	DE	NIA	LLCGerrity Group, LLC	Management Ownership	100.0	SET ESOT	JN .	
00000	Sammone Enterprises Inc. EOUT	00000	82-5494752	[Gerrity Retail Faithers 3, LLC	DE	NIA	GRF Special, LLC	Ownership	0.001	SEI ESOT	JN	
00000	Sammons Enterprises, Inc. ESOT. Sammons Enterprises, Inc. ESOT.	00000	82-5513736				GRF Special, LLC	DE	NIA	Gerrity Group, LLC	Management		SET ESOT		
100000	Commons Litterprises, Inc. Loui.	00000	UL-UU IUI UU				ON OPOOTAL, LLO	⊔∟		Gerrity Retail Investors 3.	manayomont		OL 1 LOV1	¹	
00000	Sammons Enterprises, Inc. ESOT.	00000	82-5513736				GRF Special. LLC	DE	NIA	LLC	Ownership	100.0	SEI ESOT	N	
00000	Sammons Enterprises, Inc. ESOT.	00000	83-0526222				Gerrity Retail Investors 3, LLC.	DE	NIA	Gerrity Group, LLC	Ownership	94 7	SEI ESOT	N N	
	- Commission Enterprised, 1110. E001.		00 0020222				Gerrity Retail Fund 3			Co				1'\	
00000	Sammons Enterprises, Inc. ESOT	00000	20-8156591				Management, LLC.	DE	N I A	Gerrity Group, LLC	Ownership.	100.0	SEI ESOT	N	
00000	Sammons Enterprises, Inc. ESOT.						CCI Tysons SL, LLC	DE	NIA	Compatriot Capital, Inc.	Ownership.	100.0	SEI ESOT	N	
	10 100 40 =4000						, ,								

1	2	3	4	5	6	7	8	9	10	11	12	13	14	15	16
						Name of					Type of Control				
						Securities					(Ownership,				
						Exchange if			Relationship		Board,	If Control is		Is an SCA	
		NAIC				Publicly	Names of		to		Management,	Ownership		Filing	
Group		Company		Federal		Traded (U.S. or	Parent, Subsidiaries			Directly Controlled by	Attorney-in-Fact,	Provide	Ultimate Controlling	Required?	
Code	Group Name	Code	Number	RSSD	CIK	International)	Or Affiliates	Locatio		(Name of Entity/Person)		Percentage	Entity(ies)/Person(s)	(Y/N)	*
00000	Sammons Enterprises, Inc. ESOT.		85-0782247				Silverstone Tysons, LP	DE	NIA	CCI Tysons SL, LLC	Ownership	85.0	SEI ESOT	. N	
00000	Sammons Enterprises, Inc. ESOT.		85-2413782				Silverstone Tysons Owner,		NIA	Silverstone Tysons, LP	Ownership	100.0	SEI ESOTSEI ESOT	N	
00000	Commons Fotonsians Inc. FCOT	00000	75-1152016				CCI Bethesda ŚL LLC	DE DE	NIA	Compatriot Capital, Inc	Ownership	100.0	SET ESUT		
00000	Sammons Enterprises, Inc. ESOT. Sammons Enterprises, Inc. ESOT.	00000	26-0460383				Sammons Capital, Inc Enterhealth, LLC	TX	NIA	Sammons Equity Alliance, Inc	Ownership	100.0	SET ESOT		
00000	Sammons Enterprises, Inc. ESOT.	00000	75-2879653				Sammons Power Development		NIA	Sammons Equity Alliance, Inc.	Ownership Ownership	100 0	SET ESOT		
00000	Sammons Enterprises, Inc. Eson.	00000	. 73-2079033				Saminoris Fower Development	ι, πιομΕ	NIA	Sammons Equity Affiance, Inc.,	Owner Sirrp	100.0	SET ESUT		
00000	Sammons Enterprises, Inc. ESOT.	00000	73-1186819				Otter, Inc.	OK	NIA	Inc.	Ownership.	100.0	SET ESOT.	N	
00000	Joannions Enterprises, Inc. Loui.	00000	173-1100019				10((6), 1116	UK	N I A	Sammons Power Development,	Owner Sirry	100.0	JULI LOUI		
00000	Sammons Enterprises, Inc. ESOT	00000	75-2880167				Gila Bend Power Partners.	. LLCDE	NIA	Inc	Ownership	50.0	SEI ESOT	N	
00000	Sammons Enterprises, Inc. ESOT.	00000	26-3960584				SAGE Assets, Inc	, LLODE	NIA	Sammons Equity Alliance, Inc.	Ownership	100.0	SET ESOT	N N	
00000	Sammons Enterprises Inc FSOT	00000	36-4358656				Guggenheim Capital, LLC	DE	NIA	SAGE Assets. Inc	Ownership	36.5	SET ESOT	N N	
00000	Sammons Enterprises, Inc. ESOT. Sammons Enterprises, Inc. ESOT. Sammons Enterprises, Inc. ESOT.	00000	94-3489008				Guggenheim Partners, LLC		NIA	Guggenheim Capital, LLC	Ownership	100 0	SET ESOT	N	
00000	Sammons Enterprises, Inc. ESOT	00000	20-8734966				GP Holdco, LLC	DE	NIA	Guggenheim Partners, LLC	Ownership.	99.5	SET ESOT.	N	
00000	Sammons Enterprises, Inc. ESOT	00000	20-8734966				GP Holdco, LLC		NIA	Guggenheim Manager, Inc	Management		SET ESOT	N N	
00000	Sammons Enterprises, Inc. ESOT.	00000	20-8735034				GPFT Holdco, LLC	DE	NIA	GP Holdco, LLC	Ownership.	100.0	SEI ESOT	N	
	' '						Guggenheim Insurance Hold	dco,			'				
00000	Sammons Enterprises, Inc. ESOT	00000	27 - 4332886				LLČ	DE	NIA	GPFT Holdco, LLC	Ownership	100.0	SEI ESOT	N	
	·									Guggenheim Insurance Holdco,	·				
00000	Sammons Enterprises, Inc. ESOT.	00000	27 - 4333580				PLIC Holdings, LLC	DE	NIA	LLČ	Ownership	100.0	SEI ESOT	N	
							Guggenheim Life and Annui								
00000	Sammons Enterprises, Inc. ESOT.	00000	43 - 1380564				Company	DE	I A	PLIC Holdings, LLC	Ownership	15.0	SET ESOT	. N	
							Guggenheim Insurance Serv			Guggenheim Insurance Holdco,					
00000	Sammons Enterprises, Inc. ESOT.	00000	27 - 2839662				LLC	DE	NIA	. LLC	Ownership	100.0	SEI ESOT	. N	
00000		00000					GIS Administrative Service			Guggenheim Insurance		400 0	051 5007		
00000	Sammons Enterprises, Inc. ESOT.	00000					LLC	DE	NIA	Services, LLC	Ownership	100.0	SEI ESOT	N	
00000	Commons Enternalisms Inc. FCOT	00000					CIC Assat Company 110		ALLA	Guggenheim Insurance	O	100.0	SEI ESOT	N.	
00000	Sammons Enterprises, Inc. ESOT.	00000					GIS Asset Company, LLC	DE	NIA	Services, LLCGuggenheim Insurance Holdco,	Ownership	100.0	SET ESUI	N	
00000	Sammons Enterprises, Inc. ESOT.	00000					DLPG, LLC	DE	NIA		Ownership	100.0	SEI ESOT	N	
00000	Sammons Enterprises, Inc. ESOT.	00000	61-1801988				DLPG II Executive. LLC	DE	NIA	DLPG, LLC	Management	100.0	SET ESOT		
00000	Janillons Enterprises, inc. Loui.	00000	. 0 1 - 100 1900				Guggenheim-meZoclig Holdi		N I A	DLF0, LLO	wai layelileri t		. JL1 LJU1		
00000	Sammons Enterprises, Inc. ESOT	00000					III C	DE	NIA	GPFT Holdco, LLC.	Ownership	100.0	SEI ESOT	N	
	- Commond Enterprison, 1110. E001.		1							Guagenheim-meZoclia Holdinas.					
00000	Sammons Enterprises, Inc. ESOT.	00000					meZoclig LLC	DE	NIA	LLC	Ownership	41.9	SEI ESOT	N	
00000	Sammons Enterprises. Inc. ESOT	00000	27 - 1454227				GLAC Holdings, LLC	DE.	NIA	GPFT Holdco, LLC.	Ownership.	100.0	SEI ESOTSEI ESOT	N N	
00000	Sammons Enterprises, Inc. ESOT. Sammons Enterprises, Inc. ESOT.	00000					Biscay GSTF III, LLC	DE	NIA	GLAC Holdings, LLC.	Ownership	100.0	SET ESOT.	N	
00000	Sammons Enterprises Inc. FSOT	00000					Mylo, LLC	MO	NIA	Biscay GSTF III, LLC.	Ownership	34.2	ISEL ESOT	N	
00000	Sammons Enterprises, Inc. ESOT	00000					Seguros Receivables, LLC		NIA	Biscay GSTF III, LLC	Ownership	33 3	SEL ESOT	N	
00000	Sammons Enterprises, Inc. ESOT. Sammons Enterprises, Inc. ESOT.	00000					GL Marketing, LLC	DE	NIA	GLAC Holdings, LLC	Ownership	100.0	SET ESOT.	N	
00000	Sammons Enterprises, Inc. ESOT.	00000					Gallahan Funding, LLC	DE	NIA	GL Marketing, LLC	Ownership	100.0	SEI ESOT	N	
00000	Sammons Enterprises, Inc. ESOT	00000					Hesa GSTF V, LLC	DE	NIA	GLAC Holdings, LLC	Ownership	100.0	SEI ESOTSEI ESOT		
00000	Sammons Enterprises. Inc. ESOT.	00000					Kerauno Holdings, LLC	IN	NIA	Hesa GSTF V, LLC	Ownership	34.0	SET ESOT	. N	
00000	Sammons Enterprises, Inc. ESOT.	00000					Advanced Software, LLC	IN	NIA	Kerauno Holdings, LLC	Ownership	100.0	SEI ESOT	. N	
00000	Sammons Enterprises, Inc. ESOT.	00000					K Launch, LLC	IN	NIA	Advanced Software, LLC	Ownership	100.0	SEI ESOT	. N	
00000	Sammons Enterprises, Inc. ESOT	00000					AxiaTP Development, LLC	IN	N A	Kerauno Holdings, LLC	Ownership		SEI ESOT	. <u>N</u>	
00000	Sammons Enterprises, Inc. ESOT.	00000					AxiaTP Resources, LLC	IN	NIA	Kerauno Holdings, LLC	Ownership	1100.0	SET ESOT	.jN	

1	2	3	4	5	6	7	8	9	10	11	12	13	14	15	16
						Name of					Type of Control				
						Securities					(Ownership,				
						Exchange if			Relationship		Board,	If Control is		Is an SCA	
		NAIC		l		Publicly	Names of	L	to		Management,	Ownership		Filing	
Group		Company	ID	Federal	0114	Traded (U.S. or	Parent, Subsidiaries	Domiciliary		Directly Controlled by	Attorney-in-Fact,	Provide	Ultimate Controlling		
Code	Group Name	Code	Number	RSSD	CIK	International)	Or Affiliates	Location	Entity	(Name of Entity/Person)			Entity(ies)/Person(s)	(Y/N)	
00000	Sammons Enterprises, Inc. ESOT.	00000					BellTech Capital, LLC	DE	NIA	Kerauno Holdings, LLC	Ownership	100.0	SET ESUT	N	
00431	Sammons Enterprises, Inc. ESOT.	02607	43 - 1380564				Guggenheim Life and Annuity	DF	IA	GLAC Holdings, LLC	Ownership.	0E 0	SEI ESOT	l N	
00431	Sammons Enterprises, mc. Eson	030072	43-1300304				Company Guggenheim Life Reinsurance	⊅⊑	I A	Guggenheim Life and Annuity	ownersinp	00.0	JOE 1 COU 1		
00000	Sammons Enterprises, Inc. ESOT.	00000	82-4073543				(U.S.) Corporation	DE	IA	Company	Ownership	100.0	SEI ESOT	l N	
00000	Janimons Litterprises, inc. Loui-	00000	02-4073343				GLAC Investment Holdings II.	DL		Guggenheim Life and Annuity	owner sirrp	100.0	JOLI LOUI		
00000	Sammons Enterprises, Inc. ESOT.	00000					LLC	DE	NIA	Company	Ownership	100 0	SEI ESOT	l N	
00000	Joannions Enterprises, me. Econ.	00000					GLAC Investment Holdings III.			Guggenheim Life and Annuity	0 #1101 0111 p		001 001		
00000	Sammons Enterprises, Inc. ESOT	00000					IIC	DE	NIA	Company	Ownership	100 0	SEI ESOT.	l N	
							Clear Spring Life Insurance	1		Guggenheim Life and Annuity					
00431	Sammons Enterprises, Inc. ESOT.	156914	47 - 3023521				Company	TX	IA	Company	Ownership	100.0	SET ESOT	lN	
	' '									Guggenheim Life and Annuity					
00000	Sammons Enterprises, Inc. ESOT.	000004	45-4656320				Elsmere Insurance Agency, LLC	DE	NIA	Company	Ownership	100.0	SEI ESOT	N	
00000	Sammons Enterprises, Inc. ESOT	00000					Elsmere Renewal Energy, LLC	DE	NIA	Elsmere Insurance Agency, LLC.	Ownership	100.0	SET ESOT	N	
							Guggenheim Life 1099 Reporting			Guggenheim Life and Annuity	·				
00000	Sammons Enterprises, Inc. ESOT.	00000	47 - 1323214				Company, LLC	DE	NIA	Company	Ownership	100.0	SEI ESOT	N	
										Guggenheim Life and Annuity					
00000	Sammons Enterprises, Inc. ESOT.	00000					GLAC Investment Holdings, LLC	DE	NIA	Company	Ownership	100.0	SEI ESOT	N	
										Guggenheim Life and Annuity					
00000	Sammons Enterprises, Inc. ESOT.	00000					Paragon_GBM_Investco, LLC	DE	NIA	Company	Ownership	100.0	SEI ESOT	N	
00000	Sammons Enterprises, Inc. ESOT.	00000					Efland Funding 2015-1, LLC	DE	NIA	Elsmere Insurance Agency, LLC.	Ownership	100.0	SEI ESOT	N	
00000	Sammons Enterprises, Inc. ESOT.	00000					Efland Funding 2015-2, LLC	DE		Elsmere Insurance Agency, LLC.		100.0	SEI ESOT	N	
00000	Sammons Enterprises, Inc. ESOT.	00000					Efland Funding 2015-3, LLC	DE	NIA	Elsmere Insurance Agency, LLC		100.0	SEL ESOT	N	
00000	Sammons Enterprises, Inc. ESOT. Sammons Enterprises, Inc. ESOT.	00000					Efland Funding 2015-4, LLCEfland Funding 2016-1, LLC	DE DE	NIA NIA	Elsmere Insurance Agency, LLC. Elsmere Insurance Agency, LLC.	Ownership	100.0	SEI ESOTSEI ESOT	NI	
00000	Sammons Enterprises, Inc. ESOT.	00000					Efland Funding 2016-1, LLC	DE	NIA	Elsmere Insurance Agency, LLC.	Ownership	100.0	SET ESOT		
00000	Sammons Enterprises, Inc. ESOT	00000					Efland Parent 2015-3. LLC	DE	NIA	Elsmere Insurance Agency, LLC.	Ownership	100.0	SELLEGOT		
00000	Sammons Enterprises, Inc. ESOT. Sammons Enterprises, Inc. ESOT.	00000					Efland Parent 2016-1, LLC	DE	I NIA	Elsmere Insurance Agency, LLC.	Ownership	100.0	SEI ESOTSEI ESOT	NI	
00000	Sammons Enterprises, Inc. ESOT.	00000					ELSL Funding V, LLC	DE	NIA	Elsmere Insurance Agency, LLC.	Ownership	100.0	SET ESOT	N N	
00000	Sammons Enterprises, Inc. ESOT.	00000					ELSL Funding VI, LLC	DE	NIA	Elsmere Insurance Agency, LLC.		100.0	SET ESOT	N	
00000	Sammons Enterprises, Inc. ESOT.	00000					ELSL Funding VII, LLC	DE		Elsmere Insurance Agency, LLC.		100.0	SET ESOT.	N N	
										Guggenheim Life and Annuity	- · · · · · · · · · · · · · · · · · · ·				
00000	Sammons Enterprises, Inc. ESOT.	00000					GLAC GBM Investco, LLC	DE	NIA	Company	Ownership	100.0	SET ESOT	N	
										Guggenheim Life and Annuity	,				
00000	Sammons Enterprises, Inc. ESOT.	00000					IDF I, LLC	DE	NIA	Company	Ownership	100.0	SEI ESOT	N	
										Guggenheim Life and Annuity	•				
00000	Sammons Enterprises, Inc. ESOT.	00000					IDF II, LLC	DE	NIA	Company	Ownership	100.0	SEI ESOT	N	
			15 105000							Guggenheim Life and Annuity			051 5007	[
00000	Sammons Enterprises, Inc. ESOT.	00000	45 - 4656095				Saganaw Insurance Agency, LLC	DE	NIA	Company	Ownership	100.0	SEI ESOT	N	
00000	0	00000					Saganaw Receivables, LLC f/k/a	5-		0	Owner and the	400.0	051 5007	ll	
00000	Sammons Enterprises, Inc. ESOT.	UUUUU					SG Parent, LLC	DE	NIA	Saganaw Insurance Agency, LLC.	ownership	100.0	SEI ESOT	N	
00000	Commono Enterprises Inc. FCOT	00000					Tomorrow IIC	DE		Guggenheim Life and Annuity	Ownorahin	100.0	CEL FOOT	N	
00000	Sammons Enterprises, Inc. ESOT. Sammons Enterprises, Inc. ESOT.	00000					Tomorrow, LLC Venice GSTF 1. LLC)DE DE	NIA NIA	CompanyGLAC Holdings, LLC	Ownership	100.0	SEI ESOTSEI ESOT		
00000	Sammons Enterprises, Inc. ESOT.	00000	99-0372310				Corporate Funding VI, LLC	DE	NIA	GPFT Holdco, LLC	Ownership Ownership.	100.0	SET ESOT		
00000	Sammons Enterprises, Inc. ESOT.	00000	61-1664380				Corporate Funding V, LLC	DE	NIA	GPFT Holdco, LLC	Ownership	100.0	SEL ESOT	IN	
00000	Sammons Enterprises, Inc. ESOT.	00000	35-2525124				Fashion Funding, LLC	DE	NIA	GLAC Holdings, LLC	Ownership	100.0	SEI ESOTSEI ESOT	N N	
00000	Sammons Enterprises, Inc. ESOT	00000	20 - 5289665				GFMH, LLC	DE DE	NIA	GPFT Holdco, LLC	Ownership	99.8	SET ESOT	N N	
00000	100. LOUI.	20000	0_00000	.1			10	ا	4	10 HOTOOO, ELU			10=1 =001	4	

1	2	3	4	5	6	7	8	9	10	11	12	13	14	15	16
						Name of					Type of Control				
						Securities Exchange if			Relationship		(Ownership, Board.	If Control is		Is an SCA	
		NAIC				Exchange if Publicly	Names of		to		Management,	Ownership		Filing	
Group		Company	ID	Federal		Traded (U.S. or	Parent. Subsidiaries	Domiciliary		Directly Controlled by	Attorney-in-Fact,	Provide	Ultimate Controlling		
Code	Group Name	Code	Number	RSSD	CIK	International)	Or Affiliates	Location	Entity	(Name of Entity/Person)			Entity(ies)/Person(s)		*
00000	Sammons Enterprises, Inc. ESOT.		30-0852108			,	Guggenheim Holdco Sub II, LLC	DE	NIA	GPFT Holdco. LLC	Ownership		SET ESOT.	N N	
00000	Sammons Enterprises, Inc. ESOT.		45-3137763				Guggenheim Loan Agent, LLC	DE	NIA	GPFT Holdco, LLC	Ownership.	100.0	SEI ESOT	N	
	·						Guggenheim Alternative Asset								
00000	Sammons Enterprises, Inc. ESOT.	00000	01-0625839				Management, LLC	DE	NIA	GPFT Holdco, LLC	Ownership	100.0	SEI ESOT	. N	
										Guggenheim Alternative Asset				l	
00000	Sammons Enterprises, Inc. ESOT.	00000	55-0787375				Guggenheim Management, LLC	DE	NIA	Management, LLC	Ownership	100.0	SEI ESOT	. N	
00000	Sammons Enterprises, Inc. ESOT.	00000	47 - 0877775				Guggenheim Advisors, LLC	DE	NIA	Guggenheim Alternative Asset Management, LLC	Ownership	100.0	SEI ESOT	N	
00000	Sammons Enterprises, Inc. ESOT.		47 -0077773				IGPC LIX. LLC	DE	NIA	Guggenheim Advisors, LLC	Ownership		SET ESOT		
00000	Cammons Enterprises, me. Econ.	00000					Guggenheim Portfolio Company	J		l daggerine riii Adv 13013, EEc	. O #1101 3111 p	1100.0	OL1 L001		
00000	Sammons Enterprises, Inc. ESOT.	00000	81-0561623				VII. LLC	DE	NIA	Guagenheim Advisors. LLC	Ownership	100 0	SET ESOT	l N	
							Guggenheim Portfolio Company X,								
00000	Sammons Enterprises, Inc. ESOT.	00000	47 - 0877754				LLC	DE	NIA	Guggenheim Advisors, LLC	Ownership	100.0	SEI ESOT		
	·						Guggenheim Real Estate, LLC			Guggenheim Partners					
			45 00 40005				(fka Guggenheim Commercial	25		Investment Management			051 5007		
00000	Sammons Enterprises, Inc. ESOT.	00000	45-2348325				Restate Finance, LLC)	DE	NIA	Holdings, LLC	Ownership	100.0	SEI ESOT	. N	
							Guggenheim Real Estate (CA), Inc. (fka Guggenheim Real								
							Estate (CA), Inc. (fka			Guggenheim Real Estate, LLC					
							Guggenheim Commercial Real			(fka Guggenheim Commercial					
00000	Sammons Enterprises, Inc. ESOT.	00000	32-0459105				Estate Finance (CA), Inc.)	DE	NIA	Restate Finance, LLC)	Ownership	100.0	SET ESOT.	N	
							Guggenheim Partners India			,					
00000	Sammons Enterprises, Inc. ESOT.	00000	26-3419734				Holdings, LLC	DE	NIA	GPFT Holdco, LLC	Ownership	100.0	SEI ESOT		
							Guggenheim Partners India GP,			Guggenheim Partners India					
00000	Sammons Enterprises, Inc. ESOT.	00000	26-3553951				LLC.	DE	NIA	Holdings, LLC	Ownership	33.3	SEI ESOT	. N	
00000	Sammons Enterprises, Inc. ESOT.	00000	20-5637417				Thomas Weisel India Opportunity	DE	NIA	Guggenheim Partners India GP,	Managamant		SEI ESOT	N	
00000	Sammons Enterprises, mc. ESUI.	00000	20-303/41/				GP India Opportunities Feeder	J	N I A	Guggenheim Partners India GP.	Management		. 351 5301		
00000	Sammons Enterprises, Inc. ESOT.	00000	98-0635974				Fund. LP	CYM	NIA	III C	Management		SEI ESOT	N	
00000	cammone Enterprises, me. 2001.	00000	00 000007 1				Guggenheim Partners India			Guggenheim Partners India	managomorre				
00000	Sammons Enterprises, Inc. ESOT.	00000	26-3553827				Management, LLC	DE	NIA	Holdings, LLC	Ownership	100.0	SEI ESOT		
							Guggenheim Capital Management			Guggenheim Partners India					
00000	Sammons Enterprises, Inc. ESOT.	00000	98-0602518				(Asia) Private Limited	IND	NIA	Holdings, LLC	Ownership	99.0	SEI ESOT	. N	
00000	Sammons Enterprises, Inc. ESOT.	UUUUU	13-4196055	-			Nominee Holding Company, LLC	DE	NIA	GPFT Holdco, LLC	Ownership	1100.0	SEI ESOT	. N	
00000	Sammons Enterprises, Inc. ESOT.	00000	45-2809805				Channel Capital Group Holdings,	DE	NIA	Nominee Holding Company, LLC	Ownership	30 3	SEI ESOT	N	
00000	odininolis Litterprises, IIIC. ESUI.	00000	TU-ZUU30UU				LLV	⊔∟	N I M	Channel Capital Group	. Omilio i si i i p		OL1 LOV1	- JV	
00000	Sammons Enterprises, Inc. ESOT.	00000					Channel Capital Group LLC	DE	NIA	Holdings, LLC	Ownership	100.0	SEI ESOT.	N	
00000	Sammons Enterprises. Inc. ESOT	00000					ACEI Holdco, LLC	DE	NIA	GPFT Holdco, LLC	Ownership	100.0	SET ESOT	N	
00000	Sammons Enterprises, Inc. ESOT	00000					GI Holdco II LLC	DE		Guggenheim Partners, LLC	Ownership	100.0	SET ESOT.	N	
00000	Sammons Enterprises, Inc. ESOT.	00000	47 - 2601294				GI Holdco II Sub LLC	DE	NIA	GI Holdco II LLC	Ownership		SEI ESOT	. N	
00000	Sammons Enterprises, Inc. ESOT.	00000					GI Holdco LLC	DE	NIA	GI Holdco II LLC	Ownership	100.0	SEI ESOT	. N	
00000	Commons Enterprises Inc. FCOT	00000	27 - 1566073				Guggenheim Partners Investment	DE	NILA	GI Holdco LLC	Ownership	00.5	SEI ESOT	A1	
00000	Sammons Enterprises, Inc. ESOT.	UUUUU	21 - 10000/3				Management Holdings, LLC Guggenheim Partners Investment	ן	NIA	GI HOTOCO LLG	Ownership	99.5	DE1 E901	. N	
00000	Sammons Enterprises, Inc. ESOT.	00000	27 - 1566073				Management Holdings, LLC	DE	NIA	GMI GPIMH. LLC	Management		SEI ESOT	N	
	Ca510 Enterprison, 1110. E001.		1000070				l l l l l l l l l l l l l l l l l l l			Guggenheim Partners					
00000	Sammons Enterprises, Inc. ESOT.	00000	35-2476100				AT Funding Note Issuer, LLC	DE	NIA	Investment Management, LLC	Management		SEI ESOT	N	
				•			•	•	•		•	-	•		

1	2	3	4	5	6	7 Name of Securities	8	9	10	11	12 Type of Control (Ownership.	13	14	15	16
		NAIC				Exchange if Publicly	Names of		Relationship to		Board, Management,	If Control is Ownership		Is an SCA Filing	
Group Code	Group Name	Company Code	ID Number	Federal RSSD	CIK	Traded (U.S. or International)	Parent, Subsidiaries Or Affiliates	Domiciliary Location		Directly Controlled by (Name of Entity/Person)	Attorney-in-Fact, Influence, Other)	Provide	Ultimate Controlling Entity(ies)/Person(s)		*
Code	Group Name	Code	Number	KSSD	CIK	international)	Or Animates	Location	Enuty	Guagenheim Partners	iniluence, Other)	Percentage	Enuty(les)/Person(s)	(Y/N)	
00000	Sammons Enterprises, Inc. ESOT.	00000	45-2746953				Internet Radio Funding, LLC	DE	NIA	Investment Management, LLC Guggenheim Partners	Management		SEI ESOT	N	
00000	Sammons Enterprises, Inc. ESOT.	00000	90 - 1008179				Internet Radio Funding II, LLC	DE	NIA	Investment Management, LLC Guggenheim Partners	Management		SEI ESOT	N	
00000	Sammons Enterprises, Inc. ESOT.	00000					AECORN, LLC	DE	NIA	Investment Management, LLC Guggenheim Partners	Management		SEI ESOT		
00000	Sammons Enterprises, Inc. ESOT.	00000	81-3818222				CSCN LLC	DE	NIA	Investment Management, LLC Guggenheim Partners	Management		SEI ESOT	N	
00000	Sammons Enterprises, Inc. ESOT.	00000	85-2281178				ELM 2 MM Funding LLC	DE	NIA	Investment Management, LLC Guggenheim Partners	Ownership	100.0	SEI ESOT		
00000	Sammons Enterprises, Inc. ESOT.	00000					ELM MM LLC	DE	NIA	Investment Management, LLC Guggenheim Partners	Ownership	100.0	SEI ESOT		
00000	Sammons Enterprises, Inc. ESOT.	00000					ETMF C-B LLC.	DE	NIA	Investment Management, LLC Guggenheim Partners			SEI ESOT		
00000	Sammons Enterprises, Inc. ESOT.	00000					ETMF C-G LLC.	DE	NIA	Investment Management, LLC Guggenheim Partners	Management		SEI ESOT		
	Sammons Enterprises, Inc. ESOT.						Fitzcarraldo Funding LLC	DE	NIA		Management		SEI ESOT	N	
	Sammons Enterprises, Inc. ESOT.						ETGP AMZ 1 Venture, LP	DE		Fitzcarraldo Funding LLC Guggenheim Partners	Ownership	97.0	SEI ESOT	N	
00000	Sammons Enterprises, Inc. ESOT. Sammons Enterprises, Inc. ESOT.	00000					G-Ficus MM LLCG-Ficus Holdings LLC	DEDE.	NIA NIA	Investment Management, LLC G-Ficus MM LLC	Management Management		SEI ESOTSEI ESOT		
	Sammons Enterprises, Inc. ESOT.						GPF SMLP, LLC	DE.	NTA NIA	Guggenheim Partners Investment Management, LLC			SEI ESOT		
	,						or one, elo			Guggenheim Partners Opportunistic Investment Grade Securities Offshore	amanagomori (
	Sammons Enterprises, Inc. ESOT.		84-3882697				Rosales Funding LLC	DE	NIA	Master Fund, Ltd Guggenheim Partners	Ownership	17.0	SEI ESOT		
00000	Sammons Enterprises, Inc. ESOT.	00000					Molly Aida Funding LLC	DE	NIA	Investment Management, LLC	Management		SEI ESOT	N	
00000	Sammons Enterprises, Inc. ESOT. Sammons Enterprises, Inc. ESOT.	00000	84-3882697				ETGP AMZ 2 Venture, LP	DEDE	NIA	Molly Aida Funding LLCRosales Holdco LLC	Ownership		SEI ESOTSEI ESOT	N	
00000	Sammons Enterprises, Inc. ESUL	00000	04-3002097				Rosales Funding LLC		NIA	Guggenheim Partners	Ownership		SET ESUT	- JN	
00000	Sammons Enterprises, Inc. ESOT.	00000	84-3882697				Rosales Funding LLC	DE	NIA	Investment Management, LLC Guggenheim Partners	Management		SEI ESOT	N	
00000	Sammons Enterprises, Inc. ESOT.	00000	84-3904333				Rosales Holdco LLC	DE	NIA		Management		SEI ESOT		
										Opportunistic Investment Grade Securities Offshore					
00000	Sammons Enterprises, Inc. ESOT.		84-3888862				Ulmus Funding LLC	DE	NIA	Master Fund, Ltd.	Ownership	17.0	SEI ESOT	N	
	Sammons Enterprises, Inc. ESOT.		84-3888862				Ulmus Funding LLC	DE	NIA	Ulmus Holdco LLC Guggenheim Partners	Ownership		SEI ESOT		
	Sammons Enterprises, Inc. ESOT.		84-3888862				Ulmus Funding LLC	DE	NIA	Investment Management, LLC Guggenheim Partners			SEI ESOT		
00000	Sammons Enterprises, Inc. ESOT.	00000	84-3925515				Ulmus Holdco LLC	DE	NIA	Investment Management, LLC Guggenheim Partners	Management		SEI ESOT	N	
00000	Sammons Enterprises, Inc. ESOT.	00000	90-0421378				GC Orpheus Investors, LLC.	DE	NIA	Investment Management Holdings, LLC	Ownership	21.7	SEI ESOT	N	

1	2	3	4	5	6	7 Name of	8	9	10	11	12 Type of Control	13	14	15	16
						Securities					(Ownership,				
						Exchange if			Relationship		Board,	If Control is		Is an SCA	
		NAIC				Publicly	Names of		to		Management,	Ownership		Filing	
Group Code	Group Name	Company Code	ID Number	Federal RSSD	CIK	Traded (U.S. or	Parent, Subsidiaries Or Affiliates	Domiciliary Location	Reporting Entity	Directly Controlled by (Name of Entity/Person)	Attorney-in-Fact, Influence, Other)	Provide	Ultimate Controlling Entity(ies)/Person(s)		*
00000	Sammons Enterprises. Inc. ESOT.		90 - 0421378	KSSD	CIK	International)	GC Orpheus Investors. LLC	DE	NIA	Guagenheim Partners. LLC	Management	Percentage	SEL ESOT	(Y/N)	-
00000	Janimons Enterprises, Inc. 2001.	00000	30-0421370				loc orpheus investors, LLo	DL	N 1 /2	Guggenheim Partners	. management		OL1 LO01		
00000	Sammons Enterprises, Inc. ESOT.	00000					GIES Managing Member, LLC	DE	NIA		Ownership	100.0	SET ESOT	N	
	·									Guggenheim Partners					
00000	Sammons Enterprises, Inc. ESOT.	00000	84 - 1777067				GIES Investment, LLC	DE	NIA	Investment Management, LLC	Management		SEI ESOT	N .	
00000	Sammons Enterprises, Inc. ESOT.	00000	83-3766718				GIES Holdco, LLC	DE	NIA	Guggenheim Partners Investment Management, LLC	Managamont		SET ESOT	N	
00000	Sammons Enterprises, Inc. ESOT.	00000	83-3780564				GIES, LLC	DE	NIA	GIES Holdco, LLC	Ownership	89.8	SET ESOT	N	
	·									Guggenheim Partners	İ '				
00000	Sammons Enterprises, Inc. ESOT.	00000	83-3780564				GIES, LLC	DE		Investment Management, LLC	Management		SET ESOT	N	
										Guggenheim Partners					
00000	Sammons Enterprises, Inc. ESOT.	00000	20 2075024				GPIMH Sub. LLC.	DE	NIA	Investment Management Holdings, LLC	Ownership	100.0	SEL ESOT	l N	
00000	Janinons Enterprises, Inc. Eson.	00000	00-09/0004				Griwiii Sub, ELG		N 1 A	Guggenheim Partners	. Owner Sirrp	1100.0	OL1 LOUI		
										Investment Management					
00000	Sammons Enterprises, Inc. ESOT.	00000	38-4089233				GPIMH Sub Holdco, Inc	DE	NIA	Holdings, LLC	Ownership	100.0	SET ESOT	N	
00000	0	00000	00 0500047				Guggenheim Partners Europe	IDI	NII A	ODIMIL Oak Haldes Lee	0	400.0	051 5007	l ,,	
00000	Sammons Enterprises, Inc. ESOT.	00000	98 - 0530847				Limited Guggenheim Partners Fund	IRL	NIA	GPIMH Sub Holdco, Inc	Ownership	100.0	SEI ESOT		
00000	Sammons Enterprises, Inc. ESOT.	00000					Management (Europe) Limited	IRL	NIA	GPIMH Sub Holdco, Inc	Ownership	100 0	SET ESOT	l N	
00000										Guggenheim Partners			02. 200		
							Guggenheim Partners Investment			Investment Management					
00000	Sammons Enterprises, Inc. ESOT.	00000	80-0644053				Management, LLC	DE	NIA	Holdings, LLC	Ownership	99.9	SEI ESOT	N .	
00000	Sammons Enterprises, Inc. ESOT.	00000	27 - 1566073				Guggenheim Partners Investment Management, LLC	DE	NIA	GMI GPIM. LLC	Management		SEL ESOT	N	
00000	odifficial Enterprises, The Econ.	00000	27 - 100007 0				management, ELO	1		Guggenheim Partners	. mariagomorri		0001 0001		
00000	Sammons Enterprises, Inc. ESOT.	00000	35-2476386				I-SAIL, LLC	DE		Investment Management, LLC	Management		SET ESOT	N .	
00000		00000					OALL A VEN NOTE LOOUED LLO	55		Guggenheim Partners	l.,		051 5007	l	
00000	Sammons Enterprises, Inc. ESOT.	00000					SAIL 4 VFN NOTE ISSUER, LLC	DE	NIA	Investment Management, LLC Guggenheim Partners	Management		SEI ESOT		
00000	Sammons Enterprises, Inc. ESOT.	00000	90-0980791				SAILS-3, LLC	DE	NIA	Investment Management, LLC	Management		SEI ESOT	l N	
	·									Guggenheim Partners					
00000	Sammons Enterprises, Inc. ESOT.	00000					MERLIN Series 2015-A LLC	DE	NIA	Investment Management, LLC	Management		SEI ESOT	N	
00000	Commons Enterprises Inc. FCOT	00000					MERLIN Series 2015-B LLC	DE	NIA	Guggenheim Partners Investment Management, LLC	Managamant		SEI ESOT	NI NI	
00000	Sammons Enterprises, Inc. ESOT.	00000					IMENTIN SELLES ZOIS-D FFO	JDE		Guggenheim Partners	ıwanayement		DE1 E001		
00000	Sammons Enterprises, Inc. ESOT.	00000					MERLIN Series 2015-C LLC	DE	NIA	Investment Management, LLC	Management		SEI ESOT	N.	
	, ,							_		Guggenheim Partners					
00000	Sammons Enterprises, Inc. ESOT.	00000					REST, LLC	DE	NIA	Investment Management, LLC	Management		SEI ESOT	N .	
00000	Sammons Enterprises, Inc. ESOT.	00000	91 0035545				REST-NY. LLC	DE	NIA	Guggenheim Partners Investment Management. LLC	Managamont		SEL ESOT	NI NI	
00000	Joannions Enterprises, Inc. ESUL	00000	01-0800040				INLOT-INT, LLU	D⊑		Guggenheim Partners	. manayement			IN -	
00000	Sammons Enterprises, Inc. ESOT.	00000					SAILES 4-0, LLC.	DE	NIA	Investment Management, LLC	Management		SEI ESOT		
	, ,									Guggenheim Partners					
00000	Sammons Enterprises, Inc. ESOT.	00000					Corio Funding, LLC	DE	NIA	Investment Management, LLC	Ownership	100.0	SEI ESOT	N .	
00000	Sammons Enterprises, Inc. ESOT. Sammons Enterprises, Inc. ESOT.	00000					Corio RR Funding, LLCCorio RR Finance Co., LLC	DEDE.		Corio Funding, LLCCorio RR Funding, LLC	Ownership Ownership	100.0	SEI ESOTSEI ESOT	N].	
00000	Janimons Enterprises, Inc. ESUL	00000					LOUTE IN FINANCE CO., LLC	Iν⊏	NIA	TOUTTO NA FUHUTHY, LLG	Owner 2111b	1100.0	JOLI EOUI	.[].	

	,							,							
1	2	3	4	5	6	7	8	9	10	11	12	13	14	15	16
						Name of Securities					Type of Control				
						Exchange if			Relationship		(Ownership, Board.	If Control is		Is an SCA	
		NAIC				Publicly	Names of		to		Management.	Ownership		Filing	
Group		Company	ID	Federal		Traded (U.S. or	Parent. Subsidiaries	Domiciliary		Directly Controlled by	Attorney-in-Fact,	Provide	Ultimate Controlling	Required?	
Code	Group Name	Code	Number	RSSD	CIK	International)	Or Affiliates	Location	Entity	(Name of Entity/Person)	Influence, Other)		Entity(ies)/Person(s)	(Y/N)	*
00000	Sammons Enterprises. Inc. ESOT.			1.002	0		Corio RR Finance Co2. LLC	DF		Corio RR Funding, LLC	Ownership	100.0	SET ESOT.	(I),(I)	
00000		00000								Guggenheim Partners			02. 200		
							Guggenheim Partners Advisors,			Investment Management					
00000	Sammons Enterprises, Inc. ESOT.	00000	32-0489340				LLČ	DE		Holdings, LLC	Ownership	100.0	SEI ESOT	N	
	·									Guggenheim Partners					
00000	Sammons Enterprises, Inc. ESOT.	00000	27 - 1566 193				GPAM Holdings II, LLC	DE	NIA	Investment Management, LLC	Ownership	100.0	SEI ESOT	N .	
							Guggenheim Partners			Guggenheim Partners					
00000		00000	00 0500404				Opportunistic Investment Grade	01/14		Opportunistic Investment	 .		051 5007		
00000	Sammons Enterprises, Inc. ESOT.	00000	98-0598461	-			Securities Master Fund, Ltd	CYM	NIA	Grade Securities Fund, Ltd	Management		SEI ESOT	N .	
										Guggenheim Partners					
										Opportunistic Investment Grade Securities Master Fund.					
00000	Sammons Enterprises, Inc. ESOT.	00000					ETUR C-G LLC	DE	NIA	Ltd	Ownership	100.0	SEI ESOT	N	
00000	Janinons Enterprises, inc. Eoor.	00000					LTON 0-0 LEG	DL		Guggenheim Partners	. Owner sirrp	100.0	OL1 L001	JN	
00000	Sammons Enterprises, Inc. ESOT.	00000					ETUR C-G LLC	DE		Investment Management, LLC	Management		SET ESOT	N	
	' '									Guggenheim Partners	. managomon c				
00000	Sammons Enterprises, Inc. ESOT.	00000	84-5172462				ETUR C-G 2 LLC	DE	NIA	Investment Management, LLC	Management		SEI ESOT	N	
										Guggenheim Partners					
00000	Sammons Enterprises, Inc. ESOT.	00000					ETUR C-B LLC	DE	NIA	Investment Management, LLC	Management		SEI ESOT	N .	
00000	Sammons Enterprises, Inc. ESOT.	00000					NZCG Feeder 1, L.P.	CYM		GPIM Holdings VIII, Ltd	Management		SEI ESOT	N .	
00000		00000					ORIM II I I I I I I I I I I I I I I I I I	0)/44		Guggenheim Partners		400.0	051 5007	.,	
00000	Sammons Enterprises, Inc. ESOT.	00000					GPIM Holdings VIII, Ltd Guggenheim Aircraft Opportunity	CYM		Investment Management, LLC	Ownership	100.0	SEI ESOT	N	
00000	Sammons Enterprises, Inc. ESOT	00000	36-4747864				GP. LLC	DE	NIA	Guggenheim Partners Investment Management, LLC	Ownership	100.0	SET ESOT	N	
00000	Joannions Enterprises, Inc. Edoi.	00000	. 30 -47 47 004				Guggenheim Aircraft Opportunity			Guggenheim Aircraft	. Owner sirrp	100.0	OL1 L001		
00000	Sammons Enterprises, Inc. ESOT.	00000	90-0912854				Fund. L.P.	DE		Opportunity GP, LLC	Management		SEL ESOT	N	
00000		00000	00 00 1200 1				Guggenheim Aircraft Opportunity			Guggenheim Aircraft	managomon c				
00000	Sammons Enterprises, Inc. ESOT.	00000	30-0756810				Master Fund, L.P.	DE	NIA	Opportunity GP, LLC	Management		SEI ESOT	N	
	, , ,									Guggenheim Aircraft				i i	
00000	Sammons Enterprises, Inc. ESOT.	00000					GX 9568 Holdings I, LLC	DE	NIA	Opportunity Master Fund, L.P.,	Ownership	100.0	SEI ESOT	N	
							N 0500 H 1 H	25		Guggenheim Aircraft		400.0	051 5007		
00000	Sammons Enterprises, Inc. ESOT.	00000					GX 9568 Holdings II, LLC	DE		Opportunity Master Fund, L.P.		100.0	SEI ESOT	N .	
00000	Sammons Enterprises, Inc. ESOT	00000					Global 6000 9568 Limited LDC Global 6000 9568 Limited LDC	CYM		GX 9568 Holdings I, LLC	Ownership		SEI ESOT		
00000	Sammons Enterprises, Inc. ESOT.	00000					GIODAI 0000 9300 LIMITED LDC	UTWI		GX 9568 Holdings II, LLC Guggenheim Partners	Ownership	0.00	DE1 E301	JN -	
							Guggenheim Global Investments			Investment Management					
00000	Sammons Enterprises, Inc. ESOT.	00000					Public Limited Company	IRL	NIA	Holdings, LLC	Ownership	100 0	SEI ESOT	N	
	- Commission Enterprison, 1110. E001.						Guggenheim Global Investments		1	Guggenheim Partners Fund	5 51 5111 p		02. 2001		
00000	Sammons Enterprises, Inc. ESOT.	00000					Public Limited Company	IRL		Management (Europe) Limited	Management		SEI ESOT	N.	
	' '						Guggenheim Partners							"	
							Opportunistic Investment Grade								
1							Securities Private Pensions			Guggenheim Partners					
00000	Sammons Enterprises, Inc. ESOT.	00000	. 37 - 1759695				Fund, LLC	DE	NIA	Investment Management, LLC	Management		SEI ESOT	N .	
							Guggenheim Partners			Connected in Bootsess					
00000	Sammons Enterprises, Inc. ESOT.	00000	22 0450770				Opportunistic Investment Grade Securities Fund 2015. LLC	DE		Guggenheim Partners Investment Management, LLC	Management		SEI ESOT	NI NI	
_ 00000	Daninons Enterprises, Inc. ESUL	00000	JZ-04JU110				Joecui i i les Fullu Zulo, LLU		N I A	I IIIvestilletti Managelletti, LLG	ıwanayenent		JULI EUVI		

													1		
1	2	3	4	5	6	7 Name of Securities	8	9	10	11	12 Type of Control (Ownership.	13	14	15	16
Craun		NAIC	ID	Federal		Exchange if Publicly	Names of Parent. Subsidiaries	Domiciliary	Relationship to Reporting	Directly Controlled by	Board, Management, Attorney-in-Fact,	If Control is Ownership Provide	Ultimate Controlling	Is an SCA Filing Required?	
Group Code	Group Name	Company Code	Number	RSSD	CIK	Traded (U.S. or International)	Or Affiliates	Location	Entity	(Name of Entity/Person)	Influence, Other)		Entity(ies)/Person(s)	(Y/N)	*
	·					,	Guggenheim Partners				,		, , , , , , ,		
00000	Sammons Enterprises, Inc. ESOT.	00000	26 - 2886445				Opportunistic Investment Grade Securities Fund, LLC	DE	NIA	Guggenheim Partners Investment Management, LLC	Management		SEI ESOT	N	
00000	Sammons Enterprises, Inc. ESOT.	00000	32-0466249				Guggenheim Private Debt Fund 2.0 Managing Member, LLC	DE	NIA		Ownership	100.0	SEI ESOT		
00000	Sammons Enterprises, Inc. ESOT.	00000	37 - 1784155				Guggenheim Private Debt Fund Note Issuer 2.0, LLC	DE	NIA	Guggenheim Private Debt Fund 2.0 Managing Member, LLC	Management		SEI ESOT	N	
	·						Guggenheim Private Debt Fund			Guggenheim Private Debt Fund	Ŭ				
00000	Sammons Enterprises, Inc. ESOT.	00000	81-3149694				2.0-1, LLC Guggenheim Private Debt Fund	DE	NIA	2.0 Managing Member, LLC Guggenheim Private Debt Fund	Management		SEI ESOT	N	
00000	Sammons Enterprises, Inc. ESOT.	00000	36-4810710				2.0, LLC	DE	NIA	2.0 Managing Member, LLC	Management		SEI ESOT		
00000	Sammons Enterprises, Inc. ESOT.	00000					Guggenheim Private Debt Fund 2.0, Ltd	CYM	NIA	Guggenheim Private Debt Fund 2.0 Managing Member, LLC	Management		SEI ESOT	N	
i i	' '						Guggenheim Private Debt Master			Guggenheim Private Debt Fund					
00000	Sammons Enterprises, Inc. ESOT.	00000	81-20//566				Fund 2.0, LLC	DE	NIA	2.0, Ltd Guggenheim Private Debt Fund	Ownership		SEI ESOT	N	
00000	Sammons Enterprises, Inc. ESOT.	00000	81-2077566				Fund 2.0, LLC	DE	NIA	2.0, LLC	Ownership	12.4	SEI ESOT		
00000	Sammons Enterprises, Inc. ESOT.	00000	81-2077566				Fund 2.0, LLC	DE	NIA	2.0-1, LLC	Ownership	13.1	SEI ESOT		
00000	Sammons Enterprises, Inc. ESOT.	00000	81-2077566				Guggenheim Private Debt Master Fund 2.0, LLC	DE	NIA	Guggenheim Private Debt Fund 2.0 Managing Member, LLC	Management		SEI ESOT		
00000	Sammons Enterprises, Inc. ESOT.	00000	38-4028256				Guggenheim Private Debt MFLTB	DE	NIA	Guggenheim Private Debt Master Fund 2.0, LLC	Ownership	100.0	SEI ESOT	N	
00000	Sammons Enterprises, Inc. ESOT.	00000					Guggenheim Private Debt Fund 3.0 Managing Member, LLC	DE	NIA	Guggenheim Partners Investment Management, LLC	Ownershin	100.0	SEI ESOT	N	
	' '								1	Guggenheim Partners	i i				
00000	Sammons Enterprises, Inc. ESOT.	00000	26 - 2427966				GW Ocean, LLC	DE	NIA	Investment Management, LLC Guggenheim Partners	Ownership	50.0	SEI ESOT	N	
00000	Sammons Enterprises, Inc. ESOT.	00000	45-3771739				5180 CLO LP	DE	NIA	Investment Management, LLC	Management		SEI ESOT	N	
00000	Sammons Enterprises, Inc. ESOT.	00000	30-0887520					DE	NIA	Guggenheim Partners Investment Management, LLC	Management		SEL ESOT	N	
	Sammons Enterprises, Inc. ESOT.		06 - 1566500				Bingham CDO L.P.	CYM	NIA	GIM GP Ltd.	Management		SET ESOT	N	
00000	Commona Enterprises Inc. FCOT	00000	83-2341207				Artemis Aircraft Investments,	DE	NI A	Guggenheim Partners	Managamant		SEI ESOT	l N	
	Sammons Enterprises, Inc. ESOT.		00-2041201				LLC	DE	NIA	Investment Management, LLC Guggenheim Partners	ı wanayenen t		DET EOUT		
00000	Sammons Enterprises, Inc. ESOT.	00000					Copper River CLO Ltd	CYM	N I A	Investment Management, LLC Guggenheim Partners	Management		SEI ESOT		
00000	Sammons Enterprises, Inc. ESOT.	00000					Energy Asset Holdings LLC	DE	NIA	Investment Management, LLC Guggenheim Partners	Management		SEI ESOT		
00000	Sammons Enterprises, Inc. ESOT.	00000	84-2623504				GIBSL SN, LLC	DE	NIA	Investment Management, LLC	Management		SEI ESOT	N	
00000	Sammons Enterprises, Inc. ESOT.	00000					GIM GP Ltd	CYM	NIA	Guggenheim Partners Investment Management, LLC	Ownership	100.0	SEI ESOT		
00000	Sammons Enterprises, Inc. ESOT.	00000	45-2943395				GPM-Center Court, LLC	DE	NIA	Guggenheim Partners Investment Management, LLC	Management		SEI ESOT	N	
00000	Sammons Enterprises, Inc. ESOT.	00000	80-0935684				Guggenheim High-Yield Fund, LLC.	DE	NIA	Guggenheim Partners Investment Management, LLC	Management		SEI ESOT		
00000	Sammons Enterprises, Inc. ESOT.	00000					Guggenheim High-Yield Plus Fund LLC.	DE	NIA	Guggenheim Partners Investment Management, LLC	Management		SEI ESOT	N	

							T		1	T					
1	2	3	4	5	6	7 Name of	8	9	10	11	12 Type of Control	13	14	15	16
						Securities Exchange if			Relationship		(Ownership, Board.	If Control is		Is an SCA	
		NAIC				Publicly	Names of		to		Management,	Ownership		Filing	
Group		Company	ID	Federal		Traded (U.S. or		Domiciliary		Directly Controlled by	Attorney-in-Fact,	Provide	Ultimate Controlling	Required?	
Code	Group Name	Code	Number	RSSD	CIK	International)	Or Affiliates	Location	Entity	(Name of Entity/Person)	Influence, Other)	Percentage	Entity(ies)/Person(s)	(Y/N)	*
00000	Sammons Enterprises, Inc. ESOT.	00000					Guggenheim High-Yield Plus Fund SPC	<u>C</u> YM	NIA	Guggenheim Partners Investment Management, LLC	Management		SEI ESOT	N	
00000	0	00000					Guggenheim High-Yield Plus	OVM	NII A	Guggenheim Partners			051 5007		
00000	Sammons Enterprises, Inc. ESOT.	00000					Master Fund SPC	CYM	NIA	Investment Management, LLC Guggenheim Partners	Management		SEI ESOT	N	
00000	Sammons Enterprises, Inc. ESOT.	00000	45-3336426				Guggenheim Investors Fund LLC	DE	NIA	Investment Management, LLC	Management		SEI ESOT	N	
00000	Sammons Enterprises, Inc. ESOT.	00000	46-2991676				Guagenheim Loan Fund. LLC	DE	NIA	Guggenheim Partners Investment Management, LLC	Management		SEI ESOT.	l N	
	Cammiono Enterprisos, me. 2001.	00000	10 200 107 0				Guggenheim NSA Napoli-Mirabella			Guggenheim Partners				1	
00000	Sammons Enterprises, Inc. ESOT.	00000					Trust 2019	DE	NIA	Investment Management, LLC	Management		SEI ESOT	N	
00000	Sammons Enterprises, Inc. ESOT.	00000					Guggenheim Private Debt Fund Managing Member. LLC	DE	N I A	Guggenheim Partners Investment Management, LLC	Ownership	100.0	SEI ESOT	l N	
00000	Janimons Enterprises, Inc. 2001.	00000					Guggenheim Private Debt Fund.		N I //	Guggenheim Private Debt Fund	. Owner 3111 p	100.0			
00000	Sammons Enterprises, Inc. ESOT.	00000	90-0815983				LLC	DE	NIA	Managing Member, LLC	Management		SEI ESOT	N	
00000	Commons Fotograpions Inc. FCOT	00000	22 0274042				Guggenheim Private Debt Master	DE	ALL A	Guggenheim Private Debt Fund	Managana		SEL ESOT	l N	
00000	Sammons Enterprises, Inc. ESOT.	00000	32-0374613				Fund, LLC	ИE	NIA	Managing Member, LLC Guggenheim Private Debt Fund	Management		SET ESUI	N	
00000	Sammons Enterprises, Inc. ESOT.	00000	61-1758762				Ltd.	CYM	NIA	Managing Member, LLC	Management		SEI ESOT	N	
	· ·						Guggenheim Private Debt Fund	25		Guggenheim Private Debt Fund,		400.0	051 5007		
00000	Sammons Enterprises, Inc. ESOT.	00000	26 - 2254634				Trinity Investco, LLC Guggenheim Private Debt Fund	DE	NIA	Ltd Guggenheim Private Debt Fund	Ownership	100.0	SEI ESOT	N	
00000	Sammons Enterprises, Inc. ESOT.	00000	26-3304818				Note Issuer, LLC	DE	NIA	Managing Member, LLC	Management		SEI ESOT	l N	
	' '						Guggenheim Private Debt Fund			Guggenheim Private Debt Fund,	Ĭ				
00000	Sammons Enterprises, Inc. ESOT.	00000	52-2144923				Throne Investco, LLC	DE	NIA	Ltd.	Ownership	100.0	SEI ESOT	N	
00000	Sammons Enterprises, Inc. ESOT	00000	26-0898051				Guggenheim Private Debt Fund Throne Investco, LLC	DE	NIA	Guggenheim Private Debt Fund Managing Member, LLC	Management		SEI ESOT.	N	
00000	Commission Enterprises, The Econ.	00000	20 0000001				Iron Hill CLO Designated			Guggenheim Partners Europe	mariagomorre			1	
00000	Sammons Enterprises, Inc. ESOT.	00000	98 - 1231263				Activity Company	IRL	NIA	Limited.	Management		SEI ESOT	N	
00000	Sammons Enterprises, Inc. ESOT.	00000	20-0158747				Kennecott Funding Ltd	CYM	NIA	Guggenheim Partners Investment Management, LLC	Management		SEI ESOT	l N	
00000	Saminons Enterprises, Inc. ESOI.	00000	20-0130747				Refine Cott Funding Ltd		N I A	Guggenheim Partners	. Mariayemerri				
00000	Sammons Enterprises, Inc. ESOT.	00000	20-3577179				AMC Investor Holdings LLC	DE	NIA	Investment Management, LLC	Management		SEI ESOT	N	
00000	Common Fotograpions Inc. FOOT	00000	04 4074500				Dances Madia Haldines II.C	חר	ALL A	Guggenheim Partners	Managamant		SEI ESOT		
00000	Sammons Enterprises, Inc. ESOT.	00000	84-4071528				Bronco Media Holdings LLC	DE	NIA	Investment Management, LLC Guggenheim Partners	management		SET ESUI	N.	
00000	Sammons Enterprises, Inc. ESOT.	00000					Bronco Media MM LLC	DE	NIA	Investment Management, LLC	Ownership	100.0	SEI ESOT	N	
00000		00000	04 4074500				Decree Madia Halli		N	Guggenheim Partners			051 5007	[,	
00000	Sammons Enterprises, Inc. ESOT.	00000	84-4071528	-			Bronco Media Holdings LLC	DE	NIA	Investment Management, LLC Guggenheim Partners	management		SEI ESOT	N	
00000	Sammons Enterprises, Inc. ESOT.	00000	84-4071528				Bronco Media Holdings LLC	DE	NIA	Investment Management, LLC	Management		SEI ESOT.	N	
	' '						_			Guggenheim Partners					
00000	Sammons Enterprises, Inc. ESOT.	00000		ļ			Hyperscale Funding LLC	DE	N I A	Investment Management, LLC	Management		SEI ESOT	N	
00000	Sammons Enterprises, Inc. ESOT.	00000	85-1739830				Hyperscale MM Funding LLC	DE	NIA	Guggenheim Partners Investment Management, LLC	Ownership	100 0	SET ESOT	N	
	•									Guggenheim Partners	,				
00000	Sammons Enterprises, Inc. ESOT.	00000	36-4917915				Magma WCFF II Ltd	CYM	NIA	Investment Management, LLC	Management		SEI ESOT	N	
00000	Sammons Enterprises, Inc. ESOT.	00000	20-8144136				NZC Guggenheim Fund Limited	CYM	NIA	Guggenheim Partners Investment Management, LLC	Management		SEI ESOT	N	
00000	ounmond Litterpi 1303, 1116. Loui.	00000	20 0177100				THEO ORAGONINOTHI FUND ETHILLED		I	Titrootilloitt managomorit, LLo	managomort	I	OL LOO		

1	2	3	4	5	6	7	8	9	10	11	12	13	14	15	16
						Name of					Type of Control				
						Securities					(Ownership,				
						Exchange if			Relationship		Board,	If Control is		Is an SCA	
		NAIC				Publicly	Names of		to	5 6	Management,	Ownership		Filing	
Group Code	Group Name	Company Code	ID Number	Federal RSSD	CIK	Traded (U.S. or International)	Parent, Subsidiaries Or Affiliates	Domiciliary Location	Reporting Entity	Directly Controlled by (Name of Entity/Person)	Attorney-in-Fact, Influence, Other)	Provide	Ultimate Controlling Entity(ies)/Person(s)	Required? (Y/N)	*
Code	Group Name	Code	Number	RSSD	CIK	international)	Of Affiliates	Location		Guagenheim Partners	iniliuerice, Other)	Percentage	Enuty(les)/Person(s)	(Y/N)	
00000	Sammons Enterprises, Inc. ESOT	00000	80-0586015				NZC Guggenheim Fund LLC	DE	NIA	Investment Management, LLC	Management		SET ESOT.	N	
00000	odillilona Enterprisea, me. 2001.	00000	00-0000010				NZC Guggenheim Master Fund	JDL		Guggenheim Partners	. managomorr		OL1 LO01		
00000	Sammons Enterprises, Inc. ESOT.	00000	61-1879383				Limited	CYM	NIA	Investment Management, LLC	Management		SEI ESOT.	l N	
00000	Sammons Enterprises, Inc. ESOT.		98 - 1473135				BBEP Legacy Holdings, LLC	DE	NIA	NZC Gugaenheim Fund Limited	Ownership.	100.0	SET ESOT.	N .	
]			NZC Guggenheim Master Fund					
00000	Sammons Enterprises, Inc. ESOT.		77 - 0709769				NZCG Funding Ltd	CYM	NIA	Limited	Ownership	100.0	SEI ESOT	N	
00000	Sammons Enterprises, Inc. ESOT	00000	98 - 1374616				NZCG Funding LLC	DE	NIA	NZCG Funding Ltd	Ownership	100.0	SEI ESOT	N	
										Guggenheim Partners	l., .		051 5007		
00000	Sammons Enterprises, Inc. ESOT.	00000	20-3422885				Orpheus Funding LLC	DE	NIA	Investment Management, LLC	Management		SEI ESOT	N	
00000	Commons Fatorasions Inc. FCOT	00000	00 0400050				Ozabawa Haldinaa IIO	DE		Guggenheim Partners	Management		SEL ESOT		
00000	Sammons Enterprises, Inc. ESOT. Sammons Enterprises, Inc. ESOT.	00000	20-3423059				Orpheus Holdings LLCLionel Investors LLC	DE DE	NIA NIA	Investment Management, LLC Orpheus Holdings LLC	Management Ownership	44.0	SEL ESOT	N	
00000	Saminons Enterprises, inc. Eson.	00000					LIONET HIVESTORS LLG		N I A	Guggenheim Partners	Ownership	44.0	SET ESUT	N	
00000	Sammons Enterprises, Inc. ESOT.	00000					Sands Point Funding Ltd.	CYM	NIA		Management		SET ESOT.	N	
00000	Commono Enterprised, inc. 2001.	00000					Cando Forme Fanding Eta		1	Guggenheim Partners	managomorre		021 2001		
00000	Sammons Enterprises, Inc. ESOT.	00000	98 - 1252874				Seven Sticks CLO Ltd.	CYM	N I A	Investment Management, LLC	Management		SEI ESOT	N	
	' '									Guggenheim Partners					
00000	Sammons Enterprises, Inc. ESOT.	00000					Stellar Funding, Ltd	CYM	NIA	Investment Management, LLC	Management		SEI ESOT	N	
										Guggenheim Partners					
										Opportunistic Investment					
00000	Commons Fatorasions Inc. FCOT	00000	04 0700005				Promenade-C LLC	DE	NIA	Grade Securities Master Fund,	O	100.0	SEI ESOT		
00000	Sammons Enterprises, Inc. ESOT.	00000	04-2190000				Promenade-C LLC	DE		Ltd	Ownership	100.0	SET ESUI	JN	
00000	Sammons Enterprises, Inc. ESOT.	00000	84-2798835				Promenade-C LLC	DE	NIA	Investment Management, LLC	Management		SET ESOT	N	
00000	diminorio Errerpi 1303, 1110. E001.	00000	0+ 2700000				1 Tomoridae o EEG		1	Guggenheim Partners	managomorr		021 2001		
00000	Sammons Enterprises, Inc. ESOT.	00000	84-5183558				Promenade-C 2 LLC.	DE	JNIA	Investment Management, LLC	Management		SEI ESOT	N	
	·									Guggenheim Partners					
00000	Sammons Enterprises, Inc. ESOT.	00000	84-2646081				Promenade Funding LLC	DE	NIA	Investment Management, LLC	Management		SEI ESOT	N	
										Guggenheim Partners	l., .		051 5007		
00000	Sammons Enterprises, Inc. ESOT.	00000	84-2787671				Promenade Holdco LLC	DE	NIA	Investment Management, LLC	Management		SEI ESOT	N	
00000	Sammons Enterprises, Inc. ESOT	00000					Promenade MM LLC	DE	NIA	Guggenheim Partners Investment Management, LLC	Ownerchin	100.0	SET ESOT	N	
00000	Odminoria Enterprises, IIIC. E301.	00000		1			Guggenheim Corporate		11	Guggenheim Partners	οπιισι οιτιμ	100.0	UL1 LUU1	₁₄	
00000	Sammons Enterprises, Inc. ESOT.	00000					Opportunity Fund GP, LLC	DE	NIA	Investment Management, LLC	Ownership	100 0	SET ESOT	N	
							Guggenheim Corporate		1	Guggenheim Partners	İ '				
00000	Sammons Enterprises, Inc. ESOT.	00000					Opportunity Fund ILP, LLC	DE	NIA	Investment Management, LLC	Ownership	100.0	SEI ESOT	N	
							Guggenheim Corporate			Guggenheim Corporate					
00000	Sammons Enterprises, Inc. ESOT.	00000	81-2036358				Opportunity Fund, L.P	DE	NIA	Opportunity Fund GP, LLC	Management		SEI ESOT	N	
							Guggenheim Corporate			0					
00000	Sammons Enterprises, Inc. ESOT.	00000	00 1261/72				Opportunity Fund (Cayman Islands), L.P	CYM	NIA	Guggenheim Corporate Opportunity Fund GP, LLC	Management		SEI ESOT	N.	
00000	Janimons Enterprises, Inc. ESUL	00000	30 - 130 14 <i>1</i> 3	-			Guggenheim Corporate	U I IVI	N I A	Opportunity rund GP, LLG	ımanayenleri		JULI EUUI	JN	
							Opportunity Fund Investment			Guggenheim Corporate					
00000	Sammons Enterprises, Inc. ESOT.	00000	98-1361462				Vehicle, L.P.	CYM	NIA	Opportunity Fund GP, LLC	Management		SEI ESOT.	N	
	·									Guggenheim Partners					
00000	Sammons Enterprises, Inc. ESOT.	00000	90-1020107				SAIL 4 Finance, LLC	DE	NIA	Investment Management, LLC	Management		SEI ESOT	N	

1	2	3	4	5	6	7 Name of Securities	8	9	10	11	12 Type of Control (Ownership,	13	14	15	16
		NAIC				Exchange if	Names of		Relationship		Board,	If Control is		Is an SCA	
Group		NAIC Company	, ID	Federal		Publicly Traded (U.S. or	Names of Parent, Subsidiaries	Domiciliary	to Reporting	Directly Controlled by	Management, Attorney-in-Fact,	Ownership Provide	Ultimate Controlling	Filing Required?	
Code	Group Name	Code	Number	RSSD	CIK	International)	Or Affiliates	Location	Entity	(Name of Entity/Person)	Influence, Other)		Entity(ies)/Person(s)		*
										Guggenheim Partners					
00000	Sammons Enterprises, Inc. ESOT.	00000	80-0955343				CardCash Holdings, LLC	DE	NIA	Investment Management, LLC	Management		SEI ESOT	N	
00000	Sammons Enterprises, Inc. ESOT.	00000	47 - 3809007				Guggenheim Core Plus Fund, LLC	DE	NIA	Guggenheim Partners Investment Management, LLC	Management		SEI ESOT	l N	
00000	cammone Enterprises, me. 2001.	00000					Joaggormonii ooro r rao rana, 220			Guggenheim Partners	, managomorre		021 2001	1	
										Investment Management					
00000	Sammons Enterprises, Inc. ESOT.	00000	80-0782975				Guggenheim Funds Services, LLC	DE	NIA	Holdings, LLCGuggenheim Funds Services,	Ownership	100.0	SEI ESOT	N	
00000	Sammons Enterprises, Inc. ESOT	00000	20-0399374				Guggenheim Corporate Funding,	DE	NIA	Touggernerm runds Services,	Ownership.	100.0	SEI ESOT.	N	
00000	cammone Enterprises, me. 2001.	00000	20 000001 1				Guggenheim Funds Investment			Guggenheim Funds Services,	. o #1101 o111 p			1	
00000	Sammons Enterprises, Inc. ESOT.	00000	84-1631676				Advisors, LLC	DE	NIA	LLC	.Ownership	100.0	SEI ESOT	N	
00000	Commons Enterprises Inc. FCOT	00000	30-0003311				Guggenheim Investor Services,	DE	NIA	Guggenheim Funds Services,	Ownership	100.0	SEI ESOT	l M	
00000	Sammons Enterprises, Inc. ESOT.	00000	. 30-0003311				Guggenheim Funds Distributors,	DE	N I A	Guagenheim Funds Services.	.Ownership	100.0	SE ESU	- N	
00000	Sammons Enterprises, Inc. ESOT.	00000	48-1175174				LLC.	DE	NIA	LLČ	Ownership	100.0	SEI ESOT	N	
	_ ' . '									Guggenheim Funds Services,	l'			1	
00000	Sammons Enterprises, Inc. ESOT.	00000	83-4525194				GSA, LLC	DE	NIA	Guggenheim Partners	.Ownership	100.0	SEI ESOT	- N	
										Investment Management					
00000	Sammons Enterprises, Inc. ESOT.	00000	26-0614356				Rydex Holdings, LLC	KS	NIA	Holdings, LLC	Ownership	100.0	SEI ESOT	N	
00000	Sammons Enterprises, Inc. ESOT.	00000	. 48-1183041				Security Investors, LLC	KS	NIA	Rydex Holdings, LLC	Ownership	100.0	SEI ESOT	. N	
										Guggenheim Partners Investment Management					
00000	Sammons Enterprises, Inc. ESOT.	00000	20-0751796				GS Gamma Management, LLC	DF	NIA	Holdings, LLC	Ownership	50.0	SEI ESOT	l N	
00000	Sammons Enterprises, Inc. ESOT.	00000	20-0963388				GS Gamma Investments, LLC	DE	NIA	GS Gamma Management, LLC	Management		SET ESOT	N	
	·									Guggenheim Partners					
00000	Commons Enterprises Inc. FCOT	00000	71 0002551				GS Gamma Advisors. LLC.	DE	NIA	Investment Management	Ownership	E0 0	SEI ESOT	l M	
00000	Sammons Enterprises, Inc. ESOT.	00000	. / 1-0903004				. 65 Gaillia AUVISOIS, LLC	JDE	N I A	Guggenheim Partners	. ownership		SE ESU	- I ^N	
										Investment Management					
00000	Sammons Enterprises, Inc. ESOT.	00000	. 27 - 1273264				GPAM Holdings, Inc	DE	NIA	Holdings, LLC	Ownership	100.0	SEI ESOT	N	
										Guggenheim Partners Investment Management					
00000	Sammons Enterprises, Inc. ESOT.	00000	26-4756468				Guggenheim Apsley Holdings, LLC	DE	NIA	Holdings, LLC	Ownership.	100 0	SEI ESOT.	l N	
	·]						1	Guggenheim Apsley Holdings,					
00000	Sammons Enterprises, Inc. ESOT.	00000					Guggenheim Apsley Fund, L.P	CYM	NIA	LLC	.Management		SEI ESOT		
										Guggenheim Partners Investment Management					
00000	Sammons Enterprises, Inc. ESOT	00000	20-0570314				Guagenheim Credit Services. LLC	DE	NIA	Holdings, LLC	Ownership.	100.0	SET ESOT	l N	
	' '									Guggenheim Credit Services,	1]	
00000	Sammons Enterprises, Inc. ESOT.	00000	. 32-0412624	.			3200 West Twain Holdings I LLC	DE	NIA	LLC	.Management		SEI ESOT		
00000	Sammons Enterprises, Inc. ESOT.	00000	. 80 - 0922431				AAFT-MSN 29573 Lender LLC	DE	N I A	Guggenheim Credit Services,	.Ownership	100.0	SEI ESOT	N	
00000	oanimons Litterprises, Inc. ESUL	00000	. 00 -032243 1				ANT I - MON 230/3 LEHUET LLU			Guagenheim Credit Services.	. Owner 2111h	100.0	OLI LUVI		
00000	Sammons Enterprises, Inc. ESOT.	00000	90-0980027				AAFT-MSN 29574 Lender LLC	DE	NIA	LLČ	Ownership	100.0	SEI ESOT	N	
00000	Commons Fotonss's see to 5007	00000	00.000000				AAFT MON 24402 Leader 110		ALL A	Guggenheim Credit Services,	O	400.0	OF L FOOT		
00000	Sammons Enterprises, Inc. ESOT.	UUUUU	80-0923092				AAFT-MSN 31163 Lender LLC	DE	NIA	LLU	Ownership	100.0	SEI ESOT	N	

1	2	3	4	5	6	7	8	9	10	11	12	13	14	15	16
						Name of					Type of Control				
						Securities					(Ownership,				
						Exchange if			Relationship		Board,	If Control is		Is an SCA	
		NAIC				Publicly	Names of		to		Management,	Ownership		Filing	
Group	<u> </u>	Company	ID.	Federal		Traded (U.S. or	Parent, Subsidiaries	Domiciliary		Directly Controlled by	Attorney-in-Fact,	Provide	Ultimate Controlling		
Code	Group Name	Code	Number	RSSD	CIK	International)	Or Affiliates	Location	Entity	(Name of Entity/Person)	Influence, Other)	Percentage	Entity(ies)/Person(s)	(Y/N)	*
00000	Commons Fortages in FCOT	00000	00 0000000				AAET MON 24407 Landan III.C	DF	NII A	Guggenheim Credit Services,	O	100.0	SEI ESOT	N.	
00000	Sammons Enterprises, Inc. ESOT.	00000	90-0980606				AAFT-MSN 31167 Lender LLC		NIA	Cuggophaim Cradit Carviaga	.Ownership	100.0	SET ESUI	. N	
00000	Sammons Enterprises, Inc. ESOT.	00000	80-0923219				AAFT-MSN 33227 Lender LLC	DE	NIA	Guggenheim Credit Services,	Ownershin	100.0	SEI ESOT	M	
00000	Sammons Enterprises, Inc. ESUI	00000	00-0923219				AAFI-MON 3322/ Lender LLG	D⊏	N I A	Guggenheim Credit Services,	Ownership	100.0	DE1 E301		
00000	Sammons Enterprises, Inc. ESOT.	00000	80-0922330				AAFT-MSN 33229 Lender LLC	DE	NIA	luc	.Ownership	100.0	SEI ESOT	M	
00000	Saminons Enterprises, Inc. ESUI.	00000	00-0922330				AAFT-WON 33229 Lenuer LLG	ν⊑	N I A	Guggenheim Credit Services,	. ownersinp	100.0	SET ESUT		
00000	Sammons Enterprises, Inc. ESOT.	00000	32-0409298				AAFT-MSN 33321 Lender LLC	DE	NIA	liic	Ownership.	100.0	SEI ESOT.	N	
00000	Janinons Litterprises, Inc. Loui	00000	32-0409290				AAI I-MON 33321 Leildei LLC	ן	N I A	Guagenheim Credit Services.	. Ownersinp	100.0	OL1 L301		
00000	Sammons Enterprises, Inc. ESOT.	00000	32-0409425				AAFT-MSN 33486 Lender LLC	DE	NIA	III	Ownership	100 0	SEI ESOT	N	
00000	odifficial Enterprises, The Econ-	00000	02-0400420				TAN 1-MON 30400 Edilder EE0	DL		Guggenheim Credit Services,		100.0	061 6001		
00000	Sammons Enterprises, Inc. ESOT.	00000	35-2477543				Acsal Holdco LLC	DE	NIA	IIII	. Management		SEI ESOT	N	
00000	Sammons Enterprises Inc ESOT	00000	00-2411040				AAFT-MSN 29573 Holdco LLC	DE	NIA	Acsal Holdco LLC	Ownership	100.0	SET ESOT	N N	
00000	Sammons Enterprises Inc ESOT	00000					AAFT-MSN 29574 Holdco LLC	DE	NIA	Acsal Holdco LLC	Ownership.	100.0	SET ESOT	N	
00000	Sammons Enterprises, Inc. ESOT. Sammons Enterprises, Inc. ESOT. Sammons Enterprises, Inc. ESOT.	00000					AAFT-MSN 31163 Holdco LLC	DE	NIA	Acsal Holdco LLC.	Ownership.	100.0	SET ESOT	N	
00000	Sammons Enterprises, Inc. ESOT. Sammons Enterprises, Inc. ESOT.	00000					AAFT-MSN 31167 Holdco LLC.	DE	NIA	Acsal Holdco LLC.	Ownership.	100.0	SET ESOT	N	
00000	Sammons Enterprises. Inc. ESOT	00000					AAFT-MSN 33227 Holdco LLC.	DE	NIA	Acsal Holdco LLC.	Ownership.	100.0	SET ESOT.	N	
00000	Sammons Enterprises. Inc. ESOTI	00000					AAFT-MSN 33229 Holdco LLC	DE	NIA	Acsal Holdco LLC	Ownership.	100.0	ISEL ESOT	N	
00000	Sammons Enterprises Inc FSOT	00000					AAFT-MSN 33321 Holdco LLC	DE	NIA	Acsal Holdco LLC	Ownership	100.0	SET ESOT	N	
00000	Sammons Enterprises, Inc. ESOT. Sammons Enterprises, Inc. ESOT. Sammons Enterprises, Inc. ESOT.	00000					AAFT-MSN 33486 Holdco LLC	DE	NIA	Acsal Holdco LLC	Ownership.	100.0	SEL ESOT	N	
00000	Sammons Enterprises, Inc. ESOT.	00000					AAFT-MSN 29573 LLC	DE	NIA	AAFT-MSN 29573 Holdco LLC	Ownership.	100.0	SEL ESOT	N	
00000	Sammons Enterprises, Inc. ESOT.	00000					AAFT-MSN 29574 LLC	DE	NIA	AAFT-MSN 29574 Holdco LLC	Ownership	100.0	SET ESOT	N	
00000	Sammons Enterprises, Inc. ESOT. Sammons Enterprises, Inc. ESOT. Sammons Enterprises, Inc. ESOT.	00000					AAFT-MSN 31163 LLC	DE	NIA	AAFT-MSN 31163 Holdco LLC	Ownership	100.0	SET ESOT	N	
00000	Sammons Enterprises, Inc. ESOT.	00000					AAFT-MSN 31167 LLC	DE	NIA	AAFT-MSN 31167 Holdco LLC	Ownership	100.0	SET ESOT	N	
00000	Sammons Enterprises, Inc. ESOT	00000					AAFT-MSN 33227 LLC	DE	NIA	AAFT-MSN 33227 Holdco LLC	Ownership	100.0	SEI ESOT	N	
00000	Sammons Enterprises, Inc. ESOL	00000					AAFT-MSN 33229 LLC	DE	NIA	AAFT-MSN 33229 Holdco LLC	Ownership	100.0	SEI ESOT	. N .	
00000	Sammons Enterprises, Inc. ESOT.	00000					AAFT-MSN 33321 LLC	DE	NIA	AAFT-MSN 33321 Holdco LLC	Ownership	100.0	SEI ESOT		
00000	Sammons Enterprises, Inc. ESOT.	00000					AAFT-MSN 33486 LLC	DE	NIA	AAFT-MSN 33486 Holdco LLC	Ownership	100.0	SEI ESOT		
										Guggenheim Credit Services,					
00000	Sammons Enterprises, Inc. ESOT.	00000					Lionel Investors LLC	DE	NIA	LLLC	. Management		SEI ESOT	. N .	
										Guggenheim Partners					
00000		00000						55		Investment Management		400.0	051 5007		
00000	Sammons Enterprises, Inc. ESOT.	00000					Guggenheim Energy LLC	DE	NIA	Holdings, LLC	Ownership	100.0	SEI ESOT	. N .	
00000	Commons Enternalism Los EDAT	00000	00 0700400				Guggenheim Energy Opportunities	P.F.	ALL A	Currents in Francis II C	Management : 4		CEL FOOT] ,]	
00000	Sammons Enterprises, Inc. ESOT.	UUUUU	26 - 2726468				Fund, LP	DE	NIA	Guggenheim Energy LLC	Management		SEI ESOT	. N .	
							Cuaranha im Laan Carviaca			Guggenheim Partners					
00000	Commons Enterprises Inc. FCOT	00000					Guggenheim Loan Services Company, LLC	DE	NIA	Investment Management	Ownership	100.0	SEI ESOT	l M	
00000	Sammons Enterprises, Inc. ESOT.	UUUUU					Guggenheim Loan Services	ן	N I A	Guggenheim Loan Services	Towner 2111b	100.0	OLI EOUI	- ^N -	
00000	Sammons Enterprises, Inc. ESOT.	00000	46-2093280				Company, Inc.	CA	NIA	Company, LLC	Ownership.	100.0	SEI ESOT	N	
00000	odininolis Litterprises, IIIc. ESUL	00000	70-2033200				. oonipany , 1116	on	N I W	Guggenheim Partners	10411019111b	100.0	OL 1 LOU1	-[JN]-	
							Guggenheim Transparent Value.			Investment Management					
00000	Sammons Enterprises, Inc. ESOT.	00000	26-3304818				Touggerine iii Transparent varue,	DE	NIA	Holdings, LLC	Ownership	99.5	SEI ESOT	N	
00000	odimiono Enterprises, me. Loui.	00000	20-000+010				Guggenheim Transparent Value.	JL			0 milor on 1 p		OL 1 LOV1	1	
00000	Sammons Enterprises, Inc. ESOT.	00000	26-3304818				III C	DE	NIA	GPIMH Sub, LLC	Management		SEI ESOT.	N	
30000	Cammono Enterprises, inc. Econ.	00000	20 000-010							Guggenheim Transparent Value,	I managomorr		OL: LOO!		
00000	Sammons Enterprises, Inc. ESOT.	00000	30-0268934				Transparent Value, L.L.C.	DE	NIA	LLC	Ownership.	100.0	SEI ESOT	N	
			1	1					4		1		1		

1																
Company Comp	1	2	3	4	5	6	7	8	9	10	11		13	14	15	16
Company Comp																
Code Code Congress Code Congress Code												(- 1 /				
Group Name																
Code Group Name																
April		0 11				0114										
Some Enterprises, Inc. 5011,0001. Co. 2-044882. Some Enterprises, Inc. 5011,0001. Some Enterprises, Inc. 5011,0001. Co. 2-044882. Some Enterprises, Inc. 5011,0001. Some Enterprises, Inc. 5011,0001. Some Enterprises, Inc. 5011,0001. Some Enterprises, Inc. 5011,0001. Some Enterprises, Inc. 5011,0001. Some Enterprises, Inc. 5011,0001. Solid Solid Some Enterprises, Inc. 5011,0001. Solid	Code	Group Name	Code	Number	RSSD	CIK	international)		Location	Entity	(Name of Entity/Person)	Influence, Other)	Percentage	Entity(les)/Person(s)	(Y/N)	
December Person	00000	Commons Enterprises Inc. ECOT	00000						IND	NIIA	Transparent Value I I C	Ownerchin	100.0	CEL ECOT	N	
October Company Comp	00000	Sammons Enterprises, Inc. Eson.	00000						UND	N I A	Transparent value, L.L.C	Owner Sirrp	100.0	SET ESUI	- JN	
Samos Enterprises Inc. \$501 (0000) 20-5833566. Sifere Inc. Bit All Suggester Artrors LLC Ownership 100 Set SST N State State Artrors Artrors LLC SST N State Artrors Artrors LLC SST N State Artrors Artro	00000	Sammons Enterprises Inc ESAT	00000	46-0438062					Sn.	NIA	Guaganhaim Partners IIC	Ownerchin	100.0	SEL ESOT	N	
Symmos Enterprises Inc. ST 00000 20-10/914 South Black free Agency L.C. SE N/A SSTree Inc. General N/A SSTREE Inc. Section N/A SSTREE Inc. Section N/A SSTREE Inc. Section N/A SSTREE Inc. Section N/A SSTREE Inc. SECTION N/A SSTREE Inc. SECTION N/A SSTREE Inc. SECTION N/A SSTREEN	00000	Sammons Enterprises Inc ESOT	00000					SRTree Inc					100.0	SEL ESOT	N	
Samons Enterprises Inc. 250 1000 25-2744448 Siggentheir Securities L.D. L.D	00000	Sammons Enterprises Inc. ESOT	00000	20-1101914				South Blacktree Agency IIC	DF				100.0	SEL ESOT	N .	
Samons Enterprises Inc. 250 1000 25-2744448 Siggentheir Securities L.D. L.D	00000	Sammons Enterprises Inc ESOT	00000	20-8738804									100.0	SEL ESOT	N N	
Samons Enterprises Inc. 250 1000 25-2744448 Siggentheir Securities L.D. L.D	00000	Sammons Enterprises, Inc. ESOT	00000												N N	
Samons Enterprises Inc. 250 1000 25-2744448 Siggentheir Securities L.D. L.D	00000	Sammons Enterprises, Inc. ESOT	00000					Links Holdings LLC			Guggenheim Manager, Inc.			SET ESOT	N .	
Octoon Samons Enterprises, Inc. EST Octo	00000	Sammons Enterprises, Inc. ESOT.	00000	52-2144448				Guggenheim Securities, LLC	DE	NIA	Links Holdings LLC	Ownership	100.0	SET ESOT		
		·														
Common Stretery Fises Inc. EST 00000 Common Stretery Fises Inc. EST 00000 Common Stretery Fises Inc. EST 00000 Common Stretery Fises Inc. EST 00000 Common Stretery Fises Inc. EST 00000 Common Stretery Fises Inc. EST 00000 Common Stretery Fises Inc. EST 00000 Common Stretery Fises Inc. EST 00000 Common Stretery Fises Inc. EST 00000 Common Stretery Fises Inc. EST 00000 Common Stretery Fises Inc. EST 00000 Common Stretery Fises Inc. EST 00000 Common Stretery Fises Inc. EST 00000 Common Stretery Fises Inc. EST 00000 Common Stretery Fises Inc. EST 00000 Common Stretery Fises Inc. EST 00000 Common Stretery Fises Inc. EST 00000 Common Stretery Fises Inc. EST 00000 Common Stretery Fises Inc. EST 00000 Common Stretery Fises Com	00000									NIA		Ownership				
	00000	Sammons Enterprises, Inc. ESOT.	00000	20 - 57 17 564					DE	N I A	Guggenheim Securities, LLC	Ownership	100.0	SET ESOT	. N	
Commons Enterprises Inc. EST Commons Enterprises Inc. EST Commons Enterprises Inc. EST Commons Enterprises Inc. EST Commons Enterprises Inc. EST Commons Enterprises Inc. EST Commons Enterprises Inc. EST Commons Enterprises Inc. EST Commons Enterprises Inc. EST Commons Enterprises Inc. EST Commons Enterprises Inc. EST Commons Enterprises Inc. EST Commons Enterprises Inc. EST																
Summors Enterprises, Inc. ESVI 00000 Sammors Enterprises, Inc. ESVI 000000 Sammors Enterprises, Inc. ESVI 0		Sammons Enterprises, Inc. ESOT.	00000						GBR				100.0	SEI ESOT	. N	
Samons Enterprises, Inc. ESDT 00000 Parfinors, LLC December 100.0 SET ESDT N	00000	Sammons Enterprises, Inc. ESOL	00000						JPN	N I A	Links GPJL Holdco, LLC	Ownership	100.0	SET ESOT	. N	
Suggenheim KBBD Partners Sunce Stot Colored Suggenheim KBBD Partners Sunce Stot Colored Sundan State Sundan St	00000		00000						DE				400 0	051 5007		
	00000	Sammons Enterprises, Inc. ESUL	00000						DE	NIA	Links Holdings LLC	Ownership	100.0	SET ESUL	N	
	00000	0	00000						ADE	NII A	Lists OKDI Haldas IIIO	0	50.0	051 5007		
D00000 Samons Enterprises, Inc. ESOT. (00000 35-2647677. Links PG/LL Holdoo, LLC. DE NIA Links Holdings LLC. Owership. 100.0 SELESOT N		Sammons Enterprises, Inc. ESUI.	00000	20 1120400									50.0	SET ESUI	. N	
Sammors Enterprises, Inc. ESUI, 000000, 26-0887880, Asset Consulting Group, LLC. DE NIA GWM Holdco, LLC. Ownership, 100.0 SEI ESUI NI	00000	Sammons Enterprises, Inc. ESUI.	00000						DE				100.0	OET EOUT	- N	
Sammors Enterprises, Inc. ESUI, 000000, 26-0887880, Asset Consulting Group, LLC. DE NIA GWM Holdco, LLC. Ownership, 100.0 SEI ESUI NI	00000	Sammons Enterprises, Inc. ESOI.	00000										00.5	SEL EQUI		
Sammors Enterprises, Inc. ESUI, 000000, 26-0887880, Asset Consulting Group, LLC. DE NIA GWM Holdco, LLC. Ownership, 100.0 SEI ESUI NI	00000	Sammons Enterprises, Inc. ESOT	00000						DF					SEL ESOT	N	
D00000 Sammons Enterprises, Inc. ES0T, 000000 98-1231727. GIA Europe Holdings, Ltd. CVM, NIA. GMM Holdco, LLC. Ownership. 100.0 SEI ES0T. N	00000	Sammons Enterprises, Inc. ESOT	00000									Ownershin	100.0	SEL ESOT	N	
D00000 Sammons Enterprises, Inc. ES0T, 000000 98-1231727. GIA Europe Holdings, Ltd. CVM, NIA. GMM Holdco, LLC. Ownership. 100.0 SEI ES0T. N	00000	Sammons Enterprises Inc FSOT	00000								GWM Holdco IIC	Ownership	100.0	SEL ESOT	N	
Commons Enterprises, Inc. ESOT Commons Enterprises, Inc. ESOT	00000	Sammons Enterprises Inc ESOT	00000					GIA Furope Holdings Ltd			GWM Holdco IIC	Ownership			N	
D00000 Sammons Enterprises, Inc. ESOT, 000000 98-1231263 (Europe) Limited. GBR NIA GIA Europe Holdings, Ltd. Ownership. 100.0 SE ESOT N	00000	Comment Litter privately 1110 2001.									10.000, 220	•o		02. 200		
Double	00000	Sammons Enterprises, Inc. ESOT.	00000	98 - 1231263					GBR	NIA	GIA Europe Holdings, Ltd	Ownership	100.0	SET ESOT	.lN	
D00000 Sammons Enterprises Inc. ESOT 00000 20-0158747 TEK Financial LLC DE NIA Guggenheim Partners LLC Ownership 99.5 SE ESOT N N O0000 Sammons Enterprises Inc. ESOT 00000 20-0158747 TEK Financial LLC DE NIA TEK Financial LLC Management SEI ESOT N N O0000 Sammons Enterprises Inc. ESOT 00000 20-3577179 SEI ESOT N O0000 Sammons Enterprises Inc. ESOT 00000 20-3577179 SEI ESOT N O0000 Sammons Enterprises Inc. ESOT 00000 20-3577179 TEM SEI ESOT N O0000 Sammons Enterprises Inc. ESOT 00000 20-3577179 TEM SEI SEOT N O0000 Sammons Enterprises Inc. ESOT 00000 20-3577179 TEM SEI SEOT N O0000 Sammons Enterprises Inc. ESOT 00000 30-3577179 TEM SEI SEOT N O0000 Sammons Enterprises Inc. ESOT 00000 30-3577179 TEM SEI SEOT N O0000 Sammons Enterprises Inc. ESOT 00000 30-3577179 TEM SEI SEOT N O0000 Sammons Enterprises Inc. ESOT 00000 74-3170540 TEM SEI SEOT N O0000 74-3170540 TEM SEI SEOT N O0000 74-3170540 TEM SEI SEOT N O0000 74-3170540 TEM SEI SEOT N O0000 74-3170540 TEM SEI SEOT SEI SEOT N O0000 74-3170540 TEM SEI SEOT SEI SEOT N O0000 TEM SEI SEOT SEI SEOT N O0000 TEM SEI SEOT SEOT SEI SEOT SEI SEOT SEOT SEI SEOT		' ´ .						Guggenheim Investment Advisors,		İ		· '				
D00000 Sammons Enterprises Inc. ES0T 00000 D00000 ES0T 000000 Sammons Enterprises Inc. ES0T 00		Sammons Enterprises, Inc. ESOT.	00000					LLČ	DE			Ownership	100.0	SEI ESOT		
Sammons Enterprises, Inc. ESUT 00000 41-2218591.	00000	Sammons Enterprises, Inc. ESOT	00000					TEK Financial, LLC	DE				99.5	SEI ESOT		
Sammons Enterprises, Inc. ESUT 00000 41-2218591.	00000	Sammons Enterprises, Inc. ESOT.	00000	20-0158747				TEK Financial, LLC	DE					SEI ESOT	. N	
Sammons Enterprises, Inc. ESUT 00000 41-2218591.	00000	Sammons Enterprises, Inc. ESOT.	00000					PLUS Funding IV, LLC						SEI ESOT	. N	
Sammons Enterprises, Inc. ESUT 00000 41-2218591.	00000	Sammons Enterprises, Inc. ESOT.	00000	20-3577179				GSF1, LLC			Guggenheim Partners, LLC		70.0	SET ESOT	. N	
00000 Sammons Enterprises Inc. ESUT 00000 74-3170540 Generation Financial Group LLC DE NIA Guggenheim Partners LLC Ownership 50.0 SEI ESUT NIA Convership 100.0 SEI ESUT NIA Convership	00000	Sammons Enterprises, Inc. ESUL	00000	20-35//1/9				GSF1, LLC	DE		Guggenheim Partners, LLC			SEI ESOI	. N	
00000 Sammons Enterprises Inc. ESUT 00000 74-3170540 Generation Financial Group LLC DE NIA Guggenheim Partners LLC Ownership 50.0 SEI ESUT NIA Convership 100.0 SEI ESUT NIA Convership	00000	Sammons Enterprises, Inc. ESUL	00000					JLX3, LLC	DE		Guggenheim Partners, LLC			SET ESOT	N	
00000 Sammons Enterprises Inc. ESUT 00000 74-3170540 Generation Financial Group LLC DE NIA Guggenheim Partners LLC Ownership 50.0 SEI ESUT NIA Convership 100.0 SEI ESUT NIA Convership	00000	Sammons Enterprises, Inc. ESUL	00000	20-35//1/9				GSF1, LLC			JLX3, LLC		30.0	SET ESUI	N	
00000. Sammons Enterprises, Inc. ESOT. 00000. 65-1276716. IPEX LLC. DE. NIA. IPEX LLC. Ownership. 100.0 SEI ESOT. N 00000. Sammons Enterprises, Inc. ESOT. 00000. Sammons Enterprises, Inc. ESOT. 00000. SEI ESOT. N 00000. Sammons Enterprises, Inc. ESOT. 00000. 27-0016233. CA. NIA. Generation Financial Group LLC. Ownership. 100.0 SEI ESOT. N 00000. Sammons Enterprises, Inc. ESOT. 00000. 27-0016233. CA. NIA. GMH, LLC. Ownership. 100.0 SEI ESOT. N 00000. Sammons Enterprises, Inc. ESOT. 00000. DE. NIA. Guggenheim Partners, LLC. Ownership. 100.0 SEI ESOT. N 00000. Sammons Enterprises, Inc. ESOT. 00000. DE. NIA. GPH Funding II, LLC. Ownership. 100.0 SEI ESOT. N 00000. Sammons Enterprises, Inc. ESOT. 00000. DE. NIA. GPH Funding II, LLC. Ownership. 100.	00000	Sammons Enterprises, Inc. ESUL	00000												- JN	
00000. Sammons Enterprises, Inc. ESOT. 00000. 65-1276716. IPEX LLC. DE. NIA. LLC. Ownership. 100.0 SEI ESOT. NIA. 00000. Sammons Enterprises, Inc. ESOT. 00000. Sammons Enterprises, Inc. ESOT. 00000. 27-0016233. LLC. CA. NIA. Generation Mortgage Company, LLC. DE. NIA. GFMH, LLC. Ownership. 100.0 SEI ESOT. NIA. 00000. Sammons Enterprises, Inc. ESOT. 00000. 27-0016233. CA. NIA. Grydenheim Partners, LLC. Ownership. 100.0 SEI ESOT. NIA. 00000. Sammons Enterprises, Inc. ESOT. 00000. CA. NIA. Guggenheim Partners, LLC. Ownership. 100.0 SEI ESOT. NIA. 00000. Sammons Enterprises, Inc. ESOT. 00000. CB. NIA. GUggenheim Partners Holdings, DE. NIA. GUggenheim Partners Holdings, NIA. GUggenheim Partners Holdings, NIA. GUggenheim Partners Holdings, NIA. GUggenheim Partners Holdings, NIA. GUggenheim Partners Holdings,	00000	Janimons Enterprises, Inc. ESUL	UUUUU	14-31/0540				Toeneration Financial Group LLC		N I A		ownership		DE1 E901	- ^N	
0000. Sammons Enterprises, Inc. ESOT. 00000. Sammons Enterprises, Inc. ESOT. 00000. 27-0016233. IPEX Services, LLC. DE. NIA. IPEX LLC. Ownership. 100.0 SEI ESOT. N. Ownership. SEI ESOT. N. Ownership. SEI ESOT. N. Ownership. SEI ESOT. N. Ownership. SEI ESOT. SEI ESOT. N. Ownership. SEI ESOT. SEI ESOT. SEI ESOT. SEI ESOT. SEI ESOT. SEI ESOT. SEI ESOT. SEI ESOT. SEI	00000	Sammone Enterprises Inc ESAT	00000	65 1276716				IDEV LLC	NE NE	NIA		Ownerchin	100.0	SET EGUT	N	
00000. Sammons Enterprises, Inc. ESOT 00000. Sammons Enterprises, Inc. ESOT 00000. Sammons Enterprises, Inc. ESOT 00000. Sammons Enterprises, Inc. ESOT 00000. Sammons Enterprises, Inc. ESOT 00000. Sammons Enterprises, Inc. ESOT 00000. Sammons Enterprises, Inc. ESOT 00000. Sammons Enterprises, Inc. ESOT 00000. DE NIA Guggenheim Partners, LLC. 0wnership 100.0 SEI ESOT NIA Guggenheim Partners, LLC. 0wnership 100.0 SEI ESOT NIA Guggenheim Partners, LLC. 0wnership 100.0 SEI ESOT NIA Guggenheim Partners Holdings, NIA		Sammone Enterprises Inc. ESUL	00000	100-12/0/10							IPEX IIC	Ownershin	100.0	SEL ESOT		
00000. Sammons Enterprises, Inc. ESOT. 00000. 27-0016233. LLC. CA. NIA GFMH, LLC. Ownership. 100.0 SEI ESOT. N. O0000. Sammons Enterprises, Inc. ESOT. 00000. Sammons Enterprises, Inc. ESOT. 00000. Sammons Enterprises, Inc. ESOT. 00000. Sel ESOT. NIA GPH Funding II, LLC. DE. NIA GPH Funding II, LLC. Ownership. 100.0 SEI ESOT.	00000	, odininolia Eliterpriada, 1110. E301.	00000						µ∟	1N1/A	LA LLU	0#1161 3111 P	100.0	OL1 L001	- N	
00000. Sammons Enterprises, Inc. ESOT. 00000. Sammons Enterprises, Inc. ESOT. 00000. Sammons Enterprises, Inc. ESOT. 00000. SEI ESOT. N. GPH Funding II, LLC. DE. NIA. GPH Funding II, LLC. Ownership. 100.0 SEI ESOT. N. Guggenheim Partners Holdings,	00000	Sammons Enterprises Inc ESOT	00000	27-0016233					CA	NIA	GEMH IIC	Ownership	100.0	SEL ESOT	N	
00000. Sammons Enterprises, Inc. ESOT. 00000.		Sammons Enterprises, Inc. FSOT	00000					GPH Funding II. LLC		1 NIA	Guggenheim Partners, LLC		100 0	SEL ESOT	, N	
Guggenheim Partners Holdings,		Sammons Enterprises, Inc. ESOT	00000					GPH Funding I, LLC		NIA	GPH Funding II, LLC		100.0	SET ESOT.	N	
	00000	Sammons Enterprises, Inc. ESOT.	00000					LLC	DE	NIA	GPH Funding I, LLC	Ownership	100.0	SEI ESOT	N	

1	2	3	4	5	6	7	8	9	10	11	12	13	14	15	16
						Name of					Type of Control				
						Securities					(Ownership,				
						Exchange if			Relationship		Board,	If Control is		Is an SCA	
		NAIC				Publicly	Names of		to		Management,	Ownership		Filing	
Group		Company	. ID	Federal		Traded (U.S. or		Domiciliary		Directly Controlled by	Attorney-in-Fact,	Provide	Ultimate Controlling	Required?	
Code	Group Name	Code	Number	RSSD	CIK	International)	Or Affiliates	Location	Entity	(Name of Entity/Person)			Entity(ies)/Person(s)	(Y/N)	*
00000	Sammons Enterprises, Inc. ESOT.	00000	46-5629811				GPM: Fundrise, LLC	DE	NIA	Guggenheim Capital, LLC	Ownership	100.0	SET ESOT	N	
00000	Sammons Enterprises, Inc. ESUI	00000	36-4482919 26-0745813				Guggenheim Payroll Agent, LLC GC Parent Holdings, LLC	DEDE.	NIANIA	Guggenheim Capital, LLC	Ownership	100.0	SEI ESOTSEI ESOT		
00000	Sammons Enterprises, Inc. ESOT. Sammons Enterprises, Inc. ESOT. Sammons Enterprises, Inc. ESOT.	00000	36-4917915				GRREP Holdings, LLC	DE	NIA	Guggenheim Capital, LLC	Ownership Ownership	00.5	SET ESOT	JN .	
00000	Commons Enterprises, Inc. ESUI	00000	36-4917915				GRREP Holdings, LLC	DE	NIA	Guggenheim Manager, Inc	Management	99.3	SET ESOT		
00000	Sammons Enterprises, Inc. ESUI.	00000	90-0593190				Cainhoy Land & Timber, LLC	DE	NIA	GC Parent Holdings, LLC	Ownership	65.5	SET ESOT	NI	
00000	Sammons Enterprises, Inc. ESOT. Sammons Enterprises, Inc. ESOT. Sammons Enterprises, Inc. ESOT. Sammons Enterprises, Inc. ESOT. Sammons Enterprises, Inc. ESOT.	00000	90-0393190				Seven Sticks, LLC	SC	NIA	Cainhoy Land & Timber, LLC	Ownership	100.0	SET ESOT	N	
00000	Sammons Enterprises Inc ESOT	00000	20-8818434				GFPID, LLC	DE	NIA	GC Parent Holdings, LLC	Ownership	40.0	SET ESOT	N N	
00000	Sammons Enterprises Inc ESOT	00000	98-0545986				GFPIC, L.P.	CYM	NIA	GFPID, LLC	Ownership	34.5	SET ESOT	N N	
00000	Sammons Enterprises Inc FSOT	00000	98-0545987				GGIC, Ltd.	CYM	NIA	GFPIC, L.P.	Ownership.	75.6	SET ESOT.	N	
00000	Sammons Enterprises Inc FSOT	00000	00 00 10001				GGIC KTI Holdings Ltd	CYM	NIA	GGIC Ltd	Ownership	100 0	SEI ESOT	N	
00000	Sammons Enterprises. Inc. ESOT.	00000					GFP Green Inc.	CYM	NIA	GGIC. Ltd.	Ownership	100.0	SEL ESOT	N	
00000	Sammons Enterprises, Inc. ESOT.	00000	26 - 1197465				GFP Peru Dunas Holdings, Inc	CYM	NIA	IGGIC Itd	Ownership	100.0	SEL ESOT	N	
00000	Sammons Enterprises, Inc. ESOT.	00000					GGIC Greenbacker Funding Ltd	CYM	NIA	GGIC, Ltd.	Ownership	100.0	ISEL ESOT	N	
00000	Sammons Enterprises, Inc. ESOT	00000					GGIC IIP Holdings, L.P	CYM	NIA	GGIC, LtdGGIC IIP Holdings Ltd	Management		SEI ESOT	N	
00000	Sammons Enterprises, Inc. ESOT	00000					GGIC IIP Holdings, L.P	CYM	NIA	IGGIC, Ltd.	Ownership	85.7	SET ESOT	N.	
00000	Sammons Enterprises, Inc. ESUI. Sammons Enterprises, Inc. ESUT. Sammons Enterprises, Inc. ESUT. Sammons Enterprises, Inc. ESUT. Sammons Enterprises, Inc. ESUT. Sammons Enterprises, Inc. ESUT. Sammons Enterprises, Inc. ESUT. Sammons Enterprises, Inc. ESUT. Sammons Enterprises, Inc. ESUT. Sammons Enterprises, Inc. ESUT.	00000					Franklin Park (Čyprus) Limited	CYP	NIA	GGIC IIP Holdings LP	Ownership	100.0	SEI ESOT	N	
00000	Joannions Litterprises, inc. Loui-	00000					GGIC IIP Holdings Ltd	CYM	NIA	GGIC, Ltd.	Ownership	100.0	SEI ESOT	N .	
00000	Sammons Enterprises, Inc. ESOT.	00000	39-2080411				GGIC Manager, LLC	DE	NIA	GGIC, Ltd.	Ownership	100.0	SEI ESOT	N .	
			00.0040004				Guggenheim Golf Properties	5-					051 5007	ll	
00000	Sammons Enterprises, Inc. ESOT.	00000	20-3310881				Investor, LLC	DE	NIA	GC Parent Holdings, LLC	Ownership	99.5	SEI ESOT	N .	
00000	0	00000	00.0040004				Guggenheim Golf Properties	DE	NII A	O	M 4		SEI ESOT		
00000	Sammons Enterprises, Inc. ESOT.	00000	20-3310881				Investor, LLC	DE	NIA	Guggenheim Manager, Inc Guggenheim Golf Properties	Management		SET ESUI	N	
00000	Sammons Enterprises, Inc. ESOT	00000	20-4669817				Guggenheim-Nicklaus Fund I, Ltd.	FL.	NIA	Investor, LLC	Ownership	90 5	SEI ESOT.	N.	
00000	. Sammons Enterprises, The. ESUL	00000	20-4009017				Guggenheim-Nicklaus Fund I,	FL	N I A	Investor, LLC	. Owner Sirip	09.0	SET ESUI	JN -	
00000	Sammons Enterprises, Inc. ESOT.	00000	20 4660917				Ltd.	FL	NIA	GN Fund I, LLC	Management		SET ESOT	N	
00000	Joannions Enterprises, Inc. Loui.	00000	20-4003017				Ltu		N 1 /	Guggenheim Nicklaus Partners,	. management		OL1 L001		
00000	Sammons Enterprises, Inc. ESOT.	00000	20-8144058				GNP-BA, LLC	FL	NIA	luč	Ownership	100 0	SEI ESOT	N	
00000	Sammons Enterprises, Inc. ESOT.		98-0535371				GNP-BA S.R.L.	ARG	NIA	GNP-BA, LLC.	Ownership.	95.0	SET ESOT	N	
00000							Guggenheim Nicklaus Partners,			J., 220			02. 200		
00000	Sammons Enterprises, Inc. ESOT.	00000	20-3160999				LLC	DE	NIA	GC Parent Holdings, LLC	Ownership	70.0	SEI ESOT	N .	
										Guggenheim-Nicklaus Fund I,					
00000	Sammons Enterprises, Inc. ESOT.	00000	20-5737003				GNP-IC, LLC	DE	NIA	Ltď	Ownership	100.0	SEI ESOT	N	
		j								Guggenheim-Nicklaus Fund I,		1			
00000	Sammons Enterprises, Inc. ESOT.	00000	20-8392416				GNP-MR, LLC	ID	NIA	Ltd	Ownership	100.0	SEI ESOT	N .	
							Carmocela Investimentos								
							Imobiliarios e Turisticosm	507	l	0.05 405 44.0		100 -	051 5007		
00000	Sammons Enterprises, Inc. ESOT	00000					Unipessoal, Lda	PRT	NIA	GNP-MR, LLC	Ownership	100.0	SEI ESOT	N .	
00000	0 5.4 5.6.	00000	00 4000000				ON Freed L. LLO			Guggenheim Nicklaus Partners,	0	400 0	051 5007		
00000	Sammons Enterprises, Inc. ESOT. Sammons Enterprises, Inc. ESOT.	00000	20-4669663				GN Fund I, LLC	FL	NIA	LLC.	Ownership	1100.0	SEI ESOT	N	
00000	Sammons Enterprises, Inc. ESUI.	00000	27 - 1493411 20 - 8716009				GDP - Pilara Lotes, LLC	DE DE	NIA	GC Parent Holdings, LLC	Ownership	100.0	SEI ESOT	N	
00000	Sammons Enterprises, Inc. ESOT. Sammons Enterprises, Inc. ESOT.	00000	20-8716009				GC Pilar Golf Investment, LLC Pilar Holdings, LLC	 FL		GC Parent Holdings, LLC	Ownership	U. UUI	ISET ESUT		
00000	Joannions Litterprises, IIIC. ESUI.	00000	20 °0 144 130				i i i ai TioTuTilys, LLG	J L	N I M	Guggenheim Nicklaus Partners.	Ownersinp		OL1 LOUI	JN -	
00000	Sammons Enterprises, Inc. ESOT.	00000	20-8144136				Pilar Holdings, LLC	FL	NIA	LLC	Management		SEI ESOT.	N	
00000	Sammons Enterprises, Inc. ESOT.	00000	20 01-7100				Toledo-MNG, LLC	DE	NIA	GC Pilar Golf Investment, LLC	Ownership	90.6	SET ESOT	N .	
	Sammons Enterprises, Inc. ESOT	00000					Toledo-SLS, LLC.	DE	NIA	GC Pilar Golf Investment, LLC	Ownership	90.6	SET ESOT	N	
30000	100 E001.						1.0.000 000, 200	ا	4	100	1	1	102. 2001	1	

					•				1 10		1 40	1 10			
1	2	3	4	5	6	7 Name of Securities	8	9	10	11	12 Type of Control (Ownership,	13	14	15	16
						Exchange if			Relationship		` Board,	If Control is		Is an SCA	
Group		NAIC Company	ID	Federal		Publicly Traded (U.S. or	Names of Parent. Subsidiaries	Domiciliary	to Reporting	Directly Controlled by	Management, Attorney-in-Fact,	Ownership Provide	Ultimate Controlling	Filing Required?	
Code	Group Name	Code	Number	RSSD	CIK	International)	Or Affiliates	Location	Entity	(Name of Entity/Person)	Influence, Other)		Entity(ies)/Person(s)	(Y/N)	*
00000	Commons Enterprises Inc ESOT	00000	20-2035275				Guggenheim Retail Real Estate Partners. LLC	DE	NIA	CDDED Holdings IIC	Ownership	100.0	SEI ESOT	N	
00000	Sammons Enterprises, Inc. ESOT.	00000	20-2033273				Guggenheim Development		NIA	GRREP Holdings, LLC Guggenheim Retail Real Estate	ownership	100.0	SEI ESUI	. JN	
00000	Sammons Enterprises, Inc. ESOT.	00000	80-0586065				Services, LLC	DE	NIA	Partners, LLC	Ownership	100.0	SEI ESOT	N	
00000	Sammons Enterprises, Inc. ESOT.	00000					West Coast QSR Acquisitions,	DE	NIA	Guggenheim Development Services, LLC	Ownership	100.0	SEI ESOT	N	
00000	Caminons Enterprises, Inc. Esci.	00000					Java Acquisition Company 0013,		N I //	Guggenheim Retail Real Estate					
00000	Sammons Enterprises, Inc. ESOT.	00000	20-5132465				LLC	DE	NIA	Partners, LLC	Ownership	100.0	SEI ESOT	N	
00000	Sammons Enterprises, Inc. ESOT	00000	20-3475826				Java Acquisition Company 0031,	DE	NIA	Guggenheim Retail Real Estate Partners, LLC	Ownership.	100 0	SEI ESOT	N	
	' '						Java Acquisition Company 0049,			Guggenheim Retail Real Estate	0 W1101 0111 P				
00000	Sammons Enterprises, Inc. ESOT.	00000	20 - 3475413				LLC	DE	NIA	Partners, LLC	Ownership	100.0	SEI ESOT		
00000	Sammons Enterprises, Inc. ESOT.	00000	85-3718197				JL Ada 1846. LLC	DE	NIA	Partners. LLC	Ownership	100.0	SEI ESOT	N	
	' '									Guggenheim Retail Real Estate	İ '				
00000	Sammons Enterprises, Inc. ESOT.	00000	85-1946518				JL Bedford 1458, LLC	DE	NIA	Partners, LLC	Ownership	100.0	SEI ESOT	. N	
00000	Sammons Enterprises, Inc. ESOT.	00000	85-4816890				JL Beloit 1365, LLC	DE	NIA	Partners, LLC	Ownership	100.0	SEI ESOT	N	
00000	0	00000						DE	ALL A	Guggenheim Retail Real Estate		400.0	051 5007	NI NI	
00000	Sammons Enterprises, Inc. ESOT.	00000					JL Cape Girardeau 1502, LLC	DE	NIA	Partners, LLC	Ownership	100.0	SEI ESOT		
00000	Sammons Enterprises, Inc. ESOT.	00000	86 - 1489005				JL Chattanooga 1491, LLC	DE	NIA	Partners. LLC	Ownership	100.0	SEI ESOT	N	
00000	Sammons Enterprises, Inc. ESOT.	00000					JL Chickasha 1476. LLC	DE	NIA	Guggenheim Retail Real Estate Partners. LLC	Ownership	100.0	SEI ESOT	N	
00000	Janimons Litterprises, Inc. Loui.	00000					JE CITICKASIIA 1470, ELC		N I A	Guggenheim Retail Real Estate	. Owner Sirrp				
00000	Sammons Enterprises, Inc. ESOT.	00000	85-3119460				JL Corpus Christi 1454, LLC	DE	NIA	Partners, LLC	Ownership	100.0	SEI ESOT	N	
00000	Sammons Enterprises, Inc. ESOT.	00000	85-2959604				JL Cortlandville 1462. LLC	DE	N I A	Guggenheim Retail Real Estate Partners. LLC	Ownership	100 0	SEI ESOT	N	
00000	' '						, , , , , , , , , , , , , , , , , , , ,			Guggenheim Retail Real Estate					
00000	Sammons Enterprises, Inc. ESOT.	00000	84-3735577				JL Delavan 1363, LLC	DE	NIA	Partners, LLC	Ownership	100.0	SEI ESOT	. N	
00000	Sammons Enterprises, Inc. ESOT.	00000					JL Evansville 1459, LLC	DE	NIA	Partners, LLC.	Ownership	100.0	SEI ESOT	N	
	·		05 0054047					DE		Guggenheim Retail Real Estate		400.0	051 5007		
00000	Sammons Enterprises, Inc. ESOT.	00000	85-2951317				JL Fort Worth 834, LLC	DE	NIA	Partners, LLC	Ownership	100.0	SEI ESOT	N	
00000	Sammons Enterprises, Inc. ESOT.	00000	84-3839771				JL Fort Worth 1393, LLC	DE	NIA	Partners, LLC	Ownership	100.0	SEI ESOT		
00000	Sammons Enterprises, Inc. ESOT	00000	85-1959322				JL Frankfort 1460. LLC	DE	NIA	Guggenheim Retail Real Estate Partners. LLC	Ownership	100.0	SEI ESOT	NI NI	
	' '		UJ						IN I W	Guggenheim Retail Real Estate	. Owner 2111h				
00000	Sammons Enterprises, Inc. ESOT.	00000	84-4966066				JL Georgetown 1407, LLC	DE	NIA	Partners, LLC	Ownership	100.0	SEI ESOT	N	
00000	Sammons Enterprises, Inc. ESOT.	00000	85 - 1359820				JL Jeffersonville 1440. LLC	DE	NIA	Guggenheim Retail Real Estate Partners. LLC	Ownership	100.0	SEI ESOT	N	
	' '		00 10000£0	-			,			Guggenheim Retail Real Estate	· '			- JN	
00000	Sammons Enterprises, Inc. ESOT.	00000					JL Lake Hallie 1434, LLC	DE	NIA	Partners, LLC	Ownership	100.0	SEI ESOT	N	
00000	Sammons Enterprises, Inc. ESOT.	00000	85-2455259				JL Machesney Park 1388, LLC	DE	NIA	Guggenheim Retail Real Estate Partners, LLC	Ownership	100.0	SEI ESOT.	N	
	·						,			Guggenheim Retail Real Estate	· '				
00000	Sammons Enterprises, Inc. ESOT.	00000	84-3705866	<u>. </u>			JL Manitowoc 1257, LLC	DE	NIA	Partners, LLC	Ownership	100.0	SEI ESOT	.[N]	

1	2	3	4	5	6	7	8	9	10	11	12	13	14	15	16
						Name of Securities					Type of Control (Ownership.				
						Exchange if			Relationship		Board.	If Control is		Is an SCA	
		NAIC				Publicly	Names of		to		Management,	Ownership		Filing	
Group		Company	ID	Federal		Traded (U.S. or		Domiciliary		Directly Controlled by	Attorney-in-Fact,	Provide	Ultimate Controlling		
Code	Group Name	Code	Number	RSSD	CIK	International)	Or Affiliates	Location	Entity	(Name of Entity/Person)	Influence, Other)	Percentage	Entity(ies)/Person(s)	(Y/N)	*
										Guggenheim Retail Real Estate				l	
00000	Sammons Enterprises, Inc. ESOT.	00000	85-2356877				JL New Hartford 1463, LLC	DE	NIA	Partners, LLC.	Ownership	100.0	SEI ESOT	N	
00000	Sammons Enterprises, Inc. ESOT.	00000	85-2710328				JL Nixa 1386, LLC	DE	NIA	Guggenheim Retail Real Estate Partners, LLC	Ownership.	100.0	SEI ESOT	N	
00000	Camillons Enterprises, Inc. Econ.	00000	03-27 10320				SE NIXA 1500, EEG	VL		Guggenheim Retail Real Estate	Owner strip	100.0	JOL 1 LOUT	JN	
00000	Sammons Enterprises, Inc. ESOT.	00000	85-2698206				JL Owensboro 1461. LLC	DE	NIA	Partners. LLC	Ownership	100.0	SEI ESOT	l N	
	·						, , , , , , , , , , , , , , , , , , , ,			Guggenheim Retail Real Estate	'				
00000	Sammons Enterprises, Inc. ESOT.	00000	85-4158299				JL Rockford 1428, LLC	DE	NIA	Partners, LLC	Ownership	100.0	SEI ESOT	. N	
00000	0	00000	04 4004070				H 0 1	DE	NII A	Guggenheim Retail Real Estate	Owner and his	400.0	051 5007		
00000	Sammons Enterprises, Inc. ESOT.	00000	84-4994372				JL Springfield 1433, LLC	DE	NIA	Partners, LLC	Ownership	100.0	SEI ESOT		
00000	Sammons Enterprises, Inc. ESOT.	00000					JL Springfield 1495, LLC	DE	NIA	Partners. LLC	Ownership	100.0	SET ESOT	N	
00000	cammons Enterprises, me. 2001.	00000					0p1 mg1 for a 1400, E20			Guggenheim Retail Real Estate					
00000	Sammons Enterprises, Inc. ESOT.	00000	32-0554458				Lansing 824 Retail, LLC	DE	NIA	Partners, LLC	Ownership	100.0	SET ESOT	N	
	_ `									Guggenheim Retail Real Estate				1	
00000	Sammons Enterprises, Inc. ESOT.	00000	36 - 4776739				SB Newington 433, LLC	DE	NIA	Partners, LLC	Ownership	100.0	SEI ESOT	N	
00000	Sammons Enterprises, Inc. ESOT.	00000	84-4305239				SE Napa 1279, LLC	DE	NIA	Guggenheim Retail Real Estate Partners, LLC	Ownership.	100.0	SEI ESOT	N N	
00000	Sammons Enterprises, mc. Eson.	00000	04-4303239				. SE Napa 1279, LLC		NIA	Guggenheim Retail Real Estate	Ownersinp	100.0	OE1 EOU1	- JN	
00000	Sammons Enterprises, Inc. ESOT.	00000	37 - 1912667				SE Orangevale 1223, LLC	DE	NIA	Partners. LLC	Ownership	100 0	SEI ESOT	l N	
00000	2.11.0. p. 1.000 ; 11.01 200 ;	00000	0. 10.2001							Guggenheim Retail Real Estate	• ************************************				
00000	Sammons Enterprises, Inc. ESOT.	00000	85-1403507				SE Stockton 1394, LLC	DE	NIA	Partners, LLC	Ownership	100.0	SET ESOT	N	
00000		00000	00.0040000					DE.		Guggenheim Retail Real Estate		400.0	051 5007		
00000	Sammons Enterprises, Inc. ESOT.	00000	38-3940929				Stonebridge Investors III, LLC	DE	NIA	Partners, LLCStonebridge Investors III,	Ownership	100.0	SEI ESOT	- N	
00000	Sammons Enterprises, Inc. ESOT	00000					National Brand Investors I, LLC.	DE	NIA	LLC	Management .		SEI ESOT.	N	
00000	Cammono Enterprisos, me. 2001.	00000					That fortal Brand Hivostoro 1, 220.			Stonebridge Investors III,	managomorre			1	
00000	Sammons Enterprises, Inc. ESOT.	00000	46-4285653				Retail Investors III, LLC	DE	N I A	LLC	Management		SE1 ES0T	N	
	_ `									Guggenheim Life and Annuity				1 .1	
00000	Sammons Enterprises, Inc. ESOT.		46 - 4285653				Retail Investors III, LLC	DE	NIA	Company	Ownership		SEI ESOT	N	
00000	Sammons Enterprises, Inc. ESOT.	00000	32-0507993 32-0508568				FD Orange Beach 859, LLCNE Lewiston 820, LLC	DE DE	NIA NIA	Retail Investors III, LLC Retail Investors III, LLC	Ownership Ownership	100.0	SEI ESOT	N	
00000	Sammons Enterprises, Inc. ESOT. Sammons Enterprises, Inc. ESOT.	00000	61-1806677				GW Phoenix 799, LLC.	DE	NIA	Retail Investors III, LLC	Ownership	100.0	SET ESOT		
00000	Sammons Enterprises, Inc. ESOT.	00000	38-3922242				NC Lincolnshire 624, LLC	DE	NIA	Retail Investors III, LLC	Ownership	100.0	SET ESOT	N	
00000	Sammons Enterprises, Inc. ESOT.	00000	37 - 1754019				NC Little Rock 642, LLC	DE	NIA	Retail Investors III, LLC	Ownership	100.0	SET ESOT	N	
00000	Sammons Enterprises, Inc. ESOT.	00000	90 - 1036369				NC Naperville 623, LLC	DE	NIA	Retail Investors III, LLC	Ownership	100.0	SEI ESOT	N	
00000	Sammons Enterprises, Inc. ESOT.	00000	68-0683773				NC San Antonio 628, LLC	DE	NIA	Retail Investors III, LLC	Ownership	100.0	SEI ESOT	. N	
00000	Sammons Enterprises, Inc. ESOT.	00000	35-2645909				SC-H Elizabethtown 1292. LLC	DE	NIA	Guggenheim Retail Real Estate Partners. LLC	Ownership.	100.0	SEI ESOT	N.	
00000	oanimons Enterprises, inc. ESUL	00000	3J-2043909				SU-II ETTZADE(II(UWII 1292, ELU	ν⊏	NIA	Guggenheim Retail Real Estate	Ownersurb	100.0	OLI EOUI	- IN	
00000	Sammons Enterprises, Inc. ESOT.	00000	32-0584139				SC-H Louisville 1262. LLC	DE	N I A	Partners. LLC	Ownership	100.0	SET ESOT	N	
							, , , , , , , , , , , , , , , , , , , ,			Guggenheim Retail Real Estate	× * · · · F				
00000	Sammons Enterprises, Inc. ESOT.	00000	32-0584294				SC-H Madison 1261, LLC	DE	NIA	Partners, LLC	Ownership	100.0	SEI ESOT		
		00000	00 4000570				00 11 N 11 N 1004 110	DE.		Guggenheim Retail Real Estate		400.0	051 5007	I	
00000	Sammons Enterprises, Inc. ESOT.	00000	38-4099578				SC-H North Vernon 1291, LLC	DE	NIA	Partners, LLC	Ownership	100.0	SEI ESOT	- N	
00000	Sammons Enterprises, Inc. ESOT.	00000	32-0584526				SC-H Scottsburg 1268, LLC	DF	NIA	Guggenheim Retail Real Estate Partners. LLC	Ownership.	100 0	SET ESOT	N	
	Sammons Enterprises, Inc. ESOT.		38-4096359				SE Sacramento 1224, LLC	DE	NIA	Retail Investors III, LLC	Ownership		SEI ESOT	N .	
				1			1		· ···········	,,	1		1	·1 ···································	

											•				
1	2	3	Ι 4	5	6	7	8	9	10	11	12	13	14	15	16
'	_	J 3	7		0	Name of	ľ		10	''	Type of Control	13	14	15	10
						Securities					(Ownership,				
						Exchange if			Relationship		Board,	If Control is		Is an SCA	
		NAIC				Publicly	Names of		to		Management,	Ownership		Filing	
Group		Company	ID	Federal		Traded (U.S. or	Parent, Subsidiaries	Domiciliary	Reporting	Directly Controlled by	Attorney-in-Fact,	Provide	Ultimate Controlling	Required?	
Code	Group Name	Code	Number	RSSD	CIK	International)	Or Affiliates	Location	Entity	(Name of Entity/Person)	Influence, Other)		Entity(ies)/Person(s)	(Y/N)	*
00000	Sammons Enterprises, Inc. ESOT.	00000	32-0582430				SE Union City 1247, LLC	DE	NIA	Retail Investors III, LLC	Ownership	100.0	SET ESOT	N .	
										Guggenheim Retail Real Estate					
00000	Sammons Enterprises, Inc. ESOT.	00000	61-1879383				TCFBK Richton Park 866, LLC	DE	NIA	Partners, LLC	Ownership	100.0	SEI ESOT	N .	
00000		00000	37 - 1872507				TLEXP Ellisville 926, LLC	DE	NIA	Retail Investors III, LLC	Ownership	100.0	SEI ESOT	N .	
00000	Sammons Enterprises, Inc. ESOT.	00000	36-4915976				TLEXP Kansas City 1250, LLC	DE	NIA	Retail Investors III, LLC	Ownership	100.0	SEI ESOT	N .	
00000	Sammons Enterprises, Inc. ESOT. Sammons Enterprises, Inc. ESOT.	00000	30-1140283				TLEXP Overland Park 978, LLC	DE	NIA	Retail Investors III, LLC	Ownership	100.0	SEI ESOT	N .	
00000	Sammons Enterprises, Inc. ESUI.	00000	38-4051268				TLEXP St. Peters 899, LLC	DEDE.	NIA	Retail Investors III, LLC	Ownership		SEI ESOTSEI ESOT	N .	
00000	Sammons Enterprises, Inc. ESOT Sammons Enterprises, Inc. ESOT	00000	38-4093611 35-2553419				TLEXP St. Peters 1200, LLC GM Lansing 824, LLC	DE	NIA NIA	Retail Investors III, LLC Retail Investors III, LLC	Ownership Ownership	100.0	SET ESOT	JN .	
00000	Sammons Enterprises, Inc. ESOT.	00000	84-2619926				JL Appleton 980, LLC.	DE	NIA	Retail Investors III, LLC	Ownership	100.0	SET ESOT	JN .	
00000	Sammons Enterprises, Inc. ESOT.	00000	84-3526145	-			JL Bentonville 1412, LLC	DE	NIA	Retail Investors III, LLC	Ownership	100.0	SET ESOT	JN .	
00000	Sammons Enterprises, Inc. ESOT.	00000	85-1376573				JL Cypress 821, LLC	DE	NIA	Retail Investors III, LLC	Ownership	100.0	SET ESOT		
00000	Sammons Enterprises, Inc. ESOT.	00000	84-4422043				JL Cypress 894, LLC	DE	NIA	Retail Investors III, LLC	Ownership	100.0	SET ESOT	N	
00000	Commons Enterprises, me. 2001.	00000	0+ ++220+0				UE 0yp1033 004, EE0			Guggenheim Retail Real Estate	0 #1101 0111 p		021 2001		
00000	Sammons Enterprises, Inc. ESOT.	00000	84-3800257				JL Dripping Springs 1369, LLC	DE	NIA	Partners, LLC.	Ownership	100_0	SET ESOT	N	
00000	Sammons Enterprises, Inc. ESOT.	00000	36-4916316				JL Hamburg 1301, LLC	DE	NIA	Retail Investors III, LLC	Ownership		SET ESOT.	N	
00000	Sammons Enterprises, Inc. ESOT	00000	84-3612315				JL Huntley 797, LLC	DE	NIA	Retail Investors III, LLC	Ownership	100.0	SET ESOT.	N	
00000	Sammons Enterprises, Inc. ESOT	00000	84-2633589				JL Irondequoit 1252, LLC	DE	NIA	Retail Investors III, LLC	Ownership.	100.0	ISEL ESOT	N	
00000	Sammons Enterprises, Inc. ESOT	00000	84-3582527				JL Joplin 1391, LLC	DE	NIA	Retail Investors III, LLC	Ownership	100.0	SET ESOT	N .	
00000	Sammons Enterprises, Inc. ESOT. Sammons Enterprises, Inc. ESOT.	00000	37 - 1911317				JL Katy 916, LLC	DE	NIA	Retail Investors III, LLC	Ownership	100.0	SET ESOT	N	
00000	Sammons Enterprises, Inc. ESOT.	00000	84-2639102				JL Milwaukee 1397, LLC	DE	NIA	Retail Investors III, LLC	Ownership	100.0	SET ESOT	N	
00000	Sammons Enterprises. Inc. ESOT.	00000	84-3512756				JL Nicholasville 1389, LLC	DE	NIA	Retail Investors III, LLC	Ownership	100.0	SET ESOT	N .	
00000	Sammons Enterprises, Inc. ESOT.	00000	84-2655056				JL Normal 1378, LLC	DE	NIA	Retail Investors III, LLC	Ownership	100.0	SEI ESOT	N .	
00000	Sammons Enterprises, Inc. ESOT.	00000	84-2678796				JL Plover 1320, LLC.	DE	NIA	Retail Investors III, LLC	Ownership	100.0	SEI ESOT	N .	
00000	Sammons Enterprises, Inc. ESOT.	00000	85 - 1457200				JL Porter 1414, LLC	DE	N! A	Retail Investors III, LLC	Ownership	100.0	SEI ESOT	N .	
00000	Sammons Enterprises, Inc. ESOT.	00000	84-3793426				JL Princeton 1332, LLC	DE	NIA	Retail Investors III, LLC	Ownership		SEI ESOT	N .	
00000	Sammons Enterprises, Inc. ESOT. Sammons Enterprises, Inc. ESOT.	00000	84-2684887				JL Providence Village 1239, LLC.	DE	NIA	Retail Investors III, LLC	Ownership		SEI ESOT	N .	
00000	Sammons Enterprises, Inc. ESOT.	00000	84-3687299 84-2701309				JL Rib Mountain 1319, LLC	DE	NIA	Retail Investors III, LLC	Ownership	100.0	SEI ESOT		
00000	Sammons Enterprises, Inc. ESOT.	00000	84-3768363				JL Romeoville 1318, LLC JL Somers 1403, LLC	ו DE	N I A	Retail Investors III, LLC Retail Investors III, LLC	Ownership Ownership.	100.0	SET ESOT		
00000	Sammons Enterprises, Inc. ESOT.	00000	84-3626820				JL Spring 1384, LLC	DE	NTA	Retail Investors III, LLC	Ownership	100.0	SET ESOT		
00000	Sammons Enterprises, Inc. ESOT.	00000	84-3568404				JL Spring 1364, ELC	DE	NIA	Retail Investors III, LLC	Ownership	100.0	SET ESOT	N	
00000	Sammons Enterprises, Inc. ESOT.	00000	84-3599745				JL Sycamore 1379, LLC	DE	NIA	Retail Investors III, LLC	Ownership	100.0	SEI ESOT	N N	
00000	Sammons Enterprises, Inc. ESOT.	00000	84-3541018				JLSB Fort Smith 1405. LLC	DE	NIA	Retail Investors III, LLC	Ownership.		SET ESOT	N N	
00000	- Commond 2.1(c) p. 1000 ; 2001;		01 0011010				Stonebriar JL Grand Chute 1216.				o		02.1 200.		
00000	Sammons Enterprises, Inc. ESOT.	00000	83-4499720				LLC	DE	NIA	Retail Investors III, LLC	Ownership	100.0	SET ESOT	N	
							Stonebriar JL Henrietta 1273.								
00000	Sammons Enterprises, Inc. ESOT.		84-2184075				LLC	DE	NIA	Retail Investors III, LLC	Ownership		SET ESOT	N	
00000	Sammons Enterprises, Inc. ESOT	00000	83-4520285				Stonebriar JL Muskego 1263, LLC.	DE	NIA	Retail Investors III, LLC	Ownership		SET ESOT	N	
00000	Sammons Enterprises, Inc. ESOT	00000	36-4464896				Guggenheim Services, LLC	DE	NIA	Guggenheim Capital, LLC	Ownership	99.5	SEI ESOT	N .	
00000	Sammons Enterprises, Inc. ESOT.	00000	36 - 4464896				Guggenheim Services, LLC	DE	NIA	Guggenheim Manager, Inc	Management		SEI ESOT	N .	
00000	Sammons Enterprises, Inc. ESOT.	00000	32-0575985				GC Disbursement Agent, LLC	DE	NIA	Guggenheim Services, LLC	Ownership	100.0	SET ESOT	N .	
1	<u> </u>						Guggenheim Disbursement Agent,		l		l				
00000	Sammons Enterprises, Inc. ESOT.	00000	27 - 4297522				LLC	DE	NIA	Guggenheim Services, LLC	Ownership	100.0	SEI ESOT	N .	
00000		00000					Guggenheim Receivable						051 5007		
00000	Sammons Enterprises, Inc. ESOT.	00000	00 4400074				Financing, LLC	DE	NIA	Guggenheim Services, LLC	Ownership		SEI ESOT	N .	
00000	Sammons Enterprises, Inc. ESOT	00000	36-4406374	-			Guggenheim Manager, Inc	DEDE.	NIA	Guggenheim Capital, LLC	Ownership		SEL ESOT	N	
00000	Sammons Enterprises, Inc. ESOT.	00000					GMI GPIMH, LLC	DE	NIA	Guggenheim Manager, Inc	Ownership		SET ESOT	N	
00000	Sammons Enterprises, Inc. ESOT.	UUUUU					GMI GPIM, LLC		N I A	Guggenheim Manager, Inc	Ownership	100.0	SEI ESOT	N .	

1	2	3	4	5	6	7	8	9	10	11	12	13	14	15	16
						Name of					Type of Control				
						Securities					(Ownership,			1 1	
						Exchange if			Relationship		Board,	If Control is		Is an SCA	
		NAIC	ID.			Publicly	Names of		to	D: # 0 / # 11	Management,	Ownership		Filing	
Group Code	Group Name	Company Code	ID Number	Federal RSSD	CIK	Traded (U.S. or International)	Parent, Subsidiaries Or Affiliates	Domiciliary Location	Reporting Entity	Directly Controlled by (Name of Entity/Person)	Attorney-in-Fact, Influence, Other)	Provide	Ultimate Controlling Entity(ies)/Person(s)	Required? (Y/N)	*
00000	Sammons Enterprises, Inc. ESOT.		90 - 0135327	KSSD	CIK	international)	Guggenheim Premises I, LLC	DE	NIA	Guggenheim Capital, LLC	Ownership.	no 5	SET ESOT	(Y/N)	
00000	Sammons Enterprises, Inc. ESOT.		90-0135327				Guggenheim Premises I, LLC	DE	NIA	Guggenheim Manager, Inc.	Management		SEI ESOT		
00000	Sammons Enterprises, Inc. ESOT.	00000	20-4863472				GC Deferred Compensation I, LLC.	DE	NIA	Guggenheim Capital, LLC.	Ownership.	100 0	SEI ESOT	1N	
00000	Commission 2000 1110 200 1110 200 1110 110		20 1000 11 2							GC Deferred Compensation I.	· · · · · · · · · · · · · · · · · · ·		02. 200.	1	
00000	Sammons Enterprises, Inc. ESOT.	00000	83-0415853				AC Storage, LLC	DE	NIA	LLC	Ownership	100.0	SET ESOT	N	
							Collectible Antiquities			GC Deferred Compensation I,					
00000	Sammons Enterprises, Inc. ESOT.	00000	26-0822684				Company, LLC	DE	NIA	LLC	Ownership	100.0	SEI ESOT	N	
							Guggenheim Opportunities			GC Deferred Compensation I,				1 1	
00000	Sammons Enterprises, Inc. ESOT.	00000	26-2684884				Investors I-B, LLC	DE	NIA	LLC	Ownership	100.0	SEI ESOT	N	
00000		00000	00 0000045				Guggenheim Opportunities	DE		GC Deferred Compensation I,		400 0	051 5007	,,,	
00000	Sammons Enterprises, Inc. ESOT.	00000	20-8368645	-			Investors IV, LLC	DE	NIA	CC Deferred Company time	Ownership	100.0	SEI ESOT		
00000	Commons Enterprises Inc FCOT	00000	20-8511161				Guggenheim Opportunities Investors V, LLC	DE	N I A	GC Deferred Compensation I,	Ownership	100.0	SEI ESOT	N.	
00000	Sammons Enterprises, Inc. ESOT.	00000	20-0311101				Guggenheim Opportunities	⊅⊑	N I A	GC Deferred Compensation I,	Ownership	100.0	DE1 E001	. N	
00000	Sammons Enterprises, Inc. ESOT.	00000	26-3682958				Investors VI, LLC	DE	NIA	III	Ownership	100.0	SEI ESOT	N	
00000	Joannions Enterprises, me. 2001.	00000	20-3002330				1111/03(013 VI, ELO			GC Deferred Compensation I,	. O #1101 3111 p	1100.0	OL1 L001		
00000	Sammons Enterprises, Inc. ESOT.	00000					Pilara Lotes II, LLC	DE	NIA	LLC	Ownership.	100.0	SEI ESOT	N	
							White Oak Guggenheim Feeder			GC Deferred Compensation I,					
00000	Sammons Enterprises, Inc. ESOT.	00000	20-5433411				Fund, LLC	DE	NIA	LLC	Ownership	29.2	SET ESOT	N	
	·						White Oak Guggenheim Feeder								
00000	Sammons Enterprises, Inc. ESOT.	00000	20-5433411				Fund, LLC	DE	NIA	Guggenheim Partners, LLC	Management		SEI ESOT	N	
00000	Sammons Enterprises, Inc. ESOT.	00000	77 - 0709769				Liberty Hampshire Holdings, LLC.	DE	NIA	Guggenheim Capital, LLC	Ownership	99.5	SEI ESOT	N	
00000	Sammons Enterprises, Inc. ESOT.	00000	77 - 0709769				Liberty Hampshire Holdings, LLC.	DE	NIA	Guggenheim Manager, Inc	Management		SEI ESOT	N	
00000	Sammons Enterprises, Inc. ESOT	00000	45-3935220				Guggenheim Treasury Services,	DE	NIA	Liberty Hampshire Holdings,	Ownership.	100.0	SEI ESOT	N N	
00000	Joannions Litterprises, Inc. Loui	00000	40-0800220				The Liberty Hampshire Company,		NIA	Guggenheim Treasury Services,	. Owner Sirip	100.0	JOLI LOUI		
00000	Sammons Enterprises, Inc. ESOT.	00000	36-4068485				III C.	DE	NIA	III C.	Ownership	100.0	SEI ESOT	N	
00000	Commission Enterprised, The Eden.	00000	00 1000 100						1	The Liberty Hampshire	0 "1101 0111 p				
00000	Sammons Enterprises, Inc. ESOT.	00000	13-4074350				BFC Capital Company, LLC	DE	NIA	Company, LLC	Ownership	100.0	SET ESOT	N	
	' '						Chelsea Creek Capital Company,			The Liberty Hampshire					
00000	Sammons Enterprises, Inc. ESOT.	00000	13-3957679				LLC.	DE	NIA	Company, LLC	Ownership	100.0	SEI ESOT		
00000		00000						0)///		The Liberty Hampshire		400 0	051 5007	,,,	
00000	Sammons Enterprises, Inc. ESOT_	UUUUU					Jasmine Asset Funding Limited Kemps Landing Capital Company,	CYM	NIA	Company, LLC.	Ownership	1	SEI ESOT	N	
00000	Sammons Enterprises, Inc. ESOT.	00000	13-3957675				ITTO	DE	NIA	The Liberty Hampshire Company, LLC	Ownership	100.0	SEI ESOT	N	
00000	Sammons Enterprises, Inc. Eson.	00000	13-393/0/3				Kips Bay Capital Company #1,		N I A	The Liberty Hampshire	. Owner sirrp	100.0	SET ESUT		
00000	Sammons Enterprises, Inc. ESOT.	00000	98 - 1362987				IIIC	CYM	lNIA	Company, LLC	Ownership	100.0	SET ESOT	N	
00000	Commission Enterprised, The Eder.	00000	00 1002007				Kips Bay Capital Company #2,		1	The Liberty Hampshire	0 "1101 0111 p				
00000	Sammons Enterprises, Inc. ESOT.	00000	98 - 1363646				LLC.	CYM	NIA	Company, LLC	Ownership.	100.0	SEI ESOT	N .	
							Kips Bay Capital Company #3,			The Liberty Hampshire				[
00000	Sammons Enterprises, Inc. ESOT.	00000	98-1363881				LLC	CYM	NIA	Company, LLC	Ownership	100.0	SEI ESOT	N	
1	<u>.</u>						Kips Bay Capital Company #4,		l	The Liberty Hampshire					
00000	Sammons Enterprises, Inc. ESOT.	00000	98 - 1364107				LLC	CYM	NIA	Company, LLC	Ownership	100.0	SEI ESOT	N	
00000	Commono Entornricos Los ECOT	00000	00 1064000				Kips Bay Capital Company #5,	CVM	NI A	The Liberty Hampshire	Ownershi-	400.0	SEI ESOT	,,	
00000	Sammons Enterprises, Inc. ESOT.	UUUUU	98-1364203				Guggenheim Treasury Services	CYM	NIA	Company, LLCThe Liberty Hampshire	Ownership	100.0	DE1 E901		
00000	Sammons Enterprises, Inc. ESOT	00000	98-0519573				International Limited	CYM	NIA	Company, LLC	Ownership.	100.0	SET ESOT	N	
	Journalia Eliterbi 1969, Ille. E001.	00000	00-0010010				Tintornational Ellinted	VIIII	1x i \	[Oumpaily , LLO	10411013111b	1	OLI LOVI		

1	2	3	4	5	6	7	8	9	10	11	12	13	14	15	16
						Name of					Type of Control				
						Securities Exchange if			Relationship		(Ownership, Board,	If Control is		Is an SCA	
		NAIC				Publicly	Names of		to		Management,	Ownership		Filing	
Group		Company	ID	Federal		Traded (U.S. or	Parent, Subsidiaries	Domiciliary		Directly Controlled by	Attorney-in-Fact,	Provide	Ultimate Controlling	Required?	
Code	Group Name	Code	Number	RSSD	CIK	International)	Or Affiliates	Location	Entity	(Name of Entity/Person)			Entity(ies)/Person(s)		*
	·						Guggenheim Treasury Services			Guggenheim Treasury Services	,		, , , , , ,	<u> </u>	
00000	Sammons Enterprises, Inc. ESOT.	00000	98 - 1231174				(Europe) Limited	GBR	NIA	International Limited	Ownership	100.0	SEI ESOT	N	
00000		00000	74 0070000				Moore's Creek Capital	DE		The Liberty Hampshire		400.0	051 5007		
00000	Sammons Enterprises, Inc. ESOT.	00000	71-0978028				Corporation	DE	NIA	Company, LLC	Ownership	100.0	SEI ESOT	N	
00000	Sammons Enterprises, Inc. ESOT.	00000					Forrestal Portfolios LLC	DF	NIA	Moore's Creek Capital	Ownership	100.0	SEI ESOT	N	
00000	Janinons Enterprises, Inc. Eson.	00000					The Liberty Hampshire Capital	DL	N I A	The Liberty Hampshire	Owner Sirrp	100.0	OLI LOUI		
00000	Sammons Enterprises, Inc. ESOT.	00000	26-2310174				Company, LLC	DE	NIA	Company, LLC.	Ownership	100.0	SEI ESOT	N	
	·						Guggenheim Treasury Services			The Liberty Hampshire					
00000	Sammons Enterprises, Inc. ESOT.	00000	13-3959215				Corporation (N.Y.)	DE	NIA	Company, LLC	Ownership	100.0	SET ESOT	N	
							Bennington Stark Capital			The Liberty Hampshire				ll	
00000	Sammons Enterprises, Inc. ESOT.	00000	26-2826279	-			Company, LLC	DE	NIA	Company, LLC	Ownership	100.0	SEI ESOT	N	
00000	Sammons Enterprises, Inc. ESOT.	00000	46-2847694				Bound Brook Capital Corporation.	DE	NIA	The Liberty Hampshire Company, LLC	Ownership	100.0	SET ESOT	N	
00000	Janinons Enterprises, Inc. Eson.	00000	. 40 - 2047 094				Cedar Springs Capital Company,		N 1 A	The Liberty Hampshire	Ownersinp	100.0	OLI LOUI	JN	
00000	Sammons Enterprises, Inc. ESOT.	00000	42-1548166				LLC	DE	NIA	Company, LLC.	Ownership	100.0	SEI ESOT	N	
										Cedar Springs Capital					
00000	Sammons Enterprises, Inc. ESOT.	00000					Cedar Springs (Cayman) Ltd	CYM	NIA	Company, LLC	Ownership	100.0	SEI ESOT	N	
							Concord Minutemen Capital	5-		The Liberty Hampshire		400.0	051 5007	ll	
00000	Sammons Enterprises, Inc. ESOT.	00000	. 36-4203696				Company, LLC	DE	NIA	Company, LLC.	Ownership	100.0	SEI ESOT	N	
00000	Sammons Enterprises, Inc. ESOT.	00000	13-4033531				Crown Point Capital Company,	DE	NIA	The Liberty Hampshire Company, LLC	Ownership	100.0	SEI ESOT	N	
00000	Camillons Enterprises, Inc. Econ.	00000	. 13-4033331							The Liberty Hampshire	1 Owner Sirip	100.0	JOET LOUT		
00000	Sammons Enterprises, Inc. ESOT.	00000	20-0240846				Legacy Capital Company, LLC	DE	NIA	Company, LLC.	Ownership	100.0	SEI ESOT	N	
	·									The Liberty Hampshire	İ '				
00000	Sammons Enterprises, Inc. ESOT.	00000	13-4074348				Optimus Funding Company, LLC	DE	NIA	Company, LLC	Ownership	100.0	SEI ESOT	N	
00000	0	00000					Dide Cield Foodier Comment	DE	NII A	The Liberty Hampshire	0	400.0	051 5007		
00000	Sammons Enterprises, Inc. ESOT.	00000					Ridgefield Funding Company, LLC Thomas Creek Capital	DE	NIA	Company, LLCThe Liberty Hampshire	Ownership	100.0	SEI ESOT	N	
00000	Sammons Enterprises, Inc. ESOT.	00000	46-2685787				Corporation	DE	NIA	Company, LLC	Ownership	100 0	SEL ESOT	N	
00000	Camillorio Errer pri 1965, 1116. Ecor.	00000	2000101				Valcour Bay Capital Company,			The Liberty Hampshire	0 WINOT SITT P				
00000	Sammons Enterprises, Inc. ESOT.	00000	20-4313228				LLC	DE	NIA	Company, LLC.	Ownership	100.0	SET ESOT	N	
			1				White Plains Capital Company,		l	The Liberty Hampshire		400.5	051 5007	[]	
00000	Sammons Enterprises, Inc. ESOT.	00000					LLC	DE	NIA	Company, LLC	Ownership	100.0	SEI ESOT	N	
00000	Sammons Enterprises Inc. FOOT	00000	26-0419808				GIFS Capital Company, LLC	CYM	NIA	The Liberty Hampshire	Ownerchin	100 0	SEI ESOT	N.	
00000	Sammons Enterprises, Inc. ESOT.	00000	20-0419000				Jon S Capital Company, ELC	I WI		The Liberty Hampshire	Ownership	100.0	OLI EOUI	N	
00000	Sammons Enterprises, Inc. ESOT.	00000	98-1374616				GIFMS Capital Company, LLC	CYM	NIA	Company, LLC	Ownership	99.5	SEI ESOT	N	
	Sammons Enterprises, Inc. ESOT.	00000	98 - 1374616				GIFMS Capital Company, LLC	CYM	NIA	Guggenheim Manager, Inc	Management		SET ESOT	N	
	, ,		1				Blanford Capital Company #1,								
00000	Sammons Enterprises, Inc. ESOT.	00000	98 - 1408448				LLC.	CYM	NIA	GIFMS Capital Company, LLC	Ownership	100.0	SEI ESOT	N	
	0	00000	00 4400446				Blanford Capital Company #2,	OVM	ALL A	OLEMO Ossital Ossissa II O	0	400.0	051 5007]	
00000	Sammons Enterprises, Inc. ESOT.	UUUUU	98 - 1420448	-			Blanford Capital Company #3,	CYM	NIA	GIFMS Capital Company, LLC	Ownership	1	SEI ESOT	N	
00000	Sammons Enterprises, Inc. ESOT.	00000	98-1420464				TETATIOTO CAPITAT COMPANY #3,	CYM	NIA	GIFMS Capital Company, LLC	Ownership	100 0	SEI ESOT	N	
00000	Cammono Enterprises, Inc. Edul.	00000					Blanford Capital Company #4,			on mo oup rear obliparty, ELO	σ πιοι σιτιρ	100.0	021 2001		
00000	Sammons Enterprises, Inc. ESOT	00000	98 - 1425479				LLC	CYM	NIA	GIFMS Capital Company, LLC	Ownership	100.0	SET ESOT	N	

									10		10				
1	2	3	4	5	6	7 Name of Securities	8	9	10	11	12 Type of Control (Ownership,	13	14	15	16
						Exchange if			Relationship		Board,	If Control is		Is an SCA	
		NAIC				Publicly	Names of		to	5 6	Management,	Ownership		Filing	
Group Code	Group Name	Company Code	ID Number	Federal RSSD	CIK	Traded (U.S. or International)	Parent, Subsidiaries Or Affiliates	Domiciliary Location	Reporting Entity	Directly Controlled by (Name of Entity/Person)	Attorney-in-Fact, Influence, Other)	Provide Percentage	Ultimate Controlling Entity(ies)/Person(s)	Required? (Y/N)	*
0000	,			TROOP	Oiit	mornationary	Blanford Capital Company #5,		Linkly	(Name of Emaly) erecity	miliacrico, outor)		, , ,	(1/11)	-
00000	Sammons Enterprises, Inc. ESOT_	00000	98 - 1425486				LLC.	CYM	NIA	GIFMS Capital Company, LLC	Ownership	100.0	SET ESOT	N	
00000	Sammons Enterprises, Inc. ESOT.	00000	98 - 1442968				Blanford Capital Company #6, LLC	CYM	NIA	GIFMS Capital Company, LLC	Ownership	100.0	SEI ESOT	N	
00000		00000	00 4447004				Blanford Capital Company #7,	OVM		0.540		400.0	051 5007		
00000	Sammons Enterprises, Inc. ESOT.	00000	98 - 1447231				Blanford Capital Company #8,	CYM	N I A	GIFMS Capital Company, LLC	Ownership	100.0	SEI ESOT	N	
00000	Sammons Enterprises, Inc. ESOT.	00000	98 - 1457600				LLC	CYM	NIA	GIFMS Capital Company, LLC	Ownership	100.0	SEI ESOT	N	
00000	Sammons Enterprises, Inc. ESOT.	00000	98 - 1458988				Blanford Capital Company #9, LLC	CYM	NIA	GIFMS Capital Company, LLC	Ownership	100.0	SEI ESOT	N	
00000	Sammons Enterprises, Inc. ESOT.	00000	98 - 1458993				Blanford Capital Company #10,	CYM	NIA	GIFMS Capital Company, LLC	Ownership	100.0	SEI ESOT	N	
00000	oaninons Enterprises, inc. 2001.			-			Blanford Capital Company #11,		N I //	OTIMO Capital Company, LLC	Owner 3111p			N	
00000	Sammons Enterprises, Inc. ESOT.	00000	98-1471119				LLCBlanford Capital Company #12.	CYM	NIA	GIFMS Capital Company, LLC	Ownership	100.0	SEI ESOT	N	
00000	Sammons Enterprises, Inc. ESOT.	00000	98 - 1471189				LLC	CYM	NIA	GIFMS Capital Company, LLC	Ownership	100.0	SEI ESOT	N	
00000	Sammons Enterprises, Inc. ESOT	00000	98-1471178				Blanford Capital Company #13, LLC	CYM	NIA	GIFMS Capital Company, LLC	Ownership.	100.0	SEI ESOT.	N	
00000	0	00000	00 4470070				Blanford Capital Company #14,	OVM	NII A	0.1EMO 0'	0	400.0	051 5007		
00000	Sammons Enterprises, Inc. ESOT.	00000	98-1472672				Blanford Capital Company #15,	CYM	NIA	GIFMS Capital Company, LLC	Ownership	100.0	SEI ESOT	N	
00000	Sammons Enterprises, Inc. ESOT.	00000	98 - 1473165				Blanford Capital Company #16,	CYM	NIA	GIFMS Capital Company, LLC	Ownership	100.0	SEI ESOT	N	
00000	Sammons Enterprises, Inc. ESOT.	00000	98-1473196				LLC	CYM	NIA	GIFMS Capital Company, LLC	Ownership	100.0	SEI ESOT	N	
00000	Sammons Enterprises, Inc. ESOT	00000	98-1484583				Blanford Capital Company #17,	CYM	NIA	GIFMS Capital Company, LLC	Ownershin	100 0	SEI ESOT	N	
	' '						Blanford Capital Company #18,				·				
00000	Sammons Enterprises, Inc. ESOT.	00000	98 - 1485538				Blanford Capital Company #19.	CYM	N I A	GIFMS Capital Company, LLC	Ownership	100.0	SEI ESOT	N	
00000	Sammons Enterprises, Inc. ESOT.	00000	98 - 1486468				LLC Blanford Capital Company #20,	CYM	NIA	GIFMS Capital Company, LLC	Ownership	100.0	SEI ESOT	N	
00000	Sammons Enterprises, Inc. ESOT.	00000	98-1506701				LLC	CYM	NIA	GIFMS Capital Company, LLC	Ownership	100.0	SEI ESOT	N	
00000	Sammons Enterprises, Inc. ESOT.	00000	98-1506708				Blanford Capital Company #21,	CYM	NIA	GIFMS Capital Company, LLC	Ownership	100.0	SEI ESOT	N	
	' '			-			Blanford Capital Company #22,				,				
00000	Sammons Enterprises, Inc. ESOT.	00000	98 - 1508270				LLC Blanford Capital Company #23,	CYM	N I A	GIFMS Capital Company, LLC	Ownership	100.0	SEI ESOT	N	
00000	Sammons Enterprises, Inc. ESOT.	00000	98 - 1523545				LLC	CYM	NIA	GIFMS Capital Company, LLC	Ownership	100.0	SEI ESOT	N	
00000	Sammons Enterprises, Inc. ESOT.	00000	98 - 1523557				Blanford Capital Company #24, LLC	CYM	NIA	GIFMS Capital Company, LLC	Ownership	100.0	SEI ESOT	N	
00000	Commons Enternations Inc. FOOT	00000	00 4500500				Blanford Capital Company #25,	CVM	NI A	CIEMO Conital Company 110		100.0	OF L FOOT		
00000	Sammons Enterprises, Inc. ESOT. Sammons Enterprises, Inc. ESOT.	00000	98 - 1523592	-			GIFM Holdings Trust	CYM DF	NIA	GIFMS Capital Company, LLC GIFS Capital Company, LLC	Ownership Ownership		SEI ESOT	N N	
	' '						Saratoga Springs Capital			' ' '	İ '				
00000	Sammons Enterprises, Inc. ESOT. Sammons Enterprises, Inc. ESOT.			-			Company, LLCSaratoga (Cayman), Ltd	DE	NIA NIA	GIFS Capital Company, LLC GIFS Capital Company, LLC	Ownership Ownership	100.0	SEI ESOT	N	
00000	Janinons Enterprises, Inc. ESUL	00000		4			paratuya (bayıllalı) , Etu	UIWI	NIA	Jon o capital company, ELC	Owner 2006	100.0	OLI EOVI	N	

1	2	3	4	5	6	7	8	9	10	11	12	13	14	15	16
'	_					Name of					Type of Control			"	
						Securities					(Ownership,				
						Exchange if			Relationship	P	Board,	If Control is		Is an SCA	
0		NAIC	ID.	Federal		Publicly	Names of Parent, Subsidiaries	Di-ii	to Reporting	Dina atta O antualla di bar	Management,	Ownership Provide		Filing	
Group Code	Group Name	Company Code	ID Number	RSSD	CIK	Traded (U.S. or International)	Or Affiliates	Location		Directly Controlled by (Name of Entity/Person)	Attorney-in-Fact, Influence, Other)		Ultimate Controlling Entity(ies)/Person(s)		*
	•					,	Sandy Point Capital Company,		,	,			, , ,		
00000	Sammons Enterprises, Inc. ESOT.	00000					LLC	DE	NIA	GIFS Capital Company, LLC	Ownership	100.0	SEI ESOT	N	
00000	Sammons Enterprises, Inc. ESOT.	00000	26 4145002				Lexington Parker Capital Company, L.L.C.	DE	NIA	The Liberty Hampshire Company, LLC	Ownership	100.0	SEI ESOT	l M	
00000	Sammons Litterprises, Inc. LSUI.	00000	. 30 -4 143092				Great Bridge Capital Company,		N 1 A	The Liberty Hampshire	Ownership	100.0	OL1 LOUI		
00000	Sammons Enterprises, Inc. ESOT.	00000					LLC	DE	NIA	Company, LLC	Ownership	100.0	SEI ESOT	l	
							Washington Lee Capital Company,			The Liberty Hampshire					
00000	Sammons Enterprises, Inc. ESOT.	00000					LLC	DE	NIA	Company, LLC	Ownership	100.0	SEI ESOT	N	
00000	Sammons Enterprises, Inc. ESOT.	00000					Relationship Funding (Cayman)	CYM	NIA	The Liberty Hampshire Company, LLC	Ownership	100.0	SEI ESOT	N	
00000	odillilons Enterprises, me. Eoon	00000					Sammons Distribution Holdings,			Consolidated Investment	. Owner 3111p	100.0	OL1 L001		
00000	Sammons Enterprises, Inc. ESOT.	00000	75-2738314				Inc	DE	NIA	Services, Inc	Ownership	100.0	SEI ESOT	N	
									l	Sammons Distribution		400.0	05. 5007		
00000	Sammons Enterprises, Inc. ESOT.	00000	/5-0155260				Sammons BW, Inc	DE	NIA	Holdings, IncConsolidated Investment	Ownership	100.0	SEI ESOT	- N	
00000	Sammons Enterprises, Inc. ESOT.	00000	75-2766799				Parkway Mortgage, Inc	DF	NIA	Services, Inc.	Ownership	100 0	SEI ESOT.	l N	
													02. 200		
														1	
														ļ	
										-				ļ	
										-				·	
										-				1	
														1	

Asterisk	Explanation

54

SCHEDULE Y

PART 2 - SUMMARY OF INSURER'S TRANSACTIONS WITH ANY AFFILIATES

1	2	3	4	5	6	7	8	9	10	11	12	13
					Purchases, Sales or	Income/						Dainanna
					Exchanges of	(Disbursements) Incurred in						Reinsurance Recoverable/
					Loans, Securities,	Connection with		Income/		Any Other Material		(Payable) on
					Real	Guarantees or		(Disbursements)		Activity Not in the		Losses and/or
NAIC					Estate, Mortgage	Undertakings for the	Management	Incurred Under		Ordinary Course of		Reserve
Company	ID		Shareholder	Capital	Loans or Other	Benefit of any	Agreements and	Reinsurance		the Insurer's		Credit
Code	Number	Names of Insurers and Parent, Subsidiaries or Affiliates	Dividends	Contributions	Investments	Affiliate(s)	Service Contracts	Agreements	*	Business	Totals	Taken/(Liability)
	46 - 0441748 46 - 0164570	SAMMONS FINANCIAL GROUP, INC	205, 109, 205	(375,000,000) 361,000,000	ļ				·		(169,890,795) 155,890,795	4 240 005 500
66044 66974	36-2428931	MIDLAND NATIONAL LIFE INSURANCE COMPANY NORTH AMERICAN CO FOR LIFE & HEALTH INS	[(205, 109,205)	301,000,000					+		100,090,790	3 321 373 001
00000	27 -4013872	MNL RE		14,000,000					·		14,000,000	1,346,985,528 3,321,373,991 (2,326,726,522)
00000	61-1583842	I SOLBERG RE		14,000,000					1			(936,980,439)
	27 - 1454227	GLAC HOIdings, LLC. GUGGENHEIM LIFE AND ANNUITY COMPANY.	21,250,000						I		21,250,000	, , ,
83607	43-1380564	GUGGENHEIM ĽIFE AND ANNUITY COMPANY	(20,500,000)						ļ		(20,500,000)	(675,732,986)
15691	47 - 3023521	CLEAR SPRING LIFE INSURANCE COMPANY. PLIC Holdings, LLC. CANAL RE	(4.500.000)						ļ		(4.500.000)	(149,377,574)
	27 - 4333580	PLIC Holdings, LLC	3,750,000						ļ		3,750,000	/570 544 000
	84-3081181	CANAL RE							·			(579,541,998)
									+			
									†			
									I			
									ļ			
									ļ			
									·			
									·			
									†			
									1			
									ļ			
									ļ			
									·			
									†			
									†			
									1			
									ļ			
									ļ			
									ļ			
									·			
									†			
									†	<u> </u>		
									I			
									ļ			
									ļ			
0000000	O t T - t -								7000			
9999999	Control Totals		1		I				XXX			

SUPPLEMENTAL EXHIBITS AND SCHEDULES INTERROGATORIES

The following supplemental reports are required to be filed as part of your statement filing unless specifically waived by the domiciliary state. However, in the event that your domiciliary state waives the filing requirement, your response of **WAIVED** to the specific interrogatory will be accepted in lieu of filing a "NONE" report and a bar code will be printed below. If the supplement is required of your company but is not being filed for whatever reason enter **SEE EXPLANATION** and provide an explanation following the interrogatory questions.

Responses

	MARCH FILING	<u>rtesponses</u>
1.	Will the Supplemental Compensation Exhibit be filed with the state of domicile by March 1?	YES
2.	Will the confidential Risk-based Capital Report be filed with the NAIC by March 1?	SEE EXPLANATION
3.	Will the confidential Risk-based Capital Report be filed with the state of domicile, if required, by March 1?	YES
4.	Will an actuarial opinion be filed by March 1?	YES
	APRIL FILING	
5.	Will Management's Discussion and Analysis be filed by April 1?	YES.
6.	Will the Life, Health & Annuity Guaranty Association Model Act Assessment Base Reconciliation Exhibit be filed with the state of domicile and the NAIC by April 1? (Not applicable to fraternal benefit societies)	SEE EXPLANATION
7.	Will the Adjustments to the Life, Health & Annuity Guaranty Association Model Act Assessment Base Reconciliation Exhibit (if required) be filed with the state of domicile and the NAIC by April 1? (Not applicable to fraternal benefit societies)	SEE EXPLANATION
8.	Will the Supplemental Investment Risks Interrogatories be filed by April 1?	YES
	JUNE FILING	
9.	Will an audited financial report be filed by June 1?	YES
10	Will Accountants Letter of Qualifications be filed with the state of domicile and electronically with the NAIC by June 1?	SEE EXPLANATION
10		OLL EXITERINATION
11.	AUGUST FILING Will the regulator-only (non-public) Communication of Internal Control Related Matters Noted in Audit be filed with the state of domicile and electronically with the NAIC (as a regulator-only non-public document) by August 1?	SEE EXPLANATION
Howeve accepte	owing supplemental reports are required to be filed as part of your annual statement filing if <u>your company is engaged in the type of business coer</u> , in the event that your company does not transact the type of business for which the special report must be filed, your response of NO to the sed in lieu of filing a "NONE" report and a bar code will be printed below. If the supplement is required of your company but is not being filed for want of provide an explanation following the interrogatory questions. MARCH FILING	pecific interrogatory will be
12.	Will Schedule SIS (Stockholder Information Supplement) be filed with the state of domicile by March 1? (Not applicable to fraternal benefit societies)	SEE EXPLANATION
13.	Will the Medicare Supplement Insurance Experience Exhibit be filed with the state of domicile and the NAIC by March 1?	NO
14.	Will the Trusteed Surplus Statement be filed with the state of domicile and the NAIC by March 1?	NO
15.	Will the actuarial opinion on participating and non-participating policies as required in Interrogatories 1 and 2 to Exhibit 5 be filed with the state of domicile and electronically with the NAIC by March 1?	NO
16.	Will the actuarial opinion on non-guaranteed elements as required in interrogatory #3 to Exhibit 5 be filed with the state of domicile and electronically with the NAIC by March 1?	NO
17.	Will the actuarial opinion on X-Factors be filed with the state of domicile and electronically with the NAIC by March 1?	YES
18.	Will the actuarial opinion on Separate Accounts Funding Guaranteed Minimum Benefit be filed with the state of domicile and electronically with the NAIC by March 1?	NO
19.	Will the actuarial opinion on Synthetic Guaranteed Investment Contracts be filed with the state of domicile and electronically with the NAIC by March 1?	NO
20.	Will the Reasonableness of Assumptions Certification required by Actuarial Guideline XXXV be filed with the state of domicile and electronically with the NAIC by March 1?	NO
21.	Will the Reasonableness and Consistency of Assumptions Certification required by Actuarial Guideline XXXV be filed with the state of domicile and electronically with the NAIC by March 1?	NO
22.	Will the Reasonableness of Assumptions Certification for Implied Guaranteed Rate Method required by Actuarial Guideline XXXVI be filed with the state of domicile and electronically with the NAIC by March 1?	NO
23.	Will the Reasonableness and Consistency of Assumptions Certification required by Actuarial Guideline XXXVI (Updated Average Market Value) be filed with the state of domicile and electronically with the NAIC by March 1?	NO
24.	Will the Reasonableness and Consistency of Assumptions Certification required by Actuarial Guideline XXXVI (Updated Market Value) be filed with the state of domicile and electronically with the NAIC by March 1?	NO
25.	Will the C-3 RBC Certifications required under C-3 Phase I be filed with the state of domicile and electronically with the NAIC by March 1?	N0

SUPPLEMENTAL EXHIBITS AND SCHEDULES INTERROGATORIES


26.	Will the C-3 RBC Certifications required under C-3 Phase II be filed with the state of domicile and electronically with the NAIC by March 1?	N0
27.	Will the Actuarial Certifications Related to Annuity Nonforfeiture Ongoing Compliance for Equity Indexed Annuities be filed with the state of domicile and electronically with the NAIC by March 1?	NO
28.	Will the actuarial opinion required by the Modified Guaranteed Annuity Model Regulation be filed with the state of domicile and electronically with the NAIC by March 1?	NO
33	Will the Actuarial Certification regarding the use of 2001 Preferred Class Tables required by the Model Regulation Permitting the Recognition of Preferred Mortality Tables for Use in Determining Minimum Reserve Liabilities be filed with the state of domicile and electronically with the NAIC by March 1?	NO
34.	Will the Workers' Compensation Carve-Out Supplement be filed by March 1? (Not applicable to fraternal benefit societies)	NO
35.	Will Supplemental Schedule O be filed with the state of domicile and the NAIC by March 1?	N0
36.	Will the Medicare Part D Coverage Supplement be filed with the state of domicile and the NAIC by March 1?	N0
37.	Will an approval from the reporting entity's state of domicile for relief related to the five-year rotation requirement for lead audit partner be filed electronically with the NAIC by March 1?	NO
38.	Will an approval from the reporting entity's state of domicile for relief related to the one-year cooling off period for independent CPA be filed electronically with the NAIC by March 1?	N0
39.	Will an approval from the reporting entity's state of domicile for relief related to the Requirements for Audit Committees be filed electronically with the NAIC by March 1?	NO
40.	Will the VM-20 Reserves Supplement be filed with the state of domicile and the NAIC by March 1?	NO
	APRIL FILING	
41.	Will the confidential Regulatory Asset Adequacy Issues Summary (RAAIS) required by the Valuation Manual be filed with the state of domicile by April 1?	N0
42.	Will the Long-Term Care Experience Reporting Forms be filed with the state of domicile and the NAIC by April 1?	N0
43.	Will the Credit Insurance Experience Exhibit be filed with the state of domicile and the NAIC by April 1? (Not applicable to fraternal benefit societies)	N0
44.	Will the Accident and Health Policy Experience Exhibit be filed by April 1?	N0
45.	Will the Supplemental Health Care Exhibit (Parts 1, 2 and 3) be filed with the state of domicile and the NAIC by April 1?	N0
46.	Will the regulator only (non-public) Supplemental Health Care Exhibit's Allocation Report be filed with the state of domicile and the NAIC by April 1?	N0
47.	Will the confidential Actuarial Memorandum required by Actuarial Guideline XXXVIII 8D be filed with the state of domicile by April 30?	SEE EXPLANATION
48.	Will the Supplemental Term and Universal Life Insurance Reinsurance Exhibit be filed with the state of domicile and the NAIC by April 1?	N0
49.	Will the Variable Annuities Supplement be filed with the state of domicile and the NAIC by April 1?	NO
50.	Will the confidential Executive Summary of the PBR Actuarial Report be filed with the state of domicile by April 1?	N0
51.	Will the confidential Life Summary of the PBR Actuarial Report be filed with the state of domicile by April 1?	NO
52.	Will the confidential Variable Annuities Summary of the PBR Actuarial Report be filed with the state of domicile by April 1?	NO
	AUGUST FILING	
53.	Will Management's Report of Internal Control Over Financial Reporting be filed with the state of domicile by August 1?	YES
xplan	ation:	
.As ca	aptive reinsurer, domiciled in lowa, the Company is not required to file any financial statements (including RBC) with the NAIC.	
.Exhib	pit will be filed with lowa, but not the NAIC.	
.Exhib	oit will be filed with lowa, but not the NAIC.	
).Exhi	bit will be filed with lowa, but not the NAIC.	
1.Does	s not meet the threshold.	

12.100% owned and controlled by one stockholder, therefore none of the disclosures in Schedule SIS are relevant.


 $47.\mathsf{Exhibit}$ will be filed with lowa, but not with the NAIC.

SUPPLEMENTAL EXHIBITS AND SCHEDULES INTERROGATORIES

Bar code:



SUPPLEMENTAL EXHIBITS AND SCHEDULES INTERROGATORIES



OVERFLOW PAGE FOR WRITE-INS

SUMMARY INVESTMENT SCHEDULE

				COLLEGE			
		Gross Inve			Admitted Assets a in the Annual S		
		1	2 Percentage of Column 1	3	4 Securities Lending Reinvested Collateral	5 Total (Col. 3+4)	6 Percentage of Column 5
	Investment Categories	Amount	Line 13	Amount	Amount	Amount	Line 13
1.	Long-Term Bonds (Schedule D, Part 1):						
	1.01 U.S. governments						
	1.02 All other governments						
	1.03 U.S. states, territories and possessions, etc. guaranteed 1.04 U.S. political subdivisions of states, territories, and possessions, guaranteed						
	1.05 U.S. special revenue and special assessment obligations, etc. non-guaranteed			18,740,629		18,740,629	31.277
	1.06 Industrial and miscellaneous			00 004 005		36,291,365	60.568
	1.07 Hybrid securities		i	1		,	
	1.08 Parent, subsidiaries and affiliates		İ	1			
	,			1			
				1			
	1.10 Unaffiliated bank loans	EE 024 004	1	EF 021 004		EE 024 004	01 045
•			91.040			55,031,994	91.845
2.	Preferred stocks (Schedule D, Part 2, Section 1):	0 000 000	0 000	0.000.000		0 000 000	0.000
	2.01 Industrial and miscellaneous (Unaffiliated)		I	1 1		l	3.338
	2.02 Parent, subsidiaries and affiliates						1
	2.03 Total preferred stocks	2,000,000	3.338	2,000,000		2,000,000	3.338
3.	Common stocks (Schedule D, Part 2, Section 2):						
	3.01 Industrial and miscellaneous Publicly traded (Unaffiliated)						
	3.02 Industrial and miscellaneous Other (Unaffiliated)						
	3.03 Parent, subsidiaries and affiliates Publicly traded						
	3.04 Parent, subsidiaries and affiliates Other						
	3.05 Mutual funds						
	3.06 Unit investment trusts						
	3.07 Closed-end funds						
	3.08 Total common stocks						
4.	Mortgage loans (Schedule B):						
	4.01 Farm mortgages						
			i				
	4.03 Commercial mortgages		i				
	4.04 Mezzanine real estate loans			I I			
	4.05 Total valuation allowance		1	I I			
			1				
_	4.06 Total mortgage loans						
5.	Real estate (Schedule A):						
	5.01 Properties occupied by company		i	1			
	5.02 Properties held for production of income						ļ
	5.03 Properties held for sale						ļ
	5.04 Total real estate						
6.	Cash, cash equivalents and short-term investments:						
	6.01 Cash (Schedule E, Part 1)		2.230	1,336,429		1,336,429	2.230
	6.02 Cash equivalents (Schedule E, Part 2)		1				ļ
	6.03 Short-term investments (Schedule DA)						
	6.04 Total cash, cash equivalents and short-term investments	1,336,429	2.230	1,336,429		1,336,429	2.230
7.	Contract loans						
8.	Derivatives (Schedule DB)						
9.	Other invested assets (Schedule BA)	1,549,842	2.587	1,549,842		1,549,842	2.587
10.			1	1 1			
	Securities Lending (Schedule DL, Part 1)		I		XXX	XXX	ХХХ
	Other invested assets (Page 2, Line 11)						
	Total invested assets	59,918,266	100.000	59,918,266		59,918,266	100.000

SCHEDULE A – VERIFICATION BETWEEN YEARS

Real Estate

1.	Book/adjusted carrying value, December 31 of prior year.
	Cost of acquired:
	2.1 Actual cost at time of acquisition (Part 2, Column 6)
	2.2 Additional investment made after acquisition (Part 2, Column 9)
3.	Current year change in encumbrances:
	3.1 Totals, Part 1, Column 13
	3.2 Totals, Part 3, Column 11
4.	Total gain (loss) on disposals, Part 3, Column 18 Deduct amounts received on disposals, Part 3, Column 15
5.	Deduct amounts received on disposals, Part 3, Column 15
6.	Total foreign exchange change in book/adjusted carrying value
	6.1 Totals, Part 1, Column 15
_	6.2 Totals, Part 3, Column 13.
7.	Deduct current year's other-than-temporary impairment recognized:
	7.1 Totals, Part 1, Column 12
	7.2 Totals, Part 3, Column 10
8.	Deduct current year's depreciation:
	8.1 Totals, Part 1, Column 11
	8.2 Totals, Part 3, Column 9
	Book/adjusted carrying value at the end of current period (Lines 1+2+3+4-5+6-7-8)
10.	Deduct total nonadmitted amounts
11.	Statement value at end of current period (Line 9 minus Line 10)

SCHEDULE B – VERIFICATION BETWEEN YEARS

Mortgage Loans

1.	Book value/recorded investment excluding accrued interest, December 31 of prior year.
2.	Cost of acquired:
	2.1 Actual cost at time of acquisition (Part 2, Column 7)
	2.2 Additional investment made after acquisition (Part 2, Column 8)
3.	Capitalized deferred interest and other:
	3.1 Totals, Part 1, Column 12
	3.2 Totals, Part 3, Column 11
4.	Accrual of discount
5.	Unrealized valuation increase (decrease):
	5.1 Totals, Part 1, Column 9
	5.2 Totals, Part 3, Column 8
6.	5.1 Totals, Part 1, Column 9 5.2 Totals, Part 3, Column 8 Total gain (loss) on disposals, Part 3, Column 18
7.	Deduct amounts received on disposals, Part 3, Column 15
8.	Deduct amortization of premium and mortgage interest points and commitment fees.
9.	Total foreign exchange change in book value/recorded investment excluding accrued interest:
	9.1 Totals, Part 1, Column 13
	9.2 Totals, Part 3, Column 13
10.	Deduct current year's other-than-temporary impairment recognized:
	10.1 Totals, Part 1, Column 11
	10.2 Totals, Part 3, Column 10
11.	Book value/recorded investment excluding accrued interest at end of current period (Lines 1+2+3+4+5+6-7-8+9-10).
12.	Total valuation allowance
13.	Subtotal (Line 11 plus Line 12)
14.	Deduct total nonadmitted amounts
15.	Statement value of mortgages owned at end of current period (Line 13 minus Line 14).

SCHEDULE BA – VERIFICATION BETWEEN YEARS

Other Long-Term Invested Assets

1.	Book/adjusted carrying value, December 31 of prior year	82
2.	Cost of acquired:	
	2.1 Actual cost at time of acquisition (Part 2, Column 8)	
	2.2 Additional investment made after acquisition (Part 2, Column 9)	
3.	Capitalized deferred interest and other:	
	3.1 Totals, Part 1, Column 16	
	3.2 Totals, Part 3, Column 12	
4.	Accrual of discount	29
5.	Unrealized valuation increase (decrease):	
	5.1 Totals, Part 1, Column 13	
	5.2 Totals, Part 3, Column 9	
6.	Total gain (loss) on disposals, Part 3, Column 19	
7.	Deduct amounts received on disposals, Part 3, Column 16	
8.	Deduct amortization of premium and depreciation.	69
9.	Total foreign exchange change in book/adjusted carrying value:	
	9.1 Totals, Part 1, Column 17	
	9.2 Totals, Part 3, Column 14	
10.	Deduct current year's other-than-temporary impairment recognized:	
	10.1 Totals, Part 1, Column 15	
	10.2 Totals, Part 3, Column 11	
11.	Book/adjusted carrying value at end of current period (Lines 1+2+3+4+5+6-7-8+9-10)	
12.	Deduct total nonadmitted amounts.	
13	Statement value at end of current period (Line 11 minus Line 12)	42

SCHEDULE D – VERIFICATION BETWEEN YEARS

Bonds and Stocks

1.	Book/adjusted carrying value, December 31 of prior year	69,277,610
2.	Book/adjusted carrying value, December 31 of prior year	77 ,538
3.		588,793
4.	Unrealized valuation increase (decrease):	,
	4.1 Part 1, Column 12	
	4.2 Part 2, Section 1, Column 15	
	4.3 Part 2, Section 2, Column 13	
	4.4 Part 4, Column 11	
5.	Total gain (loss) on disposals, Part 4, Column 19	818,624
6.	Deduction consideration for bonds and stocks disposed of, Part 4, Column 7	13,716,060
7.	Deduct amortization of premium.	33,995
8.	Total foreign exchange change in book/adjusted carrying value:	
	8.1 Part 1, Column 15	
	8.2 Part 2, Section 1, Column 19	
	8.3 Part 2, Section 2, Column 16	
_	8.4 Part 4, Column 15	
9.	Deduct current year's other-than-temporary impairment recognized:	
	9.1 Part 1, Column 14	
	9.2 Part 2 Section 1, Column 1/	
	9.3 Part 2, Section 2, Column 14. 9.4 Part 4, Column 13.	
10.	Total investment income recognized as a result of prepayment penalties and/or acceleration fees, Note 5Q, Line (2)	19 487
11.	Book/adjusted carrying value at end of current period (Lines 1+2+3+4+5-6-7+8-9+10)	57 031 997
12.	Deduct total nonadmitted amounts	
13.	Statement value at end of current period (Line 11 minus Line 12)	57,031,997

SCHEDULE D - SUMMARY BY COUNTRY

	Lo	ng-Term Bonds and Stocks	OWNED December 31 o	of Current Year		
			1 Book/Adjusted	2	3	4
Description			Carrying Value	Fair Value	Actual Cost	Par Value of Bonds
BONDS	1.	United States				
Governments (including all obligations	2.	Canada				
guaranteed by governments)	3.	Other Countries				
	4.	Totals				
U.S. States, Territories and Possessions						
(direct and guaranteed)	5.	Totals				
U.S. Political Subdivisions of States, Territories						
and Possessions (direct and guaranteed)	6.	Totals				
U.S. Special Revenue and Special Assessment						
Obligations and all Non-Guaranteed						
Obligations of Agencies and Authorities of						
Governments and their Political Subdivisions	7.	Totals	18,740,629	23,174,100	16,523,946	27,814,327
Industrial and Miscellaneous, SVO Identified	8.	United States	32,606,974	37 , 289 , 137	32,664,517	32,336,465
Funds, Unaffiliated Bank Loans and Hybrid	9.	Canada	1,081,324	1,263,416	1,078,758	1,085,000
Securities (unaffiliated)	10.	Other Countries		2,881,376	2,614,985	2,586,872
·	11.	Totals	36,291,367	41,433,929	36,358,260	36,008,337
Parent, Subsidiaries and Affiliates	12.	Totals				
	13.	Total Bonds	55,031,996	64,608,029	52,882,206	63,822,664
PREFERRED STOCKS	14.	United States	2,000,000	2,217,800	2,000,000	
Industrial and Miscellaneous (unaffiliated)	15.	Canada				
	16.	Other Countries				
	17.	Totals	2,000,000	2,217,800	2,000,000	
Parent, Subsidiaries and Affiliates	18.	Totals				
	19.	Total Preferred Stocks	2,000,000	2,217,800	2,000,000	
COMMON STOCKS	20.	United States				
Industrial and Miscellaneous (unaffiliated)	21.	Canada				
,	22.	Other Countries	i			
	23.	Totals				
Parent, Subsidiaries and Affiliates	24.	Totals				
	25.	Total Common Stocks				
	26.	Total Stocks	2,000,000	2,217,800	2,000,000	
	27.		57,031,996	66,825,829	54,882,206	
	-/.	Total Bollas alla Otocks	37,001,000	33,020,023	3 T, 002 , 200	I

SCHEDULE D - PART 1A - SECTION 1

Quality and Maturity Distribution of All Bonds Owned December 31, at Book/Adjusted Carrying Values by Major Types of Issues and NAIC Designations

	1	2	3	4	5	6	7	8	9	10	11	12
	1,,,	Over 1 Year Through	Over 5 Years	Over 10 Years	0 00 1/	No Maturity	Total	Col. 7 as a	Total from Col. 7	% From Col. 8	Total Publicly	Total Privately Place
NAIC Designation 1. U.S. Governments	1 Year or Less	5 Years	Through 10 Years	Through 20 Years	Over 20 Years	Date	Current Year	% of Line 11.7	Prior Year	Prior Year	Traded	(a)
						XXX			8,878,552	12.5		
1.1 NAIC 1 1.2 NAIC 2						XXX			0,070,002	12.3		
1.2 NAIC 2						XXX						
1.4 NAIC 4						XXX						
1.5 NAIC 5						XXXXXX						
1.6 NAIC 6									0 070 550	40.5		
1.7 Totals						XXX			8,878,552	12.5		
2. All Other Governments						WWW						
2.1 NAIC 1						XXX						
2.2 NAIC 2						XXX						
2.3 NAIC 3						XXX						
2.4 NAIC 4						XXX						
2.5 NAIC 5						XXX						
2.6 NAIC 6						XXX						
2.7 Totals						XXX						
3. U.S. States, Territories a	and Possessions, etc.,	Guaranteed										
3.1 NAIC 1						XXX						
3.2 NAIC 2						XXX						
3.3 NAIC 3						XXX						
3.4 NAIC 4						XXX						
3.5 NAIC 5						XXX						
3.6 NAIC 6						XXX						
3.7 Totals						XXX						
U.S. Political Subdivision	ns of States. Territories	and Possessions. Gua	aranteed									
4.1 NAIC 1	1	1	1			XXX						
4.2 NAIC 2						XXX						
4.3 NAIC 3						XXX						
4.4 NAIC 4						XXX						
4.5 NAIC 5						XXX						
4.6 NAIC 6						XXX						
4.7 Totals						XXX						
5. U.S. Special Revenue &	Special Assessment (L Obligations etc Non-G	Luaranteed			AAA						+
5.1 NAIC 1	456 , 183			2,773,889	4,920,296	XXX	18,497,022	33.6	18,967,680	26.8	18,497,023	
5.2 NAIC 2			4,424,900		4,320,290 [XXX	243,604	0.4	243,095	0.3	243,605	
5.3 NAIC 3	4,47 كى	,109,132				XXX	∠43,004	JU.4	240,090	اد		
5.4 NAIC 3						XXXXXX						
5.5 NAIC 5		-				XXX						
5.6 NAIC 6		-				XXX						
		0 440 004	4 404 005	0.770.000	4 000 000		10 740 000	24.4	10 040 775	07.4	10 740 000	
5.7 Totals	510,655	6,110,881	4,424,905	2,773,889	4,920,296	XXX	18,740,626	34.1	19,210,775	27.1	18,740,628	

SCHEDULE D - PART 1A - SECTION 1 (Continued) Quality and Maturity Distribution of All Bonds Owned December 31, at Book/Adjusted Carrying Values by Major Types of Issues and NAIC Designations

	1	2	3	4	5	6	7	8	9	10	11	12
NAIC Designation	1 Year or Less	Over 1 Year Through 5 Years	Over 5 Years Through 10 Years	Over 10 Years Through 20 Years	Over 20 Years	No Maturity Date	Total Current Year	Col. 7 as a % of Line 11.7	Total from Col. 7 Prior Year	% From Col. 8 Prior Year	Total Publicly Traded	Total Privately Placed (a)
6. Industrial and Miscellaneo		0 Todis	Through to rears	Through 20 Tears	OVCI ZO TCUIS	Dute	Ourient real	70 OI LINC 11.7	T Hot Teal	T Hor Tear	Traucu	(α)
6.1 NAIC 1	997 , 182	4,616,259	2,379,413	2,137,720	3,470,864	XXX	13,601,438	24.7	20,284,558	28.7	4,500,760	9,100,675
6.2 NAIC 2	308,691	6,846,211	4,593,584	4,782,807	6, 158, 637	XXX	22,689,930	41.2	21,899,177	30.9	14,437,919	
6.3 NAIC 3	,	, , , , , , , , , , , , , , , , , , , ,	, ,	, , , , ,	, , , , , ,	XXX	, ,		503,692	0.7	, , , ,	, , , , ,
6.4 NAIC 4						XXX			,			
6.5 NAIC 5						XXX						
6.6 NAIC 6						XXX						
6.7 Totals	1,305,873	11,462,470	6,972,997	6,920,527	9,629,501	XXX	36,291,368	65.9	42,687,427	60.3	18,938,679	17,352,688
7. Hybrid Securities	, , .	, , , ,	- , - ,	- / / -	.,,		, . ,		, ,		.,,.	, ,
7.1 NAIC 1						XXX						
7.2 NAIC 2						XXX						
7.3 NAIC 3						XXX						
7.4 NAIC 4						XXX						
7.5 NAIC 5						XXX						
7.6 NAIC 6						XXX						
7.7 Totals						XXX						
8. Parent, Subsidiaries ar	nd Affiliates											
8.1 NAIC 1						XXX						
8.2 NAIC 2						XXX						
8.3 NAIC 3						XXX						
8.4 NAIC 4						XXX						
8.5 NAIC 5						XXX						
8.6 NAIC 6						XXX						
8.7 Totals						XXX						
9. SVO Identified Funds												
9.1 NAIC 1	XXX	XXX	ХХХ	XXX	XXX							
9.2 NAIC 2	XXX	XXX	ХХХ	ХХХ	XXX							
9.3 NAIC 3	XXX	XXX	ХХХ	ХХХ	XXX							
9.4 NAIC 4	XXX	XXX	ХХХ	XXX	XXX							
9.5 NAIC 5	XXX	XXX	ХХХ	XXX	XXX							
9.6 NAIC 6	XXX	XXX	XXX	XXX	XXX							
9.7 Totals	XXX	XXX	XXX	XXX	XXX							
10. Unaffiliated Bank Loans												
10.1 NAIC 1						XXX						
10.2 NAIC 2						XXX						
10.3 NAIC 3						XXX						
10.4 NAIC 4						XXX						
10.5 NAIC 5						XXX						
10.6 NAIC 6						XXX						
10.7 Totals						XXX						

11.7, Col. 7, Section 11

14.8 Line 14.7 as a % of Col. 14.9 Line 14.7 as a % of Line

14. Total Privately Placed

Bonds

14.1 NAIC 1

14.2 NAIC 2

14.3 NAIC 3

14.4 NAIC 4

14.5 NAIC 5

14.6 NAIC 6

14.7 Totals

1.1

928.154

...308,691

.1,236,845

19.8

.4,140,874

.2,559,328

.6,700,202

38.6

16.2

.1,622,148

.2,463,088

.14.2

...840.940

13.7

.319,596

1,859,734

2,179,330

..12.6

ANNUAL STATEMENT FOR THE YEAR 2020 OF THE MNL Reinsurance Company

SCHEDULE D - PART 1A - SECTION 1 (Continued)

Quality and Maturity Distribution of All Bonds Owned December 31, at Book/Adjusted Carrying Values by Major Types of Issues and NAIC Designations 10 12 Over 1 Year Through Over 5 Years Over 10 Years Col. 7 as a Total from Col. 7 % From Col. 8 Total Publicly Total Privately Placed No Maturity Total **NAIC** Designation 5 Years Through 10 Years Through 20 Years Over 20 Years Date **Current Year** % of Line 11.7 Prior Year 1 Year or Less Prior Year Traded (a) 11. Total Bonds Current Year ...8,391,160 1,453,365 .10,538,008 ..6.804.318 _XXX .22.997.783 ..9, 100, 675 .4,911,609 .32.098.460 11.1 NAIC 1 .4.782.807 .363.163 ...7 . 035 . 343 .4.593.584 .22.933.534 XXX XXX ..14.681.524 11.2 NAIC 2 .41.7 .8.252.013 XXX XXX 11.3 NAIC 3 11.4 NAIC 4 XXX XXX 11.5 NAIC 5 XXX XXX XXX XXX 11.6 NAIC 6 ..1,816,528 ..17 , 573 , 351 ..11,397,902 .9,694,416 ..14,549,797 ..55,031,994 ..100.0 XXX XXX .37,679,307 ..17 , 352 , 688 11.7 Totals XXX XXX XXX 31.9 20.7 17.6 26.4 100.0 68.5 11.8 Line 11.7 as a % of Col. 7 3.3 31.5 12. Total Bonds Prior Year ...3,843,293 ..7,945,744 .10,773,683 .12,376,938 .13,191,132 XXX XXX 48,130,790 .68.0 36,090,973 .12,039,817 12.1 NAIC 1 3,798,645 5,521,089 22,142,272 31.3 ..63,890 ...8,393,634 ...4,365,014 XXX XXX ...11,788,250 .10,354,022 12.2 NAIC 2 .503.692 .503.692 12.3 NAIC 3 XXX _XXX ..0.7 .503.692 XXX 12.4 NAIC 4 XXX. _XXX_ XXX 12.5 NAIC 5 XXX XXX 12.6 NAIC 6 48,382,915 .3,907,183 11,744,389 19,671,009 16,741,952 18,712,221 XXX XXX .70,776,754 22,393,839 12.7 Totals 27.8 23.7 XXX XXX 12.8 Line 12.7 as a % of Col. 9 5.5 16.6 26.4 XXX 100.0 68.4 31.6 13. Total Publicly Traded Bonds .51.0 ..5.182.170 ..6,301,254 .22.997.783 .36.090.973 .22.997.783 13.1 NAIC 1 .525,211 .6.397.134 .4,592,014 .41.8 XXX 13.2 NAIC 2 .54.472 4.476.016 ..3,752,645 .2,923,074 ..3,475,317 ..14,681,524 .26.7 ..11,788,251 ..16.7 14.681.524 XXX 13.3 NAIC 3 ..503,692 ..0.7 XXX 13.4 NAIC 4 XXX. XXX 13.5 NAIC 5 XXX 13.6 NAIC 6 7,515,088 .579.683 .10 . 873 . 150 .8,934,815 ..9,776,571 .37 . 679 . 307 .48.382.916 37.679.307 XXX 13.7 Totals .28.9 .19.9 ..25.9 .100.0 XXX XXX .100.0 13.8 Line 13.7 as a % of Col. ..1.5 ..23.7 _XXX_ XXX 13.9 Line 13.7 as a % of Line

68.5

...9, 100, 676

...8, 252, 013

17.352.689

.100.0

XXX

XXX.

.16.5

..15.0

31.5

XXX

.12,039,816

.10,354,022

.22,393,838

XXX

XXX

XXX

..17.0

14.6

31.6

68.5

XXX

XXX

_XXX.

_XXX. _XXX.

XXX

XXX

..XXX..

XXX

..9,100,676

..8,252,013

.17 , 352 , 689

.100.0

14.9 Line 14.7 as a % of Line												
11.7, Col. 7, Section 11	2.2	12.2	4.5	4.0	8.7		31.5	XXX	XXX	XXX	XXX	31.5
(a) Includes \$												
(b) Includes \$												
(c) Includes \$												
reliance on the insurer's certification that the issuer is current in all principal and interest payments. "6*" means the NAIC designation was assigned by the SVO due to inadequate certification of principal and interest payments.												
(d) Includes the following amount of sho	ort-term and each equival	ant hands by NAIC das	signation: NAIC 1\$	· NI	AIC 2 \$: NAIC 3 \$: NAIC 4 \$	· NIA	JC 5 \$	· NAIC 6 \$	
(a) includes the following amount of sho	nt-term and cash equivar	ent bonds by NAIC des	ignation. 14/110 1Ψ	, INA	AIC Z \$, 117 110 0 0 u		, INAIC 4 \$, INA	ис э ф	, INAIC 0 ф	

17.8

.2,089,904

..2,683,320

.4,773,224

.27.5

8.06 Affiliated Bank Loans - Acquired...

8.07 Totals

ANNUAL STATEMENT FOR THE YEAR 2020 OF THE MNL Reinsurance Company

				DULE D -								
Distribution by Type	M :	aturity Distribution	of All Bonds Owned 3 Over 5 Years	d December 31, At B 4 Over 10 Years	Sook/Adjusted Carry 5	ring Values by Majo 6 No Maturity	or Type and Subtype 7 Total	8 Col. 7 as a	9 Total from Col. 7	10 % From Col. 8	11 Total Publicly	12 Total Privately
	1 Year or Less	Through 5 Years	Through 10 Years	Through 20 Years	Over 20 Years	Date	Current Year	% of Line 11.08		Prior Year	Traded	Placed
1. U.S. Governments			1									
1.01 Issuer Obligations						XXX			8,878,552	12.5		
1.02 Residential Mortgage-Backed Securities						XXX				ļ		
1.03 Commercial Mortgage-Backed Securities						XXX				ļ		
1.04 Other Loan-Backed and Structured Securities						XXX						
1.05 Totals						XXX			8,878,552	12.5		
2. All Other Governments						XXX						
2.01 Issuer Obligations		-	ļ	ļ								
2.02 Residential Mortgage-Backed Securities			ļ			XXXXXX	+	ļ		····		
2.03 Commercial Mortgage-Backed Securities						XXX						
2.04 Other Loan-Backed and Structured Securities												
2.05 Totals						XXX	1	ļ				
U.S. States, Territories and Possessions, Guaranteed 3.01 Issuer Obligations						Lxxx						
3.02 Residential Mortgage-Backed Securities						XXX	-					
3.03 Commercial Mortgage-Backed Securities		-				XXX	-					
3.04 Other Loan-Backed and Structured Securities						XXX						
3.05 Totals						XXX						
U.S. Political Subdivisions of States. Territories and Possess	oiona Cuarantaad					^^^						
4.01 Issuer Obligations	Sioris, Guaranteeu 					LXXX						
4.02 Residential Mortgage-Backed Securities						XXX						
4.03 Commercial Mortgage-Backed Securities						XXX						
4.04 Other Loan-Backed and Structured Securities						XXX						
4.05 Totals						XXX						
	Non-Guaranteed											
U.S. Special Revenue & Special Assessment Obligations, etc. 5.01 Issuer Obligations	300.008	5,553,222	4,066,446	2,395,139	2,780,322	XXX	15,095,137	27.4	15,089,192	21.3	15,095,138	
5.02 Residential Mortgage-Backed Securities	210,647	557,660	358.459	378,750	9,119	XXX	1,514,635	2.8	1,955,911	2.8	1,514,634	
5.03 Commercial Mortgage-Backed Securities	,	, , , , , , , , , , , , , , , , , , , ,	,	,	2,130,855	XXX	2,130,855	3.9	2,165,674	3.1	2,130,855	
5.04 Other Loan-Backed and Structured Securities						XXX	T		, , .		, , , , , , , , , , , , , , , , , , , ,	
5.05 Totals	510,655	6,110,882	4,424,905	2,773,889	4,920,296	XXX	18,740,627	34.1	19,210,777	27.1	18,740,627	
6. Industrial and Miscellaneous	,	, ,	, ,	, ,			, ,		, ,		, , ,	
6.01 Issuer Obligations	313,260	6,395,215	6,001,823	6,079,166	7,465,513	XXX		47 .7	29,461,765	41.6	16,911,813	9,343,163
6.02 Residential Mortgage-Backed Securities	33,900	117,032	93,320		<u> </u>	XXX	322,682	0.6	385,908	0.5	322,683	<u> </u>
6.03 Commercial Mortgage-Backed Securities	35,128	1,174,355			<u> </u>	XXX	1,209,483	2.2	2,276,276	3.2	35, 128	1 , 174 , 355
6.04 Other Loan-Backed and Structured Securities	923,586	3,775,868	877,854	762,931	2,163,985	XXX	8,504,224	15.5	10,563,476	14.9	1,669,055	6,835,170
6.05 Totals	1,305,874	11,462,470	6,972,997	6,920,527	9,629,498	XXX	36,291,366	65.9	42,687,425	60.3	18,938,679	17,352,688
7. Hybrid Securities												
7.01 Issuer Obligations		.	ļ			XXX		ļ				
7.02 Residential Mortgage-Backed Securities		.	ļ			XXX		ļ				
7.03 Commercial Mortgage-Backed Securities		.	ļ	ļ		XXX		ļ		ļ		
7.04 Other Loan-Backed and Structured Securities						XXX						
7.05 Totals						XXX						
Parent, Subsidiaries and Affiliates 8.01 Issuer Obligations						XXX						
8.02 Residential Mortgage-Backed Securities						XXX		ļ				
8.03 Commercial Mortgage-Backed Securities						XXX				ļ		
8.04 Other Loan-Backed and Structured Securities		<u> </u>	ļ		ļ	XXX		ļ		ļ		
8.05 Affiliated Bank Loans – Issued		<u> </u>				XXX		ļ		ļ		
9 06 Affiliated Pank Leans Assuired	I	1	1	1	I	l yyy	1	1		1 1		I

XXX

SCHEDULE D - PART 1A - SECTION 2 (Continued) Maturity Distribution of All Bonds Owned December 31, at Book/Adjusted Carrying Values by Major Type and Subtype of Issues

		Maturity Distribution	of All Bonds Owne	d December 31, at E	Book/Adjusted Carry	ing Values by Majo	r Type and Subtype	of Issues				
	1	2	3	4	5	6	7	8	9	10	11	12
		Over 1 Year	Over 5 Years	Over 10 Years		No Maturity	Total	Col. 7 as a	Total from Col. 7	% From Col. 8	Total Publicly	Total Privately
Distribution by Type	1 Year or Less	Through 5 Years	Through 10 Years	Through 20 Years	Over 20 Years	Date	Current Year	% of Line 11.08	Prior Year	Prior Year	Traded	Placed
9. SVO Identified Funds												
9.01 Exchange Traded Funds Identified by the SVO	XXX	XXX	XXX	XXX	XXX							
9.02 Bond Mutual Funds Identified by the SVO	XXX	XXX	XXX	XXX	XXX							
9.03 Totals	XXX	XXX	XXX	XXX	XXX							
10. Unaffiliated Bank Loans												
10.01 Bank Loans - Issued						XXX						
10.02 Bank Loans – Acquired						XXX						
10.03 Totals						XXX						
11. Total Bonds Current Year												
11.01 Issuer Obligations	613,268	11,948,437	10,068,269	8,474,305	10,245,835	XXX	41,350,114	75.1	XXX	XXX	32,006,951	9,343,163
11.02 Residential Mortgage-Backed Securities	244,547	674,692	451,779	457 , 180	9,119	XXX	1,837,317	3.3	XXX	XXX	1,837,317	
11.03 Commercial Mortgage-Backed Securities	35 , 128	1,174,355			2,130,855	XXX	3,340,338	6.1	XXX	XXX	2,165,983	1,174,355
11.04 Other Loan-Backed and Structured Securities	923,586	3,775,868	877,854		2,163,985	XXX	8,504,224	15.5	XXX	XXX	1,669,055	6,835,170
11.05 SVO Identified Funds	XXX	XXX	XXX	XXX	XXX				XXX	XXX		
11.06 Affiliated Bank Loans						XXX			XXX	XXX		
11.07 Unaffiliated Bank Loans						XXX			XXX	XXX		
11.08 Totals	1,816,529	17 ,573 ,352	11,397,902	9,694,416	14,549,794			100.0	XXX	XXX	37,679,306	17 , 352 , 688
11.09 Lines 11.08 as a % Col. 7	3.3	31.9	20.7	17.6	26.4		100.0	XXX	XXX	XXX	68.5	31.5
12. Total Bonds Prior Year	0.0	01.0	20.7	17.0	20.1		100.0	7000	7000	7000	00.0	01.0
12.01 Issuer Obligations	3,587,580	6,669,962	15,722,347	15,712,709	11,736,911	XXX	XXX	XXX	53,429,509	75.5	41,995,224	11,434,285
12.02 Residential Mortgage-Backed Securities	240,397	769,510		390,374	409,996	XXX	XXX	XXX	2,341,819	3.3	2,341,818	
12.03 Commercial Mortgage-Backed Securities	79,206	165,851			4,196,893	XXX	XXX	XXX	4,441,950	6.3	2,201,922	2,240,029
12.04 Other Loan-Backed and Structured Securities		4,139,066	3,417,120	638.869	2,368,421	XXX	XXX	XXX	10,563,476	14.9	1,843,953	8,719,524
12.05 SVO Identified Funds	XXX	XXX	XXXXXX	XXX	XXXXXX		XXX	XXX			1,040,000	0,710,024
12.06 Affiliated Bank Loans			////			XXX	XXX	XXX				
12.07 Unaffiliated Bank Loans						XXX	XXX	XXX	•••••			
12.08 Totals	3,907,183	11,744,389	19,671,009	16,741,952	18,712,221	AAA	XXX	XXX	70,776,754	100.0	48,382,917	22,393,838
12.09 Line 12.08 as a % of Col. 9	5.5	16.6	27.8	23.7	26.4		XXX	XXX	100.0	XXX	68.4	31.6
13. Total Publicly Traded Bonds	0.0	10.0	21.0	23.1	20.4		۸۸۸	۸۸۸	100.0	۸۸۸	00.4	31.0
13.01 Issuer Obligations	300,008	9,840,106	8,316,223	6,294,976	7,255,639	XXX	32,006,952	58.2	41,995,225	59.3	32,006,952	XXX
13.02 Residential Mortgage-Backed Securities	244,547	674,692	451,779	457 , 180	9,119	XXX	1,837,317	3.3	2,341,819	3.3	1,837,317	XXX
13.03 Commercial Mortgage-Backed Securities	244,347	014,032	451,775	407 , 100	2,130,855	XXX	2,165,983	3.9	2,201,922	3.1	2,165,983	XXX
13.04 Other Loan-Backed and Structured Securities		358,353	166,813		380,958	XXX	1,669,055	3.0	1,843,952	2.6	1,669,055	XXX
13.05 SVO Identified Funds	XXX	XXX	XXX		XXX	ΛΛΛ	1,009,000		1,043,932	2.0	1,009,000	XXX
13.06 Affiliated Bank Loans	ΛΛΛ	ΛΛΛ	ΛΛΛ	ΛΛΛ	ΛΛΛ	XXX	-					XXX
13.07 Unaffiliated Bank Loans						XXX						XXX
13.08 Totals	579,683		8,934,815	7,515,087	9,776,571	۸۸۸		68.5	40, 202, 040	00.4	37,679,307	XXX
									48,382,918	68.4		
13.09 Line 13.08 as a % of Col. 7	1.5	28.9	23.7	19.9	25.9		100.0	XXX	XXX	XXXXXX	100.0	XXX XXX
	1.1	19.8	16.2	13.7	17.8		68.5	XXX	XXX	λλλ	68.5	ХХХ
14. Total Privately Placed Bonds	313.260	2 100 221	1 750 047	2 170 220	2 000 106	vvv	0 242 462	17.0	11 424 205	16.2	XXX	0 242 462
14.01 Issuer Obligations		2,108,331	1,752,047	2,179,329	2,990,196	XXX	9,343,163	17.0	11,434,285	10.2		9,343,163
14.02 Residential Mortgage-Backed Securities		4 474 055				XXX	4 474 055		0.040.000		XXX	4 474 055
14.03 Commercial Mortgage-Backed Securities	000 500	1,174,355	744 044		4 700 000	XXX	1,174,355	2.1	2,240,028	3.2	XXX	1,174,355
14.04 Other Loan-Backed and Structured Securities	923,586	3,417,515	711,041	VVV	1,783,028	XXX	6,835,170	12.4	8,719,524	12.3	XXX	6,835,170
14.05 SVO Identified Funds	XXX	XXX	XXX	XXX	XXX	yvv	-			-	XXX	
14.06 Affiliated Bank Loans						XXX	ļ			·	XXX	
14.07 Unaffiliated Bank Loans	4 000 010	0.700.00	0 100 222	0 470 000	4 770 000	XXX	17.050.000	0.5	20 202 227		XXX	17.050.000
14.08 Totals	1,236,846	6,700,201	2,463,088	2,179,329	4,773,224		17,352,688	31.5	22,393,837	31.6	XXX	17,352,688
14.09 Line 14.08 as a % of Col. 7	7.1	38.6	14.2	12.6	27.5		100.0	XXX	XXX	XXX	XXX	100.0
14.10 Line 14.08 as a % of Line 11.08, Col. 7, Section 11	2.2	12.2	4.5	4.0	8.7		31.5	XXX	XXX	XXX	XXX	31.5

Schedule DA - Verification Between Yrs

NONE

Schedule DB - Part A - Verification NONE

Schedule DB - Part B - Verification NONE

Schedule DB - Part C - Section 1

NONE

Schedule DB - Part C - Section 2

NONE

Schedule DB - Verification NONE

SCHEDULE E - PART 2 - VERIFICATION BETWEEN YEARS

(Cash Equivalents) Money Market Total Bonds Other (a) Mutual Funds ...3,499,148 ...3,499,148 1. Book/adjusted carrying value, December 31 of prior year... 2. Cost of cash equivalents acquired...... 3. Accrual of discount.... .852 .852 4. Unrealized valuation increase (decrease)... 5. Total gain (loss) on disposals... ..3,500,000 ..3,500,000 6. Deduct consideration received on disposals... 7. Deduct amortization of premium.... 8. Total foreign exchange change in book/adjusted carrying value. 9. Deduct current year's other-than-temporary impairment recognized. 10. Book/adjusted carrying value at end of current period (Lines 1+2+3+4+5-6-7+8-9)... 11. Deduct total nonadmitted amounts..... 12. Statement value at end of current period (Line 10 minus Line 11)

 $⁽a)\ Indicate\ the\ category\ of\ such\ investments,\ for\ example,\ joint\ ventures,\ transportation\ equipment$

Schedule A - Part 1

NONE

Schedule A - Part 2

NONE

Schedule A - Part 3

NONE

Schedule B - Part 1

NONE

Schedule B - Part 2

NONE

Schedule B - Part 3

NONE

SCHEDULE BA - PART 1

						J		JULL		ANI								
					Sho	wina Other	Long-Term I	Invested Asse	ts OWNED D	December 31 of C	Current Year							
1	2	3	Location	6	7	8	T 9	10	11	12		Change in E	Book/Adjusted Carr	ving Value		18	19	20
,	_			5	NAIC	Ĭ		"		·-	13	14	15	16	17	i		20
			4	3	Desig-						13	14	10	10	17			
					nation.													
					NAIC													
					Desig-													
					nation													
					Modifier &					Book / Adjusted		Current Year's	Current Year's		Total			
					SVO					Carrying	Unrealized	(Depreciation)	Other-Than-	Capitalized	Foreign		Commitment	.
				Name of		Date	Type			Value	Valuation	or	Temporary	Deferred	Exchange		for	Percentage
CUSIP				Vendor or	Admin-	Originally	and	Actual	Fair	Less	Increase	(Amortization)/	Impairment	Interest and	Change in	Investment	Additional	of
	l				istrative		1	1	l .	1						1	1	1
Identification		Code (City S	tate General Partne	Symbol	Acquired	Strategy	Cost	Value	Encumbrances	(Decrease)	Accretion	Recognized	Other	B./A.C.V.	Income	Investment	Ownershi
	duction - Unaffiliated																	
	duction - Affiliated																	
	quipment - Unaffiliated																	
Transportation E	quipment - Affiliated																	
Mineral Rights -	- Unaffiliated																	
Mineral Rights -	- Affiliated																	
	Private Funds with Underlying Ass	ets Having Characte	eristics of Bonds -	NAIC Designation Assigned by t	ne Securities V	aluation Offi	ce (SVO) - Unaff	filiated										
	Private Funds with Underlying Ass																	
	Private Funds with Underlying Ass																	
	Private Funds with Underlying Ass				by the Securitie	es valuation	uttice (SVU) - F	ATTILIATED										
	Private Funds with Underlying Ass																	
	Private Funds with Underlying Ass																	
Non-Registered F	Private Funds with Underlying Ass	ets Having Characte	eristics of: Other Fi	ixed Income Instruments - Unaff	iliated													
	Private Funds with Underlying Ass																	
Joint Venture, P	Partnership or Limited Liability	Company Interests	for Which the Underly	ving Assets Have the Characteri	stics of: Fixed	Income Instr	uments - NAIC De	esignation Assign	ed by the Secur	ities Valuation Offi	ce (SVO) - Unaffi	liated						
	Partnership or Limited Liability																	
	Partnership or Limited Liability																	
	Partnership or Limited Liability																	
								esignation not as	signed by the 5	ecurres varuation	UTTICE (SVU) - AT	IIIIateu						
	Partnership or Limited Liability																	
	Partnership or Limited Liability (
	Partnership or Limited Liability (
	Partnership or Limited Liability (
Joint Venture, P	Partnership or Limited Liability (Company Interests	for Which the Underly	ving Assets Have the Characteri	stics of: Morto	gage Loans -	Unaffiliated											
	Partnership or Limited Liability																	
	Partnership or Limited Liability																	
	Partnership or Limited Liability																	
	res, etc Unaffiliated	company microsts	TOT WITTON THE ONGETTY	yring Assets have the characteri	Stres or. Other	i - Allillato	u											
		1 1		LEADMEDS EVOLUNIOS CAS	ITAL I VVV	10/04/0046	1	0.45 407	244 240	240 025		1 200	1	1	1	17 605		
309588-AU-5	FARMERS EXCHANGE CAPITAL			FARMERS EXCHANGE CAP	TALXXX	12/01/2016.		245,407	311,348	246,635								
000500 11 0	ELDWEDO EVOLUNDE OLDUTAL III			FARMERS EXCHANGE CAF		40/04/0040		4 000 000	4 004 000	4 000 000						54.540		
30958Q-AA-9	FARMERS EXCHANGE CAPITAL III				XXX	12/01/2016.		1,000,000	1,231,680	1,000,000						54,540		
				NATIONAL LIFE INSURA									, [
	NATIONAL LIFE INSURANCE CO				XXX	12/01/2017.		306,466	399,980			(1,169	/					
	plus Debentures, etc. – Unaffilia	ted						1,551,873	1,943,008	1,549,842		(840)			98,415		XXX
	res, etc Affiliated																	
Collateral Loans	s - Unaffiliated																	
Collateral Loans	s - Affiliated																	
Non-collateral L	_oans - Unaffiliated																	
	oans - Affiliated																	
Capital Notes -																		
Capital Notes -																		
		11 ((:1: 1 1																
	ral Low Income Housing Tax Credit																	
	ral Low Income Housing Tax Credit																	
	Federal Low Income Housing Tax Cr		ed															
Non-Guaranteed F	Federal Low Income Housing Tax Cr	edit - Affiliated																
Guaranteed State	E Low Income Housing Tax Credit -	Unaffiliated																
	e Low Income Housing Tax Credit -																	
	State Low Income Housing Tax Cred																	
	State Low Income Housing Tax Cred																	
	ncome Housing Tax Credit - Unaffi																	
	ncome Housing Tax Credit - Affilia																	
	Finance Investment - Unaffiliate	d																
	of Assets - Unaffiliated																	
	of Assets - Affiliated																	
	ubtotals - Unaffiliated							1.551.873	1.943.008	1.549.842		(840)			98,415		XXX
	ubtotals - Offamiliated							1,001,070	1,040,000	1,040,042		(040)	1		1	30,413		XXX
														1	1		l	
5099999 Tota	als							1,551,873	1,943,008	1,549,842		(840) [98,415		XXX

Book/	Adjusted Carrying Value by	y NAIC	Designation Category F	ootnot	e:					
1A	\$	1B	\$	1C	\$	1D	\$ 1E	\$ 1F	\$ 1G	\$
2A	\$	2B	\$	2C	\$					
3A	\$	3B	\$	3C	\$					
4A	\$	4B	\$	4C	\$					
5A	\$	5B	\$	5C	\$					
6	\$									

Schedule BA - Part 2

NONE

Schedule BA - Part 3

SCHEDULE D - PART 1 Showing All Long-Term BONDS Owned December 31 of Current Year

								Showing All L	ong-Term BO		ember 31 of Current									
1 1	2		des	6	7	Fair	Value	10	11	Cl	hange in Book / Adjust	ted Carrying Value				Interes	st		Da	ites
		3 4 F o		NAIC Designation . NAIC		8	9			12	13	14 Current Year's	15 Total	16	17	18	19	20	21	22
		r		Designation								Other	Foreign							
		e		Modifier		Rate Used			Book/	Unrealized	0	Than	Exchange		F. (Admitted	Amount		Stated
CUSIP				and SVO dministrat-	Actual	to Obtain Fair	 Fair	Par	Adjusted Carrying	Valuation Increase/	Current Year's (Amortization)/	Temporary Impairment	Change In	Rate	Effective Rate	When	Amount Due &	Rec. Durina		Contractual Maturity
Identification	Description	Code n		ve Symbol		Value	Value	Value	Value	(Decrease)	Accretion	Recognized	B./A.C.V.	of	of	Paid	Accrued	Year	Acquired	Date
	Governments - Issuer Obligat																			
Bonds - U.S.	Governments - Residential Mo Governments - Commercial Mor	tgage-Backed	l Securities																	
	Governments – Other Loan-Bac Other Governments – Issuer Ob		<u>ictured Secur</u>	ities																
)ther Governments - Residenti		Backed Secur	ities																
Bonds - All 0	ther Governments - Commercia	I Mortgage-B	Backed Securi	ties																
	Other Governments - Other Loa				0.1.															
	States, Territories and Pos States, Territories and Poss						Securities													
	States, Territories and Poss																			
	States, Territories and Poss																			
	Political Subdivisions of St Political Subdivisions of St								ition											
	Political Subdivisions of St																			
	Political Subdivisions of St																			
	Special Revenue and Special	Assessment O	bligations a							ir Political Subdi		igations								
	ALHSCD 0 8/1/2029 ALHSCD 0 8/1/2030.		ļļ.	1.C FE	187,245 250,470	89 .2520 87 .0930	615,839 870,930	690,000 1,000,000	375,986 505,345		25,676 34,738				7.200 7.250	N/A N/A			02/10/2011 02/10/2011	08/01/2029 08/01/2030
	CA HOUSING FIN AGCY MFH III				· .		,	, ,	,											
13034P-UH-8 2	2015A CA HOUSING FIN AGCY MFH III		1,2	1.E FE	370,000	108.3650	400,951	370,000	370,000					3.650	3.650	FA	5,627	15,241	04/08/2015	08/01/2025
13034P-UJ-42	2015A CSPSCD 6.3 5/1/2026		1,2	1.E FE	1,000,000	106.9390	1,069,390 711,669	1,000,000 700.000	1,000,000					4.050 6.300	4.050 6.300	FA	16,875	40,500	04/08/2015	08/01/2030
	CULDEV 8.5 11/1/2024		1,2 1,2	1.C FE 2.A FE	700,000 240,125	101 .6670 106 .6890	261,388	245,000	243,605		509			8.500	8.770	MN	7,350 3,471	44,100	04/13/2011 03/02/2011	05/01/2026 11/01/2024
232723-HC-3(CYPSCD 0 8/1/2028			1.D FE	229,788	91.8270	716,251	780,000	456, 181		31,153				7 . 200	N/A			04/15/2011	08/01/2028
	CYPSCD 6.65 8/1/2025 FSRSCD 6.05 5/1/2026		1,2	1.D FE	700,000 1,500,000	118 . 1420 101 . 5640		700,000 1,500,000	700,000					6.650	6.650 6.050	FA	19,396 15,125	46,550 90,750	04/07/2011 04/20/2011	08/01/2025 05/01/2026
	FMTSCD 6.08 8/1/2026		I , Z	1.A FE	250,000	121.6920	304,230	250,000	250,000					6.080	6.080	FA	6.333	15.200	03/11/2011	08/01/2026
111	TX HOUSTON SPORT SENIOR LIEN						· '		ĺ '								,,,,,,,,,,,,,,,,,,,,,,,,,,,,,,,,,,,,,,,	,,,,,,,,,,,,,,,,,,,,,,,,,,,,,,,,,,,,,,,		
413890-EP-5_2	2014A CA INLAND VALLEY REDEV 2014B		1,2	1.F FE	1,016,600 500,000	38 .8640	1,554,560 519,715	4,000,000 500.000	1,321,723 500,000		59,910			4.232	4.690 4.230	N/A	7.053	21,160	04/29/2015 05/08/2014	11/15/2044 03/01/2022
45750T-AP-8(CA INLAND VALLEY REDEV 2014B		11	1.0 FE	500,000	103.9430	544,990	500,000	500,000					4.432	4 . 430	MS	7,387	21,100	05/08/2014	09/01/2023
542433-ND-5 L	LONSCD 5.914 8/1/2025		ļ	1.D FE	1,500,000	115.7590	1,736,385	1,500,000	1,500,000					5.914	5.910	FA	36,963	88,710	04/20/2011	08/01/2025
	MARSCD 5.834 7/1/2025FL MIAMI-DADE CNTY SPL OBLIG		 	1.C FE	250,000 1,070,550	122.5580	306,395 2.304.550	250,000 5.000.000	250,000 1.458.599		70.826			5.834	5.830 5.040	JJ N/A	7,293	14,585	03/18/2011 10/08/2014	07/01/2025 10/01/2045
646136-EV-9 N	NJ TTF 2006C	ě.		1.F FE	1,053,650	79.6840	1,992,100	2,500,000	1,411,315		65,907				4.840	N/A			11/18/2014	12/15/2032
	PCT 5.4 2/1/2026		ļļ.	1.D FE	273,951	122 . 1940	366,582	300,000	288,257		1,905			5.400	6.310	FA		16,200	03/30/2011	02/01/2026
80182Y-BS-5	CA SANTA CRUZ REDEV AGCY		1.2	1.C FE	979.940	109.8950	1.098.950	1.000.000	983.825		771			4.250	4.400	MS	14.167	42.500	04/17/2015	09/01/2035
	YBCSCD 0 9/1/2027			1.F FE	382,005	91.8380	1,161,751	1,265,000	780,303		54,549				7.380	N/A			02/17/2011	09/01/2027
2599999 - Bo	londs - U.S. Special Revenue			bligations																
	and all Non-Guaranteed Obli Authorities of Governments	gations of Ac and Their Pol	gencies and Litical Subdi	ivisions -																
	Issuer Obligations				12,954,324	XXX	18,887,080	24,050,000			345,944			XXX	XXX	XXX	153,790	478,481	XXX	XXX
	Special Revenue and Special	Assessment O	bligations a	nd all Non-						ir Political Subdi		Mortgage-Backed S	ecurities							
3136A8-SS-0F 3137A5-P2-4F			 	1.A	365,000 145,407	99 . 2560	496,280 183,139	500,000 169,033	380,695 161,904		2,039 21,803			2.000 4.000	4.670 5.300	MON	833	10,000	06/25/2013 05/24/2011	09/25/2042 01/15/2041
31397Q-G5-1 F	FNR 2011-18 ZE			1.A	317,491	112.2270	395 147	352,096	340,021		28,893			4.500	5 430	MON	1,320	19,180	02/01/2011	03/25/2041
31397S-G9-9 F			ļ	1.A	603,098	113.3830	747,506	659,275	632,015		64,794			4.500	5.540	MON	2,472	28,826	04/13/2011	05/25/2041
2699999 - Bo	londs - U.S. Special Revenue and all Non-Guaranteed Obli			bilgations																
	Authorities of Governments	and Their Pol	Jitical Subd	ivisions -																
	Residential Mortgage-Backed	Securities			1,430,996		1,822,072	1,680,404	, , , , , , ,	<u> </u>	117,529		L	XXX	XXX	XXX	5,892	66,215	XXX	XXX
Bonds - U.S.	Special Revenue and Special	Assessment O	bligations a	ind all Non-	-Guaranteed Obl	igations of Ag	encies and Auth	orities of Gove	rnments and The	<u>ır Political Subdi</u>	visions - Commercial	Mortgage-Backed Se	curities							

SCHEDULE D - PART 1

Showing All	Long Torm RON	IDS Owned Decor	mhar 31 of Curran	t Voor

	Showing All Long-Term BONDS Owned December 31 of Current Year 1 2 Codes 6 7 Fair Value 10 11 Change in Book / Adjusted Carrying Value Interest Dates																			
1	2	С	odes	6	7	Fair	Value									Interes	st		Da	ites
		3 4	5	NAIC	1	8	9			12	13	14	15	16	17	18	19	20	21	22
		F	1	Designation								Current								
1		0		, NAIC								Year's	Total							
1		r		Designation								Other	Foreign							
1		e		Modifier		Rate Used			Book/	Unrealized		Than	Exchange				Admitted	Amount		Stated
		i		and SVO		to Obtain			Adjusted	Valuation	Current Year's	Temporary	Change		Effective		Amount	Rec.		Contractual
CUSIP		g		Administrat-		Fair	Fair	Par	Carrying	Increase/	(Amortization)/	Impairment	In	Rate	Rate	When	Due &	During		Maturity
Identification	Description	Code n	CHAR		Cost	Value	Value	Value	Value	(Decrease)	Accretion	Recognized	B./A.C.V.	of	of	Paid	Accrued	Year	Acquired	Date
3138LC-X5-9				1.A	2,138,626	118 . 2840	2,464,948	2,083,923	2,130,855		(2,440)			4.130	3.890	MON	7,411	87,500	12/24/2015	01/01/2046
2799999 - B	Bonds - U.S. Special Revenue an																			
	and all Non-Guaranteed Obliga																			
	Authorities of Governments an Commercial Mortgage-Backed Se		offical Si	ubdivisions -	2.138.626	XXX	2.464.948	2.083.923	2.130.855		(2.440)			XXX	XXX	l xxx l	7.411	87.500	XXX	XXX
Ronde II S	Special Revenue and Special As		Obligation	ne and all Mon						ir Dolitical Subdi	(=)/	Backed and Structu	urod Socurition		۸۸۸	۸۸۸	7,411	07,500	۸۸۸	۸۸۸
	Bonds - U.S. Special Revenue an				- Guaranteeu Obii	I NO NO	ciicies anu Autii	UTITIES OF GOVE	ITIIIIEITES AITU THE	II FUITLICAL SUDUI	VISIONS - OTHER LOGIT-	Tacked and Structi	T Securities							
3 199999 - D	and all Non-Guaranteed Obliga																			
	Authorities of Governments an																			
	Subtotals - U.S. Special Reve																			
	Obligations and all Non-Guara																			1
	Governments and Their Politic				16,523,946	XXX	23,174,100	27,814,327	18,740,629		461,033			XXX	XXX	XXX	167,093	632,196	XXX	XXX
Bonds - Indus	strial and Miscellaneous (Unaff			bligations			, , , , , , , , , , , , , , , , , , , ,		, , , , , ,		,			•			,			
	APOLLO MANAGEMENT HOLDINGS LP.		1	1.G FE	999,120	116.3480	1,163,480	1,000,000	999,477		84			4.400	4.410	MN	4,156	44,000	05/24/2016	05/27/2026
	APPLE_INC	ļ	1	1.B FE	497,650	134 . 7790	673,895	500,000	498,039		87			4.641	4.670	FA	8,251	22,500	02/16/2016	02/23/2036
	ARES FINANCE CO LLC.		1,2	2.A FE	982,680	107 . 5480	1,075,480	1,000,000	992,614		1,773	ļ		4.000	4.210	A0	9,222	40,000	10/01/2014	10/08/2024
	ARMY HAWAII FMLY HSING TRST			1	500.000	405 4000	007 405	500 000	500 000					F 750	F 750		4 070	00.750	04/45/0045	00/45/0050
04250C-AB-8	ADMY HAWALL EMPY HOLDS TROT			1.G FE	500,000	125 . 4990	627 , 495	500,000	500,000		ļ		·	5.750	5.750	JD	1,278	28,750	04/15/2015	06/15/2050
04250G-AB-9	ARMY HAWAII FMLY HSING TRST			4055	500,000	125.4860	627,430	500,000	500.000					5.750	5.750	JD	1,278	28,750	04/15/2015	06/15/2050
	FT BELVOIR LAND LLC			1.G FE 1.E FE	231.630	123.4600	363 . 336	300,000	240,077		1.145		 	5.730	7.250	JD	720	16,200	02/11/2011	12/15/2047
	NY CHARITY HEALTH (WESTCH				231,030	121.1120			240,011		, 140			1				10,200		12/ 13/204/
	MED) 201			2.C FE	500.000	131.7850	658,925	500,000	500.000					6.250	6.250	MN	5,208	31,250	05/14/2015	11/01/2035
	CPMRK 2007-AETC A1			2.A	787,580	113.4620	890,265	784,637	787,420		(62)		1	5.746	5.720	MON	2,630	45,085	02/11/2015	02/10/2052
	COMPASS BANK.		1,2	2.B FE	990,190	112.1830	1,121,830	1,000,000	995,330		983			3.875	3.990	A0	8,719	38,750	04/07/2015	04/10/2025
	FIRST MERIT BANK (OHIO)			2.A FE	1,000,000	114 .8130	1,148,130	1,000,000	1,000,000					4.270	4.270	MN	4,270	42,700	11/18/2014	11/25/2026
	FLNG LIQUEFACTION 2 LLC			2.B FE	954,400	98.5500	940,561	954,400	954,400				<u> </u>	4 . 125	4.120	MS	9,952	39,369	07/12/2016	03/31/2038
	GMACN 2005-DRUM A			2.B FE	482,889	111.8300	504,799	451,397	481,074		(800)			5.465	5.030	MON	1,439	24,672	05/20/2016	05/10/2050
38141G-GM-0	GOLDMAN SACHS GROUP INC			2.A FE	1,479,914	156.6110	2,270,860	1,450,000	1,475,317		(630)			6.250	6.090	FA	37 , 760	90,625	04/25/2011	02/01/2041
	HARRIS CORPORATION			2.B FE	500,000	130 .8930	654,465	500,000	500,000					4.854	4.850	A0	4,315	24,270	04/22/2015	04/27/2035
	JPMORGAN CHASE & CO		1,2	2.B FE	1,000,000	99.6920	996,920	1,000,000	1,000,000		1,009			4.051	4.050 4.740	FMAN	6,864	48,455	04/14/2015	12/01/2049
	JUNIPER NETWORKS INCJUNIPER NETWORKS INC.		1,2	2.B FE	491,935 998,830	111.6290 113.8160	558,145 1,138,160	500,000	496,428 999,401		119		+	4.500	4.740	MS JD	6,625 1,933	22,500	02/23/2016 02/25/2015	06/15/2024
	LMH SPE AM LLC / LMH SP 5.9	·		2.B FE		113.0100	1,130,100				19	·····	†	44.300	4.300	uu	, 933	43,300	DZ / ZO / ZU 10	06/15/2025
	21JUN48		1 2	2.B PL	940.763	104.8500	986.390	940,763	940.763					5.900	5.900	JD	1,542	56.292	03/13/2015	06/21/2048
3320111 1111 0	MAGELLAN MIDSTREAM PARTNERS				10,700							<u> </u>	<u> </u>	1			, , , , , , , , , , , , , , , , ,		50/ 10/2010	50,21,20,0
559080 - AK - 2	LP.		1,2	2.A FE	749,063	119.3090	894,818	750,000	749,458		90			5.000	5.010	MS	12,500	37 , 500	02/22/2016	03/01/2026
677071-AC-6	OHANA MILITARY COMM LLC			1.D FE	378,834	143.4270	537,851	375,000	378,618		(104)		ļ	6.193	6 . 100	A0	5,806	23,224	04/28/2015	04/01/2049
677071-AK-8	OHANA 5.88 10/51			1.F FE	428,754	130 . 4570	604,045	463,022	433,050					5.880	6.500	A0	6,806	27 , 226	02/14/2012	10/01/2051
	ORACLE CORPORATION		1,2	1.G FE	473,960	122.9230	614,615	500,000	478,724		1,051			3.900	4.300	MN	2,492	19,500	02/09/2016	05/15/2035
	PHILLIPS 66.		1,2	2.A FE	1,918,466	121 . 1950	2,351,183	1,940,000	1,923,074		847		-	4.650	4.730	MN	11,527	90,210	11/13/2014	11/15/2034
	PRUDENTIAL FINANCIAL INC		1,2	2.B FE	1,000,000	108.9640	1,089,640	1,000,000	1,000,000			 	†	5.375	5.370	MN	6,868	53,750	05/13/2015	05/15/2045
	SABINE PASS LIQUEFACTION	·····		2.C FE	500,000	116 .7690 100 .4980	583,846 1,507,470	500,000 1,500,000	500,000		ļ		†	5.000	5.000 5.300	MS AO	7,361 15,238	25,000 79,500	02/14/2017 03/11/2016	09/15/2037
	STANCORP FINANCIAL GROUP INC	·····	1,2	2.B FE 2.A FE	780,758	100.4980	798,413	750,000	756,384		(3,717)	 	†	5.000	4 . 450	FA	15,238		03/11/2016 06/06/2013	04/22/2026 08/15/2022
002031-A0-4	SUNOCO LOGISTICS PARTNERS					100.4000			1 00 , 304		······································		†	1	4.400	I M	14, 107			100/ 10/2022
86765B-AS-8	OPERATIO		1,2	2.C FE	1,070,120	118.0630	1,180,630	1,000,000	1,039,341		(7,299)			5.950	4.990	JD	4.958	59,500	05/20/2016	12/01/2025
	MCGAFB 5.611 9/51			2.B FE	240,411	105.5890	304,264	288,159	247,062		1,199		<u> </u>	5.611	7.050	MS	4,761	16,169	02/04/2011	09/15/2051
	ROSENTHAL + ROSEN 6.4 24JUN21		1	1	Ī								T	T	[,.,.			Ī
	RESTR.			2.B PL	41,429	101.4260	42,019	41,429	41,429				_	6.400	6.400	JD	1,370	8,000	02/07/2011	02/25/2021
	CHRISTIE MANSON & WOODS LTD	ļ	2	2.B PL	250,000	102.8000	257,000	250,000	250,000			 		5.220	5.220	MS	3,299	13,988	02/18/2011	03/31/2021
	BROOKFIELD FINANCE INC	A	1,2		495 , 180	116 . 4320	582,160	500,000	497 , 132		460			4.250	4.370	JD	1,712	21,250	05/25/2016	06/02/2026
	MANULIFE FINANCIAL CORP	Ā		1.G FE	583,578	116 . 4540	681,256	585,000	584 , 192		137			4 . 150	4 . 180	MS	7,890	24,278	03/01/2016	03/04/2026
06738E-AP-0		D.		2.C FE	505,306	116 . 6970	583,485	500,000	503 , 187		(505)			5.200	5.060	MN	3,539	26,000	05/20/2016	05/12/2026
2027A0-HR-3	COMMONWEALTH BANK OF AUSTRALIA	n	8	2 A FF	1 022 890	115 4890	1 154 890	1 000 000	1 012 988		(2.320)			4 500	4 200	.ID	2 750	45 000	05/20/2016	12/09/2025
IZUZ/AU-HK-3 L	AUDIKALIA	I I)	ı ŏ	I 2 Δ FF	1 1 11/2 890	I 115 4890 I	I 154 890 I	ı ı 000 000 l	ı I UTZ 988 I		i (2.320)1	1	1	I 4 500	ı 4.700	1 .117	/ /50	45 UUU	u5/20/2016	1 17/119/7075

8399999 Subtotals - Total Bonds

52,882,210

XXX

64,608,031

63,822,665

55,031,994

442,642

XXX

XXX

XXX

431,948

2,434,983

XXX

XXX

ANNUAL STATEMENT FOR THE YEAR 2020 OF THE MNL Reinsurance Company

SCHEDULE D - PART 1

Showing All Long-Term BONDS Owned December 31 of Current Year Fair Value Change in Book / Adjusted Carrying Value Dates 2 Codes Interest 6 4 20 21 NAIC 15 17 18 19 22 Current Designation , NAIC Year's Total 0 Other Foreign Designation Modifier Rate Used Book/ Unrealized Than Exchange Admitted Amount Stated to Obtain Valuation Current Year's Effective Contractual and SVO Adjusted Temporary Change Amount Rec **CUSIP** Bond Administrat-Actual Fair Fair Par Carrving Increase/ (Amortization)/ Impairment In Rate Rate When Due & Durina Maturity Identification Description CHAR ive Symbol Cost Value Value Value Value (Decrease) Accretion Recognized B./A.C.V. of of Paid Accrued Year Acquired Date Codel n MEIJI YASUDA LIFE INSURANCE 585270-AA-9 .500.000 115.0190 575.095 500.000 500.000 5.200 5.200 .5.128 26.000 10/15/2015 10/20/2045 1.G FF 3299999 - Bonds - Industrial and Miscellaneous (Unaffiliated) - Issuer 26,276,330 XXX 30,743,246 26,323,807 26,254,979 (5,564)XXX XXX XXX 234,334 1,321,263 XXX XXX Obligations 0 Bonds - Industrial and Miscellaneous (Unaffiliated) - Residential Mortgage-Backed Securities 35563P-DD-8. SCRT 2017-4 HT. .96.4930 .312,151 .323,496 .322,683 143 3.250 ..3.250 __MON___ ...876 .11,623 .12/07/2017. ..06/01/2057. 3399999 - Bonds - Industrial and Miscellaneous (Unaffiliated) 322,683 XXX 312,151 323,496 322,683 143 XXX XXX XXX 876 11,623 XXX XXX Residential Mortgage-Backed Securities Bonds - Industrial and Miscellaneous (Unaffiliated) - Commercial Mortgage-Backed Securities 07388V-AG-3. BSCMS 2007-T26 AM. .36,642 .35,540 35.478 5.513 ..1.D FM.. _MON___ 30292G-AN-8..|FREMF 2014-K39 B. .1,012,042 .110.4320 1,104,320 1,000,000 .(502 .4.154 3.850 _MON_ 3,462 42,182 .09/04/2014. ..08/25/2047. ..1.D FM. ,009,708 107.8250 .176,113 .163,332 .(1,727) 5.689 .0.340 .516 9,293 682439-AA-2.|AACMT 2005-C6A A1 .MON.. ..1.D FM.. ..173, 132 .164,647 .02/18/2011. ..10/13/2037. 3499999 - Bonds - Industrial and Miscellaneous (Unaffiliated) 1,315,973 (2.778) XXX 4.141 53.417 Commercial Mortgage-Backed Securitiès 1.221.816 XXX 1.198.810 1.209.483 XXX XXX XXX XXX Bonds - Industrial and Miscellaneous (Unaffiliated) - Other Loan-Backed and Structured Securities 12479R-AB-3. CARS 2014-1 A. .100.3640 923,586 3.660 10/10/2014.. 14070F-AA-3 CPMRK 2008-AMCW A1A 144 5220 1.052,258 .728.095 5 210 ..1.E FE.. 931 820 923 554 (3,235 6 897 _MON_ .2.929 50 217 05/20/2016 07/10/2055 14855J-AB-1. CLAST 2016-1 A ...1.G FE... .166,703 ..95.5970 159,410 .166,752 166,813 .(81 4.450 .4.520 _MON__ _330 .9,658 .08/01/2016.. ..08/15/2041 30256W-AC-1 FDF 2015-1A C 992 500 99 4490 994 488 1 000 000 994 727 647 7 140 ..MN... 9.358 10/23/2015 11/12/2030 ..1.F FE.. 6 875 68.750 46618H-AB-5... HENDR 2014-3A B.. .859.369 .111.1690 .955.578 .859.572 .859.473 (88) 4.400 4.480 _MON__ 1.681 37.821 ..11/18/2014... ..06/15/2079. 2.C FE 1,143,889 .137.5500 1,375,500 1,000,000 ..08/15/2043. 66516X-AB-1...NORTHERN GROUP HOUSING. 1,165,610 (4.684)6.503 5.260 _MON_ .2.890 65,030 ..10/28/2015... ...1.C FE. 86213B-AB-3 STR 2014-1A A2 507.776 105.2720 509.034 483.542 498.250 (4.361 5.000 4.080 MON 739 24,177 07/30/2014 04/20/2044 1.F FF .1,857 86213C-AB-1..|STR 2015-1A A2 1,447,531 .103.9640 1,515,275 1,457,500 1,450,784 1,478 .4.170 .4.370 ..MON.. .60,778 .05/06/2015.. ..04/20/2045. ...1.E FE. 108.2870 522,485 FMAN 87342R-AC-8 | BELL 2016-1A A23 482.500 482.500 482.500 4.970 5.060 2.398 23.980 05/04/2016 05/25/2046 ..2.B FE. 4.570 95058X-AC-2. WEN 2015-1A A23. .473,750 .102.0840 483,623 473,750 473,750 4.497 .MJSD. 21,305 ...06/15/2045. ..2.B FE. ...947 .06/02/2015. 358 334 445 37952U-AD-5 | SEACO 2014-1A A1 358 259 100 0040 358 348 358 353 (119) 3 190 3 230 ..MON. 11 431 .07/23/2014. ...07/17/2024 1.G FE .209,558 48244X-AA-O..|KDAC 2017-1A A. ..2.B FE .228,530 ...91.6950 .228,538 ..228,541 (15) 4.212 ..4.290 .MON. .428 ..9,626 ..12/12/2017. ...12/15/2042. 3599999 - Bonds - Industrial and Miscellaneous (Unaffiliated) - Other 8.537.435 9,062,561 8,162,225 8,504,220 25,504 416.484 Loan-Backed and Structured Securities XXX (10.192)XXX XXX XXX XXX XXX Bonds - Industrial and Miscellaneous (Unaffiliated) - Subtotals 36.358.264 41.433.931 36.008.338 36.291.365 (18.391) XXX XXX 264.855 1.802.787 XXX XXX XXX XXX Industrial and Miscellaneous (Unaffiliated) Bonds - Hybrid Securities - Issuer Obligations Bonds - Hybrid Securities - Residential Mortgage-Backed Securities Bonds - Hybrid Securities - Commercial Mortgage-Backed Securities Bonds - Hybrid Securities - Other Loan-Backed and Structured Securities Bonds - Parent, Subsidiaries and Affiliates - Issuer Obligations Bonds - Parent, Subsidiaries and Affiliates - Residential Mortgage-Backed Securities Bonds - Parent, Subsidiaries and Affiliates - Commercial Mortgage-Backed Securities Bonds - Parent, Subsidiaries and Affiliates - Other Loan-Backed and Structured Securities Bonds - Parent, Subsidiaries and Affiliates - Affiliated Bank Loans - Issued Bonds - Parent, Subsidiaries and Affiliates - Affiliated Bank Loans - Acquired Bonds: SVO Identified Funds - Exchange Traded Funds - as Identified by the SVO Bonds - SVO Identified Funds - Bond Mutual Funds - as Identified by the SVO Bonds - Unaffiliated Bank Loans - Unaffiliated Bank Loans - Issued Bonds - Unaffiliated Bank Loans - Unaffiliated Bank Loans - Acquired 50.373.807 1.799.744 7699999 - Bonds - Total Bonds - Subtotals - Issuer Obligations 39.230.654 XXX 49.630.326 41.350.118 340.380 XXX XXX XXX 388.124 XXX XXX 7799999 - Bonds - Total Bonds - Subtotals - Residential Mortgage-Backed 1.753.679 XXX 2,134,223 2,003,900 1,837,318 117.672 XXX XXX XXX 6.768 77,838 XXX XXX Securities 7899999 - Bonds - Total Bonds - Subtotals - Commercial Mortgage-Backed 3,360,442 XXX 3,780,921 3,282,733 3,340,338 (5,218)XXX XXX XXX 11,552 140.917 XXX XXX Bonds - Total Bonds - Subtotals - Other Loan-Backed and 8,537,435 XXX 9,062,561 8,162,225 8,504,220 (10, 192)XXX XXX XXX 25,504 416.484 XXX XXX Structured Securities

10.3

ANNUAL STATEMENT FOR THE YEAR 2020 OF THE MNL Reinsurance Company

Book/	Adjusted Carrying Value b	y NAK	C Designation Category F	ootnot	e:								
1A	\$ 4,218,173	1B	\$ 498,039	1C	\$ 6,459,045	1D	\$ 4,532,539	1E	\$ 6,864,850	1F	\$ 4,941,118	1G	\$ 4,584,691
2A	\$ 8,940,860	2B	\$ 10,590,678	2C	\$ 3,402,001								
3A	\$	3B	\$	3C	\$								
4A	\$	4B	\$	4C	\$								
5A	\$	5B	\$	5C	\$								

SCHEDULE D - PART 2 - SECTION 1

Chauting All	DDEEEDDED	STOCKS Owns	d Docombor 21	of Current Year

										LIVINED O	OCKS OWING	ed December 31								
1	2	Co	des	5	6	7	8	Fair \	Value	11		Dividends			Change in	Book/Adjusted Carrying	Value		20	21
		3	4					9	10		12	13	14	15	16	17	18	19	NAIC	1
																			Designation,	1
																			NAIC	1
								Rate Per										Total	Designation	1
								Share								Current Year's	Total	Foreign	Modifier	1
												l		1						1
					Par		Book/	Used to				Amount	Nonadmitted	Unrealized	Current	Other-Than-	Change	Exchange	and SVO	1
				Number	Value	Rate	Adjusted	Obtain			Declared	Received	Declared	Valuation	Year's	Temporary	In	Change	Admin-	1
CUSIP				Of	Per	Per	Carrying	Fair	Fair	Actual	but	During	But	Increase/	(Amortization)	Impairment	B./A.C.V.	ln	istrative	Date
Identification		Code	Foreign	Shares	Share	Share	Value	Value	Value	Cost	Unpaid	Year	Unpaid	(Decrease)	Accretion	Recognized	(15+16-17)	B./A.C.V.	Symbol	Acquired
Industrial and	Miscellaneous (Unaffiliated) Perpetu	ual Prefe	erred																	
19075Q-86-2				10,000.000	100.00	100.000		111.500		1,000,000	15,500	62,000							2.A FE	11/19/2014
8499999 - Indu	strial and Miscellaneous (Unaffiliate	ed) Perpe	etual Pre	ferred		•	1,000,000	XXX	1,115,000	1,000,000	15,500	62,000							XXX	XXX
Industrial and	Miscellaneous (Unaffiliated) Redeema	able Pref	erred											•	•	•		•		
020002-30-9	ALLSTATE CORP		I	40,000.000	25.00	25.000	1,000,000	27.570	1.102.800	1,000,000		51,000							2.B FF	01/03/2013
	trial and Miscellaneous (Unaffiliated	d) Redeen	mable Pre			p20.000	1,000,000	XXX		1.000.000		51,000							XXX	XXX
	iaries and Affiliates Perpetual Prefe		ido i o i i o	7101100			1,000,000	N/A	1,102,000	1,000,000		01,000						<u> </u>	AAA	- AAA
	iaries, and Affiliates Redeemable Pre																			
raront, oubsid	and Allitiates Redeciliable III	JIOIIOU				_														$\overline{}$
			·····			†····	†								1	·		·	†	[
						·	†		·····		†				1	·				[
							†								-	-				[
			·····				†									·				[
		• • • • • • • • • • • • • • • • • • • •					†													
						·	†								-	·				[
		• • • • • • • • • • • • • • • • • • • •					†									·				
						·	†								-	·				[
			·····				†								1	† <u>†</u>			+	[
							1				1				-				1	[
							1				†									[
						·	1													
							1													[
						·	1													
							1						l					·	1	
							1												1	
			Ī	1		1	1	l	Ī	1	1	T		···	1			1	1	[
			Ī			1	1	l			T	Ī			1			1	1	(
			[1	T	[T	T	T	[1		T	T	[
			Ī			T	T	l			T	[1			1	1	(
			[I	I	[I							I	I	[
			[T	I	[[I	I	Ī				T		T	T	
			[T	I	[I									
			[I	[I								I	[
			[I			L	L								I	
			L			1	1					L							1	
							I				I								I	
			L			1	1					L							1	
			[I			I				I					[I	
							I				I								1	
			L				1												1	L
8999999 Total	Preferred Stocks						2.000.000	XXX	2.217.800	2,000,000	15.500	113.000							XXX	XXX
							_,,			,,	,000	1.2,000		1	•					

Book/Adjusted Carrying Va	alue by NAIC Designation Category Footnote:
---------------------------	---

DOOK/	Adjusted Carrying value by	INAI	Designation Category Fo	DOLLIOL	e.						
1A	\$	1B	\$	1C	\$	1D	\$ 1E	\$ 	1F	\$ 1G	\$
2A	\$ 1,000,000	2B	\$ 1,000,000	2C	\$						
3A	\$	3B	\$	3C	\$						
4A	\$	4B	\$	4C	\$						
5A	\$	5B	\$	5C	\$						
6	\$										

SCHEDULE D - PART 2 - SECTION 2

						Shov	ving all COMMON	STOCKS Owner		f Current Year							
1	2	С	Codes	5	6		Value	9		Dividends			Change in Book/Adju	sted Carrying Valu	ie .	17	18
		3	4			7	8		10	11	12	13	14	15	16		NAIC Designation, NAIC
					Book / Adjusted	Rate per Share Used To Obtain				Amount	Nonadmitted	Unrealized Valuation	Current Year's Other-Than- Temporary	Total Change in	Total Foreign Exchange		Designation Modifier and SVO
CUSIP Identification	Description	Code	Foreign	Number of Shares	Carrying Value	Fair Value	Fair Value	Actual Cost	Declared but Unpaid	Received During Year	Declared But Unpaid	Increase/ (Decrease)	Impairment Recognized	B./A.C.V. (13-14)	Change in B./A.C.V.	Date Acquired	Administrat ive Symbol
Industrial and M	liscellaneous (Unaffiliated) Publicly Traded	Code	i oreign	Gliales	value	value	value	Cost	Dut Oripaid	During real	Dut Oripaid	(Decrease)	rvecognized	(13-14)	B./A.C.V.	Acquired	Tive Symbol
	liscellaneous (Unaffiliated) Other																
Parent, Subsidia	uries and Affiliates Publicly Traded uries and Affiliates Other																
Mutual Funds	iries and arritiates other																
Unit Investment	Trusts																
Closed-End Funds					•	·				_							
		+		····						 		 	+		+	 	·
										ļ			-				
		······								†					-		
			ļ														
		·	t				†			 			+		+		
		······															
		<u> </u>	İ														
		ļ															
			+							-							
		······	 				†			·							
			ļ							ļ							
			ł				ł			ł						 	
		1	İ				İ			1							
										ļ							
			 	 	-		 			 			+		+	 	·
		1	İ				İ										
		ļ	ļ				ļ			ļ							
0700000 Tot	al Common Stocks	<u> </u>		<u> </u>		XXX									<u> </u>	XXX	XXX
	al Preferred and Common Stocks				2,000,000	XXX	2,217,800	2,000,000	15,500	113,000						XXX	XXX
JUJJJJJ 10k	ai i reierieu anu common stocks				2,000,000	۸۸۸	2,211,000	2,000,000	13,300	113,000	l				1	^^^	

Book/	Adjusted Carrying Value by NAI	C Designation Category Foo	otnote	:						
1A	\$ 1B	\$	1C	\$	1D	\$ 1E	\$ 1F	\$ 	1G	\$
2A	\$ 2B	\$	2C	\$						
3A	\$ 3B	\$	3C	\$						
4A	\$ 4B	\$	4C	\$						
5A	\$ 5B	\$	5C	\$						
_	•									

SCHEDULE D - PART 3

Showing All Long-Term Bonds and Stocks ACQUIRED During Current Year

	•	1 0		lowing All Long-Term Bonds and Stocks ACQUIRED During Current Year		-	•	1 0
1	2	3	4	5	6	/	8	9
011015								
CUSIP	5				Number of	Actual	5	Paid for Accrued
Identification	Description	Foreign	Date Acquired	Name of Vendor	Shares of Stock	Cost	Par Value	Interest and Dividends
Bonds - U.S. Governme								
Bonds - All Other Go								
	Territories and Possessions (Direct and Guaranteed)	/D: 1 10 1	1)					
	al Subdivisions of States, Territories and Possessions							
	Revenue and Special Assessment and all Non-Guaranteed	Ubligations of Agenci			VVV	44.000 [44.000	1
3137A5-P2-4 3137B0-CQ-5	FHR 4184 GZ			CAPITALIZED INTEREST	XXX	11,208 1,685	11,208 1,685	
	FNR 2011-18 ZE			CAPITALIZED INTEREST	XXX			
	FNR 2011-16 ZE			CAPITALIZED INTEREST	XXX	36,452	36.452	
		lan Cuarantand Ohligati	and of Aganaida and	Authorities of Governments and Their Political Subdivisions		74.364	74.364	
	nd Miscellaneous (Unaffiliated)	on-buaranteed obligati	ons or Agencies and A	AUTHOLITIES OF GOVERNMENTS AND THEFT POLITICAL SUBDIVISIONS		14,304	74,304	
35563P-DD-8			40/04/0000	CAPITALIZED INTEREST	XXX	3.174 L	3.174	
			12/31/2020	UAPTIALIZEU INTEREST			3,174	
Bonds - Hybrid Secur	Industrial and Miscellaneous (Unaffiliated)					3,174	3,1/4	
	idiaries, and Affiliates							
Bonds - Parent, Subs								
	Unaffiliated Bank Loans							
						77 500 1	77.538	ı
	Subtotals - Bonds - Part 3					77,538		
8399999 - Bonds - 3						77,538	77,538	
	ndustrial and Miscellaneous (Unaffiliated) Perpetual P							
	ndustrial and Miscellaneous (Unaffiliated) Redeemable							
	arent, Subsidiaries and Affiliates Perpetual Preferred							
	arent, Subsidiaries and Affiliates Redeemable Preferre							
	strial and Miscellaneous (Unaffiliated) Publicly Trade	ECI						
	strial and Miscellaneous (Unaffiliated) Other							
	nt, Subsidiaries, and Affiliates Publicly Traded							
	nt, Subsidiaries and Affiliates Other							
Common Stocks - Mutua Common Stocks - Unit								
Common Stocks - Unit								
Common Stocks - Close	ea-Ena Funas	1	1					1
								†
9999999 Totals	•		•			77.538	XXX	

SCHEDULE D - PART 4

					<u>.</u>					PARI									
1	2	3 4	5	6	Showing all	Long-Term	Bonds and Si	ocks SOLD, I	REDEEMED o	r Otherwise DI	SPOSED OF L Book/Adjusted Ca		Year	16	17	18	19	20	21
'		F T		0	·	0	9	10	11	12	13	14	15	1 '0	17	10	19	20	21
CUSIP Identi- fication	Description	o r e i g n Disposal Date	Name of Purchaser	Number of Shares of Stock	Consideration	Par Value	Actual Cost	Prior Year Book/ Adjusted Carrying Value	Unrealized Valuation Increase/ (Decrease)	Current Year (Amortization)/ Accretion	Current Year's Other-Than- Temporary Impairment Recognized	Total Change in B./A.C.V. (11+12-13)	Total Foreign Exchange Change in B./A.C.V.	Book/ Adjusted Carrying Value at Disposal Date	Foreign Exchange Gain (Loss) on Disposal	Realized Gain (Loss) on Disposal	Total Gain (Loss) on Disposal	Bond Interest/Stock Dividends Received During Year	Stated Contractua Maturity Date
Bonds - U.S.									(======)			(** := :=)							
3133EE-U2-4	FFCB 3.47 06/33	12/07/2020	RBC DAIN RAUSCHER	XXX	1,239,756	1,000,000	1,002,198	1,001,760		(98)		(98)		1,001,662		238,094	238,094	35,182	06/03/2033.
	FFCB 2.5 07/27-07/17 (A)	02/03/2020	at 100.000	xxx	1,000,000	1,000,000	999,663	999,759		3		3		999,762		238	238	13,958	07/12/2027
	FNMAP 0.00 1/30	12/07/2020	BREAN CAPITAL LLC	XXX	2,655,510	3,000,000	1,976,130	2,213,858		63,629		63,629		2,277,487		378,023	378,023		01/15/2030
31358D-DR-2 0599999 - B	INMA	12/07/2020	PIERPONT SECURITIES LLC	XXX	1,494,933 6,390,199	1,700,000	985,643 4,963,634	1,164,027 5,379,404		40,477 104.011		40,477 104.011		1,204,504 5,483,415		290,430 906,785	290,430 906,785	49,140	05/15/2030 XXX
	ther Governments				0,000,100	0,700,000	4,000,004	0,070,404		104,011		104,011		0,400,410		500,700	300,700	40,140	AAA
	States, Territories and Possessions (D																		
	Political Subdivisions of States, Terr Special Revenue and Special Assessment				tion of Courses	nto and Thair F	Dalitical Cubdin	lalana											
		t and arr Non-ou	SECURITY CALLED BY ISSUER		Tres or Governme	nts and men r	Torritical Subdiv												
	CA HOUSING FIN AGCY MFH III 2015A	12/22/2020	at 100.000	XXX	340,000	340,000	340,000	340,000						340,000		ļ		10,470	08/01/2025
3137A5-P2-4 3137B0-CQ-5		12/01/2020	VARIOUS	XXXXXX			73,863	84,546 139,350		1,799 364		1,799 364	····			3,217	3,217	2,999 1,909	01/15/2041
	FNR 2011-18 ZE	12/01/2020	VARIOUS.	XXX	152,773	152,773	137 , 185	150,771		2.002		2.002		152,773				5,838	03/15/2043
31397S-G9-9	FNR 2011-46 Z	12/01/2020	VARIOUS.	XXX	262,719	262,719	239,397	258,502		4,217		4,217		262,719				7,626	05/25/2041
3138LC-X5-9		12/28/2020	MBS PAYDOWN	XXX	32,361	32,361	33,210	32,378		(17)		(17)		32,361				744	01/01/2046
3199999 - B	londs - U.S. Special Revenue and Special Agencies and Authorities of Government	ar assessment an ments and Their	d all Non-Guaranteed Ubligat Political Subdivisions	ions of	1.017.130	1.016.713	962.778	1.005.547		8.365		8.365		1.013.913		3,217	3,217	29,586	XXX
Bonds - Indus	trial and Miscellaneous (Unaffiliated)				.,,	.,,,		.,,,,,,,,,,,,,,,,,,,,,,,,,,,,,,,,,,,,,,		3,000				.,,.		*,=	-,	==,===	
	AMER AIRLN PT TRS 11-1	12/15/2020	VARIOUS	XXX	107 , 187	108,064	108,604	108, 162		(58)		(58)		108,104		(917)	(917)		
	ARBYS 2015-1A A2	08/11/2020 12/14/2020	VARIOUS	XXX	979,487 568	960,000 568	960,000 587	960,000 571		(3)		/3/		960,000 568		ł		55,254 18	10/30/2045
	CARS 2014-1 A	12/15/2020	MBS PAYDOWN	XXX	33,722		33,701	33,669		53		53						901	10/15/2044
125634-AN-5	CLIF 2014-1A A	10/19/2020	MBS PAYDOWN	XXX	456,527	456,527	456,339	456,467		60		60		456,527				11,311	06/18/2029
	CPMRK 2007-AETC A1	12/10/2020	SINKING FUND REDEMPTION	XXXXXX	8,514	8,514	8,546	8,514		(40)		(40)		8,514				267	02/10/2052
	CPMRK 2008-AMCW A1A	12/10/2020 12/15/2020	SINKING FUND REDEMPTION MBS PAYDOWN	XXX	4,701	4,701	6,016	4,711 70,141		(10)		(10)		4,701				178 1,981	07/10/2055.
			ROBERT W. BAIRD & CO.					i '								1		·	İ
	FREMF 2014-K38 B	12/07/2020	INCORPORATED	XXXXXX	1,096,680 31,900	1,000,000	1,024,492	1,021,009		(614)		(614)		1,020,395 31,900		76,285	76,285	43,961 996	06/25/2047
	SCRT 2017-4 HT	12/01/2020	MBS PAYDOWN	XXX						14		14						1.116	
38012D-AB-3	GMACN 2005-DRUM A	12/10/2020	SINKING FUND REDEMPTION	XXX	5,599	5,599	5,989	5,603		(5)		(5)		5,599				167	05/10/2050
	HENDR 2014-3A B	12/15/2020	MBS PAYDOWN	XXX	67,768	67,768	67,752	67,657		111		111		67,768		ļ		1,639	
	LMH SPE AM LLC / LMH SP 5.9 21JUN48 OHANA 5.88 10/51	12/21/2020 10/01/2020	SINKING FUND REDEMPTION SINKING FUND REDEMPTION	XXX	12,625	12,625	12,625	12,625		Λ		л		12,625				584 199	06/21/2048
			DEUTSCHE BANK SECURITIES			,		,				*				†			
	OHIO NATIONAL FINANCIAL SERVICES I AACMT 2005-C6A A1	06/05/202012/15/2020	INC MBS_PAYDOWN	XXXXXX	1,380,000 42,306	1,500,000	1,495,365 44.844	1,496,657		89			·	1,496,746 42,306		(116,746)	(116,746)		05/01/2031
	0XFIN 2016-1A A	12/15/2020	MBS PAYDOWN	XXX	327 ,246	327 , 246	327 , 246			(130)		(130)	<u> </u>			1		6,503	
			DEUTSCHE BANK SECURITIES	XXX												(50,000)	(50,000)		
	PRINCIPAL FINANCIAL GROUP INC	12/07/202012/20/2020	MBS PAYDOWN	XXX LXXX	950,000 2.500	1,000,000 2.500	1,000,000 2,625	1,000,000		(10)		(10)		1,000,000 2,500		(50,000)	(50,000)	42,954	05/15/2055
	STR 2015-1A A2	12/20/2020	MBS PAYDOWN	XXX	7,500	7,500	7,449	7,479		21		21		7,500		1		169	04/20/2045
	BELL 2016-1A A23	11/25/2020	MBS PAYDOWN	XXX	5,000	5,000	5,000	5,000						5,000		ļ		155	
	MCGAFB 5.611 9/51	09/15/2020	SINKING FUND REDEMPTION	XXXXXX	3,304	3,304	2,756	3,290		14		14	·	3,304		 		139	09/15/2051
	WEN 2015-1A A23	12/15/202002/28/2020	MBS PAYDOWN SINKING FUND REDEMPTION SECURITY CALLED BY ISSUER	XXX	30,000		30,000	30,000						5,000				141	06/15/2045
	BHP BILLITON FIN USA LTD	.D12/30/2020	at 100.000	XXX	500,000	500,000	500,000	500,000						500,000		ļ		40,406	10/19/2075
	SEACO 2014-1A A1	D12/17/2020 D. 09/15/2020	MBS PAYDOWN	XXXXXX	100,000	100,000	99,979 9.322	99,874 9.308		126		126		100,000 9.322		 		1,728	
	onds - Industrial and Miscellaneous (U		I HIDO I ATDOHN	<i>\</i> \\\\.	6,308,731	6,363,441				(221)		(221)		6,380,622		(91,378)	(91,378)	279,605	
Bonds - Hybri	d Securities	,								. , //							,		
	t, Subsidiaries, and Affiliates dentified Funds																		
	tals - Unaffiliated Bank Loans																		
8399997 - B	londs - Subtotals - Bonds - Part 4				13,716,060	14,080,154				112,155		112,155		12,877,950		818,624	818,624	358,331	XXX
	londs - Subtotals - Bonds	andfilinted) Di	actual Declared		13,716,060	14,080,154	12,313,304	12,765,797		112,155		112,155		12,877,950		818,624	818,624	358,331	XXX
rieterred Sto	cks - Industrial and Miscellaneous (Un	iaitiliated) Per	petual Preferred																

9999999 Totals

ANNUAL STATEMENT FOR THE YEAR 2020 OF THE MNL Reinsurance Company

SCHEDULE D - PART 4

							3 61	JEDU	LE D -	PARI	4								
					Showing all	I Long-Term	Bonds and St	tocks SOLD,	REDEEMED o	r Otherwise DI	SPOSED OF D	Ouring Current	Year						
1	2	3 4	5	6	7	8	9	10		Change in E	Book/Adjusted Ca	rrying Value		16	17	18	19	20	21
		F							11	12	13	14	15						
		0																	
		r																	
		e						Prior Year			Current Year's			Book/				Bond	
		i						Book/	Unrealized		Other-Than-	Total	Total Foreign		Foreign			Interest/Stock	
CUSIP		g		Number of				Adjusted	Valuation	Current Year	Temporary	Change in	Exchange	Carrying Value			Total Gain	Dividends	Contractua
Identi-	D. a sainti a u	n Disposal Date	Name of Bondhaman	Shares of	0	D	A -4 1 O 4	Carrying	Increase/	(Amortization)/		B./A.C.V.	Change in	at	(Loss) on	(Loss) on	(Loss) on	Received	Maturity
fication	Description		Name of Purchaser	Stock	Consideration	Par Value	Actual Cost	Value	(Decrease)	Accretion	Recognized	(11+12-13)	B./A.C.V.	Disposal Date	Disposal	Disposal	Disposal	During Year	Date
	cks - Industrial and Miscellaneous																		
	cks - Parent, Subsidiaries and Affi cks - Parent, Subsidiaries and Affi																		
	 Industrial and Miscellaneous (Ur 																		
	- Industrial and Miscellaneous (Ur		Ty Traded																
	- Parent, Subsidiaries, and Affili		od																
	- Parent, Subsidiaries, and Affilia		eu																
	- Mutual Funds	1162 01161																	
	- Unit Investment Trusts																		
	- Closed-End Funds																		-
Odminori Otooka	OTOGOG ENG FUNGS			1	1						1		1			1			Т
										ļ								ļ	
				·						 				·				 	+
				ļ															
				+						 				·				 	+
		··			-														
										1									
																			.1
										ļ								ļ	
										ļ									
			1	†	· 	·	·	·	·	 	 		 	t		 		 	†
				†	·					†				†				†	†
			1	1	1					İ				1				İ	1
																			1
				ļ	.									ļ					4
				ļ	·	ļ	ļ	ļ											+
			1	†	·	ļ	····	·		t			·····	†				t	†
			1	†	†					t	İ		†	1		İ		t	1

12,313,304 12,765,797

13,716,060

818,624

12,877,950

818,624

358,331

Schedule D - Part 5 NONE

Schedule D - Part 6 - Section 1

NONE

Schedule D - Part 6 - Section 2

NONE

Schedule DA - Part 1

NONE

Schedule DB - Part A - Section 1

NONE

Schedule DB - Part A - Section 2

NONE

Schedule DB - Part B - Section 1

NONE

Schedule DB - Part B - Section 2

NONE

Schedule DB - Part D - Section 1

NONE

Schedule DB - Part D - Section 2

NONE

Schedule DB - Part E

NONE

Schedule DL - Part 1

Schedule DL - Part 2

SCHEDULE E - PART 1 - CASH

			<u> </u>			
1	2	3	4	5	6	7
			Amount of Interest	Amount of Interest		
			Received	Accrued		
		D-46	Desire -			
		Rate of	During	December 31 of		
Depository	Code	Interest	Year	Current Year	Balance	*
Depository OPEN DEPOSITORIES						
CitiBank N.ANew York, NY					1,286,429	XXX
0199998 Deposits in1 depositories that do not exceed the			,		, ,	-
depositories triat do not exceed the	V/V/V	VVV			50,000	VVV
allowable limit in any one depository - Open Depositories	XXX	XXX			50,000	XXX
0199999 Totals - Open Depositories	XXX	XXX	78,088		1,336,429	XXX
		L	L		L	
		L				
	1	ļ	1	•		I
	1	Ī	1			I
		ľ	İ			
	1		1		[
	1	ļ	1		[
		·····	†	•••••		
	-	ļ	†		l	
		l	†			1
		·····				ļ
	-	ļ	†		l	l
		·····				
			†			
		ļ	†			
			†			-
			†		ļ	-
						-
		ļ				
						-
		ļ				.
		ļ	ļ		ļ	·
		ļ	ļ			·
		ļ	ļ			
		ļ	ļ			.
		ļ	ļ			
		ļ				.
		ļ	ļ			.
		L				. [
						. [
		L				. [
		L				. [
		L				. [
		L				. [
		L				. [
		L				
		L			L	
		L				
		L				
	1	[T			[
	1	[T			[
				•		[
	1	·····	1			
			T			
0200000 Total Cook on Donosit	VVV	VVV	70.000		4 000 400	
0399999 Total Cash on Deposit	XXX	XXX	78,088	y	1,336,429	XXX
0499999 Cash in Company's Office	XXX	XXX	XXX	XXX		XXX
0599999 Total Cash	XXX	XXX	78,088		1,336,429	XXX
0399999 Total Cash	۸۸۸		70,000		1,330,429	

TOTALS (OF DEPOSITORY E	BALANCES ON TH	IE LAST DAY	OF EACH MO	NTH DURING THE CU	IRRENT YEAR

1. January	14,177,217	4. April	10,598,476	7. July	6,691,007	10. October	1,502,868
2. February	16, 166, 452	5. May	11,611,156	8. August	7 ,566 ,810	11. November	2,434,714
3. March	10,788,354	6. June	5,426,276	September	673,243	12. December	1,336,429

Schedule E - Part 2

NONE

Schedule E - Part 3