

#### **ANNUAL STATEMENT**

For the Year Ended December 31, 2020 OF THE CONDITION AND AFFAIRS OF THE

#### **SOLBERG REINSURANCE COMPANY**

		431 NAIC Comp	pany Code00000	Employer's	ID Number	61-1583842
curr) Organized under the Laws o	,	Period) Iowa	, State of Domicile	e or Port of Entry		lowa
Country of Domicile			United States	o or r ore or Emay		
	Life. A saldont and the	III. Fee 1	Forton I Don 6			
Licensed as business type: Incorporated/Organized			Fraternal Benefi	it Societies [ ]	12/30/201	11
Statutory Home Office		Mills Civic Parkway	Commenced Business	West Des	Moines, IA, US	
		(Street and Number)	·		n, State, Country and	
Main Administrative Office	`	(	8300 Mills Civic	, ,	,, <b>-</b> ,	<i>)</i>
Main Administrative Office			(Street and Nur			
	es Moines, IA, US 50266			515-440-		
, ,	vn, State, Country and Zip Code	<b>ə</b> )		(Area Code) (Tele	ephone Number)	
Mail Address	8300 Mills Civio		,		ines, IA, US 502	
	(Street and Number	or P.O. Box)		, ,	e, Country and Zip Co	de)
Primary Location of Books a	nd Records			Mills Civic Parkway		
West De	es Moines, IA, US 50266	6	(St	treet and Number) 515-440-	5500	
	vn, State, Country and Zip Code		(Area	a Code) (Telephone I		on)
nternet Web Site Address			N/A			
Statutory Statement Contact		Daniel E Edsen	•	E4	5-440-5500	
Statutory Statement Contact		(Name)			elephone Number)	(Extension)
DEDSEN	I@SFGMEMBERS.COM	M .		877-586-		
	(E-Mail Address)	055	TOEDO	(Fax Num	.ber)	
Name		Title	FICERS Nam			Title
Name	President	. Chairman and Chief	INAIII	e		ral Counsel and
Esfandyar Eruch Dinsh	,	ecutive Officer	Brian Darrel	l Hansen ,		cretary
David Christopher Attav	vay Chief	Financial Officer	Eric Yung H	deilin #		esident & Corporate ctuary
David Offisiophor Attav	vay , Offici			, isi Liii #		cidal y
Theresa Baird Kuipe	r Δ\/	P & Treasurer	OFFICERS			
Theresa Ballu Kulpe	,,			,		
			OR TRUSTEES			
Donald Thomas Lyon		yar Eruch Dinshaw	Brian Darrel	Hansen	Steven C	raig Palmitier
Heather Lynn Kreage	<u> </u>		_			
State of	lowa					
		SS				
County of	Dallas					
The officers of this reporting ent						
above, all of the herein describe hat this statement, together wit			3,	,	, ,	,
abilities and of the condition an						
and have been completed in acc						
nay differ; or, (2) that state rule knowledge and belief, respective						
when required, that is an exact						
egulators in lieu of or in addition	to the enclosed statement	í.				
Esfandyar Eruc			Darrel Hansen	[	David Christophe	
President, Chairman and C	iniet Executive Officer	SVP, General (	Counsel and Secretary		Chief Financial	
			<b>a</b> . l	ls this an original filin	g:?	Yes [ X ] No [ ]
Subscribed and sworn to befor day of				If no:	ent number	
uay or	, 2021	_		<ol> <li>State the amendme</li> <li>Date filed</li> </ol>	an Humbel	-
				3. Number of pages a	ittached	

# **ASSETS**

		JOE 10			
			Current Year		Prior Year
		1	2	3	4
		Assets	Nonadmitted Assets	Net Admitted Assets (Cols. 1 - 2)	Net Admitted Assets
1.	Bonds (Schedule D)			71,019,219	
i		11,013,213		11,019,219	
2.	Stocks (Schedule D):				
	2.1 Preferred stocks				
	2.2 Common stocks				
3.	Mortgage loans on real estate (Schedule B):				
0.	, ,				
	3.1 First liens				
	3.2 Other than first liens				
4.	Real estate (Schedule A):				
	4.1 Properties occupied by the company (less				
	\$ encumbrances)				
	•				
	4.2 Properties held for the production of income				
	(less \$ encumbrances)				
	4.3 Properties held for sale (less				
	\$encumbrances)				
5.	Cash (\$3,946,706 , Schedule E-Part 1), cash equivalents				
0.					
	(\$11,499,860 , Schedule E-Part 2) and short-term	45 440 507		45 440 507	04 000 000
	investments (\$, Schedule DA)	15,446,567		15,446,567	21,862,932
6.	Contract loans (including \$premium notes)		ļ	ļ	
7.	Derivatives (Schedule DB)	ļ	ļ	ļ	
8.	Other invested assets (Schedule BA)				
i -					
9.	Receivables for securities			1	i
10.	Securities lending reinvested collateral assets (Schedule DL)				
11.	Aggregate write-ins for invested assets		ļ	ļļ.	
12.	Subtotals, cash and invested assets (Lines 1 to 11)	86,465,785			108,079,029
13.	Title plants less \$charged off (for Title insurers				
10.	•				
	only)				700 000
14.	Investment income due and accrued	606 , 760		606,760	790,208
15.	Premiums and considerations:				
	15.1 Uncollected premiums and agents' balances in the course of				
İ	collection				
	15.2 Deferred premiums, agents' balances and installments booked but				
	deferred and not yet due (including \$earned				
	but unbilled premiums)				
	15.3 Accrued retrospective premiums (\$) and				
	contracts subject to redetermination (\$)				
40					
16.	Reinsurance:				
	16.1 Amounts recoverable from reinsurers				
	16.2 Funds held by or deposited with reinsured companies	334,170,935		334,170,935	313,959,287
	16.3 Other amounts receivable under reinsurance contracts			4,473,818	4,233,010
17.	Amounts receivable relating to uninsured plans				
i				4 500 057	
18.1	Current federal and foreign income tax recoverable and interest thereon			, ,	
18.2	Net deferred tax asset				
19.	Guaranty funds receivable or on deposit				
20.	Electronic data processing equipment and software			<u> </u>	
21.	Furniture and equipment, including health care delivery assets				
	(\$				
22.	Net adjustment in assets and liabilities due to foreign exchange rates				
23.	Receivables from parent, subsidiaries and affiliates	377 ,875		377 ,875	385,656
24.	Health care (\$) and other amounts receivable				
25.	Aggregate write-ins for other-than-invested assets			i i	612 019 023
i		502,000,000			
26.	Total assets excluding Separate Accounts, Segregated Accounts and	4 000 121 22			
	Protected Cell Accounts (Lines 12 to 25)	1,030,494,334		1,030,494,334	1,039,466,212
27.	From Separate Accounts, Segregated Accounts and Protected				
	Cell Accounts				
28.	Total (Lines 26 and 27)	1,030,494,334		1,030,494,334	1,039,466,212
	S OF WRITE-INS	1,000,707,004		1,000,707,004	1,000,700,212
1101.					
1102.					
1103.					
1198.	Summary of remaining write-ins for Line 11 from overflow page				
	· · · · · · · · · · · · · · · · · · ·		<u> </u>	<u> </u>	
1199.	Totals (Lines 1101 through 1103 plus 1198) (Line 11 above)				
2501.	LLC note guarantee	602,809,503		602,809,503	612,019,023
2502.					
2503.					
2598.	Summary of remaining write-ins for Line 25 from overflow page				
			İ	COO 000 FOO	040 040 000
2599.	Totals (Lines 2501 through 2503 plus 2598) (Line 25 above)	602,809,503		602,809,503	612,019,023

**LIABILITIES, SURPLUS AND OTHER FUNDS** 

		1 Current Year	2 Prior Year
1.	Aggregate reserve for life contracts \$936,980,439 (Exhibit 5, Line 9999999) less	020 000 420	025 070 200
2	\$ included in Line 6.3 (including \$ Modco Reserve) Aggregate reserve for accident and health contracts (including \$ Modco Reserve).		
	Liability for deposit-type contracts (Exhibit 7, Line 14, Col. 1) (including \$		
4.	Contract claims:		
	4.1 Life (Exhibit 8, Part 1, Line 4.4, Col. 1 less sum of Cols. 9, 10 and 11) 4.2 Accident and health (Exhibit 8, Part 1, Line 4.4, sum of Cols. 9, 10 and 11)		
5.	Policyholders' dividends/refunds to members \$and coupons \$due and		
	unpaid (Exhibit 4, Line 10)		
6.	Provision for policyholders' dividends, refunds to members and coupons payable in following calendar year—estimated		
	amounts: 6.1 Policyholders' dividends and refunds to members apportioned for payment (including \$ Modco)		
	6.2 Policyholders' dividends and refunds to members not yet apportioned (including \$ Modco)		
	6.3 Coupons and similar benefits (including \$ Modco)		
	Amount provisionally held for deferred dividend policies not included in Line 6		
8.	Premiums and annuity considerations for life and accident and health contracts received in advance less \$		
	Part 1, Col. 1, sum of Lines 4 and 14)		
9.	Contract liabilities not included elsewhere:		
	9.1 Surrender values on canceled contracts		
	9.2 Provision for experience rating refunds, including the liability of \$accident and health experience rating refunds of which \$is for medical loss ratio rebate per the Public		
	Health Service Act.		
10	9.4 Interest Maintenance Reserve (IMR, Line 6)	493,273	504,872
10.	Commissions to agents due or accrued-life and annuity contracts \$accident and health \$and deposit-type contract funds \$		
11.	Commissions and expense allowances payable on reinsurance assumed		
	General expenses due or accrued (Exhibit 2, Line 12, Col. 7)	461,816	410,655
13.	Transfers to Separate Accounts due or accrued (net) (including \$ accrued for expense allowances recognized in reserves, net of reinsured allowances)		
14.	Taxes, licenses and fees due or accrued, excluding federal income taxes (Exhibit 3, Line 9, Col. 6)		
15.1	Current federal and foreign income taxes, including \$ on realized capital gains (losses)		129,920
	2 Net deferred tax liability		
	Unearned investment income		
	Amounts held for agents' account, including \$ agents' credit balances		
19.	Remittances and items not allocated		
	Net adjustment in assets and liabilities due to foreign exchange rates		
	Liability for benefits for employees and agents if not included above		
	Dividends to stockholders declared and unpaid		
24.	Miscellaneous liabilities:	474 404	407.004
	24.01 Asset valuation reserve (AVR, Line 16, Col. 7) 24.02 Reinsurance in unauthorized and certified (\$		
	24.03 Funds held under reinsurance treaties with unauthorized and certified (\$) reinsurers		
	24.04 Payable to parent, subsidiaries and affiliates		
	24.05 Drafts outstanding		
	24.06 Liability for amounts held under uninsured plans		
	24.08 Derivatives		
	24.09 Payable for securities		
	24.10 Payable for securities lending		
25.	Aggregate write-ins for liabilities		
26.	Total liabilities excluding Separate Accounts business (Lines 1 to 25)	938, 107, 012	927,211,447
27.	From Separate Accounts statement	000 407 040	007 044 447
28.	Total liabilities (Lines 26 and 27)  Common capital stock	938, 107, 012	927,211,447
	Preferred capital stock		
31.	Aggregate write-ins for other than special surplus funds		
	Surplus notes		
	Gross paid in and contributed surplus (Page 3, Line 33, Col. 2 plus Page 4, Line 51.1, Col. 1)		
	Unassigned funds (surplus)		
36.	Less treasury stock, at cost:		
	36.1shares common (value included in Line 29 \$		
37.	Surplus (Total Lines 31+32+33+34+35-36) (including \$	92,287,323	112,154,765
	Totals of Lines 29, 30 and 37 (Page 4, Line 55)	92,387,323	112,254,765
	Totals of Lines 28 and 38 (Page 2, Line 28, Col. 3)	1,030,494,334	1,039,466,212
	LS OF WRITE-INS		
	Summary of remaining write-ins for Line 25 from overflow page		
	Totals (Lines 2501 through 2503 plus 2598) (Line 25 above)		
3103.			
3198.	Summary of remaining write-ins for Line 31 from overflow page		
	Totals (Lines 3101 through 3103 plus 3198) (Line 31 above) LLC note guarantee.	8U3 8U0 EU3	612 010 022
	LLC note guarantee		
3403.			
	Summary of remaining write-ins for Line 34 from overflow page		
J499.	Totals (Lines 3401 through 3403 plus 3498) (Line 34 above)	602,809,503	612,019,023

# **SUMMARY OF OPERATIONS**

	SOMIMART OF OPERATIONS	1	2
1.	Premiums and annuity considerations for life and accident and health contracts (Exhibit 1, Part 1, Line 20.4, Col. 1, less	Current Year	Prior Year
,	Col. 11)		
3.	Net investment income (Exhibit of Net Investment Income, Line 17)	2,613,594	3,454,670
4.	Amortization of Interest Maintenance Reserve (IMR, Line 5)	128,837	149,960
	Commissions and expense allowances on reinsurance ceded (Exhibit 1, Part 2, Line 26.1, Col. 1)		
1	Reserve adjustments on reinsurance ceded		
0.	Miscellaneous Income: 8.1 Income from fees associated with investment management, administration and contract guarantees from Separate		
	Accounts		
	8.3 Aggregate write-ins for miscellaneous income	17,337,107	16,076,957
9.	Totals (Lines 1 to 8.3)	114,702,659	123,937,259 65,849,874
11.	Matured endowments (excluding guaranteed annual pure endowments)	71,400,332	
	Annuity benefits (Exhibit 8, Part 2, Line 6.4, Cols. 4 + 8)		
14.	Coupons, guaranteed annual pure endowments and similar benefits		
	Surrender benefits and withdrawals for life contracts  Group conversions		
17.	Interest and adjustments on contract or deposit-type contract funds		
	Payments on supplementary contracts with life contingencies		29,331,496
20.	Totals (Lines 10 to 19)		95,181,370
21.	Commissions on premiums, annuity considerations and deposit-type contract funds (direct business only) (Exhibit 1, Part 2, Line 31, Col. 1)		
22.	Commissions and expense allowances on reinsurance assumed (Exhibit 1, Part 2, Line 26.2, Col. 1)	9,458,179	10,420,941
23.	General insurance expenses and fraternal expenses (Exhibit 2, Line 10, Columns 1, 2, 3, 4 and 6)	1,659,375   100	1,6/2,7/3   100
25.	Increase in loading on deferred and uncollected premiums		
	Net transfers to or (from) Separate Accounts net of reinsurance	33,477,294	20,923,227
28.	Totals (Lines 20 to 27)	126,997,609	128,198,411
29.	Net gain from operations before dividends to policyholders, refunds to members and federal income taxes (Line 9 minus )  Line 28)	(12 294 951)	(4 261 152)
	Dividends to policyholders and refunds to members	(12,204,001)	(4,201,102)
31.	Net gain from operations after dividends to policyholders, refunds to members and before federal income taxes (Line 29).  minus Line 30)	(12 294 951)	(4 261 152)
	Federal and foreign income taxes incurred (excluding tax on capital gains)	(1,620,822)	135,891
33.	Net gain from operations after dividends to policyholders, refunds to members and federal income taxes and before realized capital gains or (losses) (Line 31 minus Line 32)	(10, 674, 129)	(4 397 043)
34.	Net realized capital gains (losses) (excluding gains (losses) transferred to the IMR)	(10,074,123)	(4,007,040)
35	less capital gains tax of \$	(10,674,129)	(4,397,043)
	CAPITAL AND SURPLUS ACCOUNT		
36.	Capital and surplus, December 31, prior year (Page 3, Line 38, Col. 2)	112,254,765 (10,674,129)	116,620,212 (4.397.043)
38.	Change in net unrealized capital gains (losses) less capital gains tax of \$		
	Change in net unrealized foreign exchange capital gain (loss)  Change in net deferred income tax		
41.	Change in nonadmitted assets		
	Change in liability for reinsurance in unauthorized and certified companies.  Change in reserve on account of change in valuation basis, (increase) or decrease.		
44.	Change in asset valuation reserve	16,207	(1,979)
45. 46.	Change in treasury stock (Page 3, Lines 36.1 and 36.2 Col. 2 minus Col. 1)		
47.	Other changes in surplus in Separate Accounts statement		
1	Change in surplus notes  Cumulative effect of changes in accounting principles		
	Capital changes:		
	50.1 Paid in		
E4	50.3 Transferred to surplus		
51.	Surplus adjustment: 51.1 Paid in		
	51.2 Transferred to capital (Stock Dividend)		
	51.3 Transferred from capital		
	Dividends to stockholders		33,574
	Aggregate write-ins for gains and losses in surplus	(19,867,442)	(4,365,447)
55.	Capital and surplus, December 31, current year (Lines 36 + 54) (Page 3, Line 38)	92,387,323	112,254,765
	.S OF WRITE-INS Funds withheld coinsurance - ceded	15,808,252	14,536,251
08.302	Funding allowance	1 ,528 ,855	1 ,540 ,706
08.303 08.398	Summary of remaining write-ins for Line 8.3 from overflow page		
08.399	Totals (Lines 08.301 through 08.303 plus 08.398) (Line 8.3 above)	17,337,107	16,076,957
2701. 2702.	Experience refund on reinsurance assumed.		20,923,227
2703.			
2798. 2799.	Summary of remaining write-ins for Line 27 from overflow page	33,477,294	20,923,227
5301.	Change in LLC note guarantee	(9,209,519)	33,574
5302. 5303.			
5398.	Summary of remaining write-ins for Line 53 from overflow page		
5399.	Totals (Lines 5301 through 5303 plus 5398) (Line 53 above)	(9,209,519)	33,574

# **CASH FLOW**

		1 Current Year	2 Prior Year
	Cash from Operations		
1.	Premiums collected net of reinsurance		77,001,317
2.	Net investment income	1 1	3,936,377
3.	Miscellaneous income		16,044,412
4.	Total (Lines 1 through 3)	94,977,255	96,982,106
5.	Benefit and loss related payments	71,353,022	65,849,874
	Net transfers to Separate Accounts, Segregated Accounts and Protected Cell Accounts		
	Commissions, expenses paid and aggregate write-ins for deductions		33,017,020
8.	Dividends paid to policyholders		
9.	Federal and foreign income taxes paid (recovered) net of \$tax on capital gains (losses)	129,920	(8,114,222
10.	Total (Lines 5 through 9)		90,752,673
11.	Net cash from operations (Line 4 minus Line 10)	(21,357,140)	6,229,433
	Cash from Investments		
12.	Proceeds from investments sold, matured or repaid:		
	12.1 Bonds		6,080,000
	12.2 Stocks		
	12.3 Mortgage loans		
	12.4 Real estate		
	12.5 Other invested assets		
	12.6 Net gains or (losses) on cash, cash equivalents and short-term investments		
	12.7 Miscellaneous proceeds		
	12.8 Total investment proceeds (Lines 12.1 to 12.7)		6,080,000
13.	Cost of investments acquired (long-term only):		
	13.1 Bonds		
	13.2 Stocks		
	13.3 Mortgage loans		
	13.4 Real estate		
	13.5 Other invested assets		
	13.6 Miscellaneous applications		
	13.7 Total investments acquired (Lines 13.1 to 13.6)		
14.	Net increase (decrease) in contract loans and premium notes		
15.	Net cash from investments (Line 12.8 minus Line 13.7 minus Line 14)	14,940,774	6,080,000
	Cash from Financing and Miscellaneous Sources		
16.	Cash provided (applied):		
	16.1 Surplus notes, capital notes	1 1	
	16.2 Capital and paid in surplus, less treasury stock.		
	16.3 Borrowed funds	1 1	
	16.4 Net deposits on deposit-type contracts and other insurance liabilities	1 1	
	16.5 Dividends to stockholders		
	16.6 Other cash provided (applied)		
17.	Net cash from financing and miscellaneous sources (Lines 16.1 to 16.4 minus Line 16.5 plus Line 16.6)		
	RECONCILIATION OF CASH, CASH EQUIVALENTS AND SHORT-TERM INVESTMENTS	(0.440.005)	40 000 :
	Net change in cash, cash equivalents and short-term investments (Line 11, plus Lines 15 and 17)	(6,416,366)	12,309,433
19.	Cash, cash equivalents and short-term investments:	04 000 000	0 550 100
	19.1 Beginning of year	1 1	9,553,499
	19.2 End of year (Line 18 plus Line 19.1)	15,446,567	21,862,932

#### ANALYSIS OF OPERATIONS BY LINES OF BUSINESS – SUMMARY

ANALIS			IONO L	)   LIITL		DOSINESS - SCININAILI			
	1 Total	2 Individual Life	3 Group Life	4 Individual Annuities	5 Group Annuities	6 Accident and Health	7 Fraternal	8 Other Lines of Business	9 YRT Mortality
1. Drawings and appoint considerations for life and assidant and health contracts		93.085.765	1,537,356						Risk Only
Premiums and annuity considerations for life and accident and health contracts		93,065,765 XXX	XXX			XXX	XXX		VVV
Considerations for supplementary contracts with life contingencies		2,561,322							
3. Net investment income		Z,301,322			<del></del>	-	<del> </del>		
Amortization of Interest Maintenance Reserve (IMR)			2,577						
Separate Accounts net gain from operations excluding unrealized gains or losses					ļ		XXXXXX.	-	
Commissions and expense allowances on reinsurance ceded					ļ			·	
Reserve adjustments on reinsurance ceded							XXX		
8. Miscellaneous Income:									
8.1 Income from fees associated with investment management, administration and contract									
guarantees from Separate Accounts							XXX		
8.2 Charges and fees for deposit-type contracts	17 , 337 , 107	16,990,365				XXX	XXX		
8.3 Aggregate write-ins for miscellaneous income	17,337,107		346,742						
9. Totals (Lines 1 to 8.3)	114,702,659	112,763,712	1,938,947						
		71,150,493	250,039			XXX	XXX		
11. Matured endowments (excluding guaranteed annual pure endowments)						XXX	XXX		
12. Annuity benefits			XXX		†	XXX	XXX	1	XXX
Disability benefits and benefits under accident and health contracts		,,,,,,,,,,,,,,,,,,,,,,,,,,,,,,,,,,,,,,,					XXX		
Coupons, quaranteed annual pure endowments and similar benefits							XXX	***************************************	
Coupons, guaranteed annual pure endowments and similar benefits     Surrender benefits and withdrawals for life contracts					<b>+</b>	XXX	XXX		
							XXX	+	
16. Group conversions							XXX		
17. Interest and adjustments on contract or deposit-type contract funds					ļ				
18. Payments on supplementary contracts with life contingencies						XXX	XXX	-	
Increase in aggregate reserves for life and accident and health contracts		10,884,468	117,661				XXX		
20. Totals (Lines 10 to 19)	82,402,662	82,034,961	367,701				XXX		
Commissions on premiums, annuity considerations and deposit-type contract funds (direct business only)									XXX
22. Commissions and expense allowances on reinsurance assumed	9,458,179	9.304.484	153,696				XXX		
23. General insurance expenses and fraternal expenses.		1,626,187	33,187						
24. Insurance taxes, licenses and fees, excluding federal income taxes		98	2						
25. Increase in loading on deferred and uncollected premiums				•			XXX		
26. Net transfers to or (from) Separate Accounts net of reinsurance							XXX		
27. Aggregate write-ins for deductions	33,477,294	32,807,748	669,546		†	-		1	
28. Totals (Lines 20 to 27)	126,997,609	125,773,478	1,224,132						
Net gain from operations before dividends to policyholders, refunds to members and federal income taxes (Line 9 minus Line 28)	(12,294,951)	(13,009,766)	714,815						
30. Dividends to policyholders and refunds to members							XXX		
31. Net gain from operations after dividends to policyholders, refunds to members and before									
federal income taxes (Line 29 minus Line 30)	(12,294,951)	(13,009,766)	714,815						
32. Federal income taxes incurred (excluding tax on capital gains)	(1,620,822)	(1,588,405)	(32,416)						
33. Net gain from operations after dividends to policyholders, refunds to members and federal			, , , ,						
income taxes and before realized capital gains or (losses) (Line 31 minus Line 32)	(10,674,129)	(11,421,361)	747,232						
34. Policies/certificates in force end of year	, , , ,	\ / / /	,				XXX		
DETAILS OF WRITE-INS									
08.301. Funds withheld coinsurance - ceded.	15.808.252	15,492,087	316 . 165						
08.302. Funding allowance	1,528,855	1,498,278	30.577		†		†	1	
08.303.		,430,270			t	+	t	†	
					t	+	t	†	
08.398. Summary of remaining write-ins for Line 8.3 from overflow page	47 227 407	16 000 205	246 740		<del> </del>		<del> </del>	+	
08.399. Total (Lines 08.301 through 08.303 plus 08.398) (Line 8.3 above)	17,337,107	16,990,365	346,742						
2701. Experience refund on reinsurance assumed.	33 , 477 , 294	32,807,748	669,546					<b></b>	
2702.					ļ		ļ		
2703.					<b></b>		<b></b>	ļ	
2798. Summary of remaining write-ins for Line 27 from overflow page									
2799. Total (Lines 2701 through 2703 plus 2798) (Line 27 above)	33.477.294	32,807,748	669.546		I		1		

#### ANALYSIS OF OPERATIONS BY LINES OF BUSINESS - INDIVIDUAL LIFE INSURANCE (b)

ANALYSIS OF OPE		10 0 1	-1116				IDOAL			I O L		
	1 Total	2 Industrial Life	3 Whole Life	4 Term Life	5 Indexed Life	6 Universal Life	7 Universal Life With Secondary Guarantees	8 Variable Life	9 Variable Universal Life	10  Credit Life (c)	11 Other Individual Life	12 YRT Mortality Risk Only
Premiums for life contracts (a)	93,085,765			93,085,765								
Considerations for supplementary contracts with life contingencies	XXX	XXX	XXX	XXX	XXX	XXX		XXX	XXX	XXX	XXX	XXX
Net investment income	2,561,322			2,561,322								
Amortization of Interest Maintenance Reserve (IMR)	126,260			126,260								
5. Separate Accounts net gain from operations excluding unrealized gains or losses												
Commissions and expense allowances on reinsurance ceded												
7. Reserve adjustments on reinsurance ceded												
8. Miscellaneous Income:												
8.1 Income from fees associated with investment management, administration and contract quarantees from Separate Accounts												
8.2 Charges and fees for deposit-type contracts												
8.3 Aggregate write-ins for miscellaneous income	16.990.365	†	İ	16.990.365	†	†	-					-
9. Totals (Lines 1 to 8.3)	112,763,712			112.763.712								
10. Death benefits	71 , 150 , 493			71,150,493								
11. Matured endowments (excluding guaranteed annual pure endowments)												
12. Annuity benefits	XXX	XXX	XXX	XXX	XXX	XXX	XXX	XXX	XXX	XXX	XXX	XXX
13. Disability benefits and benefits under accident and health contracts												
14. Coupons, guaranteed annual pure endowments and similar benefits												
15. Surrender benefits and withdrawals for life contracts												
16. Group conversions												İ
17. Interest and adjustments on contract or deposit-type contract funds												
18. Payments on supplementary contracts with life contingencies					T	T						
Increase in aggregate reserves for life and accident and health contracts	10,884,468			10.884.468								
20. Totals (Lines 10 to 19)	82.034.961			82.034.961								
Commissions on premiums, annuity considerations and deposit-type contract funds (direct business only)	02 ,004 ,901			02,034,901								XXX
22. Commissions and expense allowances on reinsurance assumed	9.304.484	<b>†</b>	<b>†</b>	9.304.484								
				1,626,187			••••••					
23. General insurance expenses	1,020,187		•	1,020,187								
24. Insurance taxes, licenses and fees, excluding federal income taxes	98			J98								
25. Increase in loading on deferred and uncollected premiums												
26. Net transfers to or (from) Separate Accounts net of reinsurance												
27. Aggregate write-ins for deductions	32,807,748			32,807,748								
28. Totals (Lines 20 to 27)	125,773,478			125,773,478								
<ol> <li>Net gain from operations before dividends to policyholders, refunds to members and federal income taxes (Line 9 minus Line 28)</li> </ol>	(13,009,766)			(13,009,766)								
30. Dividends to policyholders and refunds to members	, , , , ,			, , , , ,								
31. Net gain from operations after dividends to policyholders, refunds to members and before		1		1	1	1				1		
federal income taxes (Line 29 minus Line 30)	(13,009,766)			(13.009.766)								
32. Federal income taxes incurred (excluding tax on capital gains)	(1,588,405)			(1,588,405)								
<ol> <li>Net gain from operations after dividends to policyholders, refunds to members and federal income taxes and before realized capital gains or (losses) (Line 31 minus Line 32)</li> </ol>	(11,421,361)			(11,421,361)								
34. Policies/certificates in force end of year				\								
DETAILS OF WRITE-INS												
08.301. Funds withheld coinsurance - ceded	15,492,087			15,492,087								
08.302. Funding allowance	1.498.278		<b>†</b>	1.498.278	·····	†	+			†		1
08.303.	,430,270		†		·····	<del> </del>	+	l		†		+
08.398. Summary of remaining write-ins for Line 8.3 from overflow page		t	t	t	t	t	+	<b>†</b>		†		+
	16 000 005	<del> </del>	<b>†</b>	10 000 005	<del> </del>	<del> </del>				+		
08.399. Total (Lines 08.301 through 08.303 plus 08.398) (Line 8.3 above)	16,990,365			16,990,365								-
2701. Experience refund on reinsurance assumed.	32,807,748			32,807,748								
2702.		<b></b>	<b></b>	<b></b>	<b></b>	<b></b>						
2703		<b></b>	<b></b>	<b></b>	<b></b>	<b></b>	4	ļ	ļ			
2798. Summary of remaining write-ins for Line 27 from overflow page												
2799. Total (Lines 2701 through 2703 plus 2798) (Line 27 above)	32.807.748			32.807.748								

<sup>(</sup>c) Individual and Group Credit Life are combined and included on .... ... page. (Indicate whether included with Individual or Group.)

### ANALYSIS OF OPERATIONS BY LINES OF BUSINESS – GROUP LIFE INSURANCE (c)

ANALISIS OF	OFERA		DI LIN	LO UF	DUSIN	_33 <b>-</b> (			JUNAI
	1 Total	2 Whole Life	3 Term Life	4 Universal Life	5 Variable Life	6 Variable	7 Credit Life (d)	8 Other Group Life <sup>(a)</sup>	9 YRT Mortality
Premiums for life contracts (b)	Total 1,537,356	Whole Life	1 erm Life 1,537,356		+	Universal Life		Life (a)	Risk Only
Considerations for supplementary contracts with life contingencies		XXX	XXXXXX	XXX		XXX	XXX	XXX	XXX
Considerations for supplementary contracts with the contingencies     Net investment income	52,272		52,272						
Amortization of Interest Maintenance Reserve (IMR)			2,577						
Separate Accounts net gain from operations excluding unrealized gains or losses									
Commissions and expense allowances on reinsurance ceded					1			-	
Reserve adjustments on reinsurance ceded									
8. Miscellaneous Income:									
8.1 Income from fees associated with investment management, administration and contract guarantees from Separate Accounts									
8.2 Charges and fees for deposit-type contracts									
8.3 Aggregate write-ins for miscellaneous income	346,742		346,742						
9. Totals (Lines 1 to 8.3)			1,938,947						
10. Death benefits			250,039						
Matured endowments (excluding guaranteed annual pure endowments)									
12. Annuity benefits		XXX	XXX	XXX	XXX	XXX	XXX	XXX	XXX
Disability benefits and benefits under accident and health contracts									
14. Coupons, guaranteed annual pure endowments and similar benefits									
15. Surrender benefits and withdrawals for life contracts									
16. Group conversions									
17. Interest and adjustments on contract or deposit-type contract funds									
18. Payments on supplementary contracts with life contingencies			447.004						
19. Increase in aggregate reserves for life and accident and health contracts			117,661						
20. Totals (Lines 10 to 19)	367 , 701		367 , 701						
<ol> <li>Commissions on premiums, annuity considerations and deposit-type contract funds (direct business only)</li> </ol>			450,000						XXX
22. Commissions and expense allowances on reinsurance assumed			153,696						
23. General insurance expenses			33, 187						
24. Insurance taxes, licenses and fees, excluding federal income taxes	1		2						
Increase in loading on deferred and uncollected premiums     Net transfers to or (from) Separate Accounts net of reinsurance     Aggregate write-ins for deductions									
26. Net transfers to or (from) Separate Accounts net or reinsurance			669,546		+		+		
	. 009,340								
28. Totals (Lines 20 to 27)	1,224,132		1,224,132						
29. Net gain from operations before dividends to policyholders, refunds to members and federal			714,815						
income taxes (Line 9 minus Line 28)	114,010		114,010					-	
31. Net gain from operations after dividends to policyholders, refunds to members and before	-								+
federal income taxes (Line 29 minus Line 30)	714.815		714.815						
32. Federal income taxes incurred (excluding tax on capital gains)	(32,416)		(32,416)					-	1
33. Net gain from operations after dividends to policyholders, refunds to members and federal	(02,110)		(02,110)						+
income taxes and before realized capital gains or (losses) (Line 31 minus Line 32)	747.232		747.232						
34. Policies/certificates in force end of year	, ,		, ,						-
DETAILS OF WRITE-INS									
08.301. Funds withheld on coinsurance - ceded.			316 . 165		1	1	1	1	1
08.302. Funding allowance			30,577						
08.303.									
08.398. Summary of remaining write-ins for Line 8.3 from overflow page	<u>-</u>								
08.399. Total (Lines 08.301 through 08.303 plus 08.398) (Line 8.3 above)	346,742		346,742						
2701. Experience refund on reinsurance assumed			669,546						1
2702.									
2703.									
2798. Summary of remaining write-ins for Line 27 from overflow page	-								
2799. Total (Lines 2701 through 2703 plus 2798) (Line 27 above)	669,546		669,546						
(a) Includes the following amounts for FEGLI/SGLI: Line 1 Line 10		Line 16		Line 23	•	Line 24	•	•	

# Analysis of Operations - Individual Annuities NONE

Analysis of Operations - Group Annuities NONE

Analysis of Operations - Accident and Health NONE

#### ANALYSIS OF INCREASE IN RESERVES DURING THE YEAR - INDIVIDUAL LIFE INSURANCE (a)

	1	2	3	4	5	6	7 Universal Life	8	9	10	11	12
	Total	Industrial Life	Whole Life	Term Life	Indexed Life	Universal Life	With Secondary Guarantees	Variable Life	Variable Universal Life	Credit Life (b) (N/A Fraternal)	Other Individual Life	YRT Mortality Risk Only
Involving Life or Disability Contingencies (Reserves)												
(Net of Reinsurance Ceded)												
Reserve December 31 prior year	908,371,165			908 , 371 , 165								
Tabular net premiums or considerations	93,085,765			93,085,765								
Present value of disability claims incurred												
4. Tabular interest	36 , 187 , 011			36 , 187 , 011								
5. Tabular less actual reserve released												
6. Increase in reserve on account of change in valuation basis												
6.1 Change in excess of VM-20 deterministic/stochastic reserve over net premium reserve		XXX								XXX		
7. Other increases (net)												
8. Totals (Lines 1 to 7)	1,037,643,940			1,037,643,940								
9. Tabular cost	77 , 384 , 761			77 ,384 ,761								
10. Reserves released by death	2,875,917			2,875,917								
11. Reserves released by other terminations (net)	38 , 127 , 629			38 , 127 , 629								
12. Annuity, supplementary contract, and disability payments involving life contingencies												
13. Net transfers to or (from) Separate Accounts												
14. Total deductions (Lines 9 to 13)	118,388,307			118,388,307								
15. Reserve December 31 current year	919,255,633			919,255,633								
Cash Surrender Value and Policy Loans												
16. CSV Ending balance December 31, current year												
17. Amount Available for Policy Loans Based upon Line 16 CSV												

<sup>(</sup>a) Indicate if blocks of business in run-off that comprise less than 5% of premiums and less than 5% of reserve and loans liability are aggregated with material blocks of business and which columns are affected.

<sup>(</sup>b) Individual and Group Credit Life are combined and included on page. (Indicate whether included with Individual or Group.)

# ANALYSIS OF INCREASE IN RESERVES DURING THE YEAR – GROUP LIFE INSURANCE (a)

/N/A Fraternal)

(N/A Fraternal)										
	1 Total	2 Whole Life	3 Term Life	4 Variable Life	5 Universal Life	6 Variable Universal Life	7 Credit Life (b) (N/A Fraternal)	8 Other	9 YRT Mortality Risk Only	
Involving Life or Disability Contingencies (Reserves) (Net of Reinsurance Ceded)								-		
Reserve December 31 of prior year	17 , 607 , 145		17 ,607 ,145							
Tabular net premiums and considerations	1,537,356		1 ,537 ,356							
Present value of disability claims incurred										
4. Tabular interest	699,573		699,573							
Tabular less actual reserve released										
Increase in reserve on account of change in valuation basis										
7. Other increases (net)										
8. Totals (Lines 1 to 7)	19,844,073		19,844,073							
9. Tabular cost	1,493,031		1,493,031							
10. Reserves released by death	15,739		15,739							
11. Reserves released by other terminations (net)	610,497		610,497							
12. Annuity, supplementary contract, and disability payments involving life contingencies										
13. Net transfers to or (from) Separate Accounts										
14. Total deductions (Lines 9 to 13)	2,119,267		2,119,267							
15. Reserve December 31 of current year	17,724,806		17,724,806							
Cash Surrender Value and Policy Loans										
16. CSV Ending balance December 31, current year										
17. Amount Available for Policy Loans Based upon Line 16 CSV										

(a) Indicate if blocks of business in run-off that comprise less than 5% of premiums and less than 5% of reserve and loans liability are aggregated with material blocks of business and which columns are affected.

(b) Individual and Group Credit Life are combined and included on ...page. (Indicate whether included with Individual or Group.)

# Analysis of Increase in Reserves - Individual Annuities NONE

Analysis of Increase in Reserves - Group Annuities  ${\color{blue}\mathsf{NONE}}$ 

# **EXHIBIT OF NET INVESTMENT INCOME**

		1	1 Collected Juring Year	D	2 Earned Ouring Year
1.	U.S. Government bonds	(a)	1,130,266		1,013,488
1.1	Bonds exempt from U.S. tax			i e	
1.2	Other bonds (unaffiliated)				1,591,311
1.3	Bonds of affiliates				
2.1	Preferred stocks (unaffiliated)				
2.11	Preferred stocks of affiliates				
2.2	Common stocks (unaffiliated)				
2.21	Common stocks of affiliates				
3.	Mortgage loans				
4.	Real estate	1 ' '		i e	
5.	Contract loans.	(-)			
6.	Cash, cash equivalents and short-term investments		150,472		150,472
7.	Derivative instruments			l	
8.	Other invested assets				
9.	Aggregate write-ins for investment income				
10.	Total gross investment income		2,938,719		2,755,271
			, ,		
11.	Investment expenses				141,677
12.	Investment taxes, licenses and fees, excluding federal income taxes			(0)	
13.	Interest expense			` '	
14.	Depreciation on real estate and other invested assets				
15.	Aggregate write-ins for deductions from investment income				444 077
16.	Total deductions (Lines 11 through 15)				141,677
17	Net investment income (Line 10 minus Line 16)				2,613,594
DETAI	LS OF WRITE-INS				
0901.					
0902.					
0903.					
0998.	Summary of remaining write-ins for Line 9 from overflow page				
	Totals (Lines 0901 through 0903 plus 0998) (Line 9 above)	İ			
1501.	, , , , , , , , , , , , , , , , , , ,				
1501.					
1502.					
1598.	Summary of remaining write-ins for Line 15 from overflow page				
1599.					
1599.	Totals (Lines 1501 through 1503 plus 1598) (Line 15 above)				
	ides \$200,436 accrual of discount less \$604,943 amortization of premium and less \$				
	ides \$accrual of discount less \$amortization of premium and less \$				
	ides \$accrual of discount less \$amortization of premium and less \$			l interest	on purchases.
(d) Incl	ıdes \$for company's occupancy of its own buildings; and excludes \$interes	st on encu	mbrances.		
(e) Incl	udes \$accrual of discount less \$62 amortization of premium and less \$		paid for accrued	l interest	on purchases.
(0) 11101					
(f) Incl	udes \$anortization of premium.				
(f) Incl	ides \$accrual of discount less \$amortization of premium.  Ides \$investment expenses and \$investment taxes, licenses and fees, exception and the second second second second second second second second second second second second second second second second second second second second second second second second second second second second second second second second second second second second second second second second second second second second second second second second second second second second second second second second second second second second second second second second second second second second second second second second second second second second second second second second second second second second second second second second second second second second second second second second second second second second second second second second second second second second second second second second second second second second second second second second second second second second second second second second second second second second second second second second second second second second second second second second second second second second second second second second second second second second second second second second second second second second second second second second second second second second second second second second second second second second second second second second second second second second second second second second second second second second second second second second second second second second second second second second second second second second second second second second second second second second second second second second second second second second second second second second second second second second second second second second second second second second second second second second second second second second second second second second second second second second second second second second second second second second secon	cluding fed	deral income taxes	, attributa	ble to
(f) Incl (g) Incl seg	udes \$investment expenses and \$investment taxes, licenses and fees, excepted and Separate Accounts.	cluding fed	deral income taxes	, attributa	ble to
(f) Incl (g) Incl seg (h) Incl	investment expenses and \$ investment taxes, licenses and fees, except the second second second second second second second second second second second second second second second second second second second second second second second second second second second second second second second second second second second second second second second second second second second second second second second second second second second second second second second second second second second second second second second second second second second second second second second second second second second second second second second second second second second second second second second second second second second second second second second second second second second second second second second second second second second second second second second second second second second second second second second second second second second second second second second second second second second second second second second second second second second second second second second second second second second second second second second second second second second second second second second second second second second second second second second second second second second second second second second second second second second second second second second second second second second second second second second second second second second second second second second second second second second second second second second second second second second second second second second second second second second second second second second second second second second second second second second second second second second second second second second second second second second second second second second second second second second second second second second second second second second second second second second second second second second second second second second second second second second second second second second second second secon	J	deral income taxes	, attributa	ble to

**EXHIBIT OF CAPITAL GAINS (LOSSES)** 

		· · · · · · ·		_ ,	•,	
		1	2	3	4	5
		Realized Gain (Loss) On Sales or Maturity	Other Realized Adjustments	Total Realized Capital Gain (Loss) (Columns 1 + 2)	Change in Unrealized Capital Gain (Loss)	Change in Unrealized Foreign Exchange Capital Gain (Loss)
1.	U.S. Government bonds	2,356		2,356		
1.1	Bonds exempt from U.S. tax					
1.2	Other bonds (unaffiliated)	146,047		146,047		
1.3	Bonds of affiliates					
2.1	Preferred stocks (unaffiliated)					
2.11	Preferred stocks of affiliates					
2.2	Common stocks (unaffiliated)					
2.21	Common stocks of affiliates					
3.	Mortgage loans					
4.	Real estate					
5.	Contract loans					
6.	Cash, cash equivalents and short-term investments.					
7.	Derivative instruments					
8.	Other invested assets					
9.	Aggregate write-ins for capital gains (losses)					
10.	Total capital gains (losses)	148,403		148,403		
DETA	LS OF WRITE-INS					
0901.						
0902.						
0903.						
0998.	Summary of remaining write-ins for Line 9 from overflow page					
0999.	Totals (Lines 0901 through 0903 plus 0998) (Line 9 above)					

#### "

#### ANNUAL STATEMENT FOR THE YEAR 2020 OF THE SOLBERG REINSURANCE COMPANY

#### EXHIBIT 1 - PART 1 - PREMIUMS AND ANNUITY CONSIDERATIONS FOR LIFE AND ACCIDENT AND HEALTH CONTRACTS

LAIIIDII	I - FAIXI I	- PREMIUM	S AND AN	10111 0011	SIDLIVATIO		I L AND AC	CIDENT A	1D IILALIII	CONTINA	<u> </u>	1
	1	2	Ord	inary	5		roup	1	Accident and Health		11	12
	'	2	3	4	1	6	7	8	9	10	Aggregate of	Fraternal
	Total	Industrial Life	Life Insurance	Individual Annuities	Credit Life (Group and Individual)	Life Insurance	Annuities	Group	Credit (Group and Individual)	Other	All Other Lines of Business	(Fraternal Benefit Societies Only)
FIRST YEAR (other than single)	Total	industrial Life	Life insurance	Individual Annuilles	and individual)	Life insurance	Annuiues	Group	individual)	Other	Lines of Business	Societies Only)
Uncollected												
Deferred and accrued					ļ			<b></b>				
Deferred , accrued and uncollected:     3.1 Direct												
3.2 Reinsurance assumed							T	·	·			
3.3 Reinsurance ceded												
3.4 Net (Line 1 + Line 2)												
4. Advance												
5. Line 3.4 - Line 4						ļ		ļ	ļ	ļ		
Collected during year:     6.1 Direct												
6.2 Reinsurance assumed								ļ	ļ			
6.3 Reinsurance ceded												
6.4 Net												
Line 5 + Line 6.4      Prior year (uncollected + deferred and accrued -												
advance)												
First year premiums and considerations:     9.1 Direct												
9.2 Reinsurance assumed												
9.3 Reinsurance ceded										ļ		
9.4 Net (Line 7 - Line 8)												
SINGLE												
10. Single premiums and considerations:												
10.1 Direct												
10.2 Reinsurance assumed									••••••			
10.4 Net			<b></b>					†	†			
RENEWAL								·	***************************************			
11. Uncollected												
12. Deferred and accrued.												
<ol><li>Deferred, accrued and uncollected:</li></ol>												
13.1 Direct												
13.2 Reinsurance assumed												
13.3 Reinsurance ceded												
14. Advance												
15. Line 13.4 - Line 14			<b></b>					†	†			
16. Collected during year:				<u> </u>	1		1	1	1			
16.1 Direct												
16.2 Reinsurance assumed	94,623,121	<b> </b>	93,085,765		ļ	1,537,356				ļ		
16.3 Reinsurance ceded			ļ	ļ	ļ	ļ	<b></b>	ļ	<b>-</b>	ļ		ļ
16.4 Net	94,623,121		93,085,765		ļ	1,537,356		· <del> </del>	<b></b>	ļ		
17. Line 15 + Line 16.4	94,623,121		93,085,765		<b></b>	1,537,356		· <del> </del>	+	ļ		
Prior year (uncollected + deferred and accrued - advance)												
19. Renewal premiums and considerations:			İ	†	t		†····	†	†····	t		<b></b>
19.1 Direct												
19.2 Reinsurance assumed	94,623,121		93,085,765			1,537,356						
19.3 Reinsurance ceded				ļ	ļ	ļ				ļ		
19.4 Net (Line 17 - Line 18)	94,623,121		93,085,765			1,537,356						
TOTAL												
Total premiums and annuity considerations:     20.1 Direct								1				
20.1 Direct		·		<del> </del>	<del> </del>	1,537,356	·	+	+	ł		<b> </b>
20.3 Reinsurance ceded	94,023,121				·····			+	+			·
20.4 Net (Lines 9.4 + 10.4 + 19.4)	94.623.121		93.085.765	İ	1	1.537.356	1	1	1	İ	<u> </u>	

#### 6

# EXHIBIT 1 – PART 2 – POLICYHOLDERS' DIVIDENDS, REFUNDS TO MEMBERS AND COUPONS APPLIED, REINSURANCE COMMISSIONS AND EXPENSE ALLOWANCES AND COMMISSIONS INCURRED (Direct Business Only)

KLINGOKANGE COM						Insur				(=		<u> </u>
	1	2	Ordir	ary	5	Gro	oup		Accident and Health		11	12
		Industrial Life	3 Life Insurance	4 Individual Annuities	Credit Life (Group and Individual)	6 Life Insurance	7 Annuities	8 Group	9 Credit (Group and Individual)	10 Other	Aggregate of All Other Lines of Business	Fraternal (Fraternal Benefit Societies Only)
POLICYHOLDERS'S DIVIDENDS, REFUNDS TO MEMBERS AND COUPONS APPLIED (included in Part 1)												
21. To pay renewal premiums												
REINSURANCE COMMISSIONS AND EXPENSE ALLOWANCES INCURRED												
First year (other than single):     23.1 Reinsurance ceded												
23.2 Reinsurance assumed												
23.3 Net ceded less assumed												
24.2 Reinsurance assumed												
24.3 Net ceded less assumed												
25. Renewal:												
25.1 Reinsurance ceded												
25.2 Reinsurance assumed	9,458,179		9,304,484			153,696						ļ
25.3 Net ceded less assumed	(9,458,179)		(9,304,484)			(153,696)						
26. Totals:												
26.1 Reinsurance ceded (Page 6, Line 6)												
26.2 Reinsurance assumed (Page 6, Line 22)	9,458,179		9,304,484			153,696						
26.3 Net ceded less assumed	(9,458,179)		(9,304,484)			(153,696)						
COMMISSIONS INCURRED (direct business only)												
27. First year (other than single)												
28. Single												
29. Renewal					<u> </u>							
30. Deposit-type contract funds												
31. Totals (to agree with Page 6, Line 21)												

#### **EXHIBIT 2 - GENERAL EXPENSES**

1. Rent		1 Life	Accident at 2 Cost	3	4				
2. Salaries and wages 3.11 Contributions for benefit plans for a 3.12 Contributions for benefit plans for a 3.12 Contributions for benefit plans for a 3.12 Payments to employees under nor 3.22 Payments to agents under non-fun 3.31 Other employee welfare 4.1 Legal fees and expenses 4.2 Medical examination fees 4.3 Inspection report fees 4.4 Fees of public accountants and co 4.5 Expense of investigation and settle 5.1 Traveling expenses 5.2 Advertising 5.3 Postage, express, telegraph and te 5.4 Printing and stationery 5.5 Cost or depreciation of furniture ar 5.6 Rental of equipment 5.7 Cost or depreciation of EDP equip 6.1 Books and periodicals 6.2 Bureau and association fees 6.3 Insurance, except on real estate 6.4 Miscellaneous losses 6.5 Collection and bank service charge 6.6 Sundry general expenses 6.7 Group service and administration f 6.8 Reimbursements by uninsured pla 7.1 Agency expense allowance 7.2 Agents' balances charged off (less \$			Cost		I I				
2. Salaries and wages			Containment	All Other	All Other Lines of Business	Investment	Fraternal	Total	
3.11 Contributions for benefit plans for a 3.12 Contributions for benefit plans for a 3.21 Payments to employees under nor 3.21 Payments to agents under nor 3.22 Payments to agents under nor-fun 3.31 Other employee welfare 3.32 Other agent welfare 4.1 Legal fees and expenses 4.2 Medical examination fees 4.3 Inspection report fees 4.4 Fees of public accountants and co 4.5 Expense of investigation and settle 5.1 Traveling expenses 5.2 Advertising 5.3 Postage, express, telegraph and te 5.4 Printing and stationery 5.5 Cost or depreciation of furniture ar 5.6 Rental of equipment 5.7 Cost or depreciation of EDP equip 6.1 Books and periodicals 6.2 Bureau and association fees 6.3 Insurance, except on real estate 6.4 Miscellaneous losses 6.5 Collection and bank service charge 6.6 Sundry general expenses 6.7 Group service and administration f 6.8 Reimbursements by uninsured pla 7.1 Agency expense allowance 7.2 Agents' balances charged off (less \$ recov 7.3 Agency conferences other than loc 1.0 Official publication (Fraternal Bene 8.2 Expense of supreme lodge meetin Societies Only) 9.1 Real estate expenses 10.1 Investment expenses incurred 9.1 Investment expenses unpaid Decembra 9.2 Investment expenses unpaid Decembra 9.3 Agency expenses unpaid Decembra 9.4 Amounts receivable relating to unit 9.4 Amounts receivable relating to unit 9.4 Amounts receivable relating to unit 9.4 Amounts receivable relating to unit 9.4 Amounts receivable relating to unit 9.4 Amounts receivable relating to unit 9.4 Amounts receivable relating to unit 9.4 Amounts receivable relating to unit 9.4 Amounts receivable relating to unit 9.4 Amounts receivable relating to unit 9.4 Amounts receivable relating to unit 9.4 Amounts receivable relating to unit 9.4 Amounts receivable relating to unit 9.4 Amounts receivable relating to unit 9.4 Amounts receivable relating to unit 9.4 Amounts receivable relating to unit 9.4 Amounts receivable relating to unit 9.4 Amounts receivable									
3.12 Contributions for benefit plans for a 3.21 Payments to employees under nor 3.22 Payments to agents under non-fun 3.31 Other employee welfare	employees								
3.12 Contributions for benefit plans for a 3.21 Payments to employees under nor 3.22 Payments to agents under non-fun 3.31 Other employee welfare									
3.21 Payments to employees under nor 3.22 Payments to agents under non-fun 3.31 Other employee welfare									
3.22 Payments to agents under non-fun 3.31 Other employee welfare 3.32 Other agent welfare 4.1 Legal fees and expenses 4.2 Medical examination fees 4.3 Inspection report fees 4.4 Fees of public accountants and co 4.5 Expense of investigation and settle 5.1 Traveling expenses 5.2 Advertising 5.3 Postage, express, telegraph and te 5.4 Printing and stationery 5.5 Cost or depreciation of furniture ar 5.6 Rental of equipment 5.7 Cost or depreciation of EDP equip 6.1 Books and periodicals 6.2 Bureau and association fees 6.3 Insurance, except on real estate 6.4 Miscellaneous losses 6.5 Collection and bank service charge 6.6 Sundry general expenses 6.7 Group service and administration f 6.8 Reimbursements by uninsured pla 7.1 Agency expense allowance 7.2 Agents' balances charged off (less \$					I I				
3.31 Other employee welfare 3.32 Other agent welfare 4.1 Legal fees and expenses					I I				
3.32 Other agent welfare 4.1 Legal fees and expenses 4.2 Medical examination fees 4.3 Inspection report fees 4.4 Fees of public accountants and co 4.5 Expense of investigation and settle 5.1 Traveling expenses 5.2 Advertising 5.3 Postage, express, telegraph and te 5.4 Printing and stationery 5.5 Cost or depreciation of furniture ar 5.6 Rental of equipment 5.7 Cost or depreciation of EDP equip 6.1 Books and periodicals 6.2 Bureau and association fees 6.3 Insurance, except on real estate 6.4 Miscellaneous losses 6.5 Collection and bank service charge 6.6 Sundry general expenses 6.7 Group service and administration f 6.8 Reimbursements by uninsured pla 7.1 Agency expense allowance 7.2 Agents' balances charged off (less \$					I I				
4.1 Legal fees and expenses									
4.2 Medical examination fees 4.3 Inspection report fees 4.4 Fees of public accountants and co 4.5 Expense of investigation and settle 5.1 Traveling expenses 5.2 Advertising 5.3 Postage, express, telegraph and te 5.4 Printing and stationery 5.5 Cost or depreciation of furniture ar 5.6 Rental of equipment 6.7 Cost or depreciation of EDP equip 6.1 Books and periodicals 6.2 Bureau and association fees 6.3 Insurance, except on real estate 6.4 Miscellaneous losses 6.5 Collection and bank service charge 6.6 Sundry general expenses 6.7 Group service and administration f 6.8 Reimbursements by uninsured pla 7.1 Agency expense allowance 7.2 Agents' balances charged off (less \$									
4.3 Inspection report fees 4.4 Fees of public accountants and co 4.5 Expense of investigation and settle 5.1 Traveling expenses 5.2 Advertising 5.3 Postage, express, telegraph and te 5.4 Printing and stationery 5.5 Cost or depreciation of furniture and 5.6 Rental of equipment 6.7 Cost or depreciation of EDP equip 6.1 Books and periodicals 6.2 Bureau and association fees 6.3 Insurance, except on real estate 6.4 Miscellaneous losses 6.5 Collection and bank service charge 6.6 Sundry general expenses 6.7 Group service and administration for 6.8 Reimbursements by uninsured pla 7.1 Agency expense allowance 7.2 Agents' balances charged off (less \$									
4.4 Fees of public accountants and co 4.5 Expense of investigation and settle 5.1 Traveling expenses									
4.5 Expense of investigation and settle 5.1 Traveling expenses		05.000						OF (	
5.1 Traveling expenses	onsulting actuaries	25,000						25,1	
5.2 Advertising 5.3 Postage, express, telegraph and te 5.4 Printing and stationery 5.5 Cost or depreciation of furniture ar 5.6 Rental of equipment 5.7 Cost or depreciation of EDP equip 6.1 Books and periodicals 6.2 Bureau and association fees 6.3 Insurance, except on real estate 6.4 Miscellaneous losses 6.5 Collection and bank service charge 6.6 Sundry general expenses 6.7 Group service and administration f 6.8 Reimbursements by uninsured pla 7.1 Agency expense allowance 7.2 Agents' balances charged off (less \$									
5.3 Postage, express, telegraph and te 5.4 Printing and stationery									
5.4 Printing and stationery 5.5 Cost or depreciation of furniture ar 5.6 Rental of equipment 5.7 Cost or depreciation of EDP equip 6.1 Books and periodicals 6.2 Bureau and association fees 6.3 Insurance, except on real estate 6.4 Miscellaneous losses 6.5 Collection and bank service charge 6.6 Sundry general expenses 6.7 Group service and administration f 6.8 Reimbursements by uninsured pla 7.1 Agency expense allowance 7.2 Agents' balances charged off (less \$recov 7.3 Agency conferences other than loc 6.1 Official publication (Fraternal Bene 8.2 Expense of supreme lodge meetin Societies Only) 9.1 Real estate expenses 10. General expenses incurred 11. General expenses unpaid Decemb 12. General expenses unpaid Decemb 13. Amounts receivable relating to unit 4. Amounts receivable relating to unit 9.6 Periodical publication (Fraternal Bene 13. Amounts receivable relating to unit 9.7 Periodical Publication (Fraternal Decemb									
5.5 Cost or depreciation of furniture ar 5.6 Rental of equipment									
5.5 Cost or depreciation of furniture ar 5.6 Rental of equipment		989							
5.7 Cost or depreciation of EDP equipi 6.1 Books and periodicals 6.2 Bureau and association fees 6.3 Insurance, except on real estate 6.4 Miscellaneous losses 6.5 Collection and bank service charge 6.6 Sundry general expenses 6.7 Group service and administration f 6.8 Reimbursements by uninsured pla 7.1 Agency expense allowance 7.2 Agents' balances charged off (less 8 recov 7.3 Agency conferences other than loc 8.1 Official publication (Fraternal Bene 8.2 Expense of supreme lodge meetin Societies Only) 9.1 Real estate expenses 9.2 Investment expenses not included 9.3 Aggregate write-ins for expenses 10. General expenses unpaid Decemb 11. General expenses unpaid Decemb 12. General expenses unpaid Decemb 13. Amounts receivable relating to unit 9.4 Pageral 14. Amounts receivable relating to unit 9.5 Pageral 9.6 Pageral 9.7 Pageral 9.7 Pageral 9.8 Pageral 9.8 Pageral 9.9 Pageral 9.9 Pageral 9.9 Pageral 9.9 Pageral 9.9 Pageral 9.9 Pageral 9.9 Pageral 9.9 Pageral 9.9 Pageral 9.9 Pageral 9.9 Pageral 9.9 Pageral 9.9 Pageral 9.9 Pageral 9.9 Pageral 9.9 Pageral 9.9 Pageral 9.9 Pageral 9.9 Pageral 9.9 Pageral 9.9 Pageral 9.9 Pageral 9.9 Pageral 9.9 Pageral 9.9 Pageral 9.9 Pageral 9.9 Pageral 9.9 Pageral 9.9 Pageral 9.9 Pageral 9.9 Pageral 9.9 Pageral 9.9 Pageral 9.9 Pageral 9.9 Pageral 9.9 Pageral 9.9 Pageral 9.9 Pageral 9.9 Pageral 9.9 Pageral 9.9 Pageral 9.9 Pageral 9.9 Pageral 9.9 Pageral 9.9 Pageral 9.9 Pageral 9.9 Pageral 9.9 Pageral 9.9 Pageral 9.9 Pageral 9.9 Pageral 9.9 Pageral 9.9 Pageral 9.9 Pageral 9.9 Pageral 9.9 Pageral 9.9 Pageral 9.9 Pageral 9.9 Pageral 9.9 Pageral 9.9 Pageral 9.9 Pageral 9.9 Pageral 9.9 Pageral 9.9 Pageral 9.9 Pageral 9.9 Pageral 9.9 Pageral 9.9 Pageral 9.9 Pageral 9.9 Pageral 9.9 Pageral 9.9 Pageral 9.9 Pageral 9.9 Pageral 9.9 Pageral 9.9 Pageral 9.9 Pageral 9.9 Pageral 9.9 Pageral 9.9 Pageral 9.9 Pageral 9.9 Pageral 9.9 Pageral 9.9 Pageral 9.9 Pageral 9.9 Pageral 9.9 Pageral 9.9 Pageral 9.9 Pageral 9.9 Pageral 9.9 Pageral 9.9 Pageral 9.9 Pageral 9.9 Pageral 9.9 Pageral 9.9 Pageral 9.9 Pa									
5.7 Cost or depreciation of EDP equipi 6.1 Books and periodicals 6.2 Bureau and association fees 6.3 Insurance, except on real estate 6.4 Miscellaneous losses 6.5 Collection and bank service charge 6.6 Sundry general expenses 6.7 Group service and administration f 6.8 Reimbursements by uninsured pla 7.1 Agency expense allowance 7.2 Agents' balances charged off (less 8 recov 7.3 Agency conferences other than loc 8.1 Official publication (Fraternal Bene 8.2 Expense of supreme lodge meetin Societies Only) 9.1 Real estate expenses 9.2 Investment expenses not included 9.3 Aggregate write-ins for expenses 10. General expenses unpaid Decemb 11. General expenses unpaid Decemb 12. General expenses unpaid Decemb 13. Amounts receivable relating to unit 9.4 Pageral 14. Amounts receivable relating to unit 9.5 Pageral 9.6 Pageral 9.7 Pageral 9.7 Pageral 9.8 Pageral 9.8 Pageral 9.9 Pageral 9.9 Pageral 9.9 Pageral 9.9 Pageral 9.9 Pageral 9.9 Pageral 9.9 Pageral 9.9 Pageral 9.9 Pageral 9.9 Pageral 9.9 Pageral 9.9 Pageral 9.9 Pageral 9.9 Pageral 9.9 Pageral 9.9 Pageral 9.9 Pageral 9.9 Pageral 9.9 Pageral 9.9 Pageral 9.9 Pageral 9.9 Pageral 9.9 Pageral 9.9 Pageral 9.9 Pageral 9.9 Pageral 9.9 Pageral 9.9 Pageral 9.9 Pageral 9.9 Pageral 9.9 Pageral 9.9 Pageral 9.9 Pageral 9.9 Pageral 9.9 Pageral 9.9 Pageral 9.9 Pageral 9.9 Pageral 9.9 Pageral 9.9 Pageral 9.9 Pageral 9.9 Pageral 9.9 Pageral 9.9 Pageral 9.9 Pageral 9.9 Pageral 9.9 Pageral 9.9 Pageral 9.9 Pageral 9.9 Pageral 9.9 Pageral 9.9 Pageral 9.9 Pageral 9.9 Pageral 9.9 Pageral 9.9 Pageral 9.9 Pageral 9.9 Pageral 9.9 Pageral 9.9 Pageral 9.9 Pageral 9.9 Pageral 9.9 Pageral 9.9 Pageral 9.9 Pageral 9.9 Pageral 9.9 Pageral 9.9 Pageral 9.9 Pageral 9.9 Pageral 9.9 Pageral 9.9 Pageral 9.9 Pageral 9.9 Pageral 9.9 Pageral 9.9 Pageral 9.9 Pageral 9.9 Pageral 9.9 Pageral 9.9 Pageral 9.9 Pageral 9.9 Pageral 9.9 Pageral 9.9 Pageral 9.9 Pageral 9.9 Pageral 9.9 Pageral 9.9 Pageral 9.9 Pageral 9.9 Pageral 9.9 Pageral 9.9 Pageral 9.9 Pageral 9.9 Pageral 9.9 Pageral 9.9 Pageral 9.9 Pageral 9.9 Pa	· · ·								
6.1 Books and periodicals 6.2 Bureau and association fees 6.3 Insurance, except on real estate 6.4 Miscellaneous losses 6.5 Collection and bank service charge 6.6 Sundry general expenses 6.7 Group service and administration f 6.8 Reimbursements by uninsured pla 7.1 Agency expense allowance 7.2 Agents' balances charged off (less \$									
6.2 Bureau and association fees 6.3 Insurance, except on real estate 6.4 Miscellaneous losses 6.5 Collection and bank service charge 6.6 Sundry general expenses 6.7 Group service and administration f 6.8 Reimbursements by uninsured pla 7.1 Agency expense allowance 7.2 Agents' balances charged off (less \$recov 7.3 Agency conferences other than loc 8.1 Official publication (Fraternal Bene 8.2 Expense of supreme lodge meetin Societies Only) 9.1 Real estate expenses 9.2 Investment expenses not included 9.3 Aggregate write-ins for expenses 10. General expenses unpaid Decemb 12. General expenses unpaid Decemb 13. Amounts receivable relating to unit year									
6.3 Insurance, except on real estate 6.4 Miscellaneous losses 6.5 Collection and bank service charge 6.6 Sundry general expenses 6.7 Group service and administration f 6.8 Reimbursements by uninsured pla 7.1 Agency expense allowance 7.2 Agents' balances charged off (less \$									
6.4 Miscellaneous losses 6.5 Collection and bank service charge 6.6 Sundry general expenses 6.7 Group service and administration f 6.8 Reimbursements by uninsured pla 7.1 Agency expense allowance 7.2 Agents' balances charged off (less \$									
6.5 Collection and bank service charge 6.6 Sundry general expenses									
6.6 Sundry general expenses								1 /	
6.7 Group service and administration f 6.8 Reimbursements by uninsured pla 7.1 Agency expense allowance 7.2 Agents' balances charged off (less \$								','	
6.8 Reimbursements by uninsured pla 7.1 Agency expense allowance 7.2 Agents' balances charged off (less \$		100.000			1 1				
7.1 Agency expense allowance	itees	100,000						100,0	
7.2 Agents' balances charged off (less \$									
\$									
<ul> <li>7.3 Agency conferences other than loc</li> <li>8.1 Official publication (Fraternal Bene</li> <li>8.2 Expense of supreme lodge meetin Societies Only)</li></ul>	ss								
8.1 Official publication (Fraternal Bene 8.2 Expense of supreme lodge meetin Societies Only) 9.1 Real estate expenses 9.2 Investment expenses not included 9.3 Aggregate write-ins for expenses . 10. General expenses incurred 11. General expenses unpaid Decemb 12. General expenses unpaid Decemb 13. Amounts receivable relating to unit 14. Amounts receivable relating to unit year	overed)								
8.2 Expense of supreme lodge meetin Societies Only) 9.1 Real estate expenses 9.2 Investment expenses not included 9.3 Aggregate write-ins for expenses 10. General expenses incurred 11. General expenses unpaid Decemb 12. General expenses unpaid Decemb 13. Amounts receivable relating to unit year									
Societies Only)	nefit Societies Only)	XXX	XXX	XXX	XXX	XXX			
<ul> <li>9.1 Real estate expenses</li></ul>	ngs(Fraternal Benefit								
<ul> <li>9.1 Real estate expenses</li></ul>		XXX	XXX	XXX	XXX	XXX			
<ul> <li>9.3 Aggregate write-ins for expenses.</li> <li>10. General expenses incurred</li></ul>									
<ul> <li>9.3 Aggregate write-ins for expenses.</li> <li>10. General expenses incurred</li></ul>	d elsewhere					141,677		141,	
<ol> <li>General expenses incurred</li></ol>		1.531.702						1.531.	
<ol> <li>General expenses unpaid Decemb</li> <li>General expenses unpaid Decemb</li> <li>Amounts receivable relating to unit</li> <li>Amounts receivable relating to unit</li> </ol>		1,659,375				141,677	(b)	(a)1,801,	
<ul> <li>12. General expenses unpaid Decemb</li> <li>13. Amounts receivable relating to unit</li> <li>14. Amounts receivable relating to unit</li> <li>year</li> </ul>	ber 31 prior year	410.655						410,0	
<ul><li>13. Amounts receivable relating to unit</li><li>14. Amounts receivable relating to unit year</li></ul>	ther 31 current year	404 853				56.963		461.8	
Amounts receivable relating to unit year									
year									
	illisured plans, current								
	or (Lines 10+11 12 13+14)	1,665,177				84,714		1,749,8	
TAILS OF WRITE-INS	(2.1103 10 11-12-13 14)	.,000,117			+	07,714		1,140,1	
IAILS OF WRITE-INS			I			l	l		
.301. LLC note fee		1,528.855						1.528	
.302. Software								2	
.303.								,	
9.398. Summary of remaining write-ins for			I				l		
page								4 504	
1.399. Totals (Lines 09.301 through 09.303	3 + U9.398) (Line 9.3 above)	1,531,702			511 .			1,531,	
Includes management fees of \$	100,000 to a	ffiliates and \$		to non-af	filiates.				
Show the distribution of this amount in the Charitable \$;							al \$		

#### **EXHIBIT 3 - TAXES, LICENSES AND FEES (EXCLUDING FEDERAL INCOMETAXES)**

			0_001110			-
		Insurance		4	5	6
	1	2	3			
			All Other Lines of			
	Life	Accident and Health	Business	Investment	Fraternal	Total
Real estate taxes						
State insurance department licenses and fees	100					100
State taxes on premiums						
4. Other state taxes, incl. \$						
for employee benefits						
U.S. Social Security taxes						
All other taxes						
Taxes, licenses and fees incurred	100					100
8. Taxes, licenses and fees unpaid December 31, prior year						
9. Taxes, licenses and fees unpaid December 31, current year						
10. Taxes, licenses and fees paid during year (Lines 7 + 8 - 9)	100					100

# **EXHIBIT 4 - DIVIDENDS OR REFUNDS**

		1	2
		Life	Accident and Health
1.	Applied to pay renewal premiums		
2.	Applied to shorten the endowment or premium-paying period		
3.	Applied to provide paid-up additions		
4.	Applied to provide paid-up annuities		
5.	Total Lines 1 through 4		
6.	Paid-in cash		
7.	Left on deposit		
8.	Aggregate write-ins for dividend or refund options		
9.	Total Lines 5 through 8		
10.	Amount due and unpaid		
11.	Provision for dividends or refunds payable in the following calendary ar		
12.	Terminal dividends		
13.	Provision for deferred dividend contracts		
14.	Amount provisionally held for deferred dividend contracts not included in Line 13		
15.	Total Lines 10 through 14		
16.	Total from prior year		
17.	Total dividends or refunds (Lines 9 + 15 - 16)		
DETAIL	e of Write Ne		
1	s of write-ins		
0801.			
0802.			
0803.			
0898.	Summary of remaining write-ins for Line 8 from overflow page	<b> </b>	
0899.	Totals (Line 0801 through 0803 + 0898) (Line 8 above)		

### **EXHIBIT 5 - AGGREGATE RESERVE FOR LIFE CONTRACTS**

			•·· = =	<b>-</b>	
1	2	3	4	5	6
				0	
Valuation Standard	Total <sup>(a)</sup>	Industrial	Ordinary	Credit (Group and Individual)	Group
LIFE INSURANCE			·		
0100001. 80 CSO 4.0% CRVM 2006 0100002. 2001 CSO 4.0% CRVM 2006-2012	47,632 634,594,301				13 , 125 , 789
0100003. 2001 CSO 3.5% CRVM 2013-2014	300,255,929		295,699,654		4,556,275
0199997 Totals (Gross)	934,897,861		917,215,798		17,682,063
0199998 Reinsurance ceded 0199999 Totals (Net)	934,897,861		917,215,798		17,682,063
ANNUITIES (excluding supplementary contracts with life	934,097,001		917,215,790		17,002,003
contingencies):					
0299997 Totals (Gross)		XXX		XXX	
0299998 Reinsurance ceded 0299999 Totals (Net)		XXX		XXX	
SUPPLEMENTARY CONTRACTS WITH LIFE		^^^			
CONTINGENCIES:					
0399997 Totals (Gross)					
0399998 Reinsurance ceded 0399999 Totals (Net)					
ACCIDENTAL DEATH BENEFITS:					
0499997 Totals (Gross)					
0499998 Reinsurance ceded					
0499999 Totals (Net)					
DISABILITY-ACTIVE LIVES: 0599997 Totals (Gross)					
0599998 Reinsurance ceded					
0599999 Totals (Net)					
DISABILITY-DISABLED LIVES:					
0699997 Totals (Gross)					
0699998 Reinsurance ceded 0699999 Totals (Net)					
MISCELLANEOUS RESERVES					
0700001. DEFICIENCY	2,082,577		2,039,834		42,743
			ļ		
			ļ		
0799997 Totals (Gross)	2,082,577		2,039,834		42,743
0799998 Reinsurance ceded					·
0799999 Totals (Net)	2,082,577		2,039,834		42,743
9999999 Totals (Net) - Page 3, Line 1	936,980,439		919,255,633		17,724,806

(a) included in the above table are amounts of (	aeposit-type contracts that originally co	ontained a mortality ri	SK.		
Amounts of deposit-type contracts in Column 2	that no longer contain a mortality risk	are Life Insurance	\$; Annuities \$		
Supplemental Contracts with	; Accidental Death	; Disability - Active	; Disability – Disabled	; Miscellaneous	
Life Contingencies \$	. Benefits \$	Lives \$	Lives \$	Reserves \$	



#### **EXHIBIT 5 - INTERROGATORIES**

	Has the reporting entity ever issued both participating and non-participating contracts?	Yes [	]	No	[ X ]
	If not, state which kind is issued:				
	The Company reinsures non-participating policies.  Does the reporting entity at present issue both participating and non-participating contracts?	1 20V	1	No	r v 1
	If not, state which kind is issued:	Yes [	1	IVO	[ \ ]
-	The Company reinsures non-participating policies.				
	Does the reporting entity at present issue or have in force contracts that contain non-guaranteed elements?	Yes [	1	No	[ X ]
	If so, attach a statement that contains the determination procedures, answers to the interrogatories and an actuarial opinion	103 [	1	140	[ \ ]
	as described in the instructions.				
	Has the reporting entity any assessment or stipulated premium contracts in force?	Yes [	]	No	[ X ]
	If so, state:				
l	Amount of insurance:				
2	Amount of reserve:				
3	Basis of reserve:				
٠	Basis of regular assessments:				
	Basis of special assessments:				
	Assessments collected during the year: \$.				
	If the contract loan interest rate guaranteed in any one or more of its currently issued contracts is less than 5%, not in advance, state the contract loan rate guarantees on any such contracts:				
	Does the reporting entity hold reserves for any annuity contracts that are less than the reserves that would be held on a standard basis?	Yes [	]	No	[ X ]
	If so, state the amount of reserve on such contracts on the basis actually held:				
	That would have been held (on an exact or approximate basis) using the actual ages of the annuitants; the interest rate(s) used in 6.1; and the same mortality basis used by the reporting entity for the valuation of comparable annuity benefits issued to standard lives. If the reporting entity has no comparable annuity benefits for standard lives to be valued, the				
	mortality basis shall be the table most recently approved by the state of domicile for valuing individual annuity benefits:\$				
	Attach statement of methods employed in their valuation.	V 00 [	1	Mo	r v 1
	Does the reporting entity have any Synthetic GIC contracts or agreements in effect as of December 31 of the current year?  If yes, state the total dollar amount of assets covered by these contracts or agreements:\$.				
	Specify the basis (fair value, amortized cost, etc.) for determining the amount				
	Openity the basis (rail value, amortized cost, etc.) for determining the amount				
	State the amount of reserves established for this business:				
	Identify where the reserves are reported in the blank				
	Does the reporting entity have any Contingent Deferred Annuity contracts or agreements in effect as of December 31 of the current year?	Yes [	]	No	[ X ]
	If yes, state the total dollar amount of account value covered by these contracts or agreements:\$				
	State the amount of reserves established for this business:				
	Identify where the reserves are reported in the blank:				
	Does the reporting entity have any Guaranteed Lifetime Income Benefit contracts, agreements or riders in effect as of December 31 of the current year?	1 2 <b>9</b> V	1	No	[ X ]
	If yes, state the total dollar amount of any account value associated with these contracts, agreements or riders:				
	State the amount of reserves established for this business:				
	Identify where the reserves are reported in the blank:				

# **EXHIBIT 5A - CHANGES IN BASES OF VALUATION DURING THE YEAR**

1	Valuatio	on Basis	4
	2	3	Increase in Actuaria
			Reserve Due to
Description of Valuation Class	Changed From	Changed To	Change
LIFE CONTRACTS (Including supplementary contracts set upon a basis other than that used to determine benefits) (Exhibit 5)			
0199999 Subtotal (Page 7, Line 6)	XXX	XXX	
ACCIDENT AND HEALTH CONTRACTS (Exhibit 6)			
0299999 Subtotal	XXX	XXX	
DEPOSIT-TYPE CONTRACTS (Exhibit 7)			
······································			
N I /			
0399999 Subtotal	XXX	XXX	

# Exhibit 6 - Agg. Res. for A&H Contracts NONE

Exhibit 7 - Deposit Type Contracts

NONE

Exhibit 8 - Part 1

### **EXHIBIT 8 - CLAIMS FOR LIFE AND ACCIDENT AND HEALTH CONTRACTS**

				PAR	T 2 - Incurred During	the Year					
	1	2		Ordinary		6	Gro	oup		Accident and Health	
			3	4	5	7 [	7	8	9	10	11
	Total	Industrial Life (a)	Life Insurance (b)	Individual Annuities	Supplementary Contracts	Credit Life (Group and Individual)	Life Insurance (c)	Annuities	Group	Credit (Group and Individual)	Other
Settlements during the year:											
1.1 Direct											
1.2 Reinsurance assumed	71,400,532		71,150,493				250,039				
1.3 Reinsurance ceded											
1.4 Net	(d)71,400,532		71,150,493				250,039				
Liability December 31, current year from Part 1:     2.1 Direct											
2.2 Reinsurance assumed											
2.3 Reinsurance ceded											
2.4 Net											
Amounts recoverable from reinsurers December 31, current year											
Liability December 31, prior year:     4.1 Direct											
4.2 Reinsurance assumed										-	
4.3 Reinsurance ceded						-					
Amounts recoverable from reinsurers December 31, prior year											
Incurred benefits:     6.1 Direct											
6.2 Reinsurance assumed	71,400,532		.71,150,493				.250,039		•		
6.3 Reinsurance ceded			1,100,100				200,000				
6.4 Net	71,400,532		71,150,493				250,039				

(a) Including matured endowments (but not guaranteed annual pure endowments) amounting to	\$ in Line 1.1, \$	in Line 1.4.
	\$ in Line 6.1 and \$	in Line 6.4.
(b) Including matured endowments (but not guaranteed annual pure endowments) amounting to	\$ in Line 1.1, \$	in Line 1.4.
	\$ in Line 6.1 and \$	in Line 6.4.
(c) Including matured endowments (but not guaranteed annual pure endowments) amounting to	\$ in Line 1.1, \$	in Line 1.4.
	\$ in Line 6.1 and \$	in Line 6.4.

(d) Includes \$ ......premiums waived under total and permanent disability benefits.

# **EXHIBIT OF NONADMITTED ASSETS**

	EXHIBIT OF NONAL	1	2	3
		Current Year Total Nonadmitted Assets	Prior Year Total Nonadmitted Assets	Change in Total Nonadmitted Assets (Col. 2 - Col. 1)
1	Bonds (Schedule D)	Nonadilitied / 133013	140Hadifilted 7155ct5	(001. 2 = 001. 1)
	Stocks (Schedule D):			
	2.1 Preferred stocks			
	2.2 Common stocks			
3	Mortgage loans on real estate (Schedule B):			
0.	3.1 First liens			
	3.2 Other than first liens			
4	Real estate (Schedule A):			
٦.	4.1 Properties occupied by the company			
	4.2 Properties held for the production of income			
5	4.3 Properties held for sale			
3.	Cash (Schedule E-Part 1), cash equivalents (Schedule E-Part 2) and			
	short-term investments (Schedule DA)			
1	Contract loans			
i	Derivatives (Schedule DB).			
	Other invested assets (Schedule BA)			
İ	Receivables for securities			
	Securities lending reinvested collateral assets (Schedule DL)			
	Aggregate write-ins for invested assets		i	i
l	Subtotals, cash and invested assets (Lines 1 to 11)			
	Title plants (for Title insurers only)			
14.	Investment income due and accrued		1	1
15.	Premiums and considerations:			
	15.1 Uncollected premiums and agents' balances in the course of collection.			
	Deferred premiums, agents' balances and installments cooker but eren d and not yet due	NE		
	15.3 Accrued retrospective premiums and contracts subject to red erm ation	<b>I V L</b>		
16.	Reinsurance:			
	16.1 Amounts recoverable from reinsurers			
	16.2 Funds held by or deposited with reinsured companies			
	16.3 Other amounts receivable under reinsurance contracts			
İ	Amounts receivable relating to uninsured plans			
İ	Current federal and foreign income tax recoverable and interest thereon		1	<u> </u>
1	Net deferred tax asset			
19.	Guaranty funds receivable or on deposit			
20.	Electronic data processing equipment and software			
21.	Furniture and equipment, including health care delivery assets			
22.	Net adjustment in assets and liabilities due to foreign exchange rates			
23.	Receivables from parent, subsidiaries and affiliates			
24.	Health care and other amounts receivable			
25.	Aggregate write-ins for other-than-invested assets			
26.	Total assets excluding Separate Accounts, Segregated Accounts and Protected Cell Accounts (Lines 12 to 25)			
27.	From Separate Accounts, Segregated Accounts and Protected Cell Accounts			
	Total (Lines 26 and 27)			
	LS OF WRITE-INS			
1101.				
i				
1				
	Summary of remaining write-ins for Line 11 from overflow page			
	Totals (Lines 1101 through 1103 plus 1198) (Line 11 above)			
	Totals (Ellies TTOT tillough TTOO plus TTOO) (Ellie TT above)			
i		i	i	
	Summary of remaining write-ins for Line 25 from overflow page			
		•	<b>+</b>	<u>+</u>
2000.	Totals (Lines 2501 through 2503 plus 2598) (Line 25 above)	l	I	

#### 1. Summary of Significant Accounting Policies and Going Concern

#### A. Basis of presentation

Under the certificate of authority granted as a limited purpose subsidiary company by the State of lowa, the Company prepares its statutory basis financial statements in accordance with accounting practices prescribed or permitted by the lowa Insurance Division. Prescribed statutory accounting practices include state laws, regulations and general administrative rules. Permitted practices encompass all accounting practices not so prescribed. The Company utilized a prescribed practice that allows a limited purpose subsidiary company domiciled in lowa to carry an LLC note quarantee as an admitted asset.

	SSAP#	F/S Page	F/S Line#	2020	2019
NET INCOME (1) Company state basis (Page 4, Line 35, Columns 1 & 3)		<del></del>			
(2) NAIC SAP	XXX	XXX	XXX	\$(10,674,129)	\$ (4,397,043)
SURPLUS (3) Company state basis (Page 3, Line 38, Columns 1 & 2)	×××	XXX		\$92,387,323	\$112,254,765
(4) State Prescribed Practices that are an increase/(decrease) from NAIC SAP: LLC note guarantee	00	3	34	\$602,809,503	\$612,019,023
(5) NAIC SAP (3-4=5)	XXX		XXX	\$ (510,422,180)	\$ (499,764,258)

- B. The preparation of financial statements in conformity with Statutory Accounting Principles requires management to make estimates and assumptions that affect the reported amounts of assets and liabilities. It also requires disclosures of contingent assets and liabilities at the date of the financial statements and the reported amounts of revenue and expenses during the period. Actual results could differ from those estimates.
- C. Life premiums are recognized as income over the premium-paying period of the related policies. Annuity considerations are recognized as revenue when received. Expenses incurred in connection with acquiring new insurance business, including acquisition cost such as sales commissions, are charged to operations as incurred.

In addition, the Company uses the following accounting policies:

- 1. Short-term investments are stated at amortized cost.
- 2. Bonds not backed by other loans are stated at amortized cost using the interest method.
- 3. The Company has no common stocks.
- 4. Preferred stocks are stated in accordance with the guidance provided in SSAP No. 32, Preferred Stock.
- 5. The Company has no mortgage loans.
- 6. Loan-backed bonds, CMO's and other structured securities are stated at amortized cost using the interest method including anticipated prepayments.
- The Company has no investments in subsidiary, controlled, or affiliated companies.
- 8. The Company has no ownership interest in joint ventures, partnerships, or limited liability companies.
- The Company has no derivative instruments.
- 10. The Company has no premium deficiency calculation for Individual and Group Accident and Health Contracts.
- 11. Unpaid losses and loss adjustment expenses include an amount determined from individual case estimates and loss reports and an amount, based on past experience, for losses incurred but not reported. Such liabilities are necessarily based on assumptions and estimated and while management believes the amount Is adequate, the ultimate liability may be in excess of or less than the amount provided. The methods for making such estimates and for establishing the resulting liabilities are continually reviewed and any adjustments are reflected in the period determined.
- The Company has not modified its capitalization policy from the prior period.
- The Company does not have any pharmaceutical rebate receivables.

#### D. Going Concern

After evaluating the Company's ability to continue as a going concern, management was not aware of any conditions or events which raised substantial doubts concerning the Company's ability to continue as a going concern as of the filing of this statement.

#### 2. Accounting Changes and Corrections of Errors

A The Company has no changes in accounting principles or corrections of errors during 2020.

#### 3. Business Combinations and Goodwill

A Statutory Purchase Method

The Company was not subject to any business combinations in 2020.

B. Statutory Merger

The Company does not carry any goodwill resulting from a statutory merger.

C. Assumption Reinsurance

The Company does not have goodwill resulting from assumption reinsurance.

D. Impairment Loss

The Company  $\operatorname{did}$  not recognize an impairment loss on the transactions described above.

#### 4. Discontinued Operations

The Company does not have any amounts related to Discontinued Operations.

#### Investments

A Mortgage Loans, including Mezzanine Real Estate Loans

Not applicable to the Company.

B. Debt Restructuring

Not applicable to the Company.

C. Reverse Mortgages

Not applicable to the Company.

- D. Loan-backed Securities
  - 1. The Company obtains its prepayment assumptions on loan-backed securities from market observable sources and internal prepayment models.
  - 2. The company has no loan-backed securities with a recognized other than temporary impairment to be disclosed in aggregate as of December 31, 2020.
  - 3. There were no loan-backed securities with a recognized other than temporary impairment as of December 31, 2020.
  - 4. The following summarizes the aggregate unrealized losses and fair values of loan-backed securities with unrealized losses segregated by those loan-backed securities that have been at an unrealized loss position for less than twelve months and those in an unrealized loss position for greater than twelve months.

a.	The aggregate amount of unrealized losses:			
	00 0	1.	Less than 12 Months	\$
		2.	12 Months or Longer	\$
b.	The aggregate related fair value of securities with unrealized losses:			
	•• •	1.	Less than 12 Months	\$
		2.	12 Months or Longer	\$

- 5. Loan-backed securities primarily consist of residential mortgage-backed securities ("RMBS"). The unrealized losses on RMBS are concentrated in the non-agency sector and are primarily due to concerns regarding mortgage defaults on Alt-A and other risky mortgages. These concerns result in some illiquidity in the market and spread widening on those securities that are being traded. The unrealized losses on CMBS are primarily attributable to illiquidity in that sector and concerns regarding the potential for future commercial mortgage defaults. The Company continues to review payment performance, delinquency rates, and credit enhancements within the security structures and monitored the credit ratings of all its CMBS holdings. The Company performs various stress tests on the cash flow projections for its RMBS and CMBS securities and in situations where it is determined the projected cash flows cannot support the contractual amounts due the Company, an other-than-temporary impairment is recognized. In situations where the projected cash flows indicate the Company will receive the amounts it is contractually due and the Company has the intent and ability to hold the securities until recovery of its amortized cost, an other-than-temporary impairment is not recognized.
- E. Dollar Repurchase Agreements and/or Securities Lending Transactions

Not applicable to the Company.

F. The Company has no repurchase agreements transactions accounted for as secured borrowing.

Not applicable to the Company.

G. Repurchase Agreements Transactions Accounted for as Secured Borrowing.

Not applicable to the Company.

 $\hbox{H.} \qquad \hbox{Reverse Repurchase Agreements Transactions Accounted for as Secured Borrowing}.$ 

Not applicable to the Company.

I. Repurchase Agreements Transactions Accounted for as a Sale.

Not applicable to the Company.

J. Real Estate

Not applicable to the Company.

K. Low-Income Housing Tax Credits (LIHTC)

Not applicable to the Company.

L. Restricted Assets

Not applicable to the Company.

M. Working Capital Finance Investments

Not applicable to the Company.

N. Offsetting and Netting of Assets or Liabilities

Not applicable to the Company.

O. 5Gl Securities

Not applicable to the Company.

P. Short Sales

Not applicable to the Company.

Q. Prepayment Penalty and Acceleration Fees

General Account

(1) Number of CUSIPs

(2) Aggregate Amount of Investment Income

76,452

#### 6. Joint Ventures, Partnerships and Limited Liability Companies

A The Company has no investments in Joint Ventures, Partnerships, or Limited Liability Companies that exceed 10% of its admitted assets.

B. The Company did not recognize any impairment write down for its investments in Joint Ventures, Partnerships and Limited Liability Companies during the statement periods.

#### 7. Investment Income

There was no due and accrued income excluded from investment income for 2020.

#### 8. Derivative Instruments

2.

The Company has no derivative instruments.

#### 9. Income Taxes

A The components of the net deferred tax asset(liability) at December 31, are as follows:

			10/04/0000	
		(1)	12/31/2020	(3)
		(1)	(2)	(3)
		Ordinary	Capital	(Col 1+2) Total
(a)	Gross Deferred Tax Assets	\$ 14.541.226	\$	\$14,541,226
(b)	Statutory Valuation Allowance Adjustments			\$
(c)	Adjusted Gross Deferred Tax Assets		_	
(d)	(1a - 1b) Deferred Tax Assets Non-admitted		\$ \$.	\$ 6,906,281 \$
(d) (e)	Subtotal Net Admitted Deferred Tax Asset	φ	φ	φ
(0)	(1c-1d)			\$ 6,906,281
(f)	Deferred Tax Liabilities	\$6,906,281	\$	\$ 6,906,281
(g)	Net Admitted Deferred Tax Asset/(Net Deferred Tax Liability) (1e - 1f)	\$	¢	\$
	(16-11)	ψ	ψ	Ψ
			12/31/2019	
		(1)	(2)	(3)
				(Col 1+2)
		Ordinary	Capital	Total
			_	
(a)	Gross Deferred Tax Assets Statutory Valuation Allowance Adjustments			\$14,894,968 \$6,609,980
(b)	Adjusted Gross Deferred Tax Assets	<b>50,009,900</b>	Ф	<b>ф0,009,900</b>
(-)	(1a - 1b)	\$8,284,988	\$	\$ 8,284,988
(d)	Deferred Tax Assets Non-admitted	\$	\$	\$
(e)	Subtotal Net Admitted Deferred Tax Asset (1c-1d)	\$ 8 284 988	\$	\$ 8,284,988
(f)	Deferred Tax Liabilities			\$
(g)	Net Admitted Deferred Tax Asset/(Net Deferred Tax Liability)			
	(1e - 1f)	\$	\$	\$
			Change	
		(7)	(8)	(9)
		(0-14.4)	(0-1-0.5)	(0-17:0)
		(Col 1-4) Ordinary	(Col 2-5) Capital	(Col 7+8) Total
	0.00	<b>.</b> (050 544)	•	<b>.</b> (050 544)
(a) (b)	Gross Deferred Tax Assets Statutory Valuation Allowance Adjustments			\$(353,741) \$1,024,966
(c)	Adjusted Gross Deferred Tax Assets	ψ1,02-1,500	ψ	ψ1,02-4,500
	(1a - 1b)			\$(1,378,707)
(d)	Deferred Tax Assets Non-admitted Subtotal Net Admitted Deferred Tax Asset	\$	\$	\$
(e)	(1c-1d)	\$(1.378.707)	\$	\$(1,378,707)
(f)	Deferred Tax Liabilities			\$(1,378,707)
(g)	Net Admitted Deferred Tax Asset/(Net Deferred Tax Liability)	Φ.	¢.	Φ.
	(1e - 1f)	\$	Ф	\$
			12/31/2020	
		(1)	(2)	(3)
				(Col 1+2)
		Ordinary	Capital	Total
Admi	ssion Calculation Components SSAP No. 101			
(a)	Federal Income Taxes Paid In Prior Years Recoverable Through Loss			
(~/	Carry backs.	\$	\$	\$
(b)	Adjusted Gross Deferred Tax Assets Expected To Be Realized			
	(Excluding The Amount Of Deferred Tax Assets From 2(a) above) After Application of the Threshold Limitation. (The Lesser of 2(b)1 and 2(b)2			
	Below)	\$	\$	\$
	Ádjusted Gross Deferred Tax Assets Expected to be Realized			
	Following the Balance Sheet Date.  2. Adjusted Gross Deferred Tax Assets Allowed per Limitation	\$	\$	\$
	Adjusted Gross Deferred Tax Assets Allowed per Limitation     Threshold.	XXX	XXX	\$13,858,098
(c)	Adjusted Gross Deferred Tax Assets (Excluding The Amount Of	<del></del>	<del></del>	,
	Deferred Tax Assets From 2(a) and 2(b) above) Offset by Gross	Ф 0000001	r.	Ф 000000
(d)	Deferred Tax Liabilities.  Deferred Tax Assets Admitted as the result of application of SSAP No.	\$ 6,906,281	<b>\$</b>	\$ 6,906,281
(u)	101.			

(2(a) + 2(b) + 2(c))

				12/31/2019		
		(4)		(5)		(6)
		0.1				(Col 4+5)
		Ordinary		Capital		Total
(a)	Federal Income Taxes Paid In Prior Years Recoverable Through Loss Carry backs.	\$		\$	\$	
(b)	Adjusted Gross Deferred Tax Assets Expected To Be Realized (Excluding The Amount Of Deferred Tax Assets From 2(a) above) After Application of the Threshold Limitation. (The Lesser of 2(b)1 and 2(b)2	Ψ		Ψ	Ψ	
	Below)	\$		\$	\$	
	<ol> <li>Adjusted Gross Deferred Tax Assets Expected to be Realized Following the Balance Sheet Date</li> </ol>	\$		\$	\$	
	Adjusted Gross Deferred Tax Assets Allowed per Limitation Threshold.	XXX		XXX		16,838,215
(c)	Adjusted Gross Deferred Tax Assets (Excluding The Amount Of Deferred Tax Assets From 2(a) and 2(b) above) Offset by Gross	_				, ,
(d)	Deferred Tax Liabilities.  Deferred Tax Assets Admitted as the result of application of SSAP No.  101.	\$ 8,28	34,988	\$	\$	8,284,988
	Total $(2(a) + 2(b) + 2(c))$	\$ 8,28	34,988	\$	\$	8,284,988
		(7)		Change (8)		(9)
		(Col 1-4) Ordinary		(Col 2-5) Capital		(Col 7+8) Total
(a)	Federal Income Taxes Paid In Prior Years Recoverable Through Loss Carry backs.	\$		\$	\$	i
(b)	Adjusted Gross Deferred Tax Assets Expected To Be Realized (Excluding The Amount Of Deferred Tax Assets From 2(a) above) After	•		•	•	
	Application of the Threshold Limitation. (The Lesser of 2(b)1 and 2(b)2 Below)	\$		\$	\$	
	Adjusted Gross Deferred Tax Assets Expected to be Realized Following the Balance Sheet Date.	\$		\$	\$	
	Adjusted Gross Deferred Tax Assets Allowed per Limitation Threshold.	<u>xxx</u>		<u>xxx</u>	\$	(2,980,117)
(c)	Adjusted Gross Deferred Tax Assets (Excluding The Amount Of Deferred Tax Assets From 2(a) and 2(b) above) Offset by Gross			•		(4.000.000)
(d)	Deferred Tax Liabilities.  Deferred Tax Assets Admitted as the result of application of SSAP No.  101.	\$(1,378	3,707)	<b>\$</b>	\$	(1,378,707)
	Total $(2(a) + 2(b) + 2(c))$	\$(1,378	8,707)	\$	\$	(1,378,707)
		2020		2019		
(a)	Ratio Percentage Used To Determine Recovery Period And Threshold		500%	57	76%	
(b)	Limitation Amount.  Amount Of Adjusted Capital And Surplus Used To Determine Recovery Period And Threshold Limitation In 2(b) 2 Above.	\$92,38	37,323	\$ 112,254,	765	
					1/2020	
				(1)		(2)
				Ordinary		Capital
	ct of Tax-Planning Strategies	L Defermed Tox		Granary		Офіш
(a)	Determination Of Adjusted Gross Deferred Tax Assets And Net Admitted Assets, By Tax Character As A Percentage. 1. Adjusted Gross DTAs Amount From Note 9A1(c)					
	<ol><li>Percentage Of Adjusted Gross DTAs By Tax Character Attributable T Tax Planning Strategies</li></ol>					
	<ol> <li>Net Admitted Adjusted Gross DTAs Amount From Note 9A1(e)</li> <li>Percentage Of Net Admitted Adjusted Gross DTAs By Tax Character Because Of The Impact Of Tax Planning Strategies</li> </ol>	Admitted .				
	because of the impact of fax finding ordinges	F		10/0	1/0010	
		_		(3)	1/2019	(4)
				Outro		Owitel
(0)	1 Adjusted Cross DTAs Area at Erons Note (A1/s)	L		Ordinary 9 294 099	<u> </u>	Capital
(a)	<ol> <li>Adjusted Gross DTAs Amount From Note 9A1(c)</li> <li>Percentage Of Adjusted Gross DTAs By Tax Character Attributable T Tax Planning Strategies</li> </ol>	o The Impact Of .		0.0%	, 0	
	<ol> <li>Net Admitted Adjusted Gross DTAs Amount From Note 9A1(e)</li> <li>Percentage Of Net Admitted Adjusted Gross DTAs By Tax Character Because Of The Impact Of Tax Planning Strategies</li> </ol>					
					ange	
				(5)		(6)
				(Col 1-3) Ordinary		(Col 2-4) Capital
(a)	Adjusted Gross DTAs Amount From Note 9A1(c)     Percentage Of Adjusted Gross DTAs By Tax Character Attributable T	o The Impact Of		(1,378,707	) 'n	
	Tax Planning Strategies	·				
	<ol> <li>Net Admitted Adjusted Gross DTAs Amount From Note 9A1(e)</li> <li>Percentage Of Net Admitted Adjusted Gross DTAs By Tax Character</li> </ol>	Admitted .				
	Because Of The Impact Of Tax Planning Strategies					

3.

#### B. Regarding Deferred Tax Liabilities That Are Not Recognized

The provision for federal and foreign income taxes incurred is different from that which would be obtained by applying the statutory Federal income tax rate to income before income taxes. The significant items causing this difference are as follows:

#### 1. Not applicable.

#### C. Current income taxes incurred consisted of the following major components:

			(1)	(2)	(3)
					(Cal 1-2)
			12/31/2020	12/31/2019	Change
1.	Cum	ent Income Tax			
	(a) (b)	Federal Foreign		\$136,262 \$	_
	(c)	Subtotal		\$136,262	· · · · · · · · · · · · · · · · · · ·
	(d) (e)	Federal income tax on net capital gains Utilization of capital loss carry-forwards		\$(6,342) \$	
	(f)	Other	\$	i	_ i
	(g)	Federal and foreign income taxes incurred	\$(1,589,657)	\$129,549	\$(1,719,206)
2.	Defe	rred Tax Assets:			
	(a)	Ordinary			
		(1) Discounting of unpaid losses	\$	\$	:
		<ul><li>(2) Unearned premium reserve</li><li>(3) Policyholder reserves</li></ul>	\$ \$ 14.541.226	\$14,894,968	*
		(4) Investments	\$	1	
		(5) Deferred acquisition costs	\$	\$	*
		(6) Policyholder dividends accrual (7) Fixed exacts	\$	\$	<u>.</u>
		<ul><li>(7) Fixed assets</li><li>(8) Compensation and benefits accrual</li></ul>	\$s	\$ \$	
		(9) Pension accrual	\$	\$	\$
		(10) Receivables – non-admitted	\$	\$	\$
		(11) Net operating loss carry-forward	\$	\$	-
		(12) Tax credit carry-forward  (13) Other (including items of 50/ of total engineer (tax) assets)	\$	\$	*
		(13) Other (including items <5% of total ordinary tax assets) (99)	\$	\$14,894,968	
	(I-)	Out to work of an all account a free to set	Φ 7.004.04E	Φ 0.000.000	ф. 4 004 000
	(c)	Statutory valuation allowance adjustment Non-admitted	\$	\$6,609,980 \$	
	(d)	Admitted ordinary deferred tax assets (2a99 - 2b - 2c)	\$ 6,906,281	\$ 8,284,988	\$(1,378,707)
	(e)	Capital:			
		(1) Investments	\$	\$	\$
		(2) Net capital loss carry-forward	\$	\$	\$
		<ul><li>(3) Real estate</li><li>(4) Other (including items &lt;5% of total capital tax assets)</li></ul>	\$	\$ ¢	\$
		(99) Subtotal	\$	\$	\$
	(f) (g)	Statutory valuation allowance adjustment Non-admitted	\$ \$	\$ \$	,
	(b)	Admitted capital deferred tax assets (2e99 - 2f - 2g)	\$	\$	•
	(i)	Admitted deferred tax assets (2d + 2h)	\$ 6,906,281	\$ 8,284,988	\$(1,378,707)
3.	Defe	rred Tax Liabilities:			
	(a)	Ordinary			
		(1) Investments	\$ 8,100	\$7,171	\$929
		(2) Fixed assets	\$	· ·	
		(3) Deferred and uncollected premium (4) Policy trader recent to		\$	
		<ul><li>(4) Policyholder reserves</li><li>(5) Other (including items&lt;5% of total ordinary tax liabilities)</li></ul>		\$	1 ' ' '
		(99) Subtotal		\$8,284,988	
	(b)	Capital:			
		(1) Investments	\$	\$	\$
		(2) Real estate	\$		
		(3) Other (including items <5% of total capital tax liabilities)	<u>:</u>	\$	1
		(99) Subtotal	\$	\$	\$
	(c)	Deferred tax liabilities (3a99 + 3b99)	\$6,906,281	\$ 8,284,988	\$(1,378,707)
4.	Net	leferred tax assets/liabilities (2i - 3c)	\$	\$	\$

D. The provision for federal and foreign income taxes incurred is different from that which would be obtained by applying the statutory Federal income tax rate to income before income taxes. The significant items causing this difference are as follows:

	12/31/2020	Effective Tax Rate
Provision computed at statutory rate	(2,550,775)	21.0%
IMR amortization	(27,056)	0.2%
Tax exempt income	(36,792)	0.3%
Change in statutory valuation allowance	1,024,966	-8.4%
Other		0.0%
Total	(1,589,657)	13.1%
Federal and Foreign income tax incurred	(1,589,657)	13.1%
Change in net deferred income taxes	-	0.0%
Total statutory income taxes	(1,589,657)	13.1%

- E. Operating Loss and Tax Credit Carry-forwards and Protective Tax Deposits
  - 1. At December 31, 2020, the Company did not have any unused operating loss or tax credit carry-forwards available to offset against future taxable income.
  - 2. The following are income taxes on capital gains incurred in the current and prior years that will be available for recoupment in the event of a future capital loss:

Year	Amount
2020	\$0
2019	\$0
2018	\$0

- The Company did not have any protective tax deposits under Section 6603 of the Internal Revenue Code.
- F. Consolidated Federal Income Tax Return
  - 1. The Company's Federal Income Tax return is consolidated with the following entities for the current year:
    - Midland National Life Insurance Company, MNL Reinsurance Company, Canal Reinsurance Company
  - 2. The method of federal income tax allocation is subject to a written agreement. Allocation is based upon separate return calculations with credit applied for losses as appropriate. The Company has the enforceable right to recoup prior year payments in the event of future losses.
- G. Federal or Foreign Federal Income Tax Loss Contingencies
  - The Company does not have any tax loss contingencies for which it is reasonably possible that the total liability will significantly increase within twelve months
    of the reporting date.
- H. Repatriation Transition Tax
  - 1. The company has no outstanding liabilities related to the repatriation transition tax.
- I. Alternative Minimum Tax Credit

		Amount
1.	Gross AMT Credit Recognized as:	
	a. Current year recoverable	NONE
	b. Deferred tax asset (DTA)	NONE
2.	Beginning Balance of AMT Credit Carryforward	NONE
3.	Amounts Recovered	NONE
4.	Adjustments	NONE
5.	Ending Balance of AMT Credit Carryforward (5=2-3-4)	NONE
6.	Reduction for Sequestration	NONE
7.	Nonadmitted by Reporting Entity	NONE
8.	Reporting Entity Balance (8=5-6-7)	NONE

#### 10. Information Concerning Parent, Subsidiaries and Affiliates

- A, B, C. No transactions were entered into by the Company or any affiliated insurer with any affiliate other than what is reflected on Schedule Y Part 2 of this statement. The transactions exclude any non-insurance transaction that involves less than 1/2 of 1% of the total assets of Midland National Life insurance Company, which is the largest affiliated insurer, and cost allocation transactions that are based on generally accepted accounting principles.
- D. Amounts due/to from related parties at December 31, 2020 are presented on Page 2, Line 23 and Page 3, Line 24.04 of this statement. The terms of the settlement require that these amounts be settled within 90 days.
- E. The following describes the management or service contracts and all cost sharing arrangements involving the Company or any affiliated insurer with any affiliate during 2020.
  - The Company received management and administrative services from its parent, Midland National Life Insurance Company. Under the terms of the
    agreement, Midland National Life Insurance Company provides the Company with general management and administrative services, which include
    regulatory reporting, compliance services, legal, accounting, financial reporting, tax reporting and other services as may be required.
  - The Company received investment management services from Guggenheim Partners Investment Management, LLC, in return for which the Company paid a fee.
- F. The Company is not a party to any guarantee or undertaking for the benefit of an affiliate, which results in a material contingent exposure of the Company or any affiliated insurer's assets or liabilities.
- G. The Company's outstanding shares are 100% owned by Midland National Life Insurance Company which is in turn 100% owned by Sammons Financial Group, Inc., which is in turn 100% owned by Consolidated Investment Services, Inc. (CISI), which is in turn 100% owned by SEI, which is in turn 100% owned by Sammons Enterprises, Inc. ESOT. More detailed information concerning the domiciliary of the above corporations and other affiliated corporations of the Company are reflected on the organizational chart of Schedule Y – Part 1 of this statement.
- H. The Company does not own shares, either directly or indirectly via a downstream subsidiary, controlled or affiliated company, of an upstream intermediate or ultimate parent.

- I. The Company does not hold a Subsidiary, Controlled or Affiliated Company that exceeds 10% of admitted assets of the insurer.
- J. The Company did not recognize an impairment write-down for investment in Subsidiary, Controlled, or Affiliated Companies in 2020.
- K. The Company has no investment in a foreign subsidiary.
- L. The Company does not hold any investments in a downstream noninsurance holding company.
- M., N., O. The Company has no SCA investments as of December 31, 2020.

#### 11. Debt

- A The Company has no capital note obligations, no outstanding liabilities for borrowed money, and no reverse repurchase agreements.
- B. The Company does not hold any agreements with Federal Home Loan Bank (FHLB).

#### 12. Retirement Plans, Deferred Compensation, Post Employment Benefits and Compensated Balances and Other Postretirement Benefit Plans

- A. Not applicable to the company.
- B. Not applicable to the company.
- C. Not applicable to the company.
- D. Not applicable to the company.
- E. Not applicable to the company.
- F. Not applicable to the company.
- G. Not applicable to the company.
- H. Not applicable to the company.
- Not applicable to the company.

#### 13. Capital and Surplus and Shareholder's Dividend Restrictions

- A. The Company has 100,000 shares authorized, issued, and outstanding.
- B. The Company has no preferred stock outstanding.
- C. Without prior approval of its domiciliary commissioner, the Company is unable to pay dividends to its shareholders.
- D. The Company has never paid dividends, either ordinary or extraordinary.
- E. Within the limitations of (C) above, there are no restrictions placed on the portion of the Company's profits that may be paid as ordinary dividends to its stockholders.
- $F. \qquad \text{The unassigned surplus of $(512,922,181) is unrestricted and held for the benefit or obligation of the Company's stockholder.} \\$
- G. The Company has no unpaid advances to surplus.
- H. The Company holds no stock, including stock of affiliated companies, for special purposes such as conversion of preferred stock and employee stock options.
- I. The Company has a special surplus fund balance of \$602,809,503 which is due to LLC note guarantee.
- J. The unassigned funds (surplus) has not been increased or decreased by unrealized gains or losses since they are zero.
- K. The Company has no surplus debentures outstanding.
- $\ensuremath{\mathsf{L.,M.}}$  The Company has never been involved in quasi-reorganization.

#### 14. Contingencies

A Contingent Commitments

At December 31, 2020, the Company had no outstanding capital commitments to limited partnerships.

B. Assessments

Not applicable to the Company.

C. Gain Contingencies

Not applicable to the Company.

D. Claims Related Extra Contractual Obligation and Bad Faith Losses Stemming from Lawsuits

The Company is not a defendant in any lawsuits.

E. Joint and Several Liabilities

Not applicable to the Company.

F. All Other Contingencies

Not applicable to the Company.

#### 15. Leases

- A Lessee Operating Lease
  - 1. The Company has no leases.
  - 2. The Company has no rental commitments.
  - 3. The Company is not involved in any material sale-leaseback transactions.
- B. Lessor Leasing Arrangements

Leasing is not a part of the Company's business activities.

#### 16. Information about Financial Instruments with Off-Balance Sheet Risk and Financial Instruments with Concentration of Credit Risk

The Company does not have any financial instruments with off-balance sheet risk.

#### 17. Sale, Transfer and Servicing of Financial Assets and Extinguishment of Liabilities

A Transfers of Receivables Reported as Sales

Not applicable to the Company.

B. Transfer of Servicing of Financial Assets

Not applicable to the Company.

C. Wash Sales

Not applicable to the Company.

#### 18. Gain or Loss to the Insurer from Uninsured A & H Plans and the Uninsured Portion of Partially Insured Plans

The Company does not administer an uninsured accident and health plan or a partially uninsured plan.

#### 19. Direct Premium Written by Managing General Agents/Third Party Administrators

The Company had no direct premiums written through a managing general agent or third party administrator.

#### 20. Fair Value Measurements

- A. Not applicable.
- B. Not applicable.
- C. The Company is able to obtain a fair value for the following assets.

Types of Financial Instruments	Aggregate Fair Value	Admitted Assets	Level 1	Level 2	Level 3	Net Asset	Not Practicable
						Value(NAV)	Carrying Value
Bonds	78,949,198	71,019,219		78,949,198			
Cash, cash equivalents & short-terms	15,446,691	15,446,567	3,946,706	11,499,985			
Total	94,395,889	86,465,786	3,946,706	90,449,183			

- D. Not applicable.
- E. Not applicable.

#### 21. Other Items

A. Unusual or Infrequent Items

Not applicable to the Company.

B. Troubled Debt Restructuring: Debtors

Not applicable to the Company.

C Other Disclosures

Not applicable to the Company.

D. Business Interruption Insurance Recoveries

Not applicable to the Company.

E. State Transferable and Non-transferable Tax Credits

Not applicable to the Company.

F. Subprime-Mortgage-Related Risk Exposure

Not applicable to the Company.

G. Retained Assets

Not applicable to the Company.

H. Insurance-Linked Securities (ILS) Contracts

Not applicable to the Company.

 The Amount That Could Be Realized on Life Insurance Where the Reporting Entity is Owner and Beneficiary or Has Otherwise Obtained Rights to Control the Policy

Not applicable to the Company.

#### 22. Events Subsequent

The Company is not aware of any recognized event occurring subsequent to the close of the books that would have a material effect on the financial condition of the Company. The date through which subsequent events have been evaluated is February 26, 2021.

#### 23 Reinsurance

#### A. Ceded Reinsurance Report

Section 1 – General Interrogatories

- Are any of the reinsurers, listed in Schedule S as non-affiliated, owned in excess of 10% or controlled, either directly or indirectly, by the company or by any representative, officer, trustee, or director of the company? Yes ( ) No (X)
- Have any policies issued by the company been reinsured with a company chartered in a country other than the United States (excluding U.S. Branches of such companies) which is owned in excess of 10% or controlled directly or indirectly by an insured, a beneficiary, a creditor or an insured or any other person not primarily engaged in the insurance business? Yes ( ) No (X).

Section 2 - Ceded Reinsurance Report - Part A

- Does the company have any reinsurance agreements in effect under which the reinsurer may unilaterally cancel any reinsurance for reasons other than for nonpayment of premium or other similar credits? Yes () No (X)
  - If yes, what is the estimated amount of the aggregate reduction in surplus of a unilateral cancellation by the reinsurer as of the date of this statement, for those agreements in which cancellation results in a net obligation of the company to the reinsurer, and for which such obligation is not presently accrued? N/A
  - What is the total amount of reinsurance credits taken, whether as an asset or as a reduction of liability, for these agreements in the statement? N/A
- Does the company have any reinsurance agreements in effect such that the amount of losses paid or accrued through the statement date may result in a payment to the reinsurer of amount which, in aggregate and allowing for offset of mutual credit from other reinsurance agreements with the same reinsurer, exceed the total direct premium collected under the reinsured policies? Yes ( ) No (X)

Section 3 - Ceded Reinsurance Report - Part B

- What is the estimated amount of the aggregate reduction in surplus, (for agreements other than those under which the reinsurer may unilaterally cancel for reasons other than for nonpayment of premium or other similar credits that are reflected in Section 2 above) of termination of all reinsurance agreements, by either party, as of the date of this statement? N/A
- Have any new agreements been executed by the company as of the effective date of the agreement? Yes ( ) No (X)
- Uncollectible Reinsurance

Not applicable to the Company.

C. Commutation of Ceded Reinsurance

Not applicable to the Company.

D. Certified Reinsurer Rating Downgraded or Status Subject to Revocation

Not applicable to the Company.

E,F. Variable Annuity Contracts or Certificates with an Affiliated Captive Reinsurer

Not applicable to the Company.

G. Ceding Entities that Utilize Captive Reinsurers to Assume Reserves Subject to XXX/AXXX Captive Framework

The Company does not utilize captive reinsurers to reinsure XXX/AXXX reserves.

H. Reinsurance Credit

Not applicable to the Company.

#### 24. Retrospectively Rated Contracts & Contracts Subject to Redetermination

The Company does not have any retrospectively rated contracts and contracts subject to redetermination.

#### 25. Change in Incurred Losses and Loss Adjustment Expenses

The Company did not have a change in incurred losses or loss adjustment expense during the reported year.

#### 26. Intercompany Pooling Arrangements

The Company was not involved in any intercompany pooling arrangements.

#### 27. Structured Settlements

The Company does not operate in the structured settlement market and carries no reserves associated with such products.

#### 28. Health Care Receivables

The Company does not operate in the health care market and carries no receivables associated with such products.

#### 29. Participating Policies

The Company has never issued participating policies.

#### 30. Premium Deficiency Reserves

1.	Liability carried for premium deficiency reserves	\$
2.	Date of the most recent evaluation of this liability	NA
3.	Was anticipated investment income utilized in the calculation?	Yes[]No[X]

Was anticipated investment income utilized in the calculation?

#### 31. Reserves for Life Contracts and Annuity Contracts

- The Company waives deduction of deferred fractional premiums upon death of insured. Reserves in Exhibit 5, Life Insurance, include any excess of the surrender value over the reserve as otherwise computed for products other than current interest products. Reserves in Exhibit 5, Miscellaneous Reserves, include the excess of the surrender value over the reserve as otherwise computed for current interest products.
- Extra premiums plus the regular gross premium for the true age are charged for substandard lives. Mean reserves are determined by computing the regular
  mean reserve for the plan at the true age and holding in addition, one-half (50%) of the extra premium charge for the year for fixed premium plans and one-half of
  the extra risk charge for the month for flexible premium plans.
- As of December 31, 2020, the Company had \$526,864,028.00 of insurance in force for which the gross premiums are less than the net premiums according to
  the standard of valuation set by the State of Iowa. Reserves to cover the above insurance totaled \$2,082,577.47 at year end and are reported in Exhibit 5, Life
  Insurance and Annuities sections.
- 4. The Tabular Interest (Page 7, line 4) has been determined by formula as described in the instructions for Page 7. The Tabular Less Actual Reserve Released (Page 7, line 5) has been determined by formula as described in the instructions for Page 7. The Tabular Cost (Page 7, line 9) has been determined by formula as described in the instructions for Page 7.
- 5. The Tabular Interest (Page 7, line 4), Tabular Less Actual Reserve Released (Page 7, line 5) and Tabular Cost (Page 7, line 9) has been determined by the formula as described in the instructions for Page 7.
- 6. Not applicable.

#### 32. Analysis of Annuity Actuarial Reserves and Deposit Liabilities by Withdrawal Characteristics

The Company has no annuity reserves or deposit liabilities.

#### 33. Analysis of Life Actuarial Reserves by Withdrawal Characteristics

The Company has no policies with cash value.

#### 34. Premiums and Annuity Considerations Deferred and Uncollected

The Company has no deferred and uncollected life insurance premiums and annuity considerations.

#### 35. Separate Accounts

The Company has no Separate Accounts.

#### 36. Loss/Claim Adjustment Expenses

The Company has no loss/daim adjustment expenses.

# **GENERAL INTERROGATORIES**

#### **PART 1 - COMMON INTERROGATORIES**

#### **GENERAL**

1.1	Is the reporting entity a member of an Insurance Holding Company System consisting of two or more affiliated persons, one or more which is an insurer?		s [ X	] N	0 [ ]		
	If yes, complete Schedule Y, Parts 1, 1A and 2.						
1.2	If yes, did the reporting entity register and file with its domiciliary State Insurance Commissioner, Director or Superintendent or with such regulatory official of the state of domicile of the principal insurer in the Holding Company System, a registration statement providing disclosure substantially similar to the standards adopted by the National Association of Insurance Commissioners (NAIC) in its Model Insurance Holding Company System Regulatory Act and model regulations pertaining thereto, or is the reporting entity subject to standards and disclosure requirements substantially similar to those required by such Act and regulations?	es [ X ] M	lo [	] N/	A [ ]		
1.3	State Regulating? Iowa						
1.4	Is the reporting entity publicly traded or a member of a publicly traded group?		•	1	o [ X ]		
1.5 2.1	If the response to 1.4 is yes, provide the CIK (Central Index Key) code issued by the SEC for the entity/group.  Has any change been made during the year of this statement in the charter, by-laws, articles of incorporation, or deed of settlement of the						
2.1	reporting entity?		es [	] 1	lo [X]		
2.2	If yes, date of change:						
3.1	State as of what date the latest financial examination of the reporting entity was made or is being made.			12/	31/2016		
	State the as of date that the latest financial examination report became available from either the state of domicile or the reporting entity. The date should be the date of the examined balance sheet and not the date the report was completed or released.			12/	31/2016		
3.3	State as of what date the latest financial examination report became available to other states or the public from either the state of domicile the reporting entity. This is the release date or completion date of the examination report and not the date of the examination (balance she date).			04/	20/2018		
3.4	By what department or departments? Iowa Insurance Division.						
3.5	Have all financial statement adjustments within the latest financial examination report been accounted for in a subsequent financial statement filed with Departments?	es [ ] N	lo [	] N/	A [ X ]		
3.6	Have all of the recommendations within the latest financial examination report been complied with?	es [ ] M	lo [	] N/	A [ X ]		
4.1	During the period covered by this statement, did any agent, broker, sales representative, non-affiliated sales/service organization or any combination thereof under common control (other than salaried employees of the reporting entity) receive credit or commissions for or control a substantial part (more than 20 percent of any major line of business measured on direct premiums) of:  4.11 sales of new business?  4.12 renewals?						
4.2			es [	1 '	lo [X]		
	affiliate, receive credit or commissions for or control a substantial part (more than 20 percent of any major line of business measured of						
	direct premiums) of: 4.21 sales of new business?	Ye	es [	] N	lo [X]		
	4.22 renewals?	Ye	es [	] 1	lo [X]		
5.1	Has the reporting entity been a party to a merger or consolidation during the period covered by this statement?	Ye	es [	] 1	lo [X]		
	If yes, complete and file the merger history data file with the NAIC.						
5.2	If yes, provide the name of the entity, NAIC company code, and state of domicile (use two letter state abbreviation) for any entity that has ceased to exist as a result of the merger or consolidation.	is					
	1 2 3						
	Name of Entity NAIC Company Code State of Domicile						
6.1	Has the reporting entity had any Certificates of Authority, licenses or registrations (including corporate registration, if applicable) suspend			1 1	I		
6.2	or revoked by any governmental entity during the reporting period?  If yes, give full information	11	3S [	j i	lo [X]		
7.1	Does any foreign (non-United States) person or entity directly or indirectly control 10% or more of the reporting entity?	Υ	es [	1	No [ X ]		
7.2			oo [	,	[ ]		
	7.21 State the percentage of foreign control				9/		
	7.22 State the nationality(s) of the foreign person(s) or entity(s); or if the entity is a mutual or reciprocal, the nationality of manager or attorney-in-fact and identify the type of entity(s) (e.g., individual, corporation, government, manager or attorn in-fact).						
		٦					
	1 2 Nationality Type of Entity						
	-,,,,,,,,,,,,,,,,,,,,,,,,,,,,,,,,,,,,,,	7					
		1					
		1					

#### **GENERAL INTERROGATORIES**

Yes [ ] No [ X ]

8.1 Is the company a subsidiary of a bank holding company regulated by the Federal Reserve Board?

8.2	If response to 8.1 is yes, please identify the name of the ba	ank holding company.						
8.3 8.4	Is the company affiliated with one or more banks, thrifts or If response to 8.3 is yes, please provide the names and lor financial regulatory services agency [i.e. the Federal Rese Federal Deposit Insurance Corporation (FDIC) and the Seregulator.	cations (city and state of the main c rve Board (FRB), the Office of the 0	Comptroller of the Cur	rency (OCC),	the	Yes [	X ] 1	No [ ]
	regulator.							
	1	2	3	4	5	6	_	
	'	Location		7		U		
	Affiliate Name	(City, State)	FRB	occ	FDIC	SEC		
	Asset Consulting Group, LLC.	St. Louis, MO				YES		
	Guggenheim Funds Distributors, LLC	Chicago, IL				YES		
	Security Investors, LLC dba Guggenheim Investments	New York, NY				YES		
	Guggenheim Partners Investment Management, LLC	Santa Monica, CA				YES		
	GS Gamma Advisors, LLC	New York, NY				YES		
	Guggenheim Funds Investment Advisors, LLC Guggenheim Securities, LLC	Chicago, ILNew York, NY				YES VFS		
	Guggenheim Investor Services, LLC	New York, NY				YES		
	Sammons Financial Network, LLC	.West Des Moines, IA				YES		
	Guggenheim Partners Advisors, LLC	Chicago, IL				YES		
	GSÄ, LLCGuggenheim Corporate Funding, LLC	New York, NY New York, NY				YES		
	duggerine fill corporate runding, ELO	INGW TOTK, NI				ILO		
	What is the name and address of the independent certified PricewaterhouseCoopers, LLP, Des Moines, IAHas the insurer been granted any exemptions to the profrequirements as allowed in Section 7H of the Annual Fina	nibited non-audit services provided	by the certified inde	pendent publi	c accountant			
10.2	law or regulation? If the response to 10.1 is yes, provide information related to		,	,		Yes [	] No	) [ X ]
10.3	Has the insurer been granted any exemptions related to			rting Model R	tegulation as			
10.4	allowed for in Section 18A of the Model Regulation, or sub If the response to 10.3 is yes, provide information related t		ition?			Yes [	] No	) [ X ]
10.6	Has the reporting entity established an Audit Committee in If the response to 10.5 is no or n/a, please explain As a captive reinsurer, the Company is exempt from esta What is the name, address and affiliation (officer/empl consulting firm) of the individual providing the statement of	blishing an audit committeeoyee of the reporting entity or a actuarial opinion/certification?	ctuary/consultant ass	sociated with	an actuarial	] No [	] N/	'A [ X ]
10.1	Eric Lin, SVP & Corporate Actuary, 8300 Mills Civic Park					1 20V	1 1	No [X]
12.1	Does the reporting entity own any securities of a real estat	12.11 Nam 12.12 Num	nd real estate indirecti ne of real estate holdir nber of parcels involve I book/adjusted carryi	ng company ed		res [		
12.2	If yes, provide explanation		, ,					
	FOR UNITED STATES BRANCHES OF ALIEN REPORTII What changes have been made during the year in the Unit		States trustees of the r	eporting entit	y?			
13.2	Does this statement contain all business transacted for the	reporting entity through its United	States Branch on risk	s wherever lo	cated?	Yes [	1 [	No [ ]
	Have there been any changes made to any of the trust ind					Yes [	1 .	No [ ]
	If answer to (13.3) is yes, has the domiciliary or entry state	0 ,			Yes I	] No [	j N/	
14.1	Are the senior officers (principal executive officer, princip	• • •	nting officer or control	ller, or persor	s performing	, .		
	similar functions) of the reporting entity subject to a code of a. Honest and ethical conduct, including the ethical hand relationships;	lling of actual or apparent conflicts	s of interest between		professional	Yes [	X ] I	No [ ]
	<ul> <li>b. Full, fair, accurate, timely and understandable disclosure</li> <li>c. Compliance with applicable governmental laws, rules an</li> <li>d. The prompt internal reporting of violations to an appropriate</li> </ul>	d regulations;		ing entity;				
	e. Accountability for adherence to the code.							
14.11	If the response to 14.1 is no, please explain:							
	Has the code of ethics for senior managers been amended if the response to 14.2 is yes, provide information related to					Yes [	] [	No [ X ]
	Have any provisions of the code of ethics been waived for If the response to 14.3 is yes, provide the nature of any wa	• •				Yes [	] [	No [ X ]

#### **GENERAL INTERROGATORIES**

Yes [ ] No [ X ]

15.1 Is the reporting entity the beneficiary of a Letter of Credit that is unrelated to reinsurance where the issuing or confirming bank is not on the SVO Bank List?

	1	2		3	4		
	American Bankers Association						
	(ABA) Routing Number	Issuing or Confirming Bank Name		es That Can Trigger the Letter of Credit	Amount		
		BOARD OF	DIRECTOR	S			
16.	Is the purchase or sale of all investments of thereof?	f the reporting entity passed upor	n either by the boa	ard of directors or a subordinate committee	ee Yes [ X	1 1	√o [
17.	Does the reporting entity keep a complete partner thereof?	permanent record of the proceed	lings of its board o	of directors and all subordinate committe	-		
18.	Has the reporting entity an established proceed the part of any of its officers, directors, trust such person?				on	•	٠
		FINANCIA	L				
19.	Has this statement been prepared using a bat Accounting Principles)?	sis of accounting other than Statu	itory Accounting Pr	inciples (e.g., Generally Accepted	Yes [	] N	lo [ X
20.1	Total amount loaned during the year (inclusiv	e of Separate Accounts, exclusive	e of policy loans):	20.11 To directors or other officers 20.12 To stockholders not officers	\$ \$		
				20.13 Trustees, supreme or grand (Fraternal only)	\$		
0.2	Total amount of loans outstanding at the end policy loans):	of year (inclusive of Separate Acc	counts, exclusive o	f 20.21 To directors or other officers	\$		
				20.22 To stockholders not officers 20.23 Trustees, supreme or grand (Fraternal only)	\$ \$		
21.1	Were any assets reported in this statement sobligation being reported in the statement?	ubject to a contractual obligation t	o transfer to anothe	er party without the liability for such	Yes [	] N	√o [ X
1.2	If yes, state the amount thereof at December	31 of the current year:	21.21 Rented f	rom others	\$		
			21.22 Borrowed		\$		
			21.23 Leased f	rom others	\$ \$		
22.1	Does this statement include payments for ass guaranty association assessments?	sessments as described in the An	21.24 Other nual Statement Ins	tructions other than guaranty fund or	Yes [		
22.2	If answer is yes:			paid as losses or risk adjustment paid as expenses	\$ \$		
			22.23 Other ar		\$		
23.1	Does the reporting entity report any amounts	due from parent, subsidiaries or a	affiliates on Page 2	of this statement?	Yes [ X		
23.2	If yes, indicate any amounts receivable from	parent included in the Page 2 amo	ount:		\$	3	77,875
		INVES	STMENT				
4.01	Were all the stocks, bonds and other securities the actual possession of the reporting entity of				n Yes [ X	] N	lo [
4.02	If no, give full and complete information, relat	ing thereto					
4.03	For securities lending programs, provide a whether collateral is carried on or off-balance				nd		
4.04	For the reporting entity's securities lending p Capital Instructions.	rogram, report amount of collater	al for conforming p				
	For the reporting entity's securities lending pr	-	• •				
4.06	Does your securities lending program requi outset of the contract?	re 102% (domestic securities) ar	nd 105% (foreign s		/es [ ] No [	1 N	√A [ X
4.07	Does the reporting entity non-admit when the	collateral received from the coun	terparty falls below		/es [ ] No [	-	
4 00	Does the reporting entity or the reporting enti	tv's securities lending agent utilize	the Master Securi	ities Lending Agreement (MSLA) to		-	-

# **GENERAL INTERROGATORIES**

24.09	For the reporting en	ity's securities lending program,	state the amoun	t of the follo	wing as of December 31 of the current year:					
	24.091 To	tal fair value of reinvested collate	eral assets repo	rted on Sch	edule DL, Parts 1 and 2	\$				
	24.092 To	tal book adjusted/carrying value	of reinvested co	llateral asse	ets reported on Schedule DL, Parts 1 and 2	\$				
	24.093 To	tal payable for securities lending	reported on the	liability pag	e	\$				
25.1	Were any of the st	ocks, bonds or other assets of the	ne reporting en ity sold or trans	tity owned a	at December 31 of the current year not exclusively unde ssets subject to a put option contract that is currently in fo	r the orce?	Yes [	]	No [	Х]
25.2	If yes, state the amo	unt thereof at December 31 of the	e current year:							
		25.21	Subject to repr	urchase agr	eements	\$				
		25.22	Subject to reve	erse repurch	nase agreements	\$				
		25.23	Subject to doll	ar repurcha	se agreements	\$				
		25.24	Subject to reve	erse dollar r	epurchase agreements	\$				
		25.25	Placed under	option agree	ements	\$				
		25.26	Letter stock or	securities r	estricted as to sale – excluding FHLB Capital Stock	\$				
		25.27	FHLB Capital	Stock		\$				
		25.28	On deposit wit	h states		\$				
		25.29	On deposit wit	h other regu	llatory bodies	\$				
		25.30	Pledged as co	llateral – ex	cluding collateral pledged to an FHLB	\$				
			_		HLB – including assets backing funding agreements	\$				
		25.32	Other			\$				
25.3	For category (25.26)	provide the following:								
		1 Nature of Restriction			2 Description	_	3 mount			
		reduce of restriction			Везоприон	, , ,	Hount		1	
26.1	Does the reporting e	entity have any hedging transaction	ns reported on	Schedule D	B?		Yes [	1 N	ο [ Χ	1
	· -	hensive description of the hedgin	•				No [		A [ X	1
		ption with this statement.	01 0		•			•		•
LINES	26.3 through 26.5: F	OR LIFE/FRATERNAL REPORT	NG ENTITIES	ONLY:						
26.3		entity utilize derivatives to hedge v	ariable annuity	guarantees	subject to fluctuations as a result of interest		1 20V	1	No [	V 1
26.4	rate sensitivity? If the response to 26	5.3 is YES, does the reporting ent	ity utilize:				Yes [	J	No [	v ]
	•	· -	-	nting provisi	on of SSAP No. 108		Yes [	1	No [	1
			Permitted acco				Yes [	1	No [	1
			Other account				Yes [	1	No [	1
26.5	By responding YES				of SSAP No. 108, the reporting entity attests to			,		,
	the following:	···gg		5			Yes [	1	No [	1
	=	orting entity has obtained explicit	approval from th	ne domiciliar	v state.			,		,
	·		• •		istent with the requirements of VM-21.					
	Actuaria	certification has been obtained	which indicates	that the he	dging strategy is incorporated within the establishment on e Actuarial Guideline Conditional Tail Expectation Amoun					
	<ul> <li>Financia</li> </ul>	l Officer Certification has been of	otained which in	dicates that	the hedging strategy meets the definition of a Clearly De g Strategy is the hedging strategy being used by the com	fined				
	in its act	ual day-to-day risk mitigation effo	rts.							
27.1	Were any preferred the issuer, convertib		ember 31 of the	e current yea	ar mandatorily convertible into equity, or, at the option of		Yes [	] N	о[Х	]
27.2	If yes, state the amo	unt thereof at December 31 of the	e current year.			\$				
28.	entity's offices, vault pursuant to a custoo Considerations, F. C	s or safety deposit boxes, were a lial agreement with a qualified bal	ll stocks, bonds nk or trust comp	and other so any in acco	e loans and investments held physically in the reporting ecurities, owned throughout the current year held rdance with Section 1, III – General Examination greements of the NAIC Financial Condition Examiners				1.0	
		outsourcing of Critical Functions,	Custodial or Sa	iekeeping a	groomente et tre ta tre i manerar contaiten Examinere		V 1 20V	] N.		- 1
28.01	Handbook? For agreements that				on Examiners Handbook, complete the following:		Yes [ X	] N	υį	]
28.01		comply with the requirements of	the NAIC Finan		on Examiners Handbook, complete the following:	]	Yes [ X	] N	υį	J
28.01		comply with the requirements of	the NAIC Finan	ncial Conditi	on Examiners Handbook, complete the following:	]	Yes [ X	] N	o [	J

#### **GENERAL INTERROGATORIES**

28.02	For all agreements that do not comply with the requirements of the NAIC <i>Financial Condition Examiners Handbook</i> , provide the name,	
	location and a complete explanation:	

1	2	3
Name(s)	Location(s)	Complete Explanation(s)
	• •	

28.03	B Have there been any changes, including name changes, in the custodian(s) identified in 28.01 during the current year?	Yes [	]	No	[ X
28 04	1 If yes, give full and complete information relating thereto:				

1	2	3	4
		Date of	
Old Custodian	New Custodian	Change	Reason

28.05 Investment management – Identify all investment advisors, investment managers, broker/dealers, including individuals that have the authority to make investment decisions on behalf of the reporting entity. For assets that are managed internally by employees of the reporting entity, note as such. ["...that have access to the investment accounts"; "...handle securities"]

1 Name of Firm or Individual	2 Affiliation
Guggenheim Partners Investment Management, LLC	A

28.0597 For those firms/individuals listed in the table for Question 28.05, do any firms/individuals unaffiliated with the reporting entity (i.e., designated with a "U") manage more than 10% of the reporting entity's invested assets?

Yes [ ] No [ X ]

28.0598 For firms/individuals unaffiliated with the reporting entity (i.e., designated with a "U") listed in the table for Question 28.05, does the total assets under management aggregate to more than 50% of the reporting entity's invested assets?

Yes [ ] No [ X ]

28.06 For those firms or individuals listed in the table for 28.05 with an affiliation code of "A" (affiliated) or "U" (unaffiliated), provide the information for the table below.

1	2	3	4	5
Central Registration	Name of Firm or	Legal Entity		Investment Management
Depository Number	Individual	Identifier (LEI)	Registered With	Agreement (IMA) Filed
	Guggenheim Partners Investment Management, LLC		Securities Exchange Commissions	DS

Does the reporting entity have any diversified mutual funds reported in Schedule D - Part 2 (diversified according to the Securities and Exchange Commission (SEC) in the Investment Company Act of 1940 [Section 5 (b) (1)])?
 If yes, complete the following schedule:

Yes	[ ]	١ ١	lo [	Χ	1

1	2	3
CUSIP#	Name of Mutual Fund	Book/Adjusted Carrying Value

29.3 For each mutual fund listed in the table above, complete the following schedule:

1	2	3	4
		Amount of Mutual Fund's	
Name of Mutual Fund	Name of Significant Holding of the Mutual Fund	Book/Adjusted Carrying Value	
(from above table)	of the Mutual Fund	Attributable to the Holding	Date of Valuation

## **GENERAL INTERROGATORIES**

30.		ormation for all short-term and long-term bond	ds and all preferred stocks. Do no	t substitute amortized value or	
	statement value for fair val	Statement (Admitted) Value	2 Fair Value	3 Excess of Statement over Fair Value (-), or Fair Value over Statement (+)	
		82,519,079		7,930,104	
	30.2 Preferred Stocks 30.3 Totals	82,519,079	90,449,183	7,930,104	
20.4		, ,	30,449,100	7,930,104	
30.4		ethods utilized in determining the fair values: s, independent broker quotes, and pricing mode	ale.		
31 1	, ,, ,	s, independent broker quotes, and pricing mode			Yes [ X ] No [ ]
	If the answer to 31.1 is ye	es, does the reporting entity have a copy of the	•		
31.3		ns used as a pricing source?  o, describe the reporting entity's process for de	termining a reliable pricing source f	or purposes of disclosure of fair	Yes [ ] No [ X ]
	An internal pricing validation	on is performed quarterly			
32.1	Have all the filing requirem	nents of the <i>Purposes and Procedures Manual</i> o	of the NAIC Investment Analysis Off	ice been followed?	Yes [ X ] No [ ]
32.2	If no, list exceptions:				
33.	a.Documentation neces FE or PL security is n b.Issuer or obligor is cu c.The insurer has an ac	ecurities, the reporting entity is certifying the follows arry to permit a full credit analysis of the secure to available.  For available on the contracted interest and principal paractual expectation of ultimate payment of all contests of the contests of the contests of the contests of the contests of the contests of the contests of the contests of the contests of the contests of the contests of the contests of the contests of the contests of the contests of the contests of the contests of the contests of the contests of the contests of the contests of the contests of the contests of the contests of the contests of the contests of the contests of the contests of the contests of the contests of the contests of the contests of the contests of the contests of the contests of the contests of the contests of the contests of the contests of the contests of the contests of the contests of the contests of the contests of the contests of the contests of the contests of the contests of the contests of the contests of the contests of the contests of the contests of the contests of the contests of the contests of the contests of the contests of the contests of the contests of the contests of the contests of the contests of the contests of the contests of the contests of the contests of the contests of the contests of the contests of the contests of the contests of the contests of the contests of the contests of the contests of the contests of the contests of the contests of the contests of the contests of the contests of the contests of the contests of the contests of the contests of the contests of the contests of the contests of the contests of the contests of the contests of the contests of the contests of the contests of the contests of the contests of the contests of the contests of the contests of the contests of the contests of the contests of the contests of the contests of the contests of the contests of the contests of the contests of the contests of the contests of the contests of the contests of the contests	ity does not exist or an NAIC CRP or yments.	•	Yes [ ] No [X]
34.	a. The security was pur     b. The reporting entity i     c. The NAIC Designation     which is shown on a regulators.     d. The reporting entity i	securities, the reporting entity is certifying the for chased prior to January 1, 2018. Is holding capital commensurate with the NAIC on was derived from the credit rating assigned be current private letter rating held by the insurer a is not permitted to share this credit rating of the elf-designated PLGI securities?	Designation reported for the security by an NAIC CRP in its legal capacity and available for examination by sta	/. as an NRSRO	Yes [ ] No [ X ]
35.	designated FE fund: a. The shares were pur b. The reporting entity i c. The security had a pr to January 1, 2019. d. The fund only or prec e. The current reported CRP in its legal cap. f. The public credit ratin	edule BA non-registered private fund, the reportion chased prior to January 1, 2019. In chased prior to January 1, 2019. In chased prior to January 1, 2019. In chased prior to January 1, 2019. In chased private with the NAIC sublic credit rating(s) with annual surveillance as dominantly holds bonds in its portfolio. In NAIC Designation was derived from the public acity as an NRSRO. Ing(s) with annual surveillance assigned by an Nesigned FE to Schedule BA non-registered private.	Designation reported for the security signed by an NAIC CRP in its legal credit rating(s) with annual surveilla AIC CRP has not lapsed.	/. capacity as an NRSRO prior nce assigned by an NAIC	Yes [ ] No [ X ]
36.	(identified through a code a. The investment is a l b. If the investment is w renewal completed a c. If the investment is w of the transaction fo d. Short-term and cash criteria in 36.a -36.c	erm or cash equivalent investments with contini (%) in those investment schedules), the reportir liquid asset that can be terminated by the reportivith a nonrelated party or nonaffiliated then it refat the discretion of all involved parties. With a related party or affiliate, then the reporting rewhich documentation is available for regulator equivalent investments that have been renewed are reported as long-term investments.	ng entity is certifying to the following ting entity on the current maturity da flects an arms-length transaction wit gentity has completed robust re-und review.	: te. h erwriting o not meet the	[ ] No [ X ] NA [ ]
			OTHER		
	List the name of the orga	ide associations, service organizations and stat anization and the amount paid if any such p nizations, and statistical or rating bureaus durin	ayment represented 25% or more	of the total payments to trade	
		1 Name		2 Amount Paid	
	1				

## **GENERAL INTERROGATORIES**

38.1	Amount of payments for	or legal expenses, if any?		
38.2	List the name of the fir the period covered by	m and the amount paid if any such payment represented 25% or more of the total payments this statement.	for legal expenses duri	\$ing
		1 Name	2 Amount Paid	
			\$	
			\$	
			\$	
39.1	Amount of payments for	or expenditures in connection with matters before legislative bodies, officers, or departments	of government, if any?	\$
39.2		m and the amount paid if any such payment represented 25% or more of the total payment e pislative bodies, officers, or departments of government during the period covered by this stat		ion
		1	2	]
		Name	Amount Paid	-

## **GENERAL INTERROGATORIES**

## PART 2 – LIFE, ACCIDENT AND HEALTH COMPANIES/FRATERNAL BENEFIT SOCIETIES INTERROGATORIES

fe, A	ccident and Health Co	ompanies/Fraternal Benefit Socie	eties:						
1.1	Does the reporting en	tity have any direct Medicare Supp	lement Insurance in forc	e?				Yes [	] No [ X ]
1.2	If yes, indicate premiu	m earned on U. S. business only					\$		
1.3	What portion of Item (	1.2) is not reported on the Medicar	e Supplement Insurance	Experience E	xhibit?		\$		
	1.31 Reaso	on for excluding:							
1.4	Indicate amount of ea	rned premium attributable to Canad	dian and/or Other Alien r	not included in	Item (1.2) above		\$		
1.5	Indicate total incurred	claims on all Medicare Supplemen	t insurance.				\$		
1.6	Individual policies:								
		Most o	urrent three years:						
		1.61 T	otal premium earned				\$		
		1.62 T	otal incurred claims				\$		
		1.63 N	umber of covered lives .						
		All yea	rs prior to most current t	three years:					
		1.64 T	otal premium earned				\$		
		1.65 T	otal incurred claims				\$		
		1.66 N	umber of covered lives .						
1.7	Group policies:								
		Most o	urrent three years:						
		1.71 T	otal premium earned				\$		
		1.72 T	otal incurred claims				\$		
		1.73 N	umber of covered lives .						
		All yea	rs prior to most current t	three years:					
	1.74 Total premium earned								
		1.76 N	umber of covered lives .						
2.	Health Test:								
					1 Current Year	Pric	2 or Year		
		2.1	Premium Numerator	\$					
		2.2	Premium Denominator		94,623,121				
		2.3	Premium Ratio (2.1/2.2						
		2.4	Reserve Numerator						
		2.5	Reserve Denominator		934,897,861		921,763,823		
		2.6	Reserve Ratio (2.4/2.5						
2.4	Daga this reporting on	titu baya Camarata Assayınta?						1 20V	1 No ( V 1
3.1	· -	tity have Separate Accounts?						Yes [	] No [ X ] ] N/A [ X ]
	What portion of capita	al and surplus funds of the reporting the Separate Accounts to the general	g entity covered by asse	ets in the Sepa	arate Accounts statem	ent, is not current	tly		N/A   A
3.4		der which Separate Accounts are n	•	•					
3.5	•	ing entity's Separate Accounts busi						Yes [	] No [ ]
3.6	-	ty assumed by reinsurance any Se						Yes [	] No [ X ]
3.7	Separate Accounts	has assumed Separate Accounts to see reserve expense allowances is in	cluded as a negative an	nount in the lia	bility for "Transfers to	Separate Accoun	its		
4.	For reporting entities	et)?having sold annuities to another in Irchase of an annuity from the repo	surer where the insurer p	ourchasing the	annuities has obtaine	ed a release of liab	અ pility from the		nt (payee)
4.1	Amount of loss reserv	ves established by these annuities	during the current year:				\$		
4.2	List the name and loo	cation of the insurance company pu	irchasing the annuities a	ind the statem	ent value on the purch	ase date of the ar	nuities.		
		1 P&C Insurance Co and Locatio		Statemer	2 It Value on Purchase I (i.e., Present Valu				

P&C Insurance Company and Location	Statement Value on Purchase Date of Annuities (i.e., Present Value)

## **GENERAL INTERROGATORIES**

## PART 2 – LIFE, ACCIDENT AND HEALTH COMPANIES/FRATERNAL BENEFIT SOCIETIES INTERROGATORIES

5.1	Do you act as a	custodian for health savings	s accounts?					Yes [ ] No [ X ]				
5.2	If yes, please pro	ovide the amount of custodi	al funds held as of the	reporting date				\$				
5.3	Do you act as ar	administrator for health sa	vings accounts?					Yes [ ] No [ X ]				
5.4	If yes, please pro	ovide the balance of the fun	ds administered as of	the reporting date.				\$				
6.1	A		Cabadula C Bart 2 a		0		Vo	es [ ] No [ ] N/A [ X ]				
6.1	If the answer to 6	16	5   100   1074   1									
0.2	ii tile dilawer to t	o. 1 is yes, piease provide a	ic following.		_	_						
		1	2 NAIC	3	4	Assets 5	Supporting Reserve	e Credit 7				
		2 N	Company	Domiciliary	Danama Caralit		Trust					
		Company Name	Code	Jurisdiction	Reserve Credit	Letters of Credit	Agreements	Other				
7.	Provide the follo	wing for individual ordinary ed).	life insurance* policies	s (U.S. business or	lly) for the current y	ear (prior to reinsu	rance					
				7.1 Direc	t Premium Written		\$					
				7.2 Total	Incurred Claims		\$					
					55. 5. 55.5.54 2							
			*Ordinary	Life Insurance In	cludes							
		Term (whether full under	rwriting, limited underv	vriting, jet issue, "s	hort form app")							
		Term (whether full underwriting, limited underwriting, jet issue, "short form app")  Whole Life (whether full underwriting, limited underwriting, jet issue, "short form app")										
		Variable Life (with or wit	hout secondary guara	ntee)								
		Universal Life (with or w	ithout secondary guar	antee)								
	domicile of th	eporting entity assume reins ne reporting entity?						Yes [ X ] No [ ]				
-	Are personnel or used by this	ealth Companies Only: r facilities of this reporting e reporting entity (except for	activities such as ad	ministration of join	tly underwritten gro	oup contracts and	joint mortality or					
0.0		dies)?						Yes [ X ] No [ ]				
9.2	Net reimbursem	ent of such expenses betwe	een reporting entities:		21 Paid		¢	100,000				
								100 ,000				
10.1	Does the reporti	ng entity write any guarante	ed interest contracts?									
	•	unt pertaining to these item										
				1	0.21 Page 3, Line 1	1	\$					
				1	0.22 Page 4, Line 1	1	\$					
11.	For stock reporti	ng entities only:										
	•	id in by stockholders as sur		·	rting entity:		\$	2,400,000				
12.	Total dividends p	paid stockholders since orga	anization of the reporti		10.44.0		•					
					12.12 Glosk		Ψ					
13.1	Does the report	ing entity reinsure any Worl	•									
		Reinsurance (including rei benefits of the occupationa written as workers' compet	al illness and accident	ce) assumed by li exposures, but no	fe and health insu t the employer's lia	rers of medical, wability exposures, c	age loss and death f business originally					
13.2	If yes, has the re	eporting entity completed th	ne Workers Compensa	ition Carve-Out Su	pplement to the An	nual Statement?		Yes [ ] No [ ]				
13.3	If 13.1 is yes, th	e amounts of earned premi	ums and claims incurr		nt are:							
				1 Reinsur Assum		2 nsurance Ceded	3 Net Retained					
	13.31	Earned premium										
	13.32	Paid claims						-				
	13.33	Claim liability and reserve	(beginning of year)									
	13.34	Claim liability and reserve										
	13.35	Incurred claims						-				

## **GENERAL INTERROGATORIES**

## PART 2 – LIFE, ACCIDENT AND HEALTH COMPANIES/FRATERNAL BENEFIT SOCIETIES INTERROGATORIES

13.4 If reinsurance assumed included amounts with attachment points below \$1,000,000, the distribution of the amounts reported in Lines 13.31 and 13.34 for Column (1) are:

		Attachment Point	1 Earned Premium	2 Claim Liability and Reserve					
	13.41	<\$25,000							
	13.42	\$25,000 – 99,999							
	13.43	\$100,000 - 249,999							
	13.44	\$250,000 - 999,999							
	13.45	\$1,000,000 or more							
13.5	What portion of earne	ed premium reported in 13.31, Colur	nn 1 was assumed from pools?		<b>\$</b>				
Fraterr	nal Benefit Societies	Only:							
14.	Is the reporting entity	organized and conducted on the lo	dge system, with ritualistic form of work a	nd representative form of government?		Yes [	1	No [	1
15.									
16.	How are the subordin	nate branches represented in the su	preme or governing body?						
17.									
18.1	How often are regula	r meetings of the governing body he	eld?						
18.2	When was the last re	gular meeting of the governing body	y held?						
18.3	When and where will	the next regular or special meeting	of the governing body be held?						
18.4	How many members	of the governing body attended the	last regular meeting?						
18.5	How many of the sam	ne were delegates of the subordinat	e branches?						
19.	-								
20.	· ·								
21.									
22.	What are the limiting	ages for admission?							
23.	What is the minimum	and maximum insurance that may	be issued on any one life?						
24.	Is a medical examina	tion required before issuing a benef	fit certificate to applicants?			Yes [	]	No [	]
25.		· · · · · · · · · · · · · · · · · · ·	application with and becoming a member	of a local branch by ballot and initiation?		Yes [	1	No [	1
26.1		yments required sent to the member	-	•	Yes [	] No [	1	N/A [	1
		state the purpose for which the mor				Yes [	1	No [	1
	-		may be used for management expenses	?			•	٠	
		27.11 First							%
			equent Years						%
28.1	Is any part of the mor		rve fund, or the accretions from or payme	nts for the same_used for expenses?		Yes [			1
	- ·		· ·				,		,
		ntity pay an old age disability benefit				Yes [	1	No [	1
		pes the benefit commence?							
	-	or have the laws of the reporting ent	ity been amended during the year?			Yes [	1	No [	1
		· -	,			٠	,	٠	
		is Department all forms of benefit c		on and all of the laws, rules and regulation	ıs	Yes [	]	No [	]
32.1		a portion of the regular insurance c		ent year under premium-paying certificate	es	Yes [	1	No [	1
32.2		al reserve included in Exhibit 5?	oqui omono.		Yes [	1 No [	l I	N/A [	]
					100 [	] NO [	1	11///	1
	-		absorbed any company, order, society, o			Yes [	1	No [	1
	If yes, was there any trustee, or any other	contract agreement, or understand her person, or firm, corporation, soo any nature whatsoever in connection	ling, written or oral, expressed or implied ciety or association, received or is to receive the money of the money of the money of the money of the money of the money of the money of the money of the money of the money of the money of the money of the money of the money of the money of the money of the money of the money of the money of the money of the money of the money of the money of the money of the money of the money of the money of the money of the money of the money of the money of the money of the money of the money of the money of the money of the money of the money of the money of the money of the money of the money of the money of the money of the money of the money of the money of the money of the money of the money of the money of the money of the money of the money of the money of the money of the money of the money of the money of the money of the money of the money of the money of the money of the money of the money of the money of the money of the money of the money of the money of the money of the money of the money of the money of the money of the money of the money of the money of the money of the money of the money of the money of the money of the money of the money of the money of the money of the money of the money of the money of the money of the money of the money of the money of the money of the money of the money of the money of the money of the money of the money of the money of the money of the money of the money of the money of the money of the money of the money of the money of the money of the money of the money of the money of the money of the money of the money of the money of the money of the money of the money of the money of the money of the money of the money of the money of the money of the money of the money of the money of the money of the money of the money of the money of the money of the money of the money of the money of the money of the money of the money of the money of the money of the money of the money of the money of the money of the money of the money of the	, by means of which any officer, director, eive any fee, commission, emolument, or ce, amalgamation, absorption, or transfer	Yes [	] No [	]	N/A [	]
34.			prporator, or any other persons, or any fir g entity, which is not included in the liabilit	m, corporation, society or association, ar ties on Page 3 of this statement?	ny	Yes [	1	No [	1
35.1	•		in the form of liens against policy benefits	· ·		Yes [	1	No [	1
			utstanding balance of liens that remain in	•		·	•	٠	,
		Date	C	Outstanding Lien Amount					

## **FIVE-YEAR HISTORICAL DATA**

Show amounts in whole dollars only, no cents; show percentages to one decimal place, i.e., 17.6. \$000 omitted for amounts of life insurance

	\$000 omitted for am	ounts of life insurance	3	4	5
	2020	2019	2018	2017	2016
Life Insurance in Force (Exhibit of Life Insurance)					
Ordinary-whole life and endowment (Line 34, Col. 4)					
2. Ordinary-term (Line 21, Col. 4, less Line 34, Col. 4)			47 , 120 , 557	49,995,676	52,957,916
3. Credit life (Line 21, Col. 6)					
4. Group, excluding FEGLI/SGLI (Line 21, Col. 9 less Lines 43 & 44, Col. 4)	637,650	677 , 189	745,604	782,682	832,865
5. Industrial (Line 21, Col. 2)					
6. FEGLI/SGLI (Lines 43 & 44, Col. 4)	44 000 040	44 507 040	47,000,404	50 770 050	50 700 704
7. Total (Line 21, Col. 10)	41,629,010	44,537,343	47,866,161	50,778,358	53,790,781
7.1 Total in force for which VM-20 deterministic/ stochastic reserves are calculated					XXX
New Business Issued (Exhibit of Life Insurance)					
8. Ordinary-whole life and endowment (Line 34, Col. 2)					
9. Ordinary-term (Line 2, Col. 4, less Line 34, Col. 2)					
10. Credit life (Line 2, Col. 6)					
11. Group (Line 2, Col. 9)					
12. Industrial (Line 2, Col. 2)					
Premium Income - Lines of Business					
(Exhibit 1 – Part 1)  14. Industrial life (Line 20.4, Col. 2)					
15.1 Ordinary life insurance (Line 20.4, Col. 3)					132,221,517
15.2 Ordinary individual annuities (Line 20.4, Col. 4)					
16. Credit life, (group and individual) (Line 20.4, Col. 5)					
17.1 Group life insurance (Line 20.4, Col. 6)					2,290,571
17.2 Group annuities (Line 20.4, Col. 7)					
18.1 A & H-group (Line 20.4, Col. 8)					
,					
18.3 A & H-other (Line 20.4, Col. 10)					
Col. 11)					
20. Total	94,623,121	104,255,672	112,264,777	121,922,298	134,512,088
Balance Sheet					
(Pages 2 and 3) 21. Total admitted assets excluding Separate Accounts					
business (Page 2, Line 26, Col. 3)	1,030,494,334	1,039,466,212	1,014,542,061	995,338,515	948,025,992
22. Total liabilities excluding Separate Accounts	020 107 012	027 211 447	907 021 940	855,677,330	784,507,213
business (Page 3, Line 26)		927,211,447	896,646,813		783,426,653
23.1 Excess VM-20 deterministic/stochastic reserve over	930,900,439	920,970,309			
NPR related to Line 7.1					ХХХ
24. Aggregate A & H reserves (Page 3, Line 2)					
25. Deposit-type contract funds (Page 3, Line 3)					
26. Asset valuation reserve (Page 3, Line 24.01)			185,712		312,565
27. Capital (Page 3, Lines 29 & 30)				'	100,000
28. Surplus (Page 3, Line 37)	92,201,323	112, 154,705	110,520,212	139,301,103	103,410,700
29. Net cash from operations (Line 11)	(21 357 140)	6 229 433	(42,329,391)	(17 111 863)	(27 089 714)
Risk-Based Capital Analysis	(= 1,001,110)	,, , , , , , , , , , , , , , , , , ,	,0_0,001)	(,, ,000)	2.,000,114)
30. Total adjusted capital	92,558,807	112,442,456	116,805,924	139,994,551	163,831,346
31. Authorized control level risk-based capital	18 , 497 , 654	19,524,919	20 ,703 ,883	18,009,323	19,027,362
Percentage Distribution of Cash, Cash Equivalents and Invested Assets					
(Page 2, Col. 3) (Line No./Page 2, Line 12, Col. 3) x 100.0	00.4	70.0	90.7	05.0	70.0
32. Bonds (Line 1)				85.0	76.3
34. Mortgage loans on real estate (Lines 3.1 and 3.2)					
35. Real estate (Lines 4.1, 4.2 and 4.3)	i				
36 Cash cash equivalents and short-term investments					
(Line 5)					23.7
37. Contract loans (Line 6)					
38. Derivatives (Page 2, Line 7)					
Other invested assets (Line 8)					
41. Securities lending reinvested collateral assets (Line					
42. Aggregate write-ins for invested assets (Line 11)					
43. Cash, cash equivalents and invested assets (Line	100.0	100.0	100.0	100.0	100.0
12)	100.0	100.0	100.0	100.0	100.0

## FIVE-YEAR HISTORICAL DATA

(Continued) 2020 2019 2018 2017 2016 Investments in Parent, Subsidiaries and Affiliates 44. Affiliated bonds (Sch. D Summary, Line 12, Col. 1) 45. Affiliated preferred stocks (Sch. D Summary, Line 18, Col. 1) .. 46. Affiliated common stocks (Sch. D Summary, Line 24, Col. 1) .. 47. Affiliated short-term investments (subtotal included in Schedule DA Verification, Col. 5, Line 10) 48. Affiliated mortgage loans on real estate 49. All other affiliated . 50. Total of above Lines 44 to 49 51. Total investment in parent included in Lines 44 to 49 above. Total Nonadmitted and Admitted Assets 52. Total nonadmitted assets (Page 2, Line 28, Col. 2) 53. Total admitted assets (Page 2, Line 28, Col. 3) .1.030.494.334 .1.039.466.212 .1.014.542.061 .995.338.515 948 025 992 **Investment Data** 54. Net investment income (Exhibit of Net Investment 2.613.594 .3.454.670 19.566.144 14.491.408 12.041.820 Income). 55. Realized capital gains (losses) (Page 4, Line 34, Column 1).. 56. Unrealized capital gains (losses) (Page 4, Line 38, Column 1).. 3,454,670 57. Total of above Lines 54, 55 and 56 2,613,594 19,566,144 14,491,408 12,041,820 Benefits and Reserve Increase (Page 6) 58. Total contract/certificate benefits-life (Lines 10, 11, 12, 13, 14 and 15, Col. 1 minus Lines 10, 11, 12, 13, 14 and 15, Cols. 6, 7 and 8) ..... .71,400,532 .65,849,874 ..67 , 477 , 240 63,298,831 .65,361,303 59. Total contract/certificate benefits-A & H (Lines 13 & 14, Col. 6) ... 60. Increase in life reserves-other than group and annuities (Line 19, Col. 2) 10.884.468 28.451.431 47.820.988 .63,831,978 80.760.983 61. Increase in A & H reserves (Line 19, Col. 6) 62. Dividends to policyholders and refunds to members (Line 30, Col. 1). Operating Percentages 63. Insurance expense percent (Page 6, Col. 1, Lines 21, 22 & 23 less Line 6)/(Page 6 Col. 1, Line 1 plus Exhibit 7, Col. 2, Line 2) x 100.00 ..... 11 7 11.6 10.5 10.1 10.1 64. Lapse percent (ordinary only) [(Exhibit of Life Insurance, Column 4, Lines 14 & 15) / ½ (Exhibit of Life Insurance, Column 4, Lines 1 & 21)] x 7.0 5.8 5.6 6.6 100.00 65. A & H loss percent (Schedule H, Part 1, Lines 5 & 6, 66. A & H cost containment percent (Schedule H, Part 1, Line 4, Col. 2) 67. A & H expense percent excluding cost containment expenses (Schedule H, Part 1, Line 10, Col. 2) A & H Claim Reserve Adequacy 68. Incurred losses on prior years' claims-group health (Sch. H, Part 3, Line 3.1, Col. 2) ..... 69. Prior years' claim liability and reserve-group health (Sch. H, Part 3, Line 3.2, Col. 2) 70. Incurred losses on prior years' claims-health other than group (Sch. H, Part 3, Line 3.1, Col. 1 less Col. 2) ..... 71. Prior years' claim liability and reserve-health other than group (Sch. H, Part 3, Line 3.2, Col. 1 less Col. 2) ..... Net Gains From Operations After Dividends to Policyholders/Members' Refunds and Federal Income Taxes by Lines of Business (Page 6.x, Line 33) 72. Industrial life (Page 6.1, Col. 2) ... 73. Ordinary-life (Page 6.1, Col. 1 less Cols. 2, 10 and 12) ..(11,421,361) . (4,728,134) ..(33,502,191) ..(41, 250, 424) .(56,505,667) 74. Ordinary-individual annuities (Page 6, Col. 4)... 75. Ordinary-supplementary contracts XXX XXX 76. Credit life (Page 6.1, Col. 10 plus Page 6.2, Col. 7) . .747,232 .331,091 .44.548 (955, 516)(470,065)77. Group life (Page 6.2, Col.1 Less Cols. 7 and 9) .. 78. Group annuities (Page 6, Col. 5) 79. A & H-group (Page 6.5, Col. 3) 80. A & H-credit (Page 6.5, Col. 10) .. 81. A & H-other (Page 6.5, Col. 1 less Cols. 3 and 10). 82. Aggregate of all other lines of business(Page 6, Col. 8) 83. Fraternal (Page 6, Col. 7)... 84. Total (Page 6, Col. 1) (10,674,129)(4,397,042)(56,975,732)

NOTE: If a party to a merger, have the two most recent years of this exhibit been restated due to a merger in compliance with the disclosure requirements of SSAP No. 3—Accounting Changes and Correction of Errors? Yes [ ] No [ ] If no, please explain



DIRECT BUSINESS IN THE STATE OF Consolidated

DURING THE YEAR 2020

NAIC (	Group Code 00431	LIFE	INSURANCE	<b>.</b>	NAIC Company (	Code 00000
	DIRECT PREMIUMS	1	2	3	4	5
	AND ANNUITY CONSIDERATIONS		Credit Life (Group	_		
		Ordinary	and Individual)	Group	Industrial	Total
1.	Life insurance					
	Annuity considerations					
	Deposit type continue tunius in the property of the property of the property of the property of the property of the property of the property of the property of the property of the property of the property of the property of the property of the property of the property of the property of the property of the property of the property of the property of the property of the property of the property of the property of the property of the property of the property of the property of the property of the property of the property of the property of the property of the property of the property of the property of the property of the property of the property of the property of the property of the property of the property of the property of the property of the property of the property of the property of the property of the property of the property of the property of the property of the property of the property of the property of the property of the property of the property of the property of the property of the property of the property of the property of the property of the property of the property of the property of the property of the property of the property of the property of the property of the property of the property of the property of the property of the property of the property of the property of the property of the property of the property of the property of the property of the property of the property of the property of the property of the property of the property of the property of the property of the property of the property of the property of the property of the property of the property of the property of the property of the property of the property of the property of the property of the property of the property of the property of the property of the property of the property of the property of the property of the property of the property of the property of the property of the property of the property of the property of the property of the property of the property of the property of the property of the property o		XXX		XXX	
	Other considerations					
5.	Totals (Sum of Lines 1 to 4)					
	DIRECT DIVIDENDS TO POLICYHOLDERS/REFUNDS TO MEMBERS					
	Life insurance:					
	6.1 Paid in cash or left on deposit					
	6.2 Applied to pay renewal premiums					
	6.3 Applied to provide paid-up additions or shorten the					
	endowment or premium-paying period					
	6.4 Other					
	6.5 Totals (Sum of Lines 6.1 to 6.4)					
	Annuities:					
	7.1 Paid in cash or left on deposit					
	7.2 Applied to provide paid-up annuities					
	7.3 Other					
	7.4 Totals (Sum of Lines 7.1 to 7.3)					
8.	Grand Totals (Lines 6.5 + 7.4)					
	DIRECT CLAIMS AND BENEFITS PAID					
	Death benefits					
	Annuity benefits					
	Surrender values and withdrawals for life contracts					
13.	Aggregate write-ins for miscellaneous direct claims and					
	benefits paid					
	All other benefits, except accident and health				-	
15.	Totals					
	DETAILS OF WRITE-INS					
1301.						
1302.					<b></b>	
1303.					ļļ.	
1398.	Summary of remaining write-ins for Line 13 from overflow					
					ļ	
1399.	Total (Lines 1301 through 1303 + 1398) (Line 13 above)					

				edit Life		_				
	0	rdinary	(Group a	nd Individual)	Group		Industrial		Total	
DIRECT DEATH	1	2	3	4	5 6		7 8		9	10
BENEFITS AND MATURED			No. of							
	No. of Pols.		Ind. Pols.&		No. of		No. of Pols.		No. of Pols.	
INCURRED	& Certifs.	Amount	Gr. Certifs.	Amount	Certifs.	Amount	& Certifs.	Amount	& Certifs.	Amount
16. Unpaid December 31, prior year										
17. Incurred during current										
year										
Settled during current year:	:									
18.1 By payment in full										
18.2 By payment on										
compromised claims				<u></u>	ļ <u></u> <u></u>	<u></u>				
18.3 Totals paid										
18.4 Reduction by			<b> </b>							
18.4 Reduction by compromise					ļ					
18.5 Amount rejected					ļ <b>.</b>	<b></b>				
18.6 Total settlements					ļ <del>.</del>					
19. Unpaid Dec. 31, current										
year (16 + 17 - 18.6)										
POLICY EXHIBIT					No. of Policies					
20. In force December 31,				(a)						
prior year					<u> </u>					
21. Issued during year					<u> </u>					
22. Other changes to in force (Net)										
23. In force December 31				(a)						
of current year										
a) Includes Individual Credit I	ife Insurance	e: prior year \$		,cl	irrent vear \$				•	

Includes Group Credit Life Insurance: Loans less than or equal to 60 months at issue, prior year \$ , current year \$ Loans greater than 60 months at issue BUT NOT GREATER THAN 120 MONTHS prior year \$ , current year \$ .... , current year \$ .....

## **ACCIDENT AND HEALTH INSURANCE**

Accie		·-/			
	1	2	3	4	5
			Policyholder Dividends		
			Paid, Refunds to		
		Direct Premiums	Members or Credited		Direct Losses
	Direct Premiums	Earned	on Direct Business	Direct Losses Paid	Incurred
24. Group policies (b)					
24.1 Federal Employees Health Benefits Plan premium (b)     24.2 Credit (Group and Individual)					
24.2 Credit (Group and Individual)			<u> </u>		
24.3 Collectively renewable policies/certificates (b)					
24.4 Medicare Title XVIII exempt from state taxes or fees					
Other Individual Policies:		/ I T L			
25.1 Non-cancelable (b)					
25.2 Guaranteed renewable (b)					
25.3 Non-renewable for stated reasons only (b)					
25.4 Other accident only					
25.5 All other (b)					
25.6 Totals (sum of Lines 25.1 to 25.5)					
26 Totals (Lines 24 + 24 1 + 24 2 + 24 3 + 24 4 + 25 6)			I		

indemnity only products

## **EXHIBIT OF LIFE INSURANCE**

	(\$000 Omitted for Amounts of Life Insurance) Industrial Ordinary Credit Life (Group and Individual) Group									
-			Ordina	/		·		Group		10
	1 Number of	Number Amount Number of of of		4 Amount of	5 6 Number of Individual Amount Policies and Group of		7 8		9 Amount of	Total Amount of
	Policies Insurance	Policies	Insurance	Certificates	Insurance	Policies	Certificates	Insurance	Insurance	
In force end of prior year			112,489	43 , 860 , 154			1	1,557	677 , 189	44 , 537 , 34
Issued during year			ļ		ļ			ļ		
Reinsurance assumed			ļ					ļļ		
Revived during year								ļ		
Increased during year (net)					ļ			ļ		
6. Subtotals, Lines 2 to 5								ļ		
Additions by dividends during year	XXX		XXX		XXX		XXX	XXX		
Aggregate write-ins for increases					ļļ			ļ		
9. Totals (Lines 1 and 6 to 8)			112,489	43 , 860 , 154			1	1,557	677 , 189	44 , 537 , 34
Deductions during year:										
10. Death			280	71,555			XXX	ļ1 ļ	250	71,80
11. Maturity			ļ		ļ		XXX	ļļ		
12. Disability			ļ		ļļ		XXX	ļ		
13. Expiry			<b></b>		ļ			ļļ		
14. Surrender								ļ		
15. Lapse			7 , 256	2,797,239				102	39,289	2,836,52
16. Conversion					l		XXX	XXX	XXX	
17. Decreased (net)					l			<u> </u>		
18. Reinsurance								<u> </u>		
19. Aggregate write-ins for decreases								1		
20. Totals (Lines 10 to 19)			7,536	2,868,794				103	39 , 539	2.908.33
21. In force end of year (b) (Line 9 minus Line 20)			104,953	40,991,360			1	1,454	637,650	41,629,01
22. Reinsurance ceded end of year	XXX		XXX		l XXX		XXX	XXX	·	
23. Line 21 minus Line 22	XXX		XXX	40,991,360	XXX	a)	XXX	XXX	637,650	41,629,01
DETAILS OF WRITE-INS				, ,					,	, ,
0801										
0802.					1			1		
0803.					1			1		
0898. Summary of remaining write-ins for Line 8 from overflow					1			1		
page										
0899. Totals (Lines 0801 through 0803 plus 0898) (Line 8 above)										
1901.								1		
1901.					·····			·		
1903.					·····			·		
1998. Summary of remaining write-ins for Line 19 from overflow page										
1999. Totals (Lines 1901 through 1903 plus 1998) (Line 19 above)  Life, Accident and Health Companies Only:										

Life, Acousent and Fleatin Companies Only.
(a) Group \$; Individual \$
Fraternal Benefit Societies Only:
(b) Paid-up insurance included in the final totals of Line 21 (including additions to certificates) number of certificates, Amount \$,
Additional accidental death benefits included in life certificates were in amount \$
If not, how are such expenses met?

## **EXHIBIT OF LIFE INSURANCE**

(\$000 Omitted for Amounts of Life Insurance) (Continued)

#### ADDITIONAL INFORMATION ON INSURANCE IN FORCE END OF YEAR

	<u>Industri</u> al		Ordinary	
	1	2	3	4
	I um et of Folice Amour	nt of Insurance N	Number of Policies	Amount of Insurance
24. Additions by dividends	X Y		XXX	
25. Other paid-up insurance	/ I <b>I L</b>			
26. Debit ordinary insurance	XXX	XXX		

#### ADDITIONAL INFORMATION ON ORDINARY INSURANCE

		uring Year in Line 2)	In Force End of Year (Included in Line 21)	
	1 2		3	4
Term Insurance Excluding Extended Term Insurance	Number of Policies	Amount of Insurance	Number of Policies	Amount of Insurance
27. Term policies-decreasing				
28. Term policies-other			104 , 953	40,991,360
29. Other term insurance-decreasing	XXX		XXX	
30. Other term insurance	XXX		XXX	
31. Totals, (Lines 27 to 30)			104,953	40,991,360
Reconciliation to Lines 2 and 21:				
32. Term additions	XXX		XXX	
33. Totals, extended term insurance	XXX	XXX		
34. Totals, whole life and endowment				
35. Totals (Lines 31 to 34)			104,953	40,991,360

#### CLASSIFICATION OF AMOUNT OF INSURANCE BY PARTICIPATING STATUS

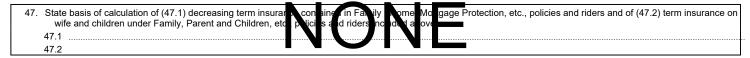
	Issued Do (included	uring Year in Line 2)	In Force End of Year (included in Line 21)	
	1 Non-Participating	2 Participating	3 Non-Participating	4 Participating
36. Industrial		' '	'	·
37. Ordinary				
38. Credit Life (Group and Individual)				
39. Group			637,650	
40. Totals (Lines 36 to 39)			41,629,010	

#### ADDITIONAL INFORMATION ON CREDIT LIFE AND GROUP INSURANCE

	Credi	t Life	Group		
	1	2	3	4	
	Number of Individual	Amount	Number	Amount	
	Policies and Group	of	of	of	
	( a tifica es	Insurance	Certificates	Insurance	
41. Amount of insurance included in Line 2 ceded to other companies	XX		XXX		
42. Number in force end of year if the number under shared groups is sourced.	JINL				
on a pro-rata basis		ХХХ		XXX	
43. Federal Employees' Group Life Insurance included in Line 21					
44. Servicemen's Group Life Insurance included in Line 21					
45. Group Permanent Insurance included in Line 21					



### BASIS OF CALCULATION OF ORDINARY TERM INSURANCE



#### POLICIES WITH DISABILITY PROVISIONS

	Industrial		Ordinary		Credit		Group	
	1	2	3 4		5	6	7 Number of	8
	Number of	Amount of	Number of	Amount of	Number of	Amount of	Certificate	Amount of
Disability Provision	Policies	Insurance	Policie	suran e	Policies	Insurance	s	Insurance
48. Waiver of Premium								
49. Disability Income			<b></b>					
50. Extended Benefits			XXx	XXX				
51. Other								
52. Total		(a)		(a)		(a)		(a)

 $<sup>\</sup>hbox{(a) See the Annual Audited Financial Reports section of the annual statement instructions.}\\$ 

# EXHIBIT OF NUMBER OF POLICIES, CONTRACTS, CERTIFICATES, INCOME PAYABLE AND ACCOUNT VALUES IN FORCE FOR SUPPLEMENTARY CONTRACTS, ANNUITIES, ACCIDENT & HEALTH AND OTHER POLICIES

SUPPLEMENTARY CONTRACTS								
	Ord	inary	Group					
	1	2	3	4				
	Involving Life	Not Involving Life	Involving Life	Not Involving Life				
	Contingencies	Contingencies	Contingencies	Contingencies				
1. In force end of prior year				ļ				
2. Issued during year				<b></b>				
3. Reinsurance assumed								
4. Increased during year (net)	. 7 / 1							
5. Total (Lines 1 to 4)								
Deductions during year:	$oldsymbol{ u}$ i N L							
6. Decreased (net)								
7. Reinsurance ceded								
8. Totals (Lines 6 and 7)								
9. In force end of year (line 5 minus line 8)								
10. Amount on deposit				(a)				
11. Income now payable								
12. Amount of income payable	(a)	(a)	(a)	(a)				

ANNUITIES								
	Ord	inary	G	roup				
	1	2	3	4				
	Immediate	Deferred	Contracts	Certificates				
In force end of prior year     Issued during year     Painty range good med								
Issued during year								
Reinsurance assumed								
Increased during year (net)								
5. Totals (Lines 1 to 4)								
Deductions during year:	<b>1</b>							
6. Decreased (net)								
Decreased (net)      Reinsurance ceded	J $I$ $N$ $L$							
8. Totals (Lines 6 and 7)								
9. In force end of year (line 5 minus line 8)								
Income now payable:								
10. Amount of income payable	(a)	XXX	XXX	(a)				
Deferred fully paid:								
11. Account balance	XXX	(a)	XXX	(a)				
Deferred not fully paid:								
12. Account balance	XXX	(a)	XXX	(a)				

		ACCIDENT AN	D HEALTH INSURAN	CE			
	Gr	oup	Cı	redit	Other		
	1 Certificates	2 Premiums in Force	3 Policies	4 Premiums in Force	5 Policies	6 Premiums in Force	
In force end of prior year     Issued during year							
3. Reinsurance assumed		XXX		XXX		XXX	
5. Totals (Lines 1 to 4)  Deductions during year:			<del>/   N L</del>	AAA		MAA	
Conversions      Decreased (net)		XXX	XXX	XXXXXXXXX	XXX	XXX	
8. Reinsurance ceded		XXX		XXX		XXX	
9. Totals (Lines 6 to 8) 10. In force end of year		XXX		XXX		XXX	
(line 5 minus line 9)		(a)		(a)		(a)	

DEPOSIT FUNDS AND DIVIDEND ACCUMULATIONS						
	1	2				
		Dividend				
	Deposit Funds	Accumulations				
	Contracts	Contracts				
1. In force end of prior year						
2. Issued during year						
Issued during year     Reinsurance assumed						
4. Increased during year (net)						
5. Totals (Lines 1 to 4)						
Deductions during year:						
6. Decreased (net)						
7. Reinsurance ceded						
8. Totals (Lines 6 and 7)						
9. In force end of year (line 5 minus line 8)						
10. Amount of account balance	(a)	(a)				

<sup>(</sup>a) See the Annual Audited Financial Reports section of the annual statement instructions.

## FORM FOR CALCULATING THE INTEREST MAINTENANCE RESERVE

Interest Maintenance Reserve	
	1 Amount
Reserve as of December 31, prior year	504,872
Current year's realized pre-tax capital gains/(losses) of \$148,403 transferred into the reserve net of taxes of \$ 31,165	
Adjustment for current year's liability gains/(losses) released from the reserve	
4. Balance before reduction for amount transferred to Summary of Operations (Line 1 + Line 2 + Line 3)	622,110
5. Current year's amortization released to Summary of Operations (Amortization, Line 1, Column 4)	128,837
6. Reserve as of December 31, current year (Line 4 minus Line 5)	493,273

Amortization									
	1	2	3	4					
Year of Amortization	Reserve as of December 31, Prior Year	Current Year's Realized Capital Gains/(Losses) Transferred into the Reserve Net of Taxes	Adjustment for Current Year's Liability Gains/(Losses) Released From the Reserve	Balance Before Reduction for Current Year's Amortization (Cols. 1+2+3)					
1. 2020	112,926	15,911		128,837					
2. 2021	102,897	32,633		135,531					
3. 2022		29 , 179		107 , 423					
4. 2023	51,396	21,341		72,737					
5. 2024		13,040		51,092					
6. 2025	35,430	4,509		39,939					
7. 2026	28 , 425	221		28,646					
8. 2027	21,071	175		21,246					
9. 2028		127		16,336					
10. 2029	11,301	76		11,377					
11. 2030	6,615	26		6,641					
12. 2031	2,305			2,305					
13. 2032									
14. 2033									
15. 2034									
16. 2035									
17. 2036									
18. 2037									
19. 2038									
20. 2039									
21. 2040									
22. 2041									
23. 2042									
24. 2043									
25. 2044									
26. 2045									
27. 2046									
28. 2047									
29. 2048									
30. 2049									
31. 2050 and Later									
32. Total (Lines 1 to 31)	504,872	117,238		622,110					

## 29

### ANNUAL STATEMENT FOR THE YEAR 2020 OF THE SOLBERG REINSURANCE COMPANY

## **ASSET VALUATION RESERVE**

	710021	Default Component		-	Equity Component		
	1 Other Than Mortgage Loans	2  Mortgage Loans	3 Total (Cols. 1+2)	4 Common Stock	5 Real Estate and Other Invested Assets	6 Total (Cols. 4+5)	7 Total Amount (Cols. 3+6)
Reserve as of December 31, prior year	187,691		187,691				
Realized capital gains/(losses) net of taxes-General Account							
Realized capital gains/(losses) net of taxes-Separate Accounts							
Unrealized capital gains/(losses) net of deferred taxes-General Account							
5. Unrealized capital gains/(losses) net of deferred taxes-Separate Accounts							
6. Capital gains credited/(losses charged) to contract benefits, payments or reserves							
7. Basic contribution	28,860		28,860				28,860
8. Accumulated balances (Lines 1 through 5 - 6 + 7)	216,551		216,551				
9. Maximum reserve	171,484		171,484				
10. Reserve objective	90,489		90,489				90,489
11. 20% of (Line 10 - Line 8)	(25,212)		(25,212)				(25,212)
12. Balance before transfers (Lines 8 + 11)	191,339		191,339				
13. Transfers							
14. Voluntary contribution							
15. Adjustment down to maximum/up to zero	(19,855)		(19,855)				(19,855)
16. Reserve as of December 31, current year (Lines 12 + 13 + 14 + 15)	171,484		171,484				171,484

# ASSET VALUATION RESERVE (Continued) BASIC CONTRIBUTION, RESERVE OBJECTIVE AND MAXIMUM RESERVE CALCULATIONS DEFAULT COMPONENT

			1	2	3	4	Basic	Contribution	Rese	erve Objective	Maxin	num Reserve
Line Num- ber	NAIC Designation	Description	Book/Adjusted Carrying Value	Reclassify Related Party Encumbrances	Add Third Party Encumbrances	Balance for AVR Reserve Calculations (Cols. 1+2+3)	5 Factor	6 Amount (Cols. 4x5)	7 Factor	8 Amount (Cols. 4x7)	9 Factor	10 Amount (Cols. 4x9)
		LONG-TERM BONDS		,		, ,				,		
1		Exempt Obligations		XXX	XXX	31.943.725						
2.1	1	NAIC Designation Category 1.A	7,188,492	ХХХ	XXX	7,188,492	0.0005	3,594	0.0016	11,502	0.0033	23,722
2.2	1	NAIC Designation Category 1.B		XXX	XXX	5,986,467	0 .0005	2,993	0.0016	9,578	0.0033	19,755
2.3	1	NAIC Designation Category 1.C		XXXL	XXX	3,061,807	0.0005	1,531	0.0016	4,899	0.0033	10 , 104
2.4	1	NAIC Designation Category 1.D	4,994,241	XXX	XXX	4,994,241	0.0005	2,497	0.0016	7,991	0.0033	16,481
2.5	1	NAIC Designation Category 1.E		XXX	XXX	5,543,796	0 .0005	2,772	0.0016	8,870	0 .0033	18,295
2.6	1	NAIC Designation Category 1.F		XXX	XXX	5,080,092	0.0005	2,540	0.0016		0.0033	16,764
2.7	1	NAIC Designation Category 1.G	1,393,880	XXX	XXX	1,393,880	0 .0005	697	0.0016	2,230	0.0033	4,600
2.8		Subtotal NAIC 1 (2.1+2.2+2.3+2.4+2.5+2.6+2.7)		XXX	XXX			16,624		53, 198		109,721
3.1	2	NAIC Designation Category 2.A	3,011,128	XXX	XXX	3,011,128	0 .0021	6,323	0 .0064	19,271	0 .0106 <b>.</b>	31,918
3.2	2	NAIC Designation Category 2.B		XXX	XXX		0 .0021	2,096	0.0064		0.0106	10,578
3.3	2	NAIC Designation Category 2.C	1,817,661	XXX	XXX	1,817,661	0.0021	3,817	0.0064	11,633	0.0106	19,267
3.4		Subtotal NAIC 2 (3.1+3.2+3.3)		XXX	XXX	5,826,717		12,236				61,763
4.1	3	NAIC Designation Category 3.A		XXX	XXX		0 .0099		0.0263		0.0376	
4.2	3	NAIC Designation Category 3.B		XXX	XXX		0 .0099		0.0263		0.0376	
4.3	3	NAIC Designation Category 3.C		XXX	XXX		0.0099		0.0263		0.0376	
4.4		Subtotal NAIC 3 (4.1+4.2+4.3)		ХХХ	XXX							
5.1	4	NAIC Designation Category 4.A		XXX	XXX		0.0245		0.0572		0.0817	
5.2	4	NAIC Designation Category 4.B		XXX	XXX		0.0245		0.0572		0.0817	
5.3	4	NAIC Designation Category 4.C		XXX	XXX		0.0245		0.0572		0.0817	
5.4		Subtotal NAIC 4 (5.1+5.2+5.3)		ХХХ	XXX							
6.1	5	NAIC Designation Category 5.A		XXX	XXX		0 .0630		0 . 1128		0 . 1880	
6.2	5	NAIC Designation Category 5.B		XXX	XXX		0.0630		0 . 1128		0 .1880	
6.3	5	NAIC Designation Category 5.C		XXX	XXX		0.0630		0.1128		0 . 1880	
6.4		Subtotal NAIC 5 (6.1+6.2+6.3)		XXX	XXX							
7	6	NAIC 6		XXX	XXX				0.2370		0.2370	
8		Total Unrated Multi-class Securities Acquired by Conversion		XXX	XXX		XXX		XXX		XXX	
9		Total Long-Term Bonds (1+2.8+3.4+4.4+5.4+6.4+7+8)	71,019,219	XXX	XXX	71,019,219	XXX	28,860	XXX	90,489	XXX	171,484
		PREFERRED STOCKS						·				
10	1	Highest Quality		XXXL	XXX	.1	0.0005		0.0016		0.0033	
11	2	High Quality		ХХХ	XXX		0.0021		0.0064		0.0106	
12	3	Medium Quality		XXX	XXX		0.0099		0.0263		0.0376	
13	4	Low Quality		XXX	XXX		0.0245		0.0572		0.0817	
14	5	Lower Quality		XXX	XXX		0.0630		0.1128		0.1880	
15	6	In or Near Default		XXX	XXX				0.2370		0.2370	
16		Affiliated Life with AVR		XXX	XXX						· · · · · · · · · · · · · · · · · · ·	
17		Total Preferred Stocks (Sum of Lines 10 through 16)		XXX	XXX		XXX		XXX		XXX	

## رب

# ASSET VALUATION RESERVE (Continued) BASIC CONTRIBUTION, RESERVE OBJECTIVE AND MAXIMUM RESERVE CALCULATIONS DEFAULT COMPONENT

			1	2	3	4	Basi	c Contribution	Rese	rve Objective	Maxim	um Reserve
			·	_	ŭ	'	5	6	7	8	9	10
Line						Balance for AVR						
Num- ber	NAIC Designation	Description	Book/Adjusted Carrying Value	Reclassify Related Party Encumbrances	Add Third Party Encumbrances	Reserve Calculations (Cols. 1+2+3)	Factor	Amount (Cols. 4x5)	Factor	Amount (Cols. 4x7)	Factor	Amount (Cols. 4x9)
Dei	Designation	SHORT-TERM BONDS	Carrying value	Faity Eliculibratices	Liicumbrances	(Cois. 1+2+3)	i actor	(COIS. 4X3)	i actor	(0015. 477)	1 actor	(0015. 489)
18		Exempt Obligations		l xxx	XXX							
19.1	1	NAIC Designation Category 1.A		XXX	XXX	··	0.0005		0.0016		0.0033	
19.2	1	NAIC Designation Category 1.A		XXX	XXX	<u> </u>	0.0005		I0.0016l		0.0033	
19.3	1	NAIC Designation Category 1.C		XXX	XXX	<u> </u>	0.0005		0.0016		0.0033	
19.4	i	NAIC Designation Category 1.0		XXX	XXX		0.0005		0.0016		0.0033	
19.5	1	NAIC Designation Category 1.E		XXX	XXX		0.0005		I0.0016I		10.0033	
19.6	i	NAIC Designation Category 1.F		XXX	XXX		0.0005		10.0016		0.0033	
19.7	i	NAIC Designation Category 1.G		XXX	XXX		0.0005		0.0016		0.0033	
19.8	•	Subtotal NAIC 1 (19.1+19.2+19.3+19.4+19.5+19.6+19.7)		XXX	XXX				T		T	
20.1	2	NAIC Designation Category 2.A		ХХХ	XXX		0.0021		0.0064		0.0106	
20.2	2	NAIC Designation Category 2.B		XXX	XXX		0.0021		0.0064		0.0106	
20.3	2	NAIC Designation Category 2.C		ХХХ	XXX		0.0021		0.0064		0.0106	
20.4		Subtotal NAIC 2 (20.1+20.2+20.3)		XXX	XXX							
21.1	3	NAIC Designation Category 3.A		XXX	XXX		0 .0099		0.0263		0.0376	
21.2	3	NAIC Designation Category 3.B		.lxxx	XXX		0 .0099		0.0263		0.0376	
21.3	3	NAIC Designation Category 3.C		XXX	XXX		0 .0099		0.0263		0.0376	
21.4		Subtotal NAIC 3 (21.1+21.2+21.3)		XXX	XXX						ļļ.	
22.1	4	NAIC Designation Category 4.A		ХХХ	XXX		0.0245		0.0572		0.0817	
22.2	4	NAIC Designation Category 4.B		XXX	XXX		0.0245		0.0572		0.0817	
22.3	4	NAIC Designation Category 4.C		XXX	XXX		0.0245		0.0572		0.0817	
22.4		Subtotal NAIC 4 (22.1+22.2+22.3)		ХХХ	XXX							
23.1	5	NAIC Designation Category 5.A		ХХХ	XXX		0 .0630		0.1128		0 . 1880	
23.2	5	NAIC Designation Category 5.B		XXX	XXX		0.0630		0.1128		0 . 1880	
23.3	5	NAIC Designation Category 5.C		ХХХ	XXX		0.0630		0.1128		0.1880	
23.4		Subtotal NAIC 5 (23.1+23.2+23.3)		ХХХ	XXX							
24	6	NAIC 6		XXX	XXX				0.2370		0.2370	
25		Total Short-Term Bonds (18+19.8+20.4+21.4+22.4+23.4+24)		XXX	XXX		XXX		XXX		XXX	
		DERIVATIVE INSTRUMENTS										
26		Exchange Traded		XXX	XXX		0 .0005		0.0016		0.0033	
27	1	Highest Quality		XXX	XXX		0 .0005		.l0.0016		0.0033	
28	2	High Quality		XXX	XXX		0.0021		0.0064		. <b>.</b> 0.0106	
29	3	Medium Quality		ХХХ	XXX		0.0099		0.0263		0.0376	
30	4	Low Quality		XXX	XXX		0.0245		0.0572		0.0817	
31	5	Lower Quality	ļ	ХХХ	XXX		0 .0630		0 . 1128		0 . 1880	
32	6	In or Near Default		XXX	XXX				0.2370		0.2370	
33		Total Derivative Instruments		XXX	XXX		XXX		XXX		XXX	
34		Total (Lines 9 + 17 + 25 + 33)	71,019,219	XXX	XXX	71,019,219	XXX	28,860	XXX	90,489	XXX	171,484

## ζ

# ASSET VALUATION RESERVE (Continued) BASIC CONTRIBUTION, RESERVE OBJECTIVE AND MAXIMUM RESERVE CALCULATIONS DEFAULT COMPONENT

			1	2	3	4	Basic	Contribution	Rese	rve Objective	Maxim	um Reserve
							5	6	7	8	9	10
Line						Balance for AVR						
Num-	NAIC		Book/Adjusted	Reclassify Related	Add Third Party	Reserve Calculations		Amount		Amount		Amount
ber	Designation	Description	Carrying Value	Party Encumbrances	Encumbrances	(Cols. 1+2+3)	Factor	(Cols. 4x5)	Factor	(Cols. 4x7)	Factor	(Cols. 4x9)
		MORTGAGE LOANS										
		In Good Standing:										
35		Farm Mortgages - CM1 - Highest Quality			XXX		0 .0011		0.0057		0.0074	
36		Farm Mortgages - CM2 - High Quality			XXX		0.0040		0.0114		0.0149	
37		Farm Mortgages - CM3 - Medium Quality			XXX	<b></b>	0 .0069	•	0.0200		0.0257	
38		Farm Mortgages - CM4 - Low Medium Quality			XXX		0 .0120		0.0343		0.0428	
39		Farm Mortgages - CM5 - Low Quality			XXX	ļ	0 .0183		0.0486		0.0628	
40		Residential Mortgages - Insured or Guaranteed			XXX		0 .0003		0.0007		0.0011	
41		Residential Mortgages - All Other			XXX	<b></b>	0 .0015	•	0.0034		0.0046	
42		Commercial Mortgages - Insured or Guaranteed			XXX		0 .0003		0.0007		0.0011	
43		Commercial Mortgages - All Other - CM1 - Highest Quality			XXX	. <b>.</b>	0 .0011		0.0057		0.0074	
44		Commercial Mortgages - All Other - CM2 - High Quality			XXX	<b></b>	0 .0040		0.0114		0.0149	
45		Commercial Mortgages - All Other - CM3 - Medium Quality			XXX		0.0069		0.0200		0.0257	
46		Commercial Mortgages - All Other - CM4 - Low Medium Quality			XXX		0.0120		0.0343		0.0428	
47		Commercial Mortgages - All Other - CM5 - Low Quality			XXX	ļ	0 .0183		0.0486		0.0628	
		Overdue, Not in Process:										
48		Farm Mortgages			XXX		0 .0480		0.0868		0.1371	
49		Residential Mortgages - Insured or Guaranteed			XXX		0.0006		0.0014		0.0023	
50		Residential Mortgages - All Other			XXX	ļ	0.0029		0.0066		0.0103	
51		Commercial Mortgages - Insured or Guaranteed			XXX	<b>.</b>	0 .0006		0.0014		0.0023	
52		Commercial Mortgages - All Other			XXX		0 .0480		0.0868		0.1371	
		In Process of Foreclosure:									1	
53		Farm Mortgages			XXX	ļ			0 . 1942		0.1942	
54		Residential Mortgages - Insured or Guaranteed			XXX				0.0046		0.0046	
55		Residential Mortgages - All Other			XXX				0.0149		0.0149	
56		Commercial Mortgages - Insured or Guaranteed			XXX	ļ			0.0046		0.0046	
57		Commercial Mortgages - All Other			XXX				0.1942		0.1942	
58		Total Schedule B Mortgages (Sum of Lines 35 through 57)			XXX		XXX		XXX		XXX	
59		Schedule DA Mortgages			XXX		0.0034		0.0114		0.0149	
60		Total Mortgage Loans on Real Estate (Lines 58 + 59)			XXX		XXX		XXX		XXX	

AVR - Equity Component

## NONE

Asset Valuation Reserve RSA

**NONE** 

Schedule F - Claims

NONE

Schedule H - Part 1

**NONE** 

Schedule H - Part 2

**NONE** 

Schedule H - Part 3

NONE

Schedule H - Part 4

**NONE** 

Schedule H - Part 5 - Health Claims

**NONE** 

## **SCHEDULE S - PART 1 - SECTION 1**

Reinsurance Assumed Life Insurance, Annuities, Deposit Funds and Other Liabilities

			Without Life or Disability Contingencies	s, and Related Benefit	s Listed by Reir	sured Compa	any as of December	31, Current Year				
1	2	3	4	5	6	7	8	9	10	11	12	13
NAIC			Name		Type of	Type of	Amount of			Reinsurance	Modified	
Company	ID	Effective	of	Domiciliary	Reinsurance	Business	In Force			Payable on Paid	Coinsurance	Funds Withheld
Code	Number	Date	Reinsured	Jurisdiction	Assumed	Assumed	at End of Year	Reserve	Premiums	and Unpaid Losses	Reserve	Under Coinsurance
		s - U.S Captiv		- Carroa Caro	, 100411104	, 100411104	ut Ella ol 1 oai	1.000.10		and onpaid 200000	. 1000. 10	Tonas Comountaines
	ount - Affiliates		•									
66044	46-0164570	12/31/2011	IMIDLAND NATL LIFE INS CO	I IA	COFW/I	XXXL	25.079.975.196	540.542.585	55,630,180			191,472,492
66974	36 - 2428931	12/31/2011	MIDLAND NATL LIFE INS CO	I A	COFW/I	XXXL	25,079,975,196 16,549,034,852	540,542,585 396,437,854	38,992,940			142,698,443
0299999 -		- Affiliates - U.	S Other		•		41,629,010,048	936,980,439	94,623,121			334,170,935
0399999 -	General Account	- Affiliates - U.	S Total				41,629,010,048	936,980,439	94,623,121			334,170,935
General Acco	ount - Affiliates	- Non-U.S Cap	otive				•			· · · · · · · · · · · · · · · · · · ·		
General Acco	ount - Affiliates	- Non-U.S Oth	ner									
		- Affiliates - To					41,629,010,048	936,980,439	94,623,121			334,170,935
		ites - U.S. Non-Af										
		ates - Non-U.S. N										
		- Total General A					41,629,010,048	936,980,439	94,623,121			334,170,935
		es - U.S Capti					•					
		es - U.S Other										
		es - Non-U.S (										
		es - Non-U.S 0										
		liates - U.S. Nor										
		liates - Non-U.S.										
2399999 -	Total U.S. (Sum	of 0399999, 08999	99, 1499999 and 1999999)				41,629,010,048	936,980,439	94,623,121			334,170,935
		ļ								ļ		ļ
	·····											
	·····									<del> </del>		+
										<del> </del>		<del> </del>
										†		
	•••••											
	· · · · · · · · · · · · · · · · · · ·											
		ļ										
		ļ								ļ		ļ
										ļ		
		<del> </del>								<del> </del>		<del> </del>
	·····									·····		
	·····	·····								†		·
		İ					İ			† · · · · · · · · · · · · · · · · · · ·		1
		İ					1			İ		1
	·····											
9999999	Totals						41,629,010,048	936.980.439	94,623,121			334.170.935

Schedule S - Part 1 - Section 2

NONE

Schedule S - Part 2

**NONE** 

Schedule S - Part 3 - Section 1

**NONE** 

Schedule S - Part 3 - Section 2

**NONE** 

Schedule S - Part 4

**NONE** 

Schedule S - Part 5

NONE

Schedule S - Part 6

**NONE** 

## **SCHEDULE S - PART 7**

Restatement of Balance Sheet to Identify Net Credit For Ceded Reinsurance 2 As Reported Restatement Restated Adjustments (gross of ceded) ASSETS (Page 2, Col. 3) ..86,465,785 .86,465,785 1. Cash and invested assets (Line 12) .. 2. Reinsurance (Line 16) .338,644,754 ..(338,644,754) 3. Premiums and considerations (Line 15) XXX .338,644,754 .338,644,754 4. Net credit for ceded reinsurance 605 383 795 605.383.795 5. All other admitted assets (balance) . .1,030,494,334 .1,030,494,334 6. Total assets excluding Separate Accounts (Line 26) 7. Separate Account assets (Line 27) ... 1.030.494.334 1,030,494,334 8. Total assets (Line 28) LIABILITIES, CAPITAL AND SURPLUS (Page 3) 936,980,439 .936,980,439 9. Contract reserves (Lines 1 and 2) 10. Liability for deposit-type contracts (Line 3) ... 11. Claim reserves (Line 4) 12. Policyholder dividends/member refunds/reserves (Lines 5 through 7) 13. Premium & annuity considerations received in advance (Line 8) . 14. Other contract liabilities (Line 9) .493,273 .493,273 15. Reinsurance in unauthorized companies (Line 24.02 minus inset amount) 16. Funds held under reinsurance treaties with unauthorized reinsurers (Line 24.03 minus inset 17. Reinsurance with Certified Reinsurers (Line 24.02 inset amount). 18. Funds held under reinsurance treaties with Certified Reinsurers (Line 24.03 inset amount). 633,300 633,300 19. All other liabilities (balance) .938,107,012 .938,107,012 20. Total liabilities excluding Separate Accounts (Line 26) .. 21. Separate Account liabilities (Line 27) .... .938,107,012 .938, 107, 012 22. Total liabilities (Line 28) 23. Capital & surplus (Line 38). 92,387,323  $\chi\chi\chi$ 92,387,323 1,030,494,334 24. Total liabilities, capital & surplus (Line 39) 1,030,494,334 NET CREDIT FOR CEDED REINSURANCE 25. Contract reserves ... 26. Claim reserves .. 27. Policyholder dividends/reserves .. 28. Premium & annuity considerations received in advance. 29. Liability for deposit-type contracts... 30. Other contract liabilities 338,644,754 31. Reinsurance ceded assets 32. Other ceded reinsurance recoverables. 33. Total ceded reinsurance recoverables .338,644,754 34. Premiums and considerations 35. Reinsurance in unauthorized companies . 36. Funds held under reinsurance treaties with unauthorized reinsurers. 37. Reinsurance with Certified Reinsurers. 38. Funds held under reinsurance treaties with Certified Reinsurers...

338.644.754

39. Other ceded reinsurance payables/offsets ...40. Total ceded reinsurance payable/offsets ....

41. Total net credit for ceded reinsurance

### SCHEDULE T—PREMIUMS AND ANNUITY CONSIDERATIONS (b)

Direct Business Only Life Contracts Accident and Health Insurance Premiums, Including Policy, Membership and Other Fe Total Columns 2 through 5 (b) Life Insurance Premiums Active Annuity Consideration Other Deposit - Type (a) Alabama .. AL 2. Alaska . ΑK Arizona Δ7 Ν AR .N. Arkansas California CA Colorado CO .N. N. Connecticut .CT Delaware DE .N. District of Columbia DC 10. Florida Ν Georgia GA .N. 12. Idaho ID .N.. 14. Illinois IL 15. Indiana INI Ν 16. lowa .. ΙA 17. KS Ν 18. Kentucky ΚY .N.. 19. Louisiana LA 20. Maine ME Ν 21. 22. Maryland N. MD Massachusetts MA Michigan MI. .N.. 24. Minnesota 25. Mississippi . MS N 26. Missouri . МО 27. Montana мт Ν 28. Nebraska NE .N.. 29. Nevada. New Hampshire NH Ν. 31. New Jersey NJ 32. New Mexico MM N 33. New York . NY .N.. 34. North Dakota ND N 36. Ohio . ОН 37. Oklahoma OK Ν 38. Oregon .. OR .N. 39. Rhode Island RI .N. 41. South Dakota SD Ν 43. Tennessee .. TN 44. Texas . TX N 45. Utah .. UT .N. 46. Vermont . 47. Virginia , VA Ν 48. Washington WA 49. West Virginia ۱۸/۱ N 50. Wisconsin. WI .N.. 51. WY N. Wyoming American Samoa AS Ν 53. GU. Guam .. Puerto Rico PR. Ν 55. US Virgin Islands. .VI . 56. Northern Mariana Islands... MP Canada, CAN .N.. 58 Aggregate Other Alien ...... 59. Subtotal XXX Subtotal
Reporting entity contributions for employee
benefits plans
Dividends or refunds applied to purchase paid-up
additions and annuities
Dividends or refunds applied to shorten
endowment or premium paying period
Premium or annuity considerations waived under
disability or other contract provisions 90. XXX 91. XXX XXX. ХХХ. Aggregate other amounts not allocable by State XXX ХХХ. Totals (Direct Business) . 96. Plus reinsurance assumed XXX. .94.623.121 .94.623.121 .94,623,121 Totals (All Business). XXX. .94,623,121 98. XXX. Less reinsurance ceded 99. (c) ХХХ 94,623,121 94,623,121 Totals (All Business) less Reinsurance Ceded DETAILS OF WRITE-INS XXX. 58002. XXX 58003 XXX. 58998. Summary of remaining write-ins for Line 58 from XXX. 58999 XXX 9401 .XXX.. 9402 XXX 9403 XXX. 9498. Summary of remaining write-ins for Line 94 from XXX. 9499 XXX

(a) Active Status Counts	
L – Licensed or Chartered – Licensed insurance carrier or domiciled RRG	R – Registered – Non-domiciled RRGs
E – Eligible – Reporting entities eligible or approved to write surplus lines in the state (other than their state of	
domicile – See DSLI)	. Q – Qualified – Qualified or accredited reinsurer
N – None of the above – Not allowed to write husiness in the state	

<sup>(</sup>b) Explanation of basis of allocation by states, etc., of premiums and annuity considerations All premiums are reinsurance assumed and does not require an allocation by state. (c) Column 4 should balance with Exhibit 1, Lines 6.4, 10.4 and 16.4, Cols. 8, 9 and 10, or with Schedule H, Part 1, Column 1, Line 1 indicate which; Exhibit 1.

# SCHEDULE T – PART 2 INTERSTATE COMPACT – EXHIBIT OF PREMIUMS WRITTEN Allocated By States and Territories

		Allocati	ed By States and Terr		siness Only		
States, Etc.		1 Life (Group and Individual)	2 Annuities (Group and Individual)	3 Disability Income (Group and Individual)	4 Long-Term Care (Group and Individual)	5 Deposit-Type Contracts	6 Totals
1. Alabama	AL						
2. Alaska	AK						
3. Arizona	AZ						
4. Arkansas	AR						
5. California	CA						
6. Colorado	CO						
7. Connecticut	CT						
8. Delaware							
9. District of Columbia	DC						
10. Florida	FL						
11. Georgia	GA						
12. Hawaii	HI						
13. Idaho	ID						
14. Illinois	IL						
15. Indiana	N						
16. lowa	JA						
17. Kansas	KS						
18. Kentucky	KY						
19. Louisiana	LA						
20. Maine	ME						
21. Maryland	MD						
22. Massachusetts							
23. Michigan							
•	MN						
25. Mississippi							
26. Missouri							
27. Montana							
28. Nebraska							
29. Nevada				• • • • • • • • • • • • • • • • • • • •			
30. New Hampshire							
31. New Jersey							
32. New Mexico							
33. New York							
34. North Carolina	ND						
35. North Dakota							
36. Ohio							
37. Oklahoma							
38. Oregon					-		
39. Pennsylvania							
40. Rhode Island			·			l	
41. South Carolina			·			·	
42. South Dakota							
43. Tennessee	TN						
	TX		·				
45. Utah			<del> </del>				
46. Vermont	VT		-				
47. Virginia			-				
48. Washington							
49. West Virginia							
50. Wisconsin			ļ			ļ	
51. Wyoming						ļ	
52. American Samoa							
53. Guam	GU						
54. Puerto Rico	PR						
55. US Virgin Islands	VI						
56. Northern Mariana Islands	MP						
57. Canada	CAN						
58. Aggregate Other Alien	TO						
59. Totals	1		1	1		I	1

NAME	Federal ID Number	NAIC Co. Code	Domicile	Footnot
Sammons Enterprises, Inc. ESOT				
Sammons Enterprises, Inc.				
Consolidated Investment Services, Inc.				
Constitution, LLC				
Community Investments, Inc.				
Nextgen Re Holdings, LLC				
Sammons Corporation				
Sammons Financial Group, Inc.				
Sammons Securities, Inc.				
Sammons Financial Network, LLC				
Midland National Life Insurance Company	46-0164570	66044	IA	
MNL Reinsurance Company	27-4013872		IA	
Solberg Reinsurance Company	61-1583842		IA	
Canal Reinsurance Company	84-3081181		IA	
My Financial Freedom LLC	30-1012500			
North American Company for Life and Health Insurance	36-2428931	66974	IA	
Sammons Institutional Group, Inc.				
Property Disposition, Inc.				
Westown Financial LLC	61-1863087			
Sammons Industrial, Inc.				
Briggs International, Inc.				
Sync Storage Solutions, Inc.				
Industrial US Holdings, Inc.				
Briggs Equipment, Inc.				
Controladora Briggs de Mexico, S. de R.L. de C.V.				
Forklift Operations de Mexico, S.A. de C.V.				
Mexcolift Servicios de Personnel, S. de R.L. de C.V.				
Montacargas Yale de Mexico, S.A. de C.V.				
Briggs Equipment, S.A. de C.V.				

NAME		Federal ID Number	NAIC Co. Code	Domicile	Footnote
	Briggs Equipment Mexico, Inc.  Controladora Briggs de Mexico S. de R.L. de C.V.  Forklift Operations de Mexico, S.A. de C.V.  Mexcolift Servicios de Personnel, S. de R.L. de C.V.				
	Montacargas Yale de Mexico, S.A. de C.V.				
	Briggs Equipment, S.A. de C.V.				
	SitePro Rentals, Inc.				
	Briggs UK Holdings, Inc.				
	Briggs Equipment UK Limited  Hitec Lift Trucks Limited				
	BE Finance Limited				
	Briggs Equipment Ireland Limited				
	Balloo Hire Centre Limited				
	Northern Forklift (Scotland) Limited				
	Hiremech Holdings Limited				
	Hiremech Limited				
	AmeyBriggs Services Holding Limited				
	AmeyBriggs Services Limited				
	GFL Holdings Limited				
	Gwynedd Forklifts Limited				
	GFL Access Limited				
	Sammons Infrastructure, Inc.				
	550 Capital, Inc.				
	Sammons CAES Holdings, LLC				
	DC Solutions LLC				
	Pathfinder Renewable Wind Energy, LLC				
	Sammons Energy Storage Holdings LLC				
	Range Energy Storage Systems LLC				
	DS Energy Storage Systems LLC				

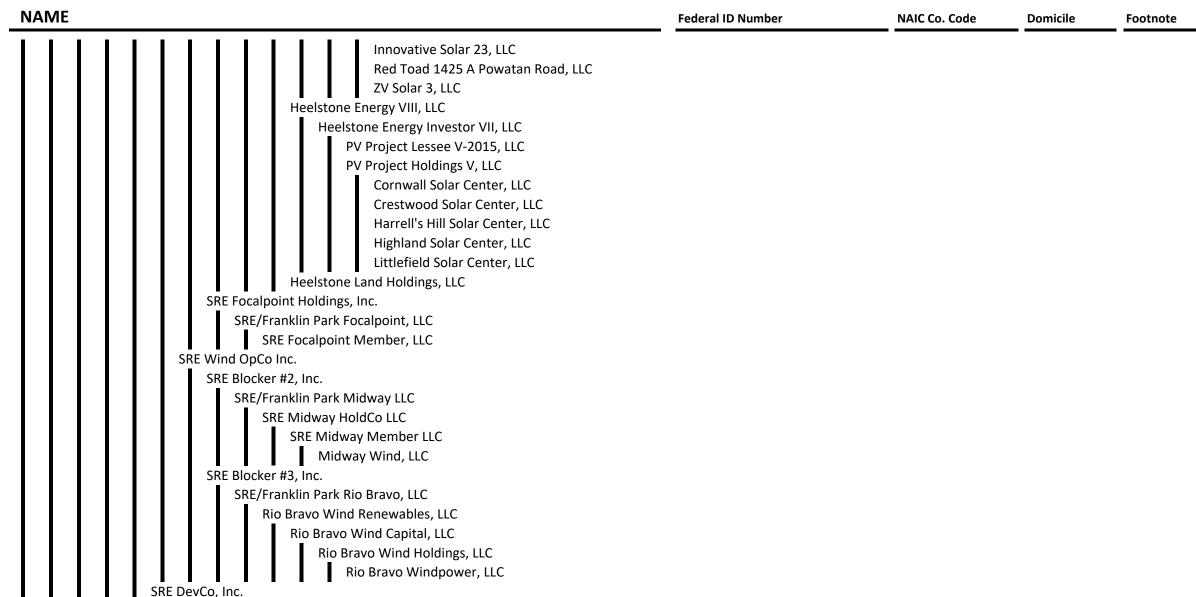
NAME		Federal ID Number	NAIC Co. Code	Domicile	Footnote
NAME	Laramie Wind LLC  Pathfinder Power Transmission LLC Whirlwind 1, LLC Pathfinder-Zephyr Wind, LLC  Sammons Renewable Energy Holdings, Inc.  SRE OpCo, Inc.  SRE Solar OpCo, Inc.  SRE Blocker #1, Inc.  SRE/Franklin Park Utility Solar 1, LLC  Heelstone Energy, LLC  Dement Farm, LLC Duplin Solar II, LLC North Carolina Solar III, LLC Raeford Farm, LLC Heelstone Energy II, LLC ABV Holdings, LLC ABV Holdings, LLC Van Slyke Solar Center, LLC Van Slyke Solar Center, LLC Heelstone Energy III, LLC  SRK Holdings, LLC  Kenansville Solar Farm, LLC Red Hill Solar Center, LLC Red Hill Solar Center, LLC Red Hill Solar Center, LLC Red Hill Solar Center, LLC Red Hill Solar Center, LLC Red Hill Solar Center, LLC Red Hill Solar Center, LLC Red Hill Solar Center, LLC Red Hill Solar Center, LLC Red Hill Solar Center, LLC Red Hill Solar Center, LLC Red Hill Solar Center, LLC Red Hill Solar Center, LLC Red Hill Solar Center, LLC Red Hill Solar Center, LLC Red Hill Solar Center, LLC Red Hill Solar Center, LLC Red Hill Solar Center, LLC Red Hill Solar Center, LLC Red Hill Solar Center, LLC Red Hill Solar Center, LLC Red Hill Solar Center, LLC Red Hill Solar Center, LLC	Federal ID Number	NAIC Co. Code	Domicile	Footnote
	SRK Holdings, LLC Kenansville Solar Farm, LLC				
	Heelstone Energy IV, LLC				

ME		Federal ID Number	NAIC Co. Code	Domicile	Footnote
	Heelstone Energy Investor III, LLC				
	PV Project Holdings I, LLC				
	BRE NC Solar 1, LLC				
	Shelby Randolph Road Solar I, LLC				
	Lafayette Solar I, LLC				
	Rockingham Solar, LLC				
	SID Solar I, LLC				
	York Road Solar I, LLC				
	PV Project Lessee I, LLC				
	PV Project Holdings I, LLC				
	BRE NC Solar 1, LLC				
	Shelby Randolph Road Solar I, LLC				
	Lafayette Solar I, LLC				
	Rockingham Solar, LLC				
	SID Solar I, LLC				
111111	York Road Solar I, LLC				
	Heelstone Energy V, LLC				
	Heelstone Energy Investor IV, LLC				
	PV Project Holdings II, LLC				
	Aspen Solar, LLC				
	Balsam Solar, LLC				
	Cedar Solar, LLC				
	Elm Solar, LLC				
	Sweetgum Solar, LLC				
	PV Project Lessee II, LLC				
	PV Project Lessee II, LLC  PV Project Holdings II, LLC				
111111	Aspen Solar, LLC				
	Balsam Solar, LLC Cedar Solar, LLC				

IAME		Federal ID Number	NAIC Co. Code	Domicile	Footnote
T I I I I I I	Elm Solar, LLC		_		· ·
	Sweetgum Solar, LLC				
	Heelstone Energy VI, LLC				
	Heelstone Energy Investor V, LLC				
	PV Project Holdings III, LLC				
	Morgan Farm, LLC				
	Laurinburg Solar, LLC				
	Nashville Farms, LLC				
	ESA Newton Grove 1 NC, LLC				
	ESA Selma NC 1, LLC				
	ESA Smithfield 1 NC, LLC				
	PV Project Lessee III, LLC				
	PV Project Holdings III, LLC				
	Morgan Farm, LLC				
	Laurinburg Solar, LLC				
11111	Nashville Farms, LLC				
	ESA Newton Grove 1 NC, LLC				
	ESA Selma NC 1, LLC				
	ESA Smithfield 1 NC, LLC				
	Heelstone Energy VII, LLC				
	Heelstone Energy Investor VI, LLC				
11111	PV Project Holdings IV, LLC				
	Durham Solar, LLC				
	Innovative Solar 23, LLC				
	Red Toad 1425 A Powatan Road, LLC				
	ZV Solar 3, LLC				
	PV Project Lessee IV, LLC				
	PV Project Holdings IV, LLC				
	Durham Solar, LLC				

## SCHEDULE Y - INFORMATION CONCERNING ACTIVITIES OF INSURER MEMBERS OF A HOLDING COMPANY GROUP PART 1 - ORGANIZATIONAL CHART

STATEMENT AS OF December 31, 2020



AME		Federal ID Number	NAIC Co. Code	Domicile	Footnote
	SRE Hydro DevCo, Inc.				
111	SRE/Franklin Park Hydro Canada-1, LLC				
111	Sammons Renewable Energy Canada Holdings Inc.				
111	SRE Hydro Canada Corp				
111	SRE Hydro Canada General Services Ltd.				
111	Clemina Hydro Power LP				
111	Clemina Hydro Power GP Ltd.				
111	Clemina Hydro Power LP				
111	Serpentine Hydro Power LP				
111	Serpentine Hydro Power GP Ltd.				
111	Serpentine Hydro Power LP				
111	Columbia Mountains Power LP				
111	Columbia Mountains Power GP Ltd.				
111	Columbia Mountains Power LP				
	English Hydro Power GP Ltd.				
111	English Hydro Power LP				
111	Fosthall Creek Power LP				
111	SRE Blocker #4, Inc.				
111	SRE Blocker #5, Inc.				
111	SRE Blocker #6, Inc.				
111	SRE Blocker #7, Inc.				
111	SRE Blocker #8, Inc.				
111	PR Holdings, Inc.				
111	Pathfinder Ranches, LLC				
111	Sweetwater River Conservancy, LLC				
111	Sweetwater River Conservancy Greater Sage-Grouse Habitat Bank,	LLC			
	Sweetwater River Conservancy Bald and Golden Eagle Bank, LLC				
111	Sweetwater River Conservancy Stream and Riparian Bank, LLC				
	Pathfinder Land and Ranch Management, LLC				

IAME		Federal ID Number	NAIC Co. Code	Domicile	Footnote
1 1 1 1	Pathfinder Bison Bend, LLC				
	Wooden Rifle Grazing Association, LLC				
	Pathfinder Buzzard Bird Ranch, LLC				
	Two Crosses Grazing Association, LLC				
	Pathfinder Cardwell Access Ranch, LLC				
	Wooden Rifle Grazing Association, LLC				
	Pathfinder Cardwell Ranch, LLC				
	Wooden Rifle Grazing Association, LLC				
	Pathfinder Dumbell Ranch, LLC				
	Beulah Belle Grazing Association, LLC				
	Pathfinder Miracle Mile Ranch, LLC				
	Two Crosses Grazing Association, LLC				
	Pathfinder Pathfinder Ranch, LLC				
	Two Crosses Grazing Association, LLC				
	Pathfinder Perkins Ranch, LLC				
	Wooden Rifle Grazing Association, LLC				
	Pathfinder Sand Creek, LLC				
	Two Crosses Grazing Association, LLC				
	Pathfinder Stewart Creek Ranch, LLC				
	Stewart Creek Grazing Association, LLC				
	Pathfinder Sun Ranch, LLC				
	Stewart Creek Grazing Association, LLC				
	Pathfinder Two Iron Ranch, LLC				
	Wooden Rifle Grazing Association, LLC				
Sammo	ns Equity Alliance, Inc.				
	mpatriot Capital, Inc.				
	CCE Funding LLC				
	K2 Development, LLC				
	ASG Mortgage Investors, LLC				

NAME		Federal ID Number	NAIC Co. Code	Domicile	Footnote
1111	DBI/ASG Advisors, LP				
	DBI/ASG Mortgage Acquisition Fund I, LP				
	CCI Historic, Inc.				
	Village Green Consolidated LLC				
	Albion Residential LLC				
	Albion Construction LLC				
	Albion Columbus 1, LLC				
	Albion Columbus Investors 1, LLC				
	Albion WM 1, LLC				
	Albion at Evanston Investors I, LLC				
	Albion at Evanston, LLC				
	Albion at Oak Park Member, LLC				
	Albion at Oak Park Investors I, LLC				
	Albion at Oak Park, LLC				
	Albion DeVille Member LLC				
	Albion at Beachwood LLC				
	Beachwood Apartments LLC				
	Albion at Parklane GP, LLC				
	Albion at Parklane Limited Partner, LLC				
	Pent House Associates				
	Albion at Highland Park, LLC				
	AJ Highland Park Investors, LLC				
	Albion Jacobs Highland Park, LLC				
	Albion at New Forum Member, LLC				
	New Forum Apartments JV Investors, LLC				
	New Forum Owner LLC				
	Albion in the Gulch Member, LLC				
	Albion in the Gulch Investors, LLC				
	Albion in the Gulch, LLC				

NAME		Federal ID Number	NAIC Co. Code	Domicile	Footnote
<del></del>	Albion at Renaissance Place, LLC				
	AJ Renaissance Place Investors, LLC				
	Albion Jacobs Renaissance Place, LLC				
1111	VGH/Dallas LLC				
	Village Green Holding LLC				
	Village Green Management Company LLC				
	Village Green Communications LLC				
	V-Suites LLC				
1111	Southside Works Holding LLC				
	Southside Works City Apartments LLC				
	LAV MP Holding, LLC				
	Morrow Park City Apartments LLC				
	Morrow Park Holding LLC				
	VG Morrow Park Capital LLC				
	Morrow Park City Apartments LLC				
	VG ECU Holdings LLC				
	CCI/HTC, Inc.				
	VGH Credit LLC				
	SLBCA Holding LLC				
	Soo Line Building City Apartments LLC				
	SLBCA Tenant LLC				
	Soo Line Building City Apartments LLC				
	SLBCA Developer LLC				
	SLBCA Tenant LLC				
	E2M Holdings, LLC				
	E2M Partners, LLC				
	E2M Holdings II, LP				
	E2M Investment II, LP				
	E2M General Partner II, LLC				

NAME		Federal ID Number	NAIC Co. Code	Domicile	Footnote
	E2M Fund II Holdco, LP				
	E2M/SRC Investment Company, LLC				
	KDC Holdings, LLC				
	E2M Villas at RPW, LLC				
	AHC Villas Richmond, LLC				
	VG Morrow Park Capital LLC				
	Morrow Park City Apartments LLC				
	JLB Partners LLC				
	JLB BUILDERS LLC				
	JLB REALTY LLC				
	JLB RESIDENTIAL LLC				
	JLB Stafford Land LP				
	JLB 2728 Cedar Springs, LP				
	JLB McLean LLC				
	JLB Chapman LP				
	JLB Chapman GP LLC				
	JLB Center Street, LP				
	JLB Winhall, LP				
	JLB Portales Partners Mgr L.P.				
	JLB Portales Partners LLC				
	JLB Stafford Phase I L.P.				
	JLB Stafford Phase I GP LLC				
	JLB Stafford Phase Two L.P.				
	JLB Stafford Phase Two GP LLC				
	JLB West Paces Phase I L.P.				
	JLB West Paces Phase I GP LLC				
	Longhorn Trail Ranch II, Ltd.				
	Ski Partners, LLC				
	SP Land Company, LLC				

NAME		Federal ID Number	NAIC Co. Code	Domicile	Footnote
$\overline{111}$	Ski Partners II, LLC				
	Woodbine Legacy Investment Partners, LP				
	Woodbine Legacy Holdings, LLC				
	Woodbine Legacy Pref Partners, LP				
	Woodbine Legacy Holdings, LLC				
	Gerrity Holdings LLC				
	Gerrity Group, LLC				
	Gerrity Retail Fund 3 Management, LLC				
	Gerrity Retail Partners 3, LLC				
	Gerrity Retail Fund 3, LP				
	Gerrity Retail Investors 3, LLC				
	GRF Special, LLC				
	Gerrity Retail Fund 3, LP				
	Gerrity Retail Fund 3, LP				
	CCI Tysons SL, LLC				
	Silverstone Tysons, LP				
	CCI Bethesda SL LLC				
	Sammons Capital, Inc.				
	Enterhealth, LLC				
	Sammons Power Development, Inc.				
	Otter, Inc.				
	Gila Bend Power Partners, LLC				
	SAGE Assets, Inc.				
	Guggenheim Capital, LLC				
	Guggenheim Partners, LLC				
	GPH Funding II, LLC				
	GPH Funding I, LLC				
	Guggenheim Partners Holdings, LLC				
	GP Holdco, LLC				

NAME		Federal ID Number	NAIC Co. Code	Domicile	Footnot
1 1 1 1 1	GPFT Holdco, LLC				
	GFMH, LLC f/k/a Generation Financial Mortgage, LLC				
	Generation Mortgage Company, LLC f/k/a Generation Mo	rtgage Company			
	Guggenheim-meZocliq Holdings, LLC	regage company			
	meZocliq LLC				
1111	Guggenheim Insurance Holdco, LLC				
	PLIC Holdings, LLC				
	Guggenheim Life and Annuity Company				
	Guggenheim Insurance Services, LLC				
	GIS Administrative Services, LLC				
	GIS Asset Company, LLC				
	DLPG, LLC				
	DLPG II Executive, LLC				
	GLAC Holdings, LLC				
	Guggenheim Life and Annuity Company	43-1380564	83607	DE	
	Guggenheim Life Reinsurance (U.S.) Corporation	82-4073543		DE	
	Clear Spring Life Insurance Company	47-3023521	15691	TX	
	GLAC Investment Holdings, LLC				
	GLAC Investment Holdings II, LLC				
	GLAC Investment Holdings III, LLC				
	Paragon GBM Investco, LLC				
	Elsmere Insurance Agency, LLC				
1111	ELSL Funding V, LLC				
1111	ELSL Funding VI, LLC				
	ELSL Funding VII, LLC				
	Elsmere Renewable Energy, LLC				
	Efland Funding 2015-1, LLC				
	Efland Funding 2015-2, LLC				
1	Efland Funding 2015-3, LLC				

NAME		Federal ID Number	NAIC Co. Code	Domicile	Footnot
1 1 1 1 1	Efland Funding 2015-4, LLC				
	Efland Funding 2016-1, LLC				
	Efland Funding 2016-2, LLC				
	Efland Parent 2015-3, LLC				
	Efland Parent 2016-1, LLC				
	GLAC GBM Investco, LLC				
	IDF I, LLC				
	IDF II, LLC				
	Saganaw Insurance Agency, LLC				
	Saganaw Receivables, LLC f/k/a SG Parent, LLC				
	Retail Investors III, LLC				
	Tomorrow, LLC				
	Guggenheim Life 1099 Reporting Company, LLC				
	Fashion Funding, LLC				
	Hesa GSTF V, LLC				
	Kerauno Holdings, LLC				
	Advanced Software, LLC				
	K Launch, LLC				
	AxiaTP Development, LLC				
	AxiaTP Resources, LLC				
	BellTech, LLC				
11111	GL Marketing, LLC f/k/a Fifth Ave GSTF II, LLC				
	Gallahan Funding, LLC				
	Biscay GSTF III, LLC				
111111	Mylo, LLC				
	Seguros Receivables, LLC				
	Venice GSTF I, LLC				
11111	Corporate Funding VI, LLC				
	Corporate Funding V, LLC				

NAME		Federal ID Number	NAIC Co. Code	Domicile	Footnote
NAME	Guggenheim Holdco Sub II, LLC Guggenheim Loan Agent, LLC Guggenheim Alternative Asset Management, LLC Guggenheim Management, LLC Guggenheim Advisors, LLC Guggenheim Portfolio Company VII, LLC Guggenheim Portfolio Company X, LLC Guggenheim Partners India Holdings, LLC Guggenheim Partners India GP, LLC Thomas Weisel India Opportunity Fund, L.P. GP India Opportunities Feeder Fund, LP Guggenheim Partners India Management, LLC Nominee Holding Company, LLC Channel Capital Group Holdings, LLC Channel Capital Group LLC ACEI Holdco, LLC GI Holdco LLC GUggenheim Partners Investment Management Holdings, LLC GC Orpheus Investors, LLC GPIMH Sub Holdco, Inc.	Federal ID Number	NAIC Co. Code	Domicile	Footnote
	Guggenheim Partners Investment Management Holdings, LLC GC Orpheus Investors, LLC GPIMH Sub Holdco, Inc. Guggenheim Partners Europe Limited Iron Hill CLO Designated Acivity Company				
	Guggenheim Partners Fund Management (Europe) Lin Guggenheim Global Investments Public Limited C GPIMH Sub, LLC Guggenheim Funds Services, LLC				

IAME		Federal ID Number	NAIC Co. Code	Domicile	Footnot
11111	Guggenheim Funds Investment Advisors, LLC				
	Guggenheim Funds Distributors, LLC				
	GSA, LLC				
1 1 1 1 1 1	Guggenheim Corporate Funding, LLC				
1 1 1 1 1 1	Guggenheim Investor Services, LLC				
11111	Guggenheim Partners Advisors, LLC				
11111	Guggenheim Partners Investment Management, LLC				
11111	AECORN, LLC				
	Artemis Aircraft Investments, LLC				
11111	AT Funding Note Issuer, LLC				
11111	Bronco Media Holdings LLC				
	Bronco Media MM LLC				
11111	ELM 2 MM Funding LLC				
11111	ELM MM LLC				
11111	ETMF C-B LLC				
11111					
11111	ETMF C-G LLC				
11111	ETUR C-B LLC ETUR C-G LLC				
1 1 1 1 1 1	ETUR C-G 2 LLC				
11111	Fitzcarraldo Funding LLC				
1 1 1 1 1 1	ETGP AMZ 1 Venture, LP				
1 1 1 1 1 1	G-Ficus MM LLC				
11111	G-Ficus Holdings LLC				
11111	GIBSL SN, LLC				
	GPF SMLP, LLC				
	Molly Aida Funding LLC				
111111	ETGP AMZ 2 Venture, LP				
	Rosales Funding LLC				
	Rosales Holdco LLC				
1 1 1 1 1 1	Ulmus Funding LLC				

AME		Federal ID Number	NAIC Co. Code	Domicile	Footnot
11111	Ulmus Holdco LLC				
11111	GIES Managing Member, LLC				
	GIES Investment, LLC				
11111	GIES Holdco, LLC				
11111	GIES, LLC				
11111	Hyperscale MM Funding LLC				
11111	Hyperscale Funding LLC				
	Internet Radio Funding, LLC				
1 1 1 1 1 1	Internet Radio Funding II, LLC				
11111	Corio Funding, LLC				
11111	Corio RR Funding, LLC				
1 1 1 1 1 1	Corio RR Finance Co., LLC				
1 1 1 1 1 1	Corio RR Finance Co2, LLC				
	CSCN, LLC				
	I-SAIL, LLC				
11111	SAIL 4 Finance, LLC				
11111	SAIL 4 VFN NOTE ISSUER, LLC				
	MERLIN Series 2015-A LLC				
	MERLIN Series 2015-B LLC				
	MERLIN Series 2015-C LLC				
11111	REST, LLC				
1 1 1 1 1 1	REST-NY, LLC				
11111	SAILS-3, LLC				
1 1 1 1 1 1	SAILES 4-O, LLC				
	CardCash Holdings, LLC				
11111	Guggenheim Core Plus Fund, LLC				
	Guggenheim Corporate Opportunity Fund GP, LL	.C			
$I \mid I \mid I \mid I \mid I$	Guggenheim Corporate Opportunity Fund, I				
1 1 1 1 1 1	Guggenheim Corporate Opportunity Fund (	Cayman Islands), L.P.			

NAME		Federal ID Number	NAIC Co. Code	Domicile	Footnote
	Guggenheim Corporate Opportunity Fund In	nvestment Vehicle, L.P.			
	Guggenheim Corporate Opportunity Fund ILP, LL				
	AMC Investor Holdings LLC				
	GPAM Holdings II, LLC				
	GPIM Holdings VIII, Ltd.				
	Guggenheim Partners Opportunistic Investm	nent Grade Securities Master Fund. Ltd.			
	NZCG Feeder 1, L.P.				
	Guggenheim Aircraft Opportunity GP, LLC				
	Guggenheim Aircraft Opportunity Fund, LP				
	Guggenheim Aircraft Opportunity Master Fu	ınd, L.P.			
	GX 9568 Holdings I, LLC	,			
	Global 6000 9568 Limited LDC				
	GX 9568 Holdings II, LLC				
	Global 6000 9568 Limited LDC				
	Guggenheim NSA Napoli-Mirabella Trust 2019				
	Guggenheim Partners Opportunistic Investment	Grade Securities Private Pensions Fund, LLC			
	Guggenheim Partners Opportunistic Investment	Grade Securities Fund 2015, LLC			
	Guggenheim Partners Opportunistic Investment	Grade Securities Fund, LLC			
	Guggenheim Private Debt Fund 2.0 Managing Me	ember, LLC			
	Guggenheim Private Debt Fund Note Issuer	2.0, LLC			
	Guggenheim Private Debt Fund 2.0-I, LLC				
	Guggenheim Private Debt Master Fund	2.0, LLC			
	Guggenheim Private Debt Fund 2.0, LLC				
	Guggenheim Private Debt MFLTB 2.0, LI	LC			
	Guggenheim Private Debt Master Fund	2.0, LLC			
	Guggenheim Private Debt Fund 2.0, Ltd.				
	Guggenheim Private Debt Master Fund	2.0, LLC			
	Guggenheim Private Debt Master Fund 2.0,	LLC			
111111	Guggenheim Private Debt Fund 3.0 Managing Me				
	GW Ocean, LLC	•			
1	5180 CLO LP				

ΛE		Federal ID Number	NAIC Co. Code	Domicile	Footno
	5180-2 CLO LP				
	Copper River CLO Ltd.				
	Energy Asset Holdings LLC				
	GIM GP Ltd.				
	Bingham CDO L.P.				
1111	GPM Center Court, LLC				
1111	Guggenheim High-Yield Fund, LLC				
	Guggenheim High-Yield Plus Fund LLC				
	Guggenheim High-Yield Plus Fund SPC				
	Guggenheim High-Yield Plus Master Fund SPC				
	Guggenheim Investors Fund LLC				
	Guggenheim Loan Fund, LLC				
	Guggenheim Private Debt Fund Managing Memb	er, LLC			
	Guggenheim Private Debt Master Fund, LLC				
	Guggenheim Private Debt Fund, Ltd.				
	Guggenheim Private Debt Fund, LLC				
	Guggenheim Private Debt Fund Trinity I	nvestco, LLC			
	Guggenheim Private Debt Fund Throne	Investco, LLC			
	Guggenheim Private Debt Fund Note Issuer,	LLC			
	Guggenheim Private Debt Fund Throne Inves	stco, LLC			
	Kennecott Funding Ltd.				
	Magma WCFF II Ltd				
	NZC Guggenheim Fund Limited				
	NZC Guggenheim Fund LLC				
	NZC Guggenheim Master Fund Limited				
	NZCG Funding Ltd.				
	NZCG Funding LLC				
	BBEP Legacy Holdings, LLC				
	Orpheus Funding LLC				

IE .		Federal ID Number	NAIC Co. Code	Domicile	Footnote
1 1 1 1	Orpheus Holdings LLC	_			
	Promenade-C LLC				
	Promenade-C 2 LLC				
	Promenade Funding LLC				
	Promenade Holdco LLC				
	Promenade MM LLC				
	Sands Point Funding Ltd.				
	Seven Sticks CLO Ltd.				
	Stellar Funding, Ltd.				
	Rydex Holdings, LLC				
	Security Investors, LLC				
	GS Gamma Management, LLC				
	GS Gamma Investments, LLC				
	GS Gamma Advisors, LLC				
	GPAM Holdings, Inc.				
	Guggenheim Apsley Holdings, LLC				
	Guggenheim Apsley Fund, L.P.				
	Guggenheim Credit Services, LLC				
	3200 West Twain Holdings I LLC				
	AAFT-MSN 29573 Lender LLC				
	AAFT-MSN 29574 Lender LLC				
	AAFT-MSN 31163 Lender LLC				
	AAFT-MSN 31167 Lender LLC				
	AAFT-MSN 33227 Lender LLC				
	AAFT-MSN 33229 Lender LLC				
	AAFT-MSN 33321 Lender LLC				
	AAFT-MSN 33486 Lender LLC				
	A <u>c</u> sal Holdco LLC				
	AAFT-MSN 29573 Holdco LLC				

NAME	Federal ID Number	NAIC Co. Code	Domicile	Footnot
AAFT-MSN 29574 Ho	ldco LLC	· · · · · · · · · · · · · · · · · · ·		
AAFT-MSN 31163 Ho	ldco LLC			
AAFT-MSN 31167 Ho	ldco LLC			
AAFT-MSN 33227 Ho	ldco LLC			
AAFT-MSN 33229 Ho	ldco LLC			
AAFT-MSN 33321 Ho	ldco LLC			
AAFT-MSN 33486 Ho	ldco LLC			
AAFT-MSN 2957	3 LLC			
AAFT-MSN 2957	4 LLC			
AAFT-MSN 3116	3 LLC			
AAFT-MSN 3116	7 LLC			
AAFT-MSN 3322	7 LLC			
AAFT-MSN 3322	9 LLC			
AAFT-MSN 3332	1 LLC			
AAFT-MSN 3348	6 LLC			
Lionel Investors LLC				
Guggenheim Energy LLC				
Guggenheim Energy Opportun	ities Fund, LP			
Guggenheim Loan Services Compa	ny, LLC			
Guggenheim Loan Services Co	mpany, Inc.			
Guggenheim Real Estate, LLC (fka (	Suggenheim Commercial Real Estate Finance, LLC)			
Guggenheim Real Estate (CA),	Inc. (fka Guggenheim Commercial Real Estate Finance (CA	A), Inc.)		
Guggenheim Transparent Value, LL	С			
Transparent Value, L.L.C.				
Transparent Value Private	Limited			
GI Holdco II Sub LLC				
Guggenheim Partners Advisory Company				
SBTree, Inc.				
South Blacktree Agency, LLC				

NAME		Federal ID Number	NAIC Co. Code	Domicile	Footnote
1 1 1 1	Links Holdings, Inc.				
	Links Holdings LLC				
	Links GKPL Holdco, LLC				
	Guggenheim KBBO Partners Limited				
	Links GPJL Holdco, LLC				
	Guggenheim Partners Japan, Ltd.				
	Guggenheim Securities Credit Partners, LLC				
	Croton Liquid Markets, LLC f/k/a GLM Securities, LLC				
	Guggenheim Securities International, Ltd.				
	Guggenheim Securities, LLC				
	Guggenheim Trust Assets, LLC				
	GWM Holdco, LLC				
	Asset Consulting Group, LLC				
	GP Feeder Fund Management, LLC				
	GIA Europe Holdings, Ltd.				
	Guggenheim Investment Advisors (Europe) Limited				
	Guggenheim Investment Advisors, LLC				
	TEK Financial, LLC				
	PLUS Funding IV, LLC				
	GSFI, LLC				
	JLx3, LLC				
	GSFI, LLC				
	Generation Financial Group LLC				
	Generation Financial Group, LLC				
	IPEX LLC				
	IPEX Services, LLC				
	GC Orpheus Investors, LLC				
	White Oak Guggenheim Feeder Fund, LLC				
	Guggenheim Payroll Agent, LLC				

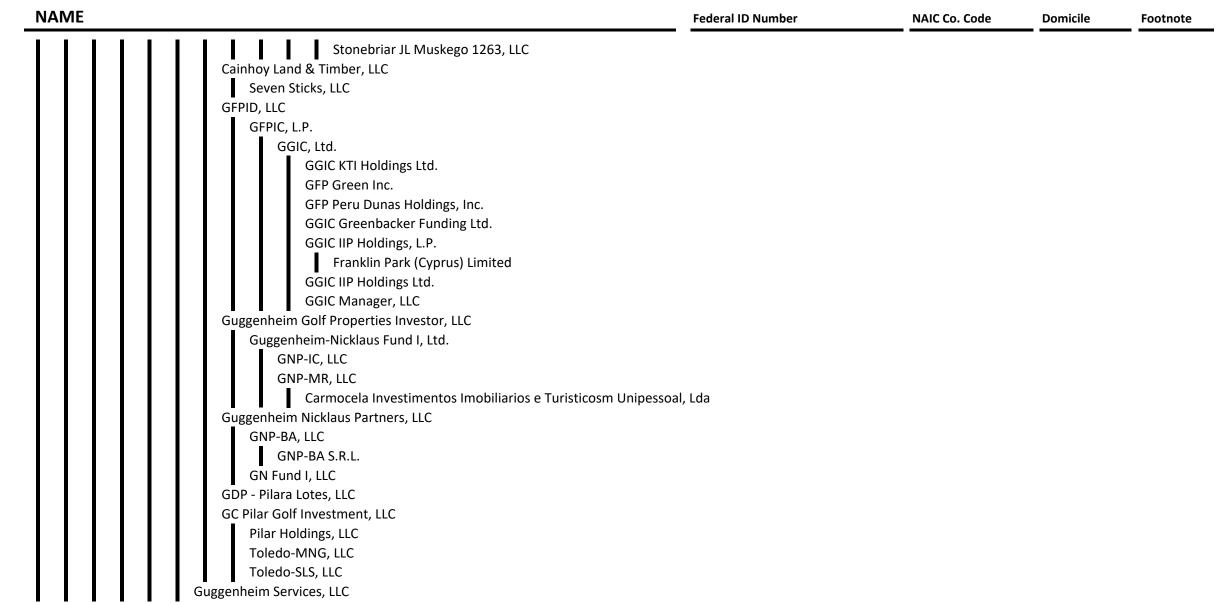
NAME		Federal ID Number	NAIC Co. Code	Domicile	Footnote
1 1 1	GC Parent Holdings, LLC				
	GRREP Holdings, LLC				
	Guggenheim Retail Real Estate Partners, LLC f/k/a Guggenhe	im Retail Real Estate Partners, Inc.			
	Guggenheim Development Services, LLC fka Terrabyte D				
	West Coast QSR Acquisitions, LLC	,			
	Java Acquisition Company 0013, LLC				
	Java Acquisition Company 0031, LLC				
	Java Acquisition Company 0049, LLC				
	JL Ada 1846, LLC				
	JL Bedford 1458, LLC				
	JL Beloit 1365, LLC				
	JL Cape Girardeau 1502, LLC				
	JL Chattanooga 1491, LLC				
	JL Chickasha 1476, LLC				
	JL Corpus Christi 1454, LLC				
	JL Cortlandville 1462, LLC				
	JL Delavan 1363, LLC				
	JL Dripping Springs 1369, LLC				
	JL Evansville 1459, LLC				
	JL Fort Worth 834, LLC				
	JL Fort Worth 1393, LLC				
	JL Frankfort 1460, LLC				
	JL Georgetown 1407, LLC				
	JL Jeffersonville 1440, LLC				
	JL Lake Hallie 1434, LLC				
	JL Machesney Park 1388, LLC				
	JL Manitowoc 1257, LLC				
	JL New Hartford 1463, LLC				
	JL Nixa 1386, LLC				

## SCHEDULE Y - INFORMATION CONCERNING ACTIVITIES OF INSURER MEMBERS OF A HOLDING COMPANY GROUP PART 1 - ORGANIZATIONAL CHART

AME		Federal ID Number	NAIC Co. Code	Domicile	Footnote
11111	JL Owensboro 1461, LLC				
	JL Rockford 1428, LLC				
11111	JL Springfield 1433, LLC				
	JL Springfield 1495, LLC				
11111	Lansing 824 Retail, LLC				
1111	SB Newington 433, LLC				
1111	SC-H Elizabethtown 1292, LLC				
1111	SC-H Louisville 1262, LLC				
	SC-H Madison 1261, LLC				
1111	SC-H North Vernon 1291, LLC				
	SC-H Scottsburg 1268, LLC				
1111	SE Napa 1279, LLC				
	SE Orangevale 1223, LLC				
	SE Stockton 1394 LLC				
	TCFBK Richton Park 866, LLC				
	Stonebridge Investors III, LLC				
	National Brand Investors I, LLC				
1111	Retail Investors III, LLC				
1111	FD Orange Beach 859, LLC				
	NE Lewiston 820, LLC				
	GW Phoenix 799, LLC				
	NC Lincolnshire 624, LLC				
1111	NC Little Rock 642, LLC				
1111	NC Naperville 623, LLC				
1111	NC San Antonio 628, LLC				
1111	SE Sacramento 1224, LLC				
	SE Union City 1247, LLC				
1111	TLEXP Ellisville 926, LLC				
	TLEXP Kansas City 1250, LLC				

52.2

NAME		Federal ID Number	NAIC Co. Code	Domicile	Footnote
1 1 1 1 1 1	TLEXP Overland Park 978, LLC				
	TLEXP St. Peters 899, LLC				
	TLEXP St. Peters 1200, LLC				
	GM Lansing 824, LLC				
11111	JL Appleton 980, LLC				
11111	JL Bentonville 1412, LLC				
11111	JL Cypress 821, LLC				
	JL Cypress 1433, LLC				
	JL Hamburg 1301, LLC				
	JL Huntley 797, LLC				
	JL Irondequoit 1252, LLC				
	JL Joplin 1391, LLC				
	JL Katy 916, LLC				
	JL Milwaukee 1397, LLC				
	JL Nicholasville 1389, LLC				
	JL Normal 1378, LLC				
	JL Plover 1320, LLC				
	JL Porter 1414, LLC				
	JL Princeton 1332, LLC				
	JL Providence Village 1239, LLC				
11111	JL Rib Mountain 1319, LLC				
	JL Romeoville 1318, LLC				
	JL Somers 1403, LLC				
	JL Spring 1384, LLC				
	JL Springdale 1357, LLC				
11111	JL Sycamore 1379, LLC				
11111	JLSB Fort Smith 1405, LLC				
11111	Stonebriar JL Grand Chute 1216, LLC				
1 1 1 1 1 1	Stonebriar JL Henrietta 1273, LLC				



NAME		Federal ID Number	NAIC Co. Code	Domicile	Footnote
1111	GC Disbursement Agent, LLC				
	Guggenheim Disbursement Agent, LLC				
	Guggenheim Receivable Financing, LLC				
	Guggenheim Manager, Inc.				
	GMI GPIM, LLC				
	GMI GPIMH, LLC				
	Guggenheim Premises I, LLC				
	GPM: Fundrise, LLC				
	GC Deferred Compensation I, LLC				
	AC Storage, LLC				
	Collectibles Antiquities Company, LLC				
	Pilara Lotes II, LLC				
	Guggenheim Opportunities Investors I-B, LLC				
	Guggenheim Opportunities Investors IV, LLC				
	Guggenheim Opportunities Investors V, LLC				
	Guggenheim Opportunities Investors VI, LLC				
	White Oak Guggenheim Feeder Fund, LLC				
	Liberty Hampshire Holdings, LLC				
	Guggenheim Treasury Services, LLC				
	The Liberty Hampshire Company, LLC				
	GIFMS Capital Company, LLC				
	Blanford Capital Company #1, LLC				
	Blanford Capital Company #2, LLC				
	Blanford Capital Company #3, LLC				
	Blanford Capital Company #4, LLC				
	Blanford Capital Company #5, LLC				
	Blanford Capital Company #6, LLC				
	Blanford Capital Company #7, LLC				
	Blanford Capital Company #8, LLC				

AME		Federal ID Number	NAIC Co. Code	Domicile	Footno
1 1 1 1 1 1	Blanford Capital Company #9, LLC			-	
	Blanford Capital Company #10, LLC				
	Blanford Capital Company #11, LLC				
	Blanford Capital Company #12, LLC				
	Blanford Capital Company #13, LLC				
	Blanford Capital Company #14, LLC				
	Blanford Capital Company #15, LLC				
	Blanford Capital Company #16, LLC				
	Blanford Capital Company #17, LLC				
	Blanford Capital Company #18, LLC				
	Blanford Capital Company #19, LLC				
	Blanford Capital Company #20, LLC				
	Blanford Capital Company #21, LLC				
	Blanford Capital Company #22, LLC				
	Blanford Capital Company #23, LLC				
	Blanford Capital Company #24, LLC				
	Blanford Capital Company #25, LLC				
	GIFS Capital Company, LLC				
	GIFM Holdings Trust				
	Sandy Point Capital Company, LLC				
	Saratoga Springs Capital Company, LLC				
	Saratoga (Cayman) Ltd.				
	BFC Capital Company, LLC				
	Bound Brook Capital Corporation				
	Chelsea Creek Capital Company, LLC				
	Jasmine Asset Funding Limited				
111111	Kemps Landing Capital Company, LLC				
111111	Kips Bay Capital Company #1, LLC				
_	Kips Bay Capital Company #2, LLC				

NAME	Federal ID Number	NAIC Co. Code	Domicile	Footnote
Kips Bay Capital Company #3, LLC				
Kips Bay Capital Company #4, LLC				
Kips Bay Capital Company #5, LLC				
Guggenheim Treasury Services International Limited				
Guggenheim Treasury Services (Europe) Limited				
Moore's Creek Capital Corporation				
Forrestal Portfolios, LLC				
The Liberty Hampshire Capital Company, LLC				
Guggenheim Treasury Services Corporation (N.Y.)				
Bennington Stark Capital Company, LLC				
Cedar Springs Capital Company, LLC				
Cedar Springs (Cayman) Ltd.				
Concord Minutemen Capital Company, LLC				
Crown Point Capital Company, LLC				
Legacy Capital Company, LLC				
Optimus Funding Company, LLC				
Ridgefield Funding Company, LLC				
Thomas Creek Capital Corporation				
Valcour Bay Capital Company, LLC				
White Plains Capital Company, LLC				
Lexington Parker Capital Company, L.L.C.				
Great Bridge Capital Company, LLC				
Washington Lee Capital Company, LLC				
Relationship Funding (Cayman) Ltd.				
Sammons Distribution Holdings, Inc.				
Sammons BW, Inc.				
Parkway Mortgage, Inc.				

1	2	3	4	5	6	7	8	9	10	11	12	13	14	15	16
						Name of					Type of Control				
						Securities					(Ownership,				
						Exchange if			Relationship		Board,	If Control is		Is an SCA	
		NAIC				Publicly	Names of		to		Management,	Ownership		Filing	
Group		Company		Federal		Traded (U.S. or	Parent, Subsidiaries	Domiciliary		Directly Controlled by	Attorney-in-Fact,	Provide	Ultimate Controlling	Required?	
Code	Group Name	Code	Number	RSSD	CIK	International)	Or Affiliates	Location	Entity	(Name of Entity/Person)	Influence, Other)	Percentage	Entity(ies)/Person(s)	(Y/N)	*
00000	Sammons Enterprises, Inc. ESOT.	00000	30-6332515				Sammons Enterprises, Inc. ESOT	I X	UIP				0	N	
										0			Sammons		
00000	Sammons Enterprises, Inc. ESOT	00000	75-6027423				Sammons Enterprises. Inc.	DE	UIP	Sammons Enterprises, Inc.	Ownership	100.0	Enterprises, Inc.	NI NI	
00000	Sammons Enterprises, Inc. Esoi.	00000	/3-002/423	-			Consolidated Investment	ν⊏	J	E301	ownership	100.0	ESOT (SEI ESOT)	JN	
00000	Sammons Enterprises, Inc. ESOT.	00000	88-0214301				Services. Inc	NV	UIP	Sammons Enterprises. Inc.	Ownership	100.0	SEL ESOT	N	
00000	. Sammons Enterprises, mc. Eson.	00000	00-0214301				Asheville Resolution	JNV	VIF	Consolidated Investment	ownership	100.0	OE1 E301	IN	
00000	Sammons Enterprises, Inc. ESOT	00000	59-1275568				Corporation	DE	NIA	Services, Inc.	Ownership.	100 0	SEI ESOT	N	
00000	Joannions Litterprises, Inc. Loui.	00000	. 33-12/3300				Corporation	DL	N 1 /\	Asheville Resolution	Owner 3111 P	100.0	OLI LOUI		
00000	Sammons Enterprises, Inc. ESOT.	00000	20-5664082				GPI Ventures, LLC	DE.	NIA		Ownership	100 0	SEI ESOT	N	
100000	Commons Enterprises, 1116. E001	00000	. 20 0004002				Join Tonturos, LLo	J		Consolidated Investment	o #1101 3111 p	100.0	OL1 L001	JN	
00000	Sammons Enterprises, Inc. ESOT.	00000					Community Investments, Inc	DE	NIA		Ownership	100 0	SET ESOT	N	
00000	Cammono Enterprised, me. 2001.	00000					l community invocaments, inc			Consolidated Investment	0 11101 0111 p		021 2001		
00000	Sammons Enterprises, Inc. ESOT.	00000	84-3256643				Constitution, LLC	DE	NIA	Services. Inc.	Ownership.	100 0	SET ESOT.	l N	
		00000	0. 02000.0							Consolidated Investment	•				
00000	Sammons Enterprises, Inc. ESOT.	00000					Nextgen Re Holdings, LLC	DE		Services, Inc.	Ownership	100.0	SET ESOT		
										Consolidated Investment	, , , , , , , , , , , , , , , , , , , ,				
00000	Sammons Enterprises, Inc. ESOT.	00000	75-0864422				Sammons Corporation	DE	NIA	Services, Inc.	Ownership	100.0	SET ESOT	N	
	' '						'			Consolidated Investment	· '				
00000	Sammons Enterprises, Inc. ESOT.	00000	46-0441748				Sammons Financial Group, Inc	DE	IJIP	Services. Inc.	Ownership	100.0	SET ESOT	N	
00000	Sammons Enterprises, Inc. ESOT.	00000	81-0569064				Sammons Securities, Inc	DE	NIA		Ownership	100.0	SET ESOT	N	
00000	Sammons Enterprises, Inc. ESOT.	00000	45-2586652				Sammons Financial Network, LLC	DE	NIA	Sammons Securities, Inc	Ownership	100.0	SEI ESOT	N	
							Midland National Life Insurance								
00431	Sammons Enterprises, Inc. ESOT.	66044	46-0164570				Company	IA	RE	Sammons Financial Group, Inc.	Ownership	100.0	SEI ESOT	N	
			07 4040070							Midland National Life		400.0	051 5007		
00431	Sammons Enterprises, Inc. ESOT.	00000	27 - 4013872				MNL Reinsurance Company	I A		Insurance Company	Ownership	100.0	SEI ESOT	N	
00404	0	00000	04 4500040				0. H D. '	1.4	IA	Midland National Life	0	400.0	SEI ESOT	N.	
00431	Sammons Enterprises, Inc. ESOT.	00000	61-1583842				Solberg Reinsurance Company	I A	I A	Insurance Company Midland National Life	Ownership	100.0	SET ESUI	N	
00431	Sammons Enterprises, Inc. ESOT.	00000	84-3081181				Canal Reinsurance Company	I A	IA	Insurance Company	Ownership	100.0	SEI ESOT	N	
00000	Sammons Enterprises, Inc. ESOT.	00000	04-3001101				My Financial Freedom LLC	DE	NIA	Sammons Financial Group, Inc.,		100.0	SET ESOT	IN	
00000	Joannillons Litterprises, Inc. Loui.	00000					North American Company for Life	DL	N 1 /\	Janimons i manerar oroup, me	Owner 3111 p	100.0	JULI 1		
00431	Sammons Enterprises, Inc. ESOT	66974	36-2428931				and Health Insurance	I A	IA	Sammons Financial Group, Inc.	Ownership	100 0	SEI ESOT	N	
1 30 10 1	- Cammono Enterprisos, 1110. E001.	3307 1					Sammons Institutional Group.		1	Cammond Financial Group, Tho.			02. 2001	'	
00000	Sammons Enterprises, Inc. ESOT.	00000	45-3005562				Inc	DE	NIA	Sammons Financial Group, Inc.,	Ownership	100 0	SEI ESOT	N	
00000	Sammons Enterprises, Inc. ESOT.	00000	45 - 4150950				Property Disposition, Inc.	DE	NIA	Sammons Financial Group, Inc.	Ownership	100.0	SEL ESOT	N	
00000	Sammons Enterprises, Inc. ESOT.	00000					Westown Financial LLC.	DE	NIA	Sammons Financial Group, Inc.		100.0	SET ESOT.	N	
	' '									Consolidated Investment	· '				
00000	Sammons Enterprises, Inc. ESOT.	00000	85-2888760				Sammons Industrial, Inc.	DE	NIA	Services, Inc.	Ownership	100.0	SET ESOT		
00000	Sammons Enterprises, Inc. ESOT	00000	36-4732426				Briggs International, Inc	DE	NIA	Sammons Industrial, Inc	Ownership	100.0	SEL ESOT	N	
00000	Sammons Enterprises, Inc. ESOT.	00000					Sync Storage Solutions, Inc	DE	N I A	Briggs International, Inc	Ownership	100.0	SET ESOT	N	
00000	Sammons Enterprises, Inc. ESOT.	00000	85-2869108				Industrial US Holdings, Inc	DE		Briggs International, Inc	Ownership	100 . 0	SEI ESOT		
00000	Sammons Enterprises, Inc. ESOT.	00000	85-3345393				SitePro Rentals, Inc	DE	NIA	Industrial US Holdings, Inc	Ownership	100.0	SEI ESOT	N	
00000	Sammons Enterprises, Inc. ESOT.	00000	75-2622734				Briggs Equipment, Inc	DE	NIA	Industrial US Holdings, Inc	Ownership	100.0	SEI ESOT	N	
00000	Sammons Enterprises, Inc. ESOT.	00000	75-2659334	-			Briggs Equipment Mexico, Inc	DE	NIA	Briggs Equipment, Inc	Ownership	100.0	SEI ESOT	N	
00000	Sammons Enterprises, Inc. ESOT.	00000					Controladora Briggs de Mexico, S. de R.L. de C.V.	MEX	NIA	Priggs Equipment Inc	Ownerchin	00.0	SEI ESOT	NI NI	
_ UUUUU	Joannions Enterprises, Inc. ESUL	00000					10. UE V.L. UE C.V	JVI⊏∧	NIA	Briggs Equipment, Inc	Ownership	99.0	DET EOUT	N	

1	2	3	4	5	6	7	8	9	10	11	12	13	14	15	16
						Name of					Type of Control				
						Securities					(Ownership,				
						Exchange if			Relationship		Board,	If Control is		Is an SCA	
		NAIC				Publicly	Names of		to		Management,	Ownership		Filing	
Group		Company	, ID	Federal		Traded (U.S. or	Parent, Subsidiaries	Domiciliary	Reporting	Directly Controlled by	Attorney-in-Fact,	Provide	Ultimate Controlling		
Code	Group Name	Code	Number	RSSD	CIK	International)	Or Affiliates	Location	Entity	(Name of Entity/Person)	Influence, Other)	Percentage	Entity(ies)/Person(s)	(Y/N)	*
							Controladora Briggs de Mexico,								
00000	Sammons Enterprises, Inc. ESOT.	00000					S. de R.L. de C.V.	MEX	NIA	Briggs Equipment Mexico, Inc.	Ownership	1.0	SET ESOT	. N .	
	,						Forklift Operations de Mexico,			Controladora Briggs de					
00000	Sammons Enterprises, Inc. ESOT.	00000					S.A. de C.V.	MEX	NIA	Mexico, S. de R.L. de C.V	Ownership	99.0	SET ESOT	. N .	
	·						Forklift Operations de Mexico,								
00000	Sammons Enterprises, Inc. ESOT.	00000					S.A. de C.V.	MEX	NIA	Briggs Equipment Mexico, Inc.	Ownership	1.0	SET ESOT	.lN	
							Mexcolift Servicios de			Controladora Briggs de					
00000	Sammons Enterprises, Inc. ESOT.	00000					Personnel, S. de R.L. de C.V.	MEX	NIA	Mexico, S. de R.L. de C.V	Ownership.	99.0	SET ESOT	N	
							Mexcolift Servicios de								
00000	Sammons Enterprises, Inc. ESOT.	00000					Personnel, S. de R.L. de C.V.	MEX	NIA	Briggs Equipment Mexico, Inc.	Ownership	1 0	SET ESOT	N	
		00000					Montacargas Yale de Mexico,			2.1990 =40.10			02. 200.		
00000	Sammons Enterprises, Inc. ESOT.	00000					S.A. de C.V	MEX	N I A	Briggs Equipment, Inc	Ownership	aa n	SEI ESOT	N	
00000	difficitor pri 1303, 1110. 2001.	00000		1			Montacargas Yale de Mexico,			Bi 1995 Equipment, The	0 #1101 3111 p		021 2001		
00000	Sammons Enterprises, Inc. ESOT.	00000					IS.A. de C.V.	MEX	NIA	Briggs Equipment Mexico, Inc.	Ownershin	1.0	SEI ESOT	N	
00000	Sammons Enterprises, Inc. ESOT.	00000					Briggs Equipment, S.A. de C.V	MEX	NIA	Briggs Equipment, Inc.	Ownership	90 0	SET ESOT		
00000	Sammons Enterprises, Inc. ESOT.	00000	1	1			Briggs Equipment, S.A. de C.V	MEX	NIA	Briggs Equipment Mexico, Inc.		1	SET ESOT		
00000	Sammons Enterprises, Inc. ESOT.	00000	20-5197776				Briggs UK Holdings, Inc	DE	NIA	Briggs International, Inc	Ownership	100 0	SET ESOT		
00000	Sammons Enterprises, Inc. ESOT.	00000	75-3223561				Briggs Equipment UK Limited	GBR	NIA	Briggs UK Holdings, Inc	Ownership	100.0	SET ESOT		
00000	Janinons Enterprises, Inc. Eson.	00000	. 73-3223301					GBR		Driggs UN HOTOTHYS, IIIC		100.0	SET ESOT		
	Commons Fostannaines Inc. FCOT						BE Finance Limited	GBR	NIA	Briggs Equipment UK Limited	Ownership	100.0	SET ESOT	-	
00000	Sammons Enterprises, Inc. ESOT.	00000					Hitec Lift Trucks Limited	BBK	NIA	Briggs Equipment UK Limited	Ownership	100.0	SET ESOT	-	
00000	Sammons Enterprises, Inc. ESOT.	00000					Balloo Hire Centre Limited	GBR.	NIA	Briggs Equipment UK Limited	Ownership	100.0	SELESOT	. N .	
00000	Sammons Enterprises, Inc. ESOT.	00000					Hiremech Holdings Limited		NIA	Briggs Equipment UK Limited	Ownership				
00000	Sammons Enterprises, Inc. ESOT.	00000					Hiremech Limited	GBR	NIA	Hiremech Holdings Limited	Ownership	100.0	SEI ESOT	. N .	
00000		00000					Northern Forklift (Scotland)	ODD.		B . F		400.0	051 5007		
00000	Sammons Enterprises, Inc. ESOT.	00000					Limited	GBR	NIA	Briggs Equipment UK Limited	Ownership	100.0	SEI ESOT	. N .	
1							Briggs Equipment Ireland							l	
00000	Sammons Enterprises, Inc. ESOT.	00000					Limited		NIA	Briggs Equipment UK Limited	Ownership	100.0	SEI ESOT	. N .	
1							AmeyBriggs Services Holding								
00000	Sammons Enterprises, Inc. ESOT.	00000					Limited	GBR		Briggs Equipment UK Limited	Ownership	50.0	SEI ESOT		
										AmeyBriggs Services Holding					
00000	Sammons Enterprises, Inc. ESOT.						AmeyBriggs Services Limited	GBR	l	Limited	Ownership	100.0	SEI ESOT		
00000		00000		ļ			GFL Holdings Limited	GBR	NIA	Briggs Equipment UK Limited	Ownership	100.0	SEI ESOT	.  <u>N</u>  .	
00000		00000	<b> </b>	ļ			Gwynedd Forklifts Limited	GBR	NIA	GFL Holdings Limited	Ownership	100.0	SEI ESOT	. N .	
00000		00000	ļ				GFĹ Access Limited	GBR	NIA	Gwynedd Forklifts Limited	Ownership	100.0	SEI ESOT	. N .	
								1		Consolidated Investment		1			
00000	Sammons Enterprises, Inc. ESOT.	00000					Sammons Infrastructure, Inc	DE	NIA	Services, Inc	Ownership	100.0	SEI ESOT	. N .	
00000	Sammons Enterprises, Inc. ESOT.	00000					. 550 Capital, Inc	DE	NIA	Sammons Infrastructure, Inc	Ownership	100.0	SET ESOT	. N .	
00000	Sammons Enterprises, Inc. ESOT.	00000					Sammons CAES Holdings, LLC	DE	NIA	Sammons Infrastructure, Inc	Ownership	100.0	SET ESOT	. N .	
00000	Sammons Enterprises, Inc. ESOT	00000	82-2115280				DC Solutions LLC	DE	NIA	Sammons CAES Holdings, LLC	Ownership	100.0	SET ESOT	. N .	
	·						Pathfinder Renewable Wind								
00000	Sammons Enterprises, Inc. ESOT.	00000	26-3181274				Energy, LLC	WY	NIA	DC Solutions LLC	Ownership	100.0	SE1 ES0T	. N	
	' '						Sammons Energy Storage Holdings			Pathfinder Renewable Wind	'	1			
00000	Sammons Enterprises, Inc. ESOT.	00000	<b> </b>	l			JLLC	WY	NIA	Energy, LLC	Ownership	100.0	SET ESOT	.l	
	,,									Pathfinder Renewable Wind					
00000	Sammons Enterprises, Inc. ESOT.	00000	J	l			Laramie Wind LLC	WY	NIA	Energy, LLC	Ownership.	100.0	SET ESOT	N	
	,,						Range Energy Storage Systems			Sammons Energy Storage					
00000	Sammons Enterprises, Inc. ESOT	00000					ILLC	WY	NIA	Holdings LLC.	Ownership.	50.0	SEI ESOT	N	
							1						1	1	

1	2	3	4	5	6	7	8	9	10	11	12	13	14	15	16
						Name of					Type of Control				
						Securities					(Ownership,				
						Exchange if			Relationship		Board,	If Control is		Is an SCA	
		NAIC				Publicly	Names of		to		Management,	Ownership		Filing	
Group		Company	ID	Federal		Traded (U.S. or	Parent, Subsidiaries	Domiciliary		Directly Controlled by	Attorney-in-Fact,	Provide	Ultimate Controlling	Required?	
Code	Group Name	Code	Number	RSSD	CIK	International)	Or Affiliates	Location	Entity	(Name of Entity/Person)	Influence, Other)	Percentage	Entity(ies)/Person(s)	(Y/N)	*
										Sammons Energy Storage				ll	
00000	Sammons Enterprises, Inc. ESOT.	00000					DS Energy Storage Systems LLC	DE	NIA	Holdings LLC	Ownership	50.0	SEI ESOT	N	
							Pathfinder Power Transmission					400 0	051 5007	ll	
00000	Sammons Enterprises, Inc. ESOT.	00000					LLC	WY	NIA	Laramie Wind LLC.	Ownership	100.0	SEI ESOT	N	
00000	Sammons Enterprises, Inc. ESOT.	00000					Whirlwind 1, LLC	WY	NIA	Laramie Wind LLC	Ownership	100.0	SEI ESOT	N	
00000	Sammons Enterprises, Inc. ESOT.	00000					Pathfinder-Zephyr Wind, LLC	WY	NIA	Laramie Wind LLC	Ownership	100.0	SEI ESOT	N	
00000		00000	04 4744404				Sammons Renewable Energy	DE				400.0	051 5007		
00000	Sammons Enterprises, Inc. ESOT.	00000	81-4744404				Holdings, Inc.	DE	NIA	Sammons Infrastructure, Inc	Ownership	100.0	SEI ESOT	N	
00000	0	00000	04 0577004				ODE 0.0. L.	DE	NII A	Sammons Renewable Energy	0	400.0	051 5007		
00000	Sammons Enterprises, Inc. ESOT.	00000	81-2577924				SRE OpCo, Inc.	DE	NIA	Holdings, Inc.	Ownership	100.0	SET ESOT	N	
00000	Sammons Enterprises, Inc. ESOT.		81-4750081				SRE Solar OpCo, Inc	DE	NIA	SRE OpCo, Inc.	Ownership	1	SET ESOT	N	
00000	Sammons Enterprises, Inc. ESOT.	00000	81-4848700				SRE Blocker #1, Inc	DE	NIA	SRE Solar OpCo, Inc	Ownership	100.0	SEI ESOT	N	
00000	Sammons Enterprises, Inc. ESOT.	00000	82-1592062				SRE/Franklin Park Utility Solar	DE	I NIIA	SRE Blocker #1, Inc	Ownership	00.5	SEI ESOT		
00000	Sammons Enterprises, Inc. ESUI.	00000	82 - 1592002				1, LLC	DE	NIA	SRE/Franklin Park Utility	ownership	99.5	SET ESUT	N	
00000	Commono Entorprisos Inc. FCOT	00000	82-1592268				SRE Utility Solar 1, LLC	DE	NILA	Solar 1, LLC	Ownership	100.0	SEI ESOT	l M	
00000	Sammons Enterprises, Inc. ESOT. Sammons Enterprises, Inc. ESOT.	00000	02-1092200				Heelstone Energy, LLC	DE	NIA NIA	SRE Utility Solar 1, LLC	Ownership Ownership	100.0	SET ESOT		
00000	Sammons Enterprises, Inc. ESOT.	00000					Dement Farm, LLC	NC	NIA	Heelstone Energy, LLC	Ownership	100.0	SEL ESOT	N	
00000	Sammons Enterprises, Inc. ESOT.	00000					Raeford Farm, LLC	NC	NIA	Heelstone Energy, LLC	Ownership	100.0	SET ESOT		
00000	Sammons Enterprises, Inc. ESOT.	00000					Duplin Solar II, LLC	NCNC.	NIA	Heelstone Energy, LLC	Ownership	100.0	SET ESOT	I VI	
00000	Sammons Enterprises, Inc. ESOT	00000					North Carolina Solar III, LLC	NCNC.	NIA	Heelstone Energy, LLC	Ownership	100.0	SET ESOT	IV	
00000	Sammons Enterprises, Inc. ESOT. Sammons Enterprises, Inc. ESOT.	00000					Heelstone Energy II, LLC	DE	NIA	SRE Utility Solar 1, LLC	Ownership	100.0	SEI ESOT	IN IN	
00000	Sammons Enterprises, Inc. ESOT.	00000					ABV Holdings, LLC	NC	NIA	Heelstone Energy II, LLC	Ownership	100.0	SET ESOT	NI	
00000	Sammons Enterprises Inc ESOT	00000					Albemarle Solar Center, LLC.	NC	NIA	ABV Holdings, LLC	Ownership	100.0	SET ESOT	N N	
00000	Sammons Enterprises, Inc. ESOT. Sammons Enterprises, Inc. ESOT.	00000					Broadway Solar Center, LLC	NC	NIA	ABV Holdings, LLC	Ownership.	100.0	SET ESOT	N	
00000	Sammons Enterprises, Inc. ESOT.	00000					Van Slyke Solar Center, LLC	NC.		ABV Holdings, LLC	Ownership	100.0	SET ESOT	N	
00000	Sammons Enterprises, Inc. ESOT.	00000					Heelstone Energy III, LLC	DE	NIA	SRE Utility Solar 1, LLC	Ownership	100.0	SET ESOT	N	
00000	Commone Enterprised, me. 2001.	00000					liborotono Energy TTT, EEe			Heelstone Energy Investor II,	о ино тогтр		021 2001		
00000	Sammons Enterprises, Inc. ESOT.	00000					SRK Holdings, LLC	NC	N I A	LLC.	Ownership	90.0	SEI ESOT	lN	
00000	Sammons Enterprises, Inc. ESOT	00000					Kenansville Solar Farm, LLC	NC	NIA	SRK Holdings, LLC	Ownership.	100.0	SEL ESOT	N	
00000	Sammons Enterprises, Inc. ESOT.	00000					Red Hill Solar Center, LLC.	NC	NIA	SRK Holdings, LLC	Ownership.	100.0	ISEL ESOT	N	
00000	Sammons Enterprises, Inc. ESOT.	00000		l			Samarcand Solar Farm, LLC	NC		SRK Holdings, LLC.	Ownership	100.0	SET ESOT	NN	
00000	Sammons Enterprises, Inc. ESOT.	00000					Heelstone Energy IV, LLC	DE		SRE Utility Solar 1, LLC	Ownership		SET ESOT.	N	
							Heelstone Energy Investor III,				,				
00000	Sammons Enterprises, Inc. ESOT.	00000					LLC	DE	NIA	Heelstone Energy IV, LLC	Ownership	100.0	SET ESOT	N	
										Heelstone Energy Investor		1			
00000	Sammons Enterprises, Inc. ESOT.	00000					PV Project Holdings I, LLC	NC	NIA	LLC	Ownership	90.0	SET ESOT	N	
00000	Sammons Enterprises, Inc. ESOT			.			PV Project Holdings I, LLC	NC	NIA	PV Project Lessee I, LLC	Ownership	10.0	SET ESOT	N	
00000		00000		.			PV Project Holdings I, LLC	NC	NIA	Heelstone Energy IV, LLC	Management			ļl	
00000	Sammons Enterprises, Inc. ESOT.	00000					PV Project Lessee I, LLC	NC	NIA	Heelstone Energy IV, LLC	Ownership	1.0	SEI ESOT	N	
00000	Sammons Enterprises, Inc. ESOT.	00000					BRE NC Solar 1, LLC	NC	N I A	PV Project Holdings I, LLC	Ownership	100.0	SET ESOT	N	
1							Shelby Randolph Road Solar I,	l							
00000	Sammons Enterprises, Inc. ESOT.	00000					LLC	NC	NIA	PV Project Holdings I, LLC	Ownership	100.0	SEI ESOT	N	
00000	Sammons Enterprises, Inc. ESOT.	00000					Lafayette Solar I, LLC	NC	NIA	PV Project Holdings I, LLC	Ownership	100.0	SEI ESOTSEI ESOT	N	
00000	Sammons Enterprises, Inc. ESOT.	00000					Rockingham Solar, LLC	NC	NIA	PV Project Holdings I, LLC	Ownership	100.0	SEL ESOT	N	
00000	Sammons Enterprises, Inc. ESOT.	00000					SID Solar I, LLC	NC	NIA	PV Project Holdings I, LLC	Ownership	100.0	SEI ESOT	N	
00000	Sammons Enterprises, Inc. ESOT	00000					York Road Solar I, LLC	NC	NIA	PV Project Holdings I, LLC	Ownership	1100.0	SEI ESOT	N	

Name of Code   Code   Code   Code   Code   Code   Code   Code   Code   Code   Code   Code   Code   Code   Code   Code   Code   Code   Code   Code   Code   Code   Code   Code   Code   Code   Code   Code   Code   Code   Code   Code   Code   Code   Code   Code   Code   Code   Code   Code   Code   Code   Code   Code   Code   Code   Code   Code   Code   Code   Code   Code   Code   Code   Code   Code   Code   Code   Code   Code   Code   Code   Code   Code   Code   Code   Code   Code   Code   Code   Code   Code   Code   Code   Code   Code   Code   Code   Code   Code   Code   Code   Code   Code   Code   Code   Code   Code   Code   Code   Code   Code   Code   Code   Code   Code   Code   Code   Code   Code   Code   Code   Code   Code   Code   Code   Code   Code   Code   Code   Code   Code   Code   Code   Code   Code   Code   Code   Code   Code   Code   Code   Code   Code   Code   Code   Code   Code   Code   Code   Code   Code   Code   Code   Code   Code   Code   Code   Code   Code   Code   Code   Code   Code   Code   Code   Code   Code   Code   Code   Code   Code   Code   Code   Code   Code   Code   Code   Code   Code   Code   Code   Code   Code   Code   Code   Code   Code   Code   Code   Code   Code   Code   Code   Code   Code   Code   Code   Code   Code   Code   Code   Code   Code   Code   Code   Code   Code   Code   Code   Code   Code   Code   Code   Code   Code   Code   Code   Code   Code   Code   Code   Code   Code   Code   Code   Code   Code   Code   Code   Code   Code   Code   Code   Code   Code   Code   Code   Code   Code   Code   Code   Code   Code   Code   Code   Code   Code   Code   Code   Code   Code   Code   Code   Code   Code   Code   Code   Code   Code   Code   Code   Code   Code   Code   Code   Code   Code   Code   Code   Code   Code   Code   Code   Code   Code   Code   Code   Code   Code   Code   Code   Code   Code   Code   Code   Code   Code   Code   Code   Code   Code   Code   Code   Code   Code   Code   Code   Code   Code   Code   Code   Code   Code   Code   Code   Code   Code   Code   Code   Code																
Security   Company   Company   Company   Company   Company   Company   Company   Company   Company   Company   Company   Company   Company   Company   Company   Company   Company   Company   Company   Company   Company   Company   Company   Company   Company   Company   Company   Company   Company   Company   Company   Company   Company   Company   Company   Company   Company   Company   Company   Company   Company   Company   Company   Company   Company   Company   Company   Company   Company   Company   Company   Company   Company   Company   Company   Company   Company   Company   Company   Company   Company   Company   Company   Company   Company   Company   Company   Company   Company   Company   Company   Company   Company   Company   Company   Company   Company   Company   Company   Company   Company   Company   Company   Company   Company   Company   Company   Company   Company   Company   Company   Company   Company   Company   Company   Company   Company   Company   Company   Company   Company   Company   Company   Company   Company   Company   Company   Company   Company   Company   Company   Company   Company   Company   Company   Company   Company   Company   Company   Company   Company   Company   Company   Company   Company   Company   Company   Company   Company   Company   Company   Company   Company   Company   Company   Company   Company   Company   Company   Company   Company   Company   Company   Company   Company   Company   Company   Company   Company   Company   Company   Company   Company   Company   Company   Company   Company   Company   Company   Company   Company   Company   Company   Company   Company   Company   Company   Company   Company   Company   Company   Company   Company   Company   Company   Company   Company   Company   Company   Company   Company   Company   Company   Company   Company   Company   Company   Company   Company   Company   Company   Company   Company   Company   Company   Company   Company   Company   Company   Company   Company   Company   Company   Com	1	2	3	4	5	6	7	8	9	10	11	12	13	14	15	16
Part   Company   Company   Company   Company   Company   Company   Company   Company   Company   Company   Company   Company   Company   Company   Company   Company   Company   Company   Company   Company   Company   Company   Company   Company   Company   Company   Company   Company   Company   Company   Company   Company   Company   Company   Company   Company   Company   Company   Company   Company   Company   Company   Company   Company   Company   Company   Company   Company   Company   Company   Company   Company   Company   Company   Company   Company   Company   Company   Company   Company   Company   Company   Company   Company   Company   Company   Company   Company   Company   Company   Company   Company   Company   Company   Company   Company   Company   Company   Company   Company   Company   Company   Company   Company   Company   Company   Company   Company   Company   Company   Company   Company   Company   Company   Company   Company   Company   Company   Company   Company   Company   Company   Company   Company   Company   Company   Company   Company   Company   Company   Company   Company   Company   Company   Company   Company   Company   Company   Company   Company   Company   Company   Company   Company   Company   Company   Company   Company   Company   Company   Company   Company   Company   Company   Company   Company   Company   Company   Company   Company   Company   Company   Company   Company   Company   Company   Company   Company   Company   Company   Company   Company   Company   Company   Company   Company   Company   Company   Company   Company   Company   Company   Company   Company   Company   Company   Company   Company   Company   Company   Company   Company   Company   Company   Company   Company   Company   Company   Company   Company   Company   Company   Company   Company   Company   Company   Company   Company   Company   Company   Company   Company   Company   Company   Company   Company   Company   Company   Company   Company   Company   Company   Company   Company																
Code   Code   Control Name																
Group   Couge   Couge Name										Relationship		Board,				
Code   Code   Name			NAIC				Publicly									
Surrors Esterprises, Inc. 551, 0000.   Pelsitors Energy (10, 10, 10, 10, 10, 10, 10, 10, 10, 10,	Group		Company				Traded (U.S. or		Domiciliary							
New Summer Enterprises, Inc. 637 (0000)   New Summer Enterprises, Inc. 637 (0000)   P. Fronet Haldings II, ILC   N. NIA   L. C. NIA   L. C. NIA   L. C. NIA   L. C. NIA   L. C. NIA   L. C. NIA   L. C. NIA   L. C. NIA   L. C. NIA   L. C. NIA   L. C. NIA   L. C. NIA   L. C. NIA   L. C. NIA   L. C. NIA   L. C. NIA   L. C. NIA   L. C. NIA   L. C. NIA   L. C. NIA   L. C. NIA   L. C. NIA   L. C. NIA   L. C. NIA   L. C. NIA   L. C. NIA   L. C. NIA   L. C. NIA   L. C. NIA   L. C. NIA   L. C. NIA   L. C. NIA   L. C. NIA   L. C. NIA   L. C. NIA   L. C. NIA   L. C. NIA   L. C. NIA   L. C. NIA   L. C. NIA   L. C. NIA   L. C. NIA   L. C. NIA   L. C. NIA   L. C. NIA   L. C. NIA   L. C. NIA   L. C. NIA   L. C. NIA   L. C. NIA   L. C. NIA   L. C. NIA   L. C. NIA   L. C. NIA   L. C. NIA   L. C. NIA   L. C. NIA   L. C. NIA   L. C. NIA   L. C. NIA   L. C. NIA   L. C. NIA   L. C. NIA   L. C. NIA   L. C. NIA   L. C. NIA   L. C. NIA   L. C. NIA   L. C. NIA   L. C. NIA   L. C. NIA   L. C. NIA   L. C. NIA   L. C. NIA   L. C. NIA   L. C. NIA   L. C. NIA   L. C. NIA   L. C. NIA   L. C. NIA   L. C. NIA   L. C. NIA   L. C. NIA   L. C. NIA   L. C. NIA   L. C. NIA   L. C. NIA   L. C. NIA   L. C. NIA   L. C. NIA   L. C. NIA   L. C. NIA   L. C. NIA   L. C. NIA   L. C. NIA   L. C. NIA   L. C. NIA   L. C. NIA   L. C. NIA   L. C. NIA   L. C. NIA   L. C. NIA   L. C. NIA   L. C. NIA   L. C. NIA   L. C. NIA   L. C. NIA   L. C. NIA   L. C. NIA   L. C. NIA   L. C. NIA   L. C. NIA   L. C. NIA   L. C. NIA   L. C. NIA   L. C. NIA   L. C. NIA   L. C. NIA   L. C. NIA   L. C. NIA   L. C. NIA   L. C. NIA   L. C. NIA   L. C. NIA   L. C. NIA   L. C. NIA   L. C. NIA   L. C. NIA   L. C. NIA   L. C. NIA   L. C. NIA   L. C. NIA   L. C. NIA   L. C. NIA   L. C. NIA   L. C. NIA   L. C. NIA   L. C. NIA   L. C. NIA   L. C. NIA   L. C. NIA   L. C. NIA   L. C. NIA   L. C. NIA   L. C. NIA   L. C. NIA   L. C. NIA   L. C. NIA   L. C. NIA   L. C. NIA   L. C. NIA   L. C. NIA   L. C. NIA   L. C. NIA   L. C. NIA   L. C. NIA   L. C. NIA   L. C. NIA   L. C. NIA   L. C. NIA   L.	Code			Number	RSSD	CIK	International)	Or Affiliates	Location	Entity		Influence, Other)	Percentage	Entity(ies)/Person(s	) (Y/N)	*
Samous Entergrisses, No. 1991 (2000)   December   December   December   December   December   December   December   December   December   December   December   December   December   December   December   December   December   December   December   December   December   December   December   December   December   December   December   December   December   December   December   December   December   December   December   December   December   December   December   December   December   December   December   December   December   December   December   December   December   December   December   December   December   December   December   December   December   December   December   December   December   December   December   December   December   December   December   December   December   December   December   December   December   December   December   December   December   December   December   December   December   December   December   December   December   December   December   December   December   December   December   December   December   December   December   December   December   December   December   December   December   December   December   December   December   December   December   December   December   December   December   December   December   December   December   December   December   December   December   December   December   December   December   December   December   December   December   December   December   December   December   December   December   December   December   December   December   December   December   December   December   December   December   December   December   December   December   December   December   December   December   December   December   December   December   December   December   December   December   December   December   December   December   December   December   December   December   December   December   December   December   December   December   December   December   December   December   December   December   December   December   December   Dec	00000	Sammons Enterprises, Inc. ESOT.	00000					Heelstone Energy V, LLC	DE	NIA	SRE Utility Solar 1, LLC	Ownership	100.0	SET ESOT	N	
Service Enterprises   Inc.   EST   COURD		, , ,						Heelstone Energy Investor IV.								
Note	00000	Sammons Enterprises, Inc. ESOT	00000					LLC	DE	NIA	Heelstone Energy V. LLC	Ownership	100.0	SET ESOT	N	
Sample Enterprises,   Inc.   Inc.   Inc.   Inc.   Inc.   Inc.   Inc.   Inc.   Inc.   Inc.   Inc.   Inc.   Inc.   Inc.   Inc.   Inc.   Inc.   Inc.   Inc.   Inc.   Inc.   Inc.   Inc.   Inc.   Inc.   Inc.   Inc.   Inc.   Inc.   Inc.   Inc.   Inc.   Inc.   Inc.   Inc.   Inc.   Inc.   Inc.   Inc.   Inc.   Inc.   Inc.   Inc.   Inc.   Inc.   Inc.   Inc.   Inc.   Inc.   Inc.   Inc.   Inc.   Inc.   Inc.   Inc.   Inc.   Inc.   Inc.   Inc.   Inc.   Inc.   Inc.   Inc.   Inc.   Inc.   Inc.   Inc.   Inc.   Inc.   Inc.   Inc.   Inc.   Inc.   Inc.   Inc.   Inc.   Inc.   Inc.   Inc.   Inc.   Inc.   Inc.   Inc.   Inc.   Inc.   Inc.   Inc.   Inc.   Inc.   Inc.   Inc.   Inc.   Inc.   Inc.   Inc.   Inc.   Inc.   Inc.   Inc.   Inc.   Inc.   Inc.   Inc.   Inc.   Inc.   Inc.   Inc.   Inc.   Inc.   Inc.   Inc.   Inc.   Inc.   Inc.   Inc.   Inc.   Inc.   Inc.   Inc.   Inc.   Inc.   Inc.   Inc.   Inc.   Inc.   Inc.   Inc.   Inc.   Inc.   Inc.   Inc.   Inc.   Inc.   Inc.   Inc.   Inc.   Inc.   Inc.   Inc.   Inc.   Inc.   Inc.   Inc.   Inc.   Inc.   Inc.   Inc.   Inc.   Inc.   Inc.   Inc.   Inc.   Inc.   Inc.   Inc.   Inc.   Inc.   Inc.   Inc.   Inc.   Inc.   Inc.   Inc.   Inc.   Inc.   Inc.   Inc.   Inc.   Inc.   Inc.   Inc.   Inc.   Inc.   Inc.   Inc.   Inc.   Inc.   Inc.   Inc.   Inc.   Inc.   Inc.   Inc.   Inc.   Inc.   Inc.   Inc.   Inc.   Inc.   Inc.   Inc.   Inc.   Inc.   Inc.   Inc.   Inc.   Inc.   Inc.   Inc.   Inc.   Inc.   Inc.   Inc.   Inc.   Inc.   Inc.   Inc.   Inc.   Inc.   Inc.   Inc.   Inc.   Inc.   Inc.   Inc.   Inc.   Inc.   Inc.   Inc.   Inc.   Inc.   Inc.   Inc.   Inc.   Inc.   Inc.   Inc.   Inc.   Inc.   Inc.   Inc.   Inc.   Inc.   Inc.   Inc.   Inc.   Inc.   Inc.   Inc.   Inc.   Inc.   Inc.   Inc.   Inc.   Inc.   Inc.   Inc.   Inc.   Inc.   Inc.   Inc.   Inc.   Inc.   Inc.   Inc.   Inc.   Inc.   Inc.   Inc.   Inc.   Inc.   Inc.   Inc.   Inc.   Inc.   Inc.   Inc.   Inc.   Inc.   Inc.   Inc.   Inc.   Inc.   Inc.   Inc.   Inc.   Inc.   Inc.   Inc.   Inc.   Inc.   Inc.   Inc.   Inc.   Inc.   Inc.   Inc.   Inc.   Inc.		]							1	1						
	00000	Sammons Enterprises Inc ESOT	00000					PV Project Holdings II IIC	NC.	NIA	0,	Ownership	90.0	SEL ESOT	l N	
											PV Project Lessee II IIC		10.0	SEL ESOT	N	
00000   Samons Enterprises   Inc. EST   00000   Magnet   Samons Enterprises   Inc. EST   00000   Magnet   Samons Enterprises   Inc. EST   00000   Magnet   Samons Enterprises   Inc. EST   00000   Magnet   Samons Enterprises   Inc. EST   00000   Magnet   Samons Enterprises   Inc. EST   00000   Magnet   Magnet   Magnet   Magnet   Magnet   Magnet   Magnet   Magnet   Magnet   Magnet   Magnet   Magnet   Magnet   Magnet   Magnet   Magnet   Magnet   Magnet   Magnet   Magnet   Magnet   Magnet   Magnet   Magnet   Magnet   Magnet   Magnet   Magnet   Magnet   Magnet   Magnet   Magnet   Magnet   Magnet   Magnet   Magnet   Magnet   Magnet   Magnet   Magnet   Magnet   Magnet   Magnet   Magnet   Magnet   Magnet   Magnet   Magnet   Magnet   Magnet   Magnet   Magnet   Magnet   Magnet   Magnet   Magnet   Magnet   Magnet   Magnet   Magnet   Magnet   Magnet   Magnet   Magnet   Magnet   Magnet   Magnet   Magnet   Magnet   Magnet   Magnet   Magnet   Magnet   Magnet   Magnet   Magnet   Magnet   Magnet   Magnet   Magnet   Magnet   Magnet   Magnet   Magnet   Magnet   Magnet   Magnet   Magnet   Magnet   Magnet   Magnet   Magnet   Magnet   Magnet   Magnet   Magnet   Magnet   Magnet   Magnet   Magnet   Magnet   Magnet   Magnet   Magnet   Magnet   Magnet   Magnet   Magnet   Magnet   Magnet   Magnet   Magnet   Magnet   Magnet   Magnet   Magnet   Magnet   Magnet   Magnet   Magnet   Magnet   Magnet   Magnet   Magnet   Magnet   Magnet   Magnet   Magnet   Magnet   Magnet   Magnet   Magnet   Magnet   Magnet   Magnet   Magnet   Magnet   Magnet   Magnet   Magnet   Magnet   Magnet   Magnet   Magnet   Magnet   Magnet   Magnet   Magnet   Magnet   Magnet   Magnet   Magnet   Magnet   Magnet   Magnet   Magnet   Magnet   Magnet   Magnet   Magnet   Magnet   Magnet   Magnet   Magnet   Magnet   Magnet   Magnet   Magnet   Magnet   Magnet   Magnet   Magnet   Magnet   Magnet   Magnet   Magnet   Magnet   Magnet   Magnet   Magnet   Magnet   Magnet   Magnet   Magnet   Magnet   Magnet   Magnet   Magnet   Magnet   Magnet   Magnet   Magnet   Magnet   Magnet   Magne	00000	Commono Enterprisedo, me. 2001.									Heelstone Energy V IIC	Management		021 2001		
Samons Enterprises, inc. EST 00000   Samons Enterprises, inc. EST 00000   Balean Solar, LLC   NC   NI   A PP reject Holdings   1, LLC   Verenthip   10.0   SEI EST   NI   0.00000   Samons Enterprises, inc. EST 00000   Balean Solar, LLC   NC   NI   A PP reject Holdings   1, LLC   Verenthip   10.0   SEI EST   NI   0.00000   Samons Enterprises, inc. EST 00000   Samons Enterprises, inc. EST 00000   Samons Enterprises, inc. EST 00000   Samons Enterprises, inc. EST 00000   Samons Enterprises, inc. EST 00000   Samons Enterprises, inc. EST 00000   Samons Enterprises, inc. EST 00000   Samons Enterprises, inc. EST 00000   Samons Enterprises, inc. EST 00000   Samons Enterprises, inc. EST 00000   Samons Enterprises, inc. EST 00000   Samons Enterprises, inc. EST 00000   PP reject Holdings   11, LLC   NC   NI   NI   NI   NI   NI   NI   N		Sammons Enterprises Inc ESOT	00000								Heelstone Energy V IIC	Management	1.0	SEL ESOT	N	
Balans Start   LC		Sammone Enterprises, Inc. ESOT	00000					Menen Solar IIC					100.0	SET ESULT	N	
Decided Solar   LIC   MC   ML   Project Holdings   I.   LIC   Decerating   100.0 SE   ESST   N		Sammons Enterprises, Inc. ESOT	00000					Ralcam Solar IIC		NIA	IPV Project Holdings II, LLC		100.0	SET ESULT	N	
		Commons Enterprises, Inc. EOOT	00000							NI A	DV Project Holdings II, LLC		100.0	CEL ECUT		
		Commons Enterprises, IIIC. ESUL.	00000							NI A	DV Project Holdings II, LLC		100.0	OEI EONT		
Design   Design   Design   Design   Design   Design   Design   Design   Design   Design   Design   Design   Design   Design   Design   Design   Design   Design   Design   Design   Design   Design   Design   Design   Design   Design   Design   Design   Design   Design   Design   Design   Design   Design   Design   Design   Design   Design   Design   Design   Design   Design   Design   Design   Design   Design   Design   Design   Design   Design   Design   Design   Design   Design   Design   Design   Design   Design   Design   Design   Design   Design   Design   Design   Design   Design   Design   Design   Design   Design   Design   Design   Design   Design   Design   Design   Design   Design   Design   Design   Design   Design   Design   Design   Design   Design   Design   Design   Design   Design   Design   Design   Design   Design   Design   Design   Design   Design   Design   Design   Design   Design   Design   Design   Design   Design   Design   Design   Design   Design   Design   Design   Design   Design   Design   Design   Design   Design   Design   Design   Design   Design   Design   Design   Design   Design   Design   Design   Design   Design   Design   Design   Design   Design   Design   Design   Design   Design   Design   Design   Design   Design   Design   Design   Design   Design   Design   Design   Design   Design   Design   Design   Design   Design   Design   Design   Design   Design   Design   Design   Design   Design   Design   Design   Design   Design   Design   Design   Design   Design   Design   Design   Design   Design   Design   Design   Design   Design   Design   Design   Design   Design   Design   Design   Design   Design   Design   Design   Design   Design   Design   Design   Design   Design   Design   Design   Design   Design   Design   Design   Design   Design   Design   Design   Design   Design   Design   Design   Design   Design   Design   Design   Design   Design   Design   Design   Design   Design   Design   Design   Design   Design   Design   Design   Design   Design   Design   D		Commons Enterprises, IIIC. ESUI.	00000							NIA	DV Project Holdings II, LLC		100.0	OEI EOUT		
Neelstone Energy   Investor V,   DE   NIA   Heelstone Energy   II, LLC   Ownership   100.0   SE   ESOT   N		Commons Enterprises, Inc. ESUI.	00000					Sweetgum Solar, LLC		NIA	PV Project nordings II, LLC		100.0	DE   E   E   DO		
Composition   Composition   Composition   Composition   Composition   Composition   Composition   Composition   Composition   Composition   Composition   Composition   Composition   Composition   Composition   Composition   Composition   Composition   Composition   Composition   Composition   Composition   Composition   Composition   Composition   Composition   Composition   Composition   Composition   Composition   Composition   Composition   Composition   Composition   Composition   Composition   Composition   Composition   Composition   Composition   Composition   Composition   Composition   Composition   Composition   Composition   Composition   Composition   Composition   Composition   Composition   Composition   Composition   Composition   Composition   Composition   Composition   Composition   Composition   Composition   Composition   Composition   Composition   Composition   Composition   Composition   Composition   Composition   Composition   Composition   Composition   Composition   Composition   Composition   Composition   Composition   Composition   Composition   Composition   Composition   Composition   Composition   Composition   Composition   Composition   Composition   Composition   Composition   Composition   Composition   Composition   Composition   Composition   Composition   Composition   Composition   Composition   Composition   Composition   Composition   Composition   Composition   Composition   Composition   Composition   Composition   Composition   Composition   Composition   Composition   Composition   Composition   Composition   Composition   Composition   Composition   Composition   Composition   Composition   Composition   Composition   Composition   Composition   Composition   Composition   Composition   Composition   Composition   Composition   Composition   Composition   Composition   Composition   Composition   Composition   Composition   Composition   Composition   Composition   Composition   Composition   Composition   Composition   Composition   Composition   Composition	00000	Janinons Enterprises, Inc. ESUL								N   A	one utility solar I, LLC	ownership	100.0	DE1 E901	N	
Description   Description   Description   Description   Description   Description   Description   Description   Description   Description   Description   Description   Description   Description   Description   Description   Description   Description   Description   Description   Description   Description   Description   Description   Description   Description   Description   Description   Description   Description   Description   Description   Description   Description   Description   Description   Description   Description   Description   Description   Description   Description   Description   Description   Description   Description   Description   Description   Description   Description   Description   Description   Description   Description   Description   Description   Description   Description   Description   Description   Description   Description   Description   Description   Description   Description   Description   Description   Description   Description   Description   Description   Description   Description   Description   Description   Description   Description   Description   Description   Description   Description   Description   Description   Description   Description   Description   Description   Description   Description   Description   Description   Description   Description   Description   Description   Description   Description   Description   Description   Description   Description   Description   Description   Description   Description   Description   Description   Description   Description   Description   Description   Description   Description   Description   Description   Description   Description   Description   Description   Description   Description   Description   Description   Description   Description   Description   Description   Description   Description   Description   Description   Description   Description   Description   Description   Description   Description   Description   Description   Description   Description   Description   Description   Description   Description	00000	0	00000					Heerstone Energy Investor V,	DE	NII A	Hardata Francis VI 110	O	400.0	051 5007	N.	
December   December   December   December   December   December   December   December   December   December   December   December   December   December   December   December   December   December   December   December   December   December   December   December   December   December   December   December   December   December   December   December   December   December   December   December   December   December   December   December   December   December   December   December   December   December   December   December   December   December   December   December   December   December   December   December   December   December   December   December   December   December   December   December   December   December   December   December   December   December   December   December   December   December   December   December   December   December   December   December   December   December   December   December   December   December   December   December   December   December   December   December   December   December   December   December   December   December   December   December   December   December   December   December   December   December   December   December   December   December   December   December   December   December   December   December   December   December   December   December   December   December   December   December   December   December   December   December   December   December   December   December   December   December   December   December   December   December   December   December   December   December   December   December   December   December   December   December   December   December   December   December   December   December   December   December   December   December   December   December   December   December   December   December   December   December   December   December   December   December   December   December   December   December   December   December   December   December   December   December   December   December   December   December   December   December	00000	Sammons Enterprises, Inc. ESUL	00000					LL6	DE	NIA	Heeistone Energy VI, LLC	Ownersnip	100.0	SET ESUI	N	
Description   Description   Description   Description   Description   Description   Description   Description   Description   Description   Description   Description   Description   Description   Description   Description   Description   Description   Description   Description   Description   Description   Description   Description   Description   Description   Description   Description   Description   Description   Description   Description   Description   Description   Description   Description   Description   Description   Description   Description   Description   Description   Description   Description   Description   Description   Description   Description   Description   Description   Description   Description   Description   Description   Description   Description   Description   Description   Description   Description   Description   Description   Description   Description   Description   Description   Description   Description   Description   Description   Description   Description   Description   Description   Description   Description   Description   Description   Description   Description   Description   Description   Description   Description   Description   Description   Description   Description   Description   Description   Description   Description   Description   Description   Description   Description   Description   Description   Description   Description   Description   Description   Description   Description   Description   Description   Description   Description   Description   Description   Description   Description   Description   Description   Description   Description   Description   Description   Description   Description   Description   Description   Description   Description   Description   Description   Description   Description   Description   Description   Description   Description   Description   Description   Description   Description   Description   Description   Description   Description   Description   Description   Description   Description   Description   Description								50 5						051 5007		
00000   00000   00000   00000   00000   00000   00000   000000										NIA	LLC		90.0	SET ESOT	N	
D00000   Samons Enterprises, Inc. ESTI (00000   PV Project Lessee III, LLC   NC. NIA   Heelstone Energy VI, LLC   Management   1.0   SET ESTI   NC   NC   NIA   PV Project Holdings III, LLC   NC. NIA   PV Project Holdings III, LLC   NC   NIA   PV Project Holdings III, LLC   NC   NIA   PV Project Holdings III, LLC   NC   NIA   PV Project Holdings III, LLC   NC   NIA   PV Project Holdings III, LLC   NC   NIA   PV Project Holdings III, LLC   NC   NIA   PV Project Holdings III, LLC   NC   NIA   PV Project Holdings III, LLC   NC   NIA   PV Project Holdings III, LLC   NC   NIA   PV Project Holdings III, LLC   NC   NIA   PV Project Holdings III, LLC   NC   NIA   PV Project Holdings III, LLC   NC   NIA   PV Project Holdings III, LLC   NC   NIA   PV Project Holdings III, LLC   NC   NIA   PV Project Holdings III, LLC   NC   NIA   PV Project Holdings III, LLC   NC   NIA   PV Project Holdings III, LLC   NC   NIA   PV Project Holdings III, LLC   NC   NIA   PV Project Holdings III, LLC   NC   NIA   PV Project Holdings III, LLC   NC   NIA   PV Project Holdings III, LLC   NC   NIA   PV Project Holdings III, LLC   NC   NIA   PV Project Holdings III, LLC   NC   NIA   PV Project Holdings III, LLC   NC   NIA   PV Project Holdings III, LLC   NC   NIA   PV Project Holdings III, LLC   NC   NIA   PV Project Holdings III, LLC   NC   NIA   PV Project Holdings III, LLC   NC   NIA   PV Project Holdings III, LLC   NC   NIA   PV Project Holdings III, LLC   NC   NIA   PV Project Holdings III, LLC   NC   NIA   PV Project Holdings III, LLC   NC   NIA   NIA   PV Project Holdings III, LLC   NC   NIA   NIA   NIA   PV Project Holdings III, LLC   NC   NIA   NIA   NIA   NIA   NIA   NIA   NIA   NIA   NIA   NIA   NIA   NIA   NIA   NIA   NIA   NIA   NIA   NIA   NIA   NIA   NIA   NIA   NIA   NIA   NIA   NIA   NIA   NIA   NIA   NIA   NIA   NIA   NIA   NIA   NIA   NIA   NIA   NIA   NIA   NIA   NIA   NIA   NIA   NIA   NIA   NIA   NIA   NIA   NIA   NIA   NIA   NIA   NIA   NIA   NIA   NIA   NIA   NIA   NIA   NIA   NIA   NIA   NIA   NIA   NIA   NIA   NIA   N		Sammons Enterprises, Inc. ESOT.								N I A	PV Project Lessee III, LLC		10.0	SE   ESOT	N	
D00000   Samons Enterprises   Inc. ESOT   00000   D0000   ESOT   N   D00000   ESOT   N   D00000   ESOT   N   D00000   ESOT   N   D00000   ESOT   N   D00000   ESOT   N   D00000   ESOT   N   D00000   ESOT   N   D00000   ESOT   N   D00000   ESOT   N   D00000   ESOT   N   D00000   ESOT   N   D00000   ESOT   N   D00000   ESOT   N   D00000   ESOT   N   D00000   ESOT   N   D00000   ESOT   N   D00000   ESOT   N   D00000   ESOT   N   D00000   ESOT   N   D00000   ESOT   N   D00000   ESOT   N   D00000   ESOT   N   D00000   ESOT   N   D00000   ESOT   N   D00000   ESOT   N   D00000   ESOT   N   D00000   ESOT   N   D00000   ESOT   N   D00000   ESOT   N   D00000   ESOT   D00000   ESOT   D00000   ESOT   D00000   ESOT   D00000   ESOT   D00000   ESOT   D00000   ESOT   D00000   ESOT   D00000   ESOT   D00000   ESOT   D00000   ESOT   D00000   ESOT   D00000   ESOT   D00000   ESOT   D00000   ESOT   D00000   ESOT   D00000   ESOT   D00000   ESOT   D00000   ESOT   D00000   ESOT   D00000   ESOT   D00000   ESOT   D00000   ESOT   D00000   ESOT   D00000   ESOT   D00000   ESOT   D00000   ESOT   D00000   ESOT   D00000   ESOT   D00000   ESOT   D00000   ESOT   D00000   ESOT   D00000   ESOT   D00000   ESOT   D00000   ESOT   D00000   ESOT   D00000   ESOT   D00000   ESOT   D00000   ESOT   D00000   ESOT   D00000   ESOT   D00000   ESOT   D00000   ESOT   D00000   ESOT   D00000   ESOT   D00000   ESOT   D00000   ESOT   D00000   ESOT   D00000   ESOT   D00000   ESOT   D00000   ESOT   D00000   ESOT   D00000   ESOT   D00000   ESOT   D00000   ESOT   D00000   ESOT   D00000   ESOT   D00000   ESOT   D00000   ESOT   D00000   ESOT   D00000   ESOT   D00000   ESOT   D00000   ESOT   D00000   ESOT   D00000   ESOT   D00000   ESOT   D00000   ESOT   D00000   ESOT   D00000   ESOT   D00000   ESOT   D00000   ESOT   D00000   ESOT   D00000   ESOT   D00000   ESOT   D00000   ESOT   D00000   ESOT   D00000   ESOT   D00000   ESOT   D00000   ESOT   D00000   ESOT   D00000   ESOT   D000000   ESOT   D000000   ESOT   D000000   ESOT   D000000   ESOT   D000000   ESOT   D000000   ESOT			00000					PV Project Holdings III, LLC			Heelstone Energy VI, LLC					
DOX000   Sammons Enterprises, Inc. ESOT, 10000.   Nashville Farms, LLC   N.C. NIA.   PV Project Holdings III, LLC   Numership.   100.0   SEI ESOT   N.		Sammons Enterprises, Inc. ESOT.	00000					PV Project Lessee III, LLC			Heelstone Energy VI, LLC	Management	1.0	SET ESOT	N	
DOX000   Sammons Enterprises, Inc. ESOT, 10000.   Nashville Farms, LLC   N.C. NIA.   PV Project Holdings III, LLC   Numership.   100.0   SEI ESOT   N.		Sammons Enterprises, Inc. ESOT.	00000					Morgan Farm, LLC		NIA	PV Project Holdings III, LLC	Ownership	100.0	SET ESOT	N	
DOX000   Sammons Enterprises, Inc. ESOT, 10000.   Nashville Farms, LLC   N.C. NIA.   PV Project Holdings III, LLC   Numership.   100.0   SEI ESOT   N.		Sammons Enterprises, Inc. ESOT.	00000								PV Project Holdings III, LLC	Ownership	100.0	SET ESOT	N	
D00000   Sammons Enterprises   Inc. ESDT   000000   ESA Selma N1   LLC   NC   NIA   PV Project Holdings III   LLC   Ownership   100 0   SE   ESDT   N   N   N   N   N   N   N   N   N	00000	Sammons Enterprises, Inc. ESOT	00000					Nashville Farms, LLC	NC	NIA	PV Project Holdings III, LLC	Ownership	100.0	SET ESOT	N	
D00000   Sammons Enterprises   Inc. ESDT   000000   ESA Selman Nf   LLC   NC   NIA   PV Project Holdings III   LLC   Ownership   100 0   SE ESDT   N   N   N   N   N   N   N   N   N		Sammons Enterprises, Inc. ESOT	00000					ESA Newton Grove 1 NC, LLC	NC	N I A	PV Project Holdings III, LLC	Ownership.	100.0	SET ESOT	. l N	
00000   Sammons Enterprises   Inc. ESOT   00000     ESA smithfield 1 MC, LLC   NC   NIA   PV Project Holdings II   LLC   0 womership   100.0   SET ESOT   N	00000	Sammons Enterprises, Inc. ESOT	00000		l				NC	N I A	PV Project Holdings III, LLC	Ownership.	100.0	ISEL ESOT	N	
Decompose   Decompose   Decompose   Decompose   Decompose   Decompose   Decompose   Decompose   Decompose   Decompose   Decompose   Decompose   Decompose   Decompose   Decompose   Decompose   Decompose   Decompose   Decompose   Decompose   Decompose   Decompose   Decompose   Decompose   Decompose   Decompose   Decompose   Decompose   Decompose   Decompose   Decompose   Decompose   Decompose   Decompose   Decompose   Decompose   Decompose   Decompose   Decompose   Decompose   Decompose   Decompose   Decompose   Decompose   Decompose   Decompose   Decompose   Decompose   Decompose   Decompose   Decompose   Decompose   Decompose   Decompose   Decompose   Decompose   Decompose   Decompose   Decompose   Decompose   Decompose   Decompose   Decompose   Decompose   Decompose   Decompose   Decompose   Decompose   Decompose   Decompose   Decompose   Decompose   Decompose   Decompose   Decompose   Decompose   Decompose   Decompose   Decompose   Decompose   Decompose   Decompose   Decompose   Decompose   Decompose   Decompose   Decompose   Decompose   Decompose   Decompose   Decompose   Decompose   Decompose   Decompose   Decompose   Decompose   Decompose   Decompose   Decompose   Decompose   Decompose   Decompose   Decompose   Decompose   Decompose   Decompose   Decompose   Decompose   Decompose   Decompose   Decompose   Decompose   Decompose   Decompose   Decompose   Decompose   Decompose   Decompose   Decompose   Decompose   Decompose   Decompose   Decompose   Decompose   Decompose   Decompose   Decompose   Decompose   Decompose   Decompose   Decompose   Decompose   Decompose   Decompose   Decompose   Decompose   Decompose   Decompose   Decompose   Decompose   Decompose   Decompose   Decompose   Decompose   Decompose   Decompose   Decompose   Decompose   Decompose   Decompose   Decompose   Decompose   Decompose   Decompose   Decompose   Decompose   Decompose   Decompose   Decompose   Decompose   Decompose   Decompose   Decompose   Decompose   Decompose   Decompose   Decompose   Decompose   Decompose   Decompose   Deco	00000	Sammons Enterprises. Inc. ESOT	00000					ESA Smithfield 1 NC. LLC	NC	NIA	PV Project Holdings III. LLC	Ownership	100.0	SEL ESOT	N	
Heelstone Energy Investor VI,   DE		Sammons Enterprises, Inc. ESOT	00000							NIA	SRE Utility Solar 1. LLC		100.0	SEL ESOT	N	
December   December   December   December   December   December   December   December   December   December   December   December   December   December   December   December   December   December   December   December   December   December   December   December   December   December   December   December   December   December   December   December   December   December   December   December   December   December   December   December   December   December   December   December   December   December   December   December   December   December   December   December   December   December   December   December   December   December   December   December   December   December   December   December   December   December   December   December   December   December   December   December   December   December   December   December   December   December   December   December   December   December   December   December   December   December   December   December   December   December   December   December   December   December   December   December   December   December   December   December   December   December   December   December   December   December   December   December   December   December   December   December   December   December   December   December   December   December   December   December   December   December   December   December   December   December   December   December   December   December   December   December   December   December   December   December   December   December   December   December   December   December   December   December   December   December   December   December   December   December   December   December   December   December   December   December   December   December   December   December   December   December   December   December   December   December   December   December   December   December   December   December   December   December   December   December   December   December   December   December   December   December   December   December   December   December																
00000   Sammons Enterprises, Inc. ESOT   00000   PV Project Holdings IV, LLC   NC   NIA   LLC   NC   NIA   Heelstone Energy Investor VI,   00000   Sammons Enterprises, Inc. ESOT   00000   PV Project Holdings IV, LLC   NC   NIA   Heelstone Energy VII, LLC   Management   1.0   SEI ESOT   N   N   00000   Sammons Enterprises, Inc. ESOT   00000   PV Project Holdings IV, LLC   NC   NIA   Heelstone Energy VII, LLC   Management   1.0   SEI ESOT   N   N   00000   Sammons Enterprises, Inc. ESOT   00000   Sammons Enterprises, Inc. ESOT   00000   Sammons Enterprises, Inc. ESOT   00000   Sammons Enterprises, Inc. ESOT   00000   Sammons Enterprises, Inc. ESOT   00000   Sammons Enterprises, Inc. ESOT   00000   Sammons Enterprises, Inc. ESOT   00000   Sammons Enterprises, Inc. ESOT   00000   Sammons Enterprises, Inc. ESOT   00000   Sammons Enterprises, Inc. ESOT   00000   Sammons Enterprises, Inc. ESOT   00000   Sammons Enterprises, Inc. ESOT   00000   Sammons Enterprises, Inc. ESOT   00000   Sammons Enterprises, Inc. ESOT   00000   Sammons Enterprises, Inc. ESOT   00000   Sammons Enterprises, Inc. ESOT   00000   Sammons Enterprises, Inc. ESOT   00000   Sammons Enterprises, Inc. ESOT   00000   Sammons Enterprises, Inc. ESOT   00000   Sammons Enterprises, Inc. ESOT   00000   Sammons Enterprises, Inc. ESOT   00000   Sammons Enterprises, Inc. ESOT   00000   Sammons Enterprises, Inc. ESOT   00000   Sammons Enterprises, Inc. ESOT   00000   Sammons Enterprises, Inc. ESOT   00000   Sammons Enterprises, Inc. ESOT   00000   Sammons Enterprises, Inc. ESOT   00000   Sammons Enterprises, Inc. ESOT   00000   Sammons Enterprises, Inc. ESOT   00000   Sammons Enterprises, Inc. ESOT   00000   Sammons Enterprises, Inc. ESOT   00000   Sammons Enterprises, Inc. ESOT   00000   Sammons Enterprises, Inc. ESOT   00000   Sammons Enterprises, Inc. ESOT   00000   Sammons Enterprises, Inc. ESOT   00000   Sammons Enterprises, Inc. ESOT   00000   Sammons Enterprises, Inc. ESOT   00000   Sammons Enterprises, Inc. ESOT   00000   Sammons Enterprises, Inc. E	00000	Sammons Enterprises Inc ESOT	00000					IIC	DF	NIA	Heelstone Energy VII IIC	Management	1.0	SEL ESOT	l N	
D00000   Sammons Enterprises, Inc. ESOT   00000   D00000   D00000   PV Project Holdings IV, LLC   NC   NIA   LLC   NC   NIA   PV Project Lessee IV, LLC   Wanagement   No   NIA   NC   NIA   NIA   NIA   NIA   NIA   NIA   NIA   NIA   NIA   NIA   NIA   NIA   NIA   NIA   NIA   NIA   NIA   NIA   NIA   NIA   NIA   NIA   NIA   NIA   NIA   NIA   NIA   NIA   NIA   NIA   NIA   NIA   NIA   NIA   NIA   NIA   NIA   NIA   NIA   NIA   NIA   NIA   NIA   NIA   NIA   NIA   NIA   NIA   NIA   NIA   NIA   NIA   NIA   NIA   NIA   NIA   NIA   NIA   NIA   NIA   NIA   NIA   NIA   NIA   NIA   NIA   NIA   NIA   NIA   NIA   NIA   NIA   NIA   NIA   NIA   NIA   NIA   NIA   NIA   NIA   NIA   NIA   NIA   NIA   NIA   NIA   NIA   NIA   NIA   NIA   NIA   NIA   NIA   NIA   NIA   NIA   NIA   NIA   NIA   NIA   NIA   NIA   NIA   NIA   NIA   NIA   NIA   NIA   NIA   NIA   NIA   NIA   NIA   NIA   NIA   NIA   NIA   NIA   NIA   NIA   NIA   NIA   NIA   NIA   NIA   NIA   NIA   NIA   NIA   NIA   NIA   NIA   NIA   NIA   NIA   NIA   NIA   NIA   NIA   NIA   NIA   NIA   NIA   NIA   NIA   NIA   NIA   NIA   NIA   NIA   NIA   NIA   NIA   NIA   NIA   NIA   NIA   NIA   NIA   NIA   NIA   NIA   NIA   NIA   NIA   NIA   NIA   NIA   NIA   NIA   NIA   NIA   NIA   NIA   NIA   NIA   NIA   NIA   NIA   NIA   NIA   NIA   NIA   NIA   NIA   NIA   NIA   NIA   NIA   NIA   NIA   NIA   NIA   NIA   NIA   NIA   NIA   NIA   NIA   NIA   NIA   NIA   NIA   NIA   NIA   NIA   NIA   NIA   NIA   NIA   NIA   NIA   NIA   NIA   NIA   NIA   NIA   NIA   NIA   NIA   NIA   NIA   NIA   NIA   NIA   NIA   NIA   NIA   NIA   NIA   NIA   NIA   NIA   NIA   NIA   NIA   NIA   NIA   NIA   NIA   NIA   NIA   NIA   NIA   NIA   NIA   NIA   NIA   NIA   NIA   NIA   NIA   NIA   NIA   NIA   NIA   NIA   NIA   NIA   NIA   NIA   NIA   NIA   NIA   NIA   NIA   NIA   NIA   NIA   NIA   NIA   NIA   NIA   NIA   NIA   NIA   NIA   NIA   NIA   NIA   NIA   NIA   NIA   NIA   NIA   NIA   NIA   NIA   NIA   NIA   NIA   NIA   NIA   NIA   NIA   NIA   NIA   NIA   NIA   NIA   NIA   NIA   NIA   NIA   NIA   NIA   NIA   NIA   NIA   NIA   N	00000	Cammono 2.1(0.p. 1000)							1		Heelstone Energy Investor VI	mariagomorre		02. 200.		
D00000   Sammons Enterprises, Inc. ESOT, 00000   PV Project Holdings IV, LLC. NC. NIA   PV Project Lessee IV, LLC. Ownership. 10.0   SEI ESOT. NIA   PV Project Lesses IV, LLC. Ownership. 10.0   SEI ESOT. NIA   Heelstone Energy VII, LLC. Wanagement 1.0   SEI ESOT. NIA   Heelstone Energy VII, LLC. Wanagement 1.0   SEI ESOT. NIA   Heelstone Energy VII, LLC. Wanagement 1.0   SEI ESOT. NIA   NIA   PV Project Holdings IV, LLC. Ownership. 100.0   SEI ESOT. NIA   NIA   PV Project Holdings IV, LLC. Ownership. 100.0   SEI ESOT. NIA   NIA   PV Project Holdings IV, LLC. Ownership. 100.0   SEI ESOT. NIA   NIA   PV Project Holdings IV, LLC. Ownership. 100.0   SEI ESOT. NIA   NIA   PV Project Holdings IV, LLC. Ownership. 100.0   SEI ESOT. NIA   NIA   PV Project Holdings IV, LLC. Ownership. 100.0   SEI ESOT. NIA   NIA   PV Project Holdings IV, LLC. Ownership. 100.0   SEI ESOT. NIA   NIA   PV Project Holdings IV, LLC. Ownership. 100.0   SEI ESOT. NIA   NIA   PV Project Holdings IV, LLC. Ownership. 100.0   SEI ESOT. NIA   NIA   PV Project Holdings IV, LLC. Ownership. 100.0   SEI ESOT. NIA   NIA   PV Project Holdings IV, LLC. Ownership. 100.0   SEI ESOT. NIA   SEI Utility Solar 1, LLC. Ownership. 100.0   SEI ESOT. NIA   SEI Utility Solar 1, LLC. Ownership. 100.0   SEI ESOT. NIA   SEI Utility Solar 1, LLC. Ownership. 100.0   SEI ESOT. NIA   SEI Utility Solar 1, LLC. Ownership. 100.0   SEI ESOT. NIA   SEI ESOT. NIA   SEI Utility Solar 1, LLC. Ownership. 100.0   SEI ESOT. NIA   SEI ESOT. NIA   SEI ESOT. NIA   SEI ESOT. NIA   SEI ESOT. NIA   SEI ESOT. NIA   SEI ESOT. NIA   SEI ESOT. NIA   SEI ESOT. NIA   SEI ESOT. NIA   SEI ESOT. NIA   SEI ESOT. NIA   SEI ESOT. NIA   SEI ESOT. NIA   SEI ESOT. NIA   SEI ESOT. NIA   SEI ESOT. NIA   SEI ESOT. NIA   SEI ESOT. NIA   SEI ESOT. NIA   SEI ESOT. NIA   SEI ESOT. NIA   SEI ESOT. NIA   SEI ESOT. NIA   SEI ESOT. NIA   SEI ESOT. NIA   SEI ESOT. NIA   SEI ESOT. NIA   SEI ESOT. NIA   SEI ESOT. NIA   SEI ESOT. NIA   SEI ESOT. NIA   SEI ESOT. NIA   SEI ESOT. NIA   SEI ESOT. NIA   SEI ESOT. NIA   SEI	00000	Sammons Enterprises Inc FSOT	00000					PV Project Holdings IV IIC	NC.	NIA		Ownership	90 n	SEL ESOT	N	
00000   None					1						PV Project Lessee IV IIC		10.0	SEL ESOT	N N	
Double   Double   Double   Double   Double   Double   Double   Double   Double   Double   Double   Double   Double   Double   Double   Double   Double   Double   Double   Double   Double   Double   Double   Double   Double   Double   Double   Double   Double   Double   Double   Double   Double   Double   Double   Double   Double   Double   Double   Double   Double   Double   Double   Double   Double   Double   Double   Double   Double   Double   Double   Double   Double   Double   Double   Double   Double   Double   Double   Double   Double   Double   Double   Double   Double   Double   Double   Double   Double   Double   Double   Double   Double   Double   Double   Double   Double   Double   Double   Double   Double   Double   Double   Double   Double   Double   Double   Double   Double   Double   Double   Double   Double   Double   Double   Double   Double   Double   Double   Double   Double   Double   Double   Double   Double   Double   Double   Double   Double   Double   Double   Double   Double   Double   Double   Double   Double   Double   Double   Double   Double   Double   Double   Double   Double   Double   Double   Double   Double   Double   Double   Double   Double   Double   Double   Double   Double   Double   Double   Double   Double   Double   Double   Double   Double   Double   Double   Double   Double   Double   Double   Double   Double   Double   Double   Double   Double   Double   Double   Double   Double   Double   Double   Double   Double   Double   Double   Double   Double   Double   Double   Double   Double   Double   Double   Double   Double   Double   Double   Double   Double   Double   Double   Double   Double   Double   Double   Double   Double   Double   Double   Double   Double   Double   Double   Double   Double   Double   Double   Double   Double   Double   Double   Double   Double   Double   Double   Double   Double   Double   Double   Double   Double   Double   Double   Double   Double   Double   Double   Double   Double   Double   Double   Double   Double   Double   Double   D		- Commons Enterprisos, 1110. E001.						PV Project Holdings IV IIC					1	02.1 2001		
00000   Sammons Enterprises   Inc. ESOT   00000   00000   00000   00000   00000   00000   00000   00000   00000   00000   00000   00000   00000   00000   00000   00000   00000   00000   00000   00000   00000   00000   00000   00000   00000   00000   00000   00000   00000   00000   00000   00000   00000   00000   00000   00000   00000   00000   00000   00000   00000   00000   00000   00000   00000   00000   00000   00000   00000   00000   00000   00000   00000   00000   00000   00000   00000   00000   00000   00000   00000   00000   00000   00000   00000   00000   00000   00000   00000   00000   00000   00000   00000   00000   00000   00000   00000   00000   00000   00000   00000   00000   00000   00000   00000   00000   00000   00000   00000   00000   00000   00000   00000   00000   00000   00000   00000   00000   00000   00000   00000   00000   00000   00000   00000   00000   00000   00000   00000   00000   00000   00000   00000   00000   00000   00000   00000   00000   00000   00000   00000   00000   00000   00000   00000   00000   00000   00000   00000   00000   00000   00000   00000   00000   00000   00000   00000   00000   00000   00000   00000   00000   00000   00000   00000   00000   00000   00000   00000   00000   00000   00000   00000   00000   00000   00000   00000   00000   00000   00000   00000   00000   00000   00000   00000   00000   00000   00000   00000   00000   00000   00000   00000   00000   00000   00000   00000   00000   00000   00000   00000   00000   00000   00000   00000   00000   00000   00000   00000   00000   00000   00000   00000   00000   00000   00000   00000   00000   00000   00000   00000   00000   00000   00000   00000   00000   00000   00000   00000   00000   00000   00000   00000   00000   00000   00000   00000   00000   00000   00000   00000   00000   00000   00000   00000   00000   00000   00000   00000   00000   00000   00000   00000   00000   00000   00000   00000   00000   000000		Sammons Enterprises Inc ESAT			1			IPV Project Lessee IV IIC			Heelstone Energy VII IIC		1 0	SEL ESOT	N	
Red Toad 1425 A Powatan Road,   LLC		Sammone Enterprises, IIIC. LOUI.	00000							NI A	DV Project Holdings IV IIC		100 0	SEL ESUT	IN	
Red Toad 1425 A Powatan Road,   LLC		Sammone Enterprises Inc. EOUL	00000							NI V	DV Project Holdings IV IIC		100.0	SEI ESOT	IN	
00000   Sammons Enterprises   Inc. ESOT   00000   00000   00000   00000   00000   00000   00000   00000   00000   00000   00000   00000   00000   00000   00000   00000   00000   00000   00000   00000   00000   00000   00000   00000   00000   00000   00000   00000   00000   00000   00000   00000   00000   00000   00000   00000   00000   00000   00000   00000   00000   00000   00000   00000   00000   00000   00000   00000   00000   00000   00000   00000   00000   00000   00000   00000   00000   00000   00000   00000   00000   00000   00000   00000   00000   00000   00000   00000   00000   00000   00000   00000   00000   00000   00000   00000   00000   00000   00000   00000   00000   00000   00000   00000   00000   00000   00000   00000   00000   00000   00000   00000   00000   00000   00000   00000   00000   00000   00000   00000   00000   00000   00000   00000   00000   00000   00000   00000   00000   00000   00000   00000   00000   00000   00000   00000   00000   00000   00000   00000   00000   00000   00000   00000   00000   00000   00000   00000   00000   00000   00000   00000   00000   00000   00000   00000   00000   00000   00000   00000   00000   00000   00000   00000   00000   00000   00000   00000   00000   00000   00000   00000   00000   00000   00000   00000   00000   00000   00000   00000   00000   00000   00000   00000   00000   00000   00000   00000   00000   00000   00000   00000   00000   00000   00000   00000   00000   00000   00000   00000   00000   00000   00000   00000   00000   00000   00000   00000   00000   00000   00000   00000   00000   00000   00000   00000   00000   00000   00000   00000   00000   00000   00000   00000   00000   00000   00000   00000   00000   00000   00000   00000   00000   00000   00000   00000   00000   00000   00000   00000   00000   00000   00000   00000   00000   00000   00000   00000   00000   00000   00000   00000   00000   00000   00000   00000   00000   00000   000000	00000	Janinons Enterprises, Inc. ESUL	00000						JNO	1NTA	FY FIUJECT HUTUINGS IV, LLC	Owner 2111h	100.0	JOLI EOUI		
00000. Sammons Enterprises, Inc. ESOT. 00000. Sammons Enterprises, Inc. ESOT. 00000. Sammons Enterprises, Inc. ESOT. 00000. Sammons Enterprises, Inc. ESOT. 00000. Sammons Enterprises, Inc. ESOT. 00000. Sammons Enterprises, Inc. ESOT. 00000. Sammons Enterprises, Inc. ESOT. 00000. Sammons Enterprises, Inc. ESOT. 00000. Sammons Enterprises, Inc. ESOT. 00000. Sammons Enterprises, Inc. ESOT. 00000. Self ESOT. No. No. No. No. No. No. No. No. No. No	00000	Sammone Enterprises Inc FOOT	00000						NC	NIIA	DV Project Holdings IV IIC	Ownerchin	100.0	SET ESUL	N1	
00000. Sammons Enterprises, Inc. ESOT. 00000. Sammons Enterprises, Inc. ESOT. 00000. Sammons Enterprises, Inc. ESOT. 00000. Sammons Enterprises, Inc. ESOT. 00000. Sammons Enterprises, Inc. ESOT. 00000. Sammons Enterprises, Inc. ESOT. 00000. Sammons Enterprises, Inc. ESOT. 00000. Sammons Enterprises, Inc. ESOT. 00000. Sammons Enterprises, Inc. ESOT. 00000. Sammons Enterprises, Inc. ESOT. 00000. Sammons Enterprises, Inc. ESOT. 00000. Sammons Enterprises, Inc. ESOT. 00000. Sammons Enterprises, Inc. ESOT. 00000. Sammons Enterprises, Inc. ESOT. 00000. Sammons Enterprises, Inc. ESOT. 00000. Sammons Enterprises, Inc. ESOT. 00000. Sammons Enterprises, Inc. ESOT. 00000. Sammons Enterprises, Inc. ESOT. 00000. Sammons Enterprises, Inc. ESOT. 00000. Sammons Enterprises, Inc. ESOT. 00000. Sammons Enterprises, Inc. ESOT. 00000. Sel ESOT. No. 00000. Sammons Enterprises, Inc. ESOT. 00000. Sel ESOT. No. 00000. Sammons Enterprises, Inc. ESOT. 00000. Sel ESOT. No. 00000. Sel ESOT. No. 00000. Sel ESOT. No. 00000. Sel ESOT. No. 00000. Sel ESOT. No. 00000. Sel ESOT. No. 00000. Sel ESOT. No. 00000. Sel ESOT. No. 00000. Sel ESOT. No. 00000. Sel ESOT. No. 00000. Sel ESOT. No. 00000. Sel ESOT. No. 00000. Sel ESOT. No. 00000. Sel ESOT. No. 00000. Sel ESOT. No. 00000. Sel ESOT. No. 00000. Sel ESOT. No. 00000. Sel ESOT. No. 00000. Sel ESOT. No. 000000. Sel ESOT. No. 00000. Sel ESOT. No. 00000. Sel ESOT. No. 000000. Sel ESOT. No. 00000. Sel ESOT. No. 00000. Sel ESOT. No. 000000. Sel ESOT. No. 00000. Sel ESOT. No. 00000. Sel ESOT. No. 000000. Sel ESOT. No. 00000. Sel ESOT. No. 00000. Sel ESOT. No. 000000. Sel ESOT. No. 00000. Sel ESOT. No. 00000. Sel ESOT. No. 000000. Sel ESOT. No. 00000. Sel ESOT. No. 00000. Sel ESOT. No. 000000. Sel ESOT. No. 00000. Sel ESOT. No. 00000. Sel ESOT. No. 000000. Sel ESOT. No. 00000. Sel ESOT. No. 00000. Sel ESOT. No. 000000. Sel ESOT. No. 00000. Sel ESOT. No. 00000. Sel ESOT. No. 000000. Sel ESOT. No. 00000. Sel ESOT. No. 00000. Sel ESOT. No. 000000. Sel ESOT. No. 00000. Sel ESOT. No. 00000. Sel ESOT. No. 0000										NIA	DV Project Holdings IV LLC		100.0	OEI EONT		
Heelstone Energy Investor VII,   LLC.   Management   1.0   SEI ESOT.   N													100.0	OF L FOOT		
00000.   Sammons Enterprises, Inc. ESOT.   00000.	00000	Sammons Enterprises, Inc. ESUL							DE	N I A	ONE ULTITLY SOTAR T, LLC	ownership		DE1 E901	N	
00000. Sammons Enterprises, Inc. ESOT. 00000. PV Project Holdings V, LLC. NC. NIA. VII, LLC. Ownership. 100.0 SEI ESOT. N. 00000. PV Project Holdings V, LLC. NC. NIA. Heelstone Energy VIII, LLC. Management. O0000. Sammons Enterprises, Inc. ESOT. 00000. Sammons Enterprises, Inc. ESOT. 00000. NIA. PV Project Holdings V, LLC. Ownership. 100.0 SEI ESOT. N	00000	0 F.t 1 5007	00000					meeistone Energy Investor VII,	5-		Harlatan Francisco VIII II o			051 5007		
00000. Sammons Enterprises, Inc. ESOT 00000. Ownership. 100.0 SEI ESOT. N. N. N. N. N. N. N. N. N. N. N. N. N.	00000	Sammons Enterprises, Inc. ESOL	00000					LLC	DE	N I A	Heeistone Energy VIII, LLC	management	. 1.0	SET ESUI	N	
00000. Sammons Enterprises, Inc. ESOT, 00000. PV Project Holdings V, LLC. NC. NIA. Heelstone Energy VIII, LLC. Management. NO. NIA. PV Project Holdings V, LLC. Ownership. 100.0 SEI ESOT. N								[			Heelstone Energy Investor			051 5007		
00000. Sammons Enterprises, Inc. ESOT 00000. Sel ESOT 00000. Cornwall Solar Center, LLC. NC. NIA. PV Project Holdings V, LLC. Ownership. 100.0 SEI ESOT. N		Sammons Enterprises, Inc. ESOT.										Ownership	100.0	SET ESOT	N	
			00000									Management				
100000 10-man Fatanasian In FOOT 100000 1 1 1 1 1 1 1 1 1 1 1 1 1 1 1 1		Sammons Enterprises, Inc. ESOT.	00000		.					NIA			100.0	SET ESOT	N	
00000. Sammons Enterprises, Inc. ESOT 00000	00000	Sammons Enterprises, Inc. ESOT	00000		.			Crestwood Solar Center, LLC	NC	NIA	PV Project Holdings V, LLC	Ownership	100.0	SET ESOT	N	

1	2	3	4	5	6	7	8	9	10	11	12	13	14	15	16
						Name of					Type of Control				
						Securities					(Ownership,				
						Exchange if			Relationship		Board,	If Control is		Is an SCA	
		NAIC				Publicly	Names of		to		Management,	Ownership		Filing	
Group		Company	ID	Federal		Traded (U.S. or	Parent, Subsidiaries	Domiciliary		Directly Controlled by	Attorney-in-Fact,	Provide	Ultimate Controlling		
Code	Group Name	Code	Number	RSSD	CIK	International)	Or Affiliates	Location	Entity	(Name of Entity/Person)	Influence, Other)	Percentage	Entity(ies)/Person(s)	(Y/N)	*
							Harrell's Hill Solar Center,								
00000	Sammons Enterprises, Inc. ESOT.	00000					LLC	NC	NIA	PV Project Holdings V, LLC	Ownership	100.0	SET ESOT	. N	
00000	Sammons Enterprises, Inc. ESOT	00000					Highland Solar Center, LLC	NC	NIA	PV Project Holdings V, LLC	Ownership	100.0	SET ESOT	. N	
00000	Sammons Enterprises, Inc. ESOT.	00000					Littlefield Solar Center, LLC	NC	NIA	PV Project Holdings V, LLC	Ownership	100.0	SET ESOT	. N	
00000	Sammons Enterprises, Inc. ESOT. Sammons Enterprises, Inc. ESOT.	00000					PV Project Lessee V-2015, LLC	DE	NIA	Heelstone Energy VIII, LLC	Management		SET ESOTSET	N	
00000	Sammons Enterprises, Inc. ESOT.	00000					Heelstone Land Holdings, LLC	DE	N I A	SRE Utility Solar 1, LLC	Ownership	100.0	SEI ESOT	N	
00000	Sammons Enterprises, Inc. ESOT.	00000	81-4678378				SRE Focalpoint Holdings, Inc	DE	NIA	SRE Solar OpCo, Inc	Ownership	100.0	SET ESOT	N	
							SRE/Franklin Park Focalpoint,								
00000	Sammons Enterprises, Inc. ESOT.	00000	81-4749765				LLC	DE	NIA		Ownership	99.5	SET ESOT	N	
	· .									SRE/Franklin Park Focalpoint,	•				
00000	Sammons Enterprises, Inc. ESOT.	00000	81-4738175				SRE Focalpoint Member, LLC	DE	NIA	LLC	Ownership	100.0	SET ESOT		
	· I									Sammons Renewable Energy	·				
00000	Sammons Enterprises, Inc. ESOT.	00000	81-4721371				SRE DevCo, Inc	DE	NIA	Holdings, Inc	Ownership	100.0	SE1 ES0T		
00000	Sammons Enterprises, Inc. ESOT.						SRE Hydro DevCo, Inc	DE	NIA	SRE DevCo, Inc	Ownership	100.0	SEI ESOT	. N	
	· ·						SRE/Franklin Park Hydro Canada-				·				
00000	Sammons Enterprises, Inc. ESOT.	00000	81-4898487				1, LLC	DE	NIA	SRE Hydro DevCo, Inc	Ownership	99.5	SET ESOT	N	
	· ·						Sammons Renewable Energy Canada			SRE/Franklin Park Hydro	·				
00000	Sammons Enterprises, Inc. ESOT	00000					Holdings Inc.		NIA	Canada-1, LLC	Ownership	100.0	SET ESOT	N	
	i i									Sammons Renewable Energy	·				
00000	Sammons Enterprises, Inc. ESOT.	00000					SRE Hydro Canada Corp		NIA	Canada Holdings Inc	Ownership	100.0	SET ESOT	.lN	
	' '						SRE Hydro Canada General							İ	
00000	Sammons Enterprises, Inc. ESOT.	00000					Services Ltd.		NIA	SRE Hydro Canada Corp	Ownership	100.0	SET ESOT		
00000	Sammons Enterprises, Inc. ESOT.	00000					Clemina Hydro Power LP		NIA	SRE Hydro Canada Corp	Ownership	99.0	SET ESOT	.l	
00000	Sammons Enterprises, Inc. ESOT. Sammons Enterprises, Inc. ESOT.	00000					Clemina Hydro Power GP Ltd	l	NIA	SRE Hydro Canada Corp	Ownership	100.0	ISEL ESOT	.l	
00000	Sammons Enterprises, Inc. ESOT	00000					Clemina Hydro Power LP		NIA	Clemina Hydro Power GP Ltd	Ownership		SET ESOT	.l	
00000	Sammons Enterprises, Inc. ESOT	00000					Serpentine Hydro Power LP	l	NIA	SRE Hydro Canada Corp	Ownership	99.0	SET ESOT.	.lN	
00000	Sammons Enterprises, Inc. ESOT.	00000					Serpentine Hydro Power GP Ltd		NIA	SRE Hydro Canada Corp	Ownership	100.0	SET ESOT	.lN	
İ	' '									Serpentine Hydro Power GP				İ	
00000	Sammons Enterprises, Inc. ESOT.	00000					Serpentine Hydro Power LP		NIA	Ltd	Ownership		SET ESOT	.lN	
00000	Sammons Enterprises, Inc. ESOT.	00000					Columbia Mountains Power LP	l	NIA	SRE Hydro Canada Corp	Ownership	99.0	SET ESOT	.l	
							Columbia Mountains Power GP			,	·				ļ
00000	Sammons Enterprises, Inc. ESOT.	00000		.			Ltd		NIA	SRE Hydro Canada Corp	Ownership	100.0	SET ESOT	. N	
									1	Columbia Mountains Power GP	·				
00000	Sammons Enterprises, Inc. ESOT.	00000					Columbia Mountains Power LP	ļ	NIA	Ltd	Ownership		SET ESOT	. N	
00000	Sammons Enterprises Inc ESOT	00000					English Hydro Power GP Ltd		NIA	SRE Hydro Canada Corp	Ownership	100.0	SEL ESOT	N	
00000	Sammons Enterprises, Inc. ESOT. Sammons Enterprises, Inc. ESOT. Sammons Enterprises, Inc. ESOT. Sammons Enterprises, Inc. ESOT. Sammons Enterprises, Inc. ESOT.	00000					English Hydro Power LP		NIA	English Hydro Power GP Ltd	Ownership		ISEL ESOT	. N	
00000	Sammons Enterprises, Inc. ESOT.	00000					English Hydro Power LP		NIA	Columbia Mountains Power LP	Ownership	99.0	ISEL ESOT	. N	
00000	Sammons Enterprises, Inc. ESOT	00000					Fosthall Creek Power LP		NIA	SRE Hydro Canada Corp	Ownership	99.0	ISEL ESOT	. N	
00000	Sammons Enterprises, Inc. ESOT	00000		.			SRE Wind OpCo Inc.	DE	NIA	SRE OpCo. Inc.	Ownership	100.0	ISEI ESOT	. N	
00000	ISammons Enterprises, inc. ESULI	00000 Ti	81-4849495	.			SRE Blocker #2, Inc	DE	NIA	SRE Wind OpCo, Inc	Ownership	100.0	SET ESOT	. N	
00000	Sammons Enterprises, Inc. ESOTSammons Enterprises, Inc. ESOT.	00000		.			SRE/Franklin Park Midway LLC	DE	NIA	SRE Blocker #2, Inc	Ownership	99.5	SEI ESOTSEI ESOT	N	
00000	Sammons Enterprises, Inc. ESOT.	00000					SRE Midway HoldCo LLC	DE	NIA	SRE/Franklin Park Midway LLC	Ownership	100.0	SET ES0T	. N	
00000	Sammons Enterprises, Inc. ESOT.	00000					SRE Midway Member LLC	DE	NIA	SRE Midway HoldCo LLC	Ownership	100.0	ISEL ESOT	. N	
00000	Sammons Enterprises, Inc. ESOT.	00000					Midway Wind, LLC	DE	NIA	SRE Midway Member LLC	Ownership	100.0	SET ESOT	. N	
00000	Sammons Enterprises, Inc. ESOT	00000	81-4858288				SRE Blocker #3, Inc	DE	NIA	SRE Wind ÓpCo, Inc	Ownership	100.0	SET ESOT	. N	
	·						SRE/Franklin Park Rio Bravo,			·	·				
00000	Sammons Enterprises, Inc. ESOT.	00000	83-2182362				LLC	DE	NIA	SRE Blocker #3, Inc	Ownership	99.5	SEI ESOT	N	

1	2	3	4	5	6	7	8	9	10	11	12	13	14	15	16
						Name of					Type of Control				
						Securities Exchange if			Relationship		(Ownership, Board.	If Control is		Is an SCA	
		NAIC				Publicly	Names of		to		Management,	Ownership		Filing	
Group		Company	ID	Federal		Traded (U.S. or	Parent, Subsidiaries	Domiciliary		Directly Controlled by	Attorney-in-Fact,	Provide	Ultimate Controlling	Required?	
Code	Group Name	Code	Number	RSSD	CIK	International)	Or Affiliates	Location	Entity	(Name of Entity/Person)	Influence Other)		Entity(ies)/Person(s)		*
0000	Croup riams	0000	114111201	.1002	0	mitornational)	0.7	2004		SRE/Franklin Park Rio Bravo.	minuonoo, ounon	. orosinago		(1,11)	
00000	Sammons Enterprises, Inc. ESOT	00000					Rio Bravo Wind Renewables, LLC	DE	NIA	LLC	Ownership	100.0	SEI ESOT	N	
	1									Rio Bravo Wind Renewables,					
00000	Sammons Enterprises, Inc. ESOT.		37 - 1895548				Rio Bravo Wind Capital, LLC	DE	NIA	LLC.	Ownership	100.0	SET ESOT.	N	
00000	Sammons Enterprises, Inc. ESOT.	00000					Rio Bravo Wind Holdings, LLC	DE	NIA	Rio Bravo Wind Capital, LLC	Ownership	100.0	SET ESOT	N	
00000	Sammons Enterprises, Inc. ESOT.	00000	47 - 4551073				.Rio Bravo Windpower, ĽĽĊ	DE	NIA	Rio Bravo Wind Holdings, LLC	Ownership	100.0	SEI ESOT	N	
										Sammons Renewable Energy					
00000	Sammons Enterprises, Inc. ESOT.	00000	81-4858370				SRE Blocker #4, Inc	DE	NIA	Holdings, Inc.	Ownership	100.0	SEI ESOT	N	
			0.4.4077000				005 01 1 1/5 1	25		Sammons Renewable Energy		400.0	051 5007		
00000	Sammons Enterprises, Inc. ESOT.	00000	81-4877990				SRE Blocker #5, Inc.	DE	NIA	Holdings, Inc.	Ownership	100.0	SEI ESOT	N	
00000	Commons Enteresises Inc. 5007	00000	04 4070045	[			CDE Disales #C ins		I NIIA	Sammons Renewable Energy	O	100.0	SEI ESOT		
00000	Sammons Enterprises, Inc. ESOT.	00000	81-4878045				SRE Blocker #6, Inc	DE	NIA	Holdings, IncSammons Renewable Energy	Ownership	100.0	SET ESUI	N	
00000	Sammons Enterprises, Inc. ESOT.	00000	82-3869035				SRE Blocker #7, Inc	DF	NIA	Holdings, Inc	Ownership	100.0	SEI ESOT	N N	
00000	Sammons Enterprises, Inc. Esoi.	00000	02-3009033				Jone Brocker #7 , Ilic			Sammons Renewable Energy	. Owner Sirip	100.0	SET ESUT	JN	
00000	Sammons Enterprises, Inc. ESOT.	00000	82-3877769				SRE Blocker #8. Inc.	DE	N I A	Holdings, Inc.	Ownership.	100 0	SEI ESOT	N	
00000	Sammons Enterprises, Inc. ESOT.		81-1190748				PR Holdings Inc.	DE	NIA	Sammons Infrastructure, Inc	Ownership	100.0	SET ESOT	N N	
00000	Sammons Enterprises, Inc. ESOT.	00000	46-3173187				Pathfinder Ranches, LLC	WY	NIA	PR Holdings Inc.	Ownership.	100.0	SET ESOT.	N	
00000	Commente Enterprised, The Eder	00000	10 0110101				Sweetwater River Conservancy,			The floratings this	о ино тогтр		021 2001	1'	
00000	Sammons Enterprises, Inc. ESOT.	00000	46-3173187				LLC	WY	NIA	Pathfinder Ranches, LLC	Ownership	100.0	SET ESOT	N	
	]						Sweetwater River Conservancy								
							Greater Sage-Grouse Habitat			Sweetwater River Conservancy,					
00000	Sammons Enterprises, Inc. ESOT.	00000	47 - 1868169				Bank, LLC	WY	NIA	LLC	Ownership	100.0	SET ESOT	N	
							Sweetwater River Conservancy			Sweetwater River Conservancy,					
00000	Sammons Enterprises, Inc. ESOT.	00000	47 - 1894969				Bald and Golden Eagle Bank, LLC.	WY	NIA	LLC.	Ownership	100.0	SEI ESOT	N	
							Sweetwater River Conservancy			Sweetwater River Conservancy,					
00000	Sammons Enterprises, Inc. ESOT.	00000	47 - 1832295				Stream and Riparian Bank, LLC	WY	NIA	LLC	Ownership	100.0	SEI ESOT	N	
00000	Commons Enteresises Inc. ECOT	00000					Dathfinday Disay David 110	WY	NII A	Pathfinder Land and Ranch	O	100.0	SEI ESOT	N.	
00000	Sammons Enterprises, Inc. ESOT.	00000					Pathfinder Bison Bend, LLC Pathfinder Buzzard Bird Ranch,		NIA	Management, LLC Pathfinder Land and Ranch	Ownership	100.0	SET ESUI	N	
00000	Sammons Enterprises, Inc. ESOT.	00000					ILLC	WY	NIA	Management. LLC	Ownership	100.0	SEI ESOT	N	
00000	Sammons Litterprises, inc. Loui.	00000					Pathfinder Cardwell Access			Pathfinder Land and Ranch	. Owner Sirrp	100.0	JOLI LOUI		
00000	Sammons Enterprises, Inc. ESOT	00000					Ranch, LLC	WY	NIA	Management . LLC	Ownership	100 0	SEI ESOT	l N	
	Comment Enterprises, 1110. E001.			1					1	Pathfinder Land and Ranch				1	
00000	Sammons Enterprises, Inc. ESOT.	00000		]			Pathfinder Cardwell Ranch, LLC	WY	NIA	Management, LLC	Ownership	100 . 0	SEI ESOT	N N	
							]		1	Pathfinder Land and Ranch	, F				
00000	Sammons Enterprises, Inc. ESOT.	00000					Pathfinder Dumbell Ranch, LLC	WY	NIA	Management, LLC	Ownership	100.0	SEI ESOT	N	
							Pathfinder Miracle Mile Ranch,		1	Pathfinder Land and Ranch	·				
00000	Sammons Enterprises, Inc. ESOT.	00000					LLC.	WY	NIA	Management, LLC	Ownership	100.0	SEI ESOT	N	
							Pathfinder Pathfinder Ranch,			Pathfinder Land and Ranch					
00000	Sammons Enterprises, Inc. ESOT.	00000		ļ			LLC	WY	N I A	Management, LLC	Ownership	100.0	SEI ESOT	N	
00000	0	00000					Deth Carlos Book S. D. 110	ya.		Pathfinder Land and Ranch	0	400.0	051 5007		
00000	Sammons Enterprises, Inc. ESOT.	00000		{			Pathfinder Perkins Ranch, LLC	WY	NIA	Management, LLC	Ownership	100.0	SEI ESOT	N	
00000	Commono Enterprises Inc. 5007	00000		[			Dathfinder Cond Crook 110	WY	I NIIA	Pathfinder Land and Ranch	Ownership	100.0	SEI ESOT	, AI	
00000	Sammons Enterprises, Inc. ESOT.	UUUUU		····			Pathfinder Sand Creek, LLC Pathfinder Stewart Creek Ranch.	N' Y	NIA	Management, LLC Pathfinder Land and Ranch	Ownership	100.0	DE1 E001	N	
00000	Sammons Enterprises, Inc. ESOT.	00000					IIIC	WY	N I A	Management, LLC	Ownership.	100 0	SEI ESOT	M	
_ UUUUU	Logiiiiiolia Filterhi 1969, Ilic. E901	UUUUU					LLV	III	N I M	Imanayonon, LLG	ι ο μιτο ι οι ι ι h · · · · · · · · · · · · · · · ·	1	ULI LUVI	N	

1	2	3	4	5	6	7	8	9	10	11	12	13	14	15	16
						Name of					Type of Control				
						Securities					(Ownership,			l	
						Exchange if			Relationship		Board,	If Control is		Is an SCA	
		NAIC	ID.	l		Publicly	Names of		to	B: # 0 + # 11	Management,	Ownership		Filing	
Group Code	Group Name	Company Code	ID Number	Federal RSSD	CIK	Traded (U.S. or International)	Parent, Subsidiaries Or Affiliates	Domiciliary Location	Reporting Entity	Directly Controlled by (Name of Entity/Person)	Attorney-in-Fact,	Provide	Ultimate Controlling Entity(ies)/Person(s)		*
Code	Group Name	Code	Number	RSSD	CIK	international)	Or Allillates	Location	Enuty	Pathfinder Land and Ranch	miluence, Other)	Percentage	Entity(les)/Person(s)	( Y/N)	
00000	Sammons Enterprises, Inc. ESOT.	00000					Pathfinder Sun Ranch, LLC	WY	NIA	Management, LLC	Ownership.	100.0	SEI ESOT	N	
00000	Joannillons Enterprises, me. 2001.	00000					Trathirmor Sun Kanon, ELS			Pathfinder Land and Ranch	O#11013111P	100.0	OL1 L001		
00000	Sammons Enterprises, Inc. ESOT.	00000					Pathfinder Two Iron Ranch, LLC	WY	NIA	Management, LLC	Ownership.	100 0	SEI ESOT	l N	
00000	- Commission 2.11(0.1) 1.1000 (1.110.1.2001)	00000					Pathfinder Land and Ranch			management, zze	о шпот оттр		02. 200.		
00000	Sammons Enterprises, Inc. ESOT.	00000	90-0879029				Management, LLC.	WY	NIA	Pathfinder Ranches, LLC	Ownership	100.0	SET ESOT	l N	
							Beulah Belle Grazing								
00000	Sammons Enterprises, Inc. ESOT.	00000					Association, LLC	WY	NIA	Pathfinder Dumbell Ranch, LLC	Ownership	100.0	SEI ESOT	N	
	·						Two Crosses Grazing			Pathfinder Buzzard Bird	· ·				
00000	Sammons Enterprises, Inc. ESOT.	00000					Association, LLC	WY	NIA	Ranch, LLC	Ownership	25.0	SEI ESOT	N	
							Two Crosses Grazing			Pathfinder Pathfinder Ranch,					
00000	Sammons Enterprises, Inc. ESOT.	00000					Association, LLC	WY	NIA	. LLC	Ownership	25.0	SEI ESOT	. N	
00000		00000					Two Crosses Grazing	WY		Pathfinder Miracle Mile		05.0	051 5007		
00000	Sammons Enterprises, Inc. ESOT.	00000					Association, LLC	WY	NIA	Ranch, LLC	Ownership	25.0	SEI ESOT	. N	
00000	Commono Entorprisos Inc. FCOT	00000					Two Crosses Grazing Association, LLC	WY	NIIA	Pathfinder Sand Creek, LLC	Ownership	25.0	SEI ESOT	l N	
00000	Sammons Enterprises, Inc. ESOT.	00000					Wooden Rifle Grazing		NIA	Pathfinder Sand Creek, LLC	Ownership	23.0	SET ESUI	JN	
00000	Sammons Enterprises, Inc. ESOT	00000					Association, LLC	WY	NIA	TLLC	Ownership	20.0	SEI ESOT	N	
00000	Joannions Enterprises, Inc. Looi.	00000		1			Wooden Rifle Grazing			.	Owner sirry	20.0	JULI 1 1 1 1 1 1 1 1 1 1 1 1 1 1 1 1 1 1 1		
00000	Sammons Enterprises, Inc. ESOT.	00000					Association, LLC	WY	NIA	Pathfinder Bison Bend. LLC	Ownership	20.0	SEI ESOT	N	
00000	Odminorio Errerpi 1303, 1110. E001.	00000		1			Wooden Rifle Grazing			Tatin maor Broom Bona, ELo	о и пот эттр	20.0	021 2001		
00000	Sammons Enterprises, Inc. ESOT.	00000					Association. LLC	WY	NIA	Pathfinder Perkins Ranch, LLC	Ownership	20.0	SET ESOT	l N	
							Wooden Rifle Grazing			Pathfinder Cardwell Access.					
00000	Sammons Enterprises, Inc. ESOT.	00000					Association, LLC	WY	NIA	LLC	Ownership	20.0	SEI ESOT	N	
							Wooden Rifle Grazing			Pathfinder Two Iron Ranch,					
00000	Sammons Enterprises, Inc. ESOT.	00000					Association, LLC	WY	NIA	LLC	Ownership	20.0	SEI ESOT	. N	
							Stewart Creek Grazing							l	
00000	Sammons Enterprises, Inc. ESOT.	00000					Association, LLC	WY	NIA	Pathfinder Sun Ranch, LLC	Ownership	50.0	SEI ESOT	. N	
00000	Sammons Enterprises, Inc. ESOT.	00000					Stewart Creek Grazing Association, LLC	WY	NIA	Pathfinder Stewart Creek Ranch, LLC	Ownership	50.0	SEI ESOT	l N	
00000	Sammons Enterprises, Inc. Esoi.	00000		-			ASSOCIATION, LLC		N I A	Consolidated Investment	ownership	0.06	SET ESUI	JN	
00000	Sammons Enterprises, Inc. ESOT.	00000	45-2838232				Sammons Equity Alliance, Inc	DE	NIA	Services. Inc.	Ownership	100 0	SEI ESOT	N	
00000	Sammons Enterprises, Inc. ESOT.	00000	75-2178848				Compatriot Capital, Inc.	DE	NIA	Sammons Equity Alliance, Inc.		100.0	SET ESOT	N N	
00000	Sammons Enterprises, Inc. ESOT.	00000	46-2093595				CCE Funding LLC.	DE	NIA	Compatriot Capital, Inc	Ownership	100.0	SET ESOT	N	
00000	Sammons Enterprises. Inc. ESOT.	00000					K2 Development, LLC	DE	NIA	Compatriot Capital, Inc	Ownership	100.0	SEL ESOT	N	
00000	Sammons Enterprises, Inc. ESOT.	00000	80-0299888				ASG Mortgage Investors, LLC	DE	NIA	Compatriot Capital, Inc	Ownership	35.3	SET ESOT	N	
00000	Sammons Enterprises, Inc. ESOT.	00000	80-0299902				DBI/ASG Advisors, LP	DE	NIA		Ownership	14.0	SEI ESOT	N	
	·			1			DBI/ASG Mortgage Acquisition								
00000	Sammons Enterprises, Inc. ESOT.		80-0299393	.			Fund I, LP	DE	NIA	Compatriot Capital, Inc	Ownership	55.4	SEI ESOT	. N	
00000	Sammons Enterprises, Inc. ESOT.	00000	47 - 2566125	-			CCI Historic, Inc.	DE	NIA	Compatriot Capital, Inc	Ownership	100.0	SEI ESOT	. N	
00000	Sammons Enterprises, Inc. ESOT.	00000	81-2775585	-			Village Green Consolidated LLC	DE	NIA	CCI Historic, Inc	Ownership	100.0	SEI ESOT	. N	
00000	Commons Enternalists Inc. 5007	00000	00 4444400				Albien Desidential II O	DE	NI A	Village Green Consolidated	Owner mele :	400 0	OF L FOOT		
00000	Sammons Enterprises, Inc. ESOT. Sammons Enterprises, Inc. ESOT.	00000	83-4414103 83-4444468	-			Albion Residential LLC	DE	NIA NIA	Albion Residential LLC	Ownership	100.0	SEI ESOTSEI ESOT		
00000	Sammons Enterprises, Inc. ESUL Sammons Enterprises, Inc. ESUL	00000	81-2775585	-			Albion Construction LLC	)DE DE	NIA NIA	Albion Residential LLCAlbion Residential LLC	Ownership Ownership	100.0	ISET ESUT	N	
00000	Janinons Enterprises, Inc. ESUL	00000	01-2110000	1			Albion Columbus I, LLC	ν⊏	N I A	. AIDIOH RESIDENTIAL LLO	Ownersinh	100.0	JOLI EOUI	.	
00000	Sammons Enterprises, Inc. ESOT	00000	36-4854802				LLC	DE	NIA	Albion Columbus 1, LLC	Ownership	20.0	SEI ESOT	N	
00000	Todiiiiona Enterpriaca, Inc. Eati	00000	00-4004002	.			LLV	↓		INTOTOTI COTUIIDUS I, LLC	Omitio 19111b	. ∠∪.∪	OL 1 LOUI	_[JN	

1	2	3	4	5	6	7	8	9	10	11	12	13	14	15	16
						Name of					Type of Control				
						Securities			L		(Ownership,				
						Exchange if			Relationship		Board,	If Control is		Is an SCA	
0		NAIC	ID	Fadanal		Publicly	Names of	D:-	to	Diagraphy Company and have	Management,	Ownership	Ultimate Controlling	Filing	
Group Code	Group Name	Company Code	Number	Federal RSSD	CIK	Traded (U.S. or International)	Parent, Subsidiaries Or Affiliates	Domiciliary Location	Reporting Entity	Directly Controlled by (Name of Entity/Person)	Attorney-in-Fact, Influence, Other)	Provide	Entity(ies)/Person(s)	Required? (Y/N)	*
Code	Group Name	Code	Number	KOOD	CIK	international)	Of Affiliates	Location	Entity	Albion Columbus Investors 1.	militaerice, Other)	Percentage	Enuty(les)/Person(s)	(1/N)	
00000	Sammons Enterprises, Inc. ESOT.	00000	35-2580846				Albion WM 1. LLC	DE	NIA	LLC	Ownership	100.0	SET ESOT	N	
00000	Joannions Enterprises, me. 2001.	00000	00-20000-0				Albion at Evanston Investors I.			LLO	. Owner 3111 p	100.0	OL1 L001		
00000	Sammons Enterprises, Inc. ESOT.	00000					IIC	DE	NIA	Albion Residential LLC.	Ownership	100 0	SEI ESOT	l N	
00000	Cammond 2.1(0) p. 1000 ; 2001;	00000								Albion at Evanston Investors	5 mior om p		021 2001		
00000	Sammons Enterprises, Inc. ESOT.	00000	83-4523474				Albion at Evanston, LLC	DE	NIA	I. LLC	Ownership	100.0	SEI ESOT	N	
00000	Sammons Enterprises, Inc. ESOT.						Albion at Oak Park Member, LLC	DE	NIA	Albion Residential LLC	Ownership	100.0	SET ESOT.	N	
	,						Albion at Oak Park Investors I,			Albion at Oak Park Member,	· '				
00000	Sammons Enterprises, Inc. ESOT.	00000	82-5240902				LLC	DE	NIA	LLC	Ownership	35.0	SEI ESOT	N	
	·									Albion at Oak Park Investors					
00000	Sammons Enterprises, Inc. ESOT.	00000					Albion at Oak Park, LLC	DE	NIA	1, LLC	Ownership	100.0	SEI ESOTSEI ESOT	N	
00000	Sammons Enterprises, Inc. ESOT.	00000					Albion DeVille Member LLC	DE	NIA	Albion Residential LLC	Ownership	100.0	SEI ESOT	N	
00000	Sammons Enterprises, Inc. ESOT.	00000	82-4664891				Albion at Beachwood LLC	DE	NIA	Albion DeVille Member LLC	Ownership	50.0	SEI ESOT	N	
00000	Sammons Enterprises, Inc. ESOT.	00000	82-4683762				Beachwood Apartments LLC	DE	NIA	Albion at Beachwood LLC	Ownership	100.0	SEI ESOT	N	
00000	Sammons Enterprises, Inc. ESOT.	00000					Albion at Parklane GP, LLC	DE	NIA	Albion Residential LLC	Ownership	100.0	SET ESOT	N	
00000	Commono Enterprises Inc. FCOT	00000	83-4423717				Albion at Parklane Limited Partner, LLC	DE	NIA	Albian Dagidantial IIC	Ownershin	100.0	SEI ESOT	N.	
00000	Sammons Enterprises, Inc. ESOT.	00000	03-4423/1/				Parther, LLG		NIA	Albion Residential LLCAlbion at Parklane Limited	Ownership	100.0	DE1 E001	JN	
00000	Sammons Enterprises, Inc. ESOT.	00000	25-1425737				Pent House Associates	DE	NIA	Partner. LLC	Ownership	100.0	CEL ECOT	N	
00000	Sammons Enterprises, Inc. ESOT.	00000	20-1420/3/				Albion at Highland Park, LLC	DE	NIA	Albion Residential LLC	Ownership	100.0	SEI ESOTSEI ESOT	NIN	
00000	Sammons Enterprises, Inc. ESOT.	00000	84-2514861				AJ Highland Park Investors, LLC.	DE	NIA		Ownership	100.0	SEI ESOT	NIN	
00000	Joannions Enterprises, me. 2001.	00000	04-2014001				Albion Jacobs Highland Park,			AJ Highland Park Investors,	. Owner 3111 p	1	061 6001		
00000	Sammons Enterprises, Inc. ESOT.	00000					LLC	DE	NIA	LLC.	Ownership.	100 0	SEI ESOT	l N	
00000	Sammons Enterprises, Inc. ESOT.	00000					Albion at New Forum Member, LLC.	DE	NIA	Albion Residential LLC	Ownership.	100.0	SET ESOT.	N	
	]						New Forum Apartments JV			Albion at New Forum Member,					
00000	Sammons Enterprises, Inc. ESOT.	00000	84-2514861				Investors, LLC	DE	NIA	LLC	Ownership	10.0	SET ESOT	N	
	·									New Forum Apartments JV					
00000	Sammons Enterprises, Inc. ESOT.	00000					New Forum Owner LLC	DE	NIA	Investors, LLC	Ownership	100.0	SEI ESOT	N	
00000	Sammons Enterprises, Inc. ESOT.	00000					Albion in the Gulch Member, LLC.	DE	NIA	Albion Residential LLC	Ownership	100.0	SET ESOT.	N	
							Albion in the Gulch Investors,			Albion in the Gulch Member,					
00000	Sammons Enterprises, Inc. ESOT.	00000	85-2667963				LLC	DE	NIA	LLC	.Ownership	100.0	SEI ESOT	N	
00000	Commono Entornaissa Las 5007	00000					Albien in the Culab IIC	DE.	NI A	Albion in the Gulch	Ownersh:	400.0	SEI ESOT	A.1	
00000	Sammons Enterprises, Inc. ESOT.	UUUUU					Albion in the Gulch, LLC	DE	NIA	Investors, LLC	Ownership	100.0	DE1 E901	N	
00000	Sammons Enterprises, Inc. ESOT.	00000					ITO at Renaissance Place,	DE	N I A	Albion Residential LLC	Ownership	100.0	SEI ESOT	A1	
00000	Janinons Enterprises, Inc. ESUL	00000					AJ Renaissance Place Investors.		N I A	Albion at Renaissance Place.	Owner 2111b	100.0	JULI EUUI	N	
00000	Sammons Enterprises, Inc. ESOT.	00000	85-4134562				LLC	DE	NIA	LLC	Ownership	100.0	SEI ESOT	N	
00000	Commons Enterprises, 1116. E001.	00000	00 +10+002				Albion Jacobs Renaissance		1	AJ Renaissance Place	. o m 101 3111 p		OL1 LOV1	IN	
00000	Sammons Enterprises, Inc. ESOT	00000					Place, LLC.	DE	NIA	Investors, LLC	Ownership	100 0	SEI ESOT.	N	
	- Commond Enterprison, 1110. E001.			1					1	Village Green Consolidated	or orrip	1		'	
00000	Sammons Enterprises, Inc. ESOT.	00000	32-0497080	<u> </u>			VGH/Dallas LLC	DE	NIA	LLC	Ownership	70.0	SEI ESOT	NN	
00000	Sammons Enterprises, Inc. ESOT.		45-3536429				Village Green Holding LLC	DE	NIA	VGH/Dallas LLC	Ownership	100.0	SET ESOT	N	
	' ' '						Village Green Management								
00000	Sammons Enterprises, Inc. ESOT.	00000	45-3536429				Company LLC	DE	NIA	Village Green Holding LLC	Ownership	100.0	SEI ESOT	N	
							Village Green Communications				1	1	1		
00000	Sammons Enterprises, Inc. ESOT.	00000	45-3536429				LLC	DE	NIA	Village Green Holding LLC	Ownership	100.0	SEI ESOTSEI ESOT	N	
00000	Sammons Enterprises, Inc. ESOT.	00000	45-3536429	.			V-Suites LLC.	DE	NIA	Village Green Holding LLC	Ownership	100.0	SEI ESOT	NN	
00000	Sammons Enterprises, Inc. ESOT.	00000	36-4839030	.[			Southside Works Holding LLC	DE	NIA	CCI Historic, Inc.	Ownership	J50.0	SEI ESOT	N	

1	2	3	4	5	6	7	8	9	10	11	12	13	14	15	16
						Name of					Type of Control				
						Securities					(Ownership,				
						Exchange if			Relationship		Board,	If Control is		Is an SCA	
		NAIC		1		Publicly	Names of		to		Management,	Ownership		Filing	
Group		Company	ID	Federal	OU	Traded (U.S. or	Parent, Subsidiaries	Domiciliary		Directly Controlled by	Attorney-in-Fact,	Provide	Ultimate Controlling	Required?	
Code	Group Name	Code	Number	RSSD	CIK	International)	Or Affiliates	Location	Entity	(Name of Entity/Person)	Influence, Other)	Percentage	Entity(ies)/Person(s)	(Y/N)	
00000	Sammons Enterprises, Inc. ESOT.	00000	30-0832966				Southside Works City Apartments	DE	NIA	Southside Works Holding LLC	Ownership.	10.0	CEL ECOT	N	
00000	Sammons Enterprises, Inc. ESUL	00000	37 - 1829701				Morrow Park Holding LLC	DE	NIA	CCI Historic, Inc.	Ownership	50.0	SEI ESOTSEI ESOT		
00000	Sammons Enterprises, Inc. ESOT. Sammons Enterprises, Inc. ESOT.	00000	46-5393796	-			VG ECU Holdings LLC	DE	NIA	CCI Historic, Inc.	Ownership	100.0	SEL ESOT	N	
00000	Sammons Enterprises, Inc. ESOT.	00000	40-3333730	-			LAV MP Holding, LLC	DE	NIA	CCI Historic, Inc.	Ownership	100.0	SEL ESOT	N.	
00000	Sammons Enterprises, Inc. ESOT.	00000	32-0419928				Morrow Park City Apartments LLC	DE	NIA	LAV MP Holding, LLC	Ownership	34 3	SEI ESOTSEI ESOTSEI ESOTSEI ESOT	N N	
00000	Sammons Enterprises, Inc. ESOT.	00000	81-2765840				CCI/HTC, Inc	DE	NIA	CCI Historic, Inc.	Ownership	100.0	SET ESOT	N	
00000	Sammons Enterprises, Inc. ESOT.	00000	38-4005137				VGH Credit LLC	DE	NIA	CCI/HTC, Inc.	Ownership.	100.0	SET ESOT	N	
00000	Sammons Enterprises, Inc. ESOT.	00000	36-4740768				SLBCA Developer LLC	DE	NIA	VGH Credit LLC	Ownership.	50.0	ISEL ESOT	N	
00000	Isammons Enterprises. Inc. ESOT	00000	36-4740768				SLBCA Developer LLC.	DE	NIA	SLBCA Holding LLC	Ownership.	50.0	ISEL ESOT	N	
00000	Sammons Enterprises, Inc. ESOT.	00000	38-3885114				SLBCA Holding LLC	DE	NIA	CCI/HTC. Inc	Ownership	90.0	ISEI ESOT	N	
00000	Sammons Enterprises, Inc. ESOT	00000	38-3885114				SLBCA Holding LLC	DE	NIA	VGH Credit LLC	Ownership	10.0	ISEL ESOT	N	
00000	Sammons Enterprises, Inc. ESOT.	00000	36-4742309				SLBCA Tenant LLC	DE	NIA	SLBCA Holding LLC	Management		SET ESOT	N	
00000	Sammons Enterprises, Inc. ESOT.	00000	36-4742309	.			SLBCA Tenant LLC	DE	NIA	Compatriot Capital, Inc	Ownership	100.0	SEI ESOT	N	
	·						Soo Line Building City								
00000	Sammons Enterprises, Inc. ESOT.	00000	45-3072487				Apartments LLC	DE	NIA	SLBCA Holding LLC	Ownership	85.0	SEI ESOT	N	
							Soo Line Building City								
00000	Sammons Enterprises, Inc. ESOT.		45-3072487				Apartments LLC	DE	NIA	SLBCA Tenant LLC	Ownership	15.0	SEI ESOT	N	
00000	Sammons Enterprises, Inc. ESOT.	00000	20 - 1962246				E2M Holdings, LLC	DE	NIA	Compatriot Capital, Inc	Ownership	30.0	SEI ESOT	N	
00000	Sammons Enterprises, Inc. ESOT. Sammons Enterprises, Inc. ESOT.	00000	20 - 1962023				E2M Partners, LLC	DE	NIA	E2M Holdings, LLC	Ownership	100.0	SE   ESOT	. N	
00000	Sammons Enterprises, Inc. ESOI.	00000	26-2746592				E2M Holdings II, LP	DE		Compatriot Capital, Inc	Ownership		SE   ESO	. N	
00000	Sammons Enterprises, Inc. ESOT.	00000	26 - 2746655				E2M Investment II, LP	DE	NIA	Compatriot Capital, Inc	Ownership	82.5	SE1 ES0T	N	
00000	Sammons Enterprises, Inc. ESOT.	00000	26-2746954	-			E2M General Partner II, LLC E2M General Partner II, LLC	DE DE	NIA	Compatriot Capital, Inc	Ownership	17.4	SE   ESU	N	
00000	Sammons Enterprises, Inc. ESOT. Sammons Enterprises, Inc. ESOT.	00000	26 - 2746954 26 - 2746954				E2M General Partner II, LLC E2M General Partner II, LLC	DE	NIA	E2M Holdings II, LP E2M Investment II, LP	Ownership Ownership		SEI ESOT		
00000	Sammons Enterprises, Inc. ESOT.	00000	26 <b>-</b> 27 40934 26 <b>-</b> 27 47 456				E2M Fund    Holdco, LP	 DE	NIANIA	Compatriot Capital, Inc.	Ownership	20 5	SE   ESU		
00000	Sammons Enterprises, Inc. ESOT.	00000	26-2747456				E2M Fund II Holdco, LP	DE	NIA	E2M General Partner II, LLC	Ownership	20.0	SEI ESOT		
00000	Sammons Enterprises, Inc. ESOT.	00000	26 - 2747456	-			E2M Fund    Holdco, LP	DE	NIA	E2M Investment II, LP	Ownership	2 3	SEL ESOT		
00000	Sammons Enterprises, Inc. ESOT.	00000	26 - 2782503				E2M/SRC Investment Company, LLC	DE	NIA	Compatriot Capital, Inc	Ownership	37 0	SET ESOT	N	
00000	Sammons Enterprises, Inc. ESOT. Sammons Enterprises, Inc. ESOT.	00000	26 - 2782503				E2M/SRC Investment Company, LLC	DE	NIA	E2M Fund II Holdco, LP	Ownership.	60.0	SET ESOT	N	
00000	Sammons Enterprises, Inc. ESOT.	00000	26-2782503				E2M/SRC Investment Company, LLC.		NIA	E2M Holdings II, LP	Ownership.	3.0	SET ESOT	N	
00000			20 21 02000				22			E2M/SRC Investment Company,	o				
00000	Sammons Enterprises, Inc. ESOT.	00000	26-2811198	.]			KDC Holdings, LLC	DE	NIA	LLC	Ownership	50.0	SEI ESOTSEI ESOTSEI ESOT	lN	
00000	Sammons Enterprises, Inc. ESOT.	00000	38-4004306				E2M Villas at RPW, LLC	TX	NIA	Compatriot Capital, Inc	Ownership	79.3	SET ESOT.	N	
00000	Sammons Enterprises Inc FSOT	00000	81-2858194				AHC Villas Richmond, LLC	ТХ	NIA	E2M Villas at RPW, LLC	Ownership	70.0	SET ESOT	N	
00000	Sammons Enterprises, Inc. ESOT	00000	35-2497885	.			VG Morrow Park Capital LLC	DE	NIA	Compatriot Capital, Inc	Ownership	84.8	SET ESOT	N	
00000	Sammons Enterprises, Inc. ESOT. Sammons Enterprises, Inc. ESOT.	00000	35-2497885	.			VG Morrow Park Capital LLC	DE	NIA	Morrow Park Holding LLC	Ownership	15.2	SEI ESOT	N	
00000	Sammons Enterprises, Inc. ESOT.	00000	32-0419928	.			Morrow Park City Apartments LLC.	DE		VG Morrow Park Capital LLC	Ownership	65.7	SEI ESOT	N	
00000	ISammons Enterprises, Inc. ESOT	00000	38-3880287	.			JLB Partners LLC	DE	NIA	Compatriot Capital, Inc	Ownership	4().()	ISEL ESOL	N	
00000	Sammons Enterprises, Inc. ESOT.	00000	26-1997454	.			JLB BUILDERS LLC	TX	NIA	JLB Partners LLC	Ownership	100.0	SEI ESOT	N	
00000	Sammons Enterprises, Inc. ESOT.	00000	26-0153203	-[			JLB REALTY LLC	TX	N I A	JLB Partners LLC	Ownership	100.0	SEI ESOT		
00000	Sammons Enterprises, Inc. ESOT.	00000	36-4702578	-[			JLB RESIDENTIAL LLC	TX	NIA	JLB Partners LLC	Ownership	100.0	SEI ESOTSEI ESOT	N	
00000	Sammons Enterprises, Inc. ESOT.	00000	36-4817766	-[			JLB Stafford Land LP	TX	NIA	JLB Partners LLC	Ownership	1100.0	SE  ESU	N	
00000	Sammons Enterprises, Inc. ESOT.	00000	35-2441843	-			JLB 2728 Cedar Springs, LP	TX	NIA	JLB Partners LLC	Ownership	30.0	SEI ESOT	N	
00000	Sammons Enterprises, Inc. ESOT.	00000	35-2441843 90-0982090	-			JLB 2728 Cedar Springs, LP JLB McLean LLC	TX	NIA	Compatriot Capital, Inc	Ownership	0.0	SEI ESOT	N	
00000	Sammons Enterprises, Inc. ESOT. Sammons Enterprises, Inc. ESOT.	00000	90-0982090	-[			JLB McLean LLC	DEDE.	NIA NIA	Compatriot Capital, Inc	Ownership Ownership	34.0	SET ESOT		
00000	Sammons Enterprises, Inc. ESOT.	00000	90-0982090	-			JLB McLean Partners LP	DE	NIA	JLB McLean Partners LP JLB Partners LLC	Ownership		SEL ESOT		
00000	Sammons Enterprises, Inc. ESOT.		32-0507004	1			JLB Chapman LP	TX			Ownership	100 0	SET ESOT	N	
L 00000	Joannions Litterprises, Inc. ESUL	UUUUU	JZ =UJU/ UU4				1 1 1 1 1 1 1 1 1 1 1 1 1 1 1 1 1 1 1	[ Λ		Toompatiiot vapitai, ilic	ωμισι 2111β		ULI LUVI	. N	

1	2	3	4	5	6	7	8	9	10	11	12	13	14	15	16
						Name of					Type of Control				
						Securities					(Ownership,				
						Exchange if			Relationship		Board,	If Control is		Is an SCA	
		NAIC				Publicly	Names of		to		Management,	Ownership		Filing	
Group		Company	, ID	Federal	0114	Traded (U.S. or		Domiciliary		Directly Controlled by	Attorney-in-Fact,	Provide	Ultimate Controlling	Required?	_
Code	Group Name	Code	Number	RSSD	CIK	International)	Or Affiliates	Location	Entity	(Name of Entity/Person)	Influence, Other)	Percentage	Entity(ies)/Person(s)	(Y/N)	
00000	Sammons Enterprises, Inc. ESOT.	00000	32-0507004				JLB Chapman LP	TX	NIA	JLB Chapman GP LLC.	Ownership	100.0	SEI ESOT	N	
00000	Sammons Enterprises, Inc. ESOT. Sammons Enterprises, Inc. ESOT.	00000	37 - 1763066				JLB Chapman GP LLC	TX	NIA	Compatriot Capital, Inc.	Ownership	1	SELESOT		
00000	Sammons Enterprises, Inc. ESUI	00000	37 - 1763066				JLB Center Street, LP JLB Center Street, LP	TXTX	NIA	Compatriot Capital, Inc	Ownership	70.0	SET ESOT		
00000	Commons Enterprises, Inc. ESUI	00000	37 - 1763066				JLB Center Street, LP	TX			Ownership Ownership.	30.0	SEL ESOT		
00000	Sammons Enterprises, Inc. ESOT. Sammons Enterprises, Inc. ESOT. Sammons Enterprises, Inc. ESOT. Sammons Enterprises, Inc. ESOT.	00000	37 - 1763047				JLB Winhall, LP	TX	NIA	Compatriot Capital, Inc JLB Partners LLC	Ownership	20.0	SEL ESOT		
00000	Sammons Enterprises, Inc. ESUI.	00000	32-0410379				JLB Portales Partners Mgr L.P	TX	NIA	Compatriot Capital, Inc	Ownership	22.0	SET ESOT		
00000	Sammons Enterprises, Inc. ESOT.	00000	32-0410379				JLB Portales Partners Mgr L.P	TX	NIA	JLB Partners LLC	Ownership	76 1	SEL ESOT		
00000	Joannions Litterprises, Inc. Loui	00000	32-04 103/ 9				JED FOITAIES FAITHEIS MY L.F	/ /	N I A	JLB Portales Partners Mgr	Owner Sirrp		OLI LOUI	۱۱	
00000	Sammons Enterprises, Inc. ESOT.	00000	37 - 1641185				JLB Portales Partners LLC	DE	NIA	IL.P.	Ownership.	50.0	SEI ESOT.	l N	
00000	Sammons Enterprises, Inc. ESOT.	00000	35-2621511				JLB Stafford Phase I L.P	TX		Compatriot Capital, Inc	Ownership	70.0	SET ESOT	N	
00000	Sammons Enterprises, Inc. ESOT.	00000	35-2621511				JLB Stafford Phase   L.P	TX	NIA	JLB Partners LLC	Ownership	30.0	SET ESOT	N	
00000	Sammons Enterprises, Inc. ESOT	00000	35-2621511				JLB Stafford Phase   L.P	TX	NIA	JLB Stafford Phase   GP LLC	Management	1	SET ESOT	N N	
00000	Sammons Enterprises, Inc. ESOT. Sammons Enterprises, Inc. ESOT.	00000	00 2021011				JLB Stafford Phase   GP LLC	TX	NIA	JLB Partners LLC	Ownership	100 0	SET ESOT	N	
00000	Sammons Enterprises, Inc. ESOT. Sammons Enterprises, Inc. ESOT. Sammons Enterprises, Inc. ESOT.	00000	84-2762823				JLB Stafford Phase Two L.P	TX	NIA	Compatriot Capital, Inc.	Ownership.	85.0	SEL ESOT	N	
00000	Sammons Enterprises, Inc. ESOT	00000	84-2762823				JLB Stafford Phase Two L.P.	ΤX	NIA	JLB Partners LLC.	Ownership.	15.0	SEI ESOTSEI ESOT	N	
00000	Sammons Enterprises, Inc. ESOT	00000	84-2762823				JLB Stafford Phase Two L.P	ΤX		JLB Stafford Phase Two GP LLC	Management		SEL ESOT	N	
00000	Sammons Enterprises, Inc. ESOT	00000					JLB Stafford Phase Two GP LLC	ΤX	NIA	JLB Partners LLC.	Ownership.	100.0	ISEL ESOT	N	
00000	Sammons Enterprises, Inc. ESOT. Sammons Enterprises, Inc. ESOT. Sammons Enterprises, Inc. ESOT.	00000	84-3458126				JLB West Paces Phase I L.P	ТХ	NIA	Compatriot Capital, Inc	Ownership	80.0	SET ESOT	N	
00000	Sammons Enterprises, Inc. ESOT.	00000	84-3458126				JLB West Paces Phase I L.P.	TX	NIA	JLB Partners LLC.	Ownership	19.0	ISEL ESOT	N	
00000	Sammons Enterprises, Inc. ESOT. Sammons Enterprises, Inc. ESOT. Sammons Enterprises, Inc. ESOT.	00000	84-3458126				JLB West Paces Phase I L.P	TX	NIA	JLB West Paces Phase I GP LLC.	Management	1.0	SET ESOT	N	
00000	Sammons Enterprises, Inc. ESOT	00000					JLB West Paces Phase I GP LLC	TX	NIA	JLB Partners LLC	Ownership	100.0	ISEL ESOT	N	
00000	Sammons Enterprises, Inc. ESOT	00000	11-3732440				Longhorn Trail Ranch II, Ltd	TX	NIA	Compatriot Capital, Inc	Ownership	40.0	SET ESOT	N	
00000	Sammons Enterprises, Inc. ESOT	00000	75-2885037				Ski Partners, LLC	DE	NIA	Compatriot Capital, Inc	Ownership	32.7	ISEI ESOT	N	
00000	Sammons Enterprises, Inc. ESOT. Sammons Enterprises, Inc. ESOT.	00000	83-0389296				SP Land Company, LLC	DE	NIA	Ski Partners, LLC	Ownership	80.0	SET ESOT	N.	
00000	Sammons Enterprises, Inc. ESOT	00000	20-8563569				Ski Partners II, LLC	DE	NIA	Compatriot Capital, Inc	Ownership	32.8	SEI ESOT	N	
							Woodbine Legacy Investment								
00000	Sammons Enterprises, Inc. ESOT.	00000	37 - 1845293				Partners, LP	DE	NIA	Compatriot Capital, Inc	Ownership	45.7	SEI ESOT		
							Woodbine Legacy Pref Partners,								
00000	Sammons Enterprises, Inc. ESOT.	00000	86 - 1367956				LP	DE	NIA		Ownership	42.1	SEI ESOT	N	
			00 4007040					5.5		Woodbine Legacy Investment			051 5007	ll	
00000	Sammons Enterprises, Inc. ESOT_	00000	86-1367046				Woodbine Legacy Holdings, LLC	DE	NIA	Partners, LP	Ownership	42.1	SEI ESOT	N	
00000	Commono Entornaissa Las FOOT	00000	06 1267040				Woodhine Loggey Haldings 110	DE.		Woodbine Legacy Pref	Ownershi-	40.4	SEI ESOT	] ,]	
00000	Sammons Enterprises, Inc. ESOT.	00000	86-1367046				Woodbine Legacy Holdings, LLC	DEDE.	NIA	Partners, LP	Ownership	42.1	SE   ESU	N -	
00000	Sammons Enterprises, Inc. ESOT. Sammons Enterprises, Inc. ESOT. Sammons Enterprises, Inc. ESOT.	00000	84-2200867				Gerrity Holdings LLC	)DE		Compatriot Capital, Inc	Ownership	40.0	SEI ESOTSEI ESOT	N -	
00000	Commons Enterprises, Inc. ESUI.	00000	20-8156591 82-5494752				Gerrity Group, LLC Gerrity Retail Fund 3, L.P	) DE	NIA NIA	Gerrity Holdings LLC Compatriot Capital, Inc	Ownership Ownership	1	SET ESOT	N -	
00000	Janinons Enterprises, Inc. ESOI.	00000	02-0494/02				Definity Retail Fund 5, L.P	⊅⊏	N I A	Gerrity Retail Partners 3,	ownership	40.0	DE1 E301	<sup>N</sup>  -	
00000	Sammons Enterprises, Inc. ESOT	00000	82-5494752				Gerrity Retail Fund 3, L.P.	DE	NIA		Managamant		SEI ESOT.	l N	
00000	Sammons Enterprises, Inc. ESOT	00000	20-8156591				Gerrity Retail Partners 3, LLC	DE	NIA	Gerrity Group, LLC	Management Ownership	100 0	SEL ESOT	JN	
00000	Sammone Enterprises, IIIC. ESUI	00000	82-5494752				Gerrity Retail Faithers 3, LLC	DE	NIA	GRF Special, LLC	Ownership	1	SET ESOT		
00000	Sammons Enterprises, Inc. ESOT. Sammons Enterprises, Inc. ESOT.	00000	82-5513736				GRF Special, LLC	DE	NIA	Gerrity Group, LLC	Management	1	SET ESOT	N	
00000	Commons Enterprises, Inc. Loui.	00000	0 <u>2</u> -00 10/ 00				On Opoorar, LLO			Gerrity Retail Investors 3.	mariagoniont		OLI LOVI	1	
00000	Sammons Enterprises, Inc. ESOT.	00000	82-5513736				GRF Special. LLC	DE	N I A	LLC	Ownership	100 0	SEI ESOT	N	
00000	Sammons Enterprises, Inc. ESOT.	00000	83-0526222				Gerrity Retail Investors 3, LLC.	DE	NIA	Gerrity Group, LLC	Ownership	94 7	SET ESOT.	N	
			00_0				Gerrity Retail Fund 3							]'\	
00000	Sammons Enterprises, Inc. ESOT	00000	20-8156591				Management, LLC	DE	N I A	Gerrity Group, LLC	Ownership	100.0	SEI ESOT	N	
00000	Sammons Enterprises, Inc. ESOT.						CCI Tysons SL, LLC	DE	N I A	Compatriot Capital, Inc.	Ownership	100.0	SET ESOT.	N	
							, , ,								

1	2	3	4	5	6	7	8	9	10	11	12	13	14	15	16
						Name of					Type of Control				
						Securities					(Ownership,				
						Exchange if			Relationship		Board,	If Control is		Is an SCA	
		NAIC				Publicly	Names of		to	5 6	Management,	Ownership		Filing	
Group		Company		Federal RSSD	Olle	Traded (U.S. or	Parent, Subsidiaries Or Affiliates	Domiciliary		Directly Controlled by	Attorney-in-Fact,	Provide	Ultimate Controlling	Required?	
O0000	Group Name Sammons Enterprises, Inc. ESOT.	Code	Number 85-0782247	KSSD	CIK	International)	Silverstone Tysons, LP	Location DE	Entity NIA	(Name of Entity/Person) CCT Tysons SL, LLC	Ownership		Entity(ies)/Person(s)	(Y/N)	
00000	Sammons Enterprises, Inc. ESOT.	00000	85-2413782				Silverstone Tysons Owner, LLC	DE		Silverstone Tysons, LP	Ownership	100 0	SEI ESOT	N	
00000	oaiiiilons Enterprises, mc. Eson.	00000	00-2410/02				CCI Bethesda SL LLC	DE		Compatriot Capital, Inc	Ownership	100.0	SET ESOT		
00000	Sammons Enterprises, Inc. ESOT.	00000	75 - 1152016				Sammons Capital, Inc.	DE	NIA	Sammons Equity Alliance, Inc.	Ownership.	100.0	SET ESOT	N	
00000	Sammons Enterprises Inc FSOT	00000	26-0460383				Enterhealth, LLC	TX		Sammons Capital, Inc	Ownership	21.3	SET ESOT	N	
00000	Sammons Enterprises, Inc. ESOT. Sammons Enterprises, Inc. ESOT.	00000	75-2879653				Sammons Power Development. Inc	DE		Sammons Equity Alliance, Inc.	Ownership	100.0	SET ESOT	N .	
										Sammons Power Development.	, , , , , , , , , , , , , , , , , , , ,				
00000	Sammons Enterprises, Inc. ESOT.	00000	73-1186819				Otter, Inc.	0K	NIA	Inc.	Ownership	100.0	SET ESOT	N	
	·									Sammons Power Development,					
00000	Sammons Enterprises, Inc. ESOT.	00000	75-2880167				Gila Bend Power Partners, LLC	DE	NIA	Inc	Ownership	50.0	SEI ESOT	N	
00000	Sammons Enterprises, Inc. ESOT. Sammons Enterprises, Inc. ESOT.	00000	26 - 3960584				SAGE Assets, Inc	DE	NIA	Sammons Equity Alliance, Inc	Ownership	100.0	SEI ESOT	N	
00000	Sammons Enterprises, Inc. ESOL	00000	36-4358656				Guggenheim Capital, LLC	DE		SAGE Assets, Inc	Ownership	36.5	SEI ESOT	N	
00000	Sammons Enterprises, Inc. ESUI.	00000	94-3489008 20-8734966				Guggenheim Partners, LLC	DE DE	NIA	Guggenheim Capital, LLC	Ownership	100.0	SEI ESOTSEI ESOT	N	
00000	Sammons Enterprises, Inc. ESOT. Sammons Enterprises, Inc. ESOT. Sammons Enterprises, Inc. ESOT.	00000	20-8734966				GP Holdco, LLCGP Holdco, LLC	DE	NIA NIA	Guggenheim Partners, LLC Guggenheim Manager, Inc	Ownership Management	99.5	SET ESOT		
00000	Sammons Enterprises, Inc. ESOT.	00000	20-8735034				GPFT Holdco, LLC.	DE		GP Holdco, LLC	Ownership	100 0	SET ESOT		
00000	oaiiiiions Enterprises, mc. Eson.	00000	20-0733034				Guagenheim Insurance Holdco.		N I //		Owner strip	100.0	JULI LOUI	JN	
00000	Sammons Enterprises, Inc. ESOT.	00000	27 - 4332886				II C	DE	NIA	GPFT Holdco, LLC	Ownership	100_0	SEI ESOT	N	
00000	Commission 2.11(01)p1.1000, 11101.2001.		2				== 0			Guggenheim Insurance Holdco,	о што то то то разления		021 2001		
00000	Sammons Enterprises, Inc. ESOT.	00000	27 - 4333580				PLIC Holdings, LLC	DE	NIA	LLC	Ownership	100.0	SET ESOT	N	
	' '						Guggenheim Life and Annuity				'			i i	
00000	Sammons Enterprises, Inc. ESOT.	00000	43-1380564				Company	DE		PLIC Holdings, LLC	Ownership	15.0	SEI ESOT	N	
							Guggenheim Insurance Services,			Guggenheim Insurance Holdco,					
00000	Sammons Enterprises, Inc. ESOT.	00000	27 - 2839662				LLC	DE	NIA	LLC	Ownership	100.0	SEI ESOT	N	
00000	0	00000					GIS Administrative Services,	DE.	ALL A	Guggenheim Insurance	O	400.0	051 5007		
00000	Sammons Enterprises, Inc. ESOT.	00000					LLC	DE	NIA	Services, LLC	Ownership	100.0	SEI ESOT	N	
00000	Sammons Enterprises, Inc. ESOT.	00000					GIS Asset Company, LLC	DE	NIA	Services, LLC	Ownership	100.0	SET ESOT	N	
00000	Saminoris Enterprises, mc. Esor.	00000					To Asset Company, LLC			Guggenheim Insurance Holdco,	ownersinp	100.0	SET ESUT		
00000	Sammons Enterprises, Inc. ESOT.	00000					DLPG. LLC	DE	NIA	LLC	Ownership	100 0	SEI ESOT	N	
00000	Sammons Enterprises, Inc. ESOT.	00000	61-1801988				DLPG II Executive, LLC	DE	NIA	DLPG, LLC	Management		SEI ESOT	N	
							Guggenheim-meZoclig Holdings.								
00000	Sammons Enterprises, Inc. ESOT.	00000					LLČ	DE		GPFT Holdco, LLC	Ownership	100.0	SET ESOT	N	
	·									Guggenheim-meZocliq Holdings,					
00000	Sammons Enterprises, Inc. ESOT.	00000					meZocliq LLC	DE	NIA	LLC	Ownership	41.9	SEI ESOT	N	
00000	Sammons Enterprises, Inc. ESOT.	00000	27 - 1454227				GLAC Holdings, LLC	DE	NIA	GPFT Holdco, LLC	Ownership	100.0	SEI ESOT	N	
00000	Sammons Enterprises, Inc. ESOT. Sammons Enterprises, Inc. ESOT. Sammons Enterprises, Inc. ESOT.	00000					Biscay GSTF III, LLC	DE	NIA	GLAC Holdings, LLC	Ownership	100.0	SEI ESOT	N	
00000	Sammons Enterprises, Inc. ESUL	00000					Mylo, LLC	MO	NIA	Biscay GSTF III, LLC	Ownership	34.2	SEI ESOT	N	
00000	Sammons Enterprises, Inc. ESOT. Sammons Enterprises, Inc. ESOT.	00000					Seguros Receivables, LLC	DEDE	NIA	Biscay GSTF III, LLCGLAC Holdings, LLC	Ownership	100 O	SEI ESOTSEI ESOT		
00000	Sammons Enterprises, Inc. ESUL Sammons Enterprises, Inc. ESUL	00000					GL Marketing, LLCGallahan Funding, LLC	DE		GLAC HOTGINGS, LLCGL Marketing, LLC	Ownership Ownership	100.0	SET ESOT		
00000	Sammons Enterprises   Inc. ESUL	00000					Hesa GSTF V, LLC	DE		GLAC Holdings, LLC	Ownership	100.0	SET ESOT		
00000	Sammons Enterprises, Inc. ESOT. Sammons Enterprises, Inc. ESOT. Sammons Enterprises, Inc. ESOT.	00000					Kerauno Holdings, LLC	IN	NIA	Hesa GSTF V, LLC	Ownership	34 0	SET ESOT	N	
00000	Sammons Enterprises, Inc. FSOT	00000					Advanced Software, LLC.	IN		Kerauno Holdings, LLC.	Ownership	100.0	SEL ESOT	N	
00000	Sammons Enterprises, Inc. ESOT	00000					K Launch, LLC	IN		Advanced Software, LLC	Ownership.	100.0	SET ESOT	N	
00000	Sammons Enterprises, Inc. ESOT. Sammons Enterprises, Inc. ESOT.	00000					AxiaTP Development, LLC	IN		Kerauno Holdings, LLC	Ownership	100.0	SET ESOT	N	
00000	Sammons Enterprises, Inc. ESOT	00000					AxiaTP Resources, LLC	IN		Kerauno Holdings, LLC	Ownership	100.0	SEI ESOT	N	

1	2	3	4	5	6	7	8	9	10	11	12	13	14	15	16
						Name of					Type of Control				
						Securities					(Ownership,				
						Exchange if			Relationship		Board,	If Control is		Is an SCA	
		NAIC				Publicly	Names of		to		Management,	Ownership	l <u>.</u>	Filing	
Group		Company	ID	Federal	0114	Traded (U.S. or		Domiciliary		Directly Controlled by	Attorney-in-Fact,	Provide	Ultimate Controlling	Required?	
Code	Group Name	Code	Number	RSSD	CIK	International)	Or Affiliates	Location	Entity	(Name of Entity/Person) Kerauno Holdings, LLC			Entity(ies)/Person(s)	(Y/N)	
00000	Sammons Enterprises, Inc. ESOT.	00000					BellTech Capital, LLC Guggenheim Life and Annuity	DE	NIA	Kerauno nordings, LLC	Ownership	100.0	DE1 E301		
00431	Sammons Enterprises, Inc. ESOT.	93607	43-1380564				Company	DE	I A	GLAC Holdings, LLC	Ownership.	95 N	SEI ESOT	N	
00431	Janimons Enterprises, Inc. Edu.	03007	43-1300304				Guggenheim Life Reinsurance	DL		Guggenheim Life and Annuity	Owner sirrp		JULI 1001	1	
00000	Sammons Enterprises, Inc. ESOT.	00000	82-4073543				(U.S.) Corporation	DE	IA	Company	Ownership	100 0	SET ESOT	N	
00000	daiiiilona Enterpriaca, me. 2001.	00000	02-407-0040				GLAC Investment Holdings II.		I /\	Guggenheim Life and Annuity	0 #1101 3111 p	100.0	061 6001		
00000	Sammons Enterprises, Inc. ESOT.	00000					LLC	DE.	NIA	Company	Ownership	100 0	SEI ESOT	l N	
00000	2001, 1101 E						GLAC Investment Holdings III,			Guggenheim Life and Annuity	0 0 p		021 2001		
00000	Sammons Enterprises, Inc. ESOT.	00000					LLC	DE	NIA	Company	Ownership	100.0	SET ESOT	N .	
	, ,						Clear Spring Life Insurance			Guggenheim Life and Annuity	'				
00431	Sammons Enterprises, Inc. ESOT.	15691	47 - 3023521				Company	ТХ	I A	Company	Ownership	100.0	SET ESOT	N	
							, ,			Guggenheim Life and Annuity	·				
00000	Sammons Enterprises, Inc. ESOT.	00000	45-4656320				Elsmere Insurance Agency, LLC	DE	NIA	Company	Ownership	100.0	SEI ESOT	N	
00000	Sammons Enterprises, Inc. ESOT.	00000					Elsmere Renewal Energy, LLC	DE	NIA		Ownership	100.0	SEI ESOT	N.	
			47 4000044				Guggenheim Life 1099 Reporting			Guggenheim Life and Annuity		400.0	051 5007	ll	
00000	Sammons Enterprises, Inc. ESOT.	00000	47 - 1323214				Company, LLC	DE.	NIA	Company	Ownership	100.0	SEI ESOT	N	
00000	Commons Fotosoniosa Inc. FCOT	00000					CLAC Investment Heldings II C	DE	NII A	Guggenheim Life and Annuity	O	100.0	SEI ESOT	l M	
00000	Sammons Enterprises, Inc. ESOT.	00000					GLAC Investment Holdings, LLC	DE	NIA	Company Guggenheim Life and Annuity	Ownership	100.0	SET ESUT		
00000	Commons Enterprises Inc FCOT	00000					Paragon GBM Investco, LLC	DE	NILA		Ownership	100.0	SEI ESOT	l M	
00000	Sammons Enterprises, Inc. ESOT. Sammons Enterprises, Inc. ESOT.	00000					Efland Funding 2015-1, LLC	DE	NIA NIA	CompanyElsmere Insurance Agency, LLC.	Ownership	100.0	SET ESOT		
00000	Sammons Enterprises, Inc. ESOT	00000					Efland Funding 2015-2, LLC	DE	NIA	Elsmere Insurance Agency, LLC.	Ownership	100.0	SET ESOT		
00000	Sammons Enterprises, Inc. ESOT. Sammons Enterprises, Inc. ESOT.	00000					Efland Funding 2015-3, LLC	DE	NIA	Elsmere Insurance Agency, LLC.	Ownership	100.0	SET ESOT	N N	
00000	Sammons Enterprises, Inc. ESOT.	00000					Efland Funding 2015-4, LLC	DF		Elsmere Insurance Agency, LLC.		100.0	SET ESOT	N	
1 00000	Sammons Enterprises, Inc. ESOT	00000					Efland Funding 2016-1, LLC	DEDE.	NIA	Elsmere Insurance Agency, LLC.	Ownership	100.0	ISEL ESOT	N	
00000	Sammons Enterprises, Inc. ESOT.	00000					Efland Funding 2016-2, LLC	DE	NIA	Elsmere Insurance Agency, LLC	Ownership.	100.0	SET ESOT	N	
00000	Sammons Enterprises, Inc. ESOT	00000					Efland Parent 2015-3, LLC	DE DE	NIA	Elsmere Insurance Agency, LLC.	Ownership	100.0	SEI ESOT	N	
1 00000	Sammons Enterprises Inc. ESOT	00000					Efland Parent 2016-1, LLC	DE	NIA	Elsmere Insurance Agency, LLC.	Ownership	100.0	SEL ESOT	N	
00000	Sammons Enterprises, Inc. ESOT. Sammons Enterprises, Inc. ESOT.	00000					ELSL Funding V, LLC	DE		Elsmere Insurance Agency, LLC.		100.0	SET ESOT	. N .	
00000	Sammons Enterprises, Inc. ESOT.	00000					ELSL Funding VI, LLC	DEDE.	NIA	Elsmere Insurance Agency, LLC.			SET ESOT.	N	
00000	Sammons Enterprises, Inc. ESOT.	00000					ELSL Funding VII, LLC	DE	NIA	Elsmere Insurance Agency, LLC.	Ownership	100.0	SEI ESOT		
00000	0 5	00000					01.40.00	55		Guggenheim Life and Annuity		400.0	051 5007	ll	
00000	Sammons Enterprises, Inc. ESOT.	00000					GLAC GBM Investco, LLC	DE	NIA	Company Guggenheim Life and Annuity	Ownership	100.0	SEI ESOT		
00000	Commono Enterprises Inc. FCOT	00000					IDF I, LLC	DE	NIA		Ownership	100.0	SEI ESOT	I	
00000	Sammons Enterprises, Inc. ESOT.	UUUUU					I I I , LLO	חב	N I A	Company Guggenheim Life and Annuity	Ownership	100.0	OLI EOUI	I <sub>N</sub>  -	
00000	Sammons Enterprises, Inc. ESOT.	00000					IDF II, LLC	DE	NIA	Company	Ownership	100 0	SEI ESOT	N	
00000	odimiona Litterprises, mo. Laur.	00000					III, LLU			Guggenheim Life and Annuity	O#1161 3111 P	100.0	OL: LOUI	1	
00000	Sammons Enterprises, Inc. ESOT.	00000	45-4656095				Saganaw Insurance Agency, LLC	DE	NIA	Company	Ownership.	100 0	SEI ESOT.	N	
							Saganaw Receivables, LLC f/k/a		1					]']-	
00000	Sammons Enterprises, Inc. ESOT.	00000					SG Parent, LLC	DE	NIA	Saganaw Insurance Agency, LLC.	Ownership	100.0	SEI ESOT	l	
	,,									Guggenheim Life and Annuity					
00000	Sammons Enterprises, Inc. ESOT.	00000					Tomorrow, LLC	DE	NIA	Company	Ownership	100.0	SET ESOT	[N	
1 00000	Sammons Enterprises Inc FSOT	00000					Venice GSTF I, LLC	DE	NIA	GLAC Holdings, LLC	Ownership	100.0	SET ESOT	N .	
00000	Sammons Enterprises, Inc. ESOT.	00000	99-0372310				Corporate Funding VI, LLC	DE	NIA	GPFT Holdco, LLC	Ownership	100.0	SEI ESOT.	N	
00000	Sammons Enterprises, Inc. ESOT	00000	61-1664380				Corporate Funding V, LLC	DE	NIA	GPFT Holdco, LLC	Ownership	100.0	SEI ESOT	N .	
00000	Sammons Enterprises, Inc. ESOT.	00000	35-2525124				Fashion Funding, LLC	DE	NIA	GLAC Holdings, LLC	Ownership	100.0	SEI ESOT	<u>N</u>  .	
00000	Sammons Enterprises, Inc. ESOT.	UUUUU	20-5289665				GFMH, LLC	DE	NIA	GPFT Holdco, LLC.	Ownership	J99.8	SEI ESOT	N	

1	2	3	4	5	6	7	8	9	10	11	12	13	14	15	16
						Name of					Type of Control				
						Securities			L		(Ownership,				
						Exchange if			Relationship		Board,	If Control is		Is an SCA	
		NAIC		l		Publicly	Names of		to	5 6	Management,	Ownership		Filing	
Group		Company	ID	Federal RSSD	0114	Traded (U.S. or	Parent, Subsidiaries	Domiciliary		Directly Controlled by	Attorney-in-Fact,	Provide	Ultimate Controlling	Required?	
Code	Group Name	Code	Number	RSSD	CIK	International)	Or Affiliates	Location	Entity	(Name of Entity/Person)			Entity(ies)/Person(s)	(Y/N)	
00000	Sammons Enterprises, Inc. ESOT.	00000	30-0852108 45-3137763				Guggenheim Holdco Sub II, LLC	DE DE	NIA	GPFT Holdco, LLC	Ownership	100.0	SEI ESOT	N	
00000	Sammons Enterprises, Inc. ESOT.	00000	43-313//03				Guggenheim Loan Agent, LLC Guggenheim Alternative Asset		NIA	GPFT Holdco, LLC	Ownership	100.0	DE1 E001	IN	
00000	Sammons Enterprises, Inc. ESOT.	00000	01-0625839				Management, LLC	DE.	NIA	GPFT Holdco, LLC.	Ownership	100.0	SEI ESOT	l N	
00000	130111110115 LITTET PLITSES, THE. LOUI.	00000	01-0023039	-			I management, LLG		N 1 /A	Guggenheim Alternative Asset	. Ownerstrip	100.0	JOLI LOUI		
00000	Sammons Enterprises, Inc. ESOT.	00000	55-0787375				Guggenheim Management, LLC	DE	NIA	Management, LLC	Ownership	100.0	SEI ESOT	l N	
00000	Joannions Enterprises, me. Loui.	00000	00-0101010	-			l daggerine mi management, LLC			Guggenheim Alternative Asset	. Ownor 3111p	1	001 0001		
00000	Sammons Enterprises, Inc. ESOT.	00000	47 - 0877775				Guggenheim Advisors, LLC	DE	NIA	Management . LLC	Ownership.	100 0	SEI ESOT	l N	
00000	Sammons Enterprises, Inc. ESOT.		11 0011110				GPC LIX. LLC	DE	NIA	Guggenheim Advisors, LLC	Ownership.	100.0	SET ESOT.	N	
	1						Guggenheim Portfolio Company								
00000	Sammons Enterprises, Inc. ESOT.	00000	81-0561623				VII. LLC	DE	NIA	Guagenheim Advisors. LLC	Ownership	100.0	SET ESOT	lN	
	, ,						Guggenheim Portfolio Company X,								
00000	.Sammons Enterprises, Inc. ESOT.	00000	47 - 0877754				LLČ	DE	NIA	Guggenheim Advisors, LLC	Ownership	100.0	SET ESOT	N	
	·						Guggenheim Real Estate, LLC			Guggenheim Partners					
							(fka Guggenheim Commercial			Investment Management					
00000	Sammons Enterprises, Inc. ESOT.	00000	45-2348325				Restate Finance, LLC)	DE	NIA	Holdings, LLC	Ownership	100.0	SEI ESOT	N	
							Guggenheim Real Estate (CA),								
							Inc. (fka Guggenheim Real								
							Estate (CA), Inc. (fka			Guggenheim Real Estate, LLC					
00000	0	00000	00 0450405				Guggenheim Commercial Real	DE	NI A	(fka Guggenheim Commercial	O	400.0	051 5007		
00000	.Sammons Enterprises, Inc. ESOT.	00000	32-0459105	-			Estate Finance (CA), Inc.)	DE	NIA	Restate Finance, LLC)	Ownership	100.0	SEI ESOT		
00000	Sammons Enterprises, Inc. ESOT.	00000	26-3419734				Guggenheim Partners India Holdings. LLC	DE	NIA	GPFT Holdco, LLC.	Ownership.	100.0	SEI ESOT	l N	
00000	Joannions Enterprises, Inc. Eson.	00000	20-34 197 34	-			Guggenheim Partners India GP.	⊅⊏	N I A	Guggenheim Partners India	. Ownership	100.0	DET EQUI		
00000	Sammons Enterprises, Inc. ESOT	00000	26-3553951				III C	DF	NIA	Holdings, LLC	Ownership	33 3	SEI ESOT	l N	
00000	Joannions Enterprises, me. Loui.	00000	20-0000001				Thomas Weisel India Opportunity		N17	Guggenheim Partners India GP,	. Owner 3111 p		OL1 L001		
00000	Sammons Enterprises, Inc. ESOT.	00000	20-5637417				Fund. L.P.	DF	NIA	III C	Management		SEI ESOT	l N	
00000	Cammono Enterprised, me. 2001.	00000	20 0007 117				GP India Opportunities Feeder			Guggenheim Partners India GP.	managomorr		021 2001		
00000	Sammons Enterprises, Inc. ESOT.	00000	98-0635974				Fund. LP	CYM	NIA	LLC	Management		SET ESOT	N	
	' '						Guggenheim Partners India			Guggenheim Partners India				i i	
00000	Sammons Enterprises, Inc. ESOT.	00000	26-3553827				Management, LLC	DE	NIA	Holdings, LLC	Ownership	100.0	SET ESOT	N	
							Guggenheim Capital Management			Guggenheim Partners India					
00000	Sammons Enterprises, Inc. ESOT.	00000	98-0602518				(Asia) Private Limited	IND	NIA	Holdings, LLC	Ownership	99.0	SEI ESOT	N	
00000	Sammons Enterprises, Inc. ESOT.	00000	13-4196055				Nominee Holding Company, LLC	DE	NIA	GPFT Holdco, LLC.	Ownership	100.0	SEI ESOT	N	
	[		45 0000005				Channel Capital Group Holdings,						051 5007	[]	
00000	Sammons Enterprises, Inc. ESOT.	00000	45-2809805				LLC	DE	NIA	Nominee Holding Company, LLC	Ownership	38.3	SEI ESOT	N	
00000	0	00000					01		NII A	Channel Capital Group	0	100.0	051 5007		
00000	Sammons Enterprises, Inc. ESOT. Sammons Enterprises, Inc. ESOT.	00000					Channel Capital Group LLC	DE	NIA	Holdings, LLC	Ownership	100.0	SEI ESOTSEI ESOT	N	
00000	Sammons Enterprises, Inc. ESUI Sammons Enterprises, Inc. ESUI	00000					ACEI Holdco, LLCGI Holdco II LLC	DEDE	NIA	GPFT Holdco, LLC	Ownership	100.0	SET ESOT	N	
00000	Sammons Enterprises, Inc. ESUI.	00000	47 - 2601294				GI Holdco II ELC	DE DE	NIA	GI Holdco II LLC	Ownership Ownership.	100.0	SET ESUT	JN	
00000	.Sammons Enterprises, Inc. ESUL. .Sammons Enterprises, Inc. ESUL.	00000	41 -2001294	-			IGI HOTACO IT SUD ELGIGI HOTACO ELG	DE	NIA	GI Holdco II LLC	Ownership	100.0	SET ESOT	IN	
00000	. Joannions Enterprises, IIIc. E301.	00000		1			Guggenheim Partners Investment	JL	IN I M	OT HOTOLO IT ELG	. Omilio i si i i p	100.0	ULI LUVI	IN	
00000	Sammons Enterprises, Inc. ESOT.	00000	27 - 1566073				Management Holdings, LLC	DE	NIA	GI Holdco LLC	Ownership	99 5	SET ESOT	N	
00000		50000	2. 1000070				Guggenheim Partners Investment	JL		OT HOTGO LEG.			021 2001	]IN	
00000	Sammons Enterprises, Inc. ESOT.	00000	27 - 1566073				Management Holdings, LLC	DE	NIA	GMI GPIMH. LLC	Management		SEI ESOT	N	
				1						Guggenheim Partners	]			]	
00000	Sammons Enterprises, Inc. ESOT	00000	35-2476100				AT Funding Note Issuer, LLC	DE	NIA	Investment Management, LLC	Management		SEI ESOT	N	
•	• • • • • • • • • • • • • • • • • • • •			-	•	•	•	•	•		•	-	•	- 1	

1	2	3	4	5	6	7 Name of Securities	8	9	10	11	12 Type of Control (Ownership.	13	14	15	16
		NAIC				Exchange if Publicly	Names of		Relationship to		Board, Management,	If Control is Ownership		Is an SCA Filing	
Group Code	Group Name	Company Code	ID Number	Federal RSSD	CIK	Traded (U.S. or International)	Parent, Subsidiaries Or Affiliates	Domiciliary Location		Directly Controlled by (Name of Entity/Person)	Attorney-in-Fact, Influence, Other)	Provide	Ultimate Controlling Entity(ies)/Person(s)		*
Code	Group Name	Code	Number	KSSD	CIK	international)	Or Animates	Location	Enuty	Guagenheim Partners	iniluence, Other)	Percentage	Enuty(les)/Person(s)	(Y/N)	
00000	Sammons Enterprises, Inc. ESOT.	00000	45-2746953				Internet Radio Funding, LLC	DE	NIA	Investment Management, LLC  Guggenheim Partners	Management		SEI ESOT	N	
00000	Sammons Enterprises, Inc. ESOT.	00000	90 - 1008179				Internet Radio Funding II, LLC	DE	NIA	Investment Management, LLC Guggenheim Partners	Management		SEI ESOT	N	
00000	Sammons Enterprises, Inc. ESOT.	00000					AECORN, LLC	DE	NIA	Investment Management, LLC Guggenheim Partners	Management		SEI ESOT		
00000	Sammons Enterprises, Inc. ESOT.	00000	81-3818222				CSCN LLC	DE	NIA	Investment Management, LLC Guggenheim Partners	Management		SEI ESOT	N	
00000	Sammons Enterprises, Inc. ESOT.	00000	85-2281178				ELM 2 MM Funding LLC	DE	NIA	Investment Management, LLC Guggenheim Partners	Ownership	100.0	SEI ESOT		
00000	Sammons Enterprises, Inc. ESOT.	00000					ELM MM LLC	DE	NIA	Investment Management, LLC Guggenheim Partners	Ownership	100.0	SEI ESOT		
00000	Sammons Enterprises, Inc. ESOT.	00000					ETMF C-B LLC.	DE	NIA	Investment Management, LLC Guggenheim Partners			SEI ESOT		
00000	Sammons Enterprises, Inc. ESOT.	00000					ETMF C-G LLC.	DE	NIA	Investment Management, LLC Guggenheim Partners	Management		SEI ESOT		
	Sammons Enterprises, Inc. ESOT.						Fitzcarraldo Funding LLC	DE	NIA		Management		SEI ESOT	N	
	Sammons Enterprises, Inc. ESOT.						ETGP AMZ 1 Venture, LP	DE		Fitzcarraldo Funding LLC Guggenheim Partners	Ownership	97.0	SEI ESOT	N	
00000	Sammons Enterprises, Inc. ESOT. Sammons Enterprises, Inc. ESOT.	00000					G-Ficus MM LLCG-Ficus Holdings LLC	DEDE.	NIA NIA	Investment Management, LLC G-Ficus MM LLC	Management Management		SEI ESOTSEI ESOT		
	Sammons Enterprises, Inc. ESOT.						GPF SMLP, LLC	DE.	NTA NIA	Guggenheim Partners Investment Management, LLC			SEI ESOT		
	,						or one, elo			Guggenheim Partners Opportunistic Investment Grade Securities Offshore	amanagomori (				
	Sammons Enterprises, Inc. ESOT.		84-3882697				Rosales Funding LLC	DE	NIA	Master Fund, Ltd Guggenheim Partners	Ownership	17.0	SEI ESOT		
00000	Sammons Enterprises, Inc. ESOT.	00000					Molly Aida Funding LLC	DE	NIA	Investment Management, LLC	Management		SEI ESOT	N	
00000	Sammons Enterprises, Inc. ESOT. Sammons Enterprises, Inc. ESOT.	00000	84-3882697				ETGP AMZ 2 Venture, LP	DEDE	NIA	Molly Aida Funding LLCRosales Holdco LLC	Ownership		SEI ESOTSEI ESOT	N	
00000	Sammons Enterprises, Inc. ESUL	00000	04-3002097				Rosales Funding LLC		NIA	Guggenheim Partners	Ownership		SET ESUI	- JN	
00000	Sammons Enterprises, Inc. ESOT.	00000	84-3882697				Rosales Funding LLC	DE	NIA	Investment Management, LLC Guggenheim Partners	Management		SEI ESOT	N	
00000	Sammons Enterprises, Inc. ESOT.	00000	84-3904333				Rosales Holdco LLC	DE	NIA		Management		SEI ESOT		
										Opportunistic Investment Grade Securities Offshore					
00000	Sammons Enterprises, Inc. ESOT.		84-3888862				Ulmus Funding LLC	DE	NIA	Master Fund, Ltd.	Ownership	17.0	SEI ESOT	N	
	Sammons Enterprises, Inc. ESOT.		84-3888862				Ulmus Funding LLC	DE	NIA	Ulmus Holdco LLC Guggenheim Partners	Ownership		SEI ESOT		
	Sammons Enterprises, Inc. ESOT.		84-3888862				Ulmus Funding LLC	DE	NIA	Investment Management, LLC Guggenheim Partners			SEI ESOT		
00000	Sammons Enterprises, Inc. ESOT.	00000	84-3925515				Ulmus Holdco LLC	DE	NIA	Investment Management, LLC Guggenheim Partners	Management		SEI ESOT		
00000	Sammons Enterprises, Inc. ESOT.	00000	90-0421378				GC Orpheus Investors, LLC.	DE	NIA	Investment Management Holdings, LLC	Ownership	21.7	SEI ESOT	N	

1	2	3	4	5	6	7	8	9	10	11	12	13	14	15	16
						Name of Securities					Type of Control (Ownership,				
						Exchange if			Relationship		Board.	If Control is		Is an SCA	
		NAIC				Publicly	Names of		to		Management.	Ownership		Filing	
Group		Company		Federal		Traded (U.S. or	Parent, Subsidiaries	Domiciliary		Directly Controlled by	Attorney-in-Fact,	Provide	Ultimate Controlling	Required?	
Code	Group Name	Code	Number	RSSD	CIK	International)	Or Affiliates	Location	Entity	(Name of Entity/Person)	Influence, Other)	Percentage	Entity(ies)/Person(s)	(Y/N)	*
00000	Sammons Enterprises, Inc. ESOT.	00000	90-0421378				GC Orpheus Investors, LLC	DE	NIA	Guggenheim Partners, LLC Guggenheim Partners	Management		SET ESOT	N	
00000	Sammons Enterprises, Inc. ESOT.	00000					GIES Managing Member, LLC	DE	NIA	Investment Management, LLC	Ownership.	100 0	SEI ESOT	N	
00000	oaninons Enterprises, inc. 2001.	00000					OTEO Mariagring McMbCr , EEO	DL		Guggenheim Partners	. ο Ψποτ 3πτρ	100.0	OL1 L001		
00000	Sammons Enterprises, Inc. ESOT.	00000	84 - 1777067				GIES Investment, LLC	DE			Management		SEI ESOT	N	
	' '									Guggenheim Partners					
00000	Sammons Enterprises, Inc. ESOT.	00000	83-3766718				GIES Holdco, LLC	DE	NIA	Investment Management, LLC	Management		SEI ESOT	N	
00000	Sammons Enterprises, Inc. ESOT.	00000	83-3780564				GIES, LLC	]DE	NIA	GIES Holdco, LLC	Ownership	89.8	SEI ESOT	N	
00000	Sammons Enterprises, Inc. ESOT.	00000	83-3780564				GIES, LLC.	DE	NIA	Investment Management, LLC	Management		SEI ESOT	N	
00000	oaninons Enterprises, inc. 2001.	00000	00-0700004				0120, 220			Guggenheim Partners	. mariagomorit		OL1 L001		
										Investment Management					
00000	Sammons Enterprises, Inc. ESOT.	00000	38-3975034				GPIMH Sub, LLC	DE	NIA	Holdings, LLC	Ownership	100.0	SEI ESOT	N	
										Guggenheim Partners					
00000	Sammons Enterprises, Inc. ESOT.	00000	20 4000222				GPIMH Sub Holdco, Inc.	DE	NIA	Investment Management	Ownership.	100.0	SEI ESOT	NI NI	
00000	Janinons Enterprises, Inc. Eson.	00000	30-4009233				Guggenheim Partners Europe		N I A	Horumgs, LLC	Ownersinp	100.0	SET ESUT	JN	
00000	Sammons Enterprises, Inc. ESOT.	00000	98-0530847				Limited	IRL	NIA	GPIMH Sub Holdco, Inc	Ownership	100.0	SEI ESOT.	N	
	1						Guggenheim Partners Fund				, , , , , , , , , , , , , , , , , , , ,				
00000	Sammons Enterprises, Inc. ESOT.	00000					Management (Europe) Limited	IRL	NIA	GPIMH Sub Holdco, Inc	Ownership	100.0	SEI ESOT	N	
										Guggenheim Partners					
00000	Sammons Enterprises, Inc. ESOT.	00000	80-0644053				Guggenheim Partners Investment Management, LLC	DE		Investment Management Holdings, LLC	Ownership	00.0	SEI ESOT	N	
00000	Janinons Enterprises, Inc. Eson.	00000	00-0044000				Guggenheim Partners Investment		N I A	Horarings , LLG	Ownersinp	99.9	SET ESUT	JN	
00000	Sammons Enterprises, Inc. ESOT.	00000	27 - 1566073				Management, LLC.	DE	NIA	GMI GPIM, LLC	Management		SEI ESOT.	N	
	·									Guggenheim Partners					
00000	Sammons Enterprises, Inc. ESOT.	00000	35-2476386				I-SAIL, LLC	DE	NIA	Investment Management, LLC	Management		SET ESOT	N	
00000	Commons Fatorasions Inc. FCOT	00000					SAIL 4 VFN NOTE ISSUER, LLC	DE	NII A	Guggenheim Partners	Managanana		SEI ESOT	NI NI	
00000	Sammons Enterprises, Inc. ESOT.	00000					SAIL 4 VEN NOTE 1550ER, LLC	DE	NIA	Investment Management, LLC Guggenheim Partners	management		SET ESUT	N	
00000	Sammons Enterprises, Inc. ESOT.	00000	90-0980791				SAILS-3, LLC	DE	NIA	Investment Management, LLC	Management		SET ESOT	N	
	· ·									Guggenheim Partners	0				
00000	Sammons Enterprises, Inc. ESOT.	00000					MERLIN Series 2015-A LLC	DE	NIA	Investment Management, LLC	Management		SET ESOT	N	
00000	Commons Enternalists Live 5007	00000					MEDI IN Control 2045 D. LLO		NI A	Guggenheim Partners	Managamant		051 5001	,,	
00000	Sammons Enterprises, Inc. ESOT.	UUUUU		····			MERLIN Series 2015-B LLC	DE	NIA	Investment Management, LLC Guggenheim Partners	management		SEI ESOT	N	
00000	Sammons Enterprises, Inc. ESOT.	00000					MERLIN Series 2015-C LLC	DE		Investment Management, LLC	Management		SET ESOT	N	
00000	- Ca			1						Guggenheim Partners	Ŭ				
00000	Sammons Enterprises, Inc. ESOT.	00000					REST, LLC	DE	NIA	Investment Management, LLC	Management		SEI ESOT	N	
	[									Guggenheim Partners			051 5007		
00000	Sammons Enterprises, Inc. ESOT.	00000	81-0935545				REST-NY, LLC	DE	NIA	Investment Management, LLC	Management		SEI ESOT	N	
00000	Sammons Enterprises, Inc. ESOT.	00000					SAILES 4-0, LLC	DE	NIA	Guggenheim Partners Investment Management, LLC	Management		SEI ESOT	M	
00000	Cammons Litterprises, IIIC. E301.	00000					JONIELO 4-0, LLO		NI M	Guggenheim Partners	mariayoniont				
00000	Sammons Enterprises, Inc. ESOT.	00000		[			Corio Funding, LLC	DE	NIA	Investment Management, LLC	Ownership	100.0	SEI ESOT	N	
00000	Sammons Enterprises, Inc. ESOT.	00000		[			Corio RR Funding, LLC	DE	NIA	Corio Funding, LLC	Ownership	100.0	SET ESOT	N	
00000	Sammons Enterprises, Inc. ESOT	00000					Corio RR Finance Co., LLC	DE	NIA	Corio RR Funding, LLC	Ownership	100.0	SEI ESOT	N	

1	2	3	4	5	6	7 Name of Securities	8	9	10	11	12 Type of Control (Ownership.	13	14	15	16
						Exchange if			Relationship		Board.	If Control is		Is an SCA	
		NAIC				Publicly	Names of		to '		Management.	Ownership		Filing	
Group		Company		Federal	0114	Traded (U.S. or	Parent, Subsidiaries	Domiciliary		Directly Controlled by	Attorney-in-Fact,	Provide	Ultimate Controlling	Required?	
Code	Group Name	Code	Number	RSSD	CIK	International)	Or Affiliates	Location	Entity	(Name of Entity/Person)		Percentage	Entity(ies)/Person(s)	(Y/N)	*
00000	Sammons Enterprises, Inc. ESOT.	00000					Corio RR Finance Co2, LLC	DE	NIA	Corio RR Funding, LLC Guggenheim Partners	Ownership	100.0	SET ESUT	N	
							Guggenheim Partners Advisors.			Investment Management					
00000	Sammons Enterprises, Inc. ESOT.	00000	32-0489340				LLČ	DE	NIA	Holdings, LLC	Ownership	100.0	SEI ESOT	N	
00000	0	00000	07 4500400				ODAM Hald's as II II O	DE		Guggenheim Partners	0	400.0	SEI ESOT	A.	
00000	Sammons Enterprises, Inc. ESOT.	00000	27 - 1566 193	-			GPAM Holdings II, LLC Guggenheim Partners	DE	NIA	Investment Management, LLC Guggenheim Partners	Ownership	100.0	SET ESUT	N	
							Opportunistic Investment Grade			Opportunistic Investment					
00000	Sammons Enterprises, Inc. ESOT.	00000	98-0598461				Securities Master Fund, Ltd	CYM	NIA	Grade Securities Fund, Ltd	Management		SEI ESOT	N	
										Guggenheim Partners					
										Opportunistic Investment Grade Securities Master Fund.					
00000	Sammons Enterprises, Inc. ESOT.	00000					ETUR C-G LLC	DE	N I A	Ltd	Ownership	100 0	SEI ESOT	N	
1	,									Guggenheim Partners	· '				
00000	Sammons Enterprises, Inc. ESOT.	00000					ETUR C-G LLC	DE	NIA	Investment Management, LLC	Management		SEI ESOT	N	
00000	Sammons Enterprises, Inc. ESOT.	00000	84-5172462				ETUR C-G 2 LLC	DE	NIA	Guggenheim Partners Investment Management, LLC	Management		SEI ESOT	N	
00000	Sammons Enterprises, Inc. Esur	00000	04-01/2402	-			ETOR C-G 2 LLC	 	N I A	Guagenheim Partners	I wanagement		SEI ESUI	JN	
00000	Sammons Enterprises, Inc. ESOT.	00000					ETUR C-B LLC	DE	NIA		Management		SEI ESOT	N	
00000	Sammons Enterprises, Inc. ESOT.	00000					NZCG Feeder 1, L.P	CYM	NIA		Management		SET ESOT	N	
00000	Common Fatanasiana Ina FCOT	00000					CDIM Haldings VIII 14d	CVM	NII A	Guggenheim Partners	O	100.0	SEI ESOT	NI NI	
00000	Sammons Enterprises, Inc. ESOT.	00000					GPIM Holdings VIII, Ltd Guggenheim Aircraft Opportunity	CYM	NIA	Investment Management, LLC Guggenheim Partners	Ownership	100.0	SET ESUT	N	
00000	Sammons Enterprises, Inc. ESOT.	00000	36-4747864				IGP. LLC	DE	N I A		Ownership	100.0	SEI ESOT.	N	
							Guggenheim Aircraft Opportunity			Guggenheim Aircraft	'				
00000	Sammons Enterprises, Inc. ESOT.	00000	90-0912854				Fund, L.P.	DE	NIA		Management		SEI ESOT	N	
00000	Sammons Enterprises, Inc. ESOT.	00000	30-0756810				Guggenheim Aircraft Opportunity Master Fund. L.P	DE	N I A	Guggenheim Aircraft Opportunity GP, LLC	Management		SET ESOT	N	
00000	dimiono Enterprisco, ino. Essi.	00000	00 0700010				master rana, E.r.			Guggenheim Aircraft					
00000	Sammons Enterprises, Inc. ESOT.	00000					GX 9568 Holdings I, LLC	DE	NIA	Opportunity Master Fund, L.P.	Ownership	100.0	SEI ESOT	N	
00000	Sammons Enterprises, Inc. ESOT.	00000					GX 9568 Holdings II, LLC	DE.	NIA	Guggenheim Aircraft Opportunity Master Fund, L.P.	Ownership	100.0	SEI ESOT.	NI.	
	Sammons Enterprises, Inc. ESUI			1			IGIobal 6000 9568 Limited LDC	DE CYM	NIA	TOPPORTUNITY Master Fund, L.P., TGX 9568 Holdings T. LLC	Ownership	50 N	SELESOT	N. N.	
	Sammons Enterprises, Inc. ESOT.						Global 6000 9568 Limited LDC	CYM		GX 9568 Holdings II, LLC	Ownership		SET ESOT	N	
										Guggenheim Partners					
00000	Commono Entorprisos Inc. FOOT	00000					Guggenheim Global Investments	IRL	NII A	Investment Management	Ownarahin	100.0	SEI ESOT	A.I	
00000	Sammons Enterprises, Inc. ESOT.	00000					Public Limited Company Guggenheim Global Investments	IKL	NIA	Holdings, LLCGuggenheim Partners Fund	Ownership	100.0	DE1 E001	N	
00000	Sammons Enterprises, Inc. ESOT.	00000	]				Public Limited Company	IRL	NIA	Management (Europe) Limited	Management		SEI ESOT.	N	
							Guggenheim Partners							"	
							Opportunistic Investment Grade			Cuggophaim Dortzee					
00000		00000	37 - 1759695				Securities Private Pensions Fund. LLC	DF	NIA	Guggenheim Partners Investment Management. LLC	Management		SEI ESOT	N	
00000	Commons Enterprises, Inc. Loui.	00000					Guggenheim Partners	J	N 1 /\	managomont, ELo	managomorr		OL1 L001	N	
							Opportunistic Investment Grade			Guggenheim Partners					
00000	Sammons Enterprises, Inc. ESOT.	00000	32-0450778				Securities Fund 2015, LLC	DE	NIA	Investment Management, LLC	Management		SEI ESOT	N	

1	2	3	4	5	6	7 Name of Securities	8	9	10	11	12 Type of Control (Ownership.	13	14	15	16
						Exchange if			Relationship		Board,	If Control is		Is an SCA	
		NAIC				Publicly	Names of		to		Management,	Ownership		Filing	
Group Code	Group Name	Company Code	ID Number	Federal RSSD	CIK	Traded (U.S. or International)	Parent, Subsidiaries Or Affiliates	Domiciliary Location	Reporting Entity	Directly Controlled by (Name of Entity/Person)	Attorney-in-Fact, Influence, Other)	Provide	Ultimate Controlling Entity(ies)/Person(s)		*
Code	Group Warne	Code	Number	ROOD	Oil	international)	Guggenheim Partners	Location	Littly	(Name of Emity/Ferson)	milderice, Other)	rercentage	Littly (les)/i erson(s)	(1/14)	
							Opportunistic Investment Grade			Guggenheim Partners					
00000	Sammons Enterprises, Inc. ESOT.	00000	26 <b>-</b> 2886445	-			Securities Fund, LLC	DE	NIA	Investment Management, LLC	Management		SEI ESOT	N	
00000	Sammons Enterprises, Inc. ESOT.	00000	32-0466249				Guggenheim Private Debt Fund 2.0 Managing Member, LLC	DE	N I A	Guggenheim Partners Investment Management, LLC	Ownership	100 0	SET ESOT	N	
00000	., 04,1111,0110 E11(01)111000, 1110. E001.						Guggenheim Private Debt Fund			Guggenheim Private Debt Fund	, owner simp				
00000	Sammons Enterprises, Inc. ESOT.	00000	37 <b>-</b> 1784155				Note Issuer 2.0, LLC	DE	NIA		Management		SEI ESOT	N	
00000	Sammons Enterprises, Inc. ESOT.	00000	81-3149694				Guggenheim Private Debt Fund	DE	NIA	Guggenheim Private Debt Fund 2.0 Managing Member, LLC	Management		SEI ESOT	N	
00000	. Sammons Enterprises, Inc. Eson	00000	01-3149094				Guggenheim Private Debt Fund	DL		Guggenheim Private Debt Fund	. Warayellerit		OL1 LOUI	JN	
00000	Sammons Enterprises, Inc. ESOT.	00000	36-4810710				2.0, LLC	DE	NIA	2.0 Managing Member, LLC	Management		SEI ESOT	N	
00000		00000					Guggenheim Private Debt Fund	0)///		Guggenheim Private Debt Fund	<b>.</b>		051 5007		
00000	. Sammons Enterprises, Inc. ESOT.	00000		-			2.0, Ltd Guggenheim Private Debt Master	CYM	NIA	2.0 Managing Member, LLC Guggenheim Private Debt Fund	Management		SEI ESOT		
00000	Sammons Enterprises, Inc. ESOT.	00000	81-2077566				Fund 2.0. LLC	DE	NIA	2 0 1td	Ownership.	74.6	SEI ESOT	N	
	' '						Guggenheim Private Debt Master			Guggenheim Private Debt Fund					
00000	Sammons Enterprises, Inc. ESOT.	00000	81-2077566	-			Fund 2.0, LLC	DE	NIA	2.0, LLC	Ownership	12.4	SEI ESOT	N	
00000	Sammons Enterprises, Inc. ESOT.	00000	81-2077566				Guggenheim Private Debt Master Fund 2.0. LLC	DE	N I A	2.0-1. LLC	Ownership	13 1	SEI ESOT	N	
00000		00000	01-2011000				Guggenheim Private Debt Master			Guggenheim Private Debt Fund	0 #1101 3111 p				
00000	. Sammons Enterprises, Inc. ESOT.	00000	81-2077566				Fund 2.0, LLC	DE	NIA		Management		SEI ESOT	N	
00000	Commono Enterprises Inc. FCOT	00000	38-4028256				Guggenheim Private Debt MFLTB	DE	NII A	Guggenheim Private Debt Master Fund 2.0. LLC	Ownership.	100.0	SEI ESOT	M	
00000	Sammons Enterprises, Inc. ESOT.		30-4020230	-			Guggenheim Private Debt Fund	ν⊏	N I A	Guggenheim Partners	Ownership	100.0	SE1 ESU1	JN	
00000	Sammons Enterprises, Inc. ESOT.	00000					3.0 Managing Member, LLC	DE	NIA	Investment Management, LLC	Ownership	100.0	SEI ESOT	N	
		l								Guggenheim Partners				l	
00000	. Sammons Enterprises, Inc. ESOT.	00000	26 - 2427966	-			GW Ocean, LLC	DE	NIA	Investment Management, LLC Guggenheim Partners	Ownership	50.0	SEI ESOT	N	
00000	Sammons Enterprises, Inc. ESOT.	00000	45-3771739				5180 CLO LP	DE	NIA	Investment Management, LLC	Management		SEI ESOT	N	
	' '									Guggenheim Partners					
00000	Sammons Enterprises, Inc. ESOT.		30-0887520				5180-2 CLO LP	DE	NIA		. Management		SEI ESOT	N	
00000	Sammons Enterprises, Inc. ESOT.	00000	06 - 1566500	-			Bingham CDO L.P. Artemis Aircraft Investments.	CYM	NIA	GIM GP Ltd	Management		SEI ESOT		
00000	Sammons Enterprises, Inc. ESOT.	00000	83-2341207				LLC	DE	NIA	Investment Management, LLC	Management		SEI ESOT	N	
	· ·									Guggenheim Partners					
00000	Sammons Enterprises, Inc. ESOT.	00000					Copper River CLO Ltd	CYM	NIA	Investment Management, LLC	Management		SEI ESOT	. N	
00000	Sammons Enterprises, Inc. ESOT.	00000					Energy Asset Holdings LLC	DE	NIA	Guggenheim Partners Investment Management, LLC	Management		SEI ESOT.	N	
	' '	i i		1						Guggenheim Partners					
00000	Sammons Enterprises, Inc. ESOT.	00000	84-2623504				GIBSL SN, LLC.	DE	NIA	Investment Management, LLC	Management		SEI ESOT	N	
00000	Sammons Enterprises, Inc. ESOT.	00000					GIM GP Ltd.	CYM	N I A	Guggenheim Partners Investment Management, LLC	Ownerchin	100.0	SEI ESOT	N1	
00000	Joannions Enterprises, Inc. ESUL			1			Join of Llu	T IVI		Guggenheim Partners	. ownersinp	100.0	OLI EOUI		
00000	Sammons Enterprises, Inc. ESOT.	00000	45-2943395				GPM-Center Court, LLC	DE	NIA	Investment Management, LLC	Management		SEI ESOT	N	
00000	500	00000	00 0005004				Output had a High William		ALL A	Guggenheim Partners			051 5007		
00000	Sammons Enterprises, Inc. ESOT.	00000	80 - 0935684				.Guggenheim High-Yield Fund, LLC. Guggenheim High-Yield Plus Fund	DE	NIA	Investment Management, LLC Guggenheim Partners	.management		SEI ESOT	. N	
00000	Sammons Enterprises, Inc. ESOT.	00000					ILLC	DE	NIA	Investment Management, LLC	Management		SEI ESOT	N	
				-1			1		· · · · · · · · · · · · · · · · · · ·		1 3	1		4	

													1		
1	2	3	4	5	6	7	8	9	10	11	12	13	14	15	16
						Name of Securities					Type of Control (Ownership.				
						Exchange if			Relationship		Board.	If Control is		Is an SCA	
		NAIC				Publicly	Names of		to		Management,	Ownership		Filing	
Group		Company	ID	Federal		Traded (U.S. or	Parent, Subsidiaries	Domiciliary		Directly Controlled by	Attorney-in-Fact,	Provide	Ultimate Controlling	Required?	
Code	Group Name	Code	Number	RSSD	CIK	International)	Or Affiliates	Location	Entity	(Name of Entity/Person)	Influence, Other)	Percentage	Entity(ies)/Person(s)	(Y/N)	*
00000	Commono Enternrisco Inc. FCOT	00000					Guggenheim High-Yield Plus Fund	CYM	NIA	Guggenheim Partners Investment Management, LLC	Management		SEI ESOT	N.	
00000	Sammons Enterprises, Inc. ESOT.	00000					Guggenheim High-Yield Plus	UTIWI	N I A	Guggenheim Partners	. management		SE  ESU	JN	
00000	Sammons Enterprises, Inc. ESOT.	00000					Master Fund SPC	CYM	NIA	Investment Management, LLC	Management		SEI ESOT	N	
										Guggenheim Partners					
00000	Sammons Enterprises, Inc. ESOT.	00000	45-3336426				Guggenheim Investors Fund LLC	DE	NIA	Investment Management, LLC	Management		SEI ESOT	N	
00000		00000	40.0004070					DE		Guggenheim Partners	l., .		051 5007	.,	
00000	Sammons Enterprises, Inc. ESOT.	00000	46-2991676	-			Guggenheim Loan Fund, LLC Guggenheim NSA Napoli-Mirabella	DE	NIA	Investment Management, LLC Guggenheim Partners	Management		SEI ESOT	N	
00000	Sammons Enterprises, Inc. ESOT	00000					Trust 2019	DE	NIA	Investment Management, LLC	Management		SEI ESOT	N	
00000	Commons Enterprises, me. 2001.	00000					Guggenheim Private Debt Fund			Guggenheim Partners	. mariagomorre		021 2001	· · · · · · · · · · · · · · · · · · ·	
00000	Sammons Enterprises, Inc. ESOT.	00000					Managing Member, LLC	DE	NIA	Investment Management, LLC	Ownership	100.0	SEI ESOT	N	
							Guggenheim Private Debt Fund,			Guggenheim Private Debt Fund					
00000	Sammons Enterprises, Inc. ESOT.	00000	90-0815983				LLC	DE	NIA	Managing Member, LLC	Management		SEI ESOT	N	
00000	Sammons Enterprises, Inc. ESOT.	00000	32-0374613				Guggenheim Private Debt Master Fund. LLC	DF	NIA	Guggenheim Private Debt Fund Managing Member, LLC	Management		SET ESOT	N.	
00000	Sammons Enterprises, mc. Eson.	00000	32-03/4013	-			Guggenheim Private Debt Fund,			Guggenheim Private Debt Fund	. Manayement		SE  ESU	JN	
00000	Sammons Enterprises, Inc. ESOT.	00000	61-1758762				Ltd.	CYM	NIA	Managing Member, LLC	Management		SEI ESOT	N	
							Guggenheim Private Debt Fund			Guggenheim Private Debt Fund,					
00000	Sammons Enterprises, Inc. ESOT.	00000	26-2254634				Trinity Investco, LLC	DE	NIA	Ltd.	Ownership	100.0	SEI ESOT	N	
00000		00000	00 0004040				Guggenheim Private Debt Fund	DE		Guggenheim Private Debt Fund	l., .		051 5007	.,	
00000	Sammons Enterprises, Inc. ESOT.	00000	26-3304818				Note Issuer, LLC Guggenheim Private Debt Fund	DE	NIA	Managing Member, LLC Guggenheim Private Debt Fund.	Management		SEI ESOT	N	
00000	Sammons Enterprises, Inc. ESOT.	00000	52-2144923				Throne Investco. LLC	DE	NIA	Ltd.	Ownership	100 0	SEI ESOT.	N	
00000							Guggenheim Private Debt Fund			Guggenheim Private Debt Fund					
00000	Sammons Enterprises, Inc. ESOT.	00000	26-0898051				Throne Investco, LLC	DE	NIA		Management		SEI ESOT	N	
00000		00000	00 1001000				Iron Hill CLO Designated	ID.		Guggenheim Partners Europe	l., .		051 5007	.,	
00000	Sammons Enterprises, Inc. ESOT.	00000	98-1231263	-			Activity Company	IRL	N I A	Limited Guggenheim Partners	Management		SEI ESOT	N	
00000	Sammons Enterprises, Inc. ESOT.	00000	20-0158747				Kennecott Funding Ltd	CYM	NIA		Management		SEI ESOT	N	
00000	Comments Enterprised; The Eder.	00000	20 01001 17							Guggenheim Partners	, managomorre				
00000	Sammons Enterprises, Inc. ESOT.	00000	20-3577179				AMC Investor Holdings LLC	DE	NIA	Investment Management, LLC	Management		SEI ESOT	N	
00000	0	00000	04 4074500				Daniel Madia Haldiana IIIO	DE		Guggenheim Partners	M		051 5007		
00000	Sammons Enterprises, Inc. ESOT.	UUUUU	84-4071528				Bronco Media Holdings LLC	DE	NIA	Investment Management, LLC Guggenheim Partners	. management		SEI ESOT	- N	
00000	Sammons Enterprises, Inc. ESOT.	00000					Bronco Media MM LLC	DE	NIA	Investment Management, LLC	Ownership	100 0	SEI ESOT	N	
										Guggenheim Partners	İ '				
00000	Sammons Enterprises, Inc. ESOT.	00000	84-4071528				Bronco Media Holdings LLC	DE	NIA	Investment Management, LLC	Management		SEI ESOT	N	
00000	Command Fatanasiana Inc. 5007	00000	04 4074500				Dannes Media Heldines IIIO		ALL A	Guggenheim Partners	Managangart		051 5001		
00000	Sammons Enterprises, Inc. ESOT.	UUUUU	84-4071528	-			Bronco Media Holdings LLC	DE	NIA	Investment Management, LLC Guggenheim Partners	. wanagement		SEI ESOT	N	
00000	Sammons Enterprises, Inc. ESOT.	00000					Hyperscale Funding LLC	DE	NIA	Investment Management, LLC	Management		SEI ESOT	N	
	100 E001									Guggenheim Partners					
00000	Sammons Enterprises, Inc. ESOT.	00000	85 - 1739830				. Hyperscale MM Funding LLC	DE	NIA	Investment Management, LLC	Ownership	100.0	SEI ESOT	N	
00000		00000	00 4047045				Manual WOFF, LL LAND	OVM	l NIIA	Guggenheim Partners			051 5007		
00000	Sammons Enterprises, Inc. ESOT.	UUUUU	36-4917915	-			Magma WCFF II Ltd	CYM	NIA	Investment Management, LLC Guggenheim Partners	.management		SEI ESOT	N	
00000	Sammons Enterprises, Inc. ESOT.	00000	20-8144136				NZC Guggenheim Fund Limited	CYM	N I A	Investment Management, LLC	Management		SEI ESOT.	N	
	100. LOUI.			-1		1	-1 Juggormorm runu Ermrtou	1	1	55 timorre managomorre, ELO	1	1	10-1 -001	1	

1	2	3	4	5	6	7	8	9	10	11	12	13	14	15	16
						Name of					Type of Control				
						Securities					(Ownership,				
						Exchange if			Relationship		Board,	If Control is		Is an SCA	
		NAIC				Publicly	Names of		to	5 6	Management,	Ownership		Filing	
Group Code	Group Name	Company Code	ID Number	Federal RSSD	CIK	Traded (U.S. or International)	Parent, Subsidiaries Or Affiliates	Domiciliary Location	Reporting Entity	Directly Controlled by (Name of Entity/Person)	Attorney-in-Fact, Influence, Other)	Provide	Ultimate Controlling Entity(ies)/Person(s)	Required? (Y/N)	*
Code	Group Name	Code	Number	RSSD	CIK	international)	Of Affiliates	Location		Guagenheim Partners	iniliuerice, Other)	Percentage	Enuty(les)/Person(s)	(Y/N)	
00000	Sammons Enterprises, Inc. ESOT	00000	80-0586015				NZC Guggenheim Fund LLC	DE	NIA	Investment Management, LLC	Management		SET ESOT.	N	
00000	odillilona Enterprisea, me. 2001.	00000	00-0000010				NZC Guggenheim Master Fund	JDL		Guggenheim Partners	. managomorr		OL1 L001		
00000	Sammons Enterprises, Inc. ESOT.	00000	61-1879383				Limited	CYM	NIA	Investment Management, LLC	Management		SEI ESOT.	l N	
00000	Sammons Enterprises, Inc. ESOT.		98 - 1473135				BBEP Legacy Holdings, LLC	DE	NIA	NZC Gugaenheim Fund Limited	Ownership.	100.0	SET ESOT.	N .	
							]			NZC Guggenheim Master Fund					
00000	Sammons Enterprises, Inc. ESOT.		77 - 0709769				NZCG Funding Ltd	CYM	NIA	Limited	Ownership	100.0	SEI ESOT	N	
00000	Sammons Enterprises, Inc. ESOT	00000	98 - 1374616				NZCG Funding LLC	DE	NIA	NZCG Funding Ltd	Ownership	100.0	SEI ESOT	N	
										Guggenheim Partners	l., .		051 5007		
00000	Sammons Enterprises, Inc. ESOT.	00000	20-3422885				Orpheus Funding LLC	DE	NIA	Investment Management, LLC	Management		SEI ESOT	N	
00000	Commons Fatorasions Inc. FCOT	00000	00 0400050				Ozabawa Haldinaa IIO	DE		Guggenheim Partners	Management		SEL ESOT		
00000	Sammons Enterprises, Inc. ESOT. Sammons Enterprises, Inc. ESOT.	00000	20-3423059				Orpheus Holdings LLCLionel Investors LLC	DE DE	NIA NIA	Investment Management, LLC Orpheus Holdings LLC	Management Ownership	44.0	SEL ESOT	N	
00000	Saminons Enterprises, inc. Eson.	00000					LIGHET HIVESTORS LLG		N I A	Guggenheim Partners	Ownership	44.0	SET ESUT	N	
00000	Sammons Enterprises, Inc. ESOT.	00000					Sands Point Funding Ltd.	CYM	NIA		Management		SET ESOT.	N	
00000	Commono Enterprised, inc. 2001.	00000					Cando Forme Fanding Eta		1	Guggenheim Partners	managomorre		021 2001		
00000	Sammons Enterprises, Inc. ESOT.	00000	98 - 1252874				Seven Sticks CLO Ltd.	CYM	N I A	Investment Management, LLC	Management		SEI ESOT	N	
	' '									Guggenheim Partners					
00000	Sammons Enterprises, Inc. ESOT.	00000					Stellar Funding, Ltd	CYM	NIA	Investment Management, LLC	Management		SEI ESOT	N	
										Guggenheim Partners					
										Opportunistic Investment					
00000	Commons Fatorasions Inc. FCOT	00000	04 0700005				Promenade-C LLC	DE	NIA	Grade Securities Master Fund,	O	100.0	SEI ESOT		
00000	Sammons Enterprises, Inc. ESOT.	00000	04-2190000				Promenade-C LLC	DE		Ltd	Ownership	100.0	SET ESUI	JN	
00000	Sammons Enterprises, Inc. ESOT.	00000	84-2798835				Promenade-C LLC	DE	NIA	Investment Management, LLC	Management		SET ESOT	N	
00000	diminorio Errerpi 1303, 1110. E001.	00000	0+ 2/00000				1 Tollionado o EEG		1	Guggenheim Partners	managomorr		021 2001		
00000	Sammons Enterprises, Inc. ESOT.	00000	84-5183558				Promenade-C 2 LLC.	DE	JNIA	Investment Management, LLC	Management		SEI ESOT	N	
	·									Guggenheim Partners					
00000	Sammons Enterprises, Inc. ESOT.	00000	84-2646081				Promenade Funding LLC	DE	NIA	Investment Management, LLC	Management		SEI ESOT	N	
										Guggenheim Partners	l., .		051 5007		
00000	Sammons Enterprises, Inc. ESOT.	00000	84-2787671				Promenade Holdco LLC	DE	NIA	Investment Management, LLC	Management		SEI ESOT	N	
00000	Sammons Enterprises, Inc. ESOT	00000					Promenade MM LLC	DE	NIA	Guggenheim Partners Investment Management, LLC	Ownerchin	100.0	SET ESOT	N	
00000	Odminoria Enterprises, IIIC. E301.	00000		1			Guggenheim Corporate		11	Guggenheim Partners	οπιισι οιτιμ	100.0	UL1 LUU1	<sub>14</sub>	
00000	Sammons Enterprises, Inc. ESOT.	00000					Opportunity Fund GP, LLC	DE	NIA	Investment Management, LLC	Ownership	100 0	SET ESOT	N	
							Guggenheim Corporate		1	Guggenheim Partners	i '				
00000	Sammons Enterprises, Inc. ESOT.	00000					Opportunity Fund ILP, LLC	DE	NIA	Investment Management, LLC	Ownership	100.0	SEI ESOT	N	
							Guggenheim Corporate			Guggenheim Corporate					
00000	Sammons Enterprises, Inc. ESOT.	00000	81-2036358				Opportunity Fund, L.P	DE	NIA	Opportunity Fund GP, LLC	Management		SET ESOT	N	
							Guggenheim Corporate			0					
00000	Sammons Enterprises, Inc. ESOT.	00000	00 1261/72				Opportunity Fund (Cayman Islands), L.P	CYM	NIA	Guggenheim Corporate Opportunity Fund GP, LLC	Management		SEI ESOT	N.	
00000	Janimons Enterprises, Inc. ESUL	00000	30 - 130 14 <i>1</i> 3	-			Guggenheim Corporate	U I IVI	N I A	Opportunity rund GP, LLG	ımanayenleri		JULI EUUI	JN	
							Opportunity Fund Investment			Guggenheim Corporate					
00000	Sammons Enterprises, Inc. ESOT.	00000	98-1361462				Vehicle, L.P.	CYM	NIA	Opportunity Fund GP, LLC	Management		SEI ESOT.	N	
	·									Guggenheim Partners					
00000	Sammons Enterprises, Inc. ESOT.	00000	90-1020107				SAIL 4 Finance, LLC	DE	NIA	Investment Management, LLC	Management		SEI ESOT	N	

1	2	3	4	5	6	7 Name of Securities	8	9	10	11	12 Type of Control (Ownership.	13	14	15	16
						Exchange if			Relationship		Board,	If Control is		Is an SCA	
		NAIC				Publicly	Names of		to		Management,	Ownership		Filing	
Group		Company	ID	Federal		Traded (U.S. or	Parent, Subsidiaries	Domiciliary		Directly Controlled by	Attorney-in-Fact,	Provide	Ultimate Controlling		_
Code	Group Name	Code	Number	RSSD	CIK	International)	Or Affiliates	Location	Entity	(Name of Entity/Person)	Influence, Other)	Percentage	Entity(ies)/Person(s)	(Y/N)	*
00000	Sammons Enterprises, Inc. ESOT.	00000	80-0955343				CardCash Holdings, LLC	DE	NIA	Guggenheim Partners Investment Management, LLC Guggenheim Partners	Management		SEI ESOT	N	
00000	Sammons Enterprises, Inc. ESOT.	00000	47 - 3809007	-			Guggenheim Core Plus Fund, LLC	DE	NIA		Management		SEI ESOT	N	
										Investment Management					
00000	Sammons Enterprises, Inc. ESOT.	00000	80 - 0782975				Guggenheim Funds Services, LLC Guggenheim Corporate Funding,	DE	NIA	Holdings, LLCGuggenheim Funds Services,	Ownership	100.0	SEI ESOT	N	
00000	Sammons Enterprises, Inc. ESOT.	00000	20-0399374	-			LLC	DE	NIA	LLCGuggenheim Funds Services,	Ownership	100.0	SEI ESOT	N	
00000	Sammons Enterprises, Inc. ESOT.	00000	84-1631676				Advisors, LLC	DE	NIA	LLČ	Ownership	100.0	SEI ESOT	N	
00000	Sammons Enterprises, Inc. ESOT.	00000	30-0003311				Guggenheim Investor Services, LLC	DE	NIA	Guggenheim Funds Services,	Ownership	100.0	SEI ESOT	N	
00000	Sammons Enterprises, Inc. ESOT.	00000	48-1175174				Guggenheim Funds Distributors,	DE	NIA	Guggenheim Funds Services,	Ownership	100.0	SEI ESOT	l N	
	Saminoris Enterprises, Inc. Esui.	00000	40-11/31/4							Guggenheim Funds Services,	. Owner Sirrp			JN	
00000	Sammons Enterprises, Inc. ESOT.	00000	83-4525194	-			GSA, LLC	DE	NIA	LLC Guggenheim Partners	Ownership	100.0	SEI ESOT	N	
00000		00000	00 0044050					140		Investment Management		400.0	051 5007		
00000	Sammons Enterprises, Inc. ESOT. Sammons Enterprises, Inc. ESOT.	00000	26 - 0614356 48 - 1183041				Rydex Holdings, LLC Security Investors, LLC	KS KS	NIA NIA	Holdings, LLCRydex Holdings, LLC	Ownership Ownership	100.0	SEI ESOTSEI ESOT		
00000	. Sammons Enterprises, Inc. ESOI.	00000	40 - 1 10304 1				, security investors, LLC	No	N I A	Guggenheim Partners Investment Management	. Ownersimp	100.0	DET EQUI		
00000	Sammons Enterprises, Inc. ESOT.	00000	20-0751796				GS Gamma Management, LLC	DF	NIA	Holdings, LLC	Ownership	50.0	SEL ESOT	l N	
00000	Sammons Enterprises, Inc. ESOT.		20-0963388				GS Gamma Investments, LLC	DE DE	NIA	GS Gamma Management, LLC	Management		SEI ESOTSEI ESOT	N	
							,			Guggenheim Partners Investment Management					
00000	Sammons Enterprises, Inc. ESOT.	00000	71-0983554				GS Gamma Advisors, LLC	DE	NIA	Holdings, LLC	Ownership	50.0	SEI ESOT	N	
										Guggenheim Partners Investment Management					
00000	Sammons Enterprises, Inc. ESOT.	00000	27 - 1273264				GPAM Holdings, Inc	DE	NIA	Holdings, LLC	Ownership	100.0	SEI ESOT		
										Guggenheim Partners Investment Management					
00000	Sammons Enterprises, Inc. ESOT.	00000	26-4756468				Guggenheim Apsley Holdings, LLC.	DE	NIA	Holdings, LLC	Ownership	100.0	SEI ESOT	N	
00000	Sammons Enterprises, Inc. ESOT.	00000					Guggenheim Apsley Fund, L.P	CYM	N I A	Guggenheim Apsley Holdings, LLC	.Management		SEI ESOT	N	
							1			Guggenheim Partners Investment Management					
00000	Sammons Enterprises, Inc. ESOT.	00000	20-0570314				Guggenheim Credit Services, LLC.	DE	NIA	Holdings, LLC	Ownership	100.0	SEI ESOT	N	
00000	Sammons Enterprises, Inc. ESOT.	00000	32-0412624					DE	NIA	Guggenheim Credit Services,	Management		SEI ESOT	N	
	·									Guggenheim Credit Services,				IN.	
00000	Sammons Enterprises, Inc. ESOT.	00000	80-0922431				AAFT-MSN 29573 Lender LLC	DE	N I A	Guggenheim Credit Services,	Ownership	100.0	SEI ESOT	N	
00000	Sammons Enterprises, Inc. ESOT.	00000	90-0980027				AAFT-MSN 29574 Lender LLC	DE	NIA	LLČ	Ownership	100.0	SEI ESOT		
00000	Sammons Enterprises, Inc. ESOT.	00000	80-0923092				AAFT-MSN 31163 Lender LLC	DE	N I A	Guggenheim Credit Services,	Ownership.	100 0	SEI ESOT	N	
	-1					1	1	1	4	1	1	1	1		

1	2	3	4	5	6	7	8	9	10	11	12	13	14	15	16
						Name of					Type of Control				
						Securities					(Ownership,				
						Exchange if			Relationship		Board,	If Control is		Is an SCA	
		NAIC				Publicly	Names of		to		Management,	Ownership		Filing	
Group		Company	ID	Federal		Traded (U.S. or	Parent, Subsidiaries	Domiciliary	Reporting	Directly Controlled by	Attorney-in-Fact,	Provide	Ultimate Controlling	Required?	
Code	Group Name	Code	Number	RSSD	CIK	International)	Or Affiliates	Location	Entity	(Name of Entity/Person)	Influence, Other)	Percentage	Entity(ies)/Person(s)	(Y/N)	*
										Guggenheim Credit Services,					
00000	Sammons Enterprises, Inc. ESOT.	00000	90-0980606				AAFT-MSN 31167 Lender LLC	DE	NIA	LLC	Ownership	100.0	SET ESOT	N.	
										Guggenheim Credit Services,					
00000	Sammons Enterprises, Inc. ESOT.	00000	80-0923219				AAFT-MSN 33227 Lender LLC	DE	NIA	LLC	Ownership	100.0	SET ESOT	N.	
										Guggenheim Credit Services,					
00000	Sammons Enterprises, Inc. ESOT.	00000	80-0922330				AAFT-MSN 33229 Lender LLC	DE	NIA	LLC	.Ownership	100.0	SEI ESOT		
										Guggenheim Credit Services,					
00000	Sammons Enterprises, Inc. ESOT.	00000	32-0409298				AAFT-MSN 33321 Lender LLC	DE	NIA	LLC	Ownership	100.0	SEI ESOT	N	
										Guggenheim Credit Services,					
00000	Sammons Enterprises, Inc. ESOT.	00000	32-0409425				AAFT-MSN 33486 Lender LLC	DE	NIA	LLC	Ownership	100.0	SEI ESOT	N.	
										Guggenheim Credit Services,					
00000	Sammons Enterprises, Inc. ESOT.	00000	35-2477543				Acsal Holdco LLC	DE	NIA	LLLC	Management		SEI ESOT	N.	
00000	Sammons Enterprises, Inc. ESOT.	00000					AAFT-MSN 29573 Holdco LLC	DE	NIA	Acsal Holdco LLC	Ownership	100.0	SET ESOT	N.	
00000	Sammons Enterprises, Inc. ESOT. Sammons Enterprises, Inc. ESOT. Sammons Enterprises, Inc. ESOT.	00000					AAFT-MSN 29574 Holdco LLC	DE	NIA	Acsal Holdco LLC	.Ownership	100.0	SEI ESOT	N.	
00000	Sammons Enterprises, Inc. ESOL	00000					AAFT-MSN 31163 Holdco LLC	DE		Acsal Holdco LLC	Ownership	100.0	SEI ESOT	N.	
00000	Sammons Enterprises, Inc. ESOT. Sammons Enterprises, Inc. ESOT. Sammons Enterprises, Inc. ESOT.	00000					AAFT-MSN 31167 Holdco LLC	DE	N!A	Acsal Holdco LLC		100.0	SEI ESOT	N .	
00000	Sammons Enterprises, Inc. ESOL	00000					AAFT-MSN 33227 Holdco LLC	DE	N!A	Acsal Holdco LLC	Ownership	100.0	SEI ESOT		
00000	Sammons Enterprises, Inc. ESOL	00000					AAFT-MSN 33229 Holdco LLC	DE	NIA	Acsal Holdco LLC	Ownership	100.0	SEI ESOT		
00000	Sammons Enterprises, Inc. ESOT.	00000					AAFT-MSN 33321 Holdco LLC	DE	NIA	Acsal Holdco LLC	Ownership	100.0	SEI ESOT	N .	
00000	Sammons Enterprises, Inc. ESOT. Sammons Enterprises, Inc. ESOT. Sammons Enterprises, Inc. ESOT.	00000					AAFT-MSN 33486 Holdco LLC	DE	N ! A	Acsal Holdco LLC.	.Ownership	100.0	SEI ESOT		
00000	Sammons Enterprises, Inc. ESOL	00000					AAFT-MSN 29573 LLC.	DE	N! A	AAFT-MSN 29573 Holdco LLC	Ownership	100.0	SEI ESOT	N .	
00000	Sammons Enterprises, Inc. ESOI.	00000					AAFT-MSN 29574 LLC.	DE	N! A	AAFT-MSN 29574 Holdco LLC	Ownership	100.0	SEI ESOT	N .	
00000	Sammons Enterprises, Inc. ESOT.	00000					AAFT-MSN 31163 LLC	DE	N!A	AAFT-MSN 31163 Holdco LLC	Ownership	100.0	SEI ESOT	N .	
00000	Sammons Enterprises, Inc. ESOT. Sammons Enterprises, Inc. ESOT.	00000					AAFT-MSN 31167 LLC	DE	N! A	AAFT-MSN 31167 Holdco LLC	Ownership	100.0	SEI ESOT	N	
00000	Sammons Enterprises, Inc. ESUL	00000					AAFT-MSN 33227 LLC	DE	NIA	AAFT-MSN 33227 Holdco LLC	Ownership	100.0	SET ESOT	N.	
00000	Sammons Enterprises, Inc. ESOT.	00000					AAFT-MSN 33229 LLC	DE	NIA	AAFT-MSN 33229 Holdco LLC	Ownership	100.0	SET ESOT		
00000	Sammons Enterprises, Inc. ESOT.	00000					AAFT-MSN 33321 LLC	DE DF	NIA	AAFT-MSN 33321 Holdco LLC	Ownership	100.0	SEI ESOT	N	
00000	Sammons Enterprises, Inc. ESOT.	00000					AAFT-MSN 33486 LLC	DE	NIA	AAFT-MSN 33486 Holdco LLC	.Ownership	100.0	SEI ESOT		
00000	Commons Fotograpions Inc. FCOT	00000					lianal lawastana IIC	DE	NIA	Guggenheim Credit Services,	Managanan		SEI ESOT	l ,	
00000	Sammons Enterprises, Inc. ESOT.	00000					Lionel Investors LLC	DE	N I A	Guggenheim Partners	.Management		SET ESUT		
										Investment Management					
00000	Sammons Enterprises, Inc. ESOT	00000					Guggenheim Energy LLC	DE	NIA	Holdings, LLC	Ownership	100.0	SET ESOT	l N	
00000	Janinons Enterprises, Inc. Eson	00000					Guggenheim Energy Opportunities	D⊏	NIA	HOTUTINGS, LLC	Townership	100.0	SET ESUT		
00000	Sammons Enterprises, Inc. ESOT.	00000	26-2726468				Fund. LP	DE	NIA	Guggenheim Energy LLC	Management		SEI ESOT	NI NI	
00000	Janimons Enterprises, Inc. ESUL	UUUUU	ZU-Z1 Z0400				I uliu, LF	⊐ע	N I A	Guggenheim Partners	. manayement		JOLI EOUI	I <sup>N</sup>  -	
							Guggenheim Loan Services			Investment Management					
00000	Sammons Enterprises, Inc. ESOT.	00000					Company, LLC	DE	NIA	Holdings, LLC	Ownership.	100 0	SEI ESOT	N N	
00000	Joannions Litterprises, Inc. ESVI	00000					Guggenheim Loan Services	ן	N I M	Guggenheim Loan Services	10411619111h	100.0	OLI LOUI	<sub> </sub>  -	
00000	Sammons Enterprises, Inc. ESOT.	00000	46-2093280				Company, Inc	CA	NIA	Company, LLC	Ownership	100.0	SEI ESOT	N	
00000	Conmitted     Contract   Contract   Contract   Contract   Contract   Contract   Contract   Contract   Contract   Contract   Contract   Contract   Contract   Contract   Contract   Contract   Contract   Contract   Contract   Contract   Contract   Contract   Contract   Contract   Contract   Contract   Contract   Contract   Contract   Contract   Contract   Contract   Contract   Contract   Contract   Contract   Contract   Contract   Contract   Contract   Contract   Contract   Contract   Contract   Contract   Contract   Contract   Contract   Contract   Contract   Contract   Contract   Contract   Contract   Contract   Contract   Contract   Contract   Contract   Contract   Contract   Contract   Contract   Contract   Contract   Contract   Contract   Contract   Contract   Contract   Contract   Contract   Contract   Contract   Contract   Contract   Contract   Contract   Contract   Contract   Contract   Contract   Contract   Contract   Contract   Contract   Contract   Contract   Contract   Contract   Contract   Contract   Contract   Contract   Contract   Contract   Contract   Contract   Contract   Contract   Contract   Contract   Contract   Contract   Contract   Contract   Contract   Contract   Contract   Contract   Contract   Contract   Contract   Contract   Contract   Contract   Contract   Contract   Contract   Contract   Contract   Contract   Contract   Contract   Contract   Contract   Contract   Contract   Contract   Contract   Contract   Contract   Contract   Contract   Contract   Contract   Contract   Contract   Contract   Contract   Contract   Contract   Contract   Contract   Contract   Contract   Contract   Contract   Contract   Contract   Contract   Contract   Contract   Contract   Contract   Contract   Contract   Contract   Contract   Contract   Contract   Contract   Contract   Contract   Contract   Contract   Contract   Contract   Contract   Contract   Contract   Contract   Contract   Contract   Contract   Contract   Contract   Contract   Contract   Contract   Contract   Contract   Contract   Contract   Cont	00000	70-2033200				. oonipariy , 1116	U/\-	N : /\	Guggenheim Partners	10411019111h	100.0	OL1 LOUI	<sup>*</sup>  -	
							Guggenheim Transparent Value.			Investment Management					
00000	Sammons Enterprises, Inc. ESOT.	00000	26-3304818				Todygenne ill Transparent Varue,	DE	NIA	Holdings, LLC	Ownership	90 5	SEI ESOT	N	
00000	Commons Litterprises, Inc. Loui.	00000	20-0004010				Guggenheim Transparent Value,				1 0 milio i 3111 h		OLI LOUI	1	
00000	Sammons Enterprises, Inc. ESOT.	00000	26-3304818				III C	DF	NIA	GPIMH Sub, LLC	Management		SEI ESOT	N	
00000	Commons Enterprises, Inc. Loui.	00000	20-0004010				LLV		N : /\	Guggenheim Transparent Value.	. manayement		OLI LOUI	1	
00000	Sammons Enterprises, Inc. ESOT.	00000	30-0268934				Transparent Value, L.L.C.	DE	N I A	LLC	Ownership.	100 0	SEI ESOT.	N	
00000	ounmone Litterprises, inc. Loui.	00000	00 0200004				pri anoparoni varao, E.E.O	1	41N I //	LLV	1 0 milior 3111 h	1	TOE : LOVI		

1	2	3	4	5	6	7	8	9	10	11	12	13	14	15	16
						Name of					Type of Control				
						Securities			L		(Ownership,			l l	
						Exchange if			Relationship		Board,	If Control is		Is an SCA	
0		NAIC	ID	Federal		Publicly	Names of Parent. Subsidiaries	D i - i i i	to	Discotto Controllo di boo	Management,	Ownership		Filing	
Group Code	Group Name	Company Code	Number	RSSD	CIK	Traded (U.S. or International)	Or Affiliates	Domiciliary Location	Reporting Entity	Directly Controlled by (Name of Entity/Person)	Attorney-in-Fact, Influence, Other)	Provide	Ultimate Controlling Entity(ies)/Person(s)	Required? (Y/N)	*
Code	Gloup Name	Code	Number	KOOD	CIK	international)	Transparent Value Private	Location	Entity	(Name of Entity/Ferson)	iniliderice, Other)	reiceillage	Enuty(les)/Ferson(s)	(1/N)	
00000	Sammons Enterprises, Inc. ESOT	00000					Limited	IND	NIA	Transparent Value, L.L.C	Ownership.	100.0	SEI ESOT.	l N	
00000	odillilons Enterprises, me. Eoon.	00000					Guggenheim Partners Advisory			Transparent varue, E.E.O	. Owner 3111p	100.0	061 6001		
00000	Sammons Enterprises, Inc. ESOT.	00000	46-0438962				Company	SD	NIA	Guggenheim Partners, LLC	Ownership	100 0	SEI ESOT	N	
	Sammons Enterprises, Inc. ESOT.	00000	20 - 5833056				SBTree, Inc.	DE	NIA	Guggenheim Partners, LLC	Ownership	100.0	SET ESOT	N	
00000	Sammons Enterprises, Inc. ESOT.	00000	20-1101914				South Blacktree Agency, LLC	DE	NIA	SBTree, Inc.	Ownership	100.0	SET ESOT	N	
1 00000	Sammons Enterprises Inc FSOT	00000	20-8738804				Links Holdings, Inc.	DE	NIA	Guggenheim Partners, LLC	Ownership.	100.0	SET ESOT	N	
00000	Sammons Enterprises, Inc. ESOT. Sammons Enterprises, Inc. ESOT.	00000	52-2144923				Links Holdings LLC	DE	NIA	Guggenheim Partners, LLC	Ownership.	99.5	SET ESOT	N	
00000	Sammons Enterprises, Inc. ESOT	00000	52-2144923				Links Holdings LLC	DE	NIA	Guggenheim Manager, Inc.	Management		SET ESOT.	N	
00000	Sammons Enterprises, Inc. ESOT.	00000	52-2144448				Guggenheim Securities, LLC.	DE	NIA	Links Holdings LLC.	Ownership	100.0	SET ESOT	N	
	·						Croton Liquid Markets LLC f/k/a			_					
00000	Sammons Enterprises, Inc. ESOT.	00000	81-1559031				GLM Securities, LLC	DE	NIA	Links Holdings LLC	Ownership	100.0	SET ESOT		
00000	Sammons Enterprises, Inc. ESOT.	00000	20-5717564				Guggenheim Trust Assets, LLC	DE	NIA	Guggenheim Securities, LLC	Ownership	100.0	SET ESOT		
							Guggenheim Securities								
	Sammons Enterprises, Inc. ESOT.						International, Ltd	GBR	NIA	Links Holdings LLC	Ownership		SEI ESOT	N.	
00000	Sammons Enterprises, Inc. ESOT.	00000					Guggenheim Partners Japan, Ltd	JPN	NIA	Links GPJL Holdco, LLC	Ownership	100.0	SEI ESOT		
00000	0 5	00000					Guggenheim Securities Credit	55		1		400.0	051 5007	ll	
00000	Sammons Enterprises, Inc. ESOT.	00000					Partners, LLC	DE	NIA	Links Holdings LLC	Ownership	100.0	SEI ESOT	N	
00000	0	00000					Guggenheim KBBO Partners	ADE	NII A	Line OKBL Halder H.O.	O	50.0	051 5007		
00000	Sammons Enterprises, Inc. ESOT. Sammons Enterprises, Inc. ESOT.	00000	30-1130409				LimitedLimitedLimitedLC	ARE DE	NIA	Links GKPL Holdco, LLC	Ownership	50.0	SEI ESOT		
00000	Sammons Enterprises, Inc. ESUI.	00000	35-2647677				Links GPJL Holdco, LLC	DE	NIA NIA	Links Holdings LLCLinks Holdings LLC	Ownership Ownership	100.0	SET ESOT		
00000	Sammons Enterprises, Inc. ESOT. Sammons Enterprises, Inc. ESOT. Sammons Enterprises, Inc. ESOT.	00000	26-0898051				GWM Holdco, LLC	DE	NIA	Guggenheim Partners, LLC	Ownership	00.5	SEL ESOT		
00000	Sammons Enterprises, Inc. ESOT	00000	26-0898051				GWM Holdco. LLC	DE	NIA	Guggenheim Manager, Inc	Management	99.3	SEI ESOT		
00000	Sammons Enterprises, Inc. ESOT	00000	26-0887580				Asset Consulting Group, LLC.	DE	NIA	GWM Holdco, LLC	Ownership	100 0	SET ESOT.	N N	
00000	Sammons Enterprises, Inc. ESOT. Sammons Enterprises, Inc. ESOT.	00000	20 - 4095774				GP Feeder Fund Management, LLC	DE DE	NIA	GWM Holdco. LLC	Ownership.		SET ESOT	N N	
00000	Sammons Enterprises, Inc. ESOT.	00000	98 - 1231727				GIA Europe Holdings, Ltd	CYM	NIA	GWM Holdco, LLC	Ownership		SET ESOT	N	
							Guggenheim Investment Advisors								
00000	Sammons Enterprises, Inc. ESOT.	00000	98 - 1231263				(Europe) Limited	GBR	NIA	GIA Europe Holdings, Ltd	Ownership	100.0	SET ESOT	lN	
	' '						Guggenheim Investment Advisors,				İ '			i i	
00000	Sammons Enterprises, Inc. ESOT.	00000	26-2634714				ILLČ	DE	NIA	GWM Holdco, LLC	Ownership		SET ESOT	N	
00000	Sammons Enterprises, Inc. ESOT. Sammons Enterprises, Inc. ESOT.	00000	20-0158747				TEK Financial, LLC	DE	NIA	Guggenheim Partners, LLC	Ownership	99.5	SET ESOT	N	
00000	Sammons Enterprises, Inc. ESOT.	00000	20-0158747				TEK Financial, LLC	DE	NIA	Guggenheim Manager, Inc	Management		SET ESOT	N	
00000	Sammons Enterprises, Inc. ESOT.	00000					PLUS Funding IV, LLC	DE	NIA	TEK Financial, LLC	Management		SEI ESOT	N	
00000	Sammons Enterprises, Inc. ESOT. Sammons Enterprises, Inc. ESOT.	00000	20-3577179				GSFI, LLC	DE	NIA	Guggenheim Partners, LLC	Ownership	70.0	SEI ESOT		
00000	Sammons Enterprises, Inc. ESOT.	00000	20-3577179				GSFI, LLC	DE	NIA	Guggenheim Partners, LLC	Management		SEI ESOT	N .	
00000	Sammons Enterprises, Inc. ESOT. Sammons Enterprises, Inc. ESOT.	00000	41-2218591				JLx3, LLC	DE	NIA	Guggenheim Partners, LLC	Ownership		SEI ESOT	N	
00000	Sammons Enterprises, Inc. ESOI.	00000	20-3577179				GSF1, LLC	DE	NIA	JLX3, LLC	Ownership	30.0	SEL ESOT	N.	
00000	Sammons Enterprises, Inc. ESOT. Sammons Enterprises, Inc. ESOT.	00000	74-3170540	-			Generation Financial Group LLC	DE	NIA	JLX3, LLC	Ownership	50.0	SEI ESOT	[	
00000	oanimons enterprises, inc. ESUL	UUUUU	74-3170540				Generation Financial Group LLC	DE	NIA	Guggenheim Partners, LLC Generation Financial Group	Ownership	J5U.U	DE1 E301	<sub> </sub>  -	
00000	Sammons Enterprises, Inc. ESOT.	00000	65-1276716				IPEX LLC	DE	NIA	LLC	Ownership	100.0	SEI ESOT		
	Sammons Enterprises, Inc. ESOT.	00000 00000	03-12/0/10				IPEX Services. LLC	DE	NIA	IPEX LLC	Ownership		ISET ESOT		
00000	oaiiiiiolis Litterprises, IIIc. E501.	00000					Generation Mortgage Company,		NIA	LA LLU	ο μισι οιι ι μ	100.0	OLI LOVI	I <sub>N</sub>  -	
00000	Sammons Enterprises, Inc. ESOT.	00000	27-0016233				LLC	CA	NIA	GFMH. LLC	Ownership.	100 0	SEI ESOT	N	
00000	Sammons Enterprises, Inc. ESOT.		21 00 10200				GPH Funding II, LLC	DE	NIA	Guggenheim Partners, LLC	Ownership	100.0	SET ESOT	N	
00000	Sammons Enterprises, Inc. ESOT.						GPH Funding 1, LLC.	DE	NIA	GPH Funding II, LLC	Ownership		SEI ESOT	N	
				1			Guggenheim Partners Holdings,		1		1			]	
00000	Sammons Enterprises, Inc. ESOT.	00000		]			ILLC	DE	NIA	GPH Funding I, LLC	Ownership	100.0	SEI ESOT	N	
				1			1	1	q	1	,		1	· · · · · · · · · · · · · · · · · · ·	

1	2	3	4	5	6	7	8	9	10	11	12	13	14	15	16
						Name of					Type of Control				
						Securities					(Ownership,				
						Exchange if			Relationship		Board,	If Control is		Is an SCA	
		NAIC				Publicly	Names of		to		Management,	Ownership		Filing	
Group		Company	. ID	Federal		Traded (U.S. or		Domiciliary		Directly Controlled by	Attorney-in-Fact,	Provide	Ultimate Controlling	Required?	
Code	Group Name	Code	Number	RSSD	CIK	International)	Or Affiliates	Location	Entity	(Name of Entity/Person)			Entity(ies)/Person(s)	(Y/N)	*
00000	Sammons Enterprises, Inc. ESOT.	00000	46-5629811				GPM: Fundrise, LLC	DE	NIA	Guggenheim Capital, LLC	Ownership	100.0	SET ESOT	N	
00000	Sammons Enterprises, Inc. ESUI	00000	36-4482919 26-0745813				Guggenheim Payroll Agent, LLC GC Parent Holdings, LLC	DEDE.	NIANIA	Guggenheim Capital, LLC	Ownership	100.0	SEI ESOT	N	
00000	Sammons Enterprises, Inc. ESOT. Sammons Enterprises, Inc. ESOT. Sammons Enterprises, Inc. ESOT.	00000	36-4917915				GRREP Holdings, LLC	DE	NIA	Guggenheim Capital, LLC	Ownership Ownership	00.5	SET ESOT	JN .	
00000	Commons Enterprises, Inc. ESUI	00000	36-4917915				GRREP Holdings, LLC	DE	NIA	Guggenheim Manager, Inc	Management	99.3	SET ESOT		
00000	Sammons Enterprises, Inc. ESUI.	00000	90-0593190				Cainhoy Land & Timber, LLC	DE	NIA	GC Parent Holdings, LLC	Ownership	65.5	SET ESOT	NI	
00000	Sammons Enterprises, Inc. ESOT. Sammons Enterprises, Inc. ESOT. Sammons Enterprises, Inc. ESOT. Sammons Enterprises, Inc. ESOT. Sammons Enterprises, Inc. ESOT.	00000	90-0393190				Seven Sticks, LLC	SC	NIA	Cainhoy Land & Timber, LLC	Ownership	100.0	SET ESOT	N	
00000	Sammons Enterprises Inc ESOT	00000	20-8818434				GFPID, LLC	DE	NIA	GC Parent Holdings, LLC	Ownership	40.0	SET ESOT	N N	
00000	Sammons Enterprises Inc ESOT	00000	98-0545986				GFPIC, L.P.	CYM	NIA	GFPID, LLC	Ownership	34.5	SET ESOT	N N	
00000	Sammons Enterprises Inc FSOT	00000	98-0545987				GGIC, Ltd.	CYM	NIA	GFPIC, L.P.	Ownership.	75.6	SET ESOT.	N	
00000	Sammons Enterprises Inc FSOT	00000	00 00 10001				GGIC KTI Holdings Ltd	CYM	NIA	GGIC Itd	Ownership	100 0	SEI ESOT	N	
00000	Sammons Enterprises. Inc. ESOT.	00000					GFP Green Inc.	CYM	NIA	GGIC. Ltd.	Ownership	100.0	SEL ESOT	N	
00000	Sammons Enterprises, Inc. ESOT.	00000	26 - 1197465				GFP Peru Dunas Holdings, Inc	CYM	NIA	IGGIC Itd	Ownership	100.0	SEL ESOT	N	
00000	Sammons Enterprises, Inc. ESOT.	00000					GGIC Greenbacker Funding Ltd	CYM	NIA	GGIC, Ltd.	Ownership	100.0	ISEL ESOT	N	
00000	Sammons Enterprises, Inc. ESOT.	00000					GGIC IIP Holdings, L.P	CYM	NIA	GGIC, LtdGGIC IIP Holdings Ltd	Management		SEI ESOT	N	
00000	Sammons Enterprises, Inc. ESOT	00000					GGIC IIP Holdings, L.P	CYM	NIA	IGGIC, Ltd.	Ownership	85.7	SET ESOT	N.	
00000	Sammons Enterprises, Inc. ESUI. Sammons Enterprises, Inc. ESUT. Sammons Enterprises, Inc. ESUT. Sammons Enterprises, Inc. ESUT. Sammons Enterprises, Inc. ESUT. Sammons Enterprises, Inc. ESUT. Sammons Enterprises, Inc. ESUT. Sammons Enterprises, Inc. ESUT. Sammons Enterprises, Inc. ESUT. Sammons Enterprises, Inc. ESUT.	00000					Franklin Park (Čyprus) Limited	CYP	NIA	GGIC IIP Holdings LP	Ownership	100.0	SEI ESOT	N	
00000	Joannions Litterprises, inc. Loui-	00000					GGIC IIP Holdings Ltd	CYM	NIA	GGIC, Ltd.	Ownership	100.0	SEI ESOT	N .	
00000	Sammons Enterprises, Inc. ESOT.	00000	39-2080411				GGIC Manager, LLC	DE	NIA	GGIC, Ltd.	Ownership	100.0	SEI ESOT	N .	
			00.0040004				Guggenheim Golf Properties	5-					051 5007	ll	
00000	Sammons Enterprises, Inc. ESOT.	00000	20-3310881				Investor, LLC	DE	NIA	GC Parent Holdings, LLC	Ownership	99.5	SEI ESOT	N .	
00000	0	00000	00.0040004				Guggenheim Golf Properties	DE	NII A	O	M 4		SEI ESOT		
00000	Sammons Enterprises, Inc. ESOT.	00000	20-3310881				Investor, LLC	DE	NIA	Guggenheim Manager, Inc Guggenheim Golf Properties	Management		SET ESUI	N	
00000	Sammons Enterprises, Inc. ESOT	00000	20-4669817				Guggenheim-Nicklaus Fund I, Ltd.	FL.	NIA	Investor, LLC	Ownership	90 5	SEI ESOT.	N.	
00000	. Sammons Enterprises, The. ESUL	00000	20-4009017				Guggenheim-Nicklaus Fund I,	FL	NIA	Investor, LLC	. Owner Sirip	09.0	SET ESUI	JN -	
00000	Sammons Enterprises, Inc. ESOT.	00000	20 4660917				Ltd.	FL	NIA	GN Fund I, LLC	Management		SET ESOT	N	
00000	Joannions Enterprises, Inc. Loui.	00000	20-4003017				Ltu		N 1 /	Guggenheim Nicklaus Partners,	. management		OL1 L001		
00000	Sammons Enterprises, Inc. ESOT.	00000	20-8144058				GNP-BA, LLC	FL	NIA	luč	Ownership	100 0	SEI ESOT	N	
00000	Sammons Enterprises, Inc. ESOT.		98-0535371				GNP-BA S.R.L.	ARG	NIA	GNP-BA, LLC.	Ownership.	95.0	SET ESOT	N	
00000							Guggenheim Nicklaus Partners,			J., 220			02. 200		
00000	Sammons Enterprises, Inc. ESOT.	00000	20-3160999				LLC	DE	NIA	GC Parent Holdings, LLC	Ownership	70.0	SEI ESOT	N .	
										Guggenheim-Nicklaus Fund I,					
00000	Sammons Enterprises, Inc. ESOT.	00000	20-5737003				GNP-IC, LLC	DE	NIA	Ltď	Ownership	100.0	SEI ESOT	N	
		j								Guggenheim-Nicklaus Fund I,		1			
00000	Sammons Enterprises, Inc. ESOT.	00000	20-8392416				GNP-MR, LLC	ID	NIA	Ltd	Ownership	100.0	SEI ESOT	N .	
							Carmocela Investimentos								
							Imobiliarios e Turisticosm	507	l	0.05 .05 .110		100 -	051 5007		
00000	Sammons Enterprises, Inc. ESOT	00000					Unipessoal, Lda	PRT	NIA	GNP-MR, LLC	Ownership	100.0	SEI ESOT	N .	
00000	0 5.4 5.6.	00000	00 4000000				ON Freed L. LLO			Guggenheim Nicklaus Partners,	0	400 0	051 5007		
00000	Sammons Enterprises, Inc. ESOT. Sammons Enterprises, Inc. ESOT.	00000	20-4669663				GN Fund I, LLC	FL	NIA	LLC.	Ownership	1100.0	SEI ESOT	N	
00000	Sammons Enterprises, Inc. ESUI.	00000	27 <b>-</b> 1493411 20 <b>-</b> 8716009				GDP - Pilara Lotes, LLC	DE DE	NIA	GC Parent Holdings, LLC	Ownership	100.0	SEI ESOT	N	
00000	Sammons Enterprises, Inc. ESOT. Sammons Enterprises, Inc. ESOT.	00000	20-8716009				GC Pilar Golf Investment, LLC Pilar Holdings, LLC	  FL		GC Parent Holdings, LLC	Ownership	U. UUI	ISET ESUT		
00000	Joannions Litterprises, IIIC. ESUI.	00000	20 °0 144 130				i i i ai TioTuTilys, LLG	J L	N I M	Guggenheim Nicklaus Partners.	Ownersinp		OL1 LOUI	JN -	
00000	Sammons Enterprises, Inc. ESOT.	00000	20-8144136				Pilar Holdings, LLC	FL	NIA	LLC	Management		SEI ESOT.	N	
00000	Sammons Enterprises, Inc. ESOT.	00000	20 01-7100				Toledo-MNG, LLC	DE	NIA	GC Pilar Golf Investment, LLC	Ownership	90.6	SET ESOT	N .	
	Sammons Enterprises, Inc. ESOT	00000					Toledo-SLS, LLC	DE	NIA	GC Pilar Golf Investment, LLC	Ownership	90.6	SET ESOT	N	
30000	100 E001.						1.0.000 000, 200	ا	4	100	1	1	102. 2001	1	

# 53.23

1	2	3	4	5	6	7	8	9	10	11	12	13	14	15	16
						Name of Securities					Type of Control (Ownership,				
						Exchange if			Relationship		Board,	If Control is		Is an SCA	
		NAIC				Publicly	Names of		to		Management,	Ownership		Filing	
Group		Company	ID	Federal		Traded (U.S. or	Parent, Subsidiaries	Domiciliary		Directly Controlled by	Attorney-in-Fact,	Provide	Ultimate Controlling	Required?	
Code	Group Name	Code	Number	RSSD	CIK	International)	Or Affiliates	Location	Entity	(Name of Entity/Person)	Influence, Other)	Percentage	Entity(ies)/Person(s)	(Y/N)	*
00000	Commono Enterprises Inc. FCOT	00000	20-2035275				Guggenheim Retail Real Estate Partners. LLC	DE	NIA	CDDED Holdings IIC	Ownership	100.0	SEI ESOT	N.	
00000	Sammons Enterprises, Inc. ESOT.	00000	20-20332/3	-			Guggenheim Development		NIA	GRREP Holdings, LLC Guggenheim Retail Real Estate	ownership	100.0	SET ESUI	]JN	
00000	Sammons Enterprises, Inc. ESOT.	00000	80-0586065				Services, LLC	DE	NIA	Partners. LLC	Ownership.	100.0	SEI ESOT	N	
	·						West Coast QSR Acquisitions,			Guggenheim Development	,				
00000	Sammons Enterprises, Inc. ESOT.	00000					LLC.	DE	NIA	Services, LLC	Ownership	100.0	SEI ESOT	N	
00000	Sammons Enterprises, Inc. ESOT.	00000	20-5132465				Java Acquisition Company 0013,	DE	NIA	Guggenheim Retail Real Estate Partners, LLC	Ownership.	100.0	SEI ESOT	N.	
00000	. Saminoris Enterprises, Inc. ESUL	00000	20-0102400	-			Java Acquisition Company 0031,		NIA	Guggenheim Retail Real Estate	. Ownerstrip	100.0	SET ESUT	JN	
00000	Sammons Enterprises, Inc. ESOT.	00000	20-3475826				LLC.	DE	NIA	Partners, LLC	Ownership	100.0	SEI ESOT	N	
							Java Acquisition Company 0049,			Guggenheim Retail Real Estate					
00000	Sammons Enterprises, Inc. ESOT.	00000	20 <b>-</b> 3475413				LLC	DE	NIA	Partners, LLC	Ownership	100.0	SET ESOT	N	
00000	Sammons Enterprises, Inc. ESOT.	00000	85-3718197				JL Ada 1846, LLC	DE	NIA	Guggenheim Retail Real Estate Partners. LLC	Ownership	100.0	SET ESOT	N	
00000	Saminoris Litterprises, Inc. Loui.	00000	03-37 10 197	-			JL Add 1040, ELG		N 1 A	Guggenheim Retail Real Estate	. Owner strip	100.0	OLI LOUI	JN	
00000	Sammons Enterprises, Inc. ESOT.	00000	85 - 1946518				JL Bedford 1458, LLC	DE	NIA	Partners, LLC	Ownership	100.0	SEI ESOT	N	
										Guggenheim Retail Real Estate					
00000	Sammons Enterprises, Inc. ESOT.	00000	85 <b>-</b> 4816890				JL Beloit 1365, LLC	DE	NIA	Partners, LLC	Ownership	100.0	SEI ESOT	]N	
00000	Sammons Enterprises, Inc. ESOT.	00000					JL Cape Girardeau 1502, LLC	DE	NIA	Guggenheim Retail Real Estate Partners. LLC	Ownership	100.0	SEI ESOT	N	
00000	Janinons Enterprises, inc. Edoi.	00000					l cape offarueau 1902, Elc	DL		Guggenheim Retail Real Estate	. Owner strip	100.0	061 6001	IN	
00000	Sammons Enterprises, Inc. ESOT.	00000	86 - 1489005				JL Chattanooga 1491, LLC	DE	NIA	Partners, LLC	Ownership	100.0	SEI ESOT	N	
										Guggenheim Retail Real Estate			051 5007	l	
00000	Sammons Enterprises, Inc. ESOT.	00000					JL Chickasha 1476, LLC	DE	NIA	Partners, LLC	Ownership	100.0	SEI ESOT	N	
00000	Sammons Enterprises, Inc. ESOT	00000	85-3119460				JL Corpus Christi 1454, LLC	DE	NIA	Partners, LLC.	Ownership	100.0	SEI ESOT.	N	
00000	Cammono Enterprises, mer 2001		00 0110 100				1			Guggenheim Retail Real Estate			02. 200.		
00000	Sammons Enterprises, Inc. ESOT.	00000	85-2959604				JL Cortlandville 1462, LLC	DE	NIA	Partners, LLC	Ownership	100.0	SEI ESOT	N	
00000	Common Fatanasiana Ina FCOT	00000	84-3735577				II Dalawaa 1202 III	DE	ALL A	Guggenheim Retail Real Estate		100.0	SEI ESOT	N.	
00000	Sammons Enterprises, Inc. ESOT.	00000	84-3/300//				JL Delavan 1363, LLC	DE	NIA	Partners, LLC	Ownership	100.0	SET ESUT	IN	
00000	Sammons Enterprises, Inc. ESOT.	00000					JL Evansville 1459, LLC	DE	N I A	Partners, LLC	Ownership.	100.0	SEI ESOT	N	
	· I						,			Guggenheim Retail Real Estate	,				
00000	Sammons Enterprises, Inc. ESOT.	00000	85 <b>-</b> 2951317				JL Fort Worth 834, LLC	DE	NIA	Partners, LLC	Ownership	100.0	SEI ESOT	N	
00000	Sammons Enterprises, Inc. ESOT.	00000	84-3839771		1		JL Fort Worth 1393, LLC	DE	NIA	Guggenheim Retail Real Estate Partners. LLC	Ownership	100 0	SEI ESOT	N	
00000	Joannions Enterprises, Inc. ESUL	00000	UT-JUJJII I						IN I W	Guggenheim Retail Real Estate	O#1161 9111P	100.0	OLI LUVI	JN	
00000	Sammons Enterprises, Inc. ESOT.	00000	85 - 1959322				JL Frankfort 1460, LLC	DE	NIA	Partners, LLC	Ownership	100.0	SEI ESOT	N	
00000			0.440000000		1					Guggenheim Retail Real Estate		400 -	051 5007		
00000	Sammons Enterprises, Inc. ESOT	00000	84-4966066		····		JL Georgetown 1407, LLC	DE	NIA	Partners, LLC	Ownership	100.0	SEI ESOT	N	
00000	Sammons Enterprises, Inc. ESOT.	00000	85 - 1359820		1		JL Jeffersonville 1440. LLC	DE	NIA	Guggenheim Retail Real Estate Partners. LLC	Ownership	100.0	SEI ESOT	N	
00000	Commons Enterprises, Inc. Edul.	00000	00 1000020				02 03/10/30/10/11/0 1770, EE0			Guggenheim Retail Real Estate	σπιοι σιτιρ			N	
00000	Sammons Enterprises, Inc. ESOT.	00000					JL Lake Hallie 1434, LLC	DE	NIA	Partners, LLC	Ownership	100.0	SEI ESOT	N	
00000	0	00000	05 0455050				II. Markanana Bark 4000 - 110	DE		Guggenheim Retail Real Estate	0	400.0	051 5007		
00000	Sammons Enterprises, Inc. ESOT.	00000	85 - 2455259	-			JL Machesney Park 1388, LLC	DE	NIA	Partners, LLC	Ownership	100.0	SEI ESOT	N	
00000	Sammons Enterprises, Inc. ESOT.	00000	84-3705866				JL Manitowoc 1257. LLC	DE	NIA	Partners, LLC	Ownership	100 0	SEI ESOT.	N	
	100 Enterprison, 1110. E001.		o . o . o . o		1	1	402 mail (0000 1201, EE0	I	I	- a. tiloto, EE0	1	1	0=1 =001	1	

# 53.24

1	2	3	4	5	6	7	8	9	10	11	12	13	14	15	16
						Name of Securities					Type of Control (Ownership.				
						Exchange if			Relationship		Board.	If Control is		Is an SCA	
		NAIC				Publicly	Names of		to		Management,	Ownership		Filing	
Group		Company	ID	Federal		Traded (U.S. or		Domiciliary		Directly Controlled by	Attorney-in-Fact,	Provide	Ultimate Controlling		
Code	Group Name	Code	Number	RSSD	CIK	International)	Or Affiliates	Location	Entity	(Name of Entity/Person)	Influence, Other)	Percentage	Entity(ies)/Person(s)	(Y/N)	*
										Guggenheim Retail Real Estate				l	
00000	Sammons Enterprises, Inc. ESOT.	00000	85-2356877				JL New Hartford 1463, LLC	DE	NIA	Partners, LLC	Ownership	100.0	SEI ESOT	N	
00000	Sammons Enterprises, Inc. ESOT.	00000	85-2710328				JL Nixa 1386, LLC	DE	NIA	Guggenheim Retail Real Estate Partners, LLC	Ownership.	100.0	SEI ESOT	N	
00000	Camillotts Effetpi (Ses, Tile, Eco)	00000	03-27 10320				SE NIXA 1500, EEG	VL		Guggenheim Retail Real Estate	Owner sirrp	100.0	JOL 1 LOUT	JN	
00000	Sammons Enterprises, Inc. ESOT.	00000	85-2698206				JL Owensboro 1461. LLC	DE	NIA	Partners. LLC	Ownership	100.0	SEI ESOT	l N	
							, , , , , , , , , , , , , , , , , , , ,			Guggenheim Retail Real Estate					
00000	Sammons Enterprises, Inc. ESOT.	00000	85-4158299				JL Rockford 1428, LLC	DE	NIA	Partners, LLC	Ownership	100.0	SEI ESOT	. N	
00000	0	00000	04 4004070				H 0 1	DE	NII A	Guggenheim Retail Real Estate	Owner and his	400.0	051 5007		
00000	Sammons Enterprises, Inc. ESOT.	00000	84-4994372				JL Springfield 1433, LLC	DE	NIA	Partners, LLC	Ownership	100.0	SEI ESOT		
00000	Sammons Enterprises, Inc. ESOT.	00000					JL Springfield 1495, LLC	DE	NIA	Partners. LLC	Ownership	100.0	SET ESOT	N	
00000	cammons Enterprises, me. 2001.	00000					0p1 mg1 10 tu 1400 ; E20			Guggenheim Retail Real Estate					
00000	Sammons Enterprises, Inc. ESOT.	00000	32-0554458				Lansing 824 Retail, LLC	DE	NIA	Partners, LLC	Ownership	100.0	SET ESOT	N	
	_ `									Guggenheim Retail Real Estate				1	
00000	Sammons Enterprises, Inc. ESOT.	00000	36 - 4776739				SB Newington 433, LLC	DE	NIA	Partners, LLC	Ownership	100.0	SEI ESOT	N	
00000	Sammons Enterprises, Inc. ESOT.	00000	84-4305239				SE Napa 1279, LLC	DE	NIA	Guggenheim Retail Real Estate Partners, LLC	Ownership.	100.0	SEI ESOT	N N	
00000	Sammons Enterprises, mc. Eson.	00000	04-4303239				. SE Napa 1279, LLC		NIA	Guggenheim Retail Real Estate	Ownersinp	100.0	OE1 EOU1	- JN	
00000	Sammons Enterprises, Inc. ESOT.	00000	37 - 1912667				SE Orangevale 1223, LLC	DE	NIA	Partners. LLC	Ownership	100 0	SEI ESOT	l N	
00000	2.11.0. p. 1.000 ; 11.01 200 ;	00000	0. 10.2001							Guggenheim Retail Real Estate	• ************************************				
00000	Sammons Enterprises, Inc. ESOT.	00000	85-1403507				SE Stockton 1394, LLC	DE	NIA	Partners, LLC	Ownership	100.0	SET ESOT	N	
00000		00000	00.0040000					DE		Guggenheim Retail Real Estate		400.0	051 5007		
00000	Sammons Enterprises, Inc. ESOT.	00000	38-3940929				Stonebridge Investors III, LLC	DE	NIA	Partners, LLCStonebridge Investors III,	Ownership	100.0	SEI ESOT	- N	
00000	Sammons Enterprises, Inc. ESOT	00000					National Brand Investors I, LLC.	DE	NIA	LLC	Management .		SEI ESOT.	N	
00000	Cammono Enterprisos, me. 2001.	00000					That fortal Brand Hivostoro 1, 220.			Stonebridge Investors III,	managomorre			1	
00000	Sammons Enterprises, Inc. ESOT.	00000	46-4285653				Retail Investors III, LLC	DE	N I A	LLC	Management		SE1 ES0T	N	
	_ `									Guggenheim Life and Annuity				1 .1	
	Sammons Enterprises, Inc. ESOT.		46 - 4285653				Retail Investors III, LLC	DE	NIA	Company	Ownership		SEI ESOT	N	
00000	Sammons Enterprises, Inc. ESOT.	00000	32-0507993 32-0508568				FD Orange Beach 859, LLCNE Lewiston 820, LLC	DE DE	NIA NIA	Retail Investors III, LLC Retail Investors III, LLC	Ownership Ownership	100.0	SEI ESOT	N	
00000	Sammons Enterprises, Inc. ESOT. Sammons Enterprises, Inc. ESOT.	00000	61-1806677				GW Phoenix 799, LLC.	DE	NIA	Retail Investors III, LLC	Ownership	100.0	SEI ESOT		
00000	Sammons Enterprises, Inc. ESOT.	00000	38-3922242				NC Lincolnshire 624, LLC	DE	NIA	Retail Investors III, LLC	Ownership	100.0	SET ESOT	N	
00000	Sammons Enterprises, Inc. ESOT.	00000	37 - 1754019				NC Little Rock 642, LLC	DE	NIA	Retail Investors III, LLC	Ownership	100.0	SET ESOT	N	
00000	Sammons Enterprises, Inc. ESOT.	00000	90 - 1036369				NC Naperville 623, LLC	DE	NIA	Retail Investors III, LLC	Ownership	100.0	SEI ESOT	N	
00000	Sammons Enterprises, Inc. ESOT.	00000	68-0683773				NC San Antonio 628, LLC	DE	NIA	Retail Investors III, LLC	Ownership	100.0	SEI ESOT	. N	
00000	Sammons Enterprises, Inc. ESOT.	00000	35-2645909				SC-H Elizabethtown 1292. LLC	DE	NIA	Guggenheim Retail Real Estate Partners. LLC	Ownership.	100.0	SEI ESOT	N.	
00000	oanimons Enterprises, inc. ESUL	00000	3J-2043909				SU-II ETTZADE(II(UWII 1292, ELU	ν⊏	NIA	Guggenheim Retail Real Estate	Ownersurb	100.0	OLI EOUI	- IN	
00000	Sammons Enterprises, Inc. ESOT.	00000	32-0584139				SC-H Louisville 1262. LLC	DE	N I A	Partners. LLC	Ownership	100.0	SET ESOT	N	
							, , , , , , , , , , , , , , , , , , , ,			Guggenheim Retail Real Estate	× * · · · F				
00000	Sammons Enterprises, Inc. ESOT.	00000	32-0584294				SC-H Madison 1261, LLC	DE	NIA	Partners, LLC	Ownership	100.0	SEI ESOT		
		00000	00 4000570				00 11 N 11 N 1004 110	DE.		Guggenheim Retail Real Estate		400.0	051 5007	I	
00000	Sammons Enterprises, Inc. ESOT.	00000	38-4099578				SC-H North Vernon 1291, LLC	DE	NIA	Partners, LLC	Ownership	100.0	SEI ESOT	-[N	
00000	Sammons Enterprises, Inc. ESOT.	00000	32-0584526				SC-H Scottsburg 1268, LLC	DF	NIA	Guggenheim Retail Real Estate Partners. LLC	Ownership.	100 0	SET ESOT	N	
	Sammons Enterprises, Inc. ESOT.		38-4096359				SE Sacramento 1224, LLC	DE	NIA	Retail Investors III, LLC	Ownership		SEI ESOT	N .	
				1			1		· · · · · · · · · · · · · · · · · · ·	,,	1		1	·1 ···································	

												_			
1	2	3	4	5	6	7	8	9	10	11	12	13	14	15	16
						Name of Securities					Type of Control (Ownership.				
						Exchange if			Relationship		Board,	If Control is		Is an SCA	
		NAIC				Publicly	Names of		to		Management,	Ownership		Filing	
Group		Company	ID	Federal		Traded (U.S. or	Parent, Subsidiaries	Domiciliary		Directly Controlled by	Attorney-in-Fact,	Provide	Ultimate Controlling	Required?	
Code	Group Name	Code	Number	RSSD	CIK	International)	Or Affiliates	Location	Entity	(Name of Entity/Person)		Percentage	Entity(ies)/Person(s)	(Y/N)	*
00000	Sammons Enterprises, Inc. ESOT.	00000	32-0582430				SE Union City 1247, LLC	DE	NIA	Retail Investors III, LLC	Ownership	100.0	SEI ÉSOT	N	
			=							Guggenheim Retail Real Estate					
00000	Sammons Enterprises, Inc. ESOT.	00000	61-1879383				TCFBK Richton Park 866, LLC	DE	NIA	Partners, LLC	Ownership	100.0	SEI ESOT	N	
00000	Sammons Enterprises, Inc. ESOT. Sammons Enterprises, Inc. ESOT.	00000	37 - 1872507				TLEXP Ellisville 926, LLC	DE	NIA	Retail Investors III, LLC	Ownership	100.0	SEI ESOTSEI ESOT	N	
00000	Sammons Enterprises, Inc. ESUL.	00000	36-4915976 30-1140283				TLEXP Kansas City 1250, LLC TLEXP Overland Park 978, LLC	DE DE	NIA NIA	Retail Investors III, LLC Retail Investors III, LLC	Ownership Ownership	100.0	SE  ESU	N	
00000	Sammons Enterprises, Inc. ESOT.	00000	38-4051268				TLEXP St. Peters 899, LLC	DE	NIA	Retail Investors III, LLC	Ownership	100.0	SEI ESOTSEI ESOT	NI	
00000	Sammons Enterprises, Inc. ESOT.	00000	38-4093611				TLEXP St. Peters 1200, LLC	DE	NIA	Retail Investors III, LLC	Ownership	100.0	SET ESOT	N	
00000	Sammons Enterprises, Inc. ESOT.	00000	35-2553419				GM Lansing 824, LLC	DE	NIA	Retail Investors III, LLC	Ownership.	100.0	SET ESOT	N	
00000	Sammons Enterprises, Inc. ESOT	00000	84-2619926				JL Appleton 980, LLC	DE	NIA	Retail Investors III, LLC	Ownership	100.0	SET ESOT	N	
00000	Sammons Enterprises, Inc. ESOT.	00000	84-3526145				JL Bentonville 1412, LLC	DE	NIA	Retail Investors III, LLC	Ownership	100.0	SEL ESOT	N	
00000	Sammons Enterprises, Inc. ESOT.	00000	85 - 1376573				JL Cypress 821, LLC	DE	NIA	Retail Investors III, LLC	Ownership	100.0	SET ESOT	N	
00000	Sammons Enterprises, Inc. ESOT.	00000	84-4422043				JL Cypress 894, LLC	DE	NIA	Retail Investors III, LLC	Ownership	100.0	SEI ESOT		
00000	0	00000	04 0000057					DE	NII A	Guggenheim Retail Real Estate	Owner and his	400.0	051 5007		
00000	Sammons Enterprises, Inc. ESOT. Sammons Enterprises, Inc. ESOT.	00000	84-3800257 36-4916316	-			JL Dripping Springs 1369, LLC JL Hamburg 1301, LLC	DE	NIA NIA	Partners, LLCRetail Investors III, LLC	Ownership Ownership	100.0	SEI ESOTSEI ESOT	N	
00000	Sammons Enterprises, Inc. ESOT.	00000	84-3612315				JL Huntley 797, LLC	DE	NIA	Retail Investors III, LLC	Ownership	100.0	SET ESOT	NIN	
00000	Sammons Enterprises, Inc. ESOT.	00000	84-2633589				JL Irondequoit 1252, LLC	DE	NIA	Retail Investors III, LLC	Ownership	100.0	SET ESOT	N	
00000	Sammons Enterprises, Inc. ESOT.	00000	84-3582527				JL Joplin 1391. LLC.	DE	NIA	Retail Investors III, LLC	Ownership	100.0	SET ESOT	N	
00000	Sammons Enterprises, Inc. ESOT	00000	37 - 1911317				JL Katy 916, LLC	DE	NIA	Retail Investors III, LLC	Ownership	100.0	SET ESOT	N	
00000	Sammons Enterprises, Inc. ESOT	00000	84-2639102				JL Milwaukee 1397, LLC	DE	NIA.	Retail Investors III, LLC	Ownership.	100.0	SET ESOT	N	
00000	Sammons Enterprises, Inc. ESOT	00000	84-3512756				JL Nicholasville 1389, LLC	DE	NIA	Retail Investors III, LLC	Ownership	100.0	SET ESOT	N	
00000	Sammons Enterprises, Inc. ESOT.	00000	84-2655056				JL Normal 1378, LLC	DE	NIA	Retail Investors III, LLC	Ownership	100.0	SET ESOT	N	
00000	Sammons Enterprises, Inc. ESOT.	00000	84-2678796				JL Plover 1320, LLC	DE	NIA	Retail Investors III, LLC	Ownership	100.0	SEI ESOT	. N	
00000	Sammons Enterprises, Inc. ESOT. Sammons Enterprises, Inc. ESOT.	00000	85-1457200				JL Porter 1414, LLC	DE	NIA	Retail Investors III, LLC	Ownership	100.0	SEI ESOTSEI ESOT	N	
00000	Sammons Enterprises, Inc. ESUI.	00000	84-3793426 84-2684887				JL Princeton 1332, LLCJL Providence Village 1239, LLC.	DE DE	NIA NIA	Retail Investors III, LLC Retail Investors III, LLC	Ownership	100.0	SET ESOT		
00000	Sammons Enterprises, Inc. ESOT.	00000	84-3687299				IJL RID Mountain 1319. LLC	DE	NIA	Retail Investors III, LLC	Ownership Ownership	100.0	SET ESOT	NI	
00000	Sammons Enterprises, Inc. ESOT.	00000	84-2701309				JL Romeoville 1318, LLC	DE	NIA	Retail Investors III, LLC	Ownership	100.0	SET ESOT	N	
00000	Sammons Enterprises, Inc. ESOT.	00000	84-3768363				JL Somers 1403. LLC	DE	NIA	Retail Investors III. LLC	Ownership.	100 0	SEL ESOT	N	
00000	Sammons Enterprises, Inc. ESOT.	00000	84-3626820				JL Spring 1384, LLC.	DE	NIA	Retail Investors III, LLC	Ownership	100.0	SET ESOT	N	
00000	Sammons Enterprises, Inc. ESOT	00000	84-3568404				JL Springdale 1357, LLC	DE	NIA	Retail Investors III, LLC	Ownership	100.0	SET ESOT.	N	
00000	Sammons Enterprises, Inc. ESOT	00000	84-3599745				JL Sycamore 1379, LLC	DE	NIA	Retail Investors III, LLC	Ownership	100.0	SET ESOT	N	
00000	Sammons Enterprises, Inc. ESOT.	00000	84-3541018				JLSB Fort Smith 1405, LLC	DE	NIA	Retail Investors III, LLC	Ownership	100.0	SEI ESOT	N	
00000	Commono Enterprises Les 5001	00000	02 4400700				Stonebriar JL Grand Chute 1216,	DE.	NI LA	Detail Investors III IIC	Ownershi-	400.0	OF L FOOT	,	
00000	Sammons Enterprises, Inc. ESOT.	UUUUU	83-4499720				LLCStonebriar JL Henrietta 1273.	DE	NIA	Retail Investors III, LLC	Ownership	1	SEI ESOT	N	
00000	Sammons Enterprises, Inc. ESOT	00000	84-2184075				ITC	DE	NIA	Retail Investors III, LLC	Ownership.	100.0	SEI ESOT	N	
00000	Sammons Enterprises, Inc. ESOT.	00000	83-4520285				Stonebriar JL Muskego 1263, LLC	DE	NIA	Retail Investors III, LLC	Ownership	100.0	SEI ESOT	NN	
00000	Sammons Enterprises, Inc. ESOT.	00000	36-4464896				Guggenheim Services, LLC	DE	NIA	Guggenheim Capital, LLC	Ownership	99.5	SET ESOT	N	
00000	Sammons Enterprises, Inc. ESOT.	00000	36-4464896				Guggenheim Services, LLC	DE	NIA	Guggenheim Manager, Inc	Management		SET ESOT	N.	
00000	Sammons Enterprises, Inc. ESOT.	00000	32-0575985				GC Disbursement Agent, LLC	DE	NIA	Guggenheim Services, LLC	Ownership	100.0		N	
	'						Guggenheim Disbursement Agent,				·				
00000	Sammons Enterprises, Inc. ESOT.	00000	27 - 4297522				LLC	DE	NIA	Guggenheim Services, LLC	Ownership	100.0	SET ESOT	N	
00000	[	00000					Guggenheim Receivable						051 5007		
00000	Sammons Enterprises, Inc. ESOT.		26 4400274				Financing, LLC	DE	NIA	Guggenheim Services, LLC	Ownership	100.0	SEL ESOT	N	
00000	Sammons Enterprises, Inc. ESOT Sammons Enterprises, Inc. ESOT	00000	36-4406374				Guggenheim Manager, Inc GMI GPIMH, LLC	DEDE.	NIA NIA	Guggenheim Capital, LLC	Ownership	100.0	SEI ESOTSEI ESOT		
00000	Sammons Enterprises, Inc. ESUI.			·			GMI GPIMA, LLC	DE	NIA	Guggenheim Manager, Inc	Ownership Ownership	100.0	SET ESOT		
_ 00000	Joanniolio Litterprises, IIIC. ESUL	00000		·			Umii UF IM, LLU	.[		Touggerine iii manager, Tilo	0.41101 2111 h	1	TOLI LOVI	. N	

1	2	3	4	5	6	7		8	9	10	11	12	13	14	15	16
						Name of						Type of Control				
						Securities				Dalatianahin		(Ownership, Board.	If Control is		Is an SCA	
		NAIC				Exchange if Publicly		Names of		Relationship to		Management,	Ownership		Filing	
Group		Company	ID	Federal		Traded (U.S. or		nt. Subsidiaries	Domiciliary		Directly Controlled by	Attorney-in-Fact,	Provide	Ultimate Controlling	Required?	
Code	Group Name	Code	Number	RSSD	CIK	International)		Or Affiliates	Location	Entity	(Name of Entity/Person)	Influence Other)	Percentage	Entity(ies)/Person(s)	(Y/N)	*
00000	Sammons Enterprises, Inc. ESOT.		90-0135327	TROOP	O.I.C	intornationaly		Premises I, LLC	DE	NIA	Guggenheim Capital, LLC	Ownership	99.5	SET ESOT	N N	
00000	Sammons Enterprises, Inc. ESOT.	00000	90-0135327					Premises I, LLC	DE		Guggenheim Manager, Inc	Management		SET ESOT	N	
00000	Sammons Enterprises, Inc. ESOT.	00000	20-4863472				GC Deferred	Compensation I, LLC	DE	NIA	Guggenheim Capital, LLC	Ownership	100.0	SET ESOT.	N	
	' '							'			GC Deferred Compensation I,					
00000	Sammons Enterprises, Inc. ESOT.	00000	83-0415853				AC Storage,		DE	NIA	LLC	Ownership	100.0	SEI ESOT	N	
								Antiquities			GC Deferred Compensation I,					
00000	Sammons Enterprises, Inc. ESOT.	00000	26-0822684				Company, LL		DE	NIA	LLC	Ownership	100.0	SEI ESOT	N	
00000	0	00000	00 0004004					Opportunities	DE		GC Deferred Compensation I,	0	400.0	051 5007		
00000	Sammons Enterprises, Inc. ESOT.	00000	26-2684884	-			Investors I		DE	NIA	GC Deferred Compensation I,	Ownership	100.0	SEI ESOT	N	
00000	Sammons Enterprises, Inc. ESOT.	00000	20-8368645				Investors I	Opportunities	DE	N I A	luc	Ownership	100.0	SEI ESOT	N	
00000	Janimons Litterprises, IIIC. ESUL	00000	ZU -0300043					Opportunities	DE		GC Deferred Compensation I,	Owile 19111h	100.0	ULI LUVI	JN	
00000	Sammons Enterprises, Inc. ESOT.	00000	20-8511161				Investors V		DE	NIA	LLC	Ownership	100 0	SEI ESOT	N	
00000	damment Enterprised, me. 2001.	00000	20 0011101				Guagenheim	Opportunities			GC Deferred Compensation I,	о и пот оттр				
00000	Sammons Enterprises, Inc. ESOT.	00000	26-3682958				Investors V	I. LLC	DE	NIA	LLC	Ownership	100.0	SEI ESOT	N	
	' ´ .							,			GC Deferred Compensation I,	· '				
00000	Sammons Enterprises, Inc. ESOT.	00000					Pilara Lote:		DE	NIA	LLC	Ownership	100.0	SET ESOT	N	
								uggenheim Feeder			GC Deferred Compensation I,					
00000	Sammons Enterprises, Inc. ESOT.	00000	20-5433411	.			Fund, LLC		DE	NIA	LLC	Ownership	29.2	SEI ESOT	N	
00000		00000	00 5400444					uggenheim Feeder	55			l.,		051 5007		
00000	Sammons Enterprises, Inc. ESOT.	00000	20 - 5433411 77 - 0709769				Fund, LLC		DEDE.	NIA	Guggenheim Partners, LLC	Management		SEI ESOTSEI ESOT	N	
00000	Sammons Enterprises, Inc. ESOT. Sammons Enterprises, Inc. ESOT.	00000	77 - 0709769				Liberty Ham	pshire Holdings, LLO pshire Holdings, LLO		NIA NIA	Guggenheim Capital, LLC	Ownership Management	99.3	SET ESOT	NN	
00000	Janinons Litterprises, inc. Loui.	00000	11-0109109					Treasury Services.	DL	N 1 A	Liberty Hampshire Holdings,	manayement		. OLI LOUI	JN	
00000	Sammons Enterprises, Inc. ESOT	00000	45-3935220				III C	Trododry ourvious,	DE	NIA	III C	Ownership	100_0	SEI ESOT	N	
							The Liberty	Hampshire Company,			Guggenheim Treasury Services,					
00000	Sammons Enterprises, Inc. ESOT.	00000	36-4068485				LLC		DE	N I A	LLC	Ownership	100.0	SET ESOT	N	
	·										The Liberty Hampshire					
00000	Sammons Enterprises, Inc. ESOT.	00000	13-4074350					Company, LLC	DE	NIA	Company, LĹC	Ownership	100.0	SEI ESOT	N	
			10 0057070				Chelsea Cre	ek Capital Company,	5.5		The Liberty Hampshire		400.0	051 5007		
00000	Sammons Enterprises, Inc. ESOT.	00000	13-3957679				LLC		DE	NIA	Company, LLC	Ownership	100.0	SEI ESOT	N	
00000	Sammons Enterprises, Inc. ESOT	00000					Jacmino Acc	et Funding Limited	CYM	NIA	The Liberty Hampshire Company, LLC	Ownership	100.0	SET ESOT	N	
00000	, Janiinona Liiterpriaea, 1116. E301.	00000		1				ng Capital Company,		N I W	The Liberty Hampshire	10411619111h	100.0	ULI LUVI	JN	
00000	Sammons Enterprises, Inc. ESOT.	00000	13-3957675				III C	ing oup ital oumpaily,	DE	NIA	Company, LLC	Ownership	100 0	SEI ESOT	N	
00000	- Commons Enterprisos, 1110. E001.	00000	10 0001010				Kips Bay Car	pital Company #1,			The Liberty Hampshire	σπιστοιτιρ		02.1 2001		
00000	Sammons Enterprises, Inc. ESOT.	00000	98 - 1362987	l			ILLC	r	CYM	NIA	Company LLC	Ownership	100 . 0	SEI ESOT	N	
							Kips Bay Car	pital Company #2,			The Liberty Hampshire	· '				
00000	Sammons Enterprises, Inc. ESOT.	00000	98-1363646				LLC		CYM	NIA	Company, LĹC	Ownership	100.0	SEI ESOT	N	
							Kips Bay Cap	pital Company #3,			The Liberty Hampshire					
00000	Sammons Enterprises, Inc. ESOT.	00000	98-1363881				LLLC		CYM	NIA	Company, LLC	Ownership	100.0	SEI ESOT	N	
00000		00000	00 4004407				Kips Bay Ca	pital Company #4,	0.///		The Liberty Hampshire		400.0	051 5007		
00000	Sammons Enterprises, Inc. ESOT.	00000	98 - 1364107	-			LLC	-: tal Camana #F	CYM	NIA	Company, LLC	Ownership	100.0	SEI ESOT	N	
00000	Sammons Enterprises, Inc. ESOT.	00000	98 - 1364203				IKIPS Bay Cap	pital Company #5,	CYM	NIA	The Liberty Hampshire Company. LLC	Ownership	100 0	SEI ESOT	N.I	
00000	Janinons Enterprises, Inc. ESUL	00000	30 - 1304ZU3				Guagenheim	Treasury Services		N I A	The Liberty Hampshire	Ownersiiih	100.0	OLI EOUI	JN	
00000	Sammons Enterprises, Inc. ESOT.	00000	98-0519573				Internation		CYM	NIA	Company, LLC	Ownership	100 0	SEI ESOT	N	
	Joannano Entorprisos, Inc. Loui.	00000	00 00 1001 0				4 micornacioni	a: £:::::::::::::::::::::::::::::::::::		······	Tomparty, LLO	ν πιιοι σιτιρ	100.0	UL   LUU	JN	

## 53.27

1	2	3	4	5	6	7	8	9	10	11	12	13	14	15	16
						Name of					Type of Control				
						Securities Exchange if			Relationship		(Ownership, Board,	If Control is		Is an SCA	
		NAIC				Publicly	Names of		to		Management,	Ownership		Filing	
Group		Company	ID	Federal		Traded (U.S. or	Parent, Subsidiaries	Domiciliary		Directly Controlled by	Attorney-in-Fact,	Provide	Ultimate Controlling	Required?	
Code	Group Name	Code	Number	RSSD	CIK	International)	Or Affiliates	Location	Entity	(Name of Entity/Person)			Entity(ies)/Person(s)		*
	·					•	Guggenheim Treasury Services		•	Guggenheim Treasury Services			*	, ,	
00000	Sammons Enterprises, Inc. ESOT.	00000	98 - 1231174				(Europe) Limited	GBR	NIA	International Limited	Ownership	100.0	SEI ESOT	N	
00000		00000	74 0070000				Moore's Creek Capital	55		The Liberty Hampshire		400.0	051 5007		
00000	Sammons Enterprises, Inc. ESOT.	00000	71-0978028				Corporation	DE	NIA	Company, LLC	Ownership	100.0	SEI ESOT	N	
00000	Sammons Enterprises, Inc. ESOT.	00000					Forrestal Portfolios LLC	DF	NIA	Moore's Creek Capital Corporation	Ownership	100 0	SEI ESOT	l N	
00000	Sallillons Litterprises, Inc. LSUI.	00000					The Liberty Hampshire Capital	DL	N I A	The Liberty Hampshire	Owner Sirrp	100.0	OLI LOUI	N	
00000	Sammons Enterprises, Inc. ESOT.	00000	26-2310174				Company, LLC.	DE	NIA	Company, LLC	Ownership.	100.0	SEI ESOT	l N	
							Guggenheim Treasury Services			The Liberty Hampshire					
00000	Sammons Enterprises, Inc. ESOT.	00000	13-3959215				Corporation (N.Y.)	DE	NIA	Company, LLC	Ownership	100.0	SEI ESOT	N	
							Bennington Stark Capital			The Liberty Hampshire				ll	
00000	Sammons Enterprises, Inc. ESOT.	00000	26-2826279				Company, LLC	DE	NIA	Company, LLC	Ownership	100.0	SEI ESOT	N	
00000	Sammons Enterprises, Inc. ESOT.	00000	46-2847694				Bound Brook Capital Corporation.	DE	NIA	The Liberty Hampshire Company, LLC	Ownership	100 0	SET ESOT.	l N	
00000	Saminons Litterprises, Inc. LSUI.	00000	40-204/094				Cedar Springs Capital Company,		N I A	The Liberty Hampshire	Owner Sirip	100.0	OLI LOUI	]JN	
00000	Sammons Enterprises, Inc. ESOT.	00000	42-1548166				LLC	DE	NIA	Company, LLC	Ownership	100.0	SEI ESOT	N N	
										Cedar Springs Capital					
00000	Sammons Enterprises, Inc. ESOT.	00000					Cedar Springs (Cayman) Ltd	CYM	NIA	Company, LLC	Ownership	100.0	SEI ESOT	N	
							Concord Minutemen Capital	25		The Liberty Hampshire		400.0	051 5007	ll	
00000	Sammons Enterprises, Inc. ESOT.	00000	36-4203696				Company, LLC	DE	NIA	Company, LLC	Ownership	100.0	SEI ESOT	N	
00000	Sammons Enterprises, Inc. ESOT.	00000	13-4033531				Crown Point Capital Company,	DE	NIA	The Liberty Hampshire Company, LLC	Ownership	100 0	SEI ESOT.	l N	
00000	Samillons Enterprises, mc. Eson.	00000	10-4000001						N I //	The Liberty Hampshire	Owner 3111p	100.0	OL1 L001		
00000	Sammons Enterprises, Inc. ESOT.	00000	20-0240846				Legacy Capital Company, LLC	DE	NIA	Company, LLC	Ownership	100.0	SEI ESOT	N	
										The Liberty Hampshire	'				
00000	Sammons Enterprises, Inc. ESOT.	00000	13-4074348				Optimus Funding Company, LLC	DE	NIA	Company, LĹC	Ownership	100.0	SEI ESOT	N	
00000	0	00000					Dide Ciald Foodier Comment	DE		The Liberty Hampshire	0	400.0	051 5007	l N	
00000	Sammons Enterprises, Inc. ESOT.	00000					Ridgefield Funding Company, LLC Thomas Creek Capital	DE	NIA	Company, LLC The Liberty Hampshire	Ownership	100.0	SEI ESOT	N	
00000	Sammons Enterprises, Inc. ESOT.	00000	46-2685787				Corporation	DE	NIA	Company, LLC	Ownership	100 0	SEL ESOT	l N	
00000	Commissions Enterprises, me. 2001.	00000	2000/0/				Valcour Bay Capital Company,			The Liberty Hampshire	0 #1101 5111 p				
00000	Sammons Enterprises, Inc. ESOT.	00000	20-4313228				LLC	DE	NIA	Company, LĹC.	Ownership	100.0	SEI ESOT	N	
							White Plains Capital Company,			The Liberty Hampshire				ll	
00000	Sammons Enterprises, Inc. ESOT.	00000					LLC	DE	NIA	Company, LLC	Ownership	100.0	SEI ESOT	N	
00000	Sammone Enterprises Inc. FOOT	00000	26-0419808				GIFS Capital Company, LLC	CYM	NIA	The Liberty Hampshire Company, LLC	Ownerchin	100 0	SEI ESOT	NI NI	
00000	Sammons Enterprises, Inc. ESOT.	UUUUU	20-0419000				Ton S Capital Company, LLC	NI IVI		The Liberty Hampshire	Ownership	100.0	JULI EUUI	N	
00000	Sammons Enterprises, Inc. ESOT.	00000	98-1374616				GIFMS Capital Company, LLC	CYM	NIA	Company, LLC	Ownership.	99 5	SEI ESOT	N	
00000	Sammons Enterprises, Inc. ESOT.	00000	98 - 1374616				GIFMS Capital Company, LLC	CYM		Guggenheim Manager, Inc	Management		SET ESOT	N	
	' '			"			Blanford Capital Company #1,								
00000	Sammons Enterprises, Inc. ESOT.	00000	98 - 1408448	.			LLC.	CYM	NIA	GIFMS Capital Company, LLC	Ownership	100.0	SEI ESOT	N	
00000	0	00000	00 4400440				Blanford Capital Company #2,	OVM		OLEMO OSSISTA OSSISTA DA	0	400.0	051 5007		
00000	Sammons Enterprises, Inc. ESOT.	UUUUU	98 - 1420448				LLC  Blanford Capital Company #3,	CYM	NIA	GIFMS Capital Company, LLC	Ownership	100.0	SEI ESOT	N	
00000	Sammons Enterprises, Inc. ESOT.	00000	98-1420464				TITC	CYM	NIA	GIFMS Capital Company, LLC	Ownershin	100 0	SEI ESOT.	N	
00000	Commons Enterprises, Inc. Edit.	00000					Blanford Capital Company #4,			on mo dapitar dompany, Etd	οπιωτοιτιμ	100.0	OL1 L001	IN	
00000	Sammons Enterprises, Inc. ESOT_	00000	98-1425479	<u> </u>			LLC	CYM	NIA	GIFMS Capital Company, LLC	Ownership	100.0	SEI ESOT	N	

# 53.28

							1		10			- 40		45 1	
1	2	3	4	5	6	7 Name of Securities	8	9	10	11	12 Type of Control (Ownership,	13	14	15	16
						Exchange if			Relationship		Board,	If Control is		Is an SCA	
		NAIC				Publicly	Names of		to	5 6	Management,	Ownership		Filing	
Group Code	Group Name	Company Code	ID Number	Federal RSSD	CIK	Traded (U.S. or International)	Parent, Subsidiaries Or Affiliates	Domiciliary Location	Reporting Entity	Directly Controlled by (Name of Entity/Person)	Attorney-in-Fact, Influence, Other)	Provide Percentage	Ultimate Controlling Entity(ies)/Person(s)	Required? (Y/N)	*
0000	,			TROOD	Oiit	mornationary	Blanford Capital Company #5,		Linkly	(Name of Emaly) erecity	milderice, ethory		, , ,	(1/11)	-
00000	Sammons Enterprises, Inc. ESOT.	00000	98 - 1425486				LLC	CYM	NIA	GIFMS Capital Company, LLC	Ownership	100.0	SET ESOT	N	
00000	Sammons Enterprises, Inc. ESOT.	00000	98 - 1442968				Blanford Capital Company #6, LLC	CYM	NIA	GIFMS Capital Company, LLC	Ownership	100.0	SEI ESOT	N	
00000	Sammons Enterprises, Inc. ESOT.	00000	98-1447231				Blanford Capital Company #7, LLC	CYM	NIA	GIFMS Capital Company, LLC	Ownership	100.0	SEI ESOT	N	
00000		00000	00 4457000				Blanford Capital Company #8,	OVM				400.0	051 5007		
00000	Sammons Enterprises, Inc. ESOT.	00000	98 - 1457600				Blanford Capital Company #9,	CYM	NIA	GIFMS Capital Company, LLC	Ownership	100.0	SEI ESOT	]N	
00000	Sammons Enterprises, Inc. ESOT.	00000	98 - 1458988				LLCBlanford Capital Company #10.	CYM	NIA	GIFMS Capital Company, LLC	Ownership	100.0	SEI ESOT	N	
00000	Sammons Enterprises, Inc. ESOT.	00000	98 - 1458993				LLC	CYM	NIA	GIFMS Capital Company, LLC	Ownership	100.0	SEI ESOT		
00000	Sammons Enterprises, Inc. ESOT.	00000	98-1471119				Blanford Capital Company #11,	CYM	NIA	GIFMS Capital Company, LLC	Ownership	100.0	SEI ESOT	N	
00000	Sammons Enterprises, Inc. ESOT.	00000	98 - 1471189				Blanford Capital Company #12,	CYM	NIA	GIFMS Capital Company, LLC	Ownership	100.0	SEI ESOT	N	
00000	Sammons Enterprises, Inc. ESOT.	00000	98-1471178				Blanford Capital Company #13, LLC	CYM	NIA	GIFMS Capital Company, LLC	Ownership	100.0	SEI ESOT	N	
00000	Sammons Enterprises, Inc. ESOT.	00000	98-1472672				Blanford Capital Company #14, LLC	CYM	NIA	GIFMS Capital Company, LLC	Ownership	100.0	SEI ESOT	N	
00000	Sammons Enterprises, Inc. ESOT.	00000	98-1473165				Blanford Capital Company #15, LLC	CYM	NIA	GIFMS Capital Company, LLC	Ownership	100.0	SEI ESOT	N	
00000	Sammons Enterprises, Inc. ESOT.	00000	98 - 1473196				Blanford Capital Company #16, LLC.	CYM	NIA	GIFMS Capital Company, LLC	Ownership	100.0	SEI ESOT	N	
00000	Sammons Enterprises, Inc. ESOT.	00000	98 <b>-</b> 1484583				Blanford Capital Company #17, LLC	CYM	NIA	GIFMS Capital Company, LLC	Ownership	100.0	SEI ESOT	N	
00000	Sammons Enterprises, Inc. ESOT.	00000	98 - 1485538				Blanford Capital Company #18, LLC	CYM	NIA	GIFMS Capital Company, LLC	Ownership	100.0	SEI ESOT	N	
00000	Sammons Enterprises, Inc. ESOT.	00000	98 - 1486468				Blanford Capital Company #19, LLC.	CYM.	NIA	GIFMS Capital Company, LLC	Ownership	100.0	SEI ESOT	N	
00000	Sammons Enterprises, Inc. ESOT.	00000	98-1506701				Blanford Capital Company #20, LLC	CYM	NIA	GIFMS Capital Company, LLC	Ownership	100.0	SEI ESOT	NN	
00000	Sammons Enterprises, Inc. ESOT.		98-1506708				Blanford Capital Company #21, LLC	CYM	NIA	GIFMS Capital Company, LLC	Ownership.		SEI ESOT.	N.	
00000	Sammons Enterprises, Inc. ESOT.		98-1508270				Blanford Capital Company #22, LLC	CYM	NIA	GIFMS Capital Company, LLC	Ownership.		SEI ESOT	N	
00000	Sammons Enterprises, Inc. ESOT.		98 - 1523545				Blanford Capital Company #23, LLC	CYM	NIA	GIFMS Capital Company, LLC	Ownership.		SEI ESOT	N	
00000	Sammons Enterprises, Inc. ESOT.		98-1523557				Blanford Capital Company #24,	CYM	NIA	GIFMS Capital Company, LLC	Ownership.		SET ESOT	N	
	' '						Blanford Capital Company #25,				,				
00000	Sammons Enterprises, Inc. ESOT.	00000	98 - 1523592	-			LLC	CYM DF	NIA	GIFMS Capital Company, LLC	Ownership		SEI ESOT	N	
00000	Sammons Enterprises, Inc. ESOT.						GIFM Holdings Trust Saratoga Springs Capital		NIA	GIFS Capital Company, LLC	Ownership			]N	
00000	Sammons Enterprises, Inc. ESOT.						Company, LLC	DE	NIA	GIFS Capital Company, LLC	Ownership	100.0	SEI ESOT	N	
00000	Sammons Enterprises, Inc. ESOT.	UUUUU		4			Saratoga (Cayman), Ltd	UYWI	NIA	GIFS Capital Company, LLC	Ownership	100.0	DE1 E301	N	

1	2	3	4	5	6	7	8	9	10	11	12	13	14	15	16
						Name of					Type of Control				
						Securities					(Ownership,				
						Exchange if			Relationship		Board,	If Control is		Is an SCA	
		NAIC				Publicly	Names of		to		Management,	Ownership		Filing	
Group		Company	ID	Federal		Traded (U.S. or				Directly Controlled by	Attorney-in-Fact,		Ultimate Controlling		
Code	Group Name	Code	Number	RSSD	CIK	International)	Or Affiliates	Location	Entity	(Name of Entity/Person)	Influence, Other)	Percentage	Entity(ies)/Person(s)	(Y/N)	*
							Sandy Point Capital Company,								
00000	Sammons Enterprises, Inc. ESOT.	00000					LLC	DE	NIA	GIFS Capital Company, LLC	Ownership	100.0	SEI ESOT	N	
							Lexington Parker Capital			The Liberty Hampshire					
00000	Sammons Enterprises, Inc. ESOT.	00000	36-4145892				Company, L.L.C.	DE	NIA	Company, LLC	Ownership	100.0	SEI ESOT	N	
	5						Great Bridge Capital Company,	==		The Liberty Hampshire			051 5007	ا ا	
00000	Sammons Enterprises, Inc. ESOT.	00000					LLC	DE	NIA	Company, LLC	Ownership	100.0	SEI ESOT	N	
00000		00000					Washington Lee Capital Company,	55		The Liberty Hampshire		400.0	051 5007		
00000	Sammons Enterprises, Inc. ESOT.	00000					LLU.	DE	NIA	Company, LLC	Ownership	100.0	SEI ESOT	N	
00000	Commons Fatanasiana Inc. FCOT	00000					Relationship Funding (Cayman)	CYM	ALL A	The Liberty Hampshire	O	100.0	051 5007	N.	
00000	Sammons Enterprises, Inc. ESOT.	00000					LIU.	CYM	NIA	Company, LLC	Ownership	100.0	SEI ESOT	N	
00000	Commono Entornricos Inc. FCOT	00000	75-2738314				Sammons Distribution Holdings,	DE	NIA	Consolidated Investment	.Ownership	100.0	SET ESOT	N.	
00000	Sammons Enterprises, Inc. ESOT.	00000	13-2130314				Inc	DE	N I A	Services, IncSammons Distribution	Townership	100.0	DE1 E301	N	
00000	Sammons Enterprises, Inc. ESOT.	00000	75-0155260				Sammons BW. Inc.	DE	NIA		.Ownership	100.0	SEI ESOT	N	
00000	Janimons Litterprises, inc. Loui.	00000	7.5-0.155200				Janiiii0115 DW , 1116	⊔∟	N I A	Holdings, Inc Consolidated Investment	Towner strip	1	OLI LOUI	JN	
00000	Sammons Enterprises, Inc. ESOT.	00000	75-2766700				Parkway Mortgage, Inc	DE	NIA	Services, Inc.	Ownership	100 0	SEI ESOT	N	
00000	Joannions Enterprises, Inc. Loui.	00000	13-2100133				l arkway mortgage, inc	⊅∟		1 001 11003, 1110	. Owner strip	1100.0	JULI LOUI	JN	
								[							
		1												1	
														1	
														1	
														1	
														[	
														1	
	1						1								

Asterisk	Explanation

### Š

## **SCHEDULE Y**

## PART 2 - SUMMARY OF INSURER'S TRANSACTIONS WITH ANY AFFILIATES

1	2	3	4	5	6	7	8	9	10	11	12	13
					Purchases, Sales or	Income/						Dainanna
					Exchanges of	(Disbursements) Incurred in						Reinsurance Recoverable/
					Loans, Securities,	Connection with		Income/		Any Other Material		(Payable) on
					Real	Guarantees or		(Disbursements)		Activity Not in the		Losses and/or
NAIC					Estate, Mortgage	Undertakings for the	Management	Incurred Under		Ordinary Course of		Reserve
Company	ID		Shareholder	Capital	Loans or Other	Benefit of any	Agreements and	Reinsurance		the Insurer's		Credit
Code	Number	Names of Insurers and Parent, Subsidiaries or Affiliates	Dividends	Contributions	Investments	Affiliate(s)	Service Contracts	Agreements	*	Business	Totals	Taken/(Liability)
	46 - 0441748 46 - 0164570	SAMMONS FINANCIAL GROUP, INC	205, 109, 205	(375,000,000) 361,000,000	ļ				·		(169,890,795) 155,890,795	4 240 005 500
66044 66974	36-2428931	MIDLAND NATIONAL LIFE INSURANCE COMPANY NORTH AMERICAN CO FOR LIFE & HEALTH INS	[(205, 109,205)	301,000,000					+		100,090,790	3 321 373 001
00000	27 -4013872	MNL RE		14,000,000					·		14,000,000	1,346,985,528 3,321,373,991 (2,326,726,522)
00000	61-1583842	I SOLBERG RE		14,000,000					1			(936,980,439)
	27 - 1454227	GLAC HOIdings, LLC. GUGGENHEIM LIFE AND ANNUITY COMPANY.	21,250,000						I		21,250,000	, , ,
83607	43-1380564	GUGGENHEIM ĽIFE AND ANNUITY COMPANY	(20,500,000)						ļ		(20,500,000)	(675,732,986)
15691	47 - 3023521	CLEAR SPRING LIFE INSURANCE COMPANY. PLIC Holdings, LLC. CANAL RE	(4.500.000)						ļ		(4.500.000)	(149,377,574)
	27 - 4333580	PLIC Holdings, LLC	3,750,000						ļ		3,750,000	/570 544 000
	84-3081181	CANAL RE							·			(579,541,998)
									+			
									†			
									I			
									ļ			
									ļ			
									·			
									·			
									†			
									1			
									ļ			
									ļ			
									·			
									†			
									†			
									1			
									ļ			
									ļ			
									ļ			
									·			
									†			
									†	<u> </u>		
									I			
									ļ			
									ļ			
0000000	O t   T - t - !								7000			
9999999	Control Totals		1		I				XXX			

### SUPPLEMENTAL EXHIBITS AND SCHEDULES INTERROGATORIES

The following supplemental reports are required to be filed as part of your statement filing unless specifically waived by the domiciliary state. However, in the event that your domiciliary state waives the filing requirement, your response of **WAIVED** to the specific interrogatory will be accepted in lieu of filing a "NONE" report and a bar code will be printed below. If the supplement is required of your company but is not being filed for whatever reason enter **SEE EXPLANATION** and provide an explanation following the interrogatory questions.

Responses

	MARCH FILING	<u>rtesponses</u>
1.	Will the Supplemental Compensation Exhibit be filed with the state of domicile by March 1?	YES
2.	Will the confidential Risk-based Capital Report be filed with the NAIC by March 1?	SEE EXPLANATION
3.	Will the confidential Risk-based Capital Report be filed with the state of domicile, if required, by March 1?	YES
4.	Will an actuarial opinion be filed by March 1?	YES
	APRIL FILING	
5.	Will Management's Discussion and Analysis be filed by April 1?	YES
6.	Will the Life, Health & Annuity Guaranty Association Model Act Assessment Base Reconciliation Exhibit be filed with the state of domicile and the NAIC by April 1? (Not applicable to fraternal benefit societies)	SEE EXPLANATION
7.	Will the Adjustments to the Life, Health & Annuity Guaranty Association Model Act Assessment Base Reconciliation Exhibit (if required) be filed with the state of domicile and the NAIC by April 1? (Not applicable to fraternal benefit societies)	SEE EXPLANATION
8.	Will the Supplemental Investment Risks Interrogatories be filed by April 1?	YES
	JUNE FILING	
9.	Will an audited financial report be filed by June 1?	YES
10	Well A country to the total of Our life of the first the state of dentities and also transically with the NAIO by June 40	SEE EXPLANATION
10		SEE EAPLANATION
	AUGUST FILING	
11.	Will the regulator-only (non-public) Communication of Internal Control Related Matters Noted in Audit be filed with the state of domicile and electronically with the NAIC (as a regulator-only non-public document) by August 1?	SEE EXPLANATION
Howeve accepte	owing supplemental reports are required to be filed as part of your annual statement filing if your company is engaged in the type of business co er, in the event that your company does not transact the type of business for which the special report must be filed, your response of NO to the set in lieu of filing a "NONE" report and a bar code will be printed below. If the supplement is required of your company but is not being filed for water and provide an explanation following the interrogatory questions.	pecific interrogatory will be
	MARCH FILING	
12.	Will Schedule SIS (Stockholder Information Supplement) be filed with the state of domicile by March 1? (Not applicable to fraternal benefit	
		SEE EXPLANATION
13.	Will the Medicare Supplement Insurance Experience Exhibit be filed with the state of domicile and the NAIC by March 1?	NO
14.	Will the Trusteed Surplus Statement be filed with the state of domicile and the NAIC by March 1?	NO
15.	Will the actuarial opinion on participating and non-participating policies as required in Interrogatories 1 and 2 to Exhibit 5 be filed with the state of domicile and electronically with the NAIC by March 1?	NO
16.	Will the actuarial opinion on non-guaranteed elements as required in interrogatory #3 to Exhibit 5 be filed with the state of domicile and electronically with the NAIC by March 1?	NO
17.	Will the actuarial opinion on X-Factors be filed with the state of domicile and electronically with the NAIC by March 1?	YES
18.	Will the actuarial opinion on Separate Accounts Funding Guaranteed Minimum Benefit be filed with the state of domicile and electronically with the NAIC by March 1?	NO
19.	Will the actuarial opinion on Synthetic Guaranteed Investment Contracts be filed with the state of domicile and electronically with the NAIC by March 1?	NO
20.	Will the Reasonableness of Assumptions Certification required by Actuarial Guideline XXXV be filed with the state of domicile and electronically with the NAIC by March 1?	NO
21.	Will the Reasonableness and Consistency of Assumptions Certification required by Actuarial Guideline XXXV be filed with the state of domicile and electronically with the NAIC by March 1?	NO
22.	Will the Reasonableness of Assumptions Certification for Implied Guaranteed Rate Method required by Actuarial Guideline XXXVI be filed with the state of domicile and electronically with the NAIC by March 1?	NO
23.	Will the Reasonableness and Consistency of Assumptions Certification required by Actuarial Guideline XXXVI (Updated Average Market Value) be filed with the state of domicile and electronically with the NAIC by March 1?	NO
24.	Will the Reasonableness and Consistency of Assumptions Certification required by Actuarial Guideline XXXVI (Updated Market Value) be filed with the state of domicile and electronically with the NAIC by March 1?	NO
25.	Will the C-3 RBC Certifications required under C-3 Phase I be filed with the state of domicile and electronically with the NAIC by March 1?	NO


## SUPPLEMENTAL EXHIBITS AND SCHEDULES INTERROGATORIES

26.	Will the C-3 RBC Certifications required under C-3 Phase II be filed with the state of domicile and electronically with the NAIC by March 1?	NO
27.	Will the Actuarial Certifications Related to Annuity Nonforfeiture Ongoing Compliance for Equity Indexed Annuities be filed with the state of domicile and electronically with the NAIC by March 1?	NO
28.	Will the actuarial opinion required by the Modified Guaranteed Annuity Model Regulation be filed with the state of domicile and electronically with the NAIC by March 1?	NO
33	Will the Actuarial Certification regarding the use of 2001 Preferred Class Tables required by the Model Regulation Permitting the Recognition of Preferred Mortality Tables for Use in Determining Minimum Reserve Liabilities be filed with the state of domicile and electronically with the NAIC by March 1?	N0
34.	Will the Workers' Compensation Carve-Out Supplement be filed by March 1? (Not applicable to fraternal benefit societies)	NO
35.	Will Supplemental Schedule O be filed with the state of domicile and the NAIC by March 1?	NO
36.	Will the Medicare Part D Coverage Supplement be filed with the state of domicile and the NAIC by March 1?	NO
37.	Will an approval from the reporting entity's state of domicile for relief related to the five-year rotation requirement for lead audit partner be filed electronically with the NAIC by March 1?	NO
38.		N0
39.	Will an approval from the reporting entity's state of domicile for relief related to the Requirements for Audit Committees be filed electronically with the NAIC by March 1?	NO
40.	Will the VM-20 Reserves Supplement be filed with the state of domicile and the NAIC by March 1?	NO
	APRIL FILING	
41.	Will the confidential Regulatory Asset Adequacy Issues Summary (RAAIS) required by the Valuation Manual be filed with the state of domicile by April 1?	N0
42.	Will the Long-Term Care Experience Reporting Forms be filed with the state of domicile and the NAIC by April 1?	NO
43.	Will the Credit Insurance Experience Exhibit be filed with the state of domicile and the NAIC by April 1? (Not applicable to fraternal benefit societies)	N0
44.	Will the Accident and Health Policy Experience Exhibit be filed by April 1?	NO
45.	Will the Supplemental Health Care Exhibit (Parts 1, 2 and 3) be filed with the state of domicile and the NAIC by April 1?	NO
46.	Will the regulator only (non-public) Supplemental Health Care Exhibit's Allocation Report be filed with the state of domicile and the NAIC by April 1?	N0
47.	Will the confidential Actuarial Memorandum required by Actuarial Guideline XXXVIII 8D be filed with the state of domicile by April 30?	NO
48.	Will the Supplemental Term and Universal Life Insurance Reinsurance Exhibit be filed with the state of domicile and the NAIC by April 1?	NO
49.	Will the Variable Annuities Supplement be filed with the state of domicile and the NAIC by April 1?	NO
50.	Will the confidential Executive Summary of the PBR Actuarial Report be filed with the state of domicile by April 1?	NO
51.	Will the confidential Life Summary of the PBR Actuarial Report be filed with the state of domicile by April 1?	NO
52.	Will the confidential Variable Annuities Summary of the PBR Actuarial Report be filed with the state of domicile by April 1?	N0
	AUGUST FILING	
53.	Will Management's Report of Internal Control Over Financial Reporting be filed with the state of domicile by August 1?	YES
Explan	ation:	
2.As a	captive reinsurer domiciled in lowa, the Company is not required to file any financial statements (including RBC) with the NAIC.	
6.Exhil	oit will be filed in lowa, but not with the NAIC.	
7.Exhil	oit will be filed in lowa, but not with the NAIC.	
10.Let	ter will be filed with lowa, but not with the NAIC.	
11.Does	s not meet threshold.	


Bar code:

12.100% owned and controlled by one stockholder, therefore none of the disclosures in schedule SIS are relevant.

### SUPPLEMENTAL EXHIBITS AND SCHEDULES INTERROGATORIES



### SUPPLEMENTAL EXHIBITS AND SCHEDULES INTERROGATORIES



## **OVERFLOW PAGE FOR WRITE-INS**

## **SUMMARY INVESTMENT SCHEDULE**

		1144	-tm-cut	COLLEGE			
		Gross Inves Holding			Admitted Assets in the Annual S		
		1	2 Percentage of Column 1		4 Securities Lending Reinvested Collateral	5 Total (Col. 3+4)	6 Percentage of Column 5
	Investment Categories	Amount	Line 13	Amount	Amount	Amount	Line 13
1.	Long-Term Bonds (Schedule D, Part 1):						
	1.01 U.S. governments			31,943,726		31,943,726	36 .944
	1.02 All other governments			i i			-
	1.03 U.S. states, territories and possessions, etc. guaranteed						
	1.04 U.S. political subdivisions of states, territories, and possessions, guaranteed						
	1.05 U.S. special revenue and special assessment obligations, etc. non-guaranteed	28 809 290	33 319	28 809 290		28 809 290	33.319
	1.06 Industrial and miscellaneous					10,266,203	1
	1.07 Hybrid securities			1		10,200,200	
	1.08 Parent, subsidiaries and affiliates			1			
	1.09 SVO identified funds			1		I	
	1.10 Unaffiliated bank loans						
	1.11 Total long-term bonds		i	1 1			
2	Preferred stocks (Schedule D, Part 2, Section 1):		02 . 100				02 . 130
۷.	,						
	2.01 Industrial and miscellaneous (Unaffiliated)		l	1 1		1	
	2.02 Parent, subsidiaries and affiliates			1			i
•	2.03 Total preferred stocks			l		-	·
3.	Common stocks (Schedule D, Part 2, Section 2):						
	3.01 Industrial and miscellaneous Publicly traded (Unaffiliated)						-
	3.02 Industrial and miscellaneous Other (Unaffiliated)		1	I I		1	-
	3.03 Parent, subsidiaries and affiliates Publicly traded			1		1	1
	3.04 Parent, subsidiaries and affiliates Other						
	3.05 Mutual funds						
	3.06 Unit investment trusts						
	3.07 Closed-end funds			ļ			-
	3.08 Total common stocks			ļ			
4.	Mortgage loans (Schedule B):						
	4.01 Farm mortgages						.
	4.02 Residential mortgages						
	4.03 Commercial mortgages						
	4.04 Mezzanine real estate loans						.
	4.05 Total valuation allowance						.
	4.06 Total mortgage loans						.
5.	Real estate (Schedule A):						
	5.01 Properties occupied by company						.
	5.02 Properties held for production of income						.
	5.04 Total real estate						
6.	Cash, cash equivalents and short-term investments:						
	6.01 Cash (Schedule E, Part 1)	3,946,706	4.564	3,946,706		3,946,706	4.564
	6.02 Cash equivalents (Schedule E, Part 2)		13.300	11,499,860		11,499,860	13.300
	6.03 Short-term investments (Schedule DA)						
	6.04 Total cash, cash equivalents and short-term investments		17 .864	1 1		15,446,567	17 .864
7.	Contract loans					1 ' '	
	Derivatives (Schedule DB)					l	
	Other invested assets (Schedule BA)			1			
	Receivables for securities			1 1			
	Securities Lending (Schedule DL, Part 1)			1	XXX	XXX	XXX
	Other invested assets (Page 2, Line 11)					7,777	
	Total invested assets	86,465,785	100.000	86,465,786		86,465,786	100.000

## SCHEDULE A – VERIFICATION BETWEEN YEARS

Real Estate

1.	Book/adjusted carrying value, December 31 of prior year.
2.	Cost of acquired:
	2.1 Actual cost at time of acquisition (Part 2, Column 6)
	2.2 Additional investment made after acquisition (Part 2, Column 9)
3.	Current year change in encumbrances:
	3.1 Totals, Part 1, Column 13
	3.2 Totals Part 3 Column 11
4.	Total gain (loss) on disposals, Part 3, Column 18  Deduct amounts received on disposals, Part 3, Column 15
5.	Deduct amounts received on disposals, Part 3, Column 15
6.	otal foreign exchange change in book/adjusted carrying vilus
	6.1 Totals, Part 1, Column 15
	6.2 Totals, Part 3, Column 13.
7.	Deduct current year's other-than-temporary impairment recognized:
	7.1 Totals, Part 1, Column 12
	7.2 Totals, Part 3, Column 10
8.	Deduct current year's depreciation:
	8.1 Totals, Part 1, Column 11
	8.2 Totals, Part 3, Column 9.
9.	Book/adjusted carrying value at the end of current period (Lines 1+2+3+4-5+6-7-8)
10.	Deduct total nonadmitted amounts
11.	Statement value at end of current period (Line 9 minus Line 10)

## **SCHEDULE B – VERIFICATION BETWEEN YEARS**

Mortgage Loans

1.	Book value/recorded investment excluding accrued interest, December 31 of prior year
2.	Cost of acquired:
	2.1 Actual cost at time of acquisition (Part 2, Column 7)
	2.2 Additional investment made after acquisition (Part 2, Column 8)
3.	Capitalized deferred interest and other:
	3.1 Totals, Part 1, Column 12
	3.2 Totals, Part 3, Column 11
4.	Accrual of discount
5	Unrealized valuation increase (decrease):
	5.1 Totals, Part 1, Column 9
	5.2 Totals, Part 3, Column 8
6.	5.1 Totals, Part 1, Column 9 5.2 Totals, Part 3, Column 8 Total gain (loss) on disposals, Part 3, Column 18.
7.	Deduct amounts received on disposals, Part 3, Column 15
8.	Deduct amortization of premium and mortgage interest points and commitment fees
9.	Total foreign exchange change in book value/recorded investment excluding accrued interest:
	9.1 Totals, Part 1, Column 13
	9.2 Totals, Part 3, Column 13
10.	
	10.1 Totals, Part 1, Column 11
	10.2 Totals, Part 3, Column 10
11.	Book value/recorded investment excluding accrued interest at end of current period (Lines 1+2+3+4+5+6-7-8+9-10)
12.	Total valuation allowance.
13.	Subtotal (Line 11 plus Line 12)
14.	Deduct total nonadmitted amounts
15.	Statement value of mortgages owned at end of current period (Line 13 minus Line 14)

### SCHEDULE BA - VERIFICATION BETWEEN YEARS

Other Long-Term Invested Assets

1.	Book/adjusted carrying value, December 31 of prior year
2.	Cost of acquired:
	2.1 Actual cost at time of acquisition (Part 2, Column 8)
	2.2 Additional investment made after acquisition (Part 2, Column 9)
3.	Capitalized deferred interest and other:
	3.1 Totals, Part 1, Column 16
	3.2 Totals, Part 3, Column 12
1	Accrual of discount
5.	
5.	Unrealized valuation increase (decrease):
	5.1 Totals, Part 1, Column 13
	5.2 Totals, Part 3, Column 9
6.	5.1 Totals, Part 1, Column 13 5.2 Totals, Part 3, Column 9 Total gain (loss) on disposals, Part 3, Column 19
7.	Deduct amounts received on disposals, Part 3, Column 16
8.	Deduct amortization of premium and depreciation
9.	Total foreign exchange change in book/adjusted carrying value:
	9.1 Totals, Part 1, Column 17
	9.2 Totals, Part 3, Column 14
10.	Deduct current year's other-than-temporary impairment recognized:
	10.1 Totals, Part 1, Column 15
	10.2 Totals, Part 3, Column 11
11.	Book/adjusted carrying value at end of current period (Lines 1+2+3+4+5+6-7-8+9-10).
12.	Deduct total nonadmitted amounts
13	Statement value at end of current period (Line 11 minus Line 12)

## **SCHEDULE D – VERIFICATION BETWEEN YEARS**

#### Bonds and Stocks

1.	Book/adjusted carrying value, December 31 of prior year	86,216,100
2.	Book/adjusted carrying value, December 31 of prior year	
3.		
4.	Unrealized valuation increase (decrease):	
	4.1 Part 1, Column 12	
	4.2 Part 2, Section 1, Column 15	
	4.3 Part 2, Section 2, Column 13	
	4.4 Part 4, Column 11	
5.		148,403
6.	Deduction consideration for bonds and stocks disposed of, Part 4, Column 7	15,017,227
7.	Deduct amortization of premium	604 , 943
8.	Total foreign exchange change in book/adjusted carrying value:	
	8.1 Part 1, Column 15	
	8.2 Part 2, Section 1, Column 19	
	8.3 Part 2, Section 2, Column 16	
	8.4 Part 4, Column 15	
9.	Deduct current year's other-than-temporary impairment recognized:	
	9.1 Part 1, Column 14	
	9.2 Part 2, Section 1, Column 17	
	9.3 Part 2, Section 2, Column 14. 9.4 Part 4, Column 13.	
	9.4 Part 4, Column 13	
10.	Total investment income recognized as a result of prepayment penalties and/or acceleration fees, Note 5Q, Line (2)	76 , 452
11.		
12.	Deduct total nonadmitted amounts	
13.	Statement value at end of current period (Line 11 minus Line 12)	

## **SCHEDULE D - SUMMARY BY COUNTRY**

	Lo	ng-Term Bonds and Stocks	OWNED December 31 of	Current Year		
			1	2	3	4
Description			Book/Adjusted Carrying Value	Fair Value	Actual Cost	Par Value of Bonds
BONDS	1	United States			34,892,558	31,160,000
Governments (including all obligations	2.	Canada				
quaranteed by governments)	3.	Other Countries				
g,	4.	Totals	31,943,726	36,935,795	34,892,558	31,160,000
U.S. States, Territories and Possessions						
(direct and guaranteed)	5.	Totals				
U.S. Political Subdivisions of States, Territories						
and Possessions (direct and guaranteed)	6.	Totals				
U.S. Special Revenue and Special Assessment						
Obligations and all Non-Guaranteed						
Obligations of Agencies and Authorities of						
Governments and their Political Subdivisions	7.		28,809,290	30,770,529	29,608,526	28,490,510
Industrial and Miscellaneous, SVO Identified	8.	United States	8,267,694	8,967,983	8,251,792	8,279,000
Funds, Unaffiliated Bank Loans and Hybrid	9.	Canada				
Securities (unaffiliated)	10.	Other Countries				
	11.	Totals	10,266,203	11,255,823	10,248,852	10,279,000
Parent, Subsidiaries and Affiliates	12.	Totals				
	13.	Total Bonds	71,019,219	78,962,147	74,749,936	69,929,510
PREFERRED STOCKS	14.	United States				
Industrial and Miscellaneous (unaffiliated)	15.	Canada				
	16.					
	17.	Totals				
Parent, Subsidiaries and Affiliates	18.	Totals				
	19.	Total Preferred Stocks				
COMMON STOCKS	20.	United States				
Industrial and Miscellaneous (unaffiliated)	21.	Canada				
	22.	Other Countries				
	23.	Totals				
Parent, Subsidiaries and Affiliates	24.	Totals				
	25.	Total Common Stocks				
	26.	Total Stocks				
	27.	<b>Total Bonds and Stocks</b>	71,019,219	78,962,147	74,749,936	

## **SCHEDULE D - PART 1A - SECTION 1**

Quality and Maturity Distribution of All Bonds Owned December 31, at Book/Adjusted Carrying Values by Major Types of Issues and NAIC Designations

	1	2	3	4	5	6	7	8	9	10	11	12
NAIC Designation	1 Year or Less	Over 1 Year Through 5 Years	Over 5 Years Through 10 Years	Over 10 Years Through 20 Years	Over 20 Years	No Maturity Date	Total Current Year	Col. 7 as a % of Line 11.7	Total from Col. 7 Prior Year	% From Col. 8 Prior Year	Total Publicly Traded	Total Privately Place (a)
1. U.S. Governments	1 1041 01 1653	U i cais	inough to rears	inough 20 Teals	O V C I 20 I 6013	Date	Juneau Teal	// OI LINE 11.7	i iioi i cai	i iloi i cai	Haded	(a)
1.1 NAIC 1	11,499,860	1,860,165	30,083,561			XXX	43,443,586	52.6	42,235,243	49.0	43,443,586	
1.2 NAIC 2			,,,,,,,,,,,,,,,,,,,,,,,,,,,,,,,,,,,,,,,			ХХХ						
1.3 NAIC 3						ХХХ						
1.4 NAIC 4						XXX						
1.5 NAIC 5						XXX						
1.6 NAIC 6						XXX						
1.7 Totals	11,499,860	1,860,165	30,083,561			XXX	43,443,586	52.6	42,235,243	49.0	43,443,586	
2. All Other Governments	,,	1,000,100	20,000,000				10,110,000		:=,===,=:=		,,	
2.1 NAIC 1						XXX						
2.2 NAIC 2						XXX						
2.3 NAIC 3						XXX						
2.4 NAIC 4						XXX						
2.5 NAIC 5						XXX						
2.6 NAIC 6						XXX						
2.7 Totals						XXX						
3. U.S. States, Territories ar	nd Possessions, etc., (	Guaranteed										
3.1 NAIC 1	i					XXX						
3.2 NAIC 2						XXX						
3.3 NAIC 3						XXX						
3.4 NAIC 4						XXX						
3.5 NAIC 5						XXX						
3.6 NAIC 6						XXX						
3.7 Totals						XXX						
U.S. Political Subdivisions	s of States. Territories	and Possessions. Gua	aranteed			7000						
4.1 NAIC 1	, 	1				XXX						
4.2 NAIC 2						XXX						
4.3 NAIC 3						XXX						
4.4 NAIC 4						XXX						
4.5 NAIC 5						XXX						
4.6 NAIC 6						XXX						
4.7 Totals						XXX						
5. U.S. Special Revenue & S	Special Assessment C	bligations, etc., Non-G	uaranteed									
5.1 NAIC 1	322,701	22,710,019	4,761,469			XXX	27 , 794 , 189	33.7	32,100,821	37.2	27 , 794 , 189	
5.2 NAIC 2		1,015,102				XXX	1,015,102	1.2	1,020,071	1.2	1,015,102	
5.3 NAIC 3		, , , , , , , , , , , , , , , , , , , ,				XXX			,020,077		,0.0,102	
5.4 NAIC 4						XXX						
5.5 NAIC 5						XXX						
5.6 NAIC 6						XXX						
5.7 Totals	322,701	23,725,121	4,761,469			XXX	28.809.291	34.9	33,120,892	38.4	28,809,291	

## SCHEDULE D - PART 1A - SECTION 1 (Continued) Quality and Maturity Distribution of All Bonds Owned December 31, at Book/Adjusted Carrying Values by Major Types of Issues and NAIC Designations

	1	2	3	4	5	6	7	8	9	10	11	12
NA 5 1 11		Over 1 Year Through	Over 5 Years	Over 10 Years	0 001/	No Maturity	Total	Col. 7 as a	Total from Col. 7	% From Col. 8	Total Publicly	Total Privately Place
NAIC Designation	1 Year or Less	5 Years	Through 10 Years	Through 20 Years	Over 20 Years	Date	Current Year	% of Line 11.7	Prior Year	Prior Year	Traded	(a)
6. Industrial and Miscellaneo	us (unaffiliated)	5,454,587				XXX	5,454,587	6.6	6,050,723	7.0	2 062 400	3,392,389
6.1 NAIC 1								6.6			2,062,198	
6.2 NAIC 2		4,811,615				XXXXXX	4,811,615	5.8	4,809,240	5.6	1,817,661	2,993,955
6.3 NAIC 3												
6.4 NAIC 4						XXX						-
6.5 NAIC 5						XXX						
6.6 NAIC 6		40.000.000				XXX	40.000.000	10.1	40.050.000	40.0	0.070.050	0.000.044
6.7 Totals		10,266,202				XXX	10,266,202	12.4	10,859,963	12.6	3,879,859	6,386,344
7. Hybrid Securities												
7.1 NAIC 1						XXX						
7.2 NAIC 2						XXX						
7.3 NAIC 3						XXX						
7.4 NAIC 4						XXX						
7.5 NAIC 5						XXX						
7.6 NAIC 6						XXX						
7.7 Totals						XXX						
8. Parent, Subsidiaries an	d Affiliates											
8.1 NAIC 1						XXX						
8.2 NAIC 2						XXX						
8.3 NAIC 3						XXX						
8.4 NAIC 4						XXX						
8.5 NAIC 5						XXX						
8.6 NAIC 6						XXX						
8.7 Totals						XXX						
9. SVO Identified Funds												
9.1 NAIC 1	XXX	XXX	XXX	XXX	XXX							
9.2 NAIC 2	XXX	XXX	ХХХ	XXX	XXX							
9.3 NAIC 3	XXX	XXX	ХХХ	XXX	XXX							
9.4 NAIC 4	XXX	ХХХ	ХХХ	XXX	ХХХ							
9.5 NAIC 5	XXX	XXX	XXX	XXX	XXX							
9.6 NAIC 6	XXX	XXX	XXX	XXX	XXX							
9.7 Totals	XXX	XXX	XXX	XXX	XXX							
10. Unaffiliated Bank Loans	,,,,,,	7///	7,777	7777	7///							
10.1 NAIC 1						XXX						
10.2 NAIC 2						XXX						
10.3 NAIC 3						XXX						
10.4 NAIC 4						XXX						<u> </u>
10.5 NAIC 5			<b></b>			XXX						
10.6 NAIC 6			1			XXX						<u> </u>
												+
10.7 Totals						XXX						

## SCHEDULE D - PART 1A - SECTION 1 (Continued) Quality and Maturity Distribution of All Ronds Owned December 31 at Rond/Adjusted Carrying Values by Major Types of Jesuse and MAIC Decimant

		Quality and	Maturity Distribution of	of All Bonds Owned De	cember 31, at Book/A	djusted Carrying Valu	es by Major Types of Is:	sues and NAIC Desigr	nations			
	1	2	3	4	5	6	7	8	9	10	11	12
		Over 1 Year Through	Over 5 Years	Over 10 Years		No Maturity	Total	Col. 7 as a	Total from Col. 7	% From Col. 8	Total Publicly	Total Privately Placed
NAIC Designation	1 Year or Less	5 Years	Through 10 Years	Through 20 Years	Over 20 Years	Date	Current Year	% of Line 11.7	Prior Year	Prior Year	Traded	(a)
11. Total Bonds Current Year												
11.1 NAIC 1	<sup>(d)</sup> 11,822,561	30,024,771	34,845,030				76,692,362	92.9	ХХХ	ХХХ	73,299,973	3,392,389
11.2 NAIC 2	(d)	5,826,717					5,826,717	7 .1	XXX	ХХХ	2,832,763	2,993,955
11.3 NAIC 3	(d)								XXX	XXX		
11.4 NAIC 4	(d)								ХХХ	XXX		
11.5 NAIC 5	(d)						(c)		ДХХХ	XXX		
11.6 NAIC 6	(d)						(c)		XXX	XXX		
11.7 Totals	11,822,561		34,845,030				(b)82,519,079	100.0	ХХХ	XXX	76,132,736	
11.8 Line 11.7 as a % of Col. 7	14.3	43.4	42.2				100.0	XXX	XXX	XXX	92.3	7.7
12. Total Bonds Prior Year												
12.1 NAIC 1	1,510,081	22,101,465	51,612,439	5,162,802			XXX	XXX	80,386,787	93.2	76,399,204	3,987,583
12.2 NAIC 2		5,829,311	, , , , , , , , , , , , , , , , , , ,	· · · · · ·			XXX	XXX	5,829,311	6.8	2,837,253	
12.3 NAIC 3							XXX	XXX				
12.4 NAIC 4							XXX	XXX				
12.5 NAIC 5							XXX	XXX	(c)			
12.6 NAIC 6							XXX	XXX	(c)			
12.7 Totals	1.510.081	27.930.776	51.612.439	5.162.802			XXX	XXX	(b) 86.216.098	100.0	79.236.457	6,979,641
12.8 Line 12.7 as a % of Col. 9	1.8	32.4	59.9	6.0			XXX	XXX	100.0	XXX	91.9	8.1
13. Total Publicly Traded Bonds												-
13.1 NAIC 1	11,822,561	26,632,382	34,845,030				73,299,973	88.8	76,399,204	88.6	73,299,973	XXX
13.2 NAIC 2		2,832,763					2.832.763	3.4	2,837,253	3.3	2,832,763	
13.3 NAIC 3		2,002,100					2,002,100					XXX
13.4 NAIC 4												XXX
13.5 NAIC 5												XXX
13.6 NAIC 6												XXX
13.7 Totals	11,822,561	29,465,145	34,845,030				76, 132, 736	92.3	79,236,457	.91.9	76,132,736	XXX
13.8 Line 13.7 as a % of Col. 7	15.5		45.8				100.0	XXX	XXX	XXX	100.0	XXX
13.9 Line 13.7 as a % of Line												
11.7, Col. 7, Section 11	14.3	35.7	42.2				92.3	XXX	XXX	XXX	92.3	XXX
14. Total Privately Placed												
Bonds												
14.1 NAIC 1		3,392,389					3,392,389	4.1	3,987,583	4.6	XXX	3,392,389
14.2 NAIC 2		2,993,955					2,993,955	3.6	2,992,058	3.5	XXX	2,993,955
14.3 NAIC 3									· · · · · · · · · · · · · · · · · · ·		XXX	
14.4 NAIC 4											XXX	
14.5 NAIC 5											XXX	
14.6 NAIC 6											XXX	
14.7 Totals		6,386,344					6,386,344	7.7	6,979,641	8.1	XXX	6,386,344
14.8 Line 14.7 as a % of Col. 7		100.0					100.0	XXX	XXX	XXX	XXX	100.0
14.9 Line 14.7 as a % of Line												
11.7, Col. 7, Section 11		7.7					7.7	XXX	XXX	XXX	XXX	7.7
	011	·····de CEO Dede 444 e		·								•

a) Includes	<b>\$</b> 6,386,3	44 freel <sup>,</sup>	v tradable under	SEC Rule	144 or qualified	for resale under	SEC Rule 144A.
-------------	-------------------	-----------------------	------------------	----------	------------------	------------------	----------------

## **SCHEDULE D - PART 1A - SECTION 2**

Vest or Less   Vest or Less   Trough Years   Trough Years   Trough Years   Trough Years   Trough Years   Trough Years   Trough Years   Trough Years   Trough Years   Trough Years   Trough Years   Trough Years   Trough Years   Trough Years   Trough Years   Trough Years   Trough Years   Trough Years   Trough Years   Trough Years   Trough Years   Trough Years   Trough Years   Trough Years   Trough Years   Trough Years   Trough Years   Trough Years   Trough Years   Trough Years   Trough Years   Trough Years   Trough Years   Trough Years   Trough Years   Trough Years   Trough Years   Trough Years   Trough Years   Trough Years   Trough Years   Trough Years   Trough Years   Trough Years   Trough Years   Trough Years   Trough Years   Trough Years   Trough Years   Trough Years   Trough Years   Trough Years   Trough Years   Trough Years   Trough Years   Trough Years   Trough Years   Trough Years   Trough Years   Trough Years   Trough Years   Trough Years   Trough Years   Trough Years   Trough Years   Trough Years   Trough Years   Trough Years   Trough Years   Trough Years   Trough Years   Trough Years   Trough Years   Trough Years   Trough Years   Trough Years   Trough Years   Trough Years   Trough Years   Trough Years   Trough Years   Trough Years   Trough Years   Trough Years   Trough Years   Trough Years   Trough Years   Trough Years   Trough Years   Trough Years   Trough Years   Trough Years   Trough Years   Trough Years   Trough Years   Trough Years   Trough Years   Trough Years   Trough Years   Trough Years   Trough Years   Trough Years   Trough Years   Trough Years   Trough Years   Trough Years   Trough Years   Trough Years   Trough Years   Trough Years   Trough Years   Trough Years   Trough Years   Trough Years   Trough Years   Trough Years   Trough Years   Trough Years   Trough Years   Trough Years   Trough Years   Trough Years   Trough Years   Trough Years   Trough Years   Trough Years   Trough Years   Trough Years   Trough Years   Trough Years   Trough Years   Trough Years   Trough Years   Trough Years   Trou				of All Bonds Owned	December 31, At B			or Type and Subtype	of Issues				
1.0.5. Convertmental Municipage-Based Securities   1.60, 855   1.60, 165   3.,655   5.0   42,255, 244   46.0   43,45,556   1.50   1.50   1.50   1.50   1.50   1.50   1.50   1.50   1.50   1.50   1.50   1.50   1.50   1.50   1.50   1.50   1.50   1.50   1.50   1.50   1.50   1.50   1.50   1.50   1.50   1.50   1.50   1.50   1.50   1.50   1.50   1.50   1.50   1.50   1.50   1.50   1.50   1.50   1.50   1.50   1.50   1.50   1.50   1.50   1.50   1.50   1.50   1.50   1.50   1.50   1.50   1.50   1.50   1.50   1.50   1.50   1.50   1.50   1.50   1.50   1.50   1.50   1.50   1.50   1.50   1.50   1.50   1.50   1.50   1.50   1.50   1.50   1.50   1.50   1.50   1.50   1.50   1.50   1.50   1.50   1.50   1.50   1.50   1.50   1.50   1.50   1.50   1.50   1.50   1.50   1.50   1.50   1.50   1.50   1.50   1.50   1.50   1.50   1.50   1.50   1.50   1.50   1.50   1.50   1.50   1.50   1.50   1.50   1.50   1.50   1.50   1.50   1.50   1.50   1.50   1.50   1.50   1.50   1.50   1.50   1.50   1.50   1.50   1.50   1.50   1.50   1.50   1.50   1.50   1.50   1.50   1.50   1.50   1.50   1.50   1.50   1.50   1.50   1.50   1.50   1.50   1.50   1.50   1.50   1.50   1.50   1.50   1.50   1.50   1.50   1.50   1.50   1.50   1.50   1.50   1.50   1.50   1.50   1.50   1.50   1.50   1.50   1.50   1.50   1.50   1.50   1.50   1.50   1.50   1.50   1.50   1.50   1.50   1.50   1.50   1.50   1.50   1.50   1.50   1.50   1.50   1.50   1.50   1.50   1.50   1.50   1.50   1.50   1.50   1.50   1.50   1.50   1.50   1.50   1.50   1.50   1.50   1.50   1.50   1.50   1.50   1.50   1.50   1.50   1.50   1.50   1.50   1.50   1.50   1.50   1.50   1.50   1.50   1.50   1.50   1.50   1.50   1.50   1.50   1.50   1.50   1.50   1.50   1.50   1.50   1.50   1.50   1.50   1.50   1.50   1.50   1.50   1.50   1.50   1.50   1.50   1.50   1.50   1.50   1.50   1.50   1.50   1.50   1.50   1.50   1.50   1.50   1.50   1.50   1.50   1.50   1.50   1.50   1.50   1.50   1.50   1.50   1.50   1.50   1.50   1.50   1.50   1.50   1.50   1.50   1.50   1.50   1.50   1.50   1.50   1.50   1.50   1.50   1.50   1.5	Distribution by Type	1 1 Year or Less				5 Over 20 Years							12 Total Privately Placed
1.02 Recidential Mortages-Besided Socurities	1. U.S. Governments		Ĭ										
1.03 Commercial Mortgrage-Decided Securities   11 459 80   1 805 165   3 .083 361   331 45 .455 .56   5 .2 4 .2 25 .263   45 .5 4 .45 .550   1.03 1000   1.000   1.000   1.000   1.000   1.000   1.000   1.000   1.000   1.000   1.000   1.000   1.000   1.000   1.000   1.000   1.000   1.000   1.000   1.000   1.000   1.000   1.000   1.000   1.000   1.000   1.000   1.000   1.000   1.000   1.000   1.000   1.000   1.000   1.000   1.000   1.000   1.000   1.000   1.000   1.000   1.000   1.000   1.000   1.000   1.000   1.000   1.000   1.000   1.000   1.000   1.000   1.000   1.000   1.000   1.000   1.000   1.000   1.000   1.000   1.000   1.000   1.000   1.000   1.000   1.000   1.000   1.000   1.000   1.000   1.000   1.000   1.000   1.000   1.000   1.000   1.000   1.000   1.000   1.000   1.000   1.000   1.000   1.000   1.000   1.000   1.000   1.000   1.000   1.000   1.000   1.000   1.000   1.000   1.000   1.000   1.000   1.000   1.000   1.000   1.000   1.000   1.000   1.000   1.000   1.000   1.000   1.000   1.000   1.000   1.000   1.000   1.000   1.000   1.000   1.000   1.000   1.000   1.000   1.000   1.000   1.000   1.000   1.000   1.000   1.000   1.000   1.000   1.000   1.000   1.000   1.000   1.000   1.000   1.000   1.000   1.000   1.000   1.000   1.000   1.000   1.000   1.000   1.000   1.000   1.000   1.000   1.000   1.000   1.000   1.000   1.000   1.000   1.000   1.000   1.000   1.000   1.000   1.000   1.000   1.000   1.000   1.000   1.000   1.000   1.000   1.000   1.000   1.000   1.000   1.000   1.000   1.000   1.000   1.000   1.000   1.000   1.000   1.000   1.000   1.000   1.000   1.000   1.000   1.000   1.000   1.000   1.000   1.000   1.000   1.000   1.000   1.000   1.000   1.000   1.000   1.000   1.000   1.000   1.000   1.000   1.000   1.000   1.000   1.000   1.000   1.000   1.000   1.000   1.000   1.000   1.000   1.000   1.000   1.000   1.000   1.000   1.000   1.000   1.000   1.000   1.000   1.000   1.000   1.000   1.000   1.000   1.000   1.000   1.000   1.000   1.000   1.000   1.000   1.000   1.000   1.000   1.0		11,499,860	1,860,165	30,083,561				43 , 443 , 586	52.6	42,235,243	49.0	43,443,586	
1.04 Other Lann Backed and Structured Securities   1,699,095   30,093,591   300,093,591   300,093,591   300,093,591   300,093,591   300,093,591   300,093,591   300,093,591   300,093,591   300,093,591   300,093,591   300,093,591   300,093,591   300,093,591   300,093,591   300,093,591   300,093,591   300,093,591   300,093,591   300,093,591   300,093,591   300,093,591   300,093,591   300,093,591   300,093,591   300,093,591   300,093,591   300,093,591   300,093,591   300,093,591   300,093,591   300,093,591   300,093,591   300,093,591   300,093,591   300,093,591   300,093,591   300,093,591   300,093,591   300,093,591   300,093,591   300,093,591   300,093,591   300,093,591   300,093,591   300,093,591   300,093,591   300,093,591   300,093,591   300,093,591   300,093,591   300,093,591   300,093,591   300,093,591   300,093,591   300,093,591   300,093,591   300,093,591   300,093,591   300,093,591   300,093,591   300,093,591   300,093,591   300,093,591   300,093,591   300,093,591   300,093,591   300,093,591   300,093,591   300,093,591   300,093,591   300,093,591   300,093,591   300,093,591   300,093,591   300,093,591   300,093,591   300,093,591   300,093,591   300,093,591   300,093,591   300,093,591   300,093,591   300,093,591   300,093,591   300,093,591   300,093,591   300,093,591   300,093,591   300,093,591   300,093,591   300,093,591   300,093,591   300,093,591   300,093,591   300,093,591   300,093,591   300,093,591   300,093,591   300,093,591   300,093,591   300,093,591   300,093,591   300,093,591   300,093,591   300,093,591   300,093,591   300,093,591   300,093,591   300,093,591   300,093,591   300,093,591   300,093,591   300,093,591   300,093,591   300,093,591   300,093,591   300,093,591   300,093,591   300,093,591   300,093,591   300,093,591   300,093,591   300,093,591   300,093,591   300,093,591   300,093,591   300,093,591   300,093,591   300,093,591   300,093,591   300,093,591   300,093,591   300,093,591   300,093,591   300,093,591   300,093,591   300,093,591   300,093,591   300,093,591   300,093,591   300,093,													
1.05 Totals 11.09,000 1.090,000 1.000,000 1.000,000 0.000 0.000 0.000 0.000 0.000 0.000 0.000 0.000 0.000 0.000 0.000 0.000 0.000 0.000 0.000 0.000 0.000 0.000 0.000 0.000 0.000 0.000 0.000 0.000 0.000 0.000 0.000 0.000 0.000 0.000 0.000 0.000 0.000 0.000 0.000 0.000 0.000 0.000 0.000 0.000 0.000 0.000 0.000 0.000 0.000 0.000 0.000 0.000 0.000 0.000 0.000 0.000 0.000 0.000 0.000 0.000 0.000 0.000 0.000 0.000 0.000 0.000 0.000 0.000 0.000 0.000 0.000 0.000 0.000 0.000 0.000 0.000 0.000 0.000 0.000 0.000 0.000 0.000 0.000 0.000 0.000 0.000 0.000 0.000 0.000 0.000 0.000 0.000 0.000 0.000 0.000 0.000 0.000 0.000 0.000 0.000 0.000 0.000 0.000 0.000 0.000 0.000 0.000 0.000 0.000 0.000 0.000 0.000 0.000 0.000 0.000 0.000 0.000 0.000 0.000 0.000 0.000 0.000 0.000 0.000 0.000 0.000 0.000 0.000 0.000 0.000 0.000 0.000 0.000 0.000 0.000 0.000 0.000 0.000 0.000 0.000 0.000 0.000 0.000 0.000 0.000 0.000 0.000 0.000 0.000 0.000 0.000 0.000 0.000 0.000 0.000 0.000 0.000 0.000 0.000 0.000 0.000 0.000 0.000 0.000 0.000 0.000 0.000 0.000 0.000 0.000 0.000 0.000 0.000 0.000 0.000 0.000 0.000 0.000 0.000 0.000 0.000 0.000 0.000 0.000 0.000 0.000 0.000 0.000 0.000 0.000 0.000 0.000 0.000 0.000 0.000 0.000 0.000 0.000 0.000 0.000 0.000 0.000 0.000 0.000 0.000 0.000 0.000 0.000 0.000 0.000 0.000 0.000 0.000 0.000 0.000 0.000 0.000 0.000 0.000 0.000 0.000 0.000 0.000 0.000 0.000 0.000 0.000 0.000 0.000 0.000 0.000 0.000 0.000 0.000 0.000 0.000 0.000 0.000 0.000 0.000 0.000 0.000 0.000 0.000 0.000 0.000 0.000 0.000 0.000 0.000 0.000 0.000 0.000 0.000 0.000 0.000 0.000 0.000 0.000 0.000 0.000 0.000 0.000 0.000 0.000 0.000 0.000 0.000 0.000 0.000 0.000 0.000 0.000 0.000 0.000 0.000 0.000 0.000 0.000 0.000 0.000 0.000 0.000 0.000 0.000 0.000 0.000 0.000 0.000 0.000 0.000 0.000 0.000 0.000 0.000 0.000 0.000 0.000 0.000 0.000 0.000 0.000 0.000 0.000 0.000 0.000 0.000 0.000 0.000 0.000 0.000 0.000 0.000 0.000 0.000 0.000 0.000 0.000 0.000 0.000 0.000 0.000 0.000 0.000 0.000 0.000 0.000 0.000 0.000 0.000 0.000 0.000 0.000 0.000 0.000 0.000 0.							XXX				<u> </u>		
1.05 Totals 11.09,000 1.090,000 1.000,000 1.000,000 0.000 0.000 0.000 0.000 0.000 0.000 0.000 0.000 0.000 0.000 0.000 0.000 0.000 0.000 0.000 0.000 0.000 0.000 0.000 0.000 0.000 0.000 0.000 0.000 0.000 0.000 0.000 0.000 0.000 0.000 0.000 0.000 0.000 0.000 0.000 0.000 0.000 0.000 0.000 0.000 0.000 0.000 0.000 0.000 0.000 0.000 0.000 0.000 0.000 0.000 0.000 0.000 0.000 0.000 0.000 0.000 0.000 0.000 0.000 0.000 0.000 0.000 0.000 0.000 0.000 0.000 0.000 0.000 0.000 0.000 0.000 0.000 0.000 0.000 0.000 0.000 0.000 0.000 0.000 0.000 0.000 0.000 0.000 0.000 0.000 0.000 0.000 0.000 0.000 0.000 0.000 0.000 0.000 0.000 0.000 0.000 0.000 0.000 0.000 0.000 0.000 0.000 0.000 0.000 0.000 0.000 0.000 0.000 0.000 0.000 0.000 0.000 0.000 0.000 0.000 0.000 0.000 0.000 0.000 0.000 0.000 0.000 0.000 0.000 0.000 0.000 0.000 0.000 0.000 0.000 0.000 0.000 0.000 0.000 0.000 0.000 0.000 0.000 0.000 0.000 0.000 0.000 0.000 0.000 0.000 0.000 0.000 0.000 0.000 0.000 0.000 0.000 0.000 0.000 0.000 0.000 0.000 0.000 0.000 0.000 0.000 0.000 0.000 0.000 0.000 0.000 0.000 0.000 0.000 0.000 0.000 0.000 0.000 0.000 0.000 0.000 0.000 0.000 0.000 0.000 0.000 0.000 0.000 0.000 0.000 0.000 0.000 0.000 0.000 0.000 0.000 0.000 0.000 0.000 0.000 0.000 0.000 0.000 0.000 0.000 0.000 0.000 0.000 0.000 0.000 0.000 0.000 0.000 0.000 0.000 0.000 0.000 0.000 0.000 0.000 0.000 0.000 0.000 0.000 0.000 0.000 0.000 0.000 0.000 0.000 0.000 0.000 0.000 0.000 0.000 0.000 0.000 0.000 0.000 0.000 0.000 0.000 0.000 0.000 0.000 0.000 0.000 0.000 0.000 0.000 0.000 0.000 0.000 0.000 0.000 0.000 0.000 0.000 0.000 0.000 0.000 0.000 0.000 0.000 0.000 0.000 0.000 0.000 0.000 0.000 0.000 0.000 0.000 0.000 0.000 0.000 0.000 0.000 0.000 0.000 0.000 0.000 0.000 0.000 0.000 0.000 0.000 0.000 0.000 0.000 0.000 0.000 0.000 0.000 0.000 0.000 0.000 0.000 0.000 0.000 0.000 0.000 0.000 0.000 0.000 0.000 0.000 0.000 0.000 0.000 0.000 0.000 0.000 0.000 0.000 0.000 0.000 0.000 0.000 0.000 0.000 0.000 0.000 0.000 0.000 0.000 0.000 0.000 0.000 0.000 0.000 0.000 0.000 0.000 0.000 0.000 0.000 0.	1.04 Other Loan-Backed and Structured Securities						XXX						
2. All Other Governments 2. In Issuer Collegations—Backed Recording 2. Continuence of Mortgage-Backed Securities 2. Continuence of Mortgage-Backed Securities 2. Continuence of Mortgage-Backed Securities 2. Continuence of Mortgage-Backed Securities 2. Continuence of Mortgage-Backed Securities 3. Commercial Mortgage-Backed Securities 3. Commercial Mortgage-Backed Securities 3. Commercial Mortgage-Backed Securities 3. Commercial Mortgage-Backed Securities 3. Commercial Mortgage-Backed Securities 3. Commercial Mortgage-Backed Securities 3. Commercial Mortgage-Backed Securities 3. Commercial Mortgage-Backed Securities 3. Commercial Mortgage-Backed Securities 3. Commercial Mortgage-Backed Securities 3. Commercial Mortgage-Backed Securities 3. Commercial Mortgage-Backed Securities 4. Commercial Mortgage-Backed Securities 4. Commercial Mortgage-Backed Securities 4. Commercial Mortgage-Backed Securities 4. Commercial Mortgage-Backed Securities 4. Commercial Mortgage-Backed Securities 4. Commercial Mortgage-Backed Securities 4. Commercial Mortgage-Backed Securities 4. Commercial Mortgage-Backed Securities 4. Commercial Mortgage-Backed Securities 4. Commercial Mortgage-Backed Securities 4. Commercial Mortgage-Backed Securities 4. Commercial Mortgage-Backed Securities 4. Commercial Mortgage-Backed Securities 4. Commercial Mortgage-Backed Securities 4. Commercial Mortgage-Backed Securities 4. Commercial Mortgage-Backed Securities 4. Commercial Mortgage-Backed Securities 4. Commercial Mortgage-Backed Securities 4. Commercial Mortgage-Backed Securities 4. Commercial Mortgage-Backed Securities 4. Commercial Mortgage-Backed Securities 4. Commercial Mortgage-Backed Securities 4. Commercial Mortgage-Backed Securities 4. Commercial Mortgage-Backed Securities 4. Commercial Mortgage-Backed Securities 4. Commercial Mortgage-Backed Securities 4. Commercial Mortgage-Backed Securities 4. Commercial Mortgage-Backed Securities 4. Commercial Mortgage-Backed Securities 4. Commercial Mortgage-Backed Securities 4. Commercial Mortgage-Backed S		11,499,860	1,860,165	30,083,561			XXX	43,443,586	52.6	42,235,243	49.0	43,443,586	
2.03 Commercial Mortgagle-Backed Securities	All Other Governments     2.01 Issuer Obligations						XXX						
2.03 Commercial Mortgagle-Backed Securities	2.02 Residential Mortgage-Backed Securities						XXX				l		
2.9.4 Other Loan-Backed and Structured Securities.  3.0.5 States, Territories and Possessions, Guiaranteed 3.0.5 States, Territories and Possessions, Guiaranteed 3.0.5 Commercial Mortgage-Backed Securities 3.0.5 Commercial Mortgage-Backed Securities 3.0.5 Totals 3.0.5 Totals 3.0.5 Totals 3.0.5 Totals 3.0.5 Totals 3.0.5 Totals 3.0.5 Totals 3.0.5 Totals 3.0.5 Totals 3.0.5 Totals 3.0.5 Totals 3.0.5 Totals 3.0.5 Totals 3.0.5 Totals 3.0.5 Totals 3.0.5 Totals 3.0.5 Totals 3.0.5 Totals 3.0.5 Totals 3.0.5 Totals 3.0.5 Totals 3.0.5 Totals 3.0.5 Totals 3.0.5 Totals 3.0.5 Totals 3.0.5 Totals 3.0.5 Totals 3.0.5 Totals 3.0.5 Totals 3.0.5 Totals 3.0.5 Totals 3.0.5 Totals 3.0.5 Totals 3.0.5 Totals 3.0.5 Totals 3.0.5 Totals 3.0.5 Totals 3.0.5 Totals 3.0.5 Totals 3.0.5 Totals 3.0.5 Totals 3.0.5 Totals 3.0.5 Totals 3.0.5 Totals 3.0.5 Totals 3.0.5 Totals 3.0.5 Totals 3.0.5 Totals 3.0.5 Totals 3.0.5 Totals 3.0.5 Totals 3.0.5 Totals 3.0.5 Totals 3.0.5 Totals 3.0.5 Totals 3.0.5 Totals 3.0.5 Totals 3.0.5 Totals 3.0.5 Totals 3.0.5 Totals 3.0.5 Totals 3.0.5 Totals 3.0.5 Totals 3.0.5 Totals 3.0.5 Totals 3.0.5 Totals 3.0.5 Totals 3.0.5 Totals 3.0.5 Totals 3.0.5 Totals 3.0.5 Totals 3.0.5 Totals 3.0.5 Totals 3.0.5 Totals 3.0.5 Totals 3.0.5 Totals 3.0.5 Totals 3.0.5 Totals 3.0.5 Totals 3.0.5 Totals 3.0.5 Totals 3.0.5 Totals 3.0.5 Totals 3.0.5 Totals 3.0.5 Totals 3.0.5 Totals 3.0.5 Totals 3.0.5 Totals 3.0.5 Totals 3.0.5 Totals 3.0.5 Totals 3.0.5 Totals 3.0.5 Totals 3.0.5 Totals 3.0.5 Totals 3.0.5 Totals 3.0.5 Totals 3.0.5 Totals 3.0.5 Totals 3.0.5 Totals 3.0.5 Totals 3.0.5 Totals 3.0.5 Totals 3.0.5 Totals 3.0.5 Totals 3.0.5 Totals 3.0.5 Totals 3.0.5 Totals 3.0.5 Totals 3.0.5 Totals 3.0.5 Totals 3.0.5 Totals 3.0.5 Totals 3.0.5 Totals 3.0.5 Totals 3.0.5 Totals 3.0.5 Totals 3.0.5 Totals 3.0.5 Totals 3.0.5 Totals 3.0.5 Totals 3.0.5 Totals 3.0.5 Totals 3.0.5 Totals 3.0.5 Totals 3.0.5 Totals 3.0.5 Totals 3.0.5 Totals 3.0.5 Totals 3.0.5 Totals 3.0.5 Totals 3.0.5 Totals 3.0.5 Totals 3.0.5 Totals 3.0.5 Totals 3.0.5 Totals 3.0.5 Totals 3.0.5 Totals 3.							XXX						
2.05 Totals													
3. U.S. States. Territories and Possessions, Guaranteed 3. Oil Issuer Obligations	-												
3 02 Residential Mortgage-Backed Securities 3 03 Commercial Mortgage-Backed Securities 4 0333	U.S. States, Territories and Possessions, Guaranteed												
3.03 Commercial Mortgage-Backed Securities 3.04 Other Loan-Backed and Structured Securities 4.01 Evaluation Mortgage-Backed Securities 4.02 Residential Mortgage-Backed Securities 4.03 Commercial Mortgage-Backed Securities 4.04 Other Loan-Backed and Structured Securities 4.05 Totals 5.05 Special Revenue & Special Assessment Obligations, et. Non-Guiarnteed 4.07 India Mortgage-Backed Securities 4.06 Other Loan-Backed and Structured Securities 5.05 Special Revenue & Special Assessment Obligations, et. Non-Guiarnteed 5.07 Special Revenue & Special Assessment Obligations, et. Non-Guiarnteed 5.07 Special Revenue & Special Assessment Obligations, et. Non-Guiarnteed 5.07 Special Revenue & Special Assessment Obligations, et. Non-Guiarnteed 5.07 Special Revenue & Special Assessment Obligations, et. Non-Guiarnteed 5.07 Special Revenue & Special Assessment Obligations, et. Non-Guiarnteed 5.07 Special Revenue & Special Assessment Obligations, et. Non-Guiarnteed 5.07 Special Revenue & Special Assessment Obligations, et. Non-Guiarnteed 5.07 Special Revenue & Special Assessment Obligations, et. Non-Guiarnteed 5.07 Special Revenue & Special Assessment Obligations, et. Non-Guiarnteed 5.07 Special Revenue & Special Assessment Obligations, et. Non-Guiarnteed 5.07 Special Revenue & Special Assessment Obligations, et. Non-Guiarnteed 5.07 Special Revenue & Special Assessment Obligations, et. Non-Guiarnteed 5.07 Special Revenue & Special Assessment Obligations, et. Non-Guiarnteed 5.07 Special Revenue & Special Assessment Obligations, et. Non-Guiarnteed 5.07 Special Revenue & Special Assessment Obligations, et. Non-Guiarnteed 5.07 Special Revenue & Special Assessment Obligations, et. Non-Guiarnteed 5.07 Special Revenue & Special Assessment Obligations, et. Non-Guiarnteed 5.07 Special Revenue & Special Assessment Obligations, et. Non-Guiarnteed 5.07 Special Revenue & Special Assessment Obligations, et. Non-Guiarnteed 5.07 Special Revenue & Special Assessment Obligations, et. Non-Guiarnteed 5.07 Special Revenue & Special Assessment Obliga													
3.94 Offer Loan-Backed and Structured Securities													
3.95 Totals 4.01 Sus Political Subdivisions of States, Territories and Possessions, Guaranteed 4.01 Issuer Obligations 4.02 Residential Mortgage-Backed Securities 4.03 Commercial Mortgage-Backed Securities 4.05 Totals 5.05 Poster Revenue & Special Assessment Obligations, etc., Non-Guaranteed 5.01 Issuer Obligations 5.02 Residential Mortgage-Backed Securities 6.01 Issuer Obligations 6.02 Residential Mortgage-Backed Securities 7.7 (180 / 180 / 180 / 180 / 180 / 180 / 180 / 180 / 180 / 180 / 180 / 180 / 180 / 180 / 180 / 180 / 180 / 180 / 180 / 180 / 180 / 180 / 180 / 180 / 180 / 180 / 180 / 180 / 180 / 180 / 180 / 180 / 180 / 180 / 180 / 180 / 180 / 180 / 180 / 180 / 180 / 180 / 180 / 180 / 180 / 180 / 180 / 180 / 180 / 180 / 180 / 180 / 180 / 180 / 180 / 180 / 180 / 180 / 180 / 180 / 180 / 180 / 180 / 180 / 180 / 180 / 180 / 180 / 180 / 180 / 180 / 180 / 180 / 180 / 180 / 180 / 180 / 180 / 180 / 180 / 180 / 180 / 180 / 180 / 180 / 180 / 180 / 180 / 180 / 180 / 180 / 180 / 180 / 180 / 180 / 180 / 180 / 180 / 180 / 180 / 180 / 180 / 180 / 180 / 180 / 180 / 180 / 180 / 180 / 180 / 180 / 180 / 180 / 180 / 180 / 180 / 180 / 180 / 180 / 180 / 180 / 180 / 180 / 180 / 180 / 180 / 180 / 180 / 180 / 180 / 180 / 180 / 180 / 180 / 180 / 180 / 180 / 180 / 180 / 180 / 180 / 180 / 180 / 180 / 180 / 180 / 180 / 180 / 180 / 180 / 180 / 180 / 180 / 180 / 180 / 180 / 180 / 180 / 180 / 180 / 180 / 180 / 180 / 180 / 180 / 180 / 180 / 180 / 180 / 180 / 180 / 180 / 180 / 180 / 180 / 180 / 180 / 180 / 180 / 180 / 180 / 180 / 180 / 180 / 180 / 180 / 180 / 180 / 180 / 180 / 180 / 180 / 180 / 180 / 180 / 180 / 180 / 180 / 180 / 180 / 180 / 180 / 180 / 180 / 180 / 180 / 180 / 180 / 180 / 180 / 180 / 180 / 180 / 180 / 180 / 180 / 180 / 180 / 180 / 180 / 180 / 180 / 180 / 180 / 180 / 180 / 180 / 180 / 180 / 180 / 180 / 180 / 180 / 180 / 180 / 180 / 180 / 180 / 180 / 180 / 180 / 180 / 180 / 180 / 180 / 180 / 180 / 180 / 180 / 180 / 180 / 180 / 180 / 180 / 180 / 180 / 180 / 180 / 180 / 180 / 180 / 180 / 180 / 180 / 180 / 180 / 180 / 180 / 180													
4. U.S. Political Studdwishors of States. Territories and Possessons, Guaranteed													
4 01 Issuer Obligations 4 02 Residential Mortgage-Backed Securities 4 03 Commercial Mortgage-Backed Securities 4 03 Commercial Mortgage-Backed Securities 4 04 OHen Lond-Backed and Structured Securities 5 0.1 Issuer Obligations 5 0.1 Issuer Obligations 5 0.1 Issuer Obligations 6 0.2 Residential Mortgage-Backed Securities 7 0.3 Insuer Obligations 7 0.4 Insuer Obligations 8 0.4 Insuer Obligations 8 0.5 Insuer Obligations 9 0.5 Insuer Obligations 9 0.6 Insuer Obligations 9 0.7 Insuer Obligations 9 0.7 Insuer Obligations 9 0.7 Insuer Obligations 9 0.7 Insuer Obligations 9 0.7 Insuer Obligations 9 0.7 Insuer Obligations 9 0.7 Insuer Obligations 9 0.7 Insuer Obligations 9 0.7 Insuer Obligations 9 0.7 Insuer Obligations 9 0.7 Insuer Obligations 9 0.7 Insuer Obligations 9 0.7 Insuer Obligations 9 0.7 Insuer Obligations 9 0.7 Insuer Obligations 9 0.7 Insuer Obligations 9 0.7 Insuer Obligations 9 0.7 Insuer Obligations 9 0.7 Insuer Obligations 9 0.7 Insuer Obligations 9 0.7 Insuer Obligations 9 0.7 Insuer Obligations 9 0.7 Insuer Obligations 9 0.7 Insuer Obligations 9 0.7 Insuer Obligations 9 0.7 Insuer Obligations 9 0.7 Insuer Obligations 9 0.7 Insuer Obligations 9 0.7 Insuer Obligations 9 0.7 Insuer Obligations 9 0.7 Insuer Obligations 9 0.7 Insuer Obligations 9 0.7 Insuer Obligations 9 0.7 Insuer Obligations 9 0.7 Insuer Obligations 9 0.7 Insuer Obligations 9 0.7 Insuer Obligations 9 0.7 Insuer Obligations 9 0.7 Insuer Obligations 9 0.7 Insuer Obligations 9 0.7 Insuer Obligations 9 0.7 Insuer Obligations 9 0.7 Insuer Obligations 9 0.7 Insuer Obligations 9 0.7 Insuer Obligations 9 0.7 Insuer Obligations 9 0.7 Insuer Obligations 9 0.7 Insuer Obligations 9 0.7 Insuer Obligations 9 0.7 Insuer Obligations 9 0.7 Insuer Obligations 9 0.7 Insuer Obligations 9 0.7 Insuer Obligations 9 0.7 Insuer Obligations 9 0.7 Insuer Obligations 9 0.7 Insuer Obligations 9 0.7 Insuer Obligations 9 0.7 Insuer Obligations 9 0.7 Insuer Obligations 9 0.7 Insuer Obligations 9 0.7 Insuer Obligations 9 0.7 Insuer Obligations 9 0.7 Insuer Obligations							λλλ						
4 03 Commercial Mortgage-Backed Securities	4.01 Issuer Obligations	sions, Guaranteed											
4 04 Other Loan-Backed and Structured Securities. 4 0.5 Totals	4.02 Residential Mortgage-Backed Securities												
4.05 Totals 5.U.S. Special Revenue & Special Assessment Obligations, etc., Non-Guaranteed 5.01 (Susure Obligations) 5.01 (Susure Obligations) 5.02 Residential Mortgage-Backed Securities 5.02 Residential Mortgage-Backed Securities 5.02 Residential Mortgage-Backed Securities 5.03 (Residential Mortgage-Backed Securities) 5.04 Other Loan-Backed and Structured Securities 5.05 Totals 6.01 (Susure Obligations) 6.01 (Susure Obligations) 6.01 (Susure Obligations) 6.02 Residential Mortgage-Backed Securities 6.03 (Susure Obligations) 6.04 (Other Loan-Backed and Structured Securities) 6.05 (Susure Obligations) 6.06 (Susure Obligations) 6.07 (Susure Obligations) 6.08 (Susure Obligations) 6.09 (Susure Obligations) 6.00 (Susure Obligations) 6.00 (Susure Obligations) 6.01 (Susure Obligations) 6.02 (Susure Obligations) 6.03 (Susure Obligations) 6.04 (Other Loan-Backed and Structured Securities) 6.04 (Other Loan-Backed and Structured Securities) 6.05 (Susure Obligations) 7.01 (Susure Obligations) 7.02 (Residential Mortgage-Backed Securities) 7.03 (Susure Obligations) 7.04 (Other Loan-Backed and Structured Securities) 7.04 (Other Loan-Backed and Structured Securities) 7.05 (Susure Obligations) 7.06 (Susure Obligations) 7.07 (Susure Obligations) 7.08 (Susure Obligations) 7.08 (Susure Obligations) 7.09 (Susure Obligations) 7.01 (Susure Obligations) 7.01 (Susure Obligations) 7.02 (Susure Obligations) 7.03 (Susure Obligations) 7.04 (Other Loan-Backed and Structured Securities) 7.04 (Other Loan-Backed and Structured Securities) 7.04 (Other Loan-Backed and Structured Securities) 7.05 (Susure Obligations) 7.06 (Susure Obligations) 7.07 (Susure Obligations) 7.08 (Susure Obligations) 7.08 (Susure Obligations) 7.09 (Susure Obligations) 7.09 (Susure Obligations) 7.01 (Susure Obligations) 7.01 (Susure Obligations) 7.02 (Susure Obligations) 7.03 (Susure Obligations) 7.04 (Other Loan-Backed and Structured Securities) 7.04 (Other Loan-Backed and Structured Securities) 7.05 (Susure Obligations) 7.06 (Susure Obligations) 7.07 (Susure Obligations)													
5. U.S. Special Revenue & Special Assessment Obligations, etc. Non-Guaranteed 195, felt 17, 123, 412 4, 301, 769 XXXX 21, 620, 799 26, 2 25, 934, 822 30, 1 21, 620, 799 5, 101 Suser Obligations 200, 459, 700 XXXX 7, 188, 492 8, 7 7, 186, 670 8, 3 7, 188, 492 5, 300, 1 21, 620, 799 5, 102 Residential Mortgage-Backed Securities 200, 102 Residential Mortgage-Backed Securities 200, 102 Residential Mortgage-Backed Securities 200, 102 Residential Mortgage-Backed Securities 200, 102 Residential Mortgage-Backed Securities 200, 102 Residential Mortgage-Backed Securities 200, 102 Residential Mortgage-Backed Securities 200, 102 Residential Mortgage-Backed Securities 200, 102 Residential Mortgage-Backed Securities 200, 102 Residential Mortgage-Backed Securities 200, 102 Residential Mortgage-Backed Securities 200, 102 Residential Mortgage-Backed Securities 200, 102 Residential Mortgage-Backed Securities 200, 102 Residential Mortgage-Backed Securities 200, 102 Residential Mortgage-Backed Securities 200, 102 Residential Mortgage-Backed Securities 200, 102 Residential Mortgage-Backed Securities 200, 102 Residential Mortgage-Backed Securities 200, 102 Residential Mortgage-Backed Securities 200, 102 Residential Mortgage-Backed Securities 200, 102 Residential Mortgage-Backed Securities 200, 102 Residential Mortgage-Backed Securities 200, 102 Residential Mortgage-Backed Securities 200, 102 Residential Mortgage-Backed Securities 200, 102 Residential Mortgage-Backed Securities 200, 102 Residential Mortgage-Backed Securities 200, 102 Residential Mortgage-Backed Securities 200, 102 Residential Mortgage-Backed Securities 200, 102 Residential Mortgage-Backed Securities 200, 102 Residential Mortgage-Backed Securities 200, 102 Residential Mortgage-Backed Securities 200, 102 Residential Mortgage-Backed Securities 200, 102 Residential Mortgage-Backed Securities 200, 102 Residential Mortgage-Backed Securities 200, 102 Residential Mortgage-Backed Securities 200, 102 Residential Mortgage-Backed Securities 200, 102 Residential Mortgage-Backed S													
5.01 Issuer Obligations							XXX						
5.02 Residential Mortgage-Backed Securities 5.03 Commercial Mortgage-Backed Securities 5.04 Other Loan-Backed and Structured Securities 5.05 Totals 6.01 Issuer Obligations 6.02 Residential Mortgage-Backed Securities 7.04 Other Loan-Backed and Structured Securities 8.05 Totals 8.04 Other Loan-Backed and Structured Securities 8.05 Totals 8.07 T, 188, 492 8.7 7, 186, 070 8.3 7, 188, 492 8.7 7, 186, 070 8.3 7, 188, 492 8.7 7, 186, 070 8.3 7, 188, 492 8.7 7, 186, 070 8.3 7, 188, 492 8.7 7, 186, 070 8.3 7, 188, 492 8.7 7, 186, 070 8.3 7, 188, 492 8.7 7, 186, 070 8.3 7, 188, 492 8.7 7, 186, 070 8.3 7, 188, 492 8.7 7, 186, 070 8.3 7, 188, 492 8.7 7, 186, 070 8.3 7, 188, 492 8.7 7, 186, 070 8.3 7, 188, 492 8.7 7, 186, 070 8.3 7, 188, 492 8.7 7, 186, 070 8.3 7, 188, 492 8.7 1, 186, 070 8.3 7, 188, 492 8.7 1, 186, 070 8.3 7, 188, 492 8.7 1, 186, 070 8.3 7, 188, 492 8.7 1, 186, 070 8.3 7, 188, 492 8.7 1, 186, 070 8.3 7, 188, 492 8.7 1, 186, 070 8.3 7, 188, 492 8.7 1, 186, 070 8.3 7, 188, 492 8.7 1, 186, 070 8.3 7, 188, 492 8.7 1, 186, 070 8.3 7, 188, 492 8.7 1, 186, 070 8.3 7, 188, 492 8.7 1, 186, 070 8.3 7, 188, 492 8.7 1, 186, 070 8.3 7, 188, 492 8.7 1, 186, 070 8.3 7, 188, 492 8.7 1, 186, 070 8.3 7, 188, 492 8.7 1, 186, 070 8.7 1, 186, 070 8.7 1, 186, 070 8.7 1, 186, 070 8.7 1, 186, 070 8.7 1, 186, 070 8.7 1, 186, 070 8.7 1, 186, 070 8.7 1, 186, 070 8.7 1, 186, 070 8.7 1, 186, 070 8.7 1, 186, 070 8.7 1, 186, 070 8.7 1, 186, 070 8.7 1, 186, 070 8.7 1, 186, 070 8.7 1, 186, 070 8.7 1, 186, 070 8.7 1, 186, 070 8.7 1, 186, 070 8.7 1, 186, 070 8.7 1, 186, 070 8.7 1, 186, 070 8.7 1, 186, 070 8.7 1, 186, 070 8.7 1, 186, 070 8.7 1, 186, 070 8.7 1, 186, 070 8.7 1, 186, 070 8.7 1, 186, 070 8.7 1, 186, 070 8.7 1, 186, 070 8.7 1, 186, 070 8.7 1, 186, 070 8.7 1, 186, 070 8.7 1, 186, 070 8.7 1, 186, 070 8.7 1, 186, 070 8.7 1, 186, 070 8.7 1, 186, 070 8.7 1, 186, 070 8.7 1, 186, 070 8.7 1, 186, 070 8.7 1, 186, 070 8.7 1, 186, 070 8.7 1, 186, 070 8.7 1, 186, 070 8.7 1, 186, 070 8.7 1, 186, 070 8.7 1, 186, 070 8.7 1, 186, 070 8.7 1, 186,	5. U.S. Special Revenue & Special Assessment Obligations, etc.	, Non-Guaranteed											
5.03 Commercial Mortgage-Backed Securities   XXX   XXX   XXX   XXX   XXX   XXX   XXX   XXX   XXX   XXX   XXX   XXX   XXX   XXX   XXX   XXX   XXX   XXX   XXX   XXX   XXX   XXX   XXX   XXX   XXX   XXX   XXX   XXX   XXX   XXX   XXX   XXX   XXX   XXX   XXX   XXX   XXX   XXX   XXX   XXX   XXX   XXX   XXX   XXX   XXX   XXX   XXX   XXX   XXX   XXX   XXX   XXX   XXX   XXX   XXX   XXX   XXX   XXX   XXX   XXX   XXX   XXX   XXX   XXX   XXX   XXX   XXX   XXX   XXX   XXX   XXX   XXX   XXX   XXX   XXX   XXX   XXX   XXX   XXX   XXX   XXX   XXX   XXX   XXX   XXX   XXX   XXX   XXX   XXX   XXX   XXX   XXX   XXX   XXX   XXX   XXX   XXX   XXX   XXX   XXX   XXX   XXX   XXX   XXX   XXX   XXX   XXX   XXX   XXX   XXX   XXX   XXX   XXX   XXX   XXX   XXX   XXX   XXX   XXX   XXX   XXX   XXX   XXX   XXX   XXX   XXX   XXX   XXX   XXX   XXX   XXX   XXX   XXX   XXX   XXX   XXX   XXX   XXX   XXX   XXX   XXX   XXX   XXX   XXX   XXX   XXX   XXX   XXX   XXX   XXX   XXX   XXX   XXX   XXX   XXX   XXX   XXX   XXX   XXX   XXX   XXX   XXX   XXX   XXX   XXX   XXX   XXX   XXX   XXX   XXX   XXX   XXX   XXX   XXX   XXX   XXX   XXX   XXX   XXX   XXX   XXX   XXX   XXX   XXX   XXX   XXX   XXX   XXX   XXX   XXX   XXX   XXX   XXX   XXX   XXX   XXX   XXX   XXX   XXX   XXX   XXX   XXX   XXX   XXX   XXX   XXX   XXX   XXX   XXX   XXX   XXX   XXX   XXX   XXX   XXX   XXX   XXX   XXX   XXX   XXX   XXX   XXX   XXX   XXX   XXX   XXX   XXX   XXX   XXX   XXX   XXX   XXX   XXX   XXX   XXX   XXX   XXX   XXX   XXX   XXX   XXX   XXX   XXX   XXX   XXX   XXX   XXX   XXX   XXX   XXX   XXX   XXX   XXX   XXX   XXX   XXX   XXX   XXX   XXX   XXX   XXX   XXX   XXX   XXX   XXX   XXX   XXX   XXX   XXX   XXX   XXX   XXX   XXX   XXX   XXX   XXX   XXX   XXX   XXX   XXX   XXX   XXX   XXX   XXX   XXX   XXX   XXX   XXX   XXX   XXX   XXX   XXX   XXX   XXX   XXX   XXX   XXX   XXX   XXX   XXX   XXX   XXX   XXX   XXX   XXX   XXX   XXX   XXX   XXX   XXX   XXX   XXX   XXX   XXX   XXX   XXX   XXX   XXX   XXX   XXX   XXX   XXX   XXX   XXX   XXX   XXX   XXX   XXX   XXX   XXX   XXX   XXX   XXX   X		195,618											
5.04 Other Loan-Backed and Structured Securities		127 ,083	6,601,709	459,700				7 , 188 , 492	8.7	7 , 186 , 070	8.3	7 , 188 , 492	
5.05 Totals   322,701   23,725,121   4,761,469   XXX   28,809,291   34.9   33,120,892   38.4   28,809,291	5.03 Commercial Mortgage-Backed Securities												
6. Industrial and Miscellaneous   10, 266, 203   12, 4   10, 859, 964   12, 6   3, 879, 859   6, 38   6, 28   8, 28   8, 28   8, 28   8, 28   8, 28   8, 28   8, 28   8, 28   8, 28   8, 28   8, 28   8, 28   8, 28   8, 28   8, 28   8, 28   8, 28   8, 28   8, 28   8, 28   8, 28   8, 28   8, 28   8, 28   8, 28   8, 28   8, 28   8, 28   8, 28   8, 28   8, 28   8, 28   8, 28   8, 28   8, 28   8, 28   8, 28   8, 28   8, 28   8, 28   8, 28   8, 28   8, 28   8, 28   8, 28   8, 28   8, 28   8, 28   8, 28   8, 28   8, 28   8, 28   8, 28   8, 28   8, 28   8, 28   8, 28   8, 28   8, 28   8, 28   8, 28   8, 28   8, 28   8, 28   8, 28   8, 28   8, 28   8, 28   8, 28   8, 28   8, 28   8, 28   8, 28   8, 28   8, 28   8, 28   8, 28   8, 28   8, 28   8, 28   8, 28   8, 28   8, 28   8, 28   8, 28   8, 28   8, 28   8, 28   8, 28   8, 28   8, 28   8, 28   8, 28   8, 28   8, 28   8, 28   8, 28   8, 28   8, 28   8, 28   8, 28   8, 28   8, 28   8, 28   8, 28   8, 28   8, 28   8, 28   8, 28   8, 28   8, 28   8, 28   8, 28   8, 28   8, 28   8, 28   8, 28   8, 28   8, 28   8, 28   8, 28   8, 28   8, 28   8, 28   8, 28   8, 28   8, 28   8, 28   8, 28   8, 28   8, 28   8, 28   8, 28   8, 28   8, 28   8, 28   8, 28   8, 28   8, 28   8, 28   8, 28   8, 28   8, 28   8, 28   8, 28   8, 28   8, 28   8, 28   8, 28   8, 28   8, 28   8, 28   8, 28   8, 28   8, 28   8, 28   8, 28   8, 28   8, 28   8, 28   8, 28   8, 28   8, 28   8, 28   8, 28   8, 28   8, 28   8, 28   8, 28   8, 28   8, 28   8, 28   8, 28   8, 28   8, 28   8, 28   8, 28   8, 28   8, 28   8, 28   8, 28   8, 28   8, 28   8, 28   8, 28   8, 28   8, 28   8, 28   8, 28   8, 28   8, 28   8, 28   8, 28   8, 28   8, 28   8, 28   8, 28   8, 28   8, 28   8, 28   8, 28   8, 28   8, 28   8, 28   8, 28   8, 28   8, 28   8, 28   8, 28   8, 28   8, 28   8, 28   8, 28   8, 28   8, 28   8, 28   8, 28   8, 28   8, 28   8, 28   8, 28   8, 28   8, 28   8, 28   8, 28   8, 28   8, 28   8, 28   8, 28   8, 28   8, 28   8, 28   8, 28   8, 28   8, 28   8, 28   8, 28   8, 28   8, 28   8, 28   8, 28   8, 28	5.04 Other Loan-Backed and Structured Securities												
6.01 Issuer Obligations	5.05 Totals	322,701	23,725,121	4,761,469			XXX	28,809,291	34.9	33,120,892	38.4	28,809,291	
6.02 Residential Mortgage-Backed Securities 6.03 Commercial Mortgage-Backed Securities 8.04 Other Loan-Backed and Structured Securities 8.05 Totals 8.07 Hybrid Securities 9.07 Totals 9.08 Parent, Subsidiaries and Affiliates 8.01 Issuer Obligations 9.09 Residential Mortgage-Backed Securities 9.00 Totals 9.00 Totals 9.00 Totals 9.00 Totals 9.00 Residential Mortgage-Backed Securities 9.00 Totals 9.00 Residential Mortgage-Backed Securities 9.00 Commercial Mortgage-Backed Securities 9.00 Commercial Mortgage-Backed Securities 9.00 Commercial Mortgage-Backed Securities 9.00 Commercial Mortgage-Backed Securities 9.00 Commercial Mortgage-Backed Securities 9.00 Commercial Mortgage-Backed Securities 9.00 Commercial Mortgage-Backed Securities 9.00 Commercial Mortgage-Backed Securities 9.00 Commercial Mortgage-Backed Securities 9.00 Commercial Mortgage-Backed Securities 9.00 Commercial Mortgage-Backed Securities 9.00 Commercial Mortgage-Backed Securities 9.00 Affiliated Bank Loans - Issued 9.00 Affiliated Bank Loans - Acquired 9.00 Affiliated Bank Loans - Acquired 9.00 Affiliated Bank Loans - Acquired			40,000,000				VVV	40.000.000	40.4	10.050.001	40.0	0.070.050	0.000.04
6.03 Commercial Mortgage-Backed Securities			10,266,203					10,266,203	12.4	10,859,964	12.6	3,879,859	6,386,34
6.04 Other Loan-Backed and Structured Securities													
6.05 Totals 10,266,203 12.4 10,859,964 12.6 3,879,859 6,387   7. Hybrid Securities 7.01 Issuer Obligations   7.01 Seuser Obligations   7.02 Residential Mortgage-Backed Securities   7.03 Commercial Mortgage-Backed Securities   7.04 Other Loan-Backed and Structured Securities   7.05 Totals   7.07 Totals   7.08 Parent, Subsidiaries and Affiliates   8.01 Residential Mortgage-Backed Securities   7.05 Totals   8.02 Residential Mortgage-Backed Securities   7.05 Totals   8.07 Residential Mortgage-Backed Securities   7.08 Totals   8.09 Residential Mortgage-Backed Securities   8.01 Residential Mortgage-Backed Securities   8.02 Residential Mortgage-Backed Securities   8.03 Commercial Mortgage-Backed Securities   8.04 Residential Mortgage-Backed Securities   8.05 Affiliated Bank Loans – Issued   8.06 Affiliated Bank Loans – Issued   8.06 Affiliated Bank Loans – Acquired   8.07 Residential Mortgage-Backed Securities   8.08 Affiliated Bank Loans – Acquired   8.09 Affiliated Bank Loans – Acquired   8.00 Affiliated Bank Loans – Acquired   8.00 Affiliated Bank Loans – Acquired   8.00 Affiliated Bank Loans – Acquired   8.00 Affiliated Bank Loans – Acquired   8.00 Affiliated Bank Loans – Acquired   8.00 Affiliated Bank Loans – Acquired   8.00 Affiliated Bank Loans – Acquired   8.00 Affiliated Bank Loans – Acquired   8.00 Affiliated Bank Loans – Acquired   8.00 Affiliated Bank Loans – Acquired   8.00 Affiliated Bank Loans – Acquired   8.00 Affiliated Bank Loans – Acquired   8.00 Affiliated Bank Loans – Acquired   8.00 Affiliated Bank Loans – Acquired   8.00 Affiliated Bank Loans – Acquired   8.00 Affiliated Bank Loans – Acquired   8.00 Affiliated Bank Loans – Acquired   8.00 Affiliated Bank Loans – Acquired   8.00 Affiliated Bank Loans – Acquired   8.00 Affiliated Bank Loans – Acquired   8.00 Affiliated Bank Loans – Acquired   8.00 Affiliated Bank Loans – Acquired   8.00 Affiliated Bank Loans – Acquired   8.00 Affiliated Bank Loans – Acquired   8.00 Affiliated Bank Loans – Acquired   8.00 Affiliated Bank Loans – Acquired   8.00 Af													
7. Hybrid Securities 7. O1 Issuer Obligations 7. 02 Residential Mortgage-Backed Securities 7. 03 Commercial Mortgage-Backed Securities 7. 04 Other Loan-Backed and Structured Securities 7. 05 Totals 8. Parent, Subsidiaries and Affiliates 8. Parent, Subsidiaries and Affiliates 8. O2 Residential Mortgage-Backed Securities 8. 02 Residential Mortgage-Backed Securities 8. 03 Commercial Mortgage-Backed Securities 8. 04 Other Loan-Backed and Structured Securities 8. 05 Affiliated Bank Loans – Issued 8. 06 Affiliated Bank Loans – Acquired 8. 06 Affiliated Bank Loans – Acquired	6.04 Other Loan-Backed and Structured Securities												
7'01 Issuer Obligations       XXX         7.02 Residential Mortgage-Backed Securities       XXX         7.03 Commercial Mortgage-Backed Securities       XXX         7.04 Other Loan-Backed and Structured Securities       XXX         7.05 Totals       XXX         8. Parent, Subsidiaries and Affiliates       XXX         8.01 Issuer Obligations       XXX         8.02 Residential Mortgage-Backed Securities       XXX         8.03 Commercial Mortgage-Backed Securities       XXX         8.04 Other Loan-Backed and Structured Securities       XXX         8.05 Affiliated Bank Loans – Issued       XXX         8.06 Affiliated Bank Loans – Acquired       XXX	6.05 Totals		10,266,203				XXX	10,266,203	12.4	10,859,964	12.6	3,879,859	6,386,34
7.02 Residential Mortgage-Backed Securities         XXX           7.03 Commercial Mortgage-Backed Securities         XXX           7.04 Other Loan-Backed and Structured Securities         XXX           7.05 Totals         XXX           8. Parent, Subsidiaries and Affiliates         XXX           8.01 Issuer Obligations         XXX           8.02 Residential Mortgage-Backed Securities         XXX           8.03 Commercial Mortgage-Backed Securities         XXX           8.04 Other Loan-Backed and Structured Securities         XXX           8.05 Affiliated Bank Loans – Issued         XXX           8.06 Affiliated Bank Loans – Acquired         XXX							XXX						
7.03 Commercial Mortgage-Backed Securities 7.04 Other Loan-Backed and Structured Securities. 7.05 Totals 8. Parent, Subsidiaries and Affiliates 8.01 Issuer Obligations 8.02 Residential Mortgage-Backed Securities. 8.03 Commercial Mortgage-Backed Securities. 8.04 Other Loan-Backed and Structured Securities. 8.05 Affiliated Bank Loans – Issued. 8.06 Affiliated Bank Loans – Acquired. 8.07 AXX 8.08 Affiliated Bank Loans – Acquired. 8.09 Affiliated Bank Loans – Acquired. 8.00 Affiliated Bank Loans – Acquired. 8.00 Affiliated Bank Loans – Acquired. 8.00 Affiliated Bank Loans – Acquired. 8.00 Affiliated Bank Loans – Acquired. 8.00 Affiliated Bank Loans – Acquired. 8.01 AXX							XXX				[		
7.04 Other Loan-Backed and Structured Securities							LXXX				[		
7.05 Totals  8. Parent, Subsidiaries and Affiliates 8. 01 Issuer Obligations 8.02 Residential Mortgage-Backed Securities 8.03 Commercial Mortgage-Backed Securities 8.04 Other Loan-Backed and Structured Securities 8.05 Affiliated Bank Loans – Issued 8.06 Affiliated Bank Loans – Acquired 8.07 Acquired 8.08 Affiliated Bank Loans – Acquired 8.09 Affiliated Bank Loans – Acquired 8.00 Affiliated Bank Loans – Acquired							XXX						
8. Parent, Subsidiaries and Affiliates 8.01 Issuer Obligations 8.02 Residential Mortgage-Backed Securities. 8.03 Commercial Mortgage-Backed Securities. 8.04 Other Loan-Backed and Structured Securities. 8.05 Affiliated Bank Loans – Issued. 8.06 Affiliated Bank Loans – Acquired. 8.07 Affiliated Bank Loans – Acquired. 8.08 Affiliated Bank Loans – Acquired. 8.09 Affiliated Bank Loans – Acquired. 8.09 Affiliated Bank Loans – Acquired. 8.00 Affiliated Bank Loans – Acquired. 8.00 Affiliated Bank Loans – Acquired.							XXX						
8.02 Residential Mortgage-Backed Securities.  8.03 Commercial Mortgage-Backed Securities.  8.04 Other Loan-Backed and Structured Securities.  8.05 Affiliated Bank Loans – Issued.  8.06 Affiliated Bank Loans – Acquired.  8.07 Affiliated Bank Loans – Acquired.  8.08 Affiliated Bank Loans – Acquired.	8. Parent, Subsidiaries and Affiliates												
8.03 Commercial Mortgage-Backed Securities  8.04 Other Loan-Backed and Structured Securities.  8.05 Affiliated Bank Loans – Issued.  8.06 Affiliated Bank Loans – Acquired.  8.06 Affiliated Bank Loans – Acquired.								<u> </u>					
8.04 Other Loan-Backed and Structured Securities.  8.05 Affiliated Bank Loans – Issued.  8.06 Affiliated Bank Loans – Acquired.  8.06 Affiliated Bank Loans – Acquired.  8.07 Affiliated Bank Loans – Acquired.								1					
8.05 Affiliated Bank Loans – Issued.       XXX         8.06 Affiliated Bank Loans – Acquired.       XXX								†					
8.06 Affiliated Bank Loans – Acquired			ļ	İ				<b>†</b>			ļ		
								†			·		
	8.07 Totals						XXX						

## SCHEDULE D - PART 1A - SECTION 2 (Continued) Maturity Distribution of All Bonds Owned December 31, at Book/Adjusted Carrying Values by Major Type and Subtype 4

Maturity Distribution of All Bonds Owned December 31, at Book/Adjusted Carrying Values by Major Type and Subtype of Issues  1 2 3 4 5 6 7 8 9 10 11 12													
	1	2 Over 1 Year	3 Over 5 Years	4 Over 10 Years	5	6 No Maturity	7 Total	8 Col. 7 as a	Total from Col. 7	10 % From Col. 8	11 Total Publicly	12 Total Privately	
Distribution by Type	1 Year or Less	Through 5 Years	Through 10 Years	Through 20 Years	Over 20 Years	Date	Current Year	% of Line 11.08	Prior Year	Prior Year	Traded	Placed	
9. SVO Identified Funds												1	
9.01 Exchange Traded Funds Identified by the SVO	XXX	XXX	XXX	XXX	XXX							ł	
9.02 Bond Mutual Funds Identified by the SVO	XXX	XXX	XXX	XXX	XXX								
9.03 Totals	XXX	XXX	XXX	XXX	XXX							1	
10. Unaffiliated Bank Loans												1	
10.01 Bank Loans - Issued						XXX						t	
10.02 Bank Loans – Acquired						XXX						1	
10.03 Totals						XXX							
11. Total Bonds Current Year												1	
11.01 Issuer Obligations	11,695,478	29,249,780	34,385,330			XXX		91.3	XXX	ХХХ	68,944,244	6,386,344	
11.02 Residential Mortgage-Backed Securities	127,083	6,601,709	459,700			XXX	7 , 188 , 492	8.7	XXX	ХХХ	7 , 188 , 492	ļ	
11.03 Commercial Mortgage-Backed Securities	ļ					XXX			XXX	XXX		ļ	
11.04 Other Loan-Backed and Structured Securities	ļ					XXX			XXX	XXX		ļ	
11.05 SVO Identified Funds	XXX	XXX	XXX	XXX	XXX				XXX	XXX		ļ	
11.06 Affiliated Bank Loans	ļ					XXX			XXX	XXX		ļ	
11.07 Unaffiliated Bank Loans						XXX			XXX	XXX		l .	
11.08 Totals	11,822,561	35,851,489	34,845,030					100.0	XXX	XXX	76,132,736	6,386,344	
11.09 Lines 11.08 as a % Col. 7	14.3	43.4	42.2				100.0	ххх	XXX	XXX	92.3	7.7	
12. Total Bonds Prior Year													
12.01 Issuer Obligations	L	23,531,383	50.335.844	5,162,802		XXX	ХХХ	XXX	79.030.029	91.7	72.050.388	6,979,641	
12.02 Residential Mortgage-Backed Securities	1,510,081	4,399,394	1,276,595	, , , , , , , , , , , , , , , , , , ,		XXX	l xxx	L XXX	7,186,070	8.3	7,186,070	l	
12.03 Commercial Mortgage-Backed Securities						XXX	L XXX	L xxx			, , , , , , , , , , , , , , , , , , ,	ĺ	
12.04 Other Loan-Backed and Structured Securities						XXX	ХХХ	ххх				i	
12.05 SVO Identified Funds	XXX	XXX	ххх	XXX	XXX		ХХХ	ххх				ĺ	
12.06 Affiliated Bank Loans						XXX	ХХХ	ХХХ					
12.07 Unaffiliated Bank Loans						XXX	ХХХ	ххх				1	
12.08 Totals	1,510,081	27,930,777	51,612,439	5,162,802			XXX	XXX		100.0	79,236,458	6,979,64	
12.09 Line 12.08 as a % of Col. 9	1.8	32.4	59.9	6.0			XXX	XXX	100.0		91.9	8.	
13. Total Publicly Traded Bonds		*=::	****										
13.01 Issuer Obligations	11.695.478	22.863.435	34,385,330			XXX	68.944.243	83.5	72,050,387	83.6	68.944.243	Lxxx	
13.02 Residential Mortgage-Backed Securities	127.083	6,601,709	459,700			XXX	7,188,492	8.7	7,186,070	8.3	7,188,492	XXX	
13.03 Commercial Mortgage-Backed Securities						XXX	,,		, , , , , ,		,,	XXX	
13.04 Other Loan-Backed and Structured Securities						XXX						XXX	
13.05 SVO Identified Funds	XXX	ххх	XXX	XXX	XXX							XXX	
13.06 Affiliated Bank Loans						XXX						ХХХ	
13.07 Unaffiliated Bank Loans						XXX						XXX	
13.08 Totals	11.822.561	29,465,144	34,845,030				76.132.735	92.3	79.236.457	91.9		XXX	
13.09 Line 13.08 as a % of Col. 7	15.5	38.7	45.8		• • • • • • • • • • • • • • • • • • • •		100.0	XXX	XXX	XXX	100.0	XXX	
13.10 Line 13.08 as a % of Line 11.08, Col. 7, Section 11	14.3	35.7	42.2		• • • • • • • • • • • • • • • • • • • •		92.3	XXX	XXX	XXX	92.3	XXX	
14. Total Privately Placed Bonds	14.0	00.1	72.2				32.0	AAA	AAA	AAA	32.0	7///	
14.01 Issuer Obligations		6.386.344				l xxx	6.386.344	7.7	6.979.641	8.1	XXX	6.386.344	
14.02 Residential Mortgage-Backed Securities						XXX	0,000,011				XXX	,,,,,,,,,,,,,,,,,,,,,,,,,,,,,,,,,,,,,,,	
14.03 Commercial Mortgage-Backed Securities	[					XXX	<u> </u>				XXX	1	
14.04 Other Loan-Backed and Structured Securities	[					XXX	†				XXX	1	
14.05 SVO Identified Funds	XXX	XXX	XXX	XXX	XXX		†				XXX	1	
14.06 Affiliated Bank Loans						XXX	†	†	·····	1	XXX	<u> </u>	
14.07 Unaffiliated Bank Loans	[					XXX	†	†	·		XXX	í	
14.08 Totals		6,386,344				////	6.386.344	7.7	6.979.641	8.1	XXX	6,386,344	
14.09 Line 14.08 as a % of Col. 7			<b></b>					XXX	XXXXXX	XXX	XXX		
14.10 Line 14.08 as a % of Line 11.08, Col. 7, Section 11		7.7					7.7	XXX	XXX	XXX	XXX	7.7	
Line 14.00 as a /0 or Line 11.00, Cor. 1, Section 11		1.1	1			i .	1 / ./			. ^^^	ΛΛΛ	. 1.1	

Schedule DA - Verification Between Yrs

## NONE

Schedule DB - Part A - Verification

**NONE** 

Schedule DB - Part B - Verification

**NONE** 

Schedule DB - Part C - Section 1

**NONE** 

Schedule DB - Part C - Section 2

**NONE** 

Schedule DB - Verification

NONE

### SCHEDULE E - PART 2 - VERIFICATION BETWEEN YEARS

(Cash Equivalents) Money Market Total Bonds Other (a) Mutual Funds 1. Book/adjusted carrying value, December 31 of prior year.. ...11,499,798 ....11,499,798 2. Cost of cash equivalents acquired...... ..62 4. Unrealized valuation increase (decrease).... 5. Total gain (loss) on disposals... 6. Deduct consideration received on disposals... 7. Deduct amortization of premium.... 8. Total foreign exchange change in book/adjusted carrying value. 9. Deduct current year's other-than-temporary impairment recognized... 10. Book/adjusted carrying value at end of current period (Lines 1+2+3+4+5-6-7+8-9).... .....11,499,860 ...11,499,860 11. Deduct total nonadmitted amounts...... 11,499,860 11,499,860 12. Statement value at end of current period (Line 10 minus Line 11)

 $<sup>(</sup>a)\ Indicate\ the\ category\ of\ such\ investments,\ for\ example,\ joint\ ventures,\ transportation\ equipment$ 

Schedule A - Part 1

**NONE** 

Schedule A - Part 2

**NONE** 

Schedule A - Part 3

**NONE** 

Schedule B - Part 1

**NONE** 

Schedule B - Part 2

**NONE** 

Schedule B - Part 3

**NONE** 

Schedule BA - Part 1

NONE

Schedule BA - Part 2

**NONE** 

Schedule BA - Part 3

NONE

## **SCHEDULE D - PART 1**

Showing All	Long Torm RO	NDS Owned Dec	ember 31 of Curre	nt Voor

Showing All Long-Term <b>BONDS</b> Owned December 31 of Current Year																				
1	2	Code		6	7		Value	10	11		hange in Book / Adjust					Interes				ites
		3   4   F   o   r   e   i	5	NAIC Designation , NAIC Designation Modifier and SVO		8 Rate Used to Obtain	9		Book/ Adjusted	12 Unrealized Valuation	13 Current Year's	14 Current Year's Other Than Temporary	Total Foreign Exchange Change	16	17 Effective	18	19 Admitted Amount	20 Amount Rec.	21	22 Stated Contractual
CUSIP		'	Bond	Administrat-	Actual	Fair	Fair	Par	Carrying	Increase/	(Amortization)/	Impairment	In	Rate	Rate	When	Due &	Durina		Maturity
Identification	Description	Code n	CHAR	ive Symbol	Cost	Value	Value	Value	Value	(Decrease)	Accretion	Recognized	B./A.C.V.	of	of	Paid	Accrued	Year	Acquired	Date
	Governments - Issuer Obligati		010.01	1.10 0)	0001	7 4.40	74.40	74.40	7 4.45	(200.0000)	7 1001 0 11011	. tooogzou	2.,,0	<u> </u>	<u> </u>	1	, 100, 404		, .oquou	24.0
	FHLB 4.0 04/28			1.A	4,989,500	122.5380	6, 126, 875	5,000,000	4.993.981		700			4.000	4.010	A0	45,000	200,000	10/09/2013	04/10/2028
	FHLB 3.375 6/8/29			1.A	2,500,000	119.7610	2.994.025	2,500,000	2,500,000					3.375	3.370	JD	5,391	84,375	08/11/2014	06/08/2029
31358D-DR-2	FNMA			1.A	4,371,617	88.3420	6,660,987	7 ,540 ,000	5,354,806		192,004				3.680	N/A			06/10/2015	05/15/2030
	HUD 3.25 8/28 - 8/25 (SB)	.ļ <u>.</u>	1,2	1.A	2,000,000	109.0290	2,180,580	2,000,000	2,000,000					3.250	3.250	FA	27,083	65,000	05/18/2015	
912810-ET-1				1.A	2,445,934	130 . 1560	2,010,910	1,545,000	1,860,165		(71,909)			7.625	2.390	FA	44,497	117 , 806	01/23/2012	
	T 6.5 11/15/26	<del></del>		1.A	18,585,507	134 .8900	16,962,418	12,575,000	15,234,774		(414,694)			6.500	2.590	MN	106 , 123	817,375	01/23/2012	11/15/2026
	Bonds - U.S. Governments - Iss				34,892,558	XXX	36,935,795	31,160,000	31,943,726		(293,899)			XXX	XXX	XXX	228,094	1,284,556	XXX	XXX
	Governments - Residential Mor																			
Bonds - U.S. Governments - Commercial Mortgage-Backed Securities  Bonds - U.S. Governments - Other Loan-Backed and Structured Securities  4.000																				
Bonds - U.S. Governments - Other Loan-Backed and Structured Securities  0599999 - Bonds - U.S. Governments - Subtotals - U.S. Governments																				
			1																	
	Other Governments - Residentia																			
	Other Governments - Commercial																			
	Other Governments - Other Loan				Leaves Allie	000														
	States, Territories and Poss						0 '1'													
	States, Territories and Posse																			
	States, Territories and Posse States, Territories and Posse																			
	Political Subdivisions of Sta																			
	Political Subdivisions of Sta								ition											
	Political Subdivisions of Sta																			
	Political Subdivisions of Sta																			
	Special Revenue and Special A									ir Political Subdi	visions - Issuer Obl	inations								
	AK GO QSCB 2010B.	1 1 1	rigations	I1.D FE	939,040	121.2270	969.816	800,000	867.160	l lottitical cabat	(10,691)	rgat rons		5.242	3.570	I FA	17.473	41,936	06/18/2013	08/01/2026
	CA HOUSING FIN AGCY MFH III			1													,			
13034P-UH-8		1	1,2	1.E FE	725,000	108.3650	785,646	725,000	725,000					3.650	3.650	FA	11,026	29,958	04/08/2015	08/01/2025
	TX DFW 2013A (AMT)		1,2	1.E FE	2,081,940	107 . 4060	2,148,120	2,000,000	2,018,796		(9,636)			5.000	4 . 460		16,667	100,000	06/11/2013	11/01/2031
	DETROIT MI CITY SCH DIST -	1 1 1																		
251130-EU-0			1,2	1.C FE	1,091,020	105 .9650	1,059,650	1,000,000	1,014,134		(10,141)			5.000	3.900	MN	8,333	50,000	03/08/2012	05/01/2027
	DETROIT MI CITY SCH DIST -	1 1 1			4 074 000	105 0510	4 050 540	4 000 000	4 044 070		(0.050)					l	0.000	50 000	00/00/00/0	05/04/0000
251130-EX-4		+	1,2	1.C FE	1,074,600	105.9510	1,059,510	1,000,000	1,011,670		(8,356)		<b></b>	5.000	4.090	MN	8,333	50,000	03/08/2012	05/01/2030
	DC PIT BAB 2009EDISTRICT COLUMBIA INCOME TAX	·}		1.B FE	1,035,126	108 .6060	977 , 454	900,000	930,576		(15,266)		<b>†</b>	4.893	3.050	JD	3,670	44,037	06/11/2013	12/01/2022
25477G-CZ-6				1.B FE	1,938,287	113.1210	1.860.840	1.645.000	1.735.891		(29.395)			4.993	3.000	JD.	6.845	82.135	05/29/2013	12/01/2023
	INDIANA ST BOND BANK REVENUE.	† <u> </u>		1.B FE	750,000	104.6630	784,973	750,000	750,000		(20,000)		1	3.071	3.070	JJ	10,621	23,033	06/05/2013	
	FL JACKSONVILLE SALES TAX	T		T						[			T		[			20,000		
469495-CD-5		1	1,2	1.D FE	963,018	108.3460	975,114	900,000	912,472		(6,738)			5.000	4 . 170	A0	11,250	45,000	03/22/2012	10/01/2030
	FL MIAMI CHILDRENS HOSP 2013		1,2	1.F FE	1,064,770	111.0620	1,110,620	1,000,000	1,019,385		(6,965)		ļ	5.000	4.200	FA	20,833	50,000	07/24/2013	
	NJ NEW JERSEY MFH MTGE AGCY															l l				
646108-PZ-7			1,2	1.D FE	735,000	109.4260	804,281	735,000	735,000				<b></b>	3.772	3.770	MN	4,621	27 ,724	03/06/2015	11/01/2025
	NJ NEW JERSEY MFH MTGE AGCY		4.0		005 000	400 4740	000 400	005 000	005 000					0.700	0.700	1,000	4 044	0.000	00/00/0045	05/04/0005
646108-QK-9	MI OAKLAND UNIV 2013A		1,2	1.D FE	265,000 1,000,000	109 .4740 106 .8400	290 , 106 1 , 068 , 400	265,000 1,000,000	265,000 1,000,000				<b>†</b>	3.722 3.420	3.720	MN	1,644 4,370	9,863 9,863	03/06/2015	05/01/2025 05/15/2024
	MI OAKLAND UNIV 2013A	+	1,2 1,2	1.E FE 1.E FE	750,000	106.8400	801.300	750,000					<b>†</b>	3.420	3.420		4,370	34 , 200	05/23/2013 05/23/2013	05/15/2024
	MI OAKLAND UNIV 2013A	† <u> </u>	1,2	1.E FE	220,000	106.6400	234,760	220,000	220,000				†	3.770	3.770		1,060		05/23/2013	
	RI HOUSING AND MORTGAGE FIN	† <u> </u>	۱ , ۷			100.7030	204,700		220,000			<b></b>	†						01 201 2010	
	CORP		1.2	1.B FE	745,000	106.9940	797 , 105	745,000	745,000					3.836	3.830	AO	7 . 145	28,578	10/01/2014	04/01/2025
	RI HOUSING AND MORTGAGE FIN			T		I	[						T		[	[	, ,		[	T
76221T-DE-6	CORP	. <u> </u>	1,2	1.B FE	825,000	106.9110	882,016	825,000	825,000	<u> </u>			ļ	3.886	3.880	A0	8,015	32,060	10/01/2014	10/01/2025
	CA SAN BERNARDINO CITY USD			[ "]	· ·		Í	· ·	· ·							1 1	,	,		
796711-VS-5				1.E FE	830,000	105.3930	874,762	830,000	830,000				<b></b>	3.910	3.910	FA	13,522	32,453	05/23/2013	08/01/2022
	CA SAN FRANCISCO REDEV AGENCY		4.0		4 040 055	440 0045	4 004 0==	4 040 055	4 640 655							FA	00 575	40.000	40/40/004:	00/01/0005
79770G-B7-8	/IIIA	1 1	1 2	1 D FF	1 210 000	110 0310	1 331 375	1 210 000	1 210 000	ı	ı		1	4 080	4 080	I FA	20 570	49 368	12/12/2014	08/01/2026

## **SCHEDULE D - PART 1**

	Showing All Long-Term BONDS Owned December 31 of Current Year																			
		1 0-		1 0	T -		Value	Showing All L	ong-Term BOI							lutene			D-	4
1	2	3 4	odes 5	6 NAIC	'	8 Fair	value 9	10	11	12	nange in Book / Adjusto	ed Carrying Value	15	16	17	Interes 18	19	20	21	tes 22
		3   <del>4</del>	3	Designation		°	9			12	13	Current	15	16	''	10	19	20	21	22
				. NAIC	1							Year's	Total							
		r		Designation	,							Other	Foreign							
		e		Modifier		Rate Used			Book/	Unrealized		Than	Exchange				Admitted	Amount		Stated
		i		and SVO		to Obtain			Adjusted	Valuation	Current Year's	Temporary	Change		Effective		Amount	Rec.		Contractual
CUSIP		g	Bond	Administrat-		Fair	Fair	Par	Carrying	Increase/	(Amortization)/	Impairment	ln	Rate	Rate	When	Due &	During		Maturity
Identification		Code n	CHAR	ive Symbol	Cost	Value	Value	Value	Value	(Decrease)	Accretion	Recognized	B./A.C.V.	of	of	Paid	Accrued	Year	Acquired	Date
79770G-CA-2	CA SAN FRANCISCO REDEV AGENCY		1,2	1055	1,010,960	109.3000	1.093.000	1.000.000	1.004.609		(1,167)			4,410	4.260	FA	18.375	44 . 100	12/17/2014	08/01/2029
	CA SAN JOSE USD GO 2012B.		1,2	1.D FE	1,000,000	109.3000	1,077,390	1,000,000	1,000,000		(1,107)			3.924	3.920	FA	16,373	39,240	01/17/2013	08/01/2029
730100 17 4.	IL UNIV OF ILLINOIS HEALTH	· · · · · · · · · · · · · · · · · · ·			1,,000,000	107 .7 000	1,077,000		,,,,,,,,,,,,,,,,,,,,,,,,,,,,,,,,,,,,,,,					9.524		//			9171772010	9070172020
914353-D7-9.			1,2	2.A FE	1,046,090	111.6910	1,116,910	1,000,000	1,015,102		(4,969)			6.000	5.400	A0	15,000	60,000	08/23/2013	10/01/2029
	UNIVERSITY MINN			1.C FE	1,126,030	110 . 1060	1,101,060	1,000,000	1,036,003		(13,063)			4 . 455	3.010	FA	18,563	44,550	05/22/2013	08/01/2025
2599999 -	Bonds - U.S. Special Revenue a																			
	and all Non-Guaranteed Oblig																			
	Authorities of Governments a Issuer Obligations	ina ineir Pa	offical Su	ibdivisions -	22.425.881	XXX	23.204.208	21.300.000	21.620.798		(116.387)			XXX	XXX	xxx	247.755	953.679	XXX	XXX
Ronds - II S	. Special Revenue and Special A	Accecement (	Ohlinations	s and all Non						<u>l</u> ir Political Subdi		Mortgage-Racked 9	l Accurities			۸۸۸	241,133	900,019	۸۸۸	۸۸۸
	FNR 2011-144BA	1330331110111	I	1.A	J7 , 182 , 645			7,190,510		TT TOTTLICAT CADAT	2.422	mor rgage backed c	1	3.000	3.010	LMON	3,595	215 715	01/24/2012	01/25/2027
	Bonds - U.S. Special Revenue a	nd Special	Assessment	Obligations			,,,,,,,,,,,,,,,,,,,,,,,,,,,,,,,,,,,,,,,	, 100,010	, 100, 102		Σ, 122									
2000000	and all Non-Guaranteed Oblig	ations of A	Agencies an	nd																
	Authorities of Governments a	ınd Their Po	oĬitical Su	ıbdivisions -																
	Residential Mortgage-Backed				7,182,645		7,566,321	7,190,510			2,422			XXX	XXX	XXX	3,595	215,715	XXX	XXX
	. Special Revenue and Special A																			
	. Special Revenue and Special A					igations of Ag	jencies and Auth	orities of Gove	rnments and The	<u>ir Political Subdi</u>	visions - Other Loan-L	Backed and Structu	ired Securities						ı	
3199999 -	3199999 - Bonds - U.S. Special Revenue and Special Assessment Obligations and all Non-Guaranteed Obligations of Agencies and																			
	Authorities of Governments a	nd Their Po	Mitical Su	iu ihdivisions -																
	Subtotals - U.S. Special Rev																			
	Obligations and all Non-Guar																			
	Governments and Their Politi				29,608,526	XXX	30,770,529	28,490,510	28,809,290		(113,965)			XXX	XXX	XXX	251,350	1,169,394	XXX	XXX
	ustrial and Miscellaneous (Unat	filiated)																		
	ARES FINANCE CO LLC		1,2	2.A FE		107.5480	2,150,960	2,000,000	1,996,026 2,062,198		948			4.000	4.050	A0	18,444 5,236	80,000 62,830	02/02/2015	
	JEFFERIES GROUP INC	+	1,2	1.F FE 2.C FE	2,068,693 997,210	105 .4880	2,173,053 1,093,020	1,000,000	999.316		(942) 315			3.050 5.125	3.000 5.160	JD		51.250	05/28/2013 01/15/2013	06/01/2023 01/15/2023
585055-BS-4	MEDTRONIC INC 3.5 15MAR25		2	1.G FE	1,386,588	112.2210	1.571.094	1,400,000	1.393,880		1.325			3.500	3.610		14 . 428	50.797	12/01/2014	03/15/2025
709599-AN-4	PENSKE TRUCK LEASING CO LP		1	2.B FE	991,400	107 . 4640	1,074,640	1,000,000	997,929		949			4.250	4.350	JJ	19,361	42,500	01/14/2013	01/17/2023
87165B-AD-5.	SYNCHRONY FINANCIAL		1,2	2.C FE	817,411	110.5270	905,216	819,000	818,345		164			4.250	4.270	FA	13 , 150	34 , 808	08/06/2014	08/15/2024
	MACQUARIE BANK LTD	<u></u> D		1.F FE	1,997,060	114.3920	2,287,840	2,000,000	1,998,509		291			4.000	4.010	JJ	33,778	80,000	07/23/2015	07/29/2025
3299999 -	Bonds - Industrial and Miscell	aneous (Una	affiliated)	- Issuer	10.248.852	XXX	11.255.823	10,279,000	10.266.203		3.050			XXX	XXX	l xxx	127.317	402.185	XXX	XXX
Pondo Indi	Obligations ustrial and Miscellaneous (Unat	(filiated)	Docidont	ial Martagaa			11,200,023	10,279,000	10,200,203		3,000				ΛΛΛ	λλλ	127,317	402,100	۸۸۸	۸۸۸
	ustrial and Miscellaneous (Unat																			
	ustrial and Miscellaneous (Unat																			
	Bonds - Industrial and Miscell																			
	- Industrial and Miscellaneo				10,248,852	XXX	11,255,823	10,279,000	10,266,203		3,050			XXX	XXX	XXX	127,317	402,185	XXX	XXX
	rid Securities – Issuer Obligat																			
	rid Securities – Residential Mo																· ·			
	rid Securities - Commercial Mon																			
	rid Securities - Other Loan-Bac																			
	ent, Subsidiaries and Affiliate																			
	ent, Subsidiaries and Affiliate																			
	Bonds - Parent, Subsidiaries and Affiliates - Commercial Mortgage-Backed Securities  Bonds - Parent, Subsidiaries and Affiliates - Other Loan-Backed and Structured Securities																			
	ent. Subsidiaries and Affiliate																			
	ent, Subsidiaries and Affiliate																			
	Identified Funds - Exchange Tra																			
Bonds - SV0	Identified Funds - Bond Mutual	Funds - as	s Identifie	ed by the SVO																
	ffiliated Bank Loans - Unaffili																			
	ffiliated Bank Loans - Unaffili																			
	Bonds - Total Bonds - Subtotal				67,567,291	XXX	71,395,826	62,739,000	63,830,727		(407,236)			XXX	XXX	XXX	603,166	2,640,420	XXX	XXX
7799999 -		s – Resider	ntial Mortg	gage-Backed	7 400 045	VVV	7 500 004	7 400 540	7 400 400		0.400			VVV	VVV	VVV	0 505	045 745	VVV	VVV
000005																				
8399999	7,799999 - Bonds - Total Bonds - Subtotals - Residential Mortgage-Backed Securities																			

# 10.2

### ANNUAL STATEMENT FOR THE YEAR 2020 OF THE SOLBERG REINSURANCE COMPANY

Е	ook/A	djusted Carrying Value by	NAIC	Designation Category Fe	ootnot	e:								
	1A	\$ 39,132,218	1B	\$ 5,986,467	1C	\$ 3,061,807	1D	\$ 4,994,241	1E	\$ 5,543,796	1F	\$ 5,080,092	1G	\$ 1,393,880
	2A	\$ 3,011,128	2B	\$ 997,929	2C	\$ 1,817,661								
	3A	\$	3B	\$	3C	\$								
	4A	\$	4B	\$	4C	\$								
	5A	\$	5B	\$	5C	\$								

Schedule D - Part 2 - Section 1

## **NONE**

Schedule D - Part 2 - Section 2

**NONE** 

Schedule D - Part 3

**NONE** 

## **SCHEDULE D - PART 4**

SCHEDULE D - PART 4																			
Showing all Long-Term Bonds and Stocks <b>SOLD, REDEEMED</b> or Otherwise <b>DISPOSED OF</b> During Current Year																			
1	2	3 4	5	6	7	8	9	10		Change in I	Book/Adjusted Ca	arrying Value		16	17	18	19	20	21
		F o r						Prior Year	11	12	13 Current Year's	14	15	Book/				Bond	
CUSIP Identi- fication	Description Governments	i g n Disposal Date	Name of Purchaser	Number of Shares of Stock	Consideration	Par Value	Actual Cost	Book/ Adjusted Carrying Value	Unrealized Valuation Increase/ (Decrease)	Current Year (Amortization)/ Accretion	Other-Than- Temporary Impairment Recognized	Total Change in B./A.C.V. (11+12-13)	Total Foreign Exchange Change in B./A.C.V.	Adjusted Carrying Value at Disposal Date	Foreign Exchange Gain (Loss) on Disposal	Realized Gain (Loss) on Disposal	Total Gain (Loss) on Disposal	Interest/Stock Dividends Received During Year	Stated Contractual Maturity Date
			SECURITY CALLED BY ISSUER																
	FFCB 2.5 07/27-07/17 (A)	02/03/2020	at 100.000	XXX	10,000,000	10,000,000	9,996,663	9,997,618		26		26		9,997,644		2,356	2,356	139,583	07/12/2027
	Bonds - U.S. Governments				10,000,000	10,000,000	9,996,663	9,997,618		26		26		9,997,644		2,356	2,356	139,583	XXX
	Other Governments																		
	Abonds - U.S. States, Territories and Possessions (Direct and Guaranteed)  Sonds - U.S. Political Subdivisions of States, Territories and Possessions (Direct and Guaranteed)																		
	onds - U.S. Political Subdivisions of States, Territories and Possessions (Direct and Guaranteed)																		
Bonds - U.S.	onds - U.S. Special Revenue and Special Assessment and all Non-Guaranteed Obligations of Agencies and Authorities of Governments and Their Political Subdivisions    Security Called By ISSIER																		
13034P-UH-8. CA HOUSING FIN AGCY MFH       2015A.																			
	64971W-FL-9 NY NYC TFA PIT 2011B 05/04/2020 WELLS FARGO XXX 2.645.775 2.500.000 2.505.275 2.502.637 (1871) (1871) 2.502.450 143.325 143.325 60.347 08/01/2024																		
			SECURITY CALLED BY ISSUER			, ,								1					
	KY OWENSBORO ELECTRIC 2013A	01/02/2020_		XXX	1,000,000	1,000,000	1,000,000	1,000,000						1,000,000				17 , 000	01/01/2021
3199999 - E	Bonds - U.S. Special Revenue and Spec Agencies and Authorities of Govern	nments and Their	nd all Non-Guaranteed Obliga Political Subdivisions	tions of	4.340.775	4,195,000	4,200,275	4,197,637		(187)		(187)		4,197,450		143.325	143.325	98,814	XXX
Bonds - Indus	strial and Miscellaneous (Unaffiliated		TOTTETOAT SUBGIVISTORS		4,040,773	4,133,000	4,200,273	4,107,007		(107)	1	(107)	/1	4,107,400		140,020	140,020	30,014	AAA
	MEDTRONIC INC 3.5 15MAR25	10/29/2020	SECURITY CALLED BY ISSUER at 112.742	XXX	676,452	600,000	594,252	596,810		468		468		597,278		2,722	2,722	98,222	03/15/2025
3899999 - E	Bonds - Industrial and Miscellaneous	(Unaffiliated)	•	•	676,452	600,000	594,252	596,810		468		468		597,278		2,722	2,722	98,222	XXX
Bonds - Hybri	id Securities						•	•	•	•	•	•	•	•	•	•			
	nt, Subsidiaries, and Affiliates																		
Bonds - SV0 I	Identified Funds																		
	otals - Unaffiliated Bank Loans																		
	Bonds - Subtotals - Bonds - Part 4				15,017,227					307		307		14,792,372		148,403	148,403	336,619	
	Bonds - Subtotals - Bonds				15,017,227	14,795,000	14,791,190	14,792,065		307		307		14,792,372		148,403	148,403	336,619	XXX
	ocks - Industrial and Miscellaneous (U																		
	ocks - Industrial and Miscellaneous (U																		
	ocks - Parent, Subsidiaries and Affil																		
	ocks - Parent, Subsidiaries and Affil																		
	s - Industrial and Miscellaneous (Unat s - Industrial and Miscellaneous (Unat		iy iraded																
	s - Parent, Subsidiaries, and Affilia		lod																
	s - Parent, Subsidiaries and Affiliate		eu																
	s - Mutual Funds	oo ottioi																	
	s - Unit Investment Trusts																		
	s - Closed-End Funds																		
												I							
											<b></b>	<b>4</b>			ļ	ļ			ļ
		ļ <del> </del>									<b></b>	<b>∤</b>			ļ	ļ			
		···		+	-		-			+	<del> </del>	<del> </del>	+		<del> </del>	<del> </del>			<b>†</b>
		ll		†			·			·	<b>†</b>	†	·	+	<b>†</b>	†			†
											1	1				1			1
			1	1	1		1	1		1	1	1	1	1	1	1			1

Schedule D - Part 5
NONE

Schedule D - Part 6 - Section 1

**NONE** 

Schedule D - Part 6 - Section 2

**NONE** 

Schedule DA - Part 1

NONE

Schedule DB - Part A - Section 1

**NONE** 

Schedule DB - Part A - Section 2

NONE

Schedule DB - Part B - Section 1

**NONE** 

Schedule DB - Part B - Section 2

**NONE** 

Schedule DB - Part D - Section 1

NONE

Schedule DB - Part D - Section 2

**NONE** 

Schedule DB - Part E

**NONE** 

Schedule DL - Part 1

NONE

Schedule DL - Part 2

## **SCHEDULE E - PART 1 - CASH**

1 2 3 4 Aroused of Interest Received Depositions of Entered Programs of Table Clarific Received Deposition of Table Clarific Received Deposition of Table Clarific Received Deposition of Table Clarific Received Deposition of Table Clarific Received Deposition of Table Clarific Received Deposition of Table Clarific Received Deposition of Table Clarific Received Deposition of Table Clarific Received Deposition of Table Clarific Received Deposition of Table Clarific Received Deposition of Table Clarific Received Deposition of Table Clarific Received Deposition of Table Clarific Received Deposition of Table Clarific Received Deposition of Table Clarific Received Deposition of Table Clarific Received Deposition of Table Clarific Received Deposition of Table Clarific Received Deposition of Table Clarific Received Deposition of Table Clarific Received Deposition of Table Clarific Received Deposition of Table Clarific Received Deposition of Table Clarific Received Deposition of Table Clarific Received Deposition of Table Clarific Received Deposition of Table Clarific Received Deposition of Table Clarific Received Deposition of Table Clarific Received Deposition of Table Clarific Received Deposition of Table Clarific Received Deposition of Table Clarific Received Deposition of Table Clarific Received Deposition of Table Clarific Received Deposition of Table Clarific Received Deposition of Table Clarific Received Deposition of Table Clarific Received Deposition of Table Clarific Received Deposition of Table Clarific Received Deposition of Table Clarific Received Deposition of Table Clarific Received Deposition of Table Clarific Received Deposition of Table Clarific Received Deposition of Table Clarific Received Deposition of Table Clarific Received Deposition of Table Clarific Received Deposition of Table Clarific Received Deposition of Table Clarific Received Deposition of Table Clarific Received Deposition of Table Clarific Received Deposition of Table Clarific Received Deposition of Table Clarific Received Deposition o			SCHEDULE E -			CASH			
Code   Rate of   Code   Rate of   Code   Rate of   Code   Code   Code   Code   Code   Code   Code   Code   Code   Code   Code   Code   Code   Code   Code   Code   Code   Code   Code   Code   Code   Code   Code   Code   Code   Code   Code   Code   Code   Code   Code   Code   Code   Code   Code   Code   Code   Code   Code   Code   Code   Code   Code   Code   Code   Code   Code   Code   Code   Code   Code   Code   Code   Code   Code   Code   Code   Code   Code   Code   Code   Code   Code   Code   Code   Code   Code   Code   Code   Code   Code   Code   Code   Code   Code   Code   Code   Code   Code   Code   Code   Code   Code   Code   Code   Code   Code   Code   Code   Code   Code   Code   Code   Code   Code   Code   Code   Code   Code   Code   Code   Code   Code   Code   Code   Code   Code   Code   Code   Code   Code   Code   Code   Code   Code   Code   Code   Code   Code   Code   Code   Code   Code   Code   Code   Code   Code   Code   Code   Code   Code   Code   Code   Code   Code   Code   Code   Code   Code   Code   Code   Code   Code   Code   Code   Code   Code   Code   Code   Code   Code   Code   Code   Code   Code   Code   Code   Code   Code   Code   Code   Code   Code   Code   Code   Code   Code   Code   Code   Code   Code   Code   Code   Code   Code   Code   Code   Code   Code   Code   Code   Code   Code   Code   Code   Code   Code   Code   Code   Code   Code   Code   Code   Code   Code   Code   Code   Code   Code   Code   Code   Code   Code   Code   Code   Code   Code   Code   Code   Code   Code   Code   Code   Code   Code   Code   Code   Code   Code   Code   Code   Code   Code   Code   Code   Code   Code   Code   Code   Code   Code   Code   Code   Code   Code   Code   Code   Code   Code   Code   Code   Code   Code   Code   Code   Code   Code   Code   Code   Code   Code   Code   Code   Code   Code   Code   Code   Code   Code   Code   Code   Code   Code   Code   Code   Code   Code   Code   Code   Code   Code   Code   Code   Code   Code   Code   Code   Code   Code   Code   Code   Code   Code   Code   Code		1		2	3	4	5	6	7
CTI   Serie   X		Depository	,	Code		Received During	Accrued December 31 of	Balance	*
0199999 Totals - Open Deposition		OPEN DEPOSITORIES							
allowable inmit nary one depository - Open Depositories 133	CitiBank N.A	A				150,409		3,896,790	XXX
0199999 Totals - Open Depositories	0199998	Deposits in1	depositories that do not exceed the						
3399999 Total Cash on Deposit  332 334 150, 403 3, 346, 703 33  0399999 Total Cash on Deposit  333 333 333 333 33			- Open Depositories	XXX	XXX			49,916	
0499999 Cash in Company's Office XXX XXX XXX XXX XXX XXX XXX XXX	0199999	Totals - Open Depositories		XXX	XXX	150,409		3,946,706	XXX
0499999 Cash in Company's Office XXX XXX XXX XXX XXX XXX XXX XXX									
0499999 Cash in Company's Office XXX XXX XXX XXX XXX XXX XXX XXX									
0499999 Cash in Company's Office XXX XXX XXX XXX XXX XXX XXX XXX									
0499999 Cash in Company's Office XXX XXX XXX XXX XXX XXX XXX XXX									
0499999 Cash in Company's Office XXX XXX XXX XXX XXX XXX XXX XXX									
0499999 Cash in Company's Office XXX XXX XXX XXX XXX XXX XXX XXX									
0499999 Cash in Company's Office XXX XXX XXX XXX XXX XXX XXX XXX									
0499999 Cash in Company's Office XXX XXX XXX XXX XXX XXX XXX XXX									
0499999 Cash in Company's Office XXX XXX XXX XXX XXX XXX XXX XXX									
0499999 Cash in Company's Office XXX XXX XXX XXX XXX XXX XXX XXX	l								
0499999 Cash in Company's Office XXX XXX XXX XXX XXX XXX XXX XXX									
0499999 Cash in Company's Office XXX XXX XXX XXX XXX XXX XXX XXX	ļ				ļ				-
0499999 Cash in Company's Office XXX XXX XXX XXX XXX XXX XXX XXX									
0499999 Cash in Company's Office XXX XXX XXX XXX XXX XXX XXX XXX									
0499999 Cash in Company's Office XXX XXX XXX XXX XXX XXX XXX XXX									
0499999 Cash in Company's Office XXX XXX XXX XXX XXX XXX XXX XXX									
0499999 Cash in Company's Office XXX XXX XXX XXX XXX XXX XXX XXX									
0499999 Cash in Company's Office XXX XXX XXX XXX XXX XXX XXX XXX									
0499999 Cash in Company's Office XXX XXX XXX XXX XXX XXX XXX XXX									
0499999 Cash in Company's Office XXX XXX XXX XXX XXX XXX XXX XXX									
0499999 Cash in Company's Office XXX XXX XXX XXX XXX XXX XXX XXX									
0499999 Cash in Company's Office XXX XXX XXX XXX XXX XXX XXX XXX									
0499999 Cash in Company's Office XXX XXX XXX XXX XXX XXX XXX XXX									.
0499999 Cash in Company's Office XXX XXX XXX XXX XXX XXX XXX XXX									
0499999 Cash in Company's Office XXX XXX XXX XXX XXX XXX XXX XXX									
0499999 Cash in Company's Office XXX XXX XXX XXX XXX XXX XXX XXX									
0499999 Cash in Company's Office XXX XXX XXX XXX XXX XXX XXX XXX									
0499999 Cash in Company's Office XXX XXX XXX XXX XXX XXX XXX XXX									
0499999 Cash in Company's Office XXX XXX XXX XXX XXX XXX XXX XXX									
0499999 Cash in Company's Office XXX XXX XXX XXX XXX XXX XXX XXX									
0499999 Cash in Company's Office XXX XXX XXX XXX XXX XXX XXX XXX									
0499999 Cash in Company's Office XXX XXX XXX XXX XXX XXX XXX XXX					····				-
0499999 Cash in Company's Office XXX XXX XXX XXX XXX XXX XXX XXX									
0499999 Cash in Company's Office XXX XXX XXX XXX XXX XXX XXX XXX									.
0499999 Cash in Company's Office XXX XXX XXX XXX XXX XXX XXX XXX					ļ			<u> </u>	-
0499999 Cash in Company's Office XXX XXX XXX XXX XXX XXX XXX XXX									
0499999 Cash in Company's Office XXX XXX XXX XXX XXX XXX XXX XXX									
0499999 Cash in Company's Office XXX XXX XXX XXX XXX XXX XXX XXX					ļ				-
0499999 Cash in Company's Office XXX XXX XXX XXX XXX XXX XXX XXX									
0499999 Cash in Company's Office XXX XXX XXX XXX XXX XXX XXX XXX									
0499999 Cash in Company's Office XXX XXX XXX XXX XXX XXX XXX XXX									
0499999 Cash in Company's Office XXX XXX XXX XXX XXX XXX XXX XXX					ļ				
0499999 Cash in Company's Office XXX XXX XXX XXX XXX XXX XXX XXX									
0499999 Cash in Company's Office XXX XXX XXX XXX XXX XXX XXX XXX									
0499999 Cash in Company's Office XXX XXX XXX XXX XXX XXX XXX XXX									-
0499999 Cash in Company's Office XXX XXX XXX XXX XXX XXX XXX XXX	·····				ļ				
0499999 Cash in Company's Office XXX XXX XXX XXX XXX XXX XXX XXX	l				<u> </u>				
0499999 Cash in Company's Office XXX XXX XXX XXX XXX XXX XXX XXX									
0499999 Cash in Company's Office XXX XXX XXX XXX XXX XXX XXX XXX									-
0499999 Cash in Company's Office XXX XXX XXX XXX XXX XXX XXX XXX				······	ļ				-
0499999 Cash in Company's Office XXX XXX XXX XXX XXX XXX XXX XXX	0399999	Total Cash on Deposit		ХХХ	ХХХ	150 409		3 946 706	ххх
	0499999	Cash in Company's Office					XXX	3,5.5,7.00	
								3,946,706	

TOTALS	OF DEPOSITORY	BALANCES ON THE LAS	T DAY OF EACH MO	NTH DURING THE CURRENT YEAR

1. January	23 , 147 , 778	4. April	38,280,092	7. July	40,017,370	10. October	10,529,125
2. February	33,857,800	5. May	41,507,563	8. August	40,318,716	11. November	11,109,602
3. March	38,162,922	6. June	39,895,925	9. September	9,609,142	12. December	3,946,706

## **SCHEDULE E - PART 2 - CASH EQUIVALENTS**

Show Invoctments	Owned December 31	of Current Vear

	1   2   3   4   5   6   7   8   9												
1	_		4 Date	5 Rate of	6 Maturity	7 Book/Adjusted	8 Amount of Interest	9 Amount Received					
CUSIP	Description	Code	Acquired	Interest	Date	Carrying Value	Due & Accrued	During Year					
Bonds - U.S. Governme	nents - Issuer Obligations	•	· · · · · · · · · · · · · · · · · · ·		<u> </u>								
XXX	B 0.0 1/7/2021		12/28/2020	0.0		9,999,883		58					
	B 0.0 01/21		12/30/2020	0.0	5001/12/2021	1,499,977		4					
	U.S. Governments - Issuer Obligations					11,499,860		62					
Bonds - U.S. Governme	nents – Residential Mortgage-Backed Securities												
	nents – Commercial Mortgäge-Backed Securities												
	nents – Other Loan-Backed and Structured Securities												
	U.S. Governments - Subtotals - U.S. Governments					11,499,860		62					
	overnments – Issuer Obligations												
Bonds - All Other Go	overnments – Residential Mortgage-Backed Securities												
	overnments – Commercial Mortgage-Backed Securities												
	overnments – Other Loan-Backed and Structured Securities												
	Territories and Possessions (Direct and Guaranteed) - Issuer Obligations												
	Territories and Possessions (Direct and Guaranteed) - Residential Mortgage-Backed Se												
	Territories and Possessions (Direct and Guaranteed) - Commercial Mortgage-Backed Secu												
	Territories and Possessions (Direct and Guaranteed) - Other Loan-Backed and Structur												
	cal Subdivisions of States, Territories and Possessions (Direct and Guaranteed) – Issu												
	cal Subdivisions of States, Territories and Possessions (Direct and Guaranteed) – Resi												
Bonds - U.S. Politica	cal Subdivisions of States, Territories and Possessions (Direct and Guaranteed) – Comm	ercial Mortgage-Backed	Securities										
Bonds - U.S. Politica	cal Subdivisions of States, Territories and Possessions (Direct and Guaranteed) – Othe	r Loan-Backed and Struc	tured Securities										
	Revenue and Special Assessment Obligations and all Non-Guaranteed Obligations of Age												
Bonds - U.S. Special	Revenue and Special Assessment Obligations and all Non-Guaranteed Obligations of Age	ncies and Authorities o	f Governments and Their	Political Subdivisions - F	esidential Mortgage-Ba	cked Securities							
	and Special Assessment Obligations and all Non-Guaranteed Obligations of Agencies an												
	Revenue and Special Assessment Obligations and all Non-Guaranteed Obligations of Age	ncies and Authorities o	f Governments and Their	Political Subdivisions - 0	ther Loan-Backed and S	tructured Securities							
	and Miscellaneous – Issuer Obligations												
	and Miscellaneous (Unaffiliated) – Residential Mortgage-Backed Securities												
	and Miscellaneous (Unaffiliated) – Commercial Mortgage-Backed Securities												
	and Miscellaneous (Unaffiliated) – Other Loan-Backed and Structured Securities												
	ities – Issuer Obligations												
	ities – Residential Mortgage-Backed Securities												
	ities – Commercial Mortgage-Backed Securities												
	ities – Other Loan-Backed and Structured Securities												
	sidiaries and Affiliates Bonds – Issuer Obligations												
	sidiaries and Affiliates Bonds – Residential Mortgage-Backed Securities												
	idiaries and Affiliates Bonds – Commercial Mortgage-Backed Securities												
	sidiaries and Affiliates Bonds – Other Loan-Backed and Structured Securities												
	sidiaries and Affiliates Bonds - Affiliated Bank Loans - Issued												
	sidiaries and Affiliates Bonds - Affiliated Bank Loans - Acquired												
	ed Funds - Exchange Traded Funds -as Identified by the SVO												
	ed Funds - Bond Mutual Funds - as Identified by the SVO												
	Bank Loans – Unaffiliated Bank Loans – Issued												
	l Bank Loans – Unaffiliated Bank Loans – Acquired												
	Total Bonds - Subtotals - Issuer Obligations					11,499,860		62					
	Total Bonds - Subtotals - Bonds					11,499,860		62					
Sweep Accounts													
Exempt Money Market I	Mutual Funds — as Identified by SVO												
All Other Money Mark	et Mutual Funds												
Other Cash Equivalen													
8899999 Total Ca	ash Equivalents					11,499,860		62					
	·				!			-					

#### Book/Adjusted Carrying Value by NAIC Designation Category Footnote:

1A	<b>\$</b> 11,499,860	1B	\$ 1C	\$ 1D	\$ 1E	\$ 1F	\$ 1G	\$ 
2A	\$	2B	\$ 2C	\$				
3A	\$	3B	\$ 3C	\$				
4A	\$	4B	\$ 4C	\$				
5A	\$	5B	\$ 5C	\$				
6	\$							

### **SCHEDULE E - PART 3 - SPECIAL DEPOSITS**

		1	2	Deposits For the Benefit of All Policyholders		All Other Special Deposits	
	States, etc.	Type of Deposits	Purpose of Deposits	3 Book/Adjusted Carrying Value	4 Fair Value	5 Book/Adjusted Carrying Value	6 Fair Value
1.	. AlabamaAL			Jan., mg - ma			
	. Alaska AK						
3.	. Arizona AZ						
4.	. Arkansas AR						
5.	. California CA						
6.	. Colorado CO						
7.	. Connecticut CT						
8.	. Delaware DE						
	. District of Columbia DC						
10.	. Florida FL						
	. Georgia GA						
	. Hawaii HI						
	. Idaho ID						
	. Illinois IL						
	. Indiana IN						
	. lowa IA						
	. Kansas KS						
	. Kentucky KY						
	. Louisiana LA						
	. Maine ME	i					
	. Maryland MD						
	. Massachusetts MA						
	. Michigan MI						
	. Minnesota MN . Mississippi MS	l l					
	. Missouri MC	1					
	. Montana MT	·					
	. Nebraska NE						
	. Nevada NV						
	. New Hampshire NH						
	. New Jersey NJ						
	. New Mexico NM						
	. New York						
	. North Carolina NC						
	. North Dakota ND						
	. Ohio OH						
	. OklahomaOK						
	. Oregon OR						
	. Pennsylvania PA						
	. Rhode Island RI						
41.	. South Carolina SC						
	. South Dakota SD						
	. Tennessee TN						
	. Texas TX						
	. Utah UT						
46	. Vermont VT						
47.	. VirginiaVA						
48.	. Washington WA	.					
49.	. West Virginia WV						
50.	. Wisconsin WI						
51.	. Wyoming WY						
52.	. American Samoa AS						
53.	. Guam GU						
54.	. Puerto Rico PR						
	. US Virgin Islands VI	ļ					
56.	. Northern Mariana Islands MP						
	. Canada CA						
58.	. Aggregate Alien and Other OT	XXX	XXX				
59.	. Total	XXX	XXX				
DETAIL	S OF WRITE-INS						
5801.							
5802.							
5803.							
5898.	Sum of remaining write-ins for Lin 58 from overflow page	еХХХ	XXX				
5899.	Totals (Lines 5801 - 5803 + 5898	)					
	(Line 58 above)	XXX	XXX				