

ANNUAL STATEMENT

For the Year Ended December 31, 2024 OF THE CONDITION AND AFFAIRS OF THE

SOLBERG REINSURANCE COMPANY

NAIC Group Code 0043		npany Code00000 Employe	r's ID Number 61-1583842
Organized under the Laws of	lowa	, State of Domicile or Port of Entry	Jowa
Country of Domicile		United States	
Licensed as business type: Life	e, Accident and Health [x]	Fraternal Benefit Societies []	
Incorporated/Organized	12/27/2011	Commenced Business	12/30/2011
Statutory Home Office	8300 Mills Civic Parkway	. West D	Des Moines, IA, US 50266
	(Street and Number)	(City or To	own, State, Country and Zip Code)
Main Administrative Office		8300 Mills Civic Parkway	
		(Street and Number)	
	loines, IA, US 50266		0-5500
(City or Town, S	tate, Country and Zip Code)	(Area Code) (7	Felephone Number)
Mail Address	8300 Mills Civic Parkway	, West Des N	Noines, IA, US 50266
	(Street and Number or P.O. Box)	(City or Town, S	State, Country and Zip Code)
Primary Location of Books and F	Records	8300 Mills Civic Parkwa	ау
		(Street and Number)	
	loines, IA, US 50266		0-5500
(City or Town, S	tate, Country and Zip Code)	(Area Code) (Telephor	ne Number) (Extension)
Internet Web Site Address		N/A	
Statutory Statement Contact	Daniel Edward Edsen		515-440-5500
	(Name)		(Telephone Number) (Extension)
	SFGMEMBERS.COM		6-0249 umber)
(E-	Mail Address)		umber)
		FICERS	
Name	Title	Name	Title
	President, Chairman and Chief		SVP, General Counsel and
Esfandyar Eruch Dinshaw	, Executive Officer SVP, Chief Financial Officer &	Amy Elizabeth Teas	, Secretary
David Christopher Attaway		Eric Yung Hsi Lin	, SVP & Corporate Actuary
Baria Cimetophor / Maria)		OFFICERS	,
			r
	DIRECTOR	OR TRUSTEES	
Fofonduar Fruch Dinahau		William Leo Lowe	Donald Thomas Lyons
Esfandyar Eruch Dinshaw Robert Ray TeKolste	Amy Elizabeth Teas #	VVIIIIaIII Leo Lowe	Donaid Thomas Lyons
Robert Ray Terroiste			
State of	owa		
	ss		
County ofD	allas		
above, all of the herein described as that this statement, together with re liabilities and of the condition and af and have been completed in accorda may differ; or, (2) that state rules or knowledge and belief, respectively. I	sets were the absolute property of the said replated exhibits, schedules and explanations the fairs of the said reporting entity as of the reporance with the NAIC Annual Statement Instruction regulations require differences in reporting not furthermore, the scope of this attestation by the enclosed statement. Amy I was a said reporting the said of the enclosed statement. Amy I was a said reporting the said reporting the enclosed statement.	ey are the described officers of said reporting e porting entity, free and clear from any liens or cerein contained, annexed or referred to, is a fit ting period stated above, and of its income and one and Accounting Practices and Procedures me telated to accounting practices and procedure ele described officers also includes the related cortronic filing) of the enclosed statement. The electronic filing of the enclosed statement. The electronic filing the procedure of the proce	claims thereon, except as herein stated, and all and true statement of all the assets and deductions therefrom for the period ended anual except to the extent that: (1) state law s, according to the best of their information corresponding electronic filing with the NAIC
	- Control of the Cont	a. Is this an original fil	ing? Yes [X] No []
Subscribed and sweet to before	a this	b. If no:	
Subscribed and sworn to before me day of	February, 2025	1. State the amend	ment number
		2. Date filed	
	`	Number of pages	attached

HEIDI LYNN COBURN Commission Number 226018 My Commission Expires

ASSETS

		T		Dries Vees	
		1	Current Year 2	3	Prior Year
		'	2	3	4
				Net Admitted Assets	Net Admitted
		Assets	Nonadmitted Assets	(Cols. 1 - 2)	Assets
1.	Bonds (Schedule D)	45,461,743		45,461,743	50.602.420
2.	,				
۷.	Stocks (Schedule D):				
	2.1 Preferred stocks				
	2.2 Common stocks				
3.	Mortgage loans on real estate (Schedule B):				
	3.1 First liens				
				i i	
	3.2 Other than first liens				
4.	Real estate (Schedule A):				
	4.1 Properties occupied by the company (less				
	\$ encumbrances)				
	,				
	4.2 Properties held for the production of income				
	(less \$ encumbrances)				
	4.3 Properties held for sale (less				
	\$ encumbrances)				
_	,				
5.	Cash (\$4,693,805 , Schedule E-Part 1), cash equivalents				
	(\$9,991,492 , Schedule E-Part 2) and short-term				
	investments (\$, Schedule DA)	14,685,297		14,685,297	13,662,397
6.	Contract loans (including \$premium notes)				
7.	Derivatives (Schedule DB)		i .		
8.	Other invested assets (Schedule BA)		 	 	
9.	Receivables for securities		ļ		
10.	Securities lending reinvested collateral assets (Schedule DL)				
11.	Aggregate write-ins for invested assets	i		i i	
i				00 447 040	04.004.04=
12.	Subtotals, cash and invested assets (Lines 1 to 11)	60 , 147 , 040		60 , 147 , 040	64,264,817
13.	Title plants less \$charged off (for Title insurers				
	only)				
14.	Investment income due and accrued			.418,536	
		410,000		410,330	402,042
15.	Premiums and considerations:				
	15.1 Uncollected premiums and agents' balances in the course of				
	collection				
	15.2 Deferred premiums, agents' balances and installments booked but				
	deferred and not yet due (including \$earned				
	but unbilled premiums)				
	15.3 Accrued retrospective premiums (\$) and				
	contracts subject to redetermination (\$)				
16.	Reinsurance:				
	16.1 Amounts recoverable from reinsurers				
	16.2 Funds held by or deposited with reinsured companies				344 , 247 , 957
	16.3 Other amounts receivable under reinsurance contracts			9,336,923	2,300,373
4-7				i i	2,000,070
17.	Amounts receivable relating to uninsured plans				
18.1	Current federal and foreign income tax recoverable and interest thereon				
18.2	Net deferred tax asset	11,044,199	7,995,580	3,048,619	2,855,354
19.	Guaranty funds receivable or on deposit				
20.	Electronic data processing equipment and software	+			
21.	Furniture and equipment, including health care delivery assets				
	(\$)				
22.	Net adjustment in assets and liabilities due to foreign exchange rates		i		
23.	Receivables from parent, subsidiaries and affiliates	i			312,090
İ	•		i		
24.	Health care (\$) and other amounts receivable				
25.	Aggregate write-ins for other-than-invested assets	488,946,310	ļ	488,946,310	525,820,592
26.	Total assets excluding Separate Accounts, Segregated Accounts and				
	Protected Cell Accounts (Lines 12 to 25)	903 021 103	7,995,580	895,025,613	940,253,225
27			,,,,,,,,,,,,,,,,,,,,,,,,,,,,,,,,,,,,,,,		
27.	From Separate Accounts, Segregated Accounts and Protected				
	Cell Accounts				
28.	Total (Lines 26 and 27)	903,021,193	7,995,580	895,025,613	940,253,225
DETAIL	S OF WRITE-INS				
1					
1102.		1			
1103.					
1198.		i			
			i	i	
i	Summary of remaining write-ins for Line 11 from overflow page		i	i	
1199.	Summary of remaining write-ins for Line 11 from overflow page Totals (Lines 1101 through 1103 plus 1198) (Line 11 above)				
i	Summary of remaining write-ins for Line 11 from overflow page				
1199.	Summary of remaining write-ins for Line 11 from overflow page Totals (Lines 1101 through 1103 plus 1198) (Line 11 above)			488,946,310	
1199. 2501.	Summary of remaining write-ins for Line 11 from overflow page Totals (Lines 1101 through 1103 plus 1198) (Line 11 above) LLC note guarantee.	488,946,310		488,946,310	525,820,592
1199. 2501. 2502. 2503.	Summary of remaining write-ins for Line 11 from overflow page	488,946,310		488,946,310	525,820,592
1199. 2501. 2502.	Summary of remaining write-ins for Line 11 from overflow page	488,946,310		488,946,310	525,820,592

LIABILITIES, SURPLUS AND OTHER FUNDS

		1 Current Year	2 Prior Year
1.	Aggregate reserve for life contracts \$821,776,697 (Exhibit 5, Line 9999999) less		
2	\$ included in Line 6.3 (including \$ Modco Reserve) Aggregate reserve for accident and health contracts (including \$ Modco Reserve).		
	Liability for deposit-type contracts (Exhibit 7, Line 14, Col. 1) (including \$		
	Contract claims:		
	4.1 Life (Exhibit 8, Part 1, Line 4.4, Col. 1 less sum of Cols. 9, 10 and 11)		
5.	Policyholders' dividends/refunds to members \$and coupons \$due and		
	unpaid (Exhibit 4, Line 10)		
6.	Provision for policyholders' dividends, refunds to members and coupons payable in following calendar year—estimated amounts:		
	6.1 Policyholders' dividends and refunds to members apportioned for payment (including \$ Modco)		
	6.2 Policyholders' dividends and refunds to members not yet apportioned (including \$ Modco)		
	6.3 Coupons and similar benefits (including \$ Modco)		
	Amount provisionally held for deferred dividend policies not included in Line 6		
0.	\$discount; including \$accident and health premiums (Exhibit 1,		
	Part 1, Col. 1, sum of Lines 4 and 14)		
9.	Contract liabilities not included elsewhere:		
	9.1 Surrender values on canceled contracts 9.2 Provision for experience rating refunds, including the liability of \$ accident and		
	health experience rating refunds of which \$ is for medical loss ratio rebate per the Public		
	Health Service Act		
	9.3 Other amounts payable on reinsurance, including \$ assumed and \$ Ceded		
10.	9.4 Interest Maintenance Reserve (IMR, Line 6)	133,001	179,900
	\$		
	Commissions and expense allowances payable on reinsurance assumed		
	General expenses due or accrued (Exhibit 2, Line 12, Col. 7)	338,696	363,930
13.	allowances recognized in reserves, net of reinsured allowances)		
14.	Taxes, licenses and fees due or accrued, excluding federal income taxes (Exhibit 3, Line 9, Col. 6)		
	Current federal and foreign income taxes, including \$ on realized capital gains (losses)		
	Net deferred tax liability		
	Amounts withheld or retained by reporting entity as agent or trustee		
	Amounts held for agents' account, including \$ agents' credit balances		
	Remittances and items not allocated		
	Liability for benefits for employees and agents if not included above		
	Borrowed money \$ and interest thereon \$		
	Dividends to stockholders declared and unpaid		
24.	Miscellaneous liabilities: 24.01 Asset valuation reserve (AVR, Line 16, Col. 7)	121 662	137 129
	24.02 Reinsurance in unauthorized and certified (\$) companies	121,002	101 , 120
	24.03 Funds held under reinsurance treaties with unauthorized and certified (\$) reinsurers		
	24.04 Payable to parent, subsidiaries and affiliates		
	24.05 Drafts outstanding		
	24.07 Funds held under coinsurance		
	24.08 Derivatives		
	24.09 Payable for securities		
	24.11 Capital notes \$and interest thereon \$		
	Aggregate write-ins for liabilities		070,000,004
	Total liabilities excluding Separate Accounts business (Lines 1 to 25)	833,251,344	879,699,204
	Total liabilities (Lines 26 and 27)		879,699,204
29.	Common capital stock	100,000	100,000
	Preferred capital stock		
	Aggregate write-ins for other than special surplus funds		
33.	Gross paid in and contributed surplus (Page 3, Line 33, Col. 2 plus Page 4, Line 51.1, Col. 1)	2,400,000	2,400,000
	Aggregate write-ins for special surplus funds		
	Unassigned funds (surplus)	(429,072,041)	(467,766,572)
50.	36.1shares common (value included in Line 29 \$		
	36.2shares preferred (value included in Line 30 \$		
	Surplus (Total Lines 31+32+33+34+35-36) (including \$	61,674,269 61,774,269	60,454,021 60,554,021
	Totals of Lines 29, 30 and 37 (Page 4, Line 55)	895,025,613	940,253,225
	LS OF WRITE-INS	000,000,000	0.10,200,220
2501.			
2502. 2503.			
2503. 2598.	Summary of remaining write-ins for Line 25 from overflow page		
2599.	Totals (Lines 2501 through 2503 plus 2598) (Line 25 above)		
3101.			
3102. 3103.			
	Summary of remaining write-ins for Line 31 from overflow page		
3199.	Totals (Lines 3101 through 3103 plus 3198) (Line 31 above)		
	LLC note guarantee	i	
3402. 3403.			
3498.	Summary of remaining write-ins for Line 34 from overflow page		
3499.	Totals (Lines 3401 through 3403 plus 3498) (Line 34 above)	488,946,310	525,820,592

SUMMARY OF OPERATIONS

	SUMMART OF OPERATIONS		
		1 Current Year	2 Prior Year
1	Premiums and annuity considerations for life and accident and health contracts	61 751 524	69,594,138
2.	Considerations for supplementary contracts with life contingencies		
3.	Net investment income (Exhibit of Net Investment Income, Line 17)	2,286,228	2 , 164 , 121
4.	Amortization of Interest Maintenance Reserve (IMR, Line 5)	46 , 187	71,653
	Separate Accounts net gain from operations excluding unrealized gains or losses		
	Commissions and expense allowances on reinsurance ceded (Exhibit 1, Part 2, Line 26.1, Col. 1)		
	seserve adjustments on reinsurance ceded		
	Miscellaneous Income: 8.1 Income from fees associated with investment management, administration and contract guarantees from Separate		
	Accounts		
	8.2 Charges and fees for deposit-type contracts		
	8.3 Aggregate write-ins for miscellaneous income	17,993,101	18,443,262
9.	Totals (Lines 1 to 8.3)	82,077,039	90,273,173
10.	Death benefits	70,213,652	80,734,166
11.	Matured endowments (excluding guaranteed annual pure endowments)		
	Annuity benefits (Exhibit 8, Part 2, Line 6.4, Cols. 4 + 5 minus Analysis of Operations Summary, Line 18, Col. 1)		
	Disability benefits and benefits under accident and health contracts		
	Coupons, guaranteed annual pure endowments and similar benefits		
	Surrender benefits and withdrawals for life contracts Group conversions		
17	Interest and adjustments on contract or deposit-type contract funds		
18.	Payments on supplementary contracts with life contingencies		
19.	Increase in aggregate reserves for life and accident and health contracts	(48, 291, 852)	(39,015,047)
20.	Totals (Lines 10 to 19)	21,921,800	41,719,119
21.	Commissions on premiums, annuity considerations and deposit-type contract funds (direct business only) (Exhibit 1, Part		
	2, Line 31, Col. 1)		
22.	Commissions and expense allowances on reinsurance assumed (Exhibit 1, Part 2, Line 26.2, Col. 1)	6,1/2,059	6,956,056
23.	General insurance expenses and fraternal expenses (Exhibit 2, Line 10, Columns 1, 2, 3, 4 and 6)	1,400,040	1 ,486 ,023
	Insurance taxes, licenses and fees, excluding federal income taxes (Exhibit 3, Line 7, Cols. 1 + 2 + 3 + 5)		
	Increase in loading on deferred and uncollected premiums		
	Aggregate write-ins for deductions		11,038,386
28	Totals (Lines 20 to 27)	33,310,753	61,199,784
29.	Net gain from operations before dividends to policyholders, refunds to members and federal income taxes (Line 9 minus)	00,010,100	01,100,101
	Line 28)	48,766,286	29.073.389
30.	Dividends to policyholders and refunds to members		.,,,,,,,,,,,,,,,,,,,,,,,,,,,,,,,,,,,,,,
31.	Net gain from operations after dividends to policyholders, refunds to members and before federal income taxes (Line 29).		
	minus Line 30)		
	Federal and foreign income taxes incurred (excluding tax on capital gains)	10,876,563	6,890,687
33.	Net gain from operations after dividends to policyholders, refunds to members and federal income taxes and before		
l	realized capital gains or (losses) (Line 31 minus Line 32)	37,889,723	22 , 182 , 702
34.	Net realized capital gains (losses) (excluding gains (losses) transferred to the IMR)	(2.024)	
25	less capital gains tax of \$	(3,924)	22,182,702
35.	Net income (Line 33 plus Line 34) CAPITAL AND SURPLUS ACCOUNT	31,000,199	22, 102, 102
36	Capital and surplus, December 31, prior year (Page 3, Line 38, Col. 2)	60,554,021	71,759,197
37	Net income (Line 35)	37 885 799	
	Change in net unrealized capital gains (losses) less capital gains tax of \$		
39.	Change in net unrealized foreign exchange capital gain (loss)		
40.	Change in net deferred income tax	649,264	810,506
	Change in nonadmitted assets		
	Change in liability for reinsurance in unauthorized and certified companies		
43.	change in reserve on account of change in valuation basis, (increase) or decrease	1E AGG	2 100
44.	Change in asset valuation reserve. Change in treasury stock (Page 3, Lines 36.1 and 36.2 Col. 2 minus Col. 1)	13,400	
	Surplus (contributed to) withdrawn from Separate Accounts during period.		
	Other changes in surplus in Separate Accounts statement		
48.	Change in surplus notes		
49.	Cumulative effect of changes in accounting principles		
	Capital changes:		
	50.1 Paid in		
	50.2 Transferred from surplus (Stock Dividend)		
E4	50.3 Transferred to surplus		
51.	Surplus adjustment:		
	51.1 Paid in		
	51.3 Transferred from capital		
	51.4 Change in surplus as a result of reinsurance		
52.	Dividends to stockholders		
1	Aggregate write-ins for gains and losses in surplus	(36,874,283)	(33,756,634)
	Net change in capital and surplus for the year (Lines 37 through 53)	1,220,248	(11,205,177)
	Capital and surplus, December 31, current year (Lines 36 + 54) (Page 3, Line 38)	61,774,269	60,554,021
	S OF WRITE-INS		
08.301	Funds withheld coinsurance - assumed	16,/21,717	17,085,164
	Funding allowance		i i
	Summary of romaining write ine for Line 8.3 from everflow page.		
	Summary of remaining write-ins for Line 8.3 from overflow page	17,993,101	18,443,262
	Experience refund on reinsurance assumed	3 816 753	11,038,386
2701.	Experience retund on remsurance assumed.		
2702.			
2798.	Summary of remaining write-ins for Line 27 from overflow page		
2799.	Totals (Lines 2701 through 2703 plus 2798) (Line 27 above)	3,816,753	11,038,386
5301.	Change in LLC note guarantee.	(36,874,283)	(33,756,634)
5302.			
5303.			
5398.	Summary of remaining write-ins for Line 53 from overflow page	(36,874,283)	
5399.	Totals (Lines 5301 through 5303 plus 5398) (Line 53 above)	(30,014,203)	(33,756,634)

CASH FLOW

		1 Current Year	2 Prior Year
	Cash from Operations		
	Premiums collected net of reinsurance	1 1 1	74 , 144 , 044
2.	Net investment income		2,484,103
3.	Miscellaneous income	18,007,392	18,483,782
4.	Total (Lines 1 through 3)		95,111,928
	Benefit and loss related payments		78 , 978 , 124
	Net transfers to Separate Accounts, Segregated Accounts and Protected Cell Accounts		
	Commissions, expenses paid and aggregate write-ins for deductions		19,501,930
	Dividends paid to policyholders		
9.	Federal and foreign income taxes paid (recovered) net of \$tax on capital gains (losses)		7,989,76
10.	Total (Lines 5 through 9)		106,469,82
11.	Net cash from operations (Line 4 minus Line 10)	(3,840,630)	(11,357,89
	Cash from Investments		
12.	Proceeds from investments sold, matured or repaid:		
	12.1 Bonds	4 ,863 ,529	11,088,39
	12.2 Stocks		
	12.3 Mortgage loans		
	12.4 Real estate		
	12.5 Other invested assets		
	12.6 Net gains or (losses) on cash, cash equivalents and short-term investments		
	12.7 Miscellaneous proceeds		
	12.8 Total investment proceeds (Lines 12.1 to 12.7)	4,863,529	11,088,39
13.	Cost of investments acquired (long-term only):		
	13.1 Bonds		5,991,44
	13.2 Stocks		
	13.3 Mortgage loans		
	13.4 Real estate		
	13.5 Other invested assets		
	13.6 Miscellaneous applications		
	13.7 Total investments acquired (Lines 13.1 to 13.6)		5,991,44
14.	Net increase/(decrease) in contract loans and premium notes		
	Net cash from investments (Line 12.8 minus Line 13.7 minus Line 14)		5,096,95
	Cash from Financing and Miscellaneous Sources		
16.	Cash provided (applied):	i	
	16.1 Surplus notes, capital notes		
	16.2 Capital and paid in surplus, less treasury stock		
	16.3 Borrowed funds		
	16.4 Net deposits on deposit-type contracts and other insurance liabilities		
	16.5 Dividends to stockholders		
	16.6 Other cash provided (applied)	1	
17.	Net cash from financing and miscellaneous sources (Lines 16.1 to 16.4 minus Line 16.5 plus Line 16.6)		
	RECONCILIATION OF CASH, CASH EQUIVALENTS AND SHORT-TERM INVESTMENTS		
18	Net change in cash, cash equivalents and short-term investments (Line 11, plus Lines 15 and 17)	1.022.899	(6.260.94
	Cash, cash equivalents and short-term investments:		
	19.1 Beginning of year	13 662 397	19,923,34
	.v., segunnig e. ,vui	p	

~

ANNUAL STATEMENT FOR THE YEAR 2024 OF THE SOLBERG REINSURANCE COMPANY

ANALYSIS OF OPERATIONS BY LINES OF BUSINESS – SUMMARY

ANALISIS OF OF									
	1	2	3	4	5	6	7	8	9
				Individual	Group	Accident and		Other Lines of	YRT Mortality
	Total	Individual Life	Group Life	Annuities	Annuities	Health	Fraternal	Business	Risk Only
Premiums and annuity considerations for life and accident and health contracts	61,751,524	60,834,996	916,528						
Considerations for supplementary contracts with life contingencies		XXX	XXX			XXX	XXX		XXX
3. Net investment income	2,286,228	2,240,504	45,725						
Amortization of Interest Maintenance Reserve (IMR)	46 , 187	45,263	924						ļ
Separate Accounts net gain from operations excluding unrealized gains or losses		ļ <mark>ļ</mark> .					XXX		
Commissions and expense allowances on reinsurance ceded		ļ <mark>ļ</mark> .					XXX		ļ
Reserve adjustments on reinsurance ceded							XXX		ļ
8. Miscellaneous Income:									1
8.1 Income from fees associated with investment management, administration and contract guarantees from Separate Accounts							XXX		
8.2 Charges and fees for deposit-type contracts						XXX	XXX		ļ
8.3 Aggregate write-ins for miscellaneous income	17,993,101	17,633,238	359,862						1
9. Totals (Lines 1 to 8.3)	82,077,039	80,754,001	1,323,038						
10. Death benefits	70,213,652	67,935,347	2,278,305			XXX	XXX		
11. Matured endowments (excluding guaranteed annual pure endowments)						ХХХ	XXX		<u> </u>
12. Annuity benefits		XXX	XXX			ХХХ	XXX		XXX
Disability benefits and benefits under accident and health contracts							XXX		
14. Coupons, guaranteed annual pure endowments and similar benefits							XXX		
15. Surrender benefits and withdrawals for life contracts						ХХХ	XXX		
16. Group conversions							XXX		
17. Interest and adjustments on contract or deposit-type contract funds							XXX		
18. Payments on supplementary contracts with life contingencies						XXX	XXX		
19. Increase in aggregate reserves for life and accident and health contracts	(48, 291, 852)	(46,627,343)	(1,664,509)				XXX		1
20. Totals (Lines 10 to 19)	21,921,800	21,308,004	613,796				XXX		
21. Commissions on premiums, annuity considerations and deposit-type contract funds (direct business only)									XXX
22. Commissions and expense allowances on reinsurance assumed	6, 172, 059	6,080,436	91,623				XXX		
23. General insurance expenses and fraternal expenses	1,400,040	1,372,039	28,001						
24. Insurance taxes, licenses and fees, excluding federal income taxes	100	98	2						
25. Increase in loading on deferred and uncollected premiums							XXX		
26. Net transfers to or (from) Separate Accounts net of reinsurance							XXX		
27. Aggregate write-ins for deductions	3,816,753	3,740,418	76,335						1
28. Totals (Lines 20 to 27)	33,310,753	32,500,995	809,757						
29. Net gain from operations before dividends to policyholders, refunds to members and federal income taxes									
(Line 9 minus Line 28)	48 , 766 , 286	48,253,006	513,280						
30. Dividends to policyholders and refunds to members							XXX		1
31. Net gain from operations after dividends to policyholders, refunds to members and before federal income									
taxes (Line 29 minus Line 30)	48 , 766 , 286	48,253,006	513,280						
32. Federal income taxes incurred (excluding tax on capital gains)	10,876,563	10,846,389	30,174						1
33. Net gain from operations after dividends to policyholders, refunds to members and federal income taxes and									
before realized capital gains or (losses) (Line 31 minus Line 32)	37,889,723	37,406,617	483,107						1
34. Policies/certificates in force end of year							XXX		
DETAILS OF WRITE-INS									
08.301. Funds withheld coinsurance - assumed	16,721,717	16,387,283	334,434						1
08.302. Funding allowance.	1,271,383	1,245,956	25,428						1
08.303.									
08.398. Summary of remaining write-ins for Line 8.3 from overflow page									
08.399. Total (Lines 08.301 through 08.303 plus 08.398) (Line 8.3 above)	17,993,101	17,633,238	359,862						
2701. Experience refund on reinsurance assumed	3,816,753	3.740.418	76.335						
2702								T	[
2703.								T	[
2798. Summary of remaining write-ins for Line 27 from overflow page								T	[
2799. Total (Lines 2701 through 2703 plus 2798) (Line 27 above)	3.816.753	3.740.418	76.335					I	[

ANALYSIS OF OPERATIONS BY LINES OF BUSINESS - INDIVIDUAL LIFE INSURANCE (b)

ANAL 1 313 UF UPE	KATIUI	19 DI 1	TIME 2 (JL DUS	IINEOO -	- IIIDIV	IDUAL		JURAI			
	1 Total	2 Industrial Life	3 Whole Life	4 Term Life	5 Indexed Life	6 Universal Life	7 Universal Life With Secondary Guarantees	8 Variable Life	9 Variable Universal Life	10 Credit Life (c)	11 Other Individual Life	12 YRT Mortality Risk Only
Premiums for life contracts (a)	60,834,996			60 , 834 , 996								
Considerations for supplementary contracts with life contingencies	XXX	XXX	XXX	XXX	XXX	XXX	XXX	XXX	XXX	XXX	XXX	XXX
Net investment income	2,240,504			2,240,504								
Amortization of Interest Maintenance Reserve (IMR)	45,263											
5. Separate Accounts net gain from operations excluding unrealized gains or losses												
Commissions and expense allowances on reinsurance ceded												
Reserve adjustments on reinsurance ceded												
Miscellaneous Income: 8.1 Income from fees associated with investment management, administration and contract												
guarantees from Separate Accounts												
8.2 Charges and fees for deposit-type contracts												
8.3 Aggregate write-ins for miscellaneous income	17,633,238			17,633,238								
9. Totals (Lines 1 to 8.3)	80,754,001			80,754,001								T
10. Death benefits	67,935,347			67,935,347								
11. Matured endowments (excluding guaranteed annual pure endowments)												
12. Annuity benefits	XXX	XXX	XXX	XXX	XXX	XXX	XXX	XXX	XXX	XXX	XXX	XXX
Disability benefits and benefits under accident and health contracts						,,,,,,,,,,,,,,,,,,,,,,,,,,,,,,,,,,,,,,,	7,			,,,,,,		
Coupons, guaranteed annual pure endowments and similar benefits.												
15. Surrender benefits and withdrawals for life contracts		 		+	†					+		
		·····						·····				
16. Group conversions												
17. Interest and adjustments on contract or deposit-type contract funds												
18. Payments on supplementary contracts with life contingencies												
19. Increase in aggregate reserves for life and accident and health contracts	(46,627,343)			(46,627,343)								
20. Totals (Lines 10 to 19)	21,308,004			21,308,004								
Commissions on premiums, annuity considerations and deposit-type contract funds (direct business only)												XXX
22. Commissions and expense allowances on reinsurance assumed	6,080,436			6,080,436								
23. General insurance expenses	1,372,039			1,372,039								
24. Insurance taxes, licenses and fees, excluding federal income taxes	98			98								
25. Increase in loading on deferred and uncollected premiums												
26. Net transfers to or (from) Separate Accounts net of reinsurance												
27. Aggregate write-ins for deductions	3.740.418	†		3.740.418	1			†				
28. Totals (Lines 20 to 27)	32.500.995			32.500.995								+
29. Net gain from operations before dividends to policyholders, refunds to members and federal	32,300,993			32,300,993								+
Net gain from operations before dividends to policynoiders, refunds to members and federal income taxes (Line 9 minus Line 28)	48,253,006			48,253,006								
31. Net gain from operations after dividends to policyholders, refunds to members and before	48,253,006			48.253.006				1				
federal income taxes (Line 29 minus Line 30)	10,846,389			10,846,389				·····				
32. Federal income taxes incurred (excluding tax on capital gains)	10,840,389			10,840,389								
 Net gain from operations after dividends to policyholders, refunds to members and federal income taxes and before realized capital gains or (losses) (Line 31 minus Line 32) 	37,406,617			37,406,617								
34. Policies/certificates in force end of year												
DETAILS OF WRITE-INS							1					
08.301. Funds withheld coinsurance - assumed.	16,387,283			16,387,283								
08.302. Funding allowance	1,245,956			1,245,956					ļ			
08.303.		ļ		ļ	<u> </u>			ļ				
08.398. Summary of remaining write-ins for Line 8.3 from overflow page								<u> </u>				
08.399. Total (Lines 08.301 through 08.303 plus 08.398) (Line 8.3 above)	17,633,238		1	17,633,238			1	1				
2701. Experience refund on reinsurance assumed	3,740,418			3,740,418								1
2702			T	3,7,10,710			1	T				1
2703.		†	†	†	†		†	t		-		1
2798. Summary of remaining write-ins for Line 27 from overflow page		†	†	1	†	İ	†	†	İ	†		1
2799. Total (Lines 2701 through 2703 plus 2798) (Line 27 above)	3.740.418	†	+	3.740.418			+	·····				+
2/99. Total (Lines 2/01 through 2/03 plus 2/98) (Line 2/ above)	J,14U,410		1	3,740,410	L		1			1		

⁽a) Include premium amounts for preneed plans included in Line 1

⁽c) Individual and Group Credit Life are combined and included on page. (Indicate whether included with Individual or Group.)

ANALYSIS OF OPERATIONS BY LINES OF BUSINESS – GROUP LIFE INSURANCE (c)

ANALISIS OF	OFENA		DI LIN	LO UF	DUSIN	_33 - (JUNAI
	1	2 Whole Life	3 Term Life	4 Universal Life	5 Variable Life	6 Variable	7 Credit Life (d)	8 Other Group Life (a)	9 YRT Mortality
Premiums for life contracts (b)	Total916,528		916,528	_	_	Universal Life		Life (a)	Risk Only
Premiums for life contracts (*) Considerations for supplementary contracts with life contingencies	910,020	XXX	910,526	XXX		XXX	XXX	XXX	XXX
Considerations for supplementary contracts with life contingencies Net investment income	45 725		45.725						1
Amortization of Interest Maintenance Reserve (IMR)	924		924					T	†
Separate Accounts net gain from operations excluding unrealized gains or losses			324						
Commissions and expense allowances on reinsurance ceded								†	†
Reserve adjustments on reinsurance ceded								·	†
Neserve adjustments on reinsurance ceded Miscellaneous Income:									
8.1 Income from fees associated with investment management, administration and contract guarantees from Separate Accounts									
8.2 Charges and fees for deposit-type contracts									4
8.3 Aggregate write-ins for miscellaneous income			359,862						
9. Totals (Lines 1 to 8.3)			1,323,038						
10. Death benefits			2,278,305						
11. Matured endowments (excluding guaranteed annual pure endowments)									
12. Annuity benefits	XXX	XXX	XXX	XXX	XXX	XXX	XXX	. . XXX	XXX
Disability benefits and benefits under accident and health contracts									
14. Coupons, guaranteed annual pure endowments and similar benefits									
15. Surrender benefits and withdrawals for life contracts									
16. Group conversions									
17. Interest and adjustments on contract or deposit-type contract funds									
18. Payments on supplementary contracts with life contingencies									
19. Increase in aggregate reserves for life and accident and health contracts			(1,664,509)						
20. Totals (Lines 10 to 19)	613,796		613,796						
21. Commissions on premiums, annuity considerations and deposit-type contract funds (direct business only)									xxx
22. Commissions and expense allowances on reinsurance assumed			91,623						
23. General insurance expenses			28,001						
24. Insurance taxes, licenses and fees, excluding federal income taxes			2						
Increase in loading on deferred and uncollected premiums Net transfers to or (from) Separate Accounts net of reinsurance Aggregate write-ins for deductions	-								
26. Net transfers to or (from) Separate Accounts net of reinsurance	70.005		76,335						
	. /6,335		/6,335						
28. Totals (Lines 20 to 27)	. 809,757		809,757						
29. Net gain from operations before dividends to policyholders, refunds to members and federal									
income taxes (Line 9 minus Line 28)	513,280		513,280						
30. Dividends to policyholders and refunds to members	-								
Net gain from operations after dividends to policyholders, refunds to members and before federal income taxes (Line 29 minus Line 30)	513,280		513,280						
32. Federal income taxes incurred (excluding tax on capital gains)	. 30,174		30,174						
33. Net gain from operations after dividends to policyholders, refunds to members and federal	400 407		400 407						
income taxes and before realized capital gains or (losses) (Line 31 minus Line 32)	483,107		483,107						
34. Policies/certificates in force end of year									
DETAILS OF WRITE-INS									
08.301. Funds withheld coinsurance - assumed.	334,434		334,434						
08.302. Funding allowance			25,428						
08.303.					-		+	+	+
08.398. Summary of remaining write-ins for Line 8.3 from overflow page			050 000						.
08.399. Total (Lines 08.301 through 08.303 plus 08.398) (Line 8.3 above)	359,862		359,862				1		
2701. Experience refund on reinsurance assumed.			76,335						
2702.			ļ			.		4	+
2703.									
2798. Summary of remaining write-ins for Line 27 from overflow page									
2799. Total (Lines 2701 through 2703 plus 2798) (Line 27 above)	76,335		76,335						
(a) Includes the following amounts for FEGLI/SGLI: Line 1 Line 10 .		Line 16		Line 23		. Line 24			

Analysis of Operations - Individual Annuities NONE

Analysis of Operations - Group Annuities NONE

Analysis of Operations - Accident and Health NONE

ANALYSIS OF INCREASE IN RESERVES DURING THE YEAR - INDIVIDUAL LIFE INSURANCE (a)

	1	2	3	4	5	6	7	8	9	10	11	12
	Total	Industrial Life	Whole Life	Term Life	Indexed Life	Universal Life	Universal Life With Secondary Guarantees	Variable Life	Variable Universal Life	Credit Life (b) (N/A Fraternal)	Other Individual Life	YRT Mortality Risk Only
Involving Life or Disability Contingencies (Reserves)										,		
(Net of Reinsurance Ceded)												I
Reserve December 31 prior year	854,405,720			854,405,720								
Tabular net premiums or considerations	60,834,996			60,834,996								ſ
Present value of disability claims incurred												Γ
Tabular interest	32,578,808			32,578,808								Γ
Tabular less actual reserve released												ſ
6. Increase in reserve on account of change in valuation basis												ſ
6.1 Change in excess of VM-20 deterministic/stochastic reserve over net premium reserve		XXX								XXX		[
7. Other increases (net)												
8. Totals (Lines 1 to 7)	947,819,525			947,819,525								
9. Tabular cost	113,507,013			113 ,507 ,013								j
10. Reserves released by death	3, 156, 939			3, 156, 939								j
11. Reserves released by other terminations (net)	23 , 377 , 195			23 , 377 , 195								
12. Annuity, supplementary contract, and disability payments involving life contingencies												<u> </u>
13. Net transfers to or (from) Separate Accounts												<u> </u>
14. Total deductions (Lines 9 to 13)	140,041,147			140,041,147								<u> </u>
15. Reserve December 31 current year	807,778,378			807,778,378								
Cash Surrender Value and Policy Loans												I
16. CSV Ending balance December 31, current year												ſ
17. Amount Available for Policy Loans Based upon Line 16 CSV												1

⁽a) Indicate if blocks of business in run-off that comprise less than 5% of premiums and less than 5% of reserve and loans liability are aggregated with material blocks of business and which columns are affected.

ANALYSIS OF INCREASE IN RESERVES DURING THE YEAR – GROUP LIFE INSURANCE (a)

	(N/A	\ Fraterna	ıl)
, _	,	3	

(N/A Fraternal)											
	1 Total	2 Whole Life	3 Term Life	4 Universal Life	5 Variable Life	6 Variable Universal Life	7 Credit Life (b) (N/A Fraternal)	8 Other	9 YRT Mortality Risk Only		
Involving Life or Disability Contingencies (Reserves) (Net of Reinsurance Ceded)	i Utai	WHOLE LILE	Tellii Liie	OHIVEISAI LIIE	variable Life	Offiversal Life	(N/A Flatelliai)	Otilei	NISK OTILY		
Reserve December 31 of prior year	15,662,829		15 , 662 , 829								
Tabular net premiums and considerations	916,528		916,528								
Present value of disability claims incurred											
4. Tabular interest	581,359		581,359								
Tabular less actual reserve released											
Increase in reserve on account of change in valuation basis											
7. Other increases (net)											
8. Totals (Lines 1 to 7)	17,160,715		17,160,715								
9. Tabular cost	2,395,341		2,395,341								
10. Reserves released by death	22,366		22,366								
11. Reserves released by other terminations (net)	744,688		744,688								
12. Annuity, supplementary contract, and disability payments involving life contingencies											
13. Net transfers to or (from) Separate Accounts											
14. Total deductions (Lines 9 to 13)	3,162,395		3,162,395								
15. Reserve December 31 of current year	13,998,320		13,998,320								
Cash Surrender Value and Policy Loans											
16. CSV Ending balance December 31, current year											
17. Amount Available for Policy Loans Based upon Line 16 CSV											

(a) Indicate if blocks of business in run-off that comprise less than 5% of premiums and less than 5% of reserve and loans liability are aggregated with material blocks of business and which columns are affected.

(b) Individual and Group Credit Life are combined and included onpage. (Indicate whether included with Individual or Group.)

Analysis of Increase in Reserves - Individual Annuities NONE

Analysis of Increase in Reserves - Group Annuities ${\color{blue}\mathsf{NONE}}$

EXHIBIT OF NET INVESTMENT INCOME

		1 Collected During Year	2 Earned During Year
1.	U.S. Government bonds	(a)	444,934
1.1	Bonds exempt from U.S. tax		
1.2	Other bonds (unaffiliated)	(a)1,313,966	1,336,423
1.3	Bonds of affiliates	(a)	
2.1	Preferred stocks (unaffiliated)	(b)	
2.11			
2.2	Common stocks (unaffiliated)		1
2.21	Common stocks of affiliates		
3.	Mortgage loans	(c)	
4.	Real estate	(d)	
5.	Contract loans	224 200	
6.	Cash, cash equivalents and short-term investments		
7.	Derivative instruments		1
8.	Other invested assets		
9. 10.	Aggregate write-ins for investment income Total gross investment income	0 440 477	
11.	<u>v</u>		
11. 12.	Investment expenses		
13.	Interest expense		
14.	Depreciation on real estate and other invested assets		
15.	Aggregate write-ins for deductions from investment income		
16.	Total deductions (Lines 11 through 15)		
17.	Net investment income (Line 10 minus Line 16)		2,286,228
DETAI	LS OF WRITE-INS		, ,
0901.			
0902.			
0903.			
0998.	Summary of remaining write-ins for Line 9 from overflow page		
	Totals (Lines 0901 through 0903 plus 0998) (Line 9 above)		
1501.		•	
1502.			1
1503.			
1598.	Summary of remaining write-ins for Line 15 from overflow page		
1599.	Totals (Lines 1501 through 1503 plus 1598) (Line 15 above)		
(b) Incl (c) Incl (d) Incl (e) Incl (f) Incl (g) Incl seg	udes \$	paid for accrue paid for accrue t on encumbrances. paid for accrue	d dividends on purchases. d interest on purchases. d interest on purchases.

EXHIBIT OF CAPITAL GAINS (LOSSES)

	EVUIDIT	OF CAPI	IAL GAIN	3 (LUSSE	၁၂	
		1	2	3	4	5
		Realized Gain (Loss) On Sales or Maturity	Other Realized Adjustments	Total Realized Capital Gain (Loss) (Columns 1 + 2)	Change in Unrealized Capital Gain (Loss)	Change in Unrealized Foreign Exchange Capital Gain (Loss)
1.	U.S. Government bonds					
1.1	Bonds exempt from U.S. tax					
1.2	Other bonds (unaffiliated)					
1.3	Bonds of affiliates					
2.1	Preferred stocks (unaffiliated)					
2.11	Preferred stocks of affiliates					
2.2	Common stocks (unaffiliated)					
2.21	Common stocks of affiliates					
3.	Mortgage loans					
4.	Real estate					
5.	Contract loans					
6.	Cash, cash equivalents and short-term investments.					
7.	Derivative instruments					
8.	Other invested assets					
9.	Aggregate write-ins for capital gains (losses)					
10.	Total capital gains (losses)					
DETAI	LS OF WRITE-INS					
0901.						
0902.						
0903.						
0998.	Summary of remaining write-ins for Line 9 from overflow page					
0999.	Totals (Lines 0901 through 0903 plus 0998) (Line 9					

ANNUAL STATEMENT FOR THE YEAR 2024 OF THE SOLBERG REINSURANCE COMPANY

EXHIBIT 1 - PART 1 - PREMILIMS AND ANNUITY CONSIDERATIONS FOR LIFE AND ACCIDENT AND HEALTH CONTRACTS

	10 MO AIN	i		O I OK LII L AIN	5	AND HEALTH CO		8
	1	2	3	4	5	6	7	8
	Total	Individual Life	Group Life	Individual Annuities	Group Annuities	Accident & Health	Fraternal	Other Lines of Business
FIRST YEAR (other than single)								
Uncollected Deferred and accrued.							+	
Deferred and accrued 3. Deferred , accrued and uncollected:					-		+	
3.1 Direct								
3.2 Reinsurance assumed							+	
3.3 Reinsurance ceded								
3.4 Net (Line 1 + Line 2)								
4. Advance					-			
5. Line 3.4 - Line 4							· † · · · · · · · · · · · · · · · · · ·	
6. Collected during year:							· † · · · · · · · · · · · · · · · · · ·	
6.1 Direct								
6.2 Reinsurance assumed								
6.3 Reinsurance ceded								
6.4 Net					T	<u> </u>	T	·····
7. Line 5 + Line 6.4				*	<u> </u>	<u> </u>	T	
Prior year (uncollected + deferred and accrued - advance)								
9. First year premiums and considerations:								
9.1 Direct							1	
9.2 Reinsurance assumed								
9.3 Reinsurance ceded								
9.4 Net (Line 7 - Line 8)								
SINGLE								
10. Single premiums and considerations:								
10.1 Direct								
10.2 Reinsurance assumed								
10.3 Reinsurance ceded								
10.4 Net								
RENEWAL								
11. Uncollected								
12. Deferred and accrued								
13. Deferred, accrued and uncollected:								
13.1 Direct					-		+	
13.2 Reinsurance assumed								
13.3 Reinsurance ceded							+	
13.4 Net (Line 11 + Line 12)							+	
14. Advance					-			
15. Line 13.4 - Line 14								
16. Collected during year:								
16.1 Direct	61.751.524	60.834.996	916.528		-		+	
16.3 Reinsurance ceded			910,320		-			
16.4 Net	61,751,524	60,834,996	916,528		·		+	
17. Line 15 + Line 16.4	61,751,524	60,834,996			<u> </u>		+	
18. Prior year (uncollected + deferred and accrued - advance)					-		+	
Renewal premiums and considerations:							· † · · · · · · · · · · · · · · · · · ·	
19.1 Direct								
19.2 Reinsurance assumed	61,751,524	60.834.996	916.528				1	
19.3 Reinsurance ceded		30,00.,000	3.3,020		I	I	I	
19.4 Net (Line 17 - Line 18)	61,751,524	60,834,996	916,528					
TOTAL			,					
20. Total premiums and annuity considerations:								
20.1 Direct								
20.2 Reinsurance assumed	61,751,524		916,528					
20.3 Reinsurance ceded								
20.4 Net (Lines 9.4 + 10.4 + 19.4)	61,751,524	60,834,996	916,528					

-

EXHIBIT 1 – PART 2 – POLICYHOLDERS' DIVIDENDS, REFUNDS TO MEMBERS AND COUPONS APPLIED, REINSURANCE COMMISSIONS AND EXPENSE ALLOWANCES AND COMMISSIONS INCURRED (Direct Business Only)

	1	2	3	4	5	6	7	8
	Total	Individual Life	Group Life	Individual Annuities	Group Annuities	Accident & Health	Fraternal	Other Lines of Business
POLICYHOLDERS'S DIVIDENDS, REFUNDS TO MEMBERS AND COUPONS APPLIED (includedin Part 1)			·		·			
21. To pay renewal premiums								
22. All other								
REINSURANCE COMMISSIONS AND EXPENSE ALLOWANCES								
23. First year (other than single):								
23.1 Reinsurance ceded								
23.2 Reinsurance assumed								
23.3 Net ceded less assumed								
24. Single:								
24.1 Reinsurance ceded								
24.3 Net ceded less assumed								
25. Renewal:								
25.1 Reinsurance ceded								
25.2 Reinsurance assumed	6,172,059	6,080,436						
25.3 Net ceded less assumed	(6,172,059)	(6,080,436)	(91,623)					
26. Totals:								
26.1 Reinsurance ceded (Page 6, Line 6)								
26.2 Reinsurance assumed (Page 6, Line 22)	6,172,059	6,080,436	91,623					
26.3 Net ceded less assumed	(6,172,059)	(6,080,436)	(91,623)					
COMMISSIONS INCURRED (direct business only)	, , ,	, , ,	, ,					
27. First year (other than single)								
28. Single								
30. Deposit-type contract funds								
31. Totals (to agree with Page 6, Line 21)								

EXHIBIT 2 - GENERAL EXPENSES

			Insu	rance		5	6	7
		1	Accident a	and Health	4			
			2	3				
		Life	Cost Containment	All Other	All Other Lines of Business	Investment	Fraternal	Total
1.	Rent	Lile	Containment	Other	Dusiness	investment	Traterrial	Total
2.								
	. Contributions for bonom plane for employees							
	2 Other agent welfare							
	Legal fees and expenses							
	Medical examination fees							
4.3	Inspection report fees							ļ
	Fees of public accountants and consulting actuaries							
	Expense of investigation and settlement of policy claims							
	Traveling expenses							
	Advertising							ļ
	Postage, express, telegraph and telephone							
	Printing and stationery			ļ				ļ
	Cost or depreciation of furniture and equipment							
	Rental of equipment							
5.7	Cost or depreciation of EDP equipment and software							
6.1	Books and periodicals							
6.2	Bureau and association fees							
6.3	Insurance, except on real estate							
6.4	Miscellaneous losses							
6.5	Collection and bank service charges							3,65
6.6								
6.7	Group service and administration fees	100,000						100,00
6.8	Reimbursements by uninsured plans							
7.1	Agency expense allowance							
7.2	Agents' balances charged off (less							
	\$recovered)							
	Agency conferences other than local meetings							
8.1	Official publication (Fraternal Benefit Societies Only)	XXX	XXX	XXX	XXX	XXX		
8.2	Expense of supreme lodge meetings(Fraternal Benefit							
	Societies Only)							
	Real estate expenses							
9.2						59,277		59,2
	Aggregate write-ins for expenses							1,271,38
10.	General expenses incurred	1,400,040		ļ		59,277	(b)	(a)1,459,3
11.	General expenses unpaid December 31, prior year	356,339				7,591		363,93
12.	General expenses unpaid December 31, current year	333,103				5,593		338,69
13.								
14.	Amounts receivable relating to uninsured plans, current							
45	year	1,423,276				61,275		1,484,55
15.	General expenses paid during year (Lines 10+11-12-13+14)	1,425,270				01,273		1,404,30
ETAILS	OF WRITE-INS							
9.301	LLC Note Guarantee Fee.	1,271.383						1,271.38
		, , , , , , , , , , , , , , , ,						
	Summary of remaining write-ins for Line 9.3 from overflow page							
9.399.	Totals (Lines 09.301 through 09.303 + 09.398) (Line 9.3 above)	1.271.383						1.271.3
	les management fees of \$			to non-affi	liates.			1,271,00
	the distribution of this amount in the following categories (Fra			to non an				
	able \$; 2. Institutional \$			nal and Health \$: 4 Education	nal \$	
	us \$; 6. Membership \$						ψ	

EXHIBIT 3 - TAXES. LICENSES AND FEES (EXCLUDING FEDERAL INCOMETAXES)

EXHIBIT O TAXES, EIGENGES AND TEEGLEXOLOBINOT EBENALINGONIE TAXES										
		Insurance		4	6					
	1	2	3							
			All Other Lines of							
	Life	Accident and Health	Business	Investment	Fraternal	Total				
Real estate taxes										
State insurance department licenses and fees	100					10				
State taxes on premiums										
Other state taxes, incl. \$										
for employee benefits										
U.S. Social Security taxes										
All other taxes										
Taxes, licenses and fees incurred	100					10				
8. Taxes, licenses and fees unpaid December 31, prior year										
9. Taxes, licenses and fees unpaid December 31, current year										
10. Taxes, licenses and fees paid during year (Lines 7 + 8 - 9)	100					10				

EXHIBIT 4 - DIVIDENDS OR REFUNDS

1. Applied to pay renewal premiums. 2. Applied to shorten the endowment or premium-paying period. 3. Applied to provide paid-up additions. 4. Applied to provide paid-up annutities. 5. Total Lines 1 through 4. 6. Paid-in cash. 7. Left on deposit. 8. Aggregate write-ins for dividend or refund options. 9. Total Lines 5 through 8. 10. Amount due and unpaid. 11. Provision for dividends or refunds payable in the following calendar par. 12. Terminal dividends. 13. Provision for dividend contracts. 14. Amount provisionally held for deferred dividend contracts not included in Line 13. 15. Total Lines 10 through 14. 16. Total Lines 10 through 14. 17. Total dividends or refunds (Lines 9 + 15 - 16) DETAILS OF WRITE-INS 0801. 0802. 0803. 08098. Summary of remaining write-ins for Line 8 from overflow page. 08099. Totals (Line 0801 through 1603 + 0898) (Line 8 above)	_		· · · · · · · · · · · · · · · · · · ·	
1. Applied to pay renewal premiums 2. Applied to shorten the endowment or premium-paying period 3. Applied to provide paid-up additions 4. Applied to provide paid-up annuities 5. Total Lines 1 through 4 6. Paid-in cash 7. Left on deposit 8. Aggregate write-ins for dividend or refund options 9. Total Lines 5 through 8 10. Amount due and unpaid 11. Provision for dividends or refunds payable in the following calendar par 12. Terminal dividends 13. Provision for deferred dividend contracts 14. Amount provisionally held for deferred dividend contracts not included in Line 13 15. Total Lines 10 through 14 16. Total from prior year 17. Total dividends or refunds (Lines 9 + 15 - 16) DETAILS OF WRITE-INS 0801. 0803. 08908. Summary of remaining write-ins for Line 8 from overflow page			1	2
2. Applied to shorten the endowment or premium-paying period 3. Applied to provide paid-up additions 4. Applied to provide paid-up annuities 5. Total Lines 1 through 4 6. Paid-in cash 7. Left on deposit 8. Aggregate write-ins for dividend or refund options 9. Total Lines 5 through 8 10. Amount due and unpaid 11. Provision for dividends or refunds payable in the following calendar par 12. Terminal dividends 13. Provision for deferred dividend contracts 14. Amount provisionally held for deferred dividend contracts not included in Line 13 15. Total Lines 10 through 14 16. Total from prior year 17. Total dividends or refunds (Lines 9 + 15 - 16) DETAILS OF WRITE-INS 0801. 0802. 0803. 0898. Summary of remaining write-ins for Line 8 from overflow page			Life	Accident and Health
3. Applied to provide paid-up additions 4. Applied to provide paid-up annuities 5. Total Lines 1 through 4 6. Paid-in cash 7. Left on deposit 8. Aggregate write-ins for dividend or refund options 9. Total Lines 5 through 8 10. Amount due and unpaid 11. Provision for dividends or refunds payable in the following calendar par 12. Terminal dividends 13. Provision for deferred dividend contracts 14. Amount provisionally held for deferred dividend contracts not included in Line 13 15. Total Lines 10 through 14 16. Total from prior year 17. Total dividends or refunds (Lines 9 + 15 - 16) DETAILS OF WRITE-INS 0801 0802 0803 0898. Summary of remaining write-ins for Line 8 from overflow page	1.			
4. Applied to provide paid-up annuities. 5. Total Lines 1 through 4. 6. Paid-in cash. 7. Left on deposit. 8. Aggregate write-ins for dividend or refund options. 9. Total Lines 5 through 8. 10. Amount due and unpaid. 11. Provision for dividends or refunds payable in the following calendar par. 12. Terminal dividends. 13. Provision for deferred dividend contracts. 14. Amount provisionally held for deferred dividend contracts not included in Line 13. 15. Total Lines 10 through 14. 16. Total from prior year. 17. Total dividends or refunds (Lines 9 + 15 - 16) DETAILS OF WRITE-INS 0801. 0802. 0803. 0898. Summary of remaining write-ins for Line 8 from overflow page.	2.	Applied to shorten the endowment or premium-paying period		
4. Applied to provide paid-up annuities. 5. Total Lines 1 through 4. 6. Paid-in cash. 7. Left on deposit. 8. Aggregate write-ins for dividend or refund options. 9. Total Lines 5 through 8. 10. Amount due and unpaid. 11. Provision for dividends or refunds payable in the following calendar par. 12. Terminal dividends. 13. Provision for deferred dividend contracts. 14. Amount provisionally held for deferred dividend contracts not included in Line 13. 15. Total Lines 10 through 14. 16. Total from prior year. 17. Total dividends or refunds (Lines 9 + 15 - 16) DETAILS OF WRITE-INS 0801. 0802. 0803. 0898. Summary of remaining write-ins for Line 8 from overflow page.	3.	Applied to provide paid-up additions		
6. Paid-in cash 7. Left on deposit 8. Aggregate write-ins for dividend or refund options 9. Total Lines 5 through 8 10. Amount due and unpaid 11. Provision for dividends or refunds payable in the following calendar tear 12. Terminal dividends 13. Provision for deferred dividend contracts 14. Amount provisionally held for deferred dividend contracts not included in Line 13 15. Total Lines 10 through 14 16. Total from prior year 17. Total dividends or refunds (Lines 9 + 15 - 16) DETAILS OF WRITE-INS 0801. 0802. 0803. 0898. Summary of remaining write-ins for Line 8 from overflow page	4.	Applied to provide paid-up annuities		
6. Paid-in cash 7. Left on deposit 8. Aggregate write-ins for dividend or refund options 9. Total Lines 5 through 8 10. Amount due and unpaid 11. Provision for dividends or refunds payable in the following calendar tear 12. Terminal dividends 13. Provision for deferred dividend contracts 14. Amount provisionally held for deferred dividend contracts not included in Line 13 15. Total Lines 10 through 14 16. Total from prior year 17. Total dividends or refunds (Lines 9 + 15 - 16) DETAILS OF WRITE-INS 0801. 0802. 0803. 0898. Summary of remaining write-ins for Line 8 from overflow page	5.	Total Lines 1 through 4		
7. Left on deposit 8. Aggregate write-ins for dividend or refund options 9. Total Lines 5 through 8 10. Amount due and unpaid 11. Provision for dividends or refunds payable in the following calendar par 12. Terminal dividends 13. Provision for deferred dividend contracts 14. Amount provisionally held for deferred dividend contracts not included in Line 13 15. Total Lines 10 through 14 16. Total from prior year 17. Total dividends or refunds (Lines 9 + 15 - 16) DETAILS OF WRITE-INS 0801. 0802. 0803. 0898. Summary of remaining write-ins for Line 8 from overflow page	6.	Paid-in cash		
12. Terminal dividends 13. Provision for deferred dividend contracts 14. Amount provisionally held for deferred dividend contracts not included in Line 13. 15. Total Lines 10 through 14. 16. Total from prior year 17. Total dividends or refunds (Lines 9 + 15 - 16) DETAILS OF WRITE-INS 0801. 0802. 0803. 0898. Summary of remaining write-ins for Line 8 from overflow page	7.	Left on deposit		
12. Terminal dividends 13. Provision for deferred dividend contracts 14. Amount provisionally held for deferred dividend contracts not included in Line 13. 15. Total Lines 10 through 14. 16. Total from prior year 17. Total dividends or refunds (Lines 9 + 15 - 16) DETAILS OF WRITE-INS 0801. 0802. 0803. 0898. Summary of remaining write-ins for Line 8 from overflow page	8.	Aggregate write-ins for dividend or refund options		
12. Terminal dividends 13. Provision for deferred dividend contracts 14. Amount provisionally held for deferred dividend contracts not included in Line 13. 15. Total Lines 10 through 14. 16. Total from prior year 17. Total dividends or refunds (Lines 9 + 15 - 16) DETAILS OF WRITE-INS 0801. 0802. 0803. 0898. Summary of remaining write-ins for Line 8 from overflow page	9.	Total Lines 5 through 8		
12. Terminal dividends 13. Provision for deferred dividend contracts 14. Amount provisionally held for deferred dividend contracts not included in Line 13. 15. Total Lines 10 through 14. 16. Total from prior year 17. Total dividends or refunds (Lines 9 + 15 - 16) DETAILS OF WRITE-INS 0801. 0802. 0803. 0898. Summary of remaining write-ins for Line 8 from overflow page	10.	Amount due and unpaid		
12. Terminal dividends 13. Provision for deferred dividend contracts 14. Amount provisionally held for deferred dividend contracts not included in Line 13 15. Total Lines 10 through 14 16. Total from prior year 17. Total dividends or refunds (Lines 9 + 15 - 16) DETAILS OF WRITE-INS 0801. 0802. 0803. 0898. Summary of remaining write-ins for Line 8 from overflow page	11.	Provision for dividends or refunds payable in the following calendar pear		
13. Provision for deferred dividend contracts 14. Amount provisionally held for deferred dividend contracts not included in Line 13 15. Total Lines 10 through 14 16. Total from prior year 17. Total dividends or refunds (Lines 9 + 15 - 16) DETAILS OF WRITE-INS 0801. 0802. 0803. 0898. Summary of remaining write-ins for Line 8 from overflow page	12.	Terminal dividends		
14. Amount provisionally held for deferred dividend contracts not included in Line 13. 15. Total Lines 10 through 14. 16. Total from prior year. 17. Total dividends or refunds (Lines 9 + 15 - 16) DETAILS OF WRITE-INS 0801. 0802. 0803. 0898. Summary of remaining write-ins for Line 8 from overflow page	13.	Provision for deferred dividend contracts		
15. Total Lines 10 through 14. 16. Total from prior year 17. Total dividends or refunds (Lines 9 + 15 - 16) DETAILS OF WRITE-INS 0801. 0802. 0803. 0898. Summary of remaining write-ins for Line 8 from overflow page	14.	Amount provisionally held for deferred dividend contracts not included in Line 13		
16. Total from prior year 17. Total dividends or refunds (Lines 9 + 15 - 16) DETAILS OF WRITE-INS 0801. 0802. 0803. 0898. Summary of remaining write-ins for Line 8 from overflow page	15.			
17. Total dividends or refunds (Lines 9 + 15 - 16) DETAILS OF WRITE-INS 0801. 0802. 0803. 0898. Summary of remaining write-ins for Line 8 from overflow page	16.	Total from prior year		
0801. 0802. 0803. 0898. Summary of remaining write-ins for Line 8 from overflow page	17.			
0802. 0803. 0898. Summary of remaining write-ins for Line 8 from overflow page	DETAIL	S OF WRITE-INS		
0803. 0898. Summary of remaining write-ins for Line 8 from overflow page	0801.			
0803	0802.			
0898. Summary of remaining write-ins for Line 8 from overflow page	0803.		i	
Cumulary or community which the for Emb of them page				
	0899.			

EXHIBIT 5 - AGGREGATE RESERVE FOR LIFE CONTRACTS

LAITIDIT 3 - AGGILL					. •
1	2	3	4	5	6
Valuation Standard	Total (a)	Industrial	Ordinary	Credit (Group and Individual)	Group
LIFE INSURANCE		maaama		(Croup and marriaga)	0.5up
0100001. 80 CSO 4.0% CRVM 2006	6,006		6,006 489,846,514		9,559,949
0100003. 2001 CSO 3.5% CRVM 2013-2014	322,215,566		317,777,196		4,438,370
0199997 Totals (Gross)	821,628,036		807,629,716		13,998,320
0199998 Reinsurance ceded	204 200 200		007.000.740		40.000.000
0199999 Totals (Net) ANNUITIES (excluding supplementary contracts with life	821,628,036		807,629,716		13,998,320
contingencies):					
0299997 Totals (Gross)		XXX		XXX	
0299998 Reinsurance ceded		XXX		XXX	
0299999 Totals (Net)		XXX		XXX	
SUPPLEMENTARY CONTRACTS WITH LIFE CONTINGENCIES:					
0399997 Totals (Gross)					
039998 Reinsurance ceded					
0399999 Totals (Net)					
ACCIDENTAL DEATH BENEFITS:					
0499997 Totals (Gross)					
0499999 Totals (Net)					
DISABILITY-ACTIVE LIVES:					
0599997 Totals (Gross)					
0599998 Reinsurance ceded					
0599999 Totals (Net)					
DISABILITY-DISABLED LIVES: 0699997 Totals (Gross).					
0699998 Reinsurance ceded					
0699999 Totals (Net)					
MISCELLANEOUS RESERVES					
0700001. DEFICIENCY	148,661		148,661		
				ļ	
			·	†	
				 	
				 	
			ļ	 	
				 	
			·	 	
			 	ļ	
			<u> </u>	<u> </u>	
			-	ļ	
0799997 Totals (Gross)	148,661		148,661		
0799998 Reinsurance ceded					
0799999 Totals (Net)	148,661		148,661		
9999999 Totals (Net) - Page 3, Line 1	821,776,697		807,778,378		13,998,320

(a) included in the above table are amounts of (aeposit-type contracts that originally co	ontained a mortality ri	SK.		
Amounts of deposit-type contracts in Column 2	that no longer contain a mortality risk	are Life Insurance	\$; Annuities \$		
Supplemental Contracts with	; Accidental Death	; Disability - Active	; Disability – Disabled	; Miscellaneous	
Life Contingencies \$. Benefits \$	Lives \$	Lives \$	Reserves \$	

EXHIBIT 5 - INTERROGATORIES

Has the reporting entity ever issued both participating and non-participating contracts?	Yes	. []	No [Χ]
If not, state which kind is issued:					
The Company reinsures non-participating policies.					
Does the reporting entity at present issue both participating and non-participating contracts?	Yes	. []	No [Χ]
If not, state which kind is issued:					
The Company reinsures non-participating policies.					
Does the reporting entity at present issue or have in force contracts that contain non-guaranteed elements?		[]	No [X]
If so, attach a statement that contains the determination procedures, answers to the interrogatories and an actuarial opinic as described in the instructions.	'n				
Has the reporting entity any assessment or stipulated premium contracts in force?	Yes	[]	No [Х]
If so, state:					
Amount of insurance:					
Amount of reserve:	\$				
Basis of reserve:					
Basis of regular assessments:					
Basis of special assessments:					
Assessments collected during the year:					
If the contract loan interest rate guaranteed in any one or more of its currently issued contracts is less than 5%, not in					
advance, state the contract loan rate guarantees on any such contracts:					
Does the reporting entity hold reserves for any annuity contracts that are less than the reserves that would be held on a standard basis?	Yes]	No [Х]
If so, state the amount of reserve on such contracts on the basis actually held:	\$				
That would have been held (on an exact or approximate basis) using the actual ages of the annuitants; the interest rate(s) used in 6.1; and the same mortality basis used by the reporting entity for the valuation of comparable annuity benefits issued to standard lives. If the reporting entity has no comparable annuity benefits for standard lives to be valued, the					
mortality basis shall be the table most recently approved by the state of domicile for valuing individual annuity benefits:	ֆ				
Does the reporting entity have any Synthetic GIC contracts or agreements in effect as of December 31 of the current year'	2 Voc	. [1	No [V 1
If yes, state the total dollar amount of assets covered by these contracts or agreements:					
Specify the basis (fair value, amortized cost, etc.) for determining the amount	Ψ				•
State the amount of reserves established for this business:					
State the amount of reserves established for this business: Identify where the reserves are reported in the blank	-Ψ				
Does the reporting entity have any Contingent Deferred Annuity contracts or agreements in effect as of December 31 of the		r	,	N. f	V 1
current year?				No [
State the amount of reserves established for this business:					
Identify where the reserves are reported in the blank:	.ψ				
Does the reporting entity have any Guaranteed Lifetime Income Benefit contracts, agreements or riders in effect as of December 31 of the current year?	Vac	. [1	No [Y 1
If yes, state the total dollar amount of any account value associated with these contracts, agreements or riders:			-		
State the amount of reserves established for this business:					
Identify where the reserves are reported in the blank:					
Identify where the reserves are reported in the blank:					

EXHIBIT 5A - CHANGES IN BASES OF VALUATION DURING THE YEAR

EXHIBIT 3A - CHANGES IN BASE			
1		on Basis	- .
	2	3	Increase in Actuarial
D 15 04 5 01	01 15	01 17	Reserve Due to
Description of Valuation Class	Changed From	Changed To	Change
LIFE CONTRACTS (Including supplementary contracts set upon a basis other than that used to determine benefits) (Exhibit 5)			
0199999 Subtotal (Page 7, Line 6)	XXX	XXX	
ACCIDENT AND HEALTH CONTRACTS (Exhibit 6)			
0299999 Subtotal	XXX	XXX	
DEPOSIT-TYPE CONTRACTS (Exhibit 7)			
0399999 Subtotal	XXX	XXX	
9999999 Total (Column 4 only)			

Exhibit 6 - Agg. Res. for A&H Contracts NONE

Exhibit 7 - Deposit Type Contracts

NONE

Exhibit 8 - Part 1

EXHIBIT 8 - CLAIMS FOR LIFE AND ACCIDENT AND HEALTH CONTRACTS

PART 2 - Incurred During the Year								
	1	2	3	4	5	6	7	8
		Individual Life	Group Life	Individual				Other Lines of
	Total	(a)	(b)	Annuities	Group Annuities	Accident & Health	Fraternal	Business
Settlements during the year:		` '	` ,		·			
1.1 Direct								
1.2 Reinsurance assumed	70,213,652	67,935,347	2,278,305		1			
1.3 Reinsurance ceded		· · · · · · · · · · · · · · · · · · ·			1			
1.3 Reinsurance ceded	70,213,652	67,935,347	2,278,305					
2. Liability December 31, current year from Part 1:								
2.1 Direct								
2.2 Reinsurance assumed								
2.3 Reinsurance ceded								
2.4 Net								
3. Amounts recoverable from reinsurers December 31, current year								
4. Liability December 31, prior year:								
4.15								
4.2 Reinsurance assumed								
4.3 Reinsurance ceded								
4.4 Net								
5. Amounts recoverable from reinsurers December 31, prior year								
6. Incurred benefits:								
6.1 Direct								
6.2 Reinsurance assumed	70,213,652	67,935,347	2.278.305					
6.3 Reinsurance ceded		,,,,,,,,,,,,,,,,,,,,,,,,,,,,,,,,,,,,,,,	, , , , , , , , , , , , , , , , , , , ,					
6.4 Net	70,213,652	67,935,347	2,278,305					

	(a) Including matured endowments (but not guaranteed annual pure endowments) amounting to	\$in Line 1.1, \$	in Line 1.4.
\$in Line 6.1 and \$in Line 6.4.		\$in Line 6.1 and \$	in Line 6.4.
(b) Including matured endowments (but not guaranteed annual pure endowments) amounting to \$in Line 1.1, \$in Line 1.4.	(b) Including matured endowments (but not guaranteed annual pure endowments) amounting to	\$in Line 1.1, \$	in Line 1.4.
\$in Line 6.1 and \$in Line 6.4.		\$in Line 6.1 and \$	in Line 6.4.

(c) Includes \$premiums waived under total and permanent disability benefits.

EXHIBIT OF NONADMITTED ASSETS

	EXHIBIT OF NONAL	1	2	3
		Current Year Total Nonadmitted Assets	Prior Year Total Nonadmitted Assets	Change in Total Nonadmitted Assets (Col. 2 - Col. 1)
1	Bonds (Schedule D)	Nonaumitted Assets	Nonadmilled Assets	(001. 2 - 001. 1)
	Stocks (Schedule D):			
	2.1 Preferred stocks			
	2.2 Common stocks			
3.	Mortgage loans on real estate (Schedule B):			
	3.1 First liens			
	3.2 Other than first liens			
4.	Real estate (Schedule A):			
	4.1 Properties occupied by the company			
	4.2 Properties held for the production of income			
	4.3 Properties held for sale			
5.	Cash (Schedule E-Part 1), cash equivalents (Schedule E-Part 2) and			
	short-term investments (Schedule DA)			
6.	Contract loans			
	Derivatives (Schedule DB)			
	Other invested assets (Schedule BA)			
	Receivables for securities			
	Securities lending reinvested collateral assets (Schedule DL)			
İ	Aggregate write-ins for invested assets			
i	Subtotals, cash and invested assets (Lines 1 to 11)		i	
	Title plants (for Title insurers only)			
1	Investment income due and accrued			
15.	Premiums and considerations:			
	15.1 Uncollected premiums and agents' balances in the course of			
	collection			
	15.2 Deferred premiums, agents' balances and installments booked but deferred			
	and not yet due			
	15.3 Accrued retrospective premiums and contracts subject to redetermination			
16.	Reinsurance:			
	16.1 Amounts recoverable from reinsurers			
	16.2 Funds held by or deposited with reinsured companies			
	16.3 Other amounts receivable under reinsurance contracts			
17.	Amounts receivable relating to uninsured plans			
18.1	Current federal and foreign income tax recoverable and interest thereon			
18.2	Net deferred tax asset	7 ,995 ,580	7 ,539 ,581	(455,999)
19.	Guaranty funds receivable or on deposit			
20.	Electronic data processing equipment and software			
21.	Furniture and equipment, including health care delivery assets			
22.	Net adjustment in assets and liabilities due to foreign exchange rates			
23.	Receivables from parent, subsidiaries and affiliates			
24.	Health care and other amounts receivable			
25.	Aggregate write-ins for other-than-invested assets			
26.	Total assets excluding Separate Accounts, Segregated Accounts and			
	Protected Cell Accounts (Lines 12 to 25)	7 ,995 ,580	7 ,539 ,581	(455,999)
27.	From Separate Accounts, Segregated Accounts and Protected Cell Accounts			
28.	Total (Lines 26 and 27)	7,995,580	7,539,581	(455,999)
DETAII	LS OF WRITE-INS			
1101.				
1102.				
1198.	Summary of remaining write-ins for Line 11 from overflow page			
1199.	Totals (Lines 1101 through 1103 plus 1198) (Line 11 above)			
2501.				
l				
2503.				
2598.	Summary of remaining write-ins for Line 25 from overflow page			
2599.	Totals (Lines 2501 through 2503 plus 2598) (Line 25 above)			

NOTES TO FINANCIAL STATEMENTS

Summary of Significant Accounting Policies and Going Concern

Under the certificate of authority granted as a limited purpose subsidiary company by the State of lowa, the Company prepares its statutory basis financial statements in accordance with accounting practices prescribed or permitted by the lowa Insurance Division. Prescribed statutory accounting practices include state laws, regulations and general administrative rules Permitted practices encompass all accounting practices not so prescribed. The Company utilized a prescribed practice that allows a limited purpose subsidiary company domiciled in lowa to carry an LLC note guarantee as an admitted asset.

	SSAP#	F/S <u>Page</u>	F/S <u>Line #</u>	<u>2024</u>	<u>2023</u>
NET INCOME (1) Company state basis (Page 4, Line 35, Columns 1 & 2)	xxx	xxx	xxx	\$ 37,885,799	\$
(2) State Prescribed Practices that are an increase/(decrease) from NAIC SAP:					
(3) State Permitted Practices that are an increase/(decrease) from NAIC SAP:					
(4) NAIC SAP (1-2-3=4)	XXX	XXX	XXX	\$ 37,885,799	\$ 22,182,702
SURPLUS (5) Company state basis (Page 3, Line 38, Columns 1 & 2) (6) State Prescribed Practices that are an increase/(decrease) from	xxx	xxx	xxx	\$ 61,774,269	\$ 60,554,021
NAIC SAP: LLC Note Guarantee	00	3	34	\$	1 1
(7) State Permitted Practices that are an increase/(decrease) from NAIC SAP:					
(8) NAIC SAP (5-6-7=8)	XXX	XXX	XXX	\$ (427,172,041)	\$ (465,266,572)

Use of Estimates in the Preparation of the Financial Statements

The preparation of the financial statements in conformity with Statutory Accounting Principles requires management to make estimates and assumptions that affect the reported amounts of assets and liabilities. It also requires disclosure of contingent assets and liabilities at the date of the financial statements and the reported amounts of revenue and expenses during the period. Actual results could differ from those estimates.

Life premiums are recognized as income over the premium-paying period of the related policies. Annuity considerations are recognized as revenue when received. Expenses incurred in connection with acquiring new insurance business, including acquisition cost such as sales commissions, are charged to operations as incurred.

In addition, the Company uses the following accounting policies:

- (1) Short-term investments are stated at amortized cost.
- (2) Bonds not backed by other loans are stated at amortized cost using the interest method.
- (3) The Company has no common stocks.
- (4) Preferred stocks are stated in accordance with the guidance provided in SSAP No. 32, Preferred Stock.
- (5) The Company has no mortgage loans.
- (6) Loan-backed bonds, CMO's and other structured securities are stated at amortized cost using the interest method including anticipated prepayments
- (7) The Company has no investments in subsidiary, controlled, or affiliated companies.
- (8) The Company has no ownership interest in joint ventures, partnerships, or limited liability companies.
- (9) The Company has no derivative instruments.
- (10) The Company has no premium deficiency calculation for Individual and Group, Accident and Health Contracts.
- (11) Unpaid losses and loss adjustment expenses include an amount determined from individual case estimates and loss reports and an amount, based on past experience, for losses incurred but not reported. Such liabilities are necessarily based on assumptions and estimated and while management believes the amount is adequate, the ultimate liability may be in excess of or less than the amount provided. The methods for making such estimates and for establishing the resulting liabilities are continually reviewed and any adjustments are reflected in the period determined.
- (12) The Company has not modified its capitalization policy from the prior period
- (13) The Company does not have any pharmaceutical rebate receivables.
- Going Concern

After evaluating the Company's ability to continue as a going concern, management was not aware of any conditions or events which raised substantial doubts concerning the Company's ability to continue as a going concern as of the filing of this statement.

Accounting Changes and Corrections of Errors
The Company has no changes in accounting principles or corrections of errors during 2024.

Business Combinations and Goodwill

Statutory Purchase Method

The Company was not subject to any business combinations in 2024.

Statutory Merger

The Company does not carry any goodwill resulting from a statutory merger.

Assumption Reinsurance

The Company does not have goodwill resulting from assumption reinsurance

Impairment Loss

The Company did not recognize an impairment loss on the transactions described above.

Subcomponents and Calculation of Adjusted Surplus and Total Admitted Goodwill

The Company does not carry any goodwill.

Discontinued Operations

The Company does not have any amounts related to Discontinued Operations

Investments

- Mortgage Loans, including Mezzanine Real Estate Loans
 - Not applicable to the Company
- Debt Restructuring

Not applicable to the Company.

Reverse Mortgages

Not applicable to the Company.

- Loan-Backed Securities
 - (1) The Company obtains its prepayment assumptions on loan-backed securities from market observable sources and internal prepayment models.
 - (2) The Company has no loan-backed securities with a recognized other than temporary impairment to be disclosed in aggregate as of the statement date.
 - (3) There were no loan-backed securities with a recognized other than temporary impairment as of the statement date.
 - (4) There were no loan-backed securities with unrealized losses as of the statement date.
 - (5) Not applicable to the Company.
- Dollar Repurchase Agreements and/or Securities Lending Transactions

Not applicable to the Company.

F. Repurchase Agreements Transactions Accounted for as Secured Borrowing

Not applicable to the Company.

Reverse Repurchase Agreements Transactions Accounted for as Secured Borrowing

Not applicable to the Company.

Repurchase Agreements Transactions Accounted for as a Sale

Not applicable to the Company.

Reverse Repurchase Agreements Transactions Accounted for as a Sale

Not applicable to the Company.

Real Estate

Not applicable to the Company.

Low-Income Housing Tax Credits (LIHTC)

Not applicable to the Company.

Restricted Assets

Not applicable to the Company.

Working Capital Finance Investments

Not applicable to the Company.

Offsetting and Netting of Assets and Liabilities

Not applicable to the Company.

5GI Securities

Not applicable to the Company.

Not applicable to the Company.

Q. Prepayment Penalty and Acceleration Fees

Not applicable to the Company.

Reporting Entity's Share of Cash Pool by Asset type.

Not applicable to the Company.

Aggregate Collateral Loans by Qualifying Investment Collateral

Not applicable to the Company.

Joint Ventures, Partnerships and Limited Liability Companies

Investments in Joint Ventures, Partnerships and Limited Liability Companies that Exceed 10% of its admitted assets

The Company has no investments in Join Ventures, Partnerships, or Limited Liability Companies that exceed 10% of its admitted assets.

Investments in Impaired Joint Ventures, Partnerships and Limited Liability Companies in the year of the Impairment Write-Down

The Company did not recognize any impairment write down for its investments in Joint Ventures, Partnerships, and Limited Liability Companies during the statement periods

Investment Income

There was no due and accrued income excluded from investment income in 2024.

Due and Accrued Income that was Excluded from Surplus on the following basis

Not Applicable

Total Amount Excluded Not Applicable

nadmitted and admitted am inte for interest inc C.

Gro	Gross, nonadmitted and admitted amounts for interest income due and accrued.							
	Interest Income Due and Accrued	Amount						
1.	Gross	\$418,536						
2.	Nonadmitted	\$						
3.	Admitted	\$ 418,536						

D. Aggregate deferred interest.

Not Applicable

Cumulative amounts of paid-in-kind (PIK) interest included in the current principal balance.

Not Applicable

Derivative Instruments

The Company has no derivative instruments.

The components of the net deferred tax asset/(liability) at December 31 are as follows:

			12/31/2024	
		(1)	(2)	(3)
		Ordinary	Capital	(Col 1+2) Total
(a) (b) (c)	Gross Deferred Tax Assets Statutory Valuation Allowance Adjustments Adjusted Gross Deferred Tax Assets	\$ 12,443,926 \$	\$	\$ 12,443,926 \$
(d) (e)	(1a - 1b) Deferred Tax Assets Subtotal Net Admitted Deferred Tax Asset	\$ 12,443,926 \$ 7,995,580	\$	\$ 12,443,926 \$ 7,995,580
(f) (g)	(1c -1d) Deferred Tax Liabilities Net Admitted Deferred Tax Asset/(Net Deferred Tax Liability)	\$ 4,448,346 \$ 1,399,726	\$	\$ 4,448,346 \$ 1,399,726
	(1e - 1f)	\$ 3,048,620	\$	\$ 3,048,620
		(4)	12/31/2023 (5)	(6)
		Ordinary	Capital	(Col 4+5) Total
(a) (b) (c)	Gross Deferred Tax Assets Statutory Valuation Allowance Adjustments Adjusted Gross Deferred Tax Assets	\$	\$	\$ 13,159,990 \$
(d) (e)	(1a - 1b) Deferred Tax Assets Nonadmitted Subtotal Net Admitted Deferred Tax Asset	\$ 13,159,990 \$ 7,539,581	\$	\$ 13,159,990 \$ 7,539,581
(f)	(1c -1d) Deferred Tax Liabilities	\$ 5,620,409 \$ 2,765,055	\$ \$	\$ 5,620,409 \$ 2,765,055
(g)	Net Admitted Deferred Tax Asset/(Net Deferred Tax Liability) (1e - 1f)	\$ 2,855,354	\$	\$ 2,855,354
		(7)	Change (8)	(9)
		(Col 1-4) Ordinary	(Col 2-5) Capital	(Col 7+8) Total
(a) (b) (c)	Gross Deferred Tax Assets Statutory Valuation Allowance Adjustments Adjusted Gross Deferred Tax Assets	\$ (716,064) \$	\$	\$ (716,064) \$
(d) (e)	(1a - 1b) Deferred Tax Assets Nonadmitted Subtotal Net Admitted Deferred Tax Asset	\$ (716,064) \$ 455,999	\$	\$ (716,064) \$ 455,999
(f)	(1c -1d) Deferred Tax Liabilities	\$(1,172,063) \$(1,365,329)	\$ \$	
(g)	Net Admitted Deferred Tax Asset/(Net Deferred Tax Liability) (1e - 1f)	\$ 193,266	\$	\$ 193,266
		(4)	12/31/2024	(0)
		(1)	(2)	(3) (Col 1+2)
Δdmi	ssion Calculation Components SSAP No. 101	Ordinary	Capital	Total
(a) (b)	Federal Income Taxes Paid In Prior Years Recoverable Through Loss Carrybacks. Adjusted Gross Deferred Tax Assets Expected To Be Realized (Excluding The	\$	\$	\$
	Amount Of Deferred Tax Assets From 2(a) above) After Application of the Threshold Limitation. (The Lesser of 2(b)1 and 2(b)2 Below) 1. Adjusted Gross Deferred Tax Assets Expected to be Realized Following	\$3,048,620	\$, ,,,,,,,,,,,,,,,,,,,,,,,,,,,,,,,,,,,,,
(c)	the Balance Sheet Date. 2. Adjusted Gross Deferred Tax Assets Allowed per Limitation Threshold. Adjusted Gross Deferred Tax Assets (Excluding The Amount Of Deferred Tax	\$3,048,620 <u>XXX</u>	\$ <u>XXX</u>	\$ 3,048,620 \$ 8,808,847
(d)	Assets From 2(a) and 2(b) above) Offset by Gross Deferred Tax Liabilities. Deferred Tax Assets Admitted as the result of application of SSAP No. 101. Total (2(a) + 2(b) + 2(c))	\$1,399,726 \$4,448,346	\$ \$, , , , , ,
			12/31/2023	
		(4)	(5)	(6)
		Ordinary	Capital	(Col 4+5) Total
(a) (b)	Federal Income Taxes Paid In Prior Years Recoverable Through Loss Carrybacks. Adjusted Gross Deferred Tax Assets Expected To Be Realized (Excluding The	\$	\$	\$
	Amount Of Deferred Tax Assets From 2(a) above) After Application of the Threshold Limitation. (The Lesser of 2(b)1 and 2(b)2 Below) 1. Adjusted Gross Deferred Tax Assets Expected to be Realized Following	\$2,855,353	\$	\$2,855,353
(c)	the Balance Sheet Date. 2. Adjusted Gross Deferred Tax Assets Allowed per Limitation Threshold. Adjusted Gross Deferred Tax Assets (Excluding The Amount Of Deferred Tax	\$2,855,353 <u>XXX</u>	\$ <u>XXX</u>	\$2,855,353 \$8,654,800
(d)	Assets From 2(a) and 2(b) above) Offset by Gross Deferred Tax Liabilities. Deferred Tax Assets Admitted as the result of application of SSAP No. 101.	\$2,765,055	\$	
	Total $(2(a) + 2(b) + 2(c))$	\$ 5,620,408	\$	\$ 5,620,408
		(7)	Change (8)	(9)
		(Col 1-4) Ordinary	(Col 2-5) Capital	(Col 7+8) Total
(a)	Federal Income Taxes Paid In Prior Years Recoverable Through Loss Carrybacks.	\$	\$	\$
(b)	Adjusted Gross Deferred Tax Assets Expected To Be Realized (Excluding The Amount Of Deferred Tax Assets From 2(a) above) After Application of the Threshold Limitation. (The Lesser of 2(b)1 and 2(b)2 Below) 1. Adjusted Gross Deferred Tax Assets Expected to be Realized Following	\$193,267	\$	\$193,267
	the Balance Sheet Date. Adjusted Gross Deferred Tax Assets Expected to be Realized Pollowing the Balance Sheet Date. Adjusted Gross Deferred Tax Assets Allowed per Limitation Threshold.	\$	\$ <u>XXX</u>	\$ 193,267 \$ 154,047
(c)	Adjusted Gross Deferred Tax Assets (Excluding The Amount Of Deferred Tax Assets From 2(a) and 2(b) above) Offset by Gross Deferred Tax Liabilities. Deferred Tax Assets Admitted as the result of application of SSAP No. 101.	\$(1,365,329)		\$(1,365,329)
` '	Total (2(a) + 2(b) + 2(c))	\$(1,172,062)	\$	\$(1,172,062)
	1	2024	2023	

3.				
			2024	2023
	(a)	Ratio Percentage Used To Determine Recovery Period And Threshold Limitation Amount.	400.000	370.000
	(b)	Amount Of Adjusted Capital And Surplus Used To Determine Recovery Period	\$ 58,725,649.000	\$ 57,698,668.000

4.

					_	40/04/0	0004
						(1)	(2)
						, ,	, ,
	Imna	ct of T	ax-Planning Strategies			Ordinary	Capital
	(a)	Dete	nination Of Adjusted Gross Deferred Tax Assets And Net Admitted Del Tax Character As A Percentage.	erred Tax Assets,			
		1. A	ijusted Gross DTAs Amount From Note 9A1(c) proentage Of Adjusted Gross DTAs By Tax Character Attributable To Th	e Impact Of Tax			
		3. N	anning Strategies et Admitted Adjusted Gross DTAs Amount From Note 9A1(e)	·			
			ercentage Of Net Admitted Adjusted Gross DTAs By Tax Character Adm mpact Of Tax Planning Strategies	nitted Because Of			
						12/31/2	
						(3)	(4)
						Ordinary	Capital
	(a)	Ву	mination Of Adjusted Gross Deferred Tax Assets And Net Admitted Def Tax Character As A Percentage.	erred Tax Assets,			
		2. P	djusted Gross DTAs Amount From Note 9A1(c) ercentage Of Adjusted Gross DTAs By Tax Character Attributable To Th	e Impact Of Tax			
			anning Strategies et Admitted Adjusted Gross DTAs Amount From Note 9A1(e)			5,620,409 .	
			ercentage Of Net Admitted Adjusted Gross DTAs By Tax Character Adm mpact Of Tax Planning Strategies	nitted Because Of			
						Chan	
						(5)	(6)
						(Col 1-3) Ordinary	(Col 2-4) Capital
	(a)	Dete	mination Of Adjusted Gross Deferred Tax Assets And Net Admitted Def	erred Tax Assets,			
	. ,		Tax Character As A Percentage. djusted Gross DTAs Amount From Note 9A1(c)	·		(716 064)	
		2. P	ercentage Of Adjusted Gross DTAs By Tax Character Attributable To Thanning Strategies	e Impact Of Tax		,	
		3. N	et Admitted Adjusted Gross DTAs Amount From Note 9A1(e)	sitted Deserves Of			
			ercentage Of Net Admitted Adjusted Gross DTAs By Tax Character Adm mpact Of Tax Planning Strategies	illed because Of			
D D.	(b)		the Company's tax-planning strategies include the use of reinsurance?		Yes	N	o X
B. De	rerred	ax Lia	bilities Not Recognized				
(1) No	t applic	able to	the Company.				
C. Cui	rrent in	come t	axes incurred consist of the following major components				
			3 , ,				
				(1)		(2)	(3)
				12/31/20	24	12/31/2023	(Col 1-2) Change
1.	0		T	12/01/20		12/01/2020	Onlings
1.			me Tax	¢ 40	076 560	ф с 000 co	7
	(a) (b)	Fede Fore	gn	\$ 10,		\$ 6,890,687	\$
	(c) (d)		otal (1a+1b) ral income tax on net capital gains	\$ 10, \$		\$ 6,890,687 \$ (7,412	7 \$ 3,985,876 2) \$ 11,336
	(e) (f)	Utiliz Othe	ation of capital loss carry-forwards	\$ \$		\$	
	(g)		ral and foreign income taxes incurred (1c+1d+1e+1f)	\$ 10,		\$ 6,883,275	
2.	Defe	rred Ta	x Assets:				
	(a)	Ordir	nary				
		(1)	Discounting of unpaid losses	\$		\$	
		(2) (3)	Unearned premium reserve Policyholder reserves	\$		\$	
		(4) (5)	Investments Deferred acquisition costs	\$		\$ \$	
		(6)	Policyholder dividends accrual	\$		\$	\$
		(7) (8)	Fixed assets Compensation and benefits accrual	\$ \$		\$	
		(9) (10)	Pension accrual Receivables - nonadmitted	\$ \$		\$ \$	
		(11) (12)	Net operating loss carry-forward Tax credit carry-forward	\$		\$ \$	
			Other (99) Subtotal (sum of 2a1 through 2a13)	\$		\$	\$
	(b)	Statu	tory valuation allowance adjustment	\$		\$	
	(c)		dmitted	\$		\$ 7,539,581	
	(d)	Admi	tted ordinary deferred tax assets (2a99 - 2b - 2c)	\$4,	448,346	\$ 5,620,409	9 \$(1,172,063)
	(e)	Capit	al:				
		(1)	Investments	\$		\$	
		(2) (3)	Net capital loss carry-forward Real estate	\$ \$		\$	\$
		(4)	Other (99) Subtotal (2e1+2e2+2e3+2e4)	\$ \$		\$ \$	
	(f)	Statu	tory valuation allowance adjustment	\$		\$	\$
	(g)	Nona	dmitted	\$		\$	\$
	(h)	Admi	tted capital deferred tax assets (2e99 - 2f - 2g)	\$		\$	\$
	(i)	Admi	tted deferred tax assets (2d + 2h)	\$4,	448,346	\$ 5,620,409	9 \$(1,172,063)
3.	Defe	rred Ta	x Liabilities:				
	(a)	Ordin	ary				
		(1)	Investments			\$ 5,783	
		(2) (3)	Fixed assets Deferred and uncollected premium	\$		\$	\$
		(4) (5)	Policyholder reserves Other	\$		\$ 2,759,272 \$	\$
		` '	(99) Subtotal (3a1+3a2+3a3+3a4+3a5)	\$ 1,		\$2,765,055	
	(b)	Capit	al:				
		(1)	Investments	\$		\$	
		(2) (3)	Real estate Other	\$ \$		\$	\$
			(99) Subtotal (3b1+3b2+3b3)	\$		\$	\$
	(c)	Defe	red tax liabilities (3a99 + 3b99)	\$ 1,	399,726	\$2,765,055	5 \$(1,365,329)

4. Net deferred tax assets/liabilities (2i - 3c)

\$......3,048,620 \$......2,855,353 \$......193,267

D. Among the more significant book to tax adjustments were the following:

The provision for federal and foreign income taxes incurred is different from that which would be obtained by applying the statutory Federal Income tax rate to income before income taxes. The significant items causing this difference are as follows:

	12/31/2024	Effective Tax Rate
Provision computed at statutory rate	10,240,920	21.0%
IMR amortization	(9,699)	0.0%
Tax exempt income	0	0.0%
Change in statutory valuation allowance	0	0.0%
Other	0	0.0%
Total	10,231,221	21.0%
Federal and Foreign income tax incurred	10,880,487	22.3%
Change in net deferred income taxes	(649,266)	(1.3%)
Total statutory income taxes	10,231,221	21.0%

- E. Operating Loss and Tax Credit Carryforwards
 - (1) At December 31, 2024, the Company did not have any unused operating loss or tax credit carry-forwards available to offset against future taxable income.
 - (2) The following are income taxes on capital gains incurred in the current and prior years that will be available for recoupment in the event of a future capital loss:

Year	Amour
2024	\$0
2023	\$0
2022	\$0

- (3) The Company did not have any protective tax deposits under Section 6603 of the Internal Revenue Code
- F. Consolidated Federal Income Tax Return
 - (1) The Company's Federal Income Tax return is consolidated with the following entities for the current year:

Midland National Life Insurance Company, MNL Reinsurance Company, Canal Reinsurance Company

- (2) The method of federal income tax allocation is subject to a written agreement. Allocation is based upon separate return calculations with credit applied for losses as appropriate. The Company has the enforceable right to recoup prior year payments in the event of future losses.
- G. Federal or Foreign Income Tax Loss Contingencies

The Company does not have any tax loss contingencies for which it is reasonably possible that the total liability will significantly increase within twelve months of the reporting date.

H. Repatriation Transition Tax (RTT)

The Company has no outstanding liabilities related to the repatriation transition tax.

I. Alternative Minimum Tax Credit

Not applicable

On August 16, 2022, the U.S. enacted the Inflation Reduction Act of 2022 (the Act). The Act contained various tax-related provisions, including the establishment of a new 15 percent corporate alternative minimum tax (CAMT) on adjusted financial statement income for certain large corporations effective for tax years beginning on or after January 1, 2023. The extent to which the Company incurs CAMT will depend on the facts and circumstances of the given tax year. The Company does not expect to incur a CAMT liability in 2024, as it will not be allocated any portion of any potential consolidated CAMT liability under the tax sharing arrangement with its parent company.

10. Information Concerning Parent, Subsidiaries, Affiliates and Other Related Parties

A. Nature of the Relationship Involved

The Company is a wholly owned affiliated limited purpose subsidiary life insurance company of Midland National Life Insurance Company.

B. Detail of Transactions

No transactions were entered into by the Company or any affiliated insurer with any affiliate other than what is reflected on Schedule Y - Part 2 of this statement. The transactions exclude any non-insurance transaction that involves less than 1/2 of 1% of the total assets of Midland National Life Insurance Company, which is the largest affiliated insurer, and cost allocation transactions are based on generally accepted accounting principles.

C. Transactions with related party who are not reported on Schedule Y

The Company does not have any transactions with related parties who are not reported on Schedule Y.

D. Amounts Due From or To Related Parties

Amounts due/to from related parties at December 31, 2024 are presented on Page 2, Line 23 and Page 3, Life 24.04 of this statement. The terms of the settlement require that these amounts be settled within 90 days.

E. Material Management or Service Contracts and Cost-Sharing Arrangements

The following describes the management or service contracts and all cost sharing arrangements involving the Company or any affiliated insurer with any affiliate during 2024.

- (1) The Company received management and administrative services from its parent, Midland National Life Insurance Company. Under the terms of the agreement, Midland National Life Insurance Company provides the Company with general management and administrative services, which include regulatory reporting, compliance services, legal, accounting, financial reporting, tax reporting and other services as may be required.
- (2) The Company received investment management services from Sammons Financial Group Asset Management, LLC, in return for which the Company paid a fee.
- F. Guarantees or Undertakings

The Company is not a party to any guarantee or undertaking for the benefit of an affiliate, which results in a material contingent exposure of the Company or any affiliated insurer's assets or liabilities.

G. Nature of the Control Relationship

The Company's outstanding shares are 100% owned by Midland National Life Insurance Company which is in turn 100% owned by Sammons Financial Group, Inc., which is in turn 100% owned by Consolidated Investment Services, Inc., which is in turn 100% owned by Sammons Enterprises, Inc., which is in turn 100% owned by Sammons Enterprises, Inc. ESOP. More detailed information concerning the domiciliary of the above corporations and other affiliated corporations of the Company are reflected on the organizational chart of Schedule Y - Part 1 of this statement.

H. Amount Deducted for Investment in Upstream Intermediate Entity or Ultimate Parent Owned

The Company does not own shares, either directly or indirectly via a downstream subsidiary, controlled or affiliated company, of an upstream intermediate or ultimate parent.

I. Investments in SCA that Exceed 10% of Admitted Assets

The Company does not hold a Subsidiary, Controlled or Affiliated Company that exceeds 10% of admitted assets of the insurer.

J. Investments in Impaired SCAs

The Company did not recognize an impairment write-down for investment in Subsidiary, Controlled, or Affiliated Companies in 2024.

K. Investment in Foreign Insurance Subsidiary

The Company has no investment in a foreign subsidiary.

L. Investment in Downstream Noninsurance Holding Company

The Company does not hold and investments in a downstream non-insurance holding company

M. All SCA Investments

The Company has no SCA investments as of December 31, 2024.

N Investment in Insurance SCAs

The Company has no investment in Insurance SCAs as of December 31, 2024.

O. SCA or SSAP No. 48 Entity Loss Tracking

The Company does not have any losses in an SCA or SSAP No. 48 entity as of December 31, 2024.

11. Debt

A. All Other Debt

The Company has no capital note obligations, no outstanding liabilities for borrowed money, and no reverse repurchase agreements

B. FHLB (Federal Home Loan Bank) Agreements

The Company does not hold any agreements with Federal Home Loan Bank (FHLB).

12. Retirement Plans, Deferred Compensation, Postemployment Benefits and Compensated Absences and Other Postretirement Benefit Plans

A. Defined Benefit Plan

Not applicable to the Company.

B. Investment Policies and Strategies

Not applicable to the Company.

C. Fair Value of Plan Assets

Not applicable to the Company.

D. Basis Used to Determine Expected Long-Term Rate-of-Return

Not applicable to the Company.

E. Defined Contribution Plans

Not applicable to the Company.

F. Multiemployer Plans

Not applicable to the Company.

G. Consolidated/Holding Company Plans

Not applicable to the Company.

H. Postemployment Benefits and Compensated Absences

Not applicable to the Company

I. Impact of Medicare Modernization Act on Postretirement Benefits (INT 04-17)

Not applicable to the Company.

13. Capital and Surplus, Dividend Restrictions and Quasi-Reorganizations

A. Number of Shares of Each Class of Capital Stock, Authorized, Issued and Outstanding and the Par or Stated Value of Each Class

The Company has 100,000 shares authorized, issued, and outstanding.

B. Dividend Rate, Liquidation Value and Redemption Schedule of Preferred Stock Issues

The Company has no preferred stock outstanding.

C. Dividend Restrictions

Without prior approval of its domiciliary commissioner, the Company is unable to pay dividends to its shareholders.

D. Dates and Amounts of Dividends Paid

The Company has never paid dividends, either ordinary or extraordinary.

E. Profits that may be Paid as Ordinary Dividends to Stockholders

Within the limitations of (C) above, there are no restrictions placed on the portion of the Company's profits that may be paid as ordinary dividends to its stockholders

F. Restrictions on Unassigned Funds (Surplus)

The unassigned surplus of \$(429,672,041) is unrestricted and held for the benefit or obligation of the Company's stockholders

G. Mutual Reciprocal Amounts of Advances to Surplus not Repaid

The Company has no unpaid advances to surplus.

H. Amount of Stock Held for Special Purposes

The Company holds no stock, including stock of affiliated companies, for special purposes such as conversion of preferred stock and employee stock options.

I. Reasons for Changes in Balance of Special Surplus Funds from Prior Period

The Company has a special surplus fund balance of \$488,946,310 which is due to a LLC note guarantee.

J. Changes in Unassigned Funds

The unassigned funds (surplus) has not been increased or decreased by unrealized gains or losses since they are zero.

K. Surplus Notes

The Company has no surplus debentures outstanding.

L. The Impact of any Restatement Due to Prior Quasi-Reorganizations

The Company has never been involved in quasi-reorganization.

M. Effective Date of Quasi-Reorganization for a Period of Ten Years Following Reorganization

The Company has never been involved in quasi-reorganization.

14. Liabilities, Contingencies and Assessments

A. Contingent Commitments

At the statement date, the Company had no outstanding capital commitments to limited partnerships.

Not applicable to the Company.

Claims Related Extra Contractual Obligation and Bad Faith Losses Stemming from Lawsuits

Not applicable to the Company.

Joint and Several Liabilities

Not applicable to the Company.

All Other Contingencies

Not applicable to the Company.

15. Leases

- A. Lessee Operating Lease
 - (1) The Company has no leases.
 - (2) a. The Company has no rental commitments.
 - (3) The Company is not involved in any material sale-leaseback transactions.

Leasing is not part of the Company's business activities.

16. Information About Financial Instruments With Off-Balance-Sheet Risk And Financial Instruments With Concentrations of Credit Risk

The Company does not have any financial instruments with off-balance sheet risk.

17. Sale, Transfer and Servicing of Financial Assets and Extinguishments of Liabilities

Transfers of Receivables Reported as Sales

Not applicable to the Company.

Transfer and Servicing of Financial Assets

Not applicable to the Company.

C. Wash Sales

18. Gain or Loss to the Reporting Entity from Uninsured Plans and the Uninsured Portion of Partially Insured Plans

The Company does not administer an uninsured accident and health plan or a partially uninsured plan.

Direct Premium Written/Produced by Managing General Agents/Third-Party Administrators 19.

The Company had no direct premiums written through a managing general agent or third party administrator.

20. Fair Value Measurements

Assets and Liabilities Measured at Fair Value

Not applicable to the Company.

Other Fair Value Disclosures

Not applicable to the Company.

Fair Value of Financial Instruments
The Company is able to obtain a fair value for the following assets:

Type of Financial	Aggregate	Admitted								Net Asset Value	Not Practical	ble
Instrument	Fair Value	 Assets	_	(Level 1)	_	(Level 2)	_	(Level 3)	_	(NAV)	(Carrying Val	lue)
Bonds\$	44,708,857	\$ 45,461,744	\$		\$	44,708,857	\$		\$	\$		
Cash, cash equivalents & \$	14,685,383	\$ 14,685,297	\$	4,693,805	\$	9,991,577	\$		\$	\$		
short-terms												

Not Practicable to Estimate Fair Value

Not applicable to the Company.

Investments Measured using the NAV as Practical Expedient

Not applicable to the Company.

21. Other Items

Unusual or Infrequent Items

Not applicable to the Company.

Troubled Debt Restructuring: Debtors

Not applicable to the Company.

C. Other Disclosures

Not applicable to the Company.

Business Interruption Insurance Recoveries

Not applicable to the Company.

State Transferable and Non-transferable Tax Credits

Not applicable to the Company.

Subprime-Mortgage-Related Risk Exposure

Not applicable to the Company.

G. Retained Assets

Not applicable to the Company.

Insurance-Linked Securities (ILS) Contracts

Not applicable to the Company.

- The Amount That Could Be Realized on Life Insurance Where the Reporting Entity is Owner and Beneficiary or Has Otherwise Obtained Rights to Control the Policy Not applicable to the Company.
- Reporting Net Negative (Disallowed) Interest Maintenance Reserve (IMR)

22. **Events Subsequent**

The Company is not aware of any recognized event occurring subsequent to the close of the books that would have a material effect on the financial condition of the Company. The date through which subsequent events have been evaluated is February 28, 2025.

A. Ceded Reinsurance Report

Section 1 - General Interrogatories

- (1) Are any of the reinsurers, listed in Schedule S as non-affiliated, owned in excess of 10% or controlled, either directly or indirectly, by the Company or by any representative officer, trustee, or director of the Company? Yes () No (X)
- (2) Have any policies issued by the Company been reinsured with a company chartered in a country other than the United States (excluding U.S. Branches of such companies) which is owned in excess of 10% or controlled directly or indirectly by an insured, a beneficiary, a creditor or an insured or any other person not primarily engaged in the insurance business? Yes () No (X)

Section 2 - Ceded Reinsurance Report - Part A

- (1) Does the Company have any reinsurance agreements in effect under which the reinsurer may unilaterally cancel any reinsurance for reasons other than for nonpayment of premium or other similar credits? Yes () No (X).
 - a. If yes, what is the estimated amount of the aggregate reduction in surplus of a unilateral cancellation by the reinsurer as of the date of this statement, for those agreements in which cancellation results in a net obligation of the company to the reinsurer, and for which such obligation is not presently accrued? N/A
 - b. What is the total amount of reinsurance credits taken, whether as an asset or as a reduction of liability, for these agreements in the statement? N/A
- Does the Company have any reinsurance agreements in effect such that the amount of losses paid or accrued through the statement date may result in a payment to the reinsurer of amount which, in aggregate and allowing for offset of mutual credit from other reinsurance agreements with the same reinsurer, exceed the total direct premium collected under the reinsured policies? Yes () No (X)

Section 3 - Ceded Reinsurance Report - Part B

- (1) What is the estimated amount of the aggregate reduction in surplus, (for agreements other than those under which the reinsurer may unilaterally cancel for reasons other than for nonpayment of premium or other similar credits that are reflected in Section 2 above) of termination of all reinsurance agreements, by either party, as of the date of this statement? N/A
- (2) Have any new agreements been executed by the Company as of the effective date of this statement? Yes () No (X)
- В Uncollectible Reinsurance

Not applicable to the Company

Commutation of Reinsurance Reflected in Income and Expenses C.

Not applicable to the Company

Certified Reinsurer Rating Downgraded or Status Subject to Revocation

Not applicable to the Company.

Reinsurance of Variable Annuity Contracts with an Affiliated Captive Reinsurer

Not applicable to the Company.

F Reinsurance Agreements with an Affiliated Captive Reinsurer

Not applicable to the Company.

G. Ceding Entities That Utilize Captive Reinsurers to Assume Reserves Subject to the XXX/AXXX Captive Framework

The Company does not utilize captive reinsurers to reinsure XXX/AXXX reserves.

Reinsurance Credit

Not applicable to the Company.

Retrospectively Rated Contracts & Contracts Subject to Redetermination

The Company does not have any retrospectively related contracts and contracts subject to redetermination.

Changes in Incurred Losses and Loss Adjustment Expenses

The Company did not have a change in incurred losses or loss adjustment expense during the reported year.

26. Intercompany Pooling Arrangements

The Company was not involved in any intercompany pooling arrangements.

27. Structured Settlements

The Company does not operate in the structured settlement market and carries no reserves associated with such products.

28 **Health Care Receivables**

The Company does not operate in the heath care market and carries no receivables associated with such products.

Participating Policies

The Company has never issued participating policies.

Premium Deficiency Reserves

- Liability carried for premium deficiency reserves
 Date of the most recent evaluation of this liability
 Was anticipated investment income utilized in the calculation?

\$.....12/31/2024..... Yes [] No [X]

Reserves for Life Contracts and Annuity Contracts

- The Company waives deduction of deferred fractional premiums upon death of insured. Reserves in Exhibit 5, Life Insurance, include any excess of the surrender value over the reserve as otherwise computed for products other than current interest products. Reserves in Exhibit 5, Miscellaneous Reserves, include the excess of the surrender value over then reserve as (1) otherwise computed for current interest products.
- Extra premiums plus the regular gross premium for the true age are charged for substandard lives. Mean reserves are determined by computing the regular mean reserve for the plan at the true age and holding in addition, one-half (50%) of the extra premium charge for the year for fixed premium plans and one-half of the extra risk charge for the month for the flexible

premium plans.

- (3) As of December 31, 2024, the Company had \$34,079,383 of insurance in force for which the gross premiums are less than the net premiums according to the standard of valuation set by the State of Iowa. Reserves to cover the above insurance totaled \$148,661 at year end and are reported in Exhibit 5, Life Insurance and Annuities sections.
- (4) The Tabular Interest (Page 7, line 4) has been determined by formula as described in the instructions for Page 7. The Tabular Less Actual Reserve Released (Page 7, line 5) has been determined by formula as described in the instructions for Page 7. The Tabular Cost (Page 7, line 9) has been determined by formula as described in the instructions for Page 7.
- (5) The Tabular Interest (Page 7, line 4), Tabular Less Actual Reserve Released (Page 7, line 9) has been determined by the formula as described in the instructions for Page 7.
- (6) Not applicable to the Company.

32. Analysis of Annuity Actuarial Reserves and Deposit-Type Contract Liabilities by Withdrawal Characteristics

The Company has no annuity reserves or deposit liabilities.

33. Analysis of Life Actuarial Reserves by Withdrawal Characteristics

The Company has no policies with cash value.

34. Premiums and Annuity Considerations Deferred and Uncollected

The Company has no deferred and uncollected life insurance premiums and annuity considerations.

35. Separate Accounts

The Company has no Separate Accounts.

36. Loss/Claim Adjustment Expenses

The Company has no loss/claim adjustment expenses.

ANNUAL STATEMENT FOR THE YEAR 2024 OF THE SOLBERG REINSURANCE COMPANY GENERAL INTERROGATORIES

PART 1 - COMMON INTERROGATORIES

GENERAL

	Is the reporting entity a member of an Insurance Holding which is an insurer? If yes, complete Schedule Y, Parts 1, 1A, 2 and 3. If yes, did the reporting entity register and file with its domic regulatory official of the state of domicile of the principal disclosure substantially similar to the standards adopted by	ciliary State Insurance Commissionsurer in the Holding Compa	sioner, Director or Superi ny System, a registratior	ntendent or with such statement providing		s [X	(] No	[]
	Insurance Holding Company System Regulatory Act and standards and disclosure requirements substantially similar	I model regulations pertaining	thereto, or is the repor	ting entity subject to	'es [X] No	0 [] N/A	[]
1.3 1.4	State Regulating? lowa					1 2] No	[X]
1.5	If the response to 1.4 is yes, provide the CIK (Central Index	(Key) code issued by the SEC	, , ,				•	
2.1	Has any change been made during the year of this staten reporting entity?	nent in the charter, by-laws, art	icles of incorporation, or	deed of settlement of t		s [] No	[X]
2.2 3.1	If yes, date of change: State as of what date the latest financial examination of the	reporting entity was made or is	s being made.					
3.2	State the as of date that the latest financial examination re date should be the date of the examined balance sheet and	port became available from eith	er the state of domicile of	r the reporting entity. Th				
3.3	State as of what date the latest financial examination report the reporting entity. This is the release date or completion date).	or						
3.4 3.5	By what department or departments? Iowa Insurance Divis Have all financial statement adjustments within the latest							
	statement filed with Departments?	·		Y	es [] No] N/A	
3.6	Have all of the recommendations within the latest financial	examination report been compl	ied with?	Y	es [] No) [] N/A	[X]
4.1	During the period covered by this statement, did any agrombination thereof under common control (other than control a substantial part (more than 20 percent of any magnetic period).	salaried employees of the repo jor line of business measured o	orting entity) receive cre		or	s [] No	[X]
	5		newals?			s [•	[X]
4.2	During the period covered by this statement, did any sa affiliate, receive credit or commissions for or control a su direct premiums) of:							
	uned premiums) of.		les of new business?			s [[X]
5.1	Has the reporting entity been a party to a merger or consoli		newals? d by this statement?			s [s [] No] No	[X] [X]
5.2	If yes, complete and file the merger history data file with the If yes, provide the name of the entity, NAIC company cod ceased to exist as a result of the merger or consolidation.		vo letter state abbreviati	on) for any entity that h	as			
	1 Name of	Entity	2 NAIC Company Code	3 State of Domicile				
			1					
					J			
6.1			ing corporate registration	ı, if applicable) suspend			1 No.	r v 1
6.2	or revoked by any governmental entity during the reporting If yes, give full information	•			 	es [] NO	[X]
7.1 7.2	Does any foreign (non-United States) person or entity directly less,	tly or indirectly control 10% or r	nore of the reporting entit	y?	Ye	es [] No) [X]
	7.21 State the percentage of foreign control 7.22 State the nationality(s) of the foreign permanager or attorney-in-fact and identify the in-fact).							%
	1 Nationality		2 Type of Entity	,				
	Haderdany		•		7			
			<u></u>					
					<u></u>			
8.1 8.2	Is the company a subsidiary of a depository institution holdi If response to 8.1 is yes, please identify the name of the DI		itself, regulated by the Fe	ederal Reserve Board?	Ye	s [] No	[X]
8.3 8.4	Is the company affiliated with one or more banks, thrifts or if response to 8.3 is yes, please provide the names and loc financial regulatory services agency [i.e. the Federal Reser Federal Deposit Insurance Corporation (FDIC) and the Sec regulator.	ations (city and state of the maive Board (FRB), the Office of the	e Comptroller of the Cur	ency (OCC), the	Ye	s [X	(] No	[]
	1	2 Location	3	4 5	6]	
	Affiliate Name Sammons Financial Network, LLC	(City, State) West Des Moines, IA	FRB	OCC FDIC	SEC YES		-	
	Beacon Capital Management, Inc.	Dayton, OH			YES	S	-	
	Northrock Partners HoldCo, LLC	Minneapolis, MN			VEC		-	
			I I				Т	
8.5	Is the reporting entity a depository institution holding compa of Federal Reserve System or a subsidiary of the depositor		perations as defined by th	e Board of Governors	Yes	[] No	[X]
8.6	If response to 8.5 is no, is the reporting entity a company o to the Federal Reserve Board's capital rule?		nas otherwise been made		es [] No	0 [X	(] N/A	. ,
9.	What is the name and address of the independent certified PricewaterhouseCoopers, LLP, Des Moines, IA			the annual audit?	- L] W	- L ^	. 1 11/11	ı J
10.1	1 Has the insurer been granted any exemptions to the prohibited non-audit services provided by the certified independent public accountant requirements as allowed in Section 7H of the Annual Financial Reporting Model Regulation (Model Audit Rule), or substantially similar state law or regulation? Yes [] No [X]							

ANNUAL STATEMENT FOR THE YEAR 2024 OF THE SOLBERG REINSURANCE COMPANY GENERAL INTERROGATORIES

PART 1 - COMMON INTERROGATORIES

10.2	If the response to 10.1 is yes, provide inform	nation related to this exemption:								
	Has the insurer been granted any exempt allowed for in Section 18A of the Model Reg If the response to 10.3 is yes, provide inform	julation, or substantially similar state			ı as	Yes [] No	[X]		
	10.5 Has the reporting entity established an Audit Committee in compliance with the domiciliary state insurance laws? Yes 10.6 If the response to 10.5 is no or n/a, please explain									
11.	As a captive reinsurer, the Company is exe What is the name, address and affiliation	n (officer/employee of the reporting	g entity or actua							
12 1	consulting firm) of the individual providing the Eric Lin, SVP & Corporate Actuary, 8300 N Does the reporting entity own any securities	nills Civic Parkway, West Des Moine	s, IA 50266			1 2 4 V	1 N	o [X]		
12.1	boes the reporting entity own any securities	or a real estate holding company or	12.11 Name of	real estate holding company						
40.0				of parcels involved ok/adjusted carrying value						
	If yes, provide explanation									
	FOR UNITED STATES BRANCHES OF AL What changes have been made during the		r the United State	es trustees of the reporting entity?						
	Does this statement contain all business tra		Yes [] N	0 []					
13.4	Have there been any changes made to any If answer to (13.3) is yes, has the domiciliar	y or entry state approved the change	es?		Yes [Yes [] No [] N/			
14.1	Are the senior officers (principal executive similar functions) of the reporting entity sub a. Honest and ethical conduct, including the relationships:	ject to a code of ethics, which includ	es the following s	tandards?	Ū	Yes []	X] N	0 []		
	b. Full, fair, accurate, timely and understand c. Compliance with applicable governmenta		ts required to be	filed by the reporting entity;						
	d. The prompt internal reporting of violations e. Accountability for adherence to the code.	s to an appropriate person or person	s identified in the	code; and						
14.11	If the response to 14.1 is no, please explain	:								
	Has the code of ethics for senior managers If the response to 14.2 is yes, provide inform					Yes [] N	o [X]		
	Have any provisions of the code of ethics be If the response to 14.3 is yes, provide the na		fficers?			Yes [] N	o [X]		
15.1	Is the reporting entity the beneficiary of a Le	etter of Credit that is unrelated to rein	surance where th	ne issuing or confirming bank is not on th	ne	Voc. [1 N	lo [V]		
15.2	SVO Bank List? If the response to 15.1 is yes, indicate the A bank of the Letter of Credit and describe the				ng	Yes [] IN	lo [X]		
	1	2		3		4				
	American									
	Bankers Association (ABA) Routing	lecuing or Confirming								
	Number	Issuing or Confirming Bank Name	1	es That Can Trigger the Letter of Credit		Amount				
16	Is the purchase or sale of all investments	BOARD OF			ittee					
	thereof? Does the reporting entity keep a complete		-			Yes []	X] N	0 []		
	thereof? Has the reporting entity an established pro					Yes []	X] N	0 []		
10.	the part of any of its officers, directors, trus such person?					Yes [)	X] No	0 []		
40		FINANCIAL								
	Has this statement been prepared using a baccounting Principles)?	, and the second			•	Yes [•			
20.1	Total amount loaned during the year (inclus	ive of Separate Accounts, exclusive	of policy loans):	20.11 To directors or other officers 20.12 To stockholders not officers 20.13 Trustees, supreme or grand (Fraternal only)	\$					
20.2	Total amount of loans outstanding at the en policy loans):	d of year (inclusive of Separate Acco	ounts, exclusive o	` ,						
	policy loans).			20.22 To stockholders not officers 20.23 Trustees, supreme or grand (Fraternal only)	\$					
21.1	Were any assets reported in this statement obligation being reported in the statement?	subject to a contractual obligation to	transfer to anoth	•	,	Yes [
21.2	If yes, state the amount thereof at December	er 31 of the current year:	21.21 Rented f							
			21.22 Borrowe 21.23 Leased f		\$					
22.1	Does this statement include payments for as	ssessments as described in the Ann	21.24 Other ual Statement Ins	structions other than guaranty fund or	\$	V [
22.2	guaranty association assessments? If answer is yes:		22.21 Amount	paid as losses or risk adjustment	\$	Yes [
				paid as expenses						
	Does the reporting entity report any amount	·	filiates on Page 2	'		Yes [2	X] N	0 []		
	If yes, indicate any amounts receivable from Does the insurer utilize third parties to pay a	1		y the third parties are not settled in	\$					
	full within 90 days? If the response to 24.1 is yes, identify the th			•		Yes [] N	o [X]		
	, , 50, 140.11.11, 1110 111	, , , ,,	,							

ANNUAL STATEMENT FOR THE YEAR 2024 OF THE SOLBERG REINSURANCE COMPANY GENERAL INTERROGATORIES

PART 1 - COMMON INTERROGATORIES

1	2
Name of Third-Party	Is the Third-Party Agent a Related Party (Yes/No)

INVESTMENT

	 Were all the stocks, bonds and other securities owned December 31 of current year, over which the reporting entity has exclusive control, in the actual possession of the reporting entity on said date? (other than securities lending programs addressed in 25.03) If no, give full and complete information, relating thereto] No	[]
25.03	For securities lending programs, provide a descriptive whether collateral is carried on or off-balance sheet. (and			
25.04	For the reporting entity's securities lending program, Capital Instructions.	report amount	of collateral fo	conforming prog					
25.05	For the reporting entity's securities lending program, i	report amount o	f collateral for	other programs.	\$				
25.06	Does your securities lending program require 102%	domestic sec	urities) and 10	5% (foreign sec	urities) from the counterparty at the	٧. ٢	1 N C	2 111	r v 1
	outset of the contract?					Yes [1 1] NA	I I
	Does the reporting entity non-admit when the collater		-	· -		Yes [] No [J NA	[X]
25.08	Does the reporting entity or the reporting entity's secured ust acquirities landing?	urities lending ag	gent utilize the	Master Securities	Lending Agreement (MSLA) to	Voc [1 No f] NA	г v 1
25.09	conduct securities lending? For the reporting entity's securities lending program, securities lending program pro					Yes [] No [•	
	25.091 Total fair value of reinvested collate	•				•			
	25.092 Total book/adjusted carrying value			reported on Sche	edule DL, Parts 1 and 2				
26.4	25.093 Total payable for securities lending	•		Saambar 21 af i	he comment upon not evaluatively unde				
26.1	Were any of the stocks, bonds or other assets of the control of the reporting entity or has the reporting end (Exclude securities subject to Interrogatory 24.1 and If yes, state the amount thereof at December 31 of the	tity sold or trans 25.03).					Yes [] No	o [X]
20.2		Subject to repu	irchase agreei	ments		\$			
		Subject to reve	=						
		Subject to dolla	-	=					
		·=	•	irchase agreeme	ents				
		Placed under of		-					
			-		- excluding FHLB Capital Stock				
		FHLB Capital S							
		On deposit with							
		On deposit with		ory bodies					
			_	=	dged to an FHLB	\$			
		-		-	ets backing funding agreements				
	26.32	Other				\$			
26.3	For category (26.26) provide the following:								
	1 Nature of Restriction			De	2 escription		3 Amount		
					•				
27.2	Does the reporting entity have any hedging transaction of the hedging from	ng program beer	n made availab	le to the domicilia	ary state?	Yes [Yes [] No [] No] N/A	[X]
27.3	Does the reporting entity utilize derivatives to hedge vate sensitivity?	/ariable annuity		bject to fluctuatio	ns as a result of interest		Yes [] N	lo [X]
27.4	If the response to 27.3 is YES, does the reporting ent 27.41		nting provision	of SSAP No. 108	1		Yes [] N	lo []
	27.42	Permitted acco	ounting practic	9			Yes [J N	0 []
	27.43	Other accounti	ing guidance				Yes [] N	lo []
27.5	By responding YES to 27.41 regarding utilizing the sp the following:	ecial accounting	g provisions of	SSAP No. 108, tl	ne reporting entity attests to		Yes [] N	lo []
	 The reporting entity has obtained explicit at Hedging strategy subject to the special action has been obtained 21 reserves and provides the impact of the Financial Officer Certification has been of Hedging Strategy within VM-21 and that in its actual day-to-day risk mitigation efforms. 	counting provisi which indicates e hedging strate otained which in the Clearly Defir	ions is consiste that the hedg egy within the A dicates that th	ent with the requiring strategy is induction in the contraction of the	corporated within the establishment of e Conditional Tail Expectation Amour by meets the definition of a Clearly De	nt. efined			
28.1	Were any preferred stocks or bonds owned as of Dec		current vear	nandatorily conve	ertible into equity, or, at the option of				
	the issuer, convertible into equity?		,	35/1/0			Yes [] No	[X]
28.2	If yes, state the amount thereof at December 31 of the	e current year.				\$			
29.	Excluding items in Schedule E – Part 3 – Special Depentity's offices, vaults or safety deposit boxes, were a pursuant to a custodial agreement with a qualified bar Considerations, F. Outsourcing of Critical Functions, Handbook?	ll stocks, bonds nk or trust comp	and other sec any in accorda	urities, owned thro	oughout the current year held 1, III – General Examination		Yes [X	(] No	[]
29.01	For agreements that comply with the requirements of	the NAIC Finan	cial Condition	Examiners Handl	book, complete the following:				
	1				2	7			
	Name of Cus			C	ustodian's Address	4			
	CitiBank N.A		38	8 Grennwich Stre	eet, New York, NY 10013				
29.02	For all agreements that do not comply with the require location and a complete explanation:	ements of the N	AIC <i>Financial</i>	Condition Examin	ers Handbook, provide the name,				
	1		2		3		1		
	Name(s)		Location(5)	Complete Explanation(s)		-		
					1		J		
	Have there been any changes, including name chang If yes, give full and complete information relating there		dian(s) identifi	ed in 29.01 during	the current year?		Yes [] No	[X]

ANNUAL STATEMENT FOR THE YEAR 2024 OF THE SOLBERG REINSURANCE COMPANY GENERAL INTERROGATORIES

PART 1 - COMMON INTERROGATORIES

1	2	3	4
		Date of	
Old Custodian	New Custodian	Change	Reason

29.05 Investment management - Identify all investment advisors, investment managers, broker/dealers, including individuals that have the authority to make investment decisions on behalf of the reporting entity. This includes both primary and sub-advisors. For assets that are managed internally by employees of the reporting entity, note as such. ["...that have access to the investment accounts"; "...handle securities"]

1	2
Name of Firm or Individual	Affiliation
Guggenheim Partners Investment Management, LLC	U
Sammons Financial Group Asset Mangement, LLC	A

29.0597 For those firms/individuals listed in the table for Question 29.05, do any firms/individuals unaffiliated with the reporting entity (i.e., designated with a "U") manage more than 10% of the reporting entity's invested assets?

Yes [X] No []

29.0598 For firms/individuals unaffiliated with the reporting entity (i.e., designated with a "U") listed in the table for Question 29.05, does the total assets under management aggregate to more than 50% of the reporting entity's invested assets?

Yes [X] No [

29.06 For those firms or individuals listed in the table for 29.05 with an affiliation code of "A" (affiliated) or "U" (unaffiliated), provide the information for the table below.

1	2	3	4	5
Central Registration	Name of Firm or	Legal Entity		Investment Management
Depository Number	Individual	Identifier (LEI)	Registered With	Agreement (IMA) Filed
	Guggenheim Partners		Securities Exchange	
137432	Investment Management, LLC	549300XWQLVNUK615E79	Commissions	DS.
	Sammons Financial Group Asset		Securities Exchange	
321109	Management, LLC.		Commissions.	DS.
	ů ,			

30.1 Does the reporting entity have any diversified mutual funds reported in Schedule D - Part 2 (diversified according to the Securities and Exchange Commission (SEC) in the Investment Company Act of 1940 [Section 5 (b) (1)])?

Yes [] No [X]

If yes, complete the following schedule:

1 CUSIP#	2 Name of Mutual Fund	3 Book/Adjusted Carrying Value
30.2999 TOTAL		

30.3 For each mutual fund listed in the table above, complete the following schedule:

1	2	3	4
		Amount of Mutual Fund's	
Name of Mutual Fund	Name of Significant Holding of the Mutual Fund	Book/Adjusted Carrying Value	
(from above table)	of the Mutual Fund	Attributable to the Holding	Date of Valuation
		-	

Provide the following information for all short-term and long-term bonds and all preferred stocks. Do not substitute amortized value or

stateme	atement value for fair value.									
		1	2	3						
				Excess of Statement						
				over Fair Value (-),						
		Statement (Admitted)		or Fair Value						
		Value	Fair Value	over Statement (+)						
31.1	Bonds			(752,800)						
31.2	Preferred Stocks									
31.3	Totals	55,453,234	54,700,434	(752,800)						

31.4 Describe the sources or methods utilized in determining the fair values:

32.1 Was the rate used to calculate fair value determined by a broker or custodian for any of the securities in Schedule D?

Yes [X] No []

If the answer to 32.1 is yes, does the reporting entity have a copy of the broker's or custodian's pricing policy (hard copy or electronic copy) for all brokers or custodians used as a pricing source?

Yes [] No [X]

32.3 If the answer to 32.2 is no, describe the reporting entity's process for determining a reliable pricing source for purposes of disclosure of fair

value for Schedule D: An internal pricing validation is performed quarterly....

33.1 Have all the filing requirements of the Purposes and Procedures Manual of the NAIC Investment Analysis Office been followed?

Yes [X] No []

33.2 If no, list exceptions:

By self-designating 5GI securities, the reporting entity is certifying the following elements of each self-designated 5GI security: a.Documentation necessary to permit a full credit analysis of the security does not exist or an NAIC CRP credit rating for an

FE or PL security is not available. b.Issuer or obligor is current on all contracted interest and principal payments.

Yes [] No [X]

c.The insurer has an actual expectation of ultimate payment of all contracted interest and principal. Has the reporting entity self-designated 5GI securities?

35. By self-designating PLGI securities, the reporting entity is certifying its compliance with the requirements as specified in the *Purposes and Procedures Manual of the NAIC Investment Analysis Office* (P&P Manual) for private letter rating (PLR) securities and the following elements of each self-designated PLGI security:

a. The security was either:

issued prior to January 1, 2018 (which is exempt from PLR filing requirements pursuant to the P&P Manual), or

ii. issued from January 1, 2018 to December 31, 2021 and subject to a confidentiality agreement executed prior to January 1, 2022 which confidentiality agreement remains in force, for which an insurance company cannot provide a copy of a private letter rating rationale report to the SVO due to confidentiality or other contractual reasons ("waived submission PLR securities").

b. The reporting entity is holding capital commensurate with the NAIC Designation and NAIC Designation Category reported for the

security.
c. The NAIC Designation and NAIC Designation Category were derived from the credit rating assigned by an NAIC CRP in its legal capacity as an NRSRO which is shown on a current private letter rating, dated during the financial statement year, held by the insurer and available for examination by state insurance regulators.

d. Other than for waived submission PLR securities, defined above, on or after January 1, 2024 for any PLR securities issued on or after January 1, 2022, if the reporting entity is not permitted to share this private credit rating or the private rating letter rationale report of the PL security with the SVO, it certifies that it is reporting it as an NAIC 5.B GI and may not assign any other self-

Has the reporting entity self-designated PLGI to securities, all of which meet the above requirement and as specified in the P&P Manual?

Yes [] No [X]

GENERAL INTERROGATORIES

PART 1 - COMMON INTERROGATORIES

36.	By assigning FE to a Schedule BA non-registered private fund, the redesignated FE fund: a. The shares were purchased prior to January 1, 2019. b. The reporting entity is holding capital commensurate with the No. c. The security had a public credit rating(s) with annual surveillance to January 1, 2019. d. The fund only or predominantly holds bonds in its portfolio. e. The current reported NAIC Designation was derived from the purchase of	AIC Designation reported for the security. e assigned by an NAIC CRP in its legal capacity ublic credit rating(s) with annual surveillance assi an NAIC CRP has not lapsed.	as an NRSRO prior gned by an NAIC	Yes [] No	X] c]
37.	By rolling/renewing short-term or cash equivalent investments with co (identified through a code (%) in those investment schedules), the rep a. The investment is a liquid asset that can be terminated by the reb. If the investment is with a nonrelated party or nonaffiliated then renewal completed at the discretion of all involved parties. c. If the investment is with a related party or affiliate, then the repo of the transaction for which documentation is available for regu d. Short-term and cash equivalent investments that have been rem criteria in 37.a -37.c are reported as long-term investments.	corting entity is certifying to the following: eporting entity on the current maturity date. it reflects an arms-length transaction with rrting entity has completed robust re-underwriting lator review. Lewed/rolled from the prior period that do not me	et the	Yes [] No [X] N/] A]
38.1	Does the reporting entity directly hold cryptocurrencies?			Yes [] No	Х] с]
38.2	If the response to 38.1 is yes, on what schedule are they reported?						
39.1	Does the reporting entity directly or indirectly accept cryptocurrencies	as payments for premiums on policies?		Yes [] No) [X]
39.2	If the response to 39.1 is yes, are the cryptocurrencies held directly or	are they immediately converted to U.S. dollars?					
	39.21 Held directly			Yes [] No] (]
	39.22 Immediately co	onverted to U.S. dollars		Yes [] No] (]
39.3	If the response to 38.1 or 39.1 is yes, list all cryptocurrencies accepted	d for payments of premiums or that are held direc	ctly.				
	1 Name of Cryptocurrency	2 Immediately Converted to US Directly Held, or Both	D,	3 Accepted for Pay of Premiums			
	Amount of payments to trade associations, service organizations and List the name of the organization and the amount paid if any successociations, service organizations, and statistical or rating bureaus or a service organizations.	ch payment represented 25% or more of the tolering the period covered by this statement.	sotal payments to tra	ade			
	Nai		Amount Paid				
		\$\$ \$		-			
		<u></u>					
41.1	Amount of payments for legal expenses, if any?			\$			
41.2	List the name of the firm and the amount paid if any such payment re the period covered by this statement.	epresented 25% or more of the total payments fo	r legal expenses dur	ring			
	1 Na	·	2 Amount Paid				
		\$	7 tillourit i did				
		\$					
		هـ		-			
				_			
42.1	Amount of payments for expenditures in connection with matters before	ore legislative bodies, officers, or departments of	government, if any?	\$			
42.2	List the name of the firm and the amount paid if any such payment re with matters before legislative bodies, officers, or departments of gov			tion			
	1		2]			
	Nai	me	Amount Paid	1			
		\$					
		\$.					
				_			

GENERAL INTERROGATORIES

PART 2 – LIFE, ACCIDENT AND HEALTH COMPANIES/FRATERNAL BENEFIT SOCIETIES INTERROGATORIES

		ompanies/Fraternal Ben						V r	1 No FV 1
		tity have any direct Medic] No [X]
	•	m earned on U. S. busine	-					i	
1.3		1.2) is not reported on the on for excluding:							
1.4		rned premium attributable							
		claims on all Medicare S			,	•			
	Individual policies:	olamilo oli ali modilodi o o	арріоніоні ніоціан				Ψ.		
			Most current thr	ee years:					
				•			\$	i	
			1.62 Total incur	red claims			\$		
			1.63 Number of	covered lives					
				most current three					
			1.64 Total prem	ium earned			\$		
			1.65 Total incur	red claims			\$		
			1.66 Number of	covered lives					
1.7	Group policies:								
			Most current thr	ee years:					
			1.71 Total prem	ium earned			\$		
			1.72 Total incur	red claims			\$		
			1.73 Number of	covered lives					
			All years prior to	most current three	e years:				
			1.74 Total prem	ium earned			\$	·	
			1.75 Total incur	red claims			\$		
			1.76 Number of	covered lives					
2.	Health Test:					1	2		
					Curre	ent Year	Prior Year	-	
			2.1 Premiu	m Numerator	\$	\$			
			2.2 Premiu	m Denominator	\$	61,751,524 \$	69,594	4,138	
			2.3 Premiu	m Ratio (2.1/2.2)					
			2.4 Reserve	e Numerator	\$	\$			
			2.5 Reserve	e Denominator	\$8	\$21,776,697 \$	870,068	8,549	
			2.6 Reserv	e Ratio (2.4/2.5)					
3.1	Does this reporting en	itity have Separate Accou	ınts?					Yes [] No [X]
3.2	If yes, has a Separate	Accounts statement bee	n filed with this Dep	partment?			Yes	[] No []] N/A [X]
3.3		al and surplus funds of th							
		Separate Accounts to the	•	, ,					
		der which Separate Acco							1 No. f 1
		ing entity's Separate Acco] No []
	, ,	ty assumed by reinsurand						Yes [] No []
3.7		has assumed Separate A eserve expense allowanc							
	due or accrued (net)?	"having sold annuities to a			•		\$		······································
4.		riaving sold annulties to a irchase of an annuity fron			nasing the annuitie	s nas obtained a re	lease of liability inc	om the claimant ((payee)
4.1	Amount of loss reserv	ves established by these	annuities during the	e current year:			\$.		
4.2	List the name and loo	cation of the insurance co	mpany purchasing	the annuities and t	he statement value	on the purchase d	ate of the annuities	S.	
		P&C Ins	1 urance Company		Statement Value o	2 on Purchase Date o	of Annuities		
			nd Location			Present Value)	7 1 11 1 1 1 1 1 1 1 1 1 1 1 1 1 1 1 1		
	=	dian for health savings ac] No [X
5.2	If yes, please provide	the amount of custodial fo	unds held as of the	reporting date					
	=	inistrator for health saving	=] No [X
5.4	If yes, please provide	the balance of the funds	administered as of	the reporting date.				\$	
									3 11/1 5 1/
	-	affiliates reported on Sch		thorized reinsurers	i?		Ye	es [] No [J N/A [X
6.2	If the answer to 6.1 is	yes, please provide the fo	ollowing:						
		1	2	3	4		Supporting Reserv	/e Credit	
			NAIC			5	6 Trust	7	7
	Comp	any Name	Company Code	Domiciliary Jurisdiction	Reserve Credit	Letters of Credit	Agreements	Other	

GENERAL INTERROGATORIES

PART 2 – LIFE, ACCIDENT AND HEALTH COMPANIES/FRATERNAL BENEFIT SOCIETIES INTERROGATORIES

1	2	3	4	Assets Supporting Reserve Credit			
	NAIC			5	6	7	
	Company	Domiciliary			Trust		
Company Name	Code	Jurisdiction	Reserve Credit	Letters of Credit	Agreements	Other	

7.	Provide the followassumed or cede	wing for individual ordinary life insurance* policies (U.S. business only) for the current year (prior to reinsurance	
	assumed of cede	7.1 Direct Premium Written	\$
		7.2 Total Incurred Claims	\$
		7.3 Number of Covered Lives	
		*Ordinary Life Insurance Includes	
		Term (whether full underwriting, limited underwriting, jet issue, "short form app")	
		Whole Life (whether full underwriting, limited underwriting, jet issue, "short form app")	
		Variable Life (with or without secondary guarantee)	
		Universal Life (with or without secondary guarantee)	
		Variable Universal Life (with or without secondary guarantee)	
8.	Is the reporting e	ntity licensed or chartered, registered, qualified, eligible or writing business in at least two states?	Yes [] No [X]
8.1		porting entity assume reinsurance business that covers risks residing in at least one state other than the state of eporting entity?	
9.	Reporting entities	s admitting net negative (disallowed) interest maintenance reserve (IMR) attest to the following: investments generating IMR losses comply with the reporting entity's documented investment or	
	liability manag	ement policies.	
	procedures, in in which unrea	fixed income related derivatives are all in accordance with prudent and documented risk management accordance with a reporting entity's derivative use plans and reflect symmetry with historical treatment derivative gains were reversed to IMR and amortized in lieu of being recognized as realized gains were to IMR and amortized in lieu of being a to IMR and amortized in lieu of being e termination.	
	c. Any deviation to as a reinsurant d. Asset sales that	to (a) was either because of a temporary and transitory timing issue or related to a specific event, such ce transaction, that mechanically made the cause of IMR losses not reflective of reinvestment activities. at were generating admitted negative IMR were not compelled by liquidity pressures (e.g., to fund h outflows including, but not limited to excess withdrawals and collateral calls).	
	Is the reporting e	ntity admitting net negative (disallowed) IMR in accordance with these criteria?	Yes [] No [] N/A [X]
10.	Drovido the ours	ent-year amounts at risk for the following categories.	
10.	Flovide the curre	Individual and Industrial Life	Amount at Risk
	10.01	Modified Coinsurance Assumed Reserves	
	10.02	Modified Coinsurance Ceded Reserves	

		Individual and Industrial Life Policies With Pricing Flexibility	Amount at Risk
	10.03	Net Amount (Direct + Assumed - Ceded) in Force	 \$
	10.04	Exhibit 5 Life Reserves (Direct + Assumed - Ceded)	
	10.05	Separate Account Exhibit 3 Life Reserves (Direct + Assumed - Ceded)	
	10.06	Net Modified Coinsurance Reserves (Assumed - Ceded)	 \$
	10.07	Life Reserves (10.04 + 10.05 + 10.06)	
	10.08	Life Net Amount at Risk (10.03 - 10.07)	\$
		Individual and Industrial Term Life Policies Without Pricing Flexibility	Amount at Risk
	10.09	Net Amount (Direct + Assumed - Ceded) in Force	
	10.10	Exhibit 5 Life Reserves (Direct + Assumed - Ceded)	
	10.11	Separate Account Exhibit 3 Life Reserves (Direct + Assumed - Ceded)	 \$
	10.12	Net Modified Coinsurance Reserves (Assumed - Ceded)	
	10.13	Life Reserves (10.10 + 10.11 + 10.12)	\$
	10.14	Life Net Amount at Risk (10.09 - 10.13)	\$29,746,715,992
		Group and Credit Life (Excluding FEGLI/SGLI)	Amount at Risk
	10.15	Modified Coinsurance Assumed Reserves	<u></u>
	10.16	Modified Coinsurance Ceded Reserves	
		Group and Credit Term Life (Excluding FEGLI/SGLI) with Remaining Rate Terms 36 Months and Under	Amount at Risk
	10.17	Net Amount (Direct + Assumed - Ceded) in Force	
	10.18	Exhibit 5 Life Reserves (Direct + Assumed - Ceded)	
	10.19	Separate Account Exhibit 3 Life Reserves (Direct + Assumed - Ceded)	
	10.20	Net Modified Coinsurance Reserves (Assumed - Ceded)	
	10.21	Life Reserves (10.18 + 10.19 + 10.20)	
	10.22	Life Net Amount at Risk (10.17 - 10.21)	
		Group and Credit Term Life (Excluding FEGLI/SGLI) with Remaining Rate Terms Over 36 Months	Amount at Risk
	10.23	Net Amount (Direct + Assumed - Ceded) in Force	
	10.24	Exhibit 5 Life Reserves (Direct + Assumed - Ceded)	
	10.25	Separate Account Exhibit 3 Life Reserves (Direct + Assumed - Ceded)	
	10.26	Net Modified Coinsurance Reserves (Assumed - Ceded)	
	10.27	Life Reserves (10.24 + 10.25 + 10.26)	
	10.28	Life Net Amount at Risk (10.23 - 10.27)	

GENERAL INTERROGATORIES

PART 2 – LIFE, ACCIDENT AND HEALTH COMPANIES/FRATERNAL BENEFIT SOCIETIES INTERROGATORIES

		Group and Credit Permanent Life (Ex	cluding FEGLI/SGL	I) with Pricing I	Flexibility			Amount a	<u>at Risk</u>		
	10	.29 Net Amount (Direct + Assumed - Ced	ed) in Force				\$				
		.30 Exhibit 5 Life Reserves (Direct + Assu	,								
		.31 Separate Account Exhibit 3 Life Rese	•	,							
		.32 Net Modified Coinsurance Reserves (,								
		.33 Life Reserves (10.30 + 10.31 + 10.32.34 Life Net Amount at Risk (10.29 - 10.3									
	10	Life Net Amount at Nisk (10.29 - 10.0	<i>5</i> ₁				Ψ				
Life,	Accident and	Health Companies Only:									
	used by this re	or facilities of this reporting entity used by a eporting entity (except for activities such as ies)?	administration of join	ntly underwritte	n group contracts and joint	mortality or		Yes [X]N	lo []
11.2	Net reimburse	ement of such expenses between reporting e	entities:								
				11.22 Receiv	ed	\$					
	-	orting entity write any guaranteed interest co						Yes [] N	lo [)	(]
12.2	If yes, what a	mount pertaining to these items is included i	n:	10 01 Dags 2	Line 4	d					
					Line 1						
13.	For stock repo	orting entities only:		12.22 Faye 4,	Lille 1	······································)				
	-	paid in by stockholders as surplus funds sin	ce organization of th	ne reporting en	tity:	\$	S	2,4	,000,000)	
		s paid stockholders since organization of th	_	, ,	•						
				14.11 Cash		9	5				
				14.12 Stock .		9	5				
15 1	Dogg the ren	auting antity reineure any Markeye' Company	nation Comes Out bu	ainaaa dafinad				Yes [1 N.	o [V	1
15.1	Reinsurance	orting entity reinsure any Workers' Compens (including retrocessional reinsurance) assur	ned by life and heal	th insurers of n	nedical, wage loss and deat	th benefits of the		res [] INC	υίν]
	occupational insurance.	illness and accident exposures, but not the	employer's liability e	exposures, of b	usiness originally written as	workers' compensa	tion				
15.2	If yes, has the	e reporting entity completed the Workers' Co	ompensation Carve-	Out Suppleme	nt to the Annual Statement	?		Yes [] No	0 []
15.3	If 15.1 is yes,	the amounts of earned premiums and claim	ns incurred in this sta	atement are:							
				4	•	2					
			Rein	1 surance	2 Reinsurance	3 Net					
				sumed	Ceded	Retained					
	15.31	Earned premium									
	15.32 15.33	Paid claimsClaim liability and reserve (beginning of year									
	15.34	Claim liability and reserve (beginning of year)									
	15.35	Incurred claims									
15.4		ce assumed included amounts with attachr 5.34 for Column (1) are:	nent points below \$	1,000,000, the	distribution of the amount	s reported in Lines					
	10.01 and 1	0.04 for Column (1) are.		1	2						
		Attachment Point		arned emium	Claim Lia and Res						
		FOIII	FI	Cillium	and ives	SCI VC					
	15.41	<\$25,000									
	15.42	\$25,000 – 99,999									
	15.43	\$100,000 – 249,999									
	15.44	\$250,000 – 999,999									
	15.45	\$1,000,000 or more									
15.5	What portion	of earned premium reported in 15.31, Colu	mn 1 was assumed	from pools?			\$				
rater	nal Benefit S	ocieties Only:									
·utoi	nai Bononi o	solotion City.									
16.	· ·	ng entity organized and conducted on the lo			•	-		Yes [] No	0 []
17.		re meetings of the subordinate branches rec	•								
18.		subordinate branches represented in the su pasis of representation in the governing bod		-							
19. 20.1		pasis of representation in the governing bod re regular meetings of the governing body h	•								
20.2		ne last regular meeting of the governing body h									
20.3		here will the next regular or special meeting	-	ody be held?							
20.4		nembers of the governing body attended the		=							
20.5	How many o	f the same were delegates of the subordina	te branches?								
21.	How are the	expenses of the governing body defrayed?									
22.		y whom are the officers and directors electe									
23.		qualifications for membership?									
24.		e limiting ages for admission?									
25. 26		minimum and maximum insurance that may	•					1 20V] N:	o 1	1
26. 27.		examination required before issuing a bene ts admitted to membership without filing an			ember of a local branch by	hallot and initiation?	,	Yes [Yes [J No	ין טו]
28.1		of the payments required sent to the member	* *	. 2000iiiiiy a II	.sbor or a local brailer by	Zanot und imidation!	Yes [] No [] N/A	Αſ]
		e notices state the purpose for which the mo					[Yes [] No		1
			,							- L	1

GENERAL INTERROGATORIES

PART 2 – LIFE, ACCIDENT AND HEALTH COMPANIES/FRATERNAL BENEFIT SOCIETIES INTERROGATORIES

29.	What proportion of first and subsequent year's payments may be used for r	management expenses?						
	29.11 First Year							%
	29.12 Subsequent Years							%
30.1	Is any part of the mortuary, disability, emergency or reserve fund, or the ac	cretions from or payments for the same, used for expenses?		Yes	[] 1	No []
30.2	If so, what amount and for what purpose?							
31.1	Does the reporting entity pay an old age disability benefit?			Yes	[] 1	No []
31.2	If yes, at what age does the benefit commence?							
32.1	Has the constitution or have the laws of the reporting entity been amended	during the year?		Yes	[] 1	No []
32.2	If yes, when?							
33.	Have you filed with this Department all forms of benefit certificates issued, in force at the present time?	a copy of the constitution and all of the laws, rules and regulation	s	Yes	[] 1	No []
34.1	State whether all or a portion of the regular insurance contributions were on account of meeting attained age or membership requirements.	waived during the current year under premium-paying certificate	s	Yes	[] 1	No []
34.2	If so, was an additional reserve included in Exhibit 5?		Yes [] No	[] N/	Α[]
34.3	If yes, explain:							
35.1	Has the reporting entity reinsured, amalgamated with, or absorbed any con	npany, order, society, or association during the year?		Yes	[] 1	No []
35.2	If yes, was there any contract agreement, or understanding, written or ora trustee, or any other person, or firm, corporation, society or association, compensation of any nature whatsoever in connection with, on an accoun	received or is to receive any fee, commission, emolument, or						
	membership or funds?		Yes [] No	[] N/	Α[]
36.	Has any present or former officer, director, trustee, incorporator, or any o claims of any nature whatsoever against this reporting entity, which is not in		у	Yes	[] 1	No []
37.1	Does the reporting entity have outstanding assessments in the form of liens	s against policy benefits that have increased surplus?		Yes	[] 1	No []
37.2	If yes, what is the date of the original lien and the total outstanding balance	e of liens that remain in surplus?						
	Date	Outstanding Lien Amount						

FIVE-YEAR HISTORICAL DATA

Show amounts in whole dollars only, no cents; show percentages to one decimal place, i.e., 17.6. \$000 omitted for amounts of life insurance

	\$000 omitted for	amounts of life ins				
		1 2024	2 2023	3 2022	4 2021	5 2020
Life Insurance in Force		2024	2020	LULL	2021	2020
(Exhibit of Life Insurance)						
 Ordinary-whole life and endowment (Line 3- 	4, Col. 4)					
2. Ordinary-term (Line 21, Col. 4, less Line 34	, Col. 4)	30 , 554 , 346	33 , 136 , 867	35,920,014		40,991,360
3. Credit life (Line 21, Col. 6)		450.004	500.070		000 077	
4. Group, excluding FEGLI/SGLI (Line 21, Col				553,702	609,077	637 , 650
5. Industrial (Line 21, Col. 2)	i i					
6. FEGLI/SGLI (Lines 43 & 44, Col. 4)		24 040 550	22 620 020	20, 472, 740	20 254 044	44 000 040
7. Total (Line 21, Col. 10)		31,010,550	33,639,939	36,473,716	39,354,041	41,629,010
7.1 Total in force for which VM-20 deterministic calculated						
New Business Issued						
(Exhibit of Life Insurance)						
8. Ordinary-whole life and endowment (Line 3-	4, Col. 2)					
9. Ordinary-term (Line 2, Col. 4, less Line 34,	Col. 2)					
10. Credit life (Line 2, Col. 6)						
11. Group (Line 2, Col. 9)						
12. Industrial (Line 2, Col. 2)						
13. Total (Line 2, Col. 10)						
Premium Income - Lines of Business						
(Exhibit 1 – Part 1)		00 004 000	00 540 400	70 474 000	04 570 000	00 005 705
14. Individual life (Line 20.4, Col. 2)				76,171,869	84,578,398	93,085,765
15. Group life (Line 20.4, Col. 3)				1,222,355	1,371,825	1,537,356
16. Individual annuities (Line 20.4, Col. 4)		i i				
17. Group annuities (Line 20.4, Col. 5)		i				
18. Accident & Health (Line 20.4, Col. 6)						
19. Other lines of business (Line 20.4, Col. 8)		61,751,524	69,594,138	77 , 394 , 224	0E 0E0 222	94,623,121
20. Total		01,731,324	09,394,130	17 , 394 , 224	85,950,223	94,023,121
Balance Sheet (Pages 2 and 3)						
21. Total admitted assets excluding Separate A	counts husiness (Page 2 Line					
26, Col. 3)		895,025,613	940,253,225	989,950,595	1,003,654,500	1,030,494,334
22. Total liabilities excluding Separate Accounts				918, 191,398	934,465,722	938,107,012
23. Aggregate life reserves (Page 3, Line 1)				909,083,596		936,980,439
23.1 Excess VM-20 deterministic/stochastic rese				· · · · · · · · · · · · · · · · · · ·	· · · · · · · · · · · · · · · · · · ·	
24. Aggregate A & H reserves (Page 3, Line 2)						
25. Deposit-type contract funds (Page 3, Line 3)					
26. Asset valuation reserve (Page 3, Line 24.01)	121,662	137 , 129	139,327	147 ,738	171,484
27. Capital (Page 3, Lines 29 & 30)		100,000		100,000	100,000	100,000
28. Surplus (Page 3, Line 37)		61,674,269	60 , 454 , 021	71,659,197	69,088,778	92,287,323
Cash Flow (Page 5)						
29. Net cash from operations (Line 11)		(3,840,630)	(11,357,897)	5 , 957 , 384	(15,769,514)	(21,357,140
Risk-Based Capital Analysis						
30. Total adjusted capital		61,895,931	60,691,150	71,898,524		92 , 558 , 807
31. Authorized control level risk-based capital		14,709,957	15,635,192	16,606,592	17 ,701 ,227	18 , 497 , 654
Percentage Distribution of Cash, Cash Equivalents	s and Invested Assets (Page 2,					
Col. 3) (Line No./Page 2, Line 12, Col. 3) x 100.0		75.0	70.7	70.0	05.0	00.4
32. Bonds (Line 1)						82 . 1
33. Stocks (Lines 2.1 and 2.2)						
34. Mortgage loans on real estate (Lines 3.1 an						
35. Real estate (Lines 4.1, 4.2 and 4.3)	atments (Line F)		24.2	າຂ າ	5.0	
36. Cash, cash equivalents and short-term inve						17 .9
37. Contract loans (Line 6)	i i	i	i			
38. Derivatives (Page 2, Line 7)	ı	I				
39. Other invested assets (Line 8)						
40. Receivables for securities (Line 9)41. Securities lending reinvested collateral asset						
41. Securities lending reinvested collateral asset 42. Aggregate write-ins for invested assets (Lin						
43. Cash, cash equivalents and invested assets		100.0	100.0	100.0	100.0	100.0
Investments in Parent, Subsidiaries and Affiliates	S (EIIIG 12)	100.0	100.0	100.0	100.0	100.0
44. Affiliated bonds (Sch. D Summary, Line 12,	Col. 1)					
45. Affiliated preferred stocks (Sch. D Summary	·	ı				
46. Affiliated common stocks (Sch. D Summary						
47. Affiliated short-term investments (subtotal in						
Verification, Col. 5, Line 10)						
48. Affiliated mortgage loans on real estate		ı				
49. All other affiliated						
50. Total of above Lines 44 to 49						
51. Total investment in parent included in Lines						

FIVE-YEAR HISTORICAL DATA

(Continued) 2024 2021 2020 Total Nonadmitted and Admitted Assets 7.995.580 52. Total nonadmitted assets (Page 2, Line 28, Col. 2) 7.539.581 7.095.631 .1,003,654,500 .1,030,494,334 .895.025.613 .940.253.225 .989.950.595 Total admitted assets (Page 2, Line 28, Col. 3) 53 Investment Data .2,381,351 2,286,228 2,164,121 2,157,762 2,613,594 Net investment income (Exhibit of Net Investment Income) . (3,924) Realized capital gains (losses) (Page 4, Line 34, Column 1). 56. Unrealized capital gains (losses) (Page 4, Line 38, Column 1) Total of above Lines 54, 55 and 56 .2,282,304 .2,164,121 .2,157,762 .2,381,351 .2,613,594 Benefits and Reserve Increase (Page 6) Total contract/certificate benefits-life (Lines 10, 11, 12, 13, 14 and 15, Col. 1 minus Lines 10, 11, 12, 13, 14 and 15, Cols. 6, 7 and 8) .70,213,652 .80,734,166 .76,345,674 .88,436,167 ..71,400,532 Total contract/certificate benefits-A & H (Lines 13 & 14, Col. 6) Increase in life reserves-other than group and annuities (Line 19, Col. 2) ... (46 627 343) (38,080,815) (20,751,526) (6,000,159) .10,884,468 60 Increase in A & H reserves (Line 19, Col. 6) 62. Dividends to policyholders and refunds to members (Line 30, Col. 1) **Operating Percentages** Insurance expense percent (Page 6, Col. 1, Lines 21, 22 & 23 less Line 6)/(Page 6 Col. 1, Line 1 plus Exhibit 7, Col. 2, Line 2) x 100.0012.3 .12.1 12.0 .11.9 ..11.7 Lapse percent (ordinary only) [(Exhibit of Life Insurance, Column 4, Lines 14 & 15) / ½ (Exhibit of Life Insurance, Column 4, Lines 1 & 21)] x 100.00 7 9 7 8 7 4 5 4 .6.6 65. A & H loss percent (Schedule H, Part 1, Lines 5 & 6, Col. 2) A & H cost containment percent (Schedule H, Part 1, Line 4, Col. 2) A & H expense percent excluding cost containment expenses (Schedule H Part 1, Line 10, Col. 2) A & H Claim Reserve Adequacy Incurred losses on prior years' claims-comprehensive group health(Sch. H, Part 3, Line 3.1, Col. 3) XXX XXX. Prior years' claim liability and reserve-comprehensive group health (Sch. H. 69. Part 3, Line 3.2, Col. 3). XXX XXX 70. Incurred losses on prior years' claims-health other than comprehensive group health (Sch. H, Part 3, Line 3.1, Col. 1 less Col. 3) XXX XXX. Prior years' claim liability and reserve-health other than comprehensive group health (Sch. H, Part 3, Line 3.2, Col. 1 less Col. 3) Net Gains From Operations After Dividends to Policyholders, Refunds to Members, Federal Income Taxes and Before Realized Capital Gains or (Losses) by Lines of Business (Page 6.x, Line 33)
72. Individual industrial life (Page 6.1, Col. 2) Individual whole life (Page 6.1, Col. 3) Individual term life (Page 6.1, Col. 4) .37,406,617 .20,467,750 .24,705,428 .(6,142,285) .(11,421,361) 75 Individual indexed life (Page 6.1, Col. 5) Individual universal life (Page 6.1, Col. 6) 76. Individual universal life with secondary guarantees (Page 6.1, Col. 7) 77. Individual variable life (Page 6.1, Col. 8) Individual variable universal life (Page 6.1, Col. 9) 79 80. Individual credit life (Page 6.1, Col. 10) Individual other life (Page 6.1, Col. 11) 81. Individual YRT mortality risk only (Page 6.1, Col. 12). Group whole life (Page 6.2, Col. 2). 83. 84. Group term life (Page 6.2, Col. 3). 483.107 1.714.953 62.471 823.244 747.232 Group universal life (Page 6.2, Col.4) 85. 86. Group variable life (Page 6.2, Col. 5) Group variable universal life (Page 6.2, Col. 6). 88 Group credit life (Page 6.2, Col. 7). 89. Group other life (Page 6.2, Col. 8). Group YRT mortality risk only (Page 6.2, Col. 9). 90. Individual deferred fixed annuities (Page 6.3, Col. 2). 92 Individual deferred indexed annuities (Page 6.3, Col. 3). 93. Individual deferred variable annuities with guarantees (Page 6.3, Col. 4). Individual deferred variable annuities without guarantees (Page 6.3, Col. 5) 94. Individual life contingent payout(immediate and annuitization)(Page 6.3, Col. 6) Individual other annuities (Page 6.3, Col. 7). 96 97. Group deferred fixed annuities (Page 6.4, Col. 2). 98. Group deferred indexed annuities (Page 6.4, Col. 3). Group deferred variable annuities with guarantees (Page 6.4, Col. 4). Group deferred variable annuities without guarantees (Page 6.4, Col. 5). 100. 101 Group life contingent payout (immediate and annuitization) (Page 6.4, Col. 6). Group other annuities (Page 6.4, Col. 7). 102. 103. A & H-comprehensive individual (Page 6.5, Col. 2). 104. A & H-comprehensive group (Page 6.5, Col. 3). 105 A & H-Medicare supplement (Page 6.5, Col. 4). 106. A & H-vision only (Page 6.5, Col. 5). A & H-dental only (Page 6.5, Col. 6). 107. A & H-Federal employees health benefits plan (Page 6.5, Col. 7). 109 A & H-Title XVIII Medicare (Page 6.5, Col. 8). 110 A & H-Title XIX Medicaid (Page 6.5, Col. 9). A & H-credit (Page 6.5, Col. 10). 111. A & H-disability income (Page 6.5, Col. 11). A & H-long-term care (Page 6.5, Col. 12)... 113. 114. A & H-other (Page 6.5, Col. 13). 115. Aggregate of all other lines of business (Page 6, Col. 8) Fraternal (Page 6, Col. 7)... 116. 37,889,723 22,182,702 24,767,899 (5,319,041) (10,674,129) 117. Total (Page 6, Col. 1)

NOTE	: If a party to a merger, have the two most recent years of this exhibit been restated due to a merger in compliance with the disclosure requirements					
	of SSAP No. 3—Accounting Changes and Correction of Errors?	Yes	[]	No) []
	If no, please explain	_				

If not, how are such expenses met? ...

ANNUAL STATEMENT FOR THE YEAR 2024 OF THE SOLBERG REINSURANCE COMPANY

EXHIBIT OF LIFE INSURANCE (\$000 Omitted for Amounts of Life Insurance)

	(\$000 Omitted for Amounts of										
	Indu	strial	Ordin	ary	Credit Life (Grou	p and Individual)		Group		10	
	1	2	3	4	5	6	Numb		9	Total	
	Number	Amount	Number	Amount	Number of Individual	Amount	7	8	Amount	Amount	
	of	of	of	of	Policies and Group	of			of	of	
	Policies	Insurance	Policies	Insurance	Certificates	Insurance	Policies	Certificates	Insurance	Insurance	
In force end of prior year			83,296	33,136,867			1	1,111	503,072	33,639,939	
Issued during year											
Reinsurance assumed											
Revived during year											
Increased during year (net)											
6. Subtotals, Lines 2 to 5											
7. Additions by dividends during year	XXX		XXX		XXX		XXX	XXX			
Aggregate write-ins for increases											
9. Totals (Lines 1 and 6 to 8)			83,296	33,136,867			1 1	1,111	503,072	33,639,939	
Deductions during year:											
10. Death			258	70,505			XXX	3	450	70,955	
11. Maturity							XXX				
12. Disability							XXX				
13. Expiry											
14. Surrender											
15. Lapse			6,794	2,512,016				107	46,418	2,558,434	
16. Conversion							XXX	XXX	XXX		
17. Decreased (net)											
18. Reinsurance											
19. Aggregate write-ins for decreases			i i		i i		i	İ	i		
20. Totals (Lines 10 to 19)			7.052	2,582,521				110	46,868	2,629,389	
21. In force end of year (b) (Line 9 minus Line 20)			76,244	30,554,346			1	1,001	456,204	31,010,550	
22. Reinsurance ceded end of year	XXX		XXX		XXX		XXX	XXX			
23. Line 21 minus Line 22	XXX		XXX	30,554,346	XXX	(a)	XXX	XXX	456,204	31,010,550	
	N///		AAA	00,004,040	AAA	, ,	AAA	AAA	700,207	01,010,000	
DETAILS OF WRITE-INS											
0801.											
0802.											
0803.											
0898. Summary of remaining write-ins for Line 8 from overflow page											
0899. Totals (Lines 0801 through 0803 plus 0898) (Line 8 above)											
1901.											
1902.											
1903.											
1998. Summary of remaining write-ins for Line 19 from overflow page											
1999. Totals (Lines 1901 through 1903 plus 1998) (Line 19											
above)											
Life, Accident and Health Companies Only: (a) Group \$: Individual \$											

Life, Accident and Health Companies Only:
(a) Group \$; Individual \$
Fraternal Benefit Societies Only:
(b) Paid-up insurance included in the final totals of Line 21 (including additions to certificates) number of certificates, Amount \$,
Additional accidental death benefits included in life certificates were in amount \$

EXHIBIT OF LIFE INSURANCE

(\$000 Omitted for Amounts of Life Insurance) (Continued)

ADDITIONAL INFORMATION ON INSURANCE IN FORCE END OF YEAR

	Indu	<u>stri</u> al	Ordinary		
	1	2	3	4	
	I um et of Folice	Amount of Insurance	Number of Policies	Amount of Insurance	
24. Additions by dividends	X Y		XXX		
25. Other paid-up insurance					
26. Debit ordinary insurance	XXX	XXX			

ADDITIONAL INFORMATION ON ORDINARY INSURANCE

		uring Year in Line 2)	In Force End of Year (Included in Line 21)			
Term Insurance Excluding Extended Term Insurance	1 Number of Policies	2 Amount of Insurance	3 Number of Policies	4 Amount of Insurance		
-			Number of Folicies	Amount of matrice		
Z7. Term policies-decreasing Z8. Term policies-other				30,554,346		
29. Other term insurance-decreasing	XXX		XXX			
30. Other term insurance			XXX			
31. Totals, (Lines 27 to 30)			76,244	30,554,346		
Reconciliation to Lines 2 and 21:						
32. Term additions	XXX		XXX			
33. Totals, extended term insurance		XXX				
34. Totals, whole life and endowment						
35. Totals (Lines 31 to 34)			76,244	30,554,346		

CLASSIFICATION OF AMOUNT OF INSURANCE BY PARTICIPATING STATUS

		ıring Year in Line 2)	In Force End of Year (included in Line 21)			
	1 Non-Participating	2 Participating	3 Non-Participating	4 Participating		
36. Industrial						
37. Ordinary			30,554,346			
38. Credit Life (Group and Individual)						
39. Group			456,204			
40. Totals (Lines 36 to 39)			31,010,550			

ADDITIONAL INFORMATION ON CREDIT LIFE AND GROUP INSURANCE

	Cred	it Life	Group		
	1	2	3	4	
	Number of Individual	Amount	Number	Amount	
	Policies and Group	of of	of	of	
N I /	(a tifica es	Insurance	Certificates	Insurance	
41. Amount of insurance included in Line 2 ceded to other companies	үх		XXX		
42. Number in force end of year if the number under shared groups it sounded					
on a pro-rata basis		XXX		XXX	
43. Federal Employees' Group Life Insurance included in Line 21					
44. Servicemen's Group Life Insurance included in Line 21					
45. Group Permanent Insurance included in Line 21					



BASIS OF CALCULATION OF ORDINARY TERM INSURANCE



POLICIES WITH DISABILITY PROVISIONS

		Industrial		Ordinary		Credit	Group		
	1	2	3	4	5	6	7 Number of	8	
	Number of	Amount of	Number of	Amount of	Number of	Amount of	Certificate	Amount of	
Disability Provision	Policies	Insurance	Policie	suran e	olicies	Insurance	s	Insurance	
48. Waiver of Premium									
49. Disability Income			\\						
EO C.4			XXX	XXX					
51. Other									
52. Total		(a)		(a)		(a)		(a)	

 $[\]hbox{(a) See the Annual Audited Financial Reports section of the annual statement instructions.}\\$

EXHIBIT OF NUMBER OF POLICIES, CONTRACTS, CERTIFICATES, INCOME PAYABLE AND ACCOUNT VALUES IN FORCE FOR SUPPLEMENTARY CONTRACTS, ANNUITIES, ACCIDENT & HEALTH AND OTHER POLICIES

	SUPPLEME	NTARY CONTRACTS						
		Ordinary Group						
		1	2	3	4			
		Involving Life	Not Involving Life	Involving Life	Not Involving Life			
-		Contingencies	Contingencies	Contingencies	Contingencies			
1.	In force end of prior year							
2.	Issued during year							
3.	Reinsurance assumed							
4.	Increased during year (net)							
5.	Total (Lines 1 to 4)							
Deduct	tions during year:	JINL						
6.	Decreased (net)							
7.	Reinsurance ceded.							
8.	Totals (Lines 6 and 7)							
9.	In force end of year (line 5 minus line 8)							
	Amount on deposit				(a)			
	Income now payable							
	Amount of income payable	(a)	(a)	(a)	(a)			

	ANNUITIES			
	Ord	inary	Gr	oup
	1	2	3	4
	Immediate	Deferred	Contracts	Certificates
1. In force end of prior year				
2. Issued during year				
Reinsurance assumed				
Increased during year (net)				
5. Totals (Lines 1 to 4)				
Deductions during year:	7 /			
6. Decreased (net)				
7. Reinsurance ceded				
Totals (Lines 6 and 7) In force end of year (line 5 minus line 8)				
9. In force end of year (line 5 minus line 8)				
Income now payable:				
10. Amount of income payable	(a)	XXX	XXX	(a)
Deferred fully paid:				
11. Account balance	XXX	(a)	XXX	(a)
Deferred not fully paid:				
12. Account balance	XXX	(a)	XXX	(a)

			ACCIDENT ANI	HEALTH INSURAN	CE			
		Gro	oup	Cı	redit	Other		
		1 .	2	3	4	5	6	
		Certificates	Premiums in Force	Policies	Premiums in Force	Policies	Premiums in Force	
1. In fo	orce end of prior year							
2. Issu	ued during year							
3. Rein	nsurance assumed							
4. Incre	eased during year (net)		XXX		XXX		XXX	
5. Tota	als (Lines 1 to 4)		XX		XXX		XXX	
Deductions of	during year:			/ I N L				
6. Con	versions		ХХХ	XXX	ХХХ	XXX	XXX	
7. Dec	creased (net)		XXX		ХХХ		XXX	
8. Rein	nsurance ceded		XXX		XXX		XXX	
9. Tota	als (Lines 6 to 8)		XXX		XXX		XXX	
	orce end of year		·					
(line	e 5 minus line 9)		(a)		(a)		(a)	

DEPOSIT FUNDS AND DIVIDEND ACCUMULATIONS		
	1	2
		Dividend
	Deposit Funds	Accumulations
	Contracts	Contracts
1. In force end of prior year		
2. Issued during year		
3 Reincurance accumed		
4. Increased during year (net)		
5. Totals (Lines 1 to 4)		
Deductions during year:		
6. Decreased (net)		
7. Reinsurance ceded		
8. Totals (Lines 6 and 7)		
9. In force end of year (line 5 minus line 8)		
10. Amount of account balance	(a)	(a)

⁽a) See the Annual Audited Financial Reports section of the annual statement instructions.

FORM FOR CALCULATING THE INTEREST MAINTENANCE RESERVE

Interest Maintenance Reserve	
	1 Amount
Reserve as of December 31, prior year	179,988
2. Current year's realized pre-tax capital gains/(losses) of \$transferred into the reserve net of taxes of	
\$	
Adjustment for current year's liability gains/(losses) released from the reserve	
Balance before reduction for amount transferred to Summary of Operations (Line 1 + Line 2 + Line 3)	179,988
5. Current year's amortization released to Summary of Operations (Amortization, Line 1, Column 4)	46 , 187
6. Reserve as of December 31, current year (Line 4 minus Line 5)	133,801

	Amortization									
		1	2	3	4					
	Year of Amortization	Reserve as of December 31, Prior Year	Current Year's Realized Capital Gains/(Losses) Transferred into the Reserve Net of Taxes	Adjustment for Current Year's Liability Gains/(Losses) Released From the Reserve	Balance Before Reduction for Current Year's Amortization (Cols. 1+2+3)					
1.	2024	46 , 187			46 , 187					
	2025				45,490					
	2026				30 , 445					
	2027				21,207					
	2028				16,336					
	2029				11,377					
7.	2030	6,641			6,641					
8.	2031	2,305			2,305					
	2032									
	2033									
	2034									
	2035									
	2036									
	2037									
	2038									
	2039									
	2040									
	2041									
	2042									
	2043									
	2044									
	2045									
	2046									
	2047									
	2048									
	2049									
	2050									
	2051									
	2052									
	2053									
	2054 and Later									
	Total (Lines 1 to 31)	179.988			179,988					

29

ANNUAL STATEMENT FOR THE YEAR 2024 OF THE SOLBERG REINSURANCE COMPANY

ASSET VALUATION RESERVE

		Default Component			Equity Component		
	1 Other Than Mortgage	2	3 Total	4	5 Real Estate and Other	6 Total	7 Total Amount
	Loans	Mortgage Loans	(Cols. 1+2)	Common Stock	Invested Assets	(Cols. 4+5)	(Cols. 3+6)
Reserve as of December 31, prior year			137 , 129				137 , 129
Realized capital gains/(losses) net of taxes-General Account							
Realized capital gains/(losses) net of taxes-Separate Accounts							
Unrealized capital gains/(losses) net of deferred taxes-General Account							
Unrealized capital gains/(losses) net of deferred taxes-Separate Accounts	_						
Capital gains credited/(losses charged) to contract benefits, payments or reserves							
7. Basic contribution	21,652		21,652				21,652
Accumulated balances (Lines 1 through 5 - 6 + 7)	158,781		158,781				158,781
9. Maximum reserve	121,662		121,662				121,662
10. Reserve objective	67,010		67,010				67,010
11. 20% of (Line 10 - Line 8)	(18,354)		(18,354)				(18,354)
12. Balance before transfers (Lines 8 + 11)			140,427				140 , 427
13. Transfers							
14. Voluntary contribution							
15. Adjustment down to maximum/up to zero	(18,765)		(18,765)				(18,765)
16. Reserve as of December 31, current year (Lines 12 + 13 + 14 + 15)	121,662		121,662				121,662

3

ASSET VALUATION RESERVE (Continued) BASIC CONTRIBUTION, RESERVE OBJECTIVE AND MAXIMUM RESERVE CALCULATIONS DEFAULT COMPONENT

			1	2	3	4	Basic	Contribution	Rese	rve Objective	Maxim	um Reserve
1							5	6	7	8	9	10
Line Num-	NAIC		Book/Adjusted	Reclassify Related	Add Third Party	Balance for AVR Reserve Calculations		Amount		Amount		Amount
ber	Designation	Description	Carrying Value	Party Encumbrances	Encumbrances	(Cols. 1+2+3)	Factor	(Cols. 4x5)	Factor	(Cols. 4x7)	Factor	(Cols. 4x9)
		LONG-TERM BONDS	, ,			,		,		, ,		,
1		Exempt Obligations	15,605,600	XXX	XXX	15,605,600						
2.1	1	NAIC Designation Category 1.A	15,073,381	XXX	XXX	15,073,381	0.0002	3,015	0.0007	10,551	0.0013	19,595
2.2	1	NAIC Designation Category 1.B	1,570,000	XXX	XXX	1,570,000	0.0004	628	0.0011	1,727	0.0023	3,611
2.3	1	NAIC Designation Category 1.C	216,777	XXX	XXX	216,777	0.0006	130	0 .0018	390	0.0035	759
2.4	1	NAIC Designation Category 1.D	4,033,868	XXX	XXX	4,033,868	0.0007	2,824	0.0022	8,875	0 .0044	17 , 749
2.5	1	NAIC Designation Category 1.E	2,969,797	XXX	XXX	2,969,797	0 .0009	2,673	0.0027	8,018	0.0055	16,334
2.6	1	NAIC Designation Category 1.F	1,000,000	XXX	XXX	1,000,000	0.0011	1,100	0.0034	3,400	8 000.0	6,800
2.7	1	NAIC Designation Category 1.G		XXX	XXX		0.0014		0.0042		0 .0085	
2.8		Subtotal NAIC 1 (2.1+2.2+2.3+2.4+2.5+2.6+2.7)	24,863,823	XXX	XXX	24,863,823		10,369		32,962		64,848
3.1	2	NAIC Designation Category 2.A	2,994,617	XXX	XXX	2,994,617	0.0021	6,289	0.0063	18,866	0.0105	31,443
3.2		NAIC Designation Category 2.B	1,997,703	XXX	XXX	1,997,703	0.0025	4,994	0.0076	15 , 183	0.0127	25,371
3.3	2	NAIC Designation Category 2.C		XXX	XXX		0.0036		0 .0108		0 .0180	
3.4		Subtotal NAIC 2 (3.1+3.2+3.3)	4,992,320	XXX	XXX	4,992,320		11,283		34,049		56,814
4.1	3	NAIC Designation Category 3.A		XXX	XXX		0.0069	• • • • • • • • • • • • • • • • • • • •	0 .0183		0.0262	
4.2	3	NAIC Designation Category 3.B		XXX	XXX	_	0.0099		0.0264		0.0377	
4.3	3	NAIC Designation Category 3.C		XXX	XXX		0.0131		0.0350		0 .0500	
4.4		Subtotal NAIC 3 (4.1+4.2+4.3)		XXX	XXX							
5.1	4	NAIC Designation Category 4.A		XXX	XXX		0.0184	• • • • • • • • • • • • • • • • • • • •	0 . 0430		0.0615	
5.2	4	NAIC Designation Category 4.B		XXX	XXX	_	0.0238		0 . 0555		0 .0793	
5.3	4	NAIC Designation Category 4.C		XXX	XXX		0 .0310		0.0724		0 . 1034	
5.4		Subtotal NAIC 4 (5.1+5.2+5.3)		XXX	XXX							
6.1	5	NAIC Designation Category 5.A		XXX	XXX	_	0.0472		0 . 0846		0 . 1410	
6.2	5	NAIC Designation Category 5.B		ХХХ	XXX		0.0663		0 . 1188		0 . 1980	
6.3	5	NAIC Designation Category 5.C		XXX	XXX		0.0836	•	0 . 1498		0.2496	
6.4	_	Subtotal NAIC 5 (6.1+6.2+6.3)		XXX	XXX							
7	6	NAIC 6		XXX	XXX				0.2370		0.2370	
8		Total Unrated Multi-class Securities Acquired by Conversion		XXX	XXX		XXX		XXX		XXX	
9		Total Long-Term Bonds (1+2.8+3.4+4.4+5.4+6.4+7+8)	45,461,743	XXX	XXX	45,461,743	XXX	21,652	XXX	67,010	XXX	121,662
		PREFERRED STOCKS										
10	1	Highest Quality		XXX	XXX		0.0005	•	0 .0016		0 .0033	
11	2	High Quality		XXX	XXX	-	0.0021		0.0064		0.0106	
12	3	Medium Quality		XXX	XXX	-	0.0099		0.0263		0.0376	
13	4	Low Quality		XXX	XXX	-	0 .0245		0 . 0572		0 .0817	
14	5	Lower Quality		XXX	XXX	-	0.0630		0 . 1128		0.1880	
15	6	In or Near Default		XXX	XXX		ļ		0.2370		0.2370	
16		Affiliated Life with AVR		XXX	XXX							
17		Total Preferred Stocks (Sum of Lines 10 through 16)		XXX	XXX		XXX		XXX		XXX	

رب

ASSET VALUATION RESERVE (Continued) BASIC CONTRIBUTION, RESERVE OBJECTIVE AND MAXIMUM RESERVE CALCULATIONS DEFAULT COMPONENT

			1	2	3	4	Basic	Contribution	Rese	rve Objective	Maxin	num Reserve
Line						Balance for AVR	5	6	7	8	9	10
Num-	NAIC Designation	n Description	Book/Adjusted Carrying Value	Reclassify Related Party Encumbrances	Add Third Party Encumbrances	Reserve Calculations (Cols. 1+2+3)	Factor	Amount (Cols. 4x5)	Factor	Amount (Cols. 4x7)	Factor	Amount (Cols. 4x9)
Dei	Designation	SHORT-TERM BONDS	Carrying value	Faity Eliculibratices	Lilcumbiances	(COIS. 1+2+3)	1 actor	(0015. 483)	i actoi	(0015. 477)	1 actor	(COIS. 4X9)
18		Exempt Obligations		XXX	XXX							
19.1	1	NAIC Designation Category 1.A		XXX	XXX		0.0002		0.0007		0.0013	
19.1		NAIC Designation Category 1.B	-	XXX	XXX	··· ·	0.0004		10.0011		0.0023	
19.3		NAIC Designation Category 1.C	-	XXX	XXX		0.0006		0.0018		0.0035	
19.4		NAIC Designation Category 1.D		XXX	XXX		0.0007		0.0022		10.0044	
19.5		NAIC Designation Category 1.E		XXX	XXX	··· ·	0.0009		0.0027		0.0055	
19.6		NAIC Designation Category 1.F	-	XXX	XXX	··· ·	0.0011		0.0034		0.0068	
19.7		NAIC Designation Category 1.6	-	XXX	XXX		0.0014	•••••	0.0042		0.0085	
19.7	'	Subtotal NAIC 1 (19.1+19.2+19.3+19.4+19.5+19.6+19.7)		XXX	XXX		9.0014					
20.1	2	NAIC Designation Category 2.A		XXX	XXX	··· ·	0.0021		0.0063		0.0105	
20.1		NAIC Designation Category 2.A	+	XXX	XXX		0.0025		0.0076		0.0127	
20.2		NAIC Designation Category 2.C		XXX	XXX		0.0036	•••••	0.0108		0.0180	
20.3	-	Subtotal NAIC 2 (20.1+20.2+20.3)		XXX	XXX		9.0000		9.0100			
21.1	3	NAIC Designation Category 3.A		XXX	XXX	··· ·	0.0069		0.0183		0.0262	
21.2		NAIC Designation Category 3.A	+	XXX	XXX		0.0099		0.0264		0.0377	
21.3		NAIC Designation Category 3.C		XXX	XXX		0.0131		10.0350		0.0500	
21.4		Subtotal NAIC 3 (21.1+21.2+21.3)		XXX	XXX	···						
22.1	1	NAIC Designation Category 4.A		XXX	XXX	··· ·	0.0184		0.0430		0.0615	
22.2	1 7	NAIC Designation Category 4.B		XXX	XXX		0.0238		10.0555		10.07931	
22.3	l 7	NAIC Designation Category 4.C		XXX	XXX	<u> </u>	0.0310		0.0724		10.1034	
22.4	7	Subtotal NAIC 4 (22.1+22.2+22.3)		XXX	XXX	···			0.0724			
23.1	5	NAIC Designation Category 5.A		XXX	XXX	··· ·	0.0472		0.0846		0.1410	
23.2		NAIC Designation Category 5.B		XXX	XXX	···	0.0663		0.1188		0.1980	
23.3		NAIC Designation Category 5.C		XXX	XXX		0.0836		10.1498		0.2496	
23.4	"	Subtotal NAIC 5 (23.1+23.2+23.3)		XXX	XXX	···			0. 1430			
24	6	NAIC 6		XXX	XXX				0.2370		0.2370	
25	ľ	Total Short-Term Bonds (18+19.8+20.4+21.4+22.4+23.4+24)	**	XXX	XXX		XXX		XXX		XXX	
25		DERIVATIVE INSTRUMENTS		۸۸۸	۸۸۸		۸۸۸		۸۸۸		7///	
26		Exchange Traded		XXX	XXX		0.0005		0.0016		0.0033	
27	1 1	Highest Quality	+	XXX	XXX		0.0005		0.0016		0.0033	
28	2	High Quality		XXX	XXX		0.0021		0.0064		0.0106	
29	1 3	Medium Quality	-	XXX	XXX		0.0099		0.0263		0.0376	
30	I 4	Low Quality		XXX	XXX		0.02451		10.0572		0.0817I	
31	5	Lower Quality		XXX	XXX		0.0630		0.1128		0.1880	
32	6	In or Near Default	+	XXX	XXX				0.2370		0.2370	
33	l "	Total Derivative Instruments	·-	XXX	XXX		XXX		XXX		XXX	
34		Total (Lines 9 + 17 + 25 + 33)	45.461.743		XXX	45.461.743	XXX	21,652		67,010		121,662
J 34	I	1 Utal (Lilles 8 + 17 + 20 + 33)	40,401,743	۸۸۸	۸۸۸	40,401,743	۸۸۸	∠1,00∠	1 ^^^	010, 10	, , , , , , ,	121,002

ASSET VALUATION RESERVE (Continued) BASIC CONTRIBUTION, RESERVE OBJECTIVE AND MAXIMUM RESERVE CALCULATIONS DEFAULT COMPONENT

			1	2	3	4	Basic	Contribution	Reser	ve Objective	Maxin	num Reserve
							5	6	7	8	9	10
Line						Balance for AVR						
Num-	NAIC		Book/Adjusted	Reclassify Related	Add Third Party	Reserve Calculations	_	Amount		Amount	1 _ 1	Amount
ber	Designation		Carrying Value	Party Encumbrances	Encumbrances	(Cols. 1+2+3)	Factor	(Cols. 4x5)	Factor	(Cols. 4x7)	Factor	(Cols. 4x9)
		MORTGAGE LOANS										
		In Good Standing:			VVV		0.0044		0.0057		0.0074	
35		Farm Mortgages - CM1 - Highest Quality			XXX		0.0011		0.0057		0.0074	
36		Farm Mortgages - CM2 - High Quality			XXX		0.0040		0.0114		0.0149	
37		Farm Mortgages - CM3 - Medium Quality			XXX		0.0069		0.0200		0.0257	
38		Farm Mortgages - CM4 - Low Medium Quality			XXX		0.0120		0.0343		0.0428	
39		Farm Mortgages - CM5 - Low Quality			XXX		0 .0183		0.0486		0.0628	
40		Residential Mortgages - Insured or Guaranteed			XXX		0 .0003		0.0007		0.0011	
41		Residential Mortgages - All Other			XXX		0.0015		0.0034		0.0046	
42		Commercial Mortgages - Insured or Guaranteed			XXX		0 .0003		0.0007		0.0011	
43		Commercial Mortgages - All Other - CM1 - Highest Quality			XXX		0.0011		0.0057		0.0074	
44		Commercial Mortgages - All Other - CM2 - High Quality			XXX		0.0040		0.0114		0.0149	
45		Commercial Mortgages - All Other - CM3 - Medium Quality			XXX		0.0069		0.0200		0.0257	
46		Commercial Mortgages - All Other - CM4 - Low Medium Quality			XXX		0 .0120		0.0343		0.0428	
47		Commercial Mortgages - All Other - CM5 - Low Quality			XXX		0.0183		0.0486		0.0628	
4.0		Overdue, Not in Process:			VVV		0.0400		0.0000		0 4074	
48		Farm Mortgages			XXX		0.0480		0.0868		0.1371	
49		Residential Mortgages - Insured or Guaranteed			XXX		0.0006		0.0014		0.0023	
50		Residential Mortgages - All Other			XXX		0.0029		0.0066		0.0103	
51		Commercial Mortgages - Insured or Guaranteed			XXX		0.0006		0.0014		0.0023	
52		Commercial Mortgages - All Other			XXX		0.0480		0.0868		0.1371	
		In Process of Foreclosure:			WWW				0.4040		0 4040	
53		Farm Mortgages			XXX				0.1942		0.1942	
54		Residential Mortgages - Insured or Guaranteed			XXX				0.0046		0.0046	
55		Residential Mortgages - All Other			XXX				0.0149		0.0149	
56		Commercial Mortgages - Insured or Guaranteed			XXX				0.0046		0.0046	
57		Commercial Mortgages - All Other			XXX		VVV		0.1942		0.1942	
58		Total Schedule B Mortgages (Sum of Lines 35 through 57)			XXX		XXX		XXX		XXX	
59		Schedule DA Mortgages			XXX		0.0034		0.0114		0.0149	
60		Total Mortgage Loans on Real Estate (Lines 58 + 59)			XXX		XXX		XXX		XXX	

AVR - Equity Component

NONE

Asset Valuation Reserve RSA

NONE

Schedule F - Claims

NONE

Schedule H - Part 1

NONE

Schedule H - Part 2

NONE

Schedule H - Part 3

NONE

Schedule H - Part 4

NONE

Schedule H - Part 5 - Health Claims

NONE

SCHEDULE S - PART 1 - SECTION 1

Reinsurance Assumed Life Insurance, Annuities, Deposit Funds and Other Liabilities

			Without Life or Disability Contingencies	s, and Related Benefit	s Listed by Reir	sured Compa	any as of December 3	31, Current Year				
1	2	3	4	5	6	7	8	9	10	11	12	13
NAIC			Name		Type of	Type of	Amount of			Reinsurance	Modified	
Company	ID	Effective	of	Domiciliary	Reinsurance	Business	In Force			Payable on Paid	Coinsurance	Funds Withheld
Code	Number	Date	Reinsured	Jurisdiction	Assumed	Assumed	at End of Year	Reserve	Premiums	and Unpaid Losses	Reserve	Under Coinsurance
		s - U.S Captiv		- Carloaion	, 100411104	, 100411104	at Ella of Toal	1.000.10	1 10111101110	and onpaid zooooo	. 1000. 10	Tonas Comountaines
	ount - Affiliates	- U.S Other										
66044	46-0164570	12/31/2011	MIDLAND NATL LIFE INS CO	IIA	COFW/I	XXXL	18.812.053.076	476.707.746	37,010,813			194,511,760
66974	36-2428931	12/31/2011	NORTH AMER CO LIFE & HLTH INS.	IA	COFW/I	XXXL		476,707,746 345,068,952	24,740,710			138,318,628
0299999 -		- Affiliates - U.	S Other	•			31,010,550,133	821,776,698	61,751,524			332,830,387
0399999 -	General Account	- Affiliates - U.	S Total				31,010,550,133	821,776,698	61,751,524			332,830,387
		- Non-U.S Cap					•					
		- Non-U.S Oth										
		- Affiliates - To					31,010,550,133	821,776,698	61,751,524			332,830,387
		ites – U.S. Non-Ai										
		ates - Non-U.S. N										
		- Total General A					31,010,550,133	821,776,698	61,751,524			332,830,387
		es - U.S Capt										
		es - U.S Other										
		es - Non-U.S (
		es - Non-U.S (
		liates - U.S. Nor										
		liates - Non-U.S										
2399999 -	Total U.S. (Sum	of 0399999, 08999	99, 149999 and 1999999)	,			31,010,550,133	821,776,698	61,751,524			332,830,387
										 		
	·····									 		
										 		
										†		†
	•											
		<u> </u>								ļ		
		ļ								ļ		ļ
										 		·
										 		
		†					<u> </u>			†		†
		l								†		
		ļ					ļ			ļ		
		ļ								ļ		ļ
	·····											
9999999	Totals						31,010,550,133	821,776,698	61,751,524	1		332.830.387

Schedule S - Part 1 - Section 2

NONE

Schedule S - Part 2

NONE

Schedule S - Part 3 - Section 1

NONE

Schedule S - Part 3 - Section 2

NONE

Schedule S - Part 4

NONE

Schedule S - Part 5

NONE

Schedule S - Part 6

NONE

SCHEDULE S - PART 7

Restatement of Balance Sheet to Identify Net Credit For Ceded Reinsurance 2 As Reported Restatement Restated Adjustments (gross of ceded) ASSETS (Page 2, Col. 3) ..60 , 147 , 040 ..60,147,040 1. Cash and invested assets (Line 12) ... 2. Reinsurance (Line 16) .342,167,311 ...(342, 167, 311) 3. Premiums and considerations (Line 15)XXX.. .342,167,311 .342,167,311 4. Net credit for ceded reinsurance 492,711,263 492.711.263 5. All other admitted assets (balance) . .895,025,613 .895,025,613 6. Total assets excluding Separate Accounts (Line 26) 7. Separate Account assets (Line 27) ... 895,025,613 895,025,613 8. Total assets (Line 28) LIABILITIES, CAPITAL AND SURPLUS (Page 3) 821,776,697 9. Contract reserves (Lines 1 and 2) .821,776,697 10. Liability for deposit-type contracts (Line 3) ... 11. Claim reserves (Line 4) 12. Policyholder dividends/member refunds/reserves (Lines 5 through 7) 13. Premium & annuity considerations received in advance (Line 8) . .133,801 ..133,801 14. Other contract liabilities (Line 9) 15. Reinsurance in unauthorized companies (Line 24.02 minus inset amount) 16. Funds held under reinsurance treaties with unauthorized reinsurers (Line 24.03 minus inset 17. Reinsurance with Certified Reinsurers (Line 24.02 inset amount). 18. Funds held under reinsurance treaties with Certified Reinsurers (Line 24.03 inset amount). 19. All other liabilities (balance) 11,340,846 11,340,846 20. Total liabilities excluding Separate Accounts (Line 26) .. .833,251,344 .833,251,344 21. Separate Account liabilities (Line 27)833,251,344 .833,251,344 22. Total liabilities (Line 28) 23. Capital & surplus (Line 38). 61,774,269 XXX61,774,269 895,025,613 24. Total liabilities, capital & surplus (Line 39) 895,025,613

	NET CREDIT FOR CEDED REINSURANCE	
25.	Contract reserves	
26.	Claim reserves	
27.	Policyholder dividends/reserves	
28.	Premium & annuity considerations received in advance	
29.	Liability for deposit-type contracts	
30.	Other contract liabilities	
31.	Reinsurance ceded assets	342,167,311
32.	Other ceded reinsurance recoverables	
33.	Total ceded reinsurance recoverables	342,167,311
34.	Premiums and considerations	
35.	Reinsurance in unauthorized companies	
36.	Funds held under reinsurance treaties with unauthorized reinsurers.	
37.	Reinsurance with Certified Reinsurers	
38.	Funds held under reinsurance treaties with Certified Reinsurers	
39.	Other ceded reinsurance payables/offsets	
40.	Total ceded reinsurance payable/offsets	
41.	Total net credit for ceded reinsurance	342,167,311

SCHEDULE T - PREMIUMS AND ANNUITY CONSIDERATIONS (b) Direct Business Only Life Contracts Accident and Health Insurance Premiums, Including Policy, Membership and Other Fees Total Columns 2 through 5 (b) Life Insurance Premiums Active Annuity Considerations Deposit - Type (a) Alabama . ΑI 2. Alaska AK 4. Arkansas AR 5. California CA Colorado СО 7. Connecticut СТ N. DE 8. Delaware District of Columbia DC 10 Florida FI Georgia GΑ 11. 12. Hawai н 13. Idaho ID N. 15. Indiana IN 16. lowa .. IA. 17. KS 18. Kentucky ΚY 19. Louisiana LA ME 20. 21 Maryland . MD Ν 22. Massachusetts MA 23. Michigan МІ 24 Minnesota MN 25. Mississippi MS Missouri МО 26. 27. Montana МТ 28. Nebraska NE 29. Nevada . NV 30. New Hampshire NH 31. New Jersey NJ 32. New Mexico NM 33. New York . NY 34. North Carolina NC 35. North Dakota ND 36. Ohio . ОН .N.. 37. ОК Oklahoma 38. Oregon .. OR 39. Pennsylvania PA Rhode Island RI 41. South Carolina SC 42. South Dakota . SD 44. Texas. TX N. 45. Utah .. UT 46. .VT 47 Virginia . VA 48. Washington WA 49. West Virginia wv 50. Wisconsin WI N. Wyoming . 52. American Samoa AS Ν

(a) Active Status Counts Q – Qualified – Qualified or accredited reinsurer
 N – None of the above – Not allowed to write business in the state..... 1. L – Licensed or Chartered – Licensed insurance carrier or domiciled RRG 1. L – Licensed of Chartered – Licensed insurance carrier or domiciled RRG.
2. R – Registered – Non-domiciled RRGs.
3. E – Eligible – Reporting entities eligible or approved to write surplus lines in the state

61 751 524

.61,751,524

61,751,524

GU

PR

VI

.MP

TO.

XXX XXX

XXX

XXX

XXX

XXX

XXX

XXX.

XXX

XXX

XXX

XXX

XXX

ХХХ

XXX

XXX.

ХХХ

XXX

XXX XXX

XXX

XXX

61 751 524

.61,751,524

61.751.524

53. Guam ..

55.

56.

57.

58

59.

91.

92.

93.

94.

96

97.

98.

58001.

58002. 58003

58998.

58999.

9401

9402.

9403.

9498.

9499.

58 above)

Puerto Rico ..

Canada

Subtotal .

benefits plans

U.S. Virgin Islands .

Northern Mariana Islands...

Aggregate Other Alien

Totals (Direct Business) ...

Plus reinsurance assumed

Totals (All Business) ..

Less reinsurance ceded 99. Totals (All Business) less Reinsurance Ceded DETAILS OF WRITE-INS

Reporting entity contributions for employee

Dividends or refunds applied to purchase paid-up

Aggregate other amounts not allocable by State

Summary of remaining write-ins for Line 58 from

overflow page Total (Lines 58001 through 58003 + 58998)(Line

Summary of remaining write-ins for Line 94 from

overflow pageTotal (Lines 9401 through 9403 + 9498)(Line 94

⁽b) Explanation of basis of allocation by states, etc., of premiums and annuity considerations .
(c) Column 4 should balance with Exhibit 1, Lines 6.4, 10.4 and 16.4, Col. 6, or with Schedule H, Part 1, Column 1, Line 1 indicate which; Exhibit 1.

SCHEDULE T – PART 2 INTERSTATE COMPACT – EXHIBIT OF PREMIUMS WRITTEN Allocated By States and Territories

Allocated By States and Territories Direct Business Only							
States, Etc.		1 Life (Group and Individual)	2 Annuities (Group and Individual)	3 Disability Income (Group and Individual)	4 Long-Term Care (Group and Individual)	5 Deposit-Type Contracts	6 Totals
4 41 1	AL	ilidividual)	and individual)	ilidividual)	iliuividuai)	Contracts	Totals
2. Alaska							
3. Arizona	AZ						
4. Arkansas	AR						
5. California	CA						
6. Colorado							
7. Connecticut							
8. Delaware							
9. District of Columbia							
10. Florida	FL						
11. Georgia	GA						
12. Hawaii							
13. Idaho	ID						
14. Illinois	IL						
15. Indiana	IN						
16. lowa	IA						
17. Kansas							
18. Kentucky	KY						
19. Louisiana	LA						
20. Maine	ME						
21. Maryland	MD						
22. Massachusetts							
23. Michigan	MI						
24. Minnesota	MN						
25. Mississippi							
26. Missouri							
27. Montana							
28. Nebraska	NE						
29. Nevada							
30. New Hampshire	NH						
31. New Jersey	NJ						
32. New Mexico	MM						
33. New York	NY						
34. North Carolina	NC						
35. North Dakota	ND						
36. Ohio	OH						
37. Oklahoma	OK						
38. Oregon	OR						
39. Pennsylvania	PA						
40. Rhode Island	RI						
41. South Carolina	SC						
42. South Dakota	SD						
43. Tennessee	TN					ļ	
44. Texas	TX					ļ	
45. Utah	UT						
46. Vermont	VT					ļ	
47. Virginia	VA						
48. Washington							
49. West Virginia	WV					ļ	
50. Wisconsin	WI					ļ	
51. Wyoming	WY						
52. American Samoa	AS						
53. Guam	GU					ļ	
54. Puerto Rico	PR					ļ	
55. U.S. Virgin Islands	VI						
56. Northern Mariana Islands	MP						
57. Canada							
58. Aggregate Other Alien							
59. Totals							

C

NAME	Federal ID Number	NAIC Co. Code	Domicile	Footnote
ammons Enterprises, Inc. ESOT				
Sammons Enterprises, Inc.				
Sammons Corporation				
Consolidated Investment Services, Inc.				
Constitution, LLC				
Sammons Financial Group, Inc.				
Sammons Securities, Inc.	81-0569064			
Sammons Financial Network, LLC	45-2586652			
Midland National Life Insurance Company	46-0164570	66044	IA	
MNL Reinsurance Company	27-4013872		IA	
Solberg Reinsurance Company	61-1583842		IA	
Canal Reinsurance Company	84-3081181		IA	
Stone Roots M Trust	46-0164570			
New Roots M Trust	92-6632049			
My Financial Freedom LLC	30-1012500			
North American Company for Life and Health Insurance	36-2428931	66974	IA	
Bestow Life Insurance Company	42-0813782	62383	IA	
Stone Roots N Trust	36-2428931			
New Roots N Trust	92-6636272			
215 Castro LLC				
Sammons Institutional Group, Inc.	45-3005562			
Property Disposition, Inc.	45-4150950			
Heyday Insurance Agency LLC	61-1863087			
SFG Tenura, LLC	84-4616844			
SFG Bermuda Ltd.	98-1600408			
SFG Fortuna, LLC	88-4400641			
Sammons Financial Group US Insurance Holdings, LLC				
Sammons Financial Group Asset Management, LLC	87-3758037			
Sammons Financial Group Wealth Management Holdings, LLC	93-3783407			
Beacon Capital Management, Inc.	31-1720376			

STATEMENT AS OF December 31, 2024

SCHEDULE Y - INFORMATION CONCERNING ACTIVITIES OF INSURER MEMBERS OF A HOLDING COMPANY GROUP PART 1 - ORGANIZATIONAL CHART

NAME		Federal ID Number	NAIC Co. Code	Domicile	Footnote
	Northrock Financial Services, LLC		-		
	Northrock Partners Holdco, LLC				
	NorthRock Partners Intermediate, LLC				
	NorthRock Partners Tax Services, LLC				
	Private Tax Services, LLC				
	NRX Hockey, LLC				
	RSG Hockey, LLC				
	NorthRock Partners, LLC				
	Foundation X, LLC				
	NRX Holding, LLC				
	49 North, LLC				
	Sammons Industrial, Inc.				
	HyElement Power, Inc.				
	H2 Fuels, Inc.				
	Sammons Warehouse Solutions, Inc.				
	SWS ServiceCo, Inc.				
	Sync Storage Solutions, Inc.				
	SWS Precision Warehouse Design LLC				
	Sammons Industrial Capital, LLC				
	AIS SIND, LLC				
	Briggs International, Inc.				
	Industrial US Holdings, Inc.				
	Briggs Industrial Solutions, Inc.				
	Controladora Briggs de Mexico, S. de R.L. de C.V.				
	Forklift Operations de Mexico, S.A. de C.V.				
	Mexcolift Servicios de Personnel, S. de R.L. de C.V.				
	Montacargas Yale de Mexico, S.A. de C.V.				
	Briggs Equipment, S.A. de C.V.				
	Briggs Equipment Mexico, Inc.				
	Controladora Briggs de Mexico S. de R.L. de C.V.				

52.

STATEMENT AS OF December 31, 2024 SCHEDULE Y - INFORMATION CONCERNING ACTIVITIES OF INSURER MEMBERS OF A HOLDING COMPANY GROUP

PART 1 - ORGANIZATIONAL CHART

NAME		Federal ID Number	NAIC Co. Code	Domicile	Footnote
1111	Forklift Operations de Mexico, S.A. de C.V.				
	Mexcolift Servicios de Personnel, S. de R.L. de C.V.				
	Montacargas Yale de Mexico, S.A. de C.V.				
	Briggs Equipment, S.A. de C.V.				
	SitePro Rentals, Inc.				
	Briggs UK Holdings, Inc.				
	Briggs Equipment UK Limited				
	Neckar Investments Limited				
_	Maxim (GB) Limited				
	Rosemount Holdings Ltd				
	Access Plus (Scotland) Ltd.				
_	Trainingplus.Com Ltd.				
_	J.B. Plant Hire (Dungannon) Limited				
	J.B. Plant Hire Limited				
_	Hitec Lift Trucks Limited				
_	BE Finance Limited				
_	Briggs Equipment Ireland Limited				
	Galway Plant and Tool Hire Limited				
	Blulift Limited				
	Bannagroe Limited				
_	Laois Hire Services Limited				
	Balloo Hire Limited				
	Aerial Platform Hire Limited				
_	Balloo Hire Centre Limited				
	Northern Forklift (Scotland) Limited				
_	Hiremech Holdings Limited				
_	Hiremech Limited				
	AmeyBriggs Services Holding Limited				
	AmeyBriggs Services Limited				
	AmeyBriggs Asset Holdings Limited				

IAME		Federal ID Number	NAIC Co. Code	Domicile	Footnote
1 1 1	AmeyBriggs Assets Limited		-		
	AmeyBriggs Fleet and Equipment Limited				
	GFL Holdings Limited				
	Gwynedd Forklifts Limited				
	GFL Access Limited				
	Forkway Group Limited				
	Forkway Limited				
	Forkway (Hire) Limited				
	Solent Forklift Trucks Limited				
	Nisshin Denshi Limited				
S	Sammons Infrastructure, Inc.				
111	550 Capital, Inc.				
111	Trail Boss Partners, LLC				
111	Relay Energy Partners, LLC				
	Cast Iron Energy, LLC				
	Connect18 Energy Holdings, Inc.				
	Flagship Energy, LLC				
111	Sammons Renewable Energy Holdings, Inc.				
	SRE OpCo, Inc.				
	SRE Solar OpCo, Inc.				
	SRE Blocker #1, Inc.				
	SRE NC Solar, LLC				
	SRE Utility Solar 1, LLC				
	Heelstone Energy, LLC				
	Dement Farm, LLC				
	Duplin Solar II, LLC				
	North Carolina Solar III, LLC				
	Raeford Farm, LLC				
	Heelstone Energy II, LLC				
	ABV Holdings, LLC				

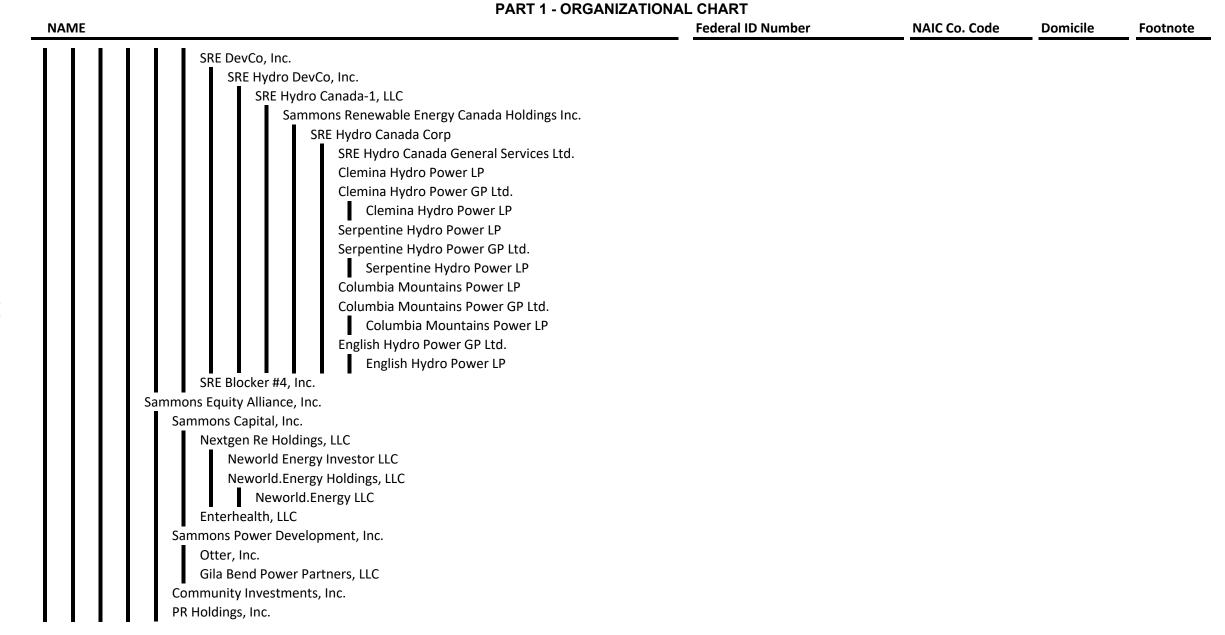
52.

NAME		Federal ID Number	NAIC Co. Code	Domicile	Footnote
	Albemarle Solar Center, LLC				
11111	Broadway Solar Center, LLC				
11111	Van Slyke Solar Center, LLC				
11111	Heelstone Energy III, LLC				
	SRK Holdings, LLC				
	Kenansville Solar Farm, LLC				
	Red Hill Solar Center, LLC				
	Samarcand Solar Farm, LLC				
	Heelstone Energy IV, LLC				
	PV Project Holdings I, LLC				
	BRE NC Solar 1, LLC				
	Shelby Randolph Road Solar I, LLC				
	Lafayette Solar I, LLC				
	Rockingham Solar, LLC				
	SID Solar I, LLC				
	York Road Solar I, LLC				
	Heelstone Energy V, LLC				
	PV Project Holdings II, LLC				
	Aspen Solar, LLC				
	Balsam Solar, LLC				
	Cedar Solar, LLC				
1111	Elm Solar, LLC				
	Sweetgum Solar, LLC				
	Heelstone Energy VI, LLC				
1111	PV Project Holdings III, LLC				
	Morgan Farm, LLC				
	Laurinburg Solar, LLC				
1 1 1 1 1	Nashville Farms, LLC				
	ESA Newton Grove 1 NC, LLC				
	ESA Selma NC 1, LLC				

52.

NAME		Federal ID Number	NAIC Co. Code	Domicile	Footnote
	ESA Smithfield 1 NC, LLC Heelstone Energy VII, LLC PV Project Holdings IV, LLC Durham Solar, LLC Innovative Solar 23, LLC Red Toad 1425 A Powatan Road, LLC ZV Solar 3, LLC Heelstone Energy VIII, LLC PV Project Holdings V, LLC Cornwall Solar Center, LLC Crestwood Solar Center, LLC Harrell's Hill Solar Center, LLC Highland Solar Center, LLC Littlefield Solar Center, LLC SRE Focalpoint Holdings, Inc. SRE Focalpoint, LLC				
	SRE Focalpoint Member, LLC				
	SRE Wind OpCo Inc. SRE Blocker #2, Inc. SRE Midway LLC SRE Midway HoldCo LLC SRE Midway Member LLC Midway Wind, LLC SRE Blocker #3, Inc. SRE Rio Bravo, LLC Rio Bravo Wind Renewables, LLC Rio Bravo Wind Capital, LLC Rio Bravo Wind Holdings, LLC				
	Rio Bravo Windpower, LLC				

STATEMENT AS OF December 31, 2024 SCHEDULE Y - INFORMATION CONCERNING ACTIVITIES OF INSURER MEMBERS OF A HOLDING COMPANY GROUP



52.

NAME		Federal ID Number	NAIC Co. Code	Domicile	Footnote
1111	Pathfinder Ranches, LLC				
	Sweetwater River Conservancy, LLC				
	Sweetwater River Conservancy Greater Sage-Grouse Habitat Bank, LLC				
	Sweetwater River Conservancy Bald and Golden Eagle Bank, LLC				
	Sweetwater River Conservancy Wetland Mitigation Bank, LLC				
	Pathfinder Land and Ranch Management, LLC				
	Pathfinder Bison Bend, LLC				
	Wooden Rifle Grazing Association, LLC				
	Pathfinder Buzzard Bird Ranch, LLC				
	Two Crosses Grazing Association, LLC				
	Pathfinder Cardwell Access Ranch, LLC				
	Wooden Rifle Grazing Association, LLC				
	Pathfinder Cardwell Ranch, LLC				
	Wooden Rifle Grazing Association, LLC				
	Pathfinder Dumbell Ranch, LLC				
	Beulah Belle Grazing Association, LLC				
	Pathfinder Miracle Mile Ranch, LLC				
	Two Crosses Grazing Association, LLC				
	Pathfinder Pathfinder Ranch, LLC				
	Two Crosses Grazing Association, LLC				
	Pathfinder Perkins Ranch, LLC				
	Wooden Rifle Grazing Association, LLC				
	Pathfinder Sand Creek, LLC				
	Two Crosses Grazing Association, LLC				
	Pathfinder Stewart Creek Ranch, LLC				
	Stewart Creek Grazing Association, LLC				
	Pathfinder Sun Ranch, LLC				
	Stewart Creek Grazing Association, LLC				
	Pathfinder Two Iron Ranch, LLC				
	Wooden Rifle Grazing Association, LLC				

STATEMENT AS OF December 31, 2024

SCHEDULE Y - INFORMATION CONCERNING ACTIVITIES OF INSURER MEMBERS OF A HOLDING COMPANY GROUP PART 1 - ORGANIZATIONAL CHART

NAME		Federal ID Number	NAIC Co. Code	Domicile	Footnote
	Compatriot Capital, Inc.				
	CCE Funding LLC				
	K2 Development, LLC				
	KDC HoldCo LLC				
	KDC Real Estate JV I Controlling GP LLC				
	KDC Real Estate JV I General Partner LP				
	KDC Real Estate JV I LP				
	KDC Real Estate JV I REIT LLC				
	KDC Real Estate JV I Operating LLC				
	KDC Real Estate JV I General Partner LP				
	KDC Real Estate JV I LP				
	KDC Real Estate JV I REIT LLC				
	KDC Real Estate JV I Operating LLC				
	KDC Real Estate JV I LP				
	KDC Real Estate JV I REIT LLC				
	KDC Real Estate JV I Operating LLC				
	KDC Real Estate JV I REIT Manager LLC				
	KDC Real Estate JV I REIT LLC				
	KDC Real Estate JV I Operating LLC				
	CCI Residential LLC				
	Albion Residential LLC				
	Albion Construction LLC				
	Albion HoldCo LLC				
	Albion Columbus 1, LLC				
	Albion Columbus Investors 1, LLC				
	Albion at Evanston Investors I, LLC				
	Albion at Evanston, LLC				
	Albion at Oak Park Member, LLC				
	Albion at Oak Park Investors I, LLC				
	Albion at Oak Park, LLC				

52.

STATEMENT AS OF December 31, 2024

SCHEDULE Y - INFORMATION CONCERNING ACTIVITIES OF INSURER MEMBERS OF A HOLDING COMPANY GROUP PART 1 - ORGANIZATIONAL CHART

NAME		Federal ID Number	NAIC Co. Code	Domicile	Footnote
	Albion DeVille Member LLC		-		
	Albion at Beachwood LLC				
	Beachwood Apartments LLC				
	Albion at Parklane GP, LLC				
	Pent House Associates				
	Albion at Parklane Limited Partner, LLC				
	Pent House Associates				
	Albion at Highland Park, LLC				
	AJ Highland Park Investors, LLC				
	Albion Jacobs Highland Park, LLC				
	Albion at New Forum Member, LLC				
	New Forum Apartments JV Investors, LLC				
	New Forum Owner LLC				
	Albion in the Gulch Member, LLC				
	Albion in the Gulch Investors, LLC				
	Albion in the Gulch, LLC				
	Albion at Renaissance Place, LLC				
	AJ Renaissance Place Investors, LLC				
	Albion Jacobs Renaissance Place, LLC				
	Albion at Palatine, LLC				
	Albion St. Louis, LLC				
	AK St. Louis Manager, LLC				
	AK St. Louis Holdings, LLC				
	AK St. Louis Owner, LLC				
	SLBCA Holding LLC				
	Soo Line Building City Apartments LLC				
	Albion 636 Division, LLC				
	Albion on Lake Cook Mezz, LLC				
	Albion on Lake Cook, LLC				
	Albion Murfreesboro Member, LLC				

NAME		Federal ID Number	NAIC Co. Code	Domicile	Footnote
NAME	Albion Murfreesboro Investors, LLC Albion at Murfreesboro, LLC JLB Chapman LP JLB Chapman GP LLC CCI Historic, Inc. Albion Music Row, LLC Albion Music Row II, LLC Albion Lawrenceville, LLC JLB Chapman LP VGH/Dallas LLC CCI/HTC, Inc. E2M Holdings, LLC E2M Partners, LLC	Federal ID Number	NAIC Co. Code	Domicile	Footnote
	Legacy KDC Holdings, LLC JLB Partners LLC JLB BUILDERS LLC				
	JLB REALTY LLC JLB RESIDENTIAL LLC JLB Stafford Land LP JLB 2728 Cedar Springs, LP				
	JLB McLean LLC JLB West Paces Phase I L.P. JLB West Paces Phase I GP LLC				
	CCI Westfields Investor LLC (fka CCI Ohana LLC) JLB CCI Westfields LLC Ski Partners, LLC SP Land Company, LLC Ski Partners II, LLC Woodbine Legacy Investment Partners, LP Woodbine Legacy Holdings, LLC				

STATEMENT AS OF December 31, 2024

SCHEDULE Y - INFORMATION CONCERNING ACTIVITIES OF INSURER MEMBERS OF A HOLDING COMPANY GROUP PART 1 - ORGANIZATIONAL CHART

NAME		Federal ID Number	NAIC Co. Code	Domicile	Footnote
I I I	Woodbine Legacy Pref Partners, LP				
	Woodbine Legacy Holdings, LLC				
	Gerrity Holdings LLC				
	Gerrity Group, LLC				
	Gerrity Retail Fund 3 Management, LLC				
	Gerrity Retail Partners 3, LLC				
	Gerrity Retail Fund 3, LP				
	Gerrity Retail Investors 3, LLC				
	GRF Special, LLC				
	Gerrity Retail Fund 3, LP				
	Neworld.Energy Holdings, LLC				
	Neworld.Energy LLC				
	Gerrity Prime 1, LLC				
	Gerrity Retail Fund 3, LP				
	CCI GG Prime 1 LLC				
111	Gerrity Prime 1, LLC				
111	CCI SSL Holding LLC				
	Silverstone Senior Living, LLC				
	CCI Tysons SL, LLC				
	Silverstone Tysons, LP				
	Silverstone Tysons Owner, LLC				
	CCI Bethesda SL LLC				
111	Silverstone Bethesda, LP				
	Silverstone Bethesda Owner, LLC				
	CCI SSL Funding LLC				
	SSL CCI Funding, LLC				
	CCI Alexandria SL LLC				
	Silverstone Alexandria II, LP				
	Silverstone Alexandria II Owner, LLC				
	CCI MAC 5BW LLC				

STATEMENT AS OF December 31, 2024

SCHEDULE Y - INFORMATION CONCERNING ACTIVITIES OF INSURER MEMBERS OF A HOLDING COMPANY GROUP PART 1 - ORGANIZATIONAL CHART

NAME		Federal ID Number	NAIC Co. Code	Domicile	Footnote
1111	5 Burlington Woods JV, LLC				
	5 Burlington Woods, LLC				
	CCI Atlanta Industrial LLC				
	ATCAP-CCI Atlanta Industrial, LLC				
	Atlas Atlanta Cobb International, LLC				
	Atlas Atlanta Mountain Industrial, LLC				
	Atlas Atlanta Oakcliff, LLC				
	Atlas Atlanta Royal Atlanta, LLC				
	Atlas Atlanta Tuckerstone, LLC				
	CCI JSC Holdings LLC				
	Jackson-Shaw Holdings LLC				
	JSC Manager LLC				
	Jackson-Shaw Company LLC				
	CCI Manager LLC				
	CCI Horizon LLC				
	CCI Industrial Holdings LLC				
	CCI Industrial - JSC Lakeview I Investor LLC				
	JSC-CCI Lakeview I JV LLC				
	JSC-CCI Lakeview I Mezz LLC				
	JSC-CCI Lakeview I LLC				
	CCI Industrial - JSC Lakeview II Investor LLC				
	JSC-CCI Lakeview II JV LLC				
	CCI Industrial - JSC Lakeview II - SAF BTS Investor LLC				
	JSC-CCI Lakeview II - SAF BTS, LLC				
	CCI Industrial - JSC Landis I Investor LLC				
	JSC-CCI Landis I, LLC				
	CCI Industrial - JSC Landis II Investor LLC				
	JSC-CCI Landis II, LLC				
	CCI Industrial - JSC Georgetown I Investor LLC				
	JSC-CCI Georgetown I JV LLC				

NAME		Federal ID Number	NAIC Co. Code	Domicile	Footnote
1111	CCI Industrial - JSC Georgetown II Investor LLC				
	JSC-CCI Georgetown II JV LLC				
	CCI Industrial - KDC Oncor Investor LLC				
	KDC OEDC Investments One LP				
	CCI Industrial - SM Cary Investor LLC				
	SFG Cary Investors, LLC				
	SFG Cary, LLC				
	CCI Industrial - SM Locust Grove Investor LLC				
	SFG Locust Grove Investors, LLC				
	SFG Locust Grove, LLC				
	CCI Industrial - ATCAP Atlanta II Investor LLC				
	ATCAP-CCI Atlanta Industrial II, LLC				
	Atlas Atlanta II Shackleford, LLC				
	Atlas Atlanta II International, LLC				
	Atlas Atlanta II Park, LLC				
	Atlas Atlanta II Doan, LLC				
	CCI Industrial - ATCAP Emerson Investor LLC				
	ATCAP-CCI Emerson Industrial, LLC				
	Atlas Emerson, LLC				
	CCI Industrial - ATCAP Flint Investor LLC				
	ATCAP-CCI Flint Industrial, LLC				
	Atlas Flint 146, LLC				
	Atlas Flint Air Center, LLC				
	Atlas Flint Bergen, LLC				
	Atlas Flint Dorothy, LLC				
	Atlas Flint International, LLC				
	Atlas Flint Lake Emma, LLC				
	Atlas Flint Park Row, LLC				
	CCI MF Holdings LLC				
	CCI MFH - KV Tribeca/Encore Investor LLC				

52.1

NAME		Federal ID Number	NAIC Co. Code	Domicile	Footnote
	KV Tribeca/Encore Holdings, LLC KV Tribeca Apartments, LLC KV Encore Apartments, LLC CCI MFH - KV San Cierra Investor LLC KV San Cierra Holdings, LLC KV San Cierra Apartments, LLC CCI Retail Holdings LLC CCI Retail — GBT TX Sprouts Investor LLC GBT-CCI TX Sprouts JV, LLC Burleson Wilshire Investment Partners, LLC 800 Main Street Providence Village Owner, LLC 19160 West Bellfort Richmond Owner, LLC				
	Kyle Kohlers Crossing, LLC				
	SAGE Assets, Inc.				
	Sammons Distribution Holdings, Inc.				
	Sammons BW, Inc.				
	Parkway Mortgage, Inc.				
1111	Asheville Resolution Corporation				

5

SCHEDULE Y PART 1A – DETAIL OF INSURANCE HOLDING COMPANY SYSTEM

	1	•									40	1 40	1		
1	2	3	4	5	6	/ Name of	8	9	10	11	12 Type of Control	13	14	15	16
						Securities					(Ownership,				
						Exchange if			Relationship		Board.	If Control is		Is an SCA	
		NAIC				Publicly	Names of		to		Management,	Ownership		Filing	
Group		Company	ID	Federal		Traded (U.S. or	Parent, Subsidiaries	Domiciliary		Directly Controlled by	Attorney-in-Fact,	Provide	Ultimate Controlling	Required?	
Code	Group Name	Code	Number	RSSD	CIK	International)	Or Affiliates	Location	Entity	(Name of Entity/Person)	Influence, Other)	Percentage	Entity(ies)/Person(s)	(Yes/No)	*
00000	Sammons Enterprises, Inc. ESOT.	00000	30-6332515				Sammons Enterprises, Inc. ESOT	TX	UIP					NO	
													Sammons		
										Sammons Enterprises, Inc.			Enterprises, Inc. ESOT (SEI ESOT)		
00000	Sammons Enterprises, Inc. ESOT.		75-6027423				Sammons Enterprises, Inc	DE	UIP	ESOT	Ownership	100.0	ES01 (SE1 ES01)	NO	
00000	Sammons Enterprises, Inc. ESOT.	00000	75-0864422				Sammons Corporation	DE	IJIP	Sammons Enterprises, Inc	Ownership	100.0	SEI ESOT	NO	
00000	0	00000	00 0044004				Consolidated Investment	DE	NII A	0	O	400.0	051 5007	NO	
00000	Sammons Enterprises, Inc. ESOT.	00000	88 - 0214301 84 - 3979980				Services, Inc.	DE	NIA	Sammons Corporation	Ownership Ownership	100.0	SEI ESOTSEI ESOT	NU	
00000	Sammons Enterprises, Inc. ESOT.	00000	84-3979980				Community Investments, Inc	DE	NIA	Sammons Equity Alliance, Inc., Consolidated Investment	ownership	100.0	SET ESUI	NU	
00000	Sammons Enterprises, Inc. ESOT.	00000	84-3256643				Constitution. LLC	DE	NIA		Ownership	100.0	SEI ESOT.	NO	
00000	. Joannions Litterprises, 1116. ESUI.	00000	UH-JZJUUHJ				Constitution, LLC		1NIA	Consolidated Investment	Owner 2111h	100.0	OLI LOUI	INU	
00000	Sammons Enterprises, Inc. ESOT.	00000	46-0441748				Sammons Financial Group, Inc	DE	UDP	Services. Inc	Ownership	100.0	SEI ESOT	NO	
00000	Sammons Enterprises, Inc. ESOT.		81-0569064				Sammons Securities. Inc	DE	NIA		Ownership	100.0	SET ESOT	NO	
00000	Sammons Enterprises, Inc. ESOT.	00000	45-2586652				Sammons Financial Network, LLC	DE	NIA	Sammons Securities, Inc.	Ownership	100.0	SET ESOT	NO.	
00000	Cammono Enterprisee, me. 2001.	00000	10 20000002				Midland National Life Insurance			Commone Coder (100 , 1110	0 #1101 0111 p		021 2001		
00431	Sammons Enterprises, Inc. ESOT.	66044	46 - 0164570				Company.	LA	RE	Sammons Financial Group, Inc.,	Ownership	100.0	SEI ESOT	NO	
							· · · · · · · · · · · · · · · · · · ·			Midland National Life					
00000	Sammons Enterprises, Inc. ESOT.	00000	46 - 0164570				Stone Roots M Trust	DE	DS	Insurance Company	Ownership.	100.0	SET ESOT	YES	
	, , ,									Midland National Life	·				
00000	Sammons Enterprises, Inc. ESOT.	00000	92-6632049				New Roots M Trust	DE	DS	Insurance Company	Ownership	100.0	SET ESOT	YES	
										Midland National Life	·				
00431	Sammons Enterprises, Inc. ESOT.	00000	27 - 4013872				MNL Reinsurance Company	I A	I A	Insurance Company	Ownership	100.0	SET ESOT	NO	
										Midland National Life					
00431	Sammons Enterprises, Inc. ESOT.	00000	61-1583842				Solberg Reinsurance Company	I A	I A	Insurance Company	Ownership	100.0	SEI ESOT	N0	
00404	5									Midland National Life		400.0	051 5007		
00431	Sammons Enterprises, Inc. ESOT.		84-3081181				Canal Reinsurance Company	IA	IA	Insurance Company	Ownership		SEI ESOT	NO	
00000	Sammons Enterprises, Inc. ESOT.	00000	30-1012500				My Financial Freedom LLC	DE	NIA	Sammons Financial Group, Inc.	Ownership	100.0	SEI ESOT	NO	
00404	Commons Enteresions Inc. FCOT	00074	36-2428931				North American Company for Life	IA	IA	Commons Financial Cooks Inc	O	100.0	SEI ESOT	NO	
00431	Sammons Enterprises, Inc. ESOT.	009/4	30 - 242893 I				and Health InsuranceSammons Institutional Group.	A	I A	Sammons Financial Group, Inc.	ownership	100.0	SET ESUI	NU	
00000	Sammons Enterprises, Inc. ESOT.	00000	45-3005562				Inc.	DE	NIA	Sammons Financial Group, Inc.,	Ownerchin	100.0	SEI ESOT	NO	
00431	Sammons Enterprises, IIIC. ESUL	62383	42 - 3003302 42 - 0813782				Bestow Life Insurance Company	IA	I IA	North American Company	Ownership	100.0	SET ESOT		
00000	Sammons Enterprises, Inc. ESOT. Sammons Enterprises, Inc. ESOT.	00000	45 - 4150950				Property Disposition, Inc.	DE	NIA	Sammons Financial Group, Inc.		100.0	SET ESOT	NO NO	
00000	Sammons Enterprises, Inc. ESOT.	00000	36-2428931				Stone Roots N Trust	DE	DS	North American Company	Ownership	100.0	SET ESOT	YES	
00000	Sammons Enterprises, Inc. ESOT.	00000	92-6636272				New Roots N Trust	DE	DS	North American Company	Ownership	100.0	SEL ESOT	YES	
00000	Sammons Enterprises, Inc. ESOT.	00000	33-1682094				215 Castro LLC.	DE	NIA	North American Company	Ownership	100.0	SEL ESOT	NO NO	
00000	Sammons Enterprises, Inc. ESOT.	00000	61-1863087				Heyday Insurance Agency LLC	DE	NIA	Sammons Financial Group, Inc.,	Ownership	100.0	SET ESOT	NO	
00000	Sammons Enterprises, Inc. ESOT.		88-4400641				SFG Fortuna, LLC	DE	NIA	Sammons Financial Group, Inc.	Ownership	100.0	SET ESOT.	N0	
1	' '			["]			Sammons Financial Group Wealth			·	·				
00000	Sammons Enterprises, Inc. ESOT.	00000	93-3783407	[Management Holdings, LLC	DE	NIA	Sammons Financial Group, Inc.	Ownership	100.0	SET ESOT	N0	
										Sammons Financial Group	· ·				
										Wealth Management Holdings,					
00000	Sammons Enterprises, Inc. ESOT.	00000	31 - 1720376				Beacon Capital Management, Inc	DH	NIA	LLC	Ownership	100.0	SEI ESOT	NO	
							l., ., ., <u>.</u> ,			Sammons Financial Group					
							Northrock Financial Services,		l	Wealth Management Holdings,			051 5007		
00000	Sammons Enterprises, Inc. ESOT.	UUUUU					LLC	DE	NIA	LLC	Ownership	100.0	SEI ESOT	NO	

53.

SCHEDULE Y PART 1A – DETAIL OF INSURANCE HOLDING COMPANY SYSTEM

1	2	3	4	5	6	7	8	9	10	11	12	13	14	15	16
						Name of					Type of Control				
						Securities			D-1-4:		(Ownership,	16 0 4 1 :-		 004	
		NAIC				Exchange if Publicly	Names of		Relationship to		Board, Management,	If Control is Ownership		Is an SCA Filing	
Group		Company	ID	Federal		Traded (U.S. or	Parent. Subsidiaries	Domiciliary		Directly Controlled by	Attorney-in-Fact,	Provide	Ultimate Controlling		
Code	Group Name	Code	Number	RSSD	CIK	International)	Or Affiliates	Location	Entity	(Name of Entity/Person)	Influence, Other)	Percentage	Entity(ies)/Person(s)		*
Codo	Group Harris	Codo	Hamboi	TROOD	Oiit	international)	OT / timilates	Location	Littly	Sammons Financial Group	mildorioo, otrior)	roroomago	Litary (100)/1 010011(0)	(100/110)	
										Wealth Management Holdings,					
00000	Sammons Enterprises, Inc. ESOT.	00000					Northrock Partners Holdco, LLC	DE	NIA	LLC	Ownership	55.0	SET ESOT	NO.	
							NorthRock Partners			Northrock Partners Holdco,	,				
00000	Sammons Enterprises, Inc. ESOT.	00000					Intermediate, LLC	DE	NIA	LLC	Ownership	55.0	SEI ESOT	NO	
							NorthRock Partners Tax			NorthRock Partners					
00000	Sammons Enterprises, Inc. ESOT.	00000					Services, LLC	DE	NIA	Intermediate, LLC	Ownership	100.0	SEI ESOT		
								5-		NorthRock Partners Tax		400.0	051 5007		
00000	Sammons Enterprises, Inc. ESOT.	00000					Private Tax Services, LLC	DE	NIA	Services, LLC.	Ownership	100.0	SEI ESOT	NO	
00000	Commons Enternalisms Inc. FCOT	00000					NDV Haalaav III C	DE	NII A	NorthRock Partners	O	100.0	SEI ESOT	NO	
00000	Sammons Enterprises, Inc. ESOT. Sammons Enterprises, Inc. ESOT.						NRX Hockey, LLCRSG Hockey, LLC	DE	N I A	Intermediate, LLCNRX Hockey, LLC	Ownership Ownership	100.0	SET ESOT	NU	
00000	Sammons Enterprises, Inc. Eson.	00000		1			NOO HOCKEY, LLC	DE	N I A	NorthRock Partners	Owner Sirrp	100.0	SET ESUT		
00000	Sammons Enterprises, Inc. ESOT.	00000					NorthRock Partners, LLC	DE	NIA	Intermediate, LLC	Ownership	100 0	SEI ESOT	NO	
00000	1 odininoria Enterpri 1300, 1110. 2001.	00000					THO CHROOK FULLIOTS, ELO	DL	1	NorthRock Partners	о и пот эттр		021 2001		
00000	Sammons Enterprises, Inc. ESOT	00000					Foundation X. LLC	DE	NIA	Intermediate, LLC	Ownership.	100.0	SEI ESOT	NO	
							,			NorthRock Partners					
00000	Sammons Enterprises, Inc. ESOT	00000					NRX Holding, LLC	DE	NIA	Intermediate, LLC	Ownership	100.0	SET ESOT	NO	
	·									NorthRock Partners	·				
00000	Sammons Enterprises, Inc. ESOT.	00000					49 North, LLC	DE	NIA	Intermediate, LLC	Ownership	100.0	SET ESOT	NO	
							Sammons Financial Group U.S.								
00000	Sammons Enterprises, Inc. ESOT.	00000					Insurance Holdings, LLC	DE	NIA	Sammons Financial Group, Inc.	Ownership	100.0	SEI ESOT	. NO	
00000	Sammons Enterprises, Inc. ESOT.	00000	84-4616844				SFG Tenura, LLC.	DE	NIA	Sammons Financial Group, Inc.	Ownership		SEI ESOT	NO	
00000	Sammons Enterprises, Inc. ESOT.	00000	98 - 1600408				SFG Bermuda, LTD Sammons Financial Group Asset	BMU	NIA	Sammons Financial Group, Inc.	ownership	100.0	SEI ESOT	NU	
00000	Sammons Enterprises, Inc. ESOT	00000	87 - 3758037				Management, LLC	DE	NIA	Sammons Financial Group, Inc.,	Ownerchin	100.0	SEI ESOT	NO	
00000	Janiinons Litterprises, inc. Loui.	00000	51 - 31 30031				I management, LLC	DL	N 1 A	Consolidated Investment	Owner Sirry	100.0	OLI LOUI		
00000	Sammons Enterprises, Inc. ESOT.	00000	85-2888760				Sammons Industrial, Inc	DE	NIA	Services, Inc	Ownership	100 0	SEI ESOT	NO	
00000	Sammons Enterprises, Inc. ESOT.		2000100				Sammons Industrial Capital, LLC.		NIA	Sammons Industrial, Inc	Ownership.	100.0	SET ESOT	NO NO	
							,		1	Sammons Industrial Capital,					
00000	Sammons Enterprises, Inc. ESOT.						AIS SIND, LLC	DE	NIA	LLC	Ownership	100.0	SET ESOT	NO	
00000	Sammons Enterprises, Inc. ESOT		92-0884102				HyElement Power, Inc	DE	NIA	Sammons Industrial, Inc	Ownership		SET ESOT.	NO	
00000	Sammons Enterprises, Inc. ESOT.	00000		ļ			H2 Fuels, Inc.	DE	NIA	Sammons Industrial, Inc	Ownership	100.0	SET ESOT	.[NO	
00000		00000	00 4047404				Sammons Warehouse Solutions,	55	l			400 0	051 5007		
00000	Sammons Enterprises, Inc. ESOT.	00000	93-4017121				Inc	DE	NIA	Sammons Industrial, Inc	Ownership	100.0	SEI ESOT	. N0	
00000	Commons Enterprises Inc FOOT	00000	99-1520791				ISWS ServiceCo. Inc.	DF	I NIIA	Sammons Warehouse Solutions,	Ownership	100.0	SEI ESOT	NO	
00000	Sammons Enterprises, Inc. ESOT.	00000	99 - 1020/91				ISWS Precision Warehouse Design	DE	NIA	IncSammons Warehouse Solutions.	Ownership	100.0	DE1 E001		
00000	Sammons Enterprises, Inc. ESOT	00000					IIIC	DE	NIA	Inc.	Ownership	60.0	SEI ESOT	NO	
00000	, odiiiiio113 E11(61 p1 1363 , 1116 . E301.	00000		1			LLV	ν∟	11	Sammons Warehouse Solutions,	O#1161 3111 P		OL 1 LOV1		
00000	Sammons Enterprises, Inc. ESOT.	00000 1	85 - 1057927				Sync Storage Solutions, Inc	DE	lNIA	Inc.	Ownership	100 0	SEI ESOT	NO	
00000	Sammons Enterprises, Inc. ESOT	00000	36 - 4732426				Briggs International, Inc	DE	NIA	Sammons Industrial. Inc	Ownership	100.0	SEL ESOT	NO	
00000	Sammons Enterprises, Inc. ESOT.	00000	85-2869108				Industrial US Holdings, Inc	DE	NIA	Briggs International, Inc.	Ownership	100.0	SET ESOT	NO	
00000	Sammons Enterprises, Inc. ESOT.	00000	85-3345393				SitePro Rentals, Inc.	DE	NIA		Ownership		SEI ESOT	NO	
							Briggs Industrial Solutions,							1	
00000	Sammons Enterprises, Inc. ESOT.	00000	75 - 2622734				Inc.	DE	NIA	Industrial US Holdings, Inc	Ownership	100.0	SEI ESOT	NO	
00000			75 0050004					55	l	Briggs Industrial Solutions,		400 0	051 5007		
00000	Sammons Enterprises, Inc. ESOT	UUUUU	75-2659334				Briggs Equipment Mexico, Inc	DE	NIA	Inc.	Ownership	100.0	SEI ESOT	.[NO	

Companies Part Pa																
Part Part	1	2	3	4	5	6	•	8	9	10	11	12	13	14	15	16
Processor Company Co																
Processor Proc										D 1 11 1 1 1						
Cross Cros											1					
Conceptance Code Number RSSD CIK Informational Ox-Millional Ox-Mi	Craun		_		Codoral				Damiellan		Directly Controlled by	Management,				
Contractable 2 Prints Mile Contractable 2 Prints Mile Contractable 2 Prints Mile Contractable 2 Prints Mile Contractable 2 Prints Mile Contractable 2 Prints Mile Contractable 2 Prints Mile Contractable 2 Prints Mile Contractable 2 Prints Mile Contractable 2 Prints Mile Contractable 2 Prints Mile Contractable 2 Prints Mile Contractable 2 Prints Mile Contractable 2 Prints Mile Contractable 2 Prints Mile Contractable 2 Prints Mile Contractable 2 Prints Mile		Croup Name				CIK						Influence Other)				*
Samos Enterprises, Inc. EST 0000 Samos Enterpri	Code	Group Name	Code	Number	KOOD	CIK	international)	-	Location	Enuty		iniliderice, Other)	reiceillage	Enuty(les)/Person(s)	(Tes/NO)	
Outcoldand Briggs 60 Mexico New York State Sta	00000	Sammons Enterprises Inc ESOT	00000						MEX	NΙΔ		Ownershin	ga n	SEL ESOT	NO	
Samora Enterprises, Inc. 501 0000 First Hill Operations de Rexico S. A. do C. V. NEX NIA Strage Equipment Rection, Inc. Overahip 1.0 Str ESOT NO	00000	Joannions Enterprises, me. 2001.	00000								1110	. O #1101 3111 p		OL1 L001		
Second Services Second Sec	00000	Sammons Enterprises Inc ESOT	00000						MEX	NIA	Briggs Equipment Mexico Inc	Ownershin	1.0	SEL ESOT	NO	
Samons Enterprises, Inc. 8271 00000 Samons Enterprises, Inc. 8271 00000 Set 8277 00000 Set 8277 00000 Set 8277 00000 Set 8277 00000 Set 8277 00000 Set 8277 00000 Set 8277 00000 Set 8277 00000 Set 8277 00000 Set 8277 00000 Set 8277 00000 Set 8277 00000 Set 8277 000000 Set 82777 00000 Set 82777 000000 00 Set 82777 0000000 Set 82777 000000000000000000000000000000000	00000	Odminorio Errerpi 1903, 1110. E001.	00000									0 #1101 3111 p		021 2001		
Samons Enterprises, Inc. EST 0000 Service Services of Personer, S. G. & C. V. E. N. N.	00000	Sammons Enterprises Inc ESOT	00000						MEX	NIA		Ownershin	99 N	SEL ESOT	NO	
Samors Enterprises, Inc. ESVI, 00000. Samo	00000	Commone Enterprised, inc. 2001.	00000								limoxido, o. do N.E. do o.v	0 "1101 0111 p		021 2001		
New Name Servicios de Personnel Servicio	00000	Sammons Enterprises Inc ESOT	00000						MEX	NIA	Briggs Equipment Mexico Inc	Ownership	1.0	SEL ESOT	NO	
Samons Enterprises, Inc. EST 00000 Samons Enterpris											Controladora Briggs de	1				
New Name Propose New Name Propose New Name Propose New Name Propose New Name Ne	00000	Sammons Enterprises. Inc. ESOT	00000	1]				MEX	NIA		Ownership	99.0	SEI ESOT.	NO.	
Samors Enterprises, Inc. EST 00000 Semons Enterpris																
Montacargas Yale do Mexico, S.A. de CV. MEX. MIA. Briggs Equipment Mexico, Inc. Domership, 90.0 SE IESUT MD	00000	Sammons Enterprises, Inc. ESOT.	00000						MEX	NIA	Brigas Equipment Mexico, Inc.,	Ownership.	1.0	SET ESOT	NO	
Montacings Yale de Mexico S.A. de C.V. MEX. NIA Briggs Equipment Mexico Inc. Ownership. 1.0 SE EST NO																
S.A. de Č.V. MEX. NIA Briggs Equipment Mexico. Inc. Ownership. 1.0 SE ESOT NO	00000	Sammons Enterprises, Inc. ESOT.	00000					S.A. de Č.V.	MEX	NIA	Inc.	Ownership	99.0	SET ESOT.	NO	
Second Second		' '	İ					Montacargas Yale de Mexico,								
Samons Enterprises, Inc. EST)	00000	Sammons Enterprises, Inc. ESOT.	00000					S.A. de Č.V.	MEX	NIA	Briggs Equipment Mexico, Inc.,	Ownership	1.0	SET ESOT	NO	
Samons Enterprises Inc. ESDT 00000 39-01677402 Sriggs Equipment S. A. de C. V. MEX NIA Briggs Equipment S. A. de C. V. MEX NIA Briggs Equipment S. A. de C. V. MEX NIA Briggs Equipment Section Se		·									Briggs Industrial Solutions,					
Samons S	00000			98-01677402				Briggs Equipment, S.A. de C.V	MEX	NIA			99.0	SET ESOT	N0	
000000 Sammons Enterprises, Inc. ESDT 000000 Section 0000000 Sammons Enterprises, Inc. ESDT 0000000 Section 0000000 Section 0000000 Section 0000000 Section 0000000 Section 0000000 Section 0000000 Section 0000000000 Section 0000000 Section 00000000 Section 00000000 Section 000000000 Section 0000000000 Section 00000000000000000000000000000000000		Sammons Enterprises, Inc. ESOT.	00000	98-01677402							Briggs Equipment Mexico, Inc.	Ownership	1.0	SET ESOT	NO	
000000 Samons Enterprises, Inc. EST 00000 Maxim (6B) Limited GBR NIA Neckar Investments Limited Ownership 100.0 SEI EST NO 000000 Samons Enterprises, Inc. EST 00000 Samons Enterprises,		Sammons Enterprises, Inc. ESOT.	00000							NIA	Briggs International, Inc		100.0	SET ESOT	N0	
000000 Samons Enterprises, Inc. EST 00000 Maxim (6B) Limited GBR NIA Neckar Investments Limited Ownership 100.0 SEI EST NO 000000 Samons Enterprises, Inc. EST 00000 Samons Enterprises,		Sammons Enterprises, Inc. ESOT.	00000	. 75-3223561					GBR	NIA	Briggs UK Holdings, Inc		100.0	SET ESOT	NO	
000000 Samons Enterprises, Inc. EST 00000 Maxim (6B) Limited GBR NIA Neckar Investments Limited Ownership 100.0 SEI EST NO 000000 Samons Enterprises, Inc. EST 00000 Samons Enterprises,		Sammons Enterprises, Inc. ESOT.	00000							NIA	Briggs Equipment UK Limited		100.0	SET ESOT	NO	
Access Plus (Scof land) Ltd. ZZZ NIA Rosemouth Holdings Ltd. Ownership 100.0 SE ESOT NO		ISammons Enterprises. Inc. ESOTI	100000							NIA	Neckar Investments Limited		100.0	SET ESOT	NO	
Sammons Enterprises, Inc. EST, 00000. Trainingplus Com Ltd. ZZZ NIA Rosemount Holdings Ltd. Ownership. 100.0 SEI EST. NO		Sammons Enterprises, Inc. ESOT.	00000					Rosemount Holdings Ltd	ZZZ		Briggs Equipment UK Limited		100.0	SEI ESOT	N0	
Description Description		Sammons Enterprises, Inc. ESOT	00000					Access Plus (Scotland) Ltd					100.0	SEL ESOT	N0	
00000 Sammons Enterprises Inc. ESDT 000000	00000	Sammons Enterprises, Inc. ESOL	00000							NIA	Rosemount Holdings Ltd	Ownership	100.0	SET ESUL	NO	
0,0000 Sammons Enterprises Inc. ESOT 0,0000 Description 0,00000 Description 0,0000 Description 0,0000 Description									000				400.0	051 5007		
Sammons Enterprises, Inc. ESOT, 100000. Sammons Enterprises, Inc. ES									GBR	NIA	Briggs Equipment UK Limited		100.0	ISET ESOT	NO	
Mile		Sammons Enterprises, Inc. ESUL	00000							NIA	Briggs Equipment UK Limited		100.0	SET ESUT	NU	
00000 Sammons Enterprises, Inc. ESOT. 00000 Balloo Hire Centre Limited. IRL. NIA. Briggs Equipment UK Limited. Ownership. 100.0 SEI ESOT. NO 00000 Sammons Enterprises, Inc. ESOT. 00000. Aerial Platform Hire Limited. IRL. NIA. Limited. Ownership. 100.0 SEI ESOT. NO 00000 Sammons Enterprises, Inc. ESOT. 00000. Hiremech Holdings Limited. GBR. NIA. Hiremech Holdings Limited. Ownership. 100.0 SEI ESOT. NO 00000 Sammons Enterprises, Inc. ESOT. 00000. Whitemech Limited. GBR. NIA. Hiremech Holdings Limited. Ownership. 100.0 SEI ESOT. NO 00000 Sammons Enterprises, Inc. ESOT. 00000. Semmons Enterprises, Inc. ESOT. 00000. SEI ESOT. NO 00000 Sammons Enterprises, Inc. ESOT. 00000. Semmons Enterprises, Inc. ESOT. 00000. SEI ESOT. NO 00000 Sammons Enterprises, Inc. ESOT. 00000. SEI ESOT. NO SEI ESOT. NO <t< td=""><td>00000</td><td>Sammons Enterprises, Inc. ESUI.</td><td>00000</td><td></td><td></td><td></td><td></td><td></td><td>GBK</td><td>N I A</td><td>Briggs Equipment UK Limited</td><td></td><td>100.0</td><td>SEL ESUL</td><td>NU</td><td></td></t<>	00000	Sammons Enterprises, Inc. ESUI.	00000						GBK	N I A	Briggs Equipment UK Limited		100.0	SEL ESUL	NU	
Name		Sammons Enterprises, Inc. ESUI.	00000							N I A	Briggs Equipment UK Limited		100.0	SET ESUI	INU	
00000. Sammons Enterprises, Inc. ESOT, 00000. Aerial Platform Hire Limited. IRL. NIA. Limited. Ownership. 100.0 SEI ESOT. NO 00000. Sammons Enterprises, Inc. ESOT. 00000. Hiremech Holdings Limited. GBR. NIA. Briggs Equipment UK Limited. Ownership. 100.0 SEI ESOT. NO 00000. Sammons Enterprises, Inc. ESOT. 00000. Hiremech Limited. GBR. NIA. Briggs Equipment UK Limited. Ownership. 100.0 SEI ESOT. NO 00000. Sammons Enterprises, Inc. ESOT. 00000. Northern Forklift (Scotland). Limited. GBR. NIA. Briggs Equipment UK Limited. Ownership. 100.0 SEI ESOT. NO 00000. Sammons Enterprises, Inc. ESOT. 00000. Briggs Equipment Ireland. Ireland.	00000	Janimons Enterprises, Inc. ESUL	00000					parroo mire centre Limiteo	IKL	IN I A	Briggs Equipment Iroland	ownership	100.0	DE1 E001	INU	
00000 Sammons Enterprises, Inc. ESOT 00000 Sammo	00000	Sammons Enterprises Inc ESAT	00000					Marial Platform Hire Limited	IRI	NIA	I imited	Ownerchin	100.0	SEL ESOT	NO	
00000. Sammons Enterprises, Inc. ESOT. 00000. Sammons Ent													100.0	GET EGUT	INU	
Northern Forklift (Scotland) Limited O0000. Sammons Enterprises, Inc. ESOT. O0000. S		Sammone Enterprises Inc. ESUL	00000								Hiremach Holdings Limited		100.0	SEL ESOT		
00000. Sammons Enterprises, Inc. ESOT. 00000. Self ESOT. NO	00000	, Janiinona Liiterpriaea, 1116. E301.	00000						וטט	IN I M	Throneon norunings chiliteu	Owner 2111h	100.0	JULI LUUI	INU	
Briggs Equipment Ireland Limited Ownership 100.0 SEI ESOT NO SEI ESOT NO O0000. Sammons Enterprises, Inc. ESOT, 00000. Sammons Enterpri	00000	Sammons Enterprises Inc ESAT	00000						GBR	NΙΔ	Briggs Equipment LIK Limited	Ownershin	100.0	SEL ESOT	NO	
00000. Sammons Enterprises, Inc. ESOT. 00000. Sammons Ent	00000	Todamiono Entorprisos, Inc. Edul.	00000	1	1						Di 1993 Equipmont ON Ellinteu	0 milor 3111 p	100.0	021 2001		
Galway Pland and Tool Hire Limited.	00000	Sammons Enterprises Inc FSOT	00000						IRI	NΙΔ	Briggs Equipment LIK Limited	Ownership	100 0	SEL ESOT	NO	
00000. Sammons Enterprises, Inc. ESOT. 00000. Sammons Enterprises, Inc. ESOT. 00000. Sammons Enterprises, Inc. ESOT. 00000. Sammons Enterprises, Inc. ESOT. 00000. Sammons Enterprises, Inc. ESOT. 00000. Sammons Enterprises, Inc. ESOT. 00000. Sammons Enterprises, Inc. ESOT. 00000. Sammons Enterprises, Inc. ESOT. 00000. Sammons Enterprises, Inc. ESOT. 00000. Sammons Enterprises, Inc. ESOT. 00000. Sammons Enterprises, Inc. ESOT. 00000. Self ESOT. NO. 00000. Sammons Enterprises, Inc. ESOT. 00000. Sammons Enterprises, Inc. ESOT. 00000. Self ESOT. NO. 00000. Sammons Enterprises, Inc. ESOT. 00000. Sammons Enterprises, Inc. ESOT. 00000. Self ESOT. NO. 00000. Se	00000	- Commons Enterprisos, 1110. E001.										- o "1101 0111 p		021 2001		
00000. Sammons Enterprises, Inc. ESOT. 00000. Sammons Enterprises, Inc. ESOT. 00000. Sammons Enterprises, Inc. ESOT. 00000. Bannagroe Limited. IRL NIA Limited Ownership 100.0 SEI ESOT. NO Bannagroe Limited. IRL NIA Limited Ownership 100.0 SEI ESOT. NO	00000	Sammons Enterprises Inc FSOT	00000						IRI	NΙΔ		Ownership	100 0	SEL ESOT	NO	
00000. Sammons Enterprises, Inc. ESOT. 00000	00000	Janimorio Eritorpi 1303, 1110. E001.	00000									0 "1101 0111 P	100.0			
00000. Sammons Enterprises, Inc. ESOT, 00000. Ownership Bannagroe Limited. IRL NIA Limited Ownership 100.0 SEI ESOT NO	00000	Sammons Enterprises Inc FSOT	00000					Blulift Limited	IRI	NIA		Ownership	100 0	SEL ESOT	NO	
00000 Sammons Enterprises, Inc. ESOT 00000 Ownership 100.0 SEI ESOT NO SEI ESO		- Commond Enterprison, 1110. E001.										5 51 0111 p				
	00000	Sammons Enterprises, Inc. ESOT	00000					Bannagroe Limited	IRL	NIA		Ownership	100.0	SET ESOT	NO.	
	00000												100.0	SET ESOT	NO.	

1	2	3	4	5	6	7 Name of Securities	8	9	10	11	12 Type of Control (Ownership,	13	14	15	16
Group Code	Group Name	NAIC Company Code	y ID Number	Federal RSSD	CIK	Exchange if Publicly Traded (U.S. or International)	Names of Parent, Subsidiaries Or Affiliates	Domiciliary Location	Relationship to Reporting Entity	Directly Controlled by (Name of Entity/Person)	Board, Management, Attorney-in-Fact, Influence, Other)	If Control is Ownership Provide Percentage	Ultimate Controlling Entity(ies)/Person(s)	Is an SCA Filing Required? (Yes/No)	*
					-	,				Briggs Equipment Treland	, , ,	Ŭ	, , ,	, ,	
00000	Sammons Enterprises, Inc. ESOT.	00000		ļ			Balloo Hire Limited	IRL	NIA	Limited	Ownership	100.0	SEI ESOT	N0	
00000	Sammons Enterprises, Inc. ESOT	00000					AmeyBriggs Services Holding Limited	GBR	NIA	Briggs Equipment UK Limited	Ownership	50.0	SEI ESOT	NO	
00000	Janinons Enterprises, Inc. Eson	00000	-				Limited			AmeyBriggs Services Holding	Towner strip		JULI 1 1 1 1 1 1 1 1 1 1 1 1 1 1 1 1 1 1 1		
00000	Sammons Enterprises, Inc. ESOT.	00000					AmeyBriggs Services Limited	GBR	NIA	Limited	Ownership	100.0	SEI ESOT	NO	
							AmeyBriggs Fleet and Equipment				<u>.</u>				
00000	Sammons Enterprises, Inc. ESOT.	00000					Limited	GBR	NIA	Briggs Equipment UK Limited	Ownership	50.0	SEI ESOT	NO	
00000	Sammons Enterprises, Inc. ESOT. Sammons Enterprises, Inc. ESOT.	00000		·			GFL Holdings Limited Gwynedd Forklifts Limited	GBR GBR	NIA NIA	Briggs Equipment UK Limited GFL Holdings Limited	Ownership Ownership	100.0	SEL ESOT	NU	
00000	Sammons Enterprises, Inc. ESOT.	00000					GFL Access Limited	GBR	NIA	GFL Holdings Limited	Ownership	100.0	SEI ESOTSEI ESOT	NO	
00000	Sammons Enterprises, Inc. ESOT.	00000	1	[Forkway Group Limited	GBR	NIA	Briggs Equipment UK Limited	.Ownership	100 0	ISEL ESOT		
00000	Sammons Enterprises. Inc. ESOT.	00000					Forkway Limited	GBR	NIA	Forkway Group Limited	Ownership.	100.0	SEI ESOTSEI ESOT	NO.	
00000	Sammons Enterprises, Inc. ESOT. Sammons Enterprises, Inc. ESOT.	00000					Forkway (Hire) Limited	GBR	NIA	Forkway Group Limited	Ownership	100.0	SET ESOT	NO	
00000	ISammons Enterprises, Inc. ESOT	00000					Solent Forklift Trucks Limited	GBR	NIA	Forkway Group Limited	Ownership	100.0	ISEI ESOT	NO	
00000	Sammons Enterprises, Inc. ESOT.	00000		ļ			Nishhen Denshi Limited	GBR	NIA	Forkway Group Limited	Ownership	100.0	SEI ESOT	N0	
00000	Sammons Enterprises, Inc. ESOT.	00000	82-2650301				Commono Infrantructura Inc	DE	NIIA	Consolidated Investment	Ownership	100.0	OF L FOOT	NO.	
00000	Sammons Enterprises, Inc. ESOT.	00000	83-3594738				Sammons Infrastructure, Inc 550 Capital, Inc	DE	NIA NIA	Services, Inc Sammons Infrastructure, Inc	Ownership	100.0	SEI ESOT	INU	
00000	Sammons Enterprises, Inc. ESOT.	00000					Trail Boss Partners, LLC	DE	NIA	550 Capital, Inc	Ownership	100 0	ISEL ESOT	NO.	
00000	Sammons Enterprises, Inc. ESOT	00000					Cast Iron Energy, LLC	DE	NIA	550 Capital, Inc.	Ownership.	100.0	SEL ESOT	NO.	
00000	Sammons Enterprises, Inc. ESOT. Sammons Enterprises, Inc. ESOT.	00000					Relay Energy Partners, LLC	DE	NIA	550 Capital, Inc.	Ownership	100.0	SET ESOTSET ESOT	NO	
00000	Sammons Enterprises, Inc. ESOT.	00000	33 - 1236413				Connect18 Energy Holdings, Inc	DE	NIA	Sammons Infrastructure, Inc	Ownership	100.0	SEI ESOT	NO	
00000		00000					F F	55		Connect18 Energy Holdings,		400.0	051 5007	NO	
00000	Sammons Enterprises, Inc. ESOT.	00000					Flagship Energy, LLC.	DE	NIA	Inc	Ownership	100.0	SEI ESOT	NU	
00000	Sammons Enterprises, Inc. ESOT.	00000	81-4744404				Sammons Renewable Energy Holdings, Inc	DE	NIA	Sammons Infrastructure, Inc	Ownership	100.0	SEI ESOT	NO	
00000	Sammons Litterprises, inc. Loui.	00000						DL	N1A	Sammons Renewable Energy	Towner strip	100.0	JL LJU	INO	
00000	Sammons Enterprises, Inc. ESOT.	00000	81-2577924				SRE OpCo, Inc.	DE	NIA	Holdings, Inc.	Ownership.	100.0	SEL ESOT	NO	
00000	ISammons Enterprises, Inc. ESOT.	00000	81-4750081				SRE Solar OpCo, Inc	DE	NIA	SRE OpCo. Inc.	Ownership	100.0	SEI ESOTSEI ESOT	NO	
00000	Sammons Enterprises, Inc. ESOT.	00000	81-4848700				SRE Blocker #1, Inc	DE	NIA	SRE Solar OpCo, Inc	Ownership	100.0	ISEL ESOT	NO	
00000	Sammons Enterprises, Inc. ESOT. Sammons Enterprises, Inc. ESOT. Sammons Enterprises, Inc. ESOT.	00000	82-1592062	[SRE NC Solar, LLC	DE	NIA	SRE Blocker #1, Inc	Ownership	99.5	SEI ESOT	NO	
00000	Sammons Enterprises, Inc. ESUL	00000	82-1592268 46-0605243	[SRE Utility Solar 1, LLC	DE DE.	NIA	SRE NC Solar, LLCSRE Utility Solar 1, LLC	Ownership	100.0	SEI ESOTSEI ESOT	NO	
00000	Sammons Enterprises, Inc. ESOT. Sammons Enterprises, Inc. ESOT.	00000	46 - 0605243	[Heelstone Énergy, LLC Dement Farm, LLC	NC	NIA NIA	Heelstone Energy, LLC	Ownership	100.0	SET ESUT		
00000	Sammons Enterprises, Inc. ESOT.	00000	45-3508121	[Raeford Farm, LLC	NC	NIA	Heelstone Energy, LLC	Ownership	100.0	SET ESOT		
00000	Sammons Enterprises, Inc. ESOT	00000	46-2577874				Duplin Solar II. LLC	NC	I NIA	Heelstone Energy, LLC	Ownership	100.0	SET ESOT	NO.	
00000	Sammons Enterprises, Inc. ESOT. Sammons Enterprises, Inc. ESOT.	00000	46-2514639				North Carolina Solar III, LLC	NC	NIA	Heelstone Energy, LLC	Ownership.	100.0	ISEL ESOT	NO.	
00000	Sammons Enterprises, Inc. ESOT. Sammons Enterprises, Inc. ESOT.	00000	47 - 1308152	[]			Heelstone Energy II. LLC	DE	NIA	SRE Utility Solar 1, LLC	Ownership	100.0	ISEL ESOT	N0	
00000	Sammons Enterprises, Inc. ESOT.	00000	47 - 1605448	[ABV Holdings, LLC	NC	NIA	Heelstone Energy II, LLC	Ownership	100.0	SEI ESOT	NO	
00000	ISammons Enterprises Inc. ESOTI	100000	46-4871374	[Albemarle Solar Center, LLC	NC	NIA	ABV Holdings, LLC	. Ownership	100.0	SEI ESOT	NO	
00000	Sammons Enterprises, Inc. ESOT. Sammons Enterprises, Inc. ESOT. Sammons Enterprises, Inc. ESOT.	00000	90 - 0931096 46 - 4878156				Broadway Solar Center, LLC	NC	N I A	ABV Holdings, LLCABV Holdings, LLC	Ownership Ownership	100.0	SEI ESOTSEI ESOT	NU	
00000	Sammons Enterprises, INC. ESUL	00000	47 - 1868230				Van Slyke Solar Center, LLC Heelstone Energy III, LLC	DE	NIA	SRE Utility Solar 1, LLC	Ownership	100.0	SET ESOT		
00000	Sammons Enterprises, Inc. ESOT	00000	47 - 1933734				SRK Holdings, LLC	NC	NIA	Heelstone Energy III, LLC	Ownership	100.0	ISEL ESOT	NO.	
00000	Sammons Enterprises, Inc. ESOT. Sammons Enterprises, Inc. ESOT.	00000]				Kenansville Solar Farm, LLC	NC	NIA	SRK Holdings. LLC	Ownership.	100.0	ISEI ESOT	NO.	
00000	Sammons Enterprises, Inc. ESOT.	00000	.	ļ			Red Hill Solar Center, LLC	NC	NIA	SRK Holdings, LLC	Ownership	100.0	SET ESOT	N0	
00000	Sammons Enterprises, Inc. ESOT	00000		1			Samarcand Solar Farm, LLC	NC	NIA	SRK Holdings, LLC	Ownership	100.0	SET ESOT	NO	

1	2	3	4	5	6	7	8	9	10	11	12	13	14	15	16
						Name of					Type of Control				
						Securities					(Ownership,				
						Exchange if			Relationship		Board,	If Control is		Is an SCA	
		NAIC				Publicly	Names of		to	5: " 6 : " 11	Management,	Ownership		Filing	
Group		Company	ID Name to a re	Federal RSSD	Oll	Traded (U.S. or	Parent, Subsidiaries Or Affiliates	Domiciliary		Directly Controlled by	Attorney-in-Fact,	Provide	Ultimate Controlling	Required?	
00000	Group Name Sammons Enterprises, Inc. ESOT.	Code	Number 47 - 2396243	KSSD	CIK	International)	Heelstone Energy IV, LLC	Location DE	Entity NIA	(Name of Entity/Person) SRE Utility Solar 1, LLC	Ownership		Entity(ies)/Person(s)	(Yes/No)	
00000	Sammons Enterprises, Inc. ESOT.	00000	47 - 2390243				PV Project Holdings I, LLC	NC	NIA	Heelstone Energy IV, LLC	Ownership	100.0	SET ESOT	NO NO	
00000	Sammons Enterprises, Inc. ESOT.	00000	47 -3070431				BRE NC Solar 1, LLC	NC		PV Project Holdings I, LLC	Ownership	100.0	SET ESOT	NO.	
00000	odililions Enterprises, inc. Eoon	00000					Shelby Randolph Road Solar I.			I Troject horanigs 1, LLo	O#1101 3111 p	1100.0	OL1 L001		
00000	Sammons Enterprises, Inc. ESOT.	00000					LLC	NC	NIA	PV Project Holdings I, LLC	Ownership	100 0	SEI ESOT	NO	
00000	Sammons Enterprises, Inc. ESOT.	00000		1			Lafayette Solar I, LLC	NC	NIA	PV Project Holdings I, LLC	Ownership.	100.0	SET ESOT	NO.	
00000	Sammons Enterprises Inc. ESOT	00000					Rockingham Solar, LLC	NC.		PV Project Holdings I, LLC	Ownership.	100.0	SET ESOT	NO.	
00000	Sammons Enterprises, Inc. ESOT. Sammons Enterprises, Inc. ESOT.	00000					SID Solar I, LLC	NC	NIA	PV Project Holdings I, LLC	Ownership	100.0	SET ESOT	NO	
00000	Sammons Enterprises, Inc. ESOT	00000					York Road Solar I, LLC	NC		PV Project Holdings I, LLC	Ownership	100.0	SET ESOT	NO	
00000	Sammons Enterprises, Inc. ESOT	00000	47 - 2406110				Heelstone Energy V, LLC	DE	N I A	SRE Utility Solar 1, LLC	Ownership	100.0	SEI ESOT	N0	
00000	Sammons Enterprises, Inc. ESOT.	00000	47 - 4256964				PV Project Holdings II, LLC	NC	NIA	Heelstone Energy V, LLC	Ownership	100.0	SET ESOT	N0	
00000	Sammons Enterprises Inc. ESOT	00000					Aspen Solar, LLC	NC	N I A	PV Project Holdings II, LLC	Ownership	100.0	SET ESOT	N0	
00000	Sammons Enterprises, Inc. ESOT. Sammons Enterprises, Inc. ESOT. Sammons Enterprises, Inc. ESOT.	00000		ļ			Balsam Solar, LLC	NC	NIA	PV Project Holdings II, LLC	Ownership	100.0	SEI ESOT	N0	
00000	Sammons Enterprises, Inc. ESOT.	00000		·			Cedar Solar, LLC	NC	N!A	PV Project Holdings II, LLC	Ownership	100.0	SEI ESOT	NO	
00000	Sammons Enterprises, Inc. ESOI	00000					Elm Solar, ĹLC	NC	N! A	PV Project Holdings II, LLC	Ownership	100.0	SEI ESOT	NO	
00000	Sammons Enterprises, Inc. ESOT.	00000	47.0404507				Sweetgum Solar, LLC	NC		PV Project Holdings II, LLC	Ownership	100.0	SEI ESOT	NO	
00000	Sammons Enterprises, Inc. ESOT. Sammons Enterprises, Inc. ESOT.	00000	47 - 2424537 47 - 4326410				Heelstone Energy VI, LLC	DE	NIA	SRE Utility Solar 1, LLC	Ownership	100.0	SEI ESOTSEI ESOT	NU	
00000	Sammons Enterprises, Inc. ESUI	00000	47 -4320410				PV Project Holdings III, LLC	NC	NIA	Heelstone Énergy VI, LLC	Ownership	100.0	SET ESOT	INU	
00000	Sammons Enterprises, Inc. ESOT. Sammons Enterprises, Inc. ESOT.	00000					Morgan Farm, LLCLaurinburg Solar, LLC	NCNC.	NIA NIA	PV Project Holdings III, LLC PV Project Holdings III, LLC	Ownership Ownership	100.0	SET ESOT		
00000	Sammons Enterprises, IIIC. ESUL	00000					Nashville Farms, LLC	NCNC	NIA	PV Project Holdings III, LLC	Ownership	100.0	SET ESOT	NO NO	
00000	Sammons Enterprises, Inc. ESOT. Sammons Enterprises, Inc. ESOT.	00000		1			ESA Newton Grove 1 NC, LLC	NC	NIA	PV Project Holdings III, LLC	Ownership	100.0	SET ESOT	NO	
00000	Sammons Enterprises, Inc. ESOT.	00000					ESA Selma NC 1, LLC	NC	NIA	PV Project Holdings III, LLC	Ownership	100.0	SET ESOT	NO	
00000	Sammons Enterprises Inc ESOT	00000					ESA Smithfield 1 NC, LLC	NC	NIA	PV Project Holdings III, LLC	Ownership.	100.0	SET ESOT	NO.	
00000	Sammons Enterprises, Inc. ESOT. Sammons Enterprises, Inc. ESOT.	00000	47-4419884	1			Heestone Energy VII, LLC.	DE	NIA	SRE Utility Solar 1, LLC	Ownership	100.0	SET ESOT	NO.	
00000	Sammons Enterprises, Inc. ESOT	00000					PV Project Holdings IV, LLC	NC	NIA	Heelstone Energy VII, LLC	Ownership.	100.0	ISET ESOT	NO.	
00000	Sammons Enterprises, Inc. ESOT.	00000					Durham Solar, LLC	NC		PV Project Holdings IV, LLC	Ownership	100.0	SEI ESOT	NO	
00000	Sammons Enterprises, Inc. ESOT.	00000					Innovative Solar 23, LLC	NC	NIA	PV Project Holdings IV, LLC	Ownership	100.0	SET ESOT.	NO	
							Red Toad 1425 A Powatan Road,								
00000	Sammons Enterprises, Inc. ESOT.	00000					LLC	NC	NIA	PV Project Holdings IV, LLC	Ownership	100.0	SEI ESOT	N0	
00000	Sammons Enterprises. Inc. ESOT	00000					ZV Solar 3, LLC	NC		PV Project Holdings IV, LLC	Ownership	100.0	SEI ESOT	N0	
00000	Sammons Enterprises, Inc. ESOT	00000	47 - 4430118				Heelstone Energy VIII, LLC	DE	NIA	SRE Utility Solar 1, LLC	Ownership	100.0	SEI ESOT	N0	
00000	Sammons Enterprises, Inc. ESOT.	00000	47 - 4374596	[PV Project Holdings V, LLC	NC	NIA	Heelstone Energy VIII, LLC	Ownership	100.0	SEI ESOT	N0	
00000	Sammons Enterprises, Inc. ESOT	00000		····			Cornwall Solar Center, LLC	NC		PV Project Holdings V, LLC	Ownership	100.0	SEI ESOT	NO	
00000	Sammons Enterprises, Inc. ESOT.	00000		····			Crestwood Solar Center, LLC	NC	NIA	PV Project Holdings V, LLC	Ownership	1100.0	SEI ESOT	N0	
00000	Commono Enternrisco Inc. FCOT	00000					Harrell's Hill Solar Center,	NC	NII A	DV Draiget Heldings V 110	Ownership	100.0	SEI ESOT	NO.	
00000	Sammons Enterprises, Inc. ESOT. Sammons Enterprises, Inc. ESOT.	00000		·····			LLCHighland Solar Center, LLC	NCNC.	NIA NIA	PV Project Holdings V, LLC	Ownership Ownership	100.0	SET ESUT	NONO	
00000	Sammons Enterprises, IIIC. ESUI	00000					Littlefield Solar Center, LLC Littlefield Solar Center, LLC	NCNC.	NIA NIA	PV Project Holdings V, LLC PV Project Holdings V, LLC	Ownership	100.0	SET ESUT	NO NO	
00000	Sammons Enterprises, Inc. ESOT Sammons Enterprises, Inc. ESOT	00000		1			Heelstone Land Holdings, LLC	DE	NIA	SRE Utility Solar 1, LLC	Ownership	100.0	SET ESOT	NO NO	
00000	Sammons Enterprises, Inc. ESOT.	00000	81-4678378	1			SRE Focalpoint Holdings, Inc	DE	NIA	SRE Solar OpCo, Inc	Ownership		SEI ESOT	N∩	
00000	Sammons Enterprises, Inc. ESOT.	00000	81-4749765				SRE Focalpoint, LLC	DE		SRE Focalpoint Holdings, Inc		99.5	SEI ESOT	NO	
00000	Sammons Enterprises, Inc. ESOT.	00000	81-4738175				SRE Focalpoint Member, LLC	DE	NIA	SRE Focalpoint, LLC	Ownership	100 0	SET ESOT	NO.	
30000	- Commond Enterprised, 1110. E001.						one rearpoint moment, recommend			Sammons Renewable Energy	5				
00000	Sammons Enterprises, Inc. ESOT.	00000	81-4721371				SRE DevCo, Inc.	DE	NIA	Holdings, Inc.	Ownership	100.0	SEI ESOT	NO	
00000	Sammons Enterprises, Inc. ESOT.	00000					SRE Hydro DevCo, Inc.	DE	NIA	SRE DevCo, Inc.	Ownership	100.0	SET ESOT	N0	
00000	Sammons Enterprises, Inc. ESOT	00000	81-4898487				SRE Hydro Canada-1, LLC	DE	NIA	SRE Hydro DevCo, Inc	Ownership	99.5	SEI ESOT	N0	

1	2	3	4	5	6	7	8	9	10	11	12	13	14	15	16
						Name of					Type of Control				
						Securities					(Ownership,				
						Exchange if			Relationship		Board,	If Control is		Is an SCA	
		NAIC				Publicly	Names of		to		Management,	Ownership		Filing	
Group		Company	ID	Federal		Traded (U.S. or	Parent, Subsidiaries	Domiciliary		Directly Controlled by	Attorney-in-Fact,	Provide	Ultimate Controlling		
Code	Group Name	Code	Number	RSSD	CIK	International)	Or Affiliates	Location	Entity	(Name of Entity/Person)	Influence, Other)	Percentage	Entity(ies)/Person(s)	(Yes/No)	*
00000		00000					Sammons Renewable Energy Canada	0.111		005 11 1 0 1 4 110		400.0	051 5007		
00000	Sammons Enterprises, Inc. ESOT.	00000					Holdings Inc	CAN	NIA	SRE Hydro Canada-1, LLC	Ownership	100.0	SEI ESOT	NU	
00000	0	00000					ODE Harley Oracide Orac	041	NII A	Sammons Renewable Energy	0	400.0	051 5007	NO	
00000	Sammons Enterprises, Inc. ESOT.	00000					SRE Hydro Canada Corp	CAN	NIA	Canada Holdings Inc.	Ownership	100.0	SEI ESOT		
00000	Commono Enterprises Inc. FCOT	00000					SRE Hydro Canada General Services Ltd.	CAN	NILA	CDE Hydro Conodo Corn	Ownership	100.0	SEI ESOT	NO	
00000	Sammons Enterprises, Inc. ESOT. Sammons Enterprises, Inc. ESOT.	00000					Clemina Hydro Power LP	CAN	NIA NIA	SRE Hydro Canada Corp SRE Hydro Canada Corp	Ownership	100.0	SET ESOT	INO	
00000	Sammons Enterprises, Inc. ESOT.	00000					Clemina Hydro Power GP Ltd	CAN	NIA	SRE Hydro Canada Corp	Ownership	100 0	SET ESOT	NO	
00000	Sammons Enterprises, Inc. ESOT.	00000					Clemina Hydro Power LP	CAN	NIA	Clemina Hydro Power GP Ltd	Ownership	100.0	SET ESOT	NO.	
00000	Sammons Enterprises, Inc. ESOT.	00000					Serpentine Hydro Power LP	CAN		SRE Hydro Canada Corp	Ownership	99 0	SET ESOT	NO.	
00000	Sammons Enterprises, Inc. ESOT.	00000					Serpentine Hydro Power GP Ltd	CAN	NIA	SRE Hydro Canada Corp	Ownership	100.0	SET ESOT	NO.	
00000	daminorio Errerpi 1903, 1110. E001.						l corporating right of one of the		1	Serpentine Hydro Power GP	о и пот оттр		001 001		
00000	Sammons Enterprises, Inc. ESOT.	00000					Serpentine Hydro Power LP	CAN	NIA	Ltd	Ownership		SEI ESOT	NO	
00000	Sammons Enterprises, Inc. ESOT.	00000					Columbia Mountains Power LP	CAN	NIA	SRE Hydro Canada Corp	Ownership.	99.0	SET ESOT	NO	
							Columbia Mountains Power GP								
00000	Sammons Enterprises, Inc. ESOT.	00000		J			Ltd.	CAN	NIA	SRE Hydro Canada Corp	Ownership.	100.0	SET ESOT	NO	
	' '									Columbia Mountains Power GP					
00000	Sammons Enterprises, Inc. ESOT.	00000					Columbia Mountains Power LP	CAN	NIA	Ltd.	Ownership		SEI ESOT	N0	
00000	Sammons Enterprises, Inc. ESOT.	00000					English Hydro Power GP Ltd	CAN	NIA	SRE Hydro Canada Corp	Ownership	100.0	SET ESOT	NO	
00000	Sammons Enterprises Inc FSOT	000000					English Hýdro Power LP	CAN	NIA	English Hydro Power GP Ltd	Ownership		SEI ESOT	NO	
00000	Sammons Enterprises, Inc. ESOT. Sammons Enterprises, Inc. ESOT. Sammons Enterprises, Inc. ESOT.	00000					English Hydro Power LP	CAN	NIA	Columbia Mountains Power LP	Ownership	99.0	SET ESOT	NO	
00000	Sammons Enterprises, Inc. ESOT.	00000					SRE Wind OpCo Inc.	DE		SRE OpCo, Inc.	Ownership	100.0	SEI ESOT	N0	
00000	Sammons Enterprises, Inc. ESOI.	000008	31-4849495				SRE Blocker #2, Inc	DE	NIA	SRE Wind OpCo, Inc.	Ownership	100.0	SEI ESOT	NO	
00000	Sammons Enterprises, Inc. ESOT.	000008	32-3652046				SRE Midway LLC.	DE	NIA	SRE Blocker #2, Inc	Ownership	99.5	SEI ESOT	NO	
00000	Sammons Enterprises, Inc. ESOT.	0000008	32-3637701				SRE Midway HoldCo LLC	DE	NIA	SRE Midway LLC	Ownership	100.0	SEI ESOT	NU	
00000	Sammons Enterprises, Inc. ESOT.	00000	32-3625836				SRE Midway Member LLC	DE		SRE Midway HoldCo LLCSRE Midway Member LLC	Ownership	100.0	SEI ESOT	NU	
00000	Sammons Enterprises, Inc. ESOT. Sammons Enterprises, Inc. ESOT.	00000	32 - 3625836 31 - 4858288				Midway Wind, LLC SRE Blocker #3, Inc	DE DE	NIA NIA	SRE Wind OpCo, Inc	Ownership	100.0	SET ESOT	INU	
00000	Sammons Enterprises, Inc. ESOT.	00000	33 - 2182362				SRE Rio Bravo, LLC	DE DE	NIA	SRE Blocker #3, Inc	Ownership Ownership	100.0	SET ESOT	INO	
00000	Sammons Enterprises, Inc. ESOT.	00000	00-2102302				Rio Bravo Wind Renewables. LLC	DE	NIA	SRE Rio Bravo, LLC	Ownership	100 0	SET ESOT	INO	
00000	Joannions Enterprises, Inc. 2001.	00000					INTO DIAVO #THO Nelle#ables, LLC	DL		Rio Bravo Wind Renewables.	Owner sirrp	100.0	JOL 1 LOUI		
00000	Sammons Enterprises, Inc. ESOT	00000 3	37 - 1895548				Rio Bravo Wind Capital, LLC	DE	NIA	LLC	Ownership.	100 0	SEI ESOT	NO	
00000	Sammons Enterprises, Inc. ESOT.		37 10000-10				Rio Bravo Wind Holdings, LLC	DE	NIA	Rio Bravo Wind Capital, LLC	Ownership	100.0	SET ESOT	NO.	
00000	Sammons Enterprises, Inc. ESOT	00000	47 - 4551073				Rio Bravo Windpower. LLC	DE		Rio Bravo Wind Holdings, LLC		100.0	SET ESOT	NO.	
							, , , , , , , , , , , , , , , , , , , ,			Sammons Renewable Energy					
00000	Sammons Enterprises, Inc. ESOT.	00000	81-4858370				SRE Blocker #4, Inc	DE	NIA	Holdings, Inc	Ownership	100.0	SET ESOT	NO	
İ	, , ,	i i					, , , , , , , , , , , , , , , , , , , ,			Consolidated Investment					
00000	Sammons Enterprises, Inc. ESOT.	000004	45-2838232				Sammons Equity Alliance, Inc	DE	NIA	Services, Inc.	Ownership	100.0	SEI ESOT	NO	
00000	Sammons Enterprises, Inc. ESOT	00000 7	75-1152016				Sammons Capital, Inc.	DE	NIA	Sammons Equity Alliance, Inc.	Ownership	100 0	SEL ESOT	N0	
00000	Sammons Enterprises, Inc. ESOT	00000 2	26 - 0460383				Enterhealth, LLC	TX	NIA	Sammons Capital, Inc	Ownership	21.3	SET ESOT.	NO	
00000	Sammons Enterprises, Inc. ESOT	00000					Nextgen Re Holdings, LLC	DE	N I A	Sammons Capital, Inc	Ownership	100.0	SEI ESOT	NO	
00000	Sammons Enterprises Inc FSOT	00000					Neworld Energy Investor LLC	DE	NIA	Nextgen Re Holdings, LLC	Ownership	90.0	SEI ESOT	NO	
00000	Sammons Enterprises, Inc. ESOT.	000008	35-3504425				Neworld.Energy Holdings, LLC	DE	NIA	Nextgen Re Holdings, LLC	Ownership	25.0	SEI ESOT	N0	
00000	Sammons Enterprises, Inc. ESOT.	000008	35-3504425				Neworld.Energy Holdings, LLC	DE		Gerrity Holdings LLC	Ownership	3.0	SEI ESOT	N0	
00000	Sammons Enterprises, Inc. ESOT.	00000	84-2082139				Neworld.Energy_LLC	NV	N I A	Neworld.Energy Holdings, LLC	Ownership	100.0	SEI ESOT	N0	
00000	Sammons Enterprises, Inc. ESOT.	00000	75 - 2879653				Sammons Power Development, Inc	DE	NIA	Sammons Equity Alliance, Inc.	Ownership	100.0	SEI ESOT	N0	
00000	Commono Entornaissa Las 5007	00000	70 1106010				Ottor Inc	OIA	NI A	Sammons Power Development,	Ownershi-	400.0	CEL FOOT	N/O	
00000	Sammons Enterprises, Inc. ESOT.	UUUUU /	73-1186819				Otter, Inc.	OK	NIA	Inc.	Ownership	1	SEI ESOT	NU	

1	2	3	4	5	6	7	8	9	10	11	12	13	14	15	16
						Name of					Type of Control				
						Securities			Relationship		(Ownership, Board.	If Control is		Is an SCA	
		NAIC				Exchange if Publicly	Names of		to		Management,	Ownership		Filing	
Group		Company	ID	Federal		Traded (U.S. or	Parent, Subsidiaries	Domiciliary		Directly Controlled by	Attorney-in-Fact,	Provide	Ultimate Controlling	Required?	
Code	Group Name	Code	Number	RSSD	CIK	International)	Or Affiliates	Location	Entity	(Name of Entity/Person)	Influence, Other)		Entity(ies)/Person(s)		*
					-	,			<u> </u>	Sammons Power Development,	, - ,				
00000	Sammons Enterprises, Inc. ESOT.	00000	75-2880167				Gila Bend Power Partners, LLC	DE	NIA	Inc.	Ownership	100.0	SEI ESOT	N0	
00000	Sammons Enterprises, Inc. ESOT.	00000	81-1190748				PR Holdings Inc.	DE	NIA	Sammons Equity Alliance, Inc.	Ownership	100.0	SEI ESOT.	NO	
00000	Sammons Enterprises, Inc. ESOT.	00000	46-3173187				Pathfinder Ranches, LLC	WY	NIA	PR Holdings Inc.	.Ownership	100.0	SEI ESOT	NO	
00000	0	00000	40 0470407				Sweetwater River Conservancy,	WY WY	NII A	Dath Cada a Basakaa 110	O	400.0	SEI ESOT	NO	
00000	. Sammons Enterprises, Inc. ESOT.	00000	46-3173187				Sweetwater River Conservancy	WY	N I A	Pathfinder Ranches, LLC	Ownership	100.0	SET ESUI	NU	
							Greater Sage-Grouse Habitat			Sweetwater River Conservancy.					
00000	Sammons Enterprises, Inc. ESOT	00000	47 - 1868169				Bank. LLC	WY	NIA	IIC	Ownership	100 0	SEI ESOT.	NO	
00000							Sweetwater River Conservancy			Sweetwater River Conservancy,			021 2001		
00000	Sammons Enterprises, Inc. ESOT.	00000	47 - 1894969				Bald and Golden Eagle Bank, LLC.	WY	NIA	LLC	Ownership	100.0	SET ESOT	NO	
	·						Sweetwater River Conservancy			Sweetwater River Conservancy,					
00000	. Sammons Enterprises, Inc. ESOT.	00000	47 - 1832295				Wetland Mitigation Bank, LLĆ	WY	N I A	LLC	Ownership	100.0	SEI ESOT	N0	
00000		00000					D 116: 1 D: D 1 110	WA		Pathfinder Land and Ranch		400.0	051 5007	l No	
00000	Sammons Enterprises, Inc. ESOT.	00000					Pathfinder Bison Bend, LLC	WY	NIA	Management, LLC	Ownership	100.0	SEI ESOT	NU	
00000	Sammons Enterprises, Inc. ESOT	00000					Pathfinder Buzzard Bird Ranch,	WY	NIA	Pathfinder Land and Ranch Management, LLC	Ownership.	100.0	SEI ESOT	NO	
00000	Joannillons Litterprises, Inc. Loui.	00000					Pathfinder Cardwell Access		N I A	Pathfinder Land and Ranch	. Ownerstrip	100.0	JULI LOUI		
00000	Sammons Enterprises, Inc. ESOT.	00000					Ranch. LLC.	WY	NIA	Management, LLC	Ownership	100 0	SEI ESOT	NO	
00000	Cammono Enterprisos, me. 2001.	00000					Harristry EEG.			Pathfinder Land and Ranch	0 11101 O111 p				
00000	Sammons Enterprises, Inc. ESOT.	00000					Pathfinder Cardwell Ranch, LLC	WY	NIA	Management, LLC	Ownership	100.0	SEI ESOT	NO	
	·									Pathfinder Land and Ranch	,				
00000	Sammons Enterprises, Inc. ESOT.	00000					Pathfinder Dumbell Ranch, LLC	WY	NIA	Management, LLC	.Ownership	100.0	SEI ESOT	N0	
00000	0	00000					Pathfinder Miracle Mile Ranch,	l wy		Pathfinder Land and Ranch	0	400.0	051 5007	NO	
00000	Sammons Enterprises, Inc. ESOT.	00000					LLCPathfinder Ranch.	WY	NIA	Management, LLCPathfinder Land and Ranch	Ownership	100.0	SEI ESOT	NU	
00000	Sammons Enterprises, Inc. ESOT.	00000					IIIC	WY	NIA	Management, LLC		100.0	SEI ESOT	NO	
00000	Joannions Enterprises, Inc. Edoi.	00000								Pathfinder Land and Ranch	. Owner sirrp	100.0	JULI LOUI		
00000	Sammons Enterprises, Inc. ESOT.	00000					Pathfinder Perkins Ranch, LLC	WY	NIA	Management, LLC	Ownership	100.0	SEI ESOT	NO	
	,						1			Pathfinder Land and Ranch					
00000	Sammons Enterprises, Inc. ESOT.	00000					Pathfinder Sand Creek, LLC	WY	NIA	Management, LLC	Ownership	100.0	SEI ESOT	NO	
							Pathfinder Stewart Creek Ranch,			Pathfinder Land and Ranch					
00000	Sammons Enterprises, Inc. ESOT.	00000					LLC	WY	NIA	Management, LLC	Ownership	100.0	SEI ESOT	NO	
00000	.Sammons Enterprises, Inc. ESOT.	00000					Pathfinder Sun Ranch, LLC	WY WY	NIA	Pathfinder Land and Ranch	Ownership	100.0	SEI ESOT	NIO	
00000	Joannions Enterprises, Inc. ESUL	00000					Fathi Huel oull Kallell, LLG	N T	N I A	Pathfinder Land and Ranch	. ownersiiip	100.0	JULI EUUI	INU	
00000	Sammons Enterprises, Inc. ESOT.	00000					Pathfinder Two Iron Ranch, LLC	WY	NIA	Management. LLC	Ownership	100 0	SEI ESOT	NU	
30000							Pathfinder Land and Ranch			and a golden to the control of the c	,				
00000	Sammons Enterprises, Inc. ESOT.	00000	90-0879029				Management, LLC	WY	NIA	Pathfinder Ranches, LLC	Ownership	100.0	SEI ESOT	N0	
							Beulah Belle Grazing		1				1		
00000	Sammons Enterprises, Inc. ESOT.	00000		.			Association, LLC	WY	N I A	Pathfinder Dumbell Ranch, LLC	Ownership	100.0	SEI ESOT	N0	
00000	0	00000					Two Crosses Grazing	jus.		Pathfinder Buzzard Bird	0	05.0	051 5007		
00000	.Sammons Enterprises, Inc. ESOT.	00000		-			Association, LLC	WY	N I A	Ranch, LLCPathfinder Ranch.	Ownership	25.0	SEI ESOT	NU	
00000	Sammons Enterprises, Inc. ESOT.	00000					Two Crosses Grazing Association, LLC	WY	NIA	Pathfinder Pathfinder Kanch,	Ownership.	25.0	SEI ESOT	NO	
00000	. Joannions Enterprises, IIIC. ESUL	00000					Two Crosses Grazing	···········	N I / /	Pathfinder Miracle Mile	. Owner 2111h	23.0	OLI LOUI	INU	
00000	Sammons Enterprises, Inc. ESOT	00000					Association, LLC	WY	NIA	Ranch. LLC	Ownership	25 0	SEI ESOT	NO	
							,			,					

1																
Secretary Process Pr	1	2	3	4	5	6	7	8	9	10	11		13	14	15	16
Column																
Code Compo Name																
Concess Concess Number Concess Const Number Const Registration Const Registration Registr											1					
Code Code Number Code Number R650 Cit International Or Affiliates Location Code Cod	Craun			ID	Fodoral				Damiellan		Directly Controlled by			I Iltimata Cantrallina		
Number State Sta		Group Name				CIK										*
Semons Enterprises, Inc. EST, 0000 Semons En	Code	Group Name	Code	Number	ROOD	OIIC	international)		Location	Littly	(Name of Entity/Ferson)	milderice, Other)	reicentage	Littity(les)/i erson(s)	(163/140)	
Modes Rife Figures No. EST Modes Rife Figures No. EST	00000	Sammons Enterprises, Inc. ESOT	00000						WY	NIA	Pathfinder Sand Creek, LLC	Ownership	25.0	SEL ESOT	NO	
Samous Enterprises, Inc., EST 0000								Wooden Rifle Grazing								
Secret Enterprises, Inc. 801 0000 Services Enterprises, Inc. 801 0000 Servic	00000	Sammons Enterprises, Inc. ESOT.	00000						WY	NIA		Ownership	20.0	SET ESOT	NO	
Name Section Committee Section Committee C												·				
Samons Enterprises, Inc. EST, 00000 Seriors State Serior S	00000	Sammons Enterprises, Inc. ESOT.	00000						WY	NIA	Pathfinder Bison Bend, LLC	Ownership	20.0	SET ESOT	NO	
Association LC	00000	Sammons Enterprises, Inc. ESOT.	00000						WY	NIA		Ownership	20.0	SET ESOT	NO	
Bootom Rife Fazing Bootom Rife Fazing Bootom Rife Fazing Path finder 7to Iron Ranch, ILC Borership 20.0 Sel ES07 NO	00000	Common Enternalist Los 5007	00000						W/V	NI A		Owner mele i :	00.0	051 5007	N/A	
Association LLC W NIA LLC W NIA LLC W NIA Replication LLC Section LLC NIA Replication LL	00000	Sammons Enterprises, Inc. ESUL	00000		-{					N I A		ownersnip	ZU.U	DE 1 ESUI	NU	
Stream Control Stream Co	00000	Sammons Enterprises Inc. FOOT	00000						WV	NITA		Ownerchin	20.0	SEL EGOT	NIO	
Samons Enterprises, Inc. EST 00000 Samons Enterpris	00000	Daminons Enterprises, Inc. ESUL								N I A	LLU	Ownersinp	∠∪.∪	OLI EOUI	NU	
Stewart Creek Grazing Namous Enterprises, Inc. ESST 00000 Assessment Stewart Creek Grazing Namous Enterprises, Inc. ESST 00000 A5-2093956 Compating LLC DE NIA Compating Capital, Inc. Ownership 100 0 SE ESST No 000000 Samous Enterprises, Inc. ESST 000000 A5-2093956 Compating LLC DE NIA Compating Capital, Inc. Ownership 100 0 SE ESST No 0000000 Compating Capital, Inc. Ownership 100 0 SE ESST No 0000000 Compating Capital, Inc. Ownership 100 0 SE ESST No 00000000000000000000000000000000	00000	Sammons Enterprises Inc ESOT	00000						w∨	NIA	Pathfinder Sun Ranch IIC	Ownershin	50.0	SEL ESOT	NO	
	00000	Joannons Enterprises, Inc. Loui.			1					1	Pathfinder Stewart Creek	οπιιστοιτιμ		OL1 L001	INU	
Compart Capital Inc. DE NIA Compart Capital Inc. DE NIA Compart Capital Inc. DE NIA Compart Capital Inc. De NIA Compart De De De De De De De D	00000	Sammons Enterprises Inc FSOT	00000						WY	NIA		Ownership	50.0	SEL ESOT	NO	
Compart of Capital Inc. DE NIA Services Inc. Divership 100.0 SE EST NO	00000	Cammons 211(0) p. 1000 ; 1110 1 200 ;										0		021 2001		
Comparing Enterprises Inc. ESTI 000000 46-2093695. CCE Funding LtC. DE NIA Comparing Capital Inc. Ownership 100 OSE ESTI NO 000000 Sammons Enterprises Inc. ESTI 000000 CCI Horizon LtC. DE NIA Comparing Capital Inc. Ownership 100 OSE ESTI NO 000000 CCI Horizon LtC. DE NIA Comparing Capital Inc. Ownership 100 OSE ESTI NO 000000 CCI Horizon LtC. DE NIA Comparing Capital Inc. Ownership 100 OSE ESTI NO 000000 CCI Horizon LtC. DE NIA CCI Horizon LtC. Ownership 100 OSE ESTI NO 000000 CCI Harial Hobdings LtC. DE NIA CCI Horizon LtC. Ownership 100 OSE ESTI NO 000000 CCI Harial Hobdings LtC. DE NIA CCI Horizon LtC. Ownership 100 OSE ESTI NO 000000 CCI Harial Hobdings LtC. DE NIA CCI Horizon LtC. Ownership 100 OSE ESTI NO 000000 CCI Harial Hobdings LtC. DE NIA CCI Horizon LtC. Ownership 100 OSE ESTI NO 000000 CCI Harial Hobdings LtC. DE NIA CCI Horizon LtC. Ownership 100 OSE ESTI NO 000000 CCI Harial Hobdings LtC. DE NIA CCI Horizon LtC. Ownership 100 OSE ESTI NO 000000 CCI Harial Hobdings LtC. DE NIA CCI Horizon LtC. Ownership 100 OSE ESTI NO 000000 CCI Harial Hobdings LtC. DE NIA CCI Horizon LtC. Ownership 100 OSE ESTI NO 000000 CCI Harial Hobdings LtC. DE NIA CCI Horizon LtC. Ownership 100 OSE ESTI NO 000000 CCI Harial Hobdings LtC. DE NIA CCI Horizon LtC. Ownership 100 OSE ESTI NO 000000 CCI Harial Hobdings LtC. DE NIA CCI Horizon LtC. Ownership 100 OSE ESTI NO 000000 CCI Harial Hobdings LtC. DE NIA CCI Horizon LtC. Ownership 100 OSE ESTI NO 000000 Commons Enterprises Inc. ESTI CCI Horizon LtC. Ownership 100 Ownership 100 Ownership 100 Ownership 100 Ownership 100 Ownership	00000	Sammons Enterprises, Inc. ESOT.	00000	75-2178848	.			Compatriot Capital, Inc.	DE	NIA		Ownership	100.0	SET ESOT	NO.	
CC1 Manager LLC DE NIA Compatriot Capital, Inc. Ownership 100 0 SEI ESST NO O00000. Samons Enterprises, Inc. ESST 00000 CC1 Industrial Holdings LLC DE NIA Compatriot Capital, Inc. Ownership 100 0 SEI ESST NO O00000 CC1 Industrial Holdings LLC DE NIA CC1 Horizon LLC Ownership 100 0 SEI ESST NO O00000 CC1 Industrial Holdings LLC DE NIA CC1 Horizon LLC Ownership 100 0 SEI ESST NO O00000 CC1 Metholdings LLC DE NIA CC1 Horizon LLC Ownership 100 0 SEI ESST NO O00000 CC1 Retail Holdings LLC DE NIA CC1 Horizon LLC Ownership 100 0 SEI ESST NO O00000 CC1 Retail Holdings LLC DE NIA CC1 Horizon LLC Ownership 100 0 SEI ESST NO O00000 CC1 Retail Holdings LLC DE NIA CC1 Horizon LLC Ownership 100 0 SEI ESST NO O00000 CC1 Retail Holdings LLC DE NIA CC1 Horizon LLC Ownership 100 0 SEI ESST NO O00000 CC1 Retail Holdings LLC DE NIA CC1 Horizon LLC Ownership 100 0 SEI ESST NO O00000 CC1 Retail Holdings LLC DE NIA CC2 Retail Holdings LLC Ownership 25 0 SEI ESST NO O00000 CC1 Retail Holdings LLC DE NIA CC2 Retail Holdings LLC Ownership 25 0 SEI ESST NO O00000 CC1 Retail Holdings LLC DE NIA CC2 Retail Holdings LLC Ownership 25 0 SEI ESST NO O00000 CC1 Retail Holdings LLC DE NIA CC2 Retail Holdings LLC Ownership 25 0 SEI ESST NO O000000 CC1 Retail Holdings LLC DE NIA CC2 Retail Holdings LLC Ownership 25 0 SEI ESST NO O0000000000000000000000000000000		Sammons Enterprises, Inc. ESOT.	000004	46 - 2093595				CCE Funding LLC		NIA	Compatriot Capital, Inc	Ownership	100.0	SET ESOT	NO	
DODOD Samons Enterprises, Inc. ESDT DODOD CC Industrial Holdings LLC DE NIA CC Horizon LLC Ownership 100 0 SE ESDT NO 00000 Samons Enterprises, Inc. ESDT DODOD SE ESDT NO 00000 Sel ESDT NO 000000 Sel ESDT NO 000000	00000	Sammons Enterprises, Inc. ESOT	00000					CCI Manager LLC		NIA	Compatriot Capital, Inc	Ownership	100.0	SEL ESOT	NO	
DODOD Samons Enterprises, Inc. ESST 00000 DODOD DODO		Sammons Enterprises, Inc. ESOT.	00000							NIA	Compatriot Capital, Inc		100.0	SET ESOT	NO	
DODOOD Sammors Enterprises; Inc. ESOT, 00000 CP. Retail Holdings LLC DE, NIA. CCI Horizon LLC, Ownership. 100.0 SEI ESOT NO		Sammons Enterprises, Inc. ESOT.	00000										100.0	SET ESOT	NO	
		Sammons Enterprises, Inc. ESOI.	00000					CCI MF Holdings LLC					100.0	SE ES0	NO	
D0000 Sammons Enterprises, Inc. ESOT D0000 87-1439939 EEESOT NO NO Rock Real Estate JV NO NO Rock Real Estate JV NO NO Rock Real Estate JV NO NO Rock Real Estate JV NO Rock Real Estate JV NO Rock Real Estate JV NO Rock Real Estate JV NO Rock Real Estate JV REIT LLC DESTITE CON NO NO NO NO NO NO NO		Sammons Enterprises, Inc. ESUL	00000										100.0	SET ESOT	NO	
No		Sammons Enterprises, Inc. ESUL	00000	07 1070071						NIA	Compatriot Capital, Inc				NU	
D00000 Sammons Enterprises, Inc. ESOT D00000 87-1439939 D00000 87-1439939 D00000 87-1439939 D00000 87-1439939 D00000 87-1439939 D00000 87-1439939 D00000 87-1439939 D00000 87-1439939 D00000 87-1439939 D00000 87-1439939 D00000 87-1439939 D00000 87-1439939 D00000 87-1439939 D00000 87-1439939 D00000 87-1439939 D00000 87-1439939 D00000 87-1439939 D00000 87-1439939 D000000 87-1439939 D00000 R000000 R0000000 R000000000	00000	Sammons Enterprises, Inc. ESUI.	00000	07 - 12/99/ 1				KDC Real Fatate IV I	D⊏	N I A	kz beveropilient, LLG	ownership	23.0	DE1 E001	INU	
NOC Real Estate JV General DE NIA NOC	00000	Sammons Enterprises Inc ESAT	00000	97 1/20020					DE	NIIA	K2 Dovolopment IIC	Ownerchin	25.0	SET EGUT	NO	
DOUDOO Sammons Enterprises Inc. ESOT DOUDOO S7-1437210. Partner LP DE NIA K2 Development LLC Ownership 48.5 SE LESOT NO	00000	Janimons Litterprises, Inc. Loui.	00000	07 - 1409909	-			KDC Real Estate IV I General		N 1 A	Kz beveropilient, LLG	Owner Sirrp	ZJ.U	OLI LOUI	INO	
No. No.	00000	Sammons Enterprises Inc ESOT	00000 8	87 - 1437210					DF	NIA	K2 Development IIC	Ownershin	48.5	SEL ESOT	NO.	
DOUDDOOR Sammons Enterprises, Inc. ESDT DOUDDOOR R7-14372710 Partner LP DE NIA Controlling GP LLC Management SEI ESDT NO NO MOC Real Estate JV LP DE NIA Controlling GP LLC Management SEI ESDT NO NO Moc Real Estate JV LP DE NIA KDC Real Estate JV General Ownership A8.4 SEI ESDT NO NO Moc Real Estate JV LP DE NIA KDC Real Estate JV General Ownership A8.4 SEI ESDT NO NO Moc Real Estate JV LP DE NIA KDC Real Estate JV General Ownership A8.4 SEI ESDT NO NO Moc Real Estate JV REIT LLC DE NIA Controlling GP LLC Management SEI ESDT NO Moc Real Estate JV General Ownership A8.4 SEI ESDT NO NO Moc Real Estate JV REIT LLC DE NIA Moc Real Estate JV General Ownership A8.4 SEI ESDT NO Ownership A8.4		·								1			1			
00000 Sammons Enterprises, Inc. ESOT. 00000 87-1418252 KDC Real Estate JV LP. DE NIA K2 Development, LLC. Ownership. 48.4 SEI ESOT. NO NO NO NO NO NO NO N	00000	Sammons Enterprises, Inc. ESOT.	000008		.			Partner LP		NIA		Management		SEI ESOT	NO	
No No No No No No No No		Sammons Enterprises, Inc. ESOT.	00000					KDC Real Estate JV I LP	DE	NIA	K2 Development, LLC	Ownership	48.4	SET ESOT	N0	
No No No No No No No No																
00000 Sammons Enterprises, Inc. ESOT 00000 87-1438399 Manager LLC DE NIA K2 Development, LLC Ownership 25.0 SEI ESOT NO NO SEI ESOT NO Ownership 25.0 SEI E	00000	Sammons Enterprises, Inc. ESOT.	000008	87 - 1418252					DE	NIA	Partner LP	Ownership	0.2	SEI ESOT	NO	
00000 Sammons Enterprises, Inc. ESOT, 00000 87-1435970 KDC Real Estate JV REIT LLC DE NIA KDC Real Estate JV LP. Ownership. 100.0 SEI ESOT. NO NO NO NO NO NO NO N											luo B			051 5007		
No No No No No No No No		Sammons Enterprises, Inc. ESOT.	00000					Manager LLC		NIA	K2 Development, LLC		25.0	SEL ESOL	NO	
00000. Sammons Enterprises, Inc. ESOT. 00000. 87-1435970. KDC Real Estate JV REIT LLC. DE. NIA. Manager LLC. Management. SEI ESOT. NO 00000. Sammons Enterprises, Inc. ESOT. 00000. Sammons Enterprises, Inc. ESOT. 00000. DE. NIA. KDC Real Estate JV REIT LLC. Ownership. 100.0 SEI ESOT. NO 00000. Sammons Enterprises, Inc. ESOT. 00000. DE. NIA. CCI Industrial Holdings LLC. Ownership. 100.0 SEI ESOT. NO 00000. Sammons Enterprises, Inc. ESOT. 00000. 93-3760583. KDC OEDC Investments One LP. TX. NIA. CCI Industrial Holdings LLC. Ownership. 75.0 SEI ESOT. NO 00000. Sammons Enterprises, Inc. ESOT. 00000. 81-2775585. CCI Residential LLC. DE. NIA. Compatriot Capital, Inc. Ownership. 100.0 SEI ESOT. NO 00000. Sammons Enterprises, Inc. ESOT. 00000. 83-4414103. Albion Residential LLC. DE. NIA. CCI Residential LLC. Ownership	00000	Sammons Enterprises, Inc. ESOL	00000	87 - 14359/0	-[KUU Keal Estate JV KEII LLC	DE	NIA	KUC Keal Estate JV I LP	Ownership	100.0	SET ESUI	N0	
No No No No No No No No	00000	Commons Enterprises Inc FOOT	00000	07 1/25070				VDC Pool Estato IV I PETT IIC	DE	NIIA		Managamant		CEL ECOT	NO.	
00000. Sammons Enterprises, Inc. ESOT. 00000. SEI ESOT. NO 00000. Sammons Enterprises, Inc. ESOT. 00000. SEI ESOT. NO 00000. Sammons Enterprises, Inc. ESOT. 00000. SEI ESOT. NO 00000. Sammons Enterprises, Inc. ESOT. 00000. 93-3760583. KDC 0EDC Investments One LP. TX. NIA. CI Industrial Holdings LLC. Ownership. 75.0 SEI ESOT. NO 00000. Sammons Enterprises, Inc. ESOT. 00000. 81-2775585. CCI Residential LLC. DE. NIA. COMpatriot Capital, Inc. Ownership. 100.0 SEI ESOT. NO 00000. Sammons Enterprises, Inc. ESOT. 00000. 83-4414103. Albion Residential LLC. DE. NIA. CCI Residential LLC. Ownership. 100.0 SEI ESOT. NO	00000	Janimons Enterprises, Inc. ESUL	00000	UI • 14309/U	-[⊐ע	NIA	manayer LLC	ımanayenent		OLI EOUI	IVU	
00000 Sammons Enterprises, Inc. ESOT 00000 Sammons Enterprises, Inc. ESOT 00000 93-3760583 Sammons Enterprises, Inc. ESOT 00000 93-3760583 Sammons Enterprises, Inc. ESOT 00000 81-2775585 CCI Residential LLC DE NIA Compatriot Capital, Inc. 00000 Sammons Enterprises, Inc. ESOT 00000 83-4414103 Albion Residential LLC DE NIA CCI Residential LLC 00000 00000 Sammons Enterprises, Inc. ESOT 00000 83-4414103 Albion Residential LLC DE NIA CCI Residential LLC 000000 Series 0000000 Series 00000000 Series 0000000000 Series 00000000000 Series 00000000000000000000000000000000000	00000	Sammons Enterprises Inc ESAT	00000						DE	NIA	KDC Real Estate IV REIT IC	Ownershin	100.0	SEL ESOT	NO	
00000. Sammons Enterprises, Inc. ESOT. 00000. Investor LLC. DE. NIA. CCI Industrial Holdings LLC. Ownership. 100.0 SEI ESOT. NO 00000. Sammons Enterprises, Inc. ESOT. 00000. 93-3760583. KDC 0EDC Investments One LP. TX. NIA. Investor LLC. Ownership. 75.0 SEI ESOT. NO 00000. Sammons Enterprises, Inc. ESOT. 00000. 81-2775585. CCI Residential LLC. DE. NIA. Compatriot Capital, Inc. Ownership. 100.0 SEI ESOT. NO 00000. Sammons Enterprises, Inc. ESOT. 00000. 83-4414103. Albion Residential LLC. DE. NIA. CCI Residential LLC. Ownership. 100.0 SEI ESOT. NO	00000	Joannions Litterprises, IIIC. Loui.			1					N1/^	INDU NOOT ESTATE OF TIME!! EEO.	O#1101 3111 P		OL 1 LOUI	NU	
00000 Sammons Enterprises Inc. ESOT. 00000 93-3760583 KDC 0EDC Investments One LP TX NIA Investor LLC 00000 Sammons Enterprises Inc. ESOT. 00000 81-2775585 CCI Residential LLC DE NIA CCI Residential LLC 0wnership 100.0 SEI ESOT NO 00000 Sammons Enterprises Inc. ESOT. 00000 83-4414103 Albion Residential LLC DE NIA CCI Residential LLC 0wnership 100.0 SEI ESOT NO 00000 SEI ESOT NO 00000 SEI ESOT NO 00000 SEI ESOT NO 00000 SEI ESOT NO 00000 SEI ESOT NO 00000 SEI ESOT NO 00000 SEI ESOT NO 00000 SEI ESOT NO 00000 SEI ESOT NO 00000 SEI ESOT NO 00000 SEI ESOT NO 00000 SEI ESOT NO 00000 SEI ESOT NO 00000 SEI ESOT NO 00000 SEI ESOT NO 00000 SEI ESOT NO 00000 SEI ESOT NO 00000 SEI ESOT NO 000000 SEI ESOT NO 000000000 SEI ESOT NO 00000000000000000000000000000000	00000	Sammons Enterprises Inc FSOT	00000						DF	NIA	CCI Industrial Holdings LLC	Ownership	100 0	SEL ESOT	NO	
00000. Sammons Enterprises, Inc. ESOT, 00000. 93-3760583. KDC 0EDC Investments One LP TX. NIA Investor LLC. Ownership. 75.0 SEI ESOT. NO 00000. Sammons Enterprises, Inc. ESOT, 00000. 81-2775585. CCI Residential LLC. DE. NIA Compatriot Capital, Inc. Ownership. 100.0 SEI ESOT. NO 00000. Sammons Enterprises, Inc. ESOT, 00000. 83-4414103. Albion Residential LLC. DE. NIA CCI Residential LLC. Ownership. 100.0 SEI ESOT. NO			i i		1]	CCI Industrial - KDC Oncor					
00000. Sammons Enterprises, Inc. ESOT 00000. 81-2775585. CCI Residential LLC. DE. NIA Compatriot Capital, Inc. Ownership. 100.0 SEI ESOT. NO NO Sammons Enterprises, Inc. ESOT 00000. 83-4414103. Albion Residential LLC. DE. NIA CCI Residential LLC. Ownership. 100.0 SEI ESOT. NO	00000	Sammons Enterprises, Inc. ESOT.	000009	93-3760583	.[KDC OEDC Investments One LP.	TX	NIA		Ownership	75.0	SEI ESOT	NO	
00000. Sammons Enterprises, Inc. ESOT 00000. 83-4414103. Albion Residential LLC. DE. NIA CCI Residential LLC. Ownership. 100.0 SEI ESOT. NO	00000	Sammons Enterprises, Inc. ESOT.	000008	81-2775585				CCI Residential LLC	DE	NIA	Compatriot Capital, Inc.		100.0	ISEL ESOT	NO	
100000 10 F FOOTIOGOOD 100 444400 1 1 1 1 1 1 1 1 1 1 1 1 1 1					.								100.0	SET ESOT	N0	
00000. Sammons Enterprises, Inc. ESOT 00000. 83-4444468. Albion Construction LLC. DE. NIA. Albion Residential LLC. Ownership. 100.0 SEI ESOT. NO	00000	Sammons Enterprises, Inc. ESOT.	000008	83-4444468				Albion Construction LLC	DE	NIA	Albion Residential LLC	Ownership	100.0	SET ESOT	NO	

1	2	3	4	5	6	7	8	9	10	11	12	13	14	15	16
						Name of		-			Type of Control				
						Securities					(Ownership,				
						Exchange if			Relationship		Board,	If Control is		Is an SCA	
		NAIC				Publicly	Names of		to		Management,	Ownership		Filing	
Group		Company	ID	Federal		Traded (U.S. or	Parent, Subsidiaries	Domiciliary	Reporting	Directly Controlled by	Attorney-in-Fact,	Provide	Ultimate Controlling	Required?	
Code	Group Name	Code	Number	RSSD	CIK	International)	Or Affiliates	Location	Entity	(Name of Entity/Person)		Percentage	Entity(ies)/Person(s)	(Yes/No)	*
00000	Sammons Enterprises, Inc. ESOT.	00000	83-444468				Albion HoldCo LLC	DE	NIA	Albion Residential LLC	Ownership	100.0	SET ÉSOT.	NO	
00000	Sammons Enterprises, Inc. ESOT	00000	81-2775585				Albion Columbus 1, LLC	DE	NIA	Albion HoldCo LLC	Ownership	100.0	SET ESOT	NO	
							Albion Columbus Investors 1,								
00000	Sammons Enterprises, Inc. ESOT.	00000	36-4854802				LLC.	DE	NIA	Albion Columbus 1, LLC	Ownership	20.0	SEI ESOT	N0	
							Albion at Evanston Investors I,								
00000	Sammons Enterprises, Inc. ESOT.	00000					LLC	DE	N I A	Albion HoldCo LLC	Ownership	100 . 0	SEI ESOT	N0	
										Albion at Evanston Investors					
00000	Sammons Enterprises, Inc. ESOT.		83-4523474				Albion at Evanston, LLC	DE	NIA	LLC	Ownership	100.0	SEI ESOT	N0	
00000	Sammons Enterprises, Inc. ESOT.	00000					Albion at Oak Park Member, LLC	DE	NIA	Albion HoldCo LLC	Ownership	100.0	SET ESOT.	N0	
							Albion at Oak Park Investors I,			Albion at Oak Park Member,					
00000	Sammons Enterprises, Inc. ESOT.	00000	82-5240902				LLC	DE	NIA	LLC	.Ownership	100.0	SEI ESOT	NO	
1							l			Albion at Oak Park Investors					
00000	Sammons Enterprises, Inc. ESOT.	00000					Albion at Oak Park, LLC	DE	NIA	, LLC	Ownership	100.0	SEI ESOT	NO	
00000	Sammons Enterprises, Inc. ESOT.	00000					Albion DeVille Member LLC	DE	NIA	Albion HoldCo LLC	Ownership	100.0	SEI ESOT	NO	
00000	Sammons Enterprises, Inc. ESOT.	00000	82-4664891				Albion at Beachwood LLC	DE	NIA	Albion DeVille Member LLC	Ownership	50.0	SEI ESOT	NO	
00000	Sammons Enterprises, Inc. ESOT.	00000	82-4683762				Beachwood Apartments LLC	DE	NIA	Albion at Beachwood LLC	Ownership	100.0	SEI ESOT	NO	
00000	Sammons Enterprises, Inc. ESOT.	00000					Albion at Parklane GP, LLC	DE	NIA	Albion HoldCo LLC	Ownership	100.0	SEI ESOT	NU	
00000		00000	00 4400747				Albion at Parklane Limited	55				400.0	051 5007	NO	
00000	Sammons Enterprises, Inc. ESOT.	00000	83-4423717				Partner, LLC	DE	NIA	Albion HoldCo LLC	Ownership	100.0	SEI ESOT	NU	
00000	Commons Fotograpions Inc. FCOT	00000	25-1425737				Don't House Associates	DE	NII A	Albion at Parklane Limited	O	00.0	051 5007	NO	
00000	Sammons Enterprises, Inc. ESOT.	00000	25-1425737				Pent House Associates	DE	NIA	Partner, LLCAlbion at Parklane GP, LLC	Ownership	99.0	SEI ESOTSEI ESOT	NU	
00000	Sammons Enterprises, Inc. ESOT. Sammons Enterprises, Inc. ESOT.	00000	23-1423/3/				Pent House AssociatesAlbion at Highland Park, LLC	DE	NIA NIA	Albion HoldCo LLC	Ownership Ownership	100.0	SET ESOT	ON	
00000	Sammons Enterprises, Inc. ESOT.	00000	84-2514861				AJ Highland Park Investors, LLC.	DE	NIA		Ownership	100.0	SET ESOT	ON	
00000	Sammons Enterprises, mc. Eson.	00000	04-2314001				Albion Jacobs Highland Park,	⊅⊏	N I A	AJ Highland Park Investors,	. ownersinp	100.0	DE1 E301	INU	
00000	Sammons Enterprises, Inc. ESOT.	00000					TAIDION JACODS HIGHTANG FAIK,	DE	NIA	LLC	Ownership.	100 0	SEI ESOT	NO	
00000	Sammons Enterprises, Inc. ESOT.						Albion at New Forum Member, LLC.	DE		Albion HoldCo LLC	Ownership	100.0	SET ESOT	ON	
00000	Janinons Litterprises, Inc. Loui.	00000					New Forum Apartments JV		N I A	Albion at New Forum Member.	. Ownerstrip	100.0	JOLI LOUI	INO	
00000	Sammons Enterprises, Inc. ESOT.	00000	84-2514861				Investors, LLC	DE	lNIA	LLC	Ownership	10 0	SEI ESOT	NO	
00000	Joannillons Litterprises, Inc. Looi.	00000	04-2314001							New Forum Apartments JV	. Owner sirrp	10.0	JULI LOUI		
00000	Sammons Enterprises, Inc. ESOT.	00000					New Forum Owner LLC	DE	NIA	Investors, LLC	Ownership.	100 0	SEI ESOT	NO	
00000	Sammons Enterprises, Inc. ESOT.	00000					Albion in the Gulch Member, LLC.	DE	NIA	Albion HoldCo LLC	Ownership.	100.0	SET ESOT	NO.	
00000	Commission Enterprised, me. 2001.	00000		1			Albion in the Gulch Investors,			Albion in the Gulch Member,	. o milor oiri p		021 2001		
00000	Sammons Enterprises, Inc. ESOT.	00000	85-2667963				LLC	DE	NIA	LLC.	Ownership	100 0	SEI ESOT	NO	
								1		Albion in the Gulch				1	
00000	Sammons Enterprises, Inc. ESOT.	00000		l			Albion in the Gulch, LLC	DE	NIA	Investors, LLC	Ownership	100.0	SEI ESOT	NO.	
							Albion at Renaissance Place,								
00000	Sammons Enterprises, Inc. ESOT.	00000					LLC	DE	NIA	Albion HoldCo LLC	Ownership	100.0	SET ESOT.	NO	
							AJ Renaissance Place Investors.			Albion at Renaissance Place.					
00000	Sammons Enterprises, Inc. ESOT.	00000	85-4134562				LLC	DE	NIA	LLC	Ownership	100.0	SET ESOT	NO	
	,						Albion Jacobs Renaissance			AJ Renaissance Place					
00000	Sammons Enterprises, Inc. ESOT.	00000		l			Place, LLC	DE	NIA	Investors, LLC	Ownership	100.0	SET ESOT	NO	
00000	Sammons Enterprises Inc FSOT	00000	87 - 2079440				Albion at Palatine, LLC	DE	NIA	Albion HoldCo LLC	Ownership	100.0	SEL ESOT	N0	
00000	Sammons Enterprises, Inc. ESOT.	00000		l			Albion St. Louis, LLC	DE	NIA	Albion HoldCo LLC	Ownership	100 0	ISEL ESOT	NO	
00000	Sammons Enterprises. Inc. ESOT.	00000	87 - 4009140				AK St. Louis Manager, LLC	DE	NIA	Albion St. Louis, LLC	Ownership	50.0	SET ESOT	NO	
00000	Sammons Enterprises, Inc. ESOT	00000	87 - 4014851				AK St. Louis Holdings, LLC	DE	NIA	AK St. Louis Manager, LLC	Ownership	100.0	SET ESOT	NO	
00000	Sammons Enterprises, Inc. ESOT.						AK St. Louis Owner, LLC	DE	NIA	AK St. Louis Holdings, LLC	Ownership	100.0	SEI ESOT	NO	
00000	Sammons Enterprises, Inc. ESOT	00000	38-3885114				SLBCA Holding LLC	DE	NIA	Albion HoldCo LLC	Ownership	100.0	SET ESOT	N0	

1	2	3	4	5	6	7	8	9	10	11	12	13	14	15	16
						Name of					Type of Control				
						Securities			L		(Ownership,				
						Exchange if			Relationship		Board,	If Control is		Is an SCA	
		NAIC				Publicly	Names of	L	to		Management,	Ownership		Filing	
Group	Corres Norma	Company	ID Normala a re	Federal RSSD	Olle	Traded (U.S. or	Parent, Subsidiaries Or Affiliates	Domiciliary		Directly Controlled by	Attorney-in-Fact,	Provide	Ultimate Controlling	Required?	*
Code	Group Name	Code	Number	KSSD	CIK	International)	Soo Line Building City	Location	Entity	(Name of Entity/Person)	miluence, Other)	Percentage	Entity(ies)/Person(s)	(Yes/No)	
00000	Sammons Enterprises, Inc. ESOT.	00000	45-3072487				Apartments LLC	DE	NIA	SLBCA Holding LLC	Ownership.	100.0	SEI ESOT	NO	
00000	Sammons Enterprises, Inc. ESOT.	00000	32-0507004	-			JLB Chapman LP	DE	NIA	Albion HoldCo LLC	Ownership	08.0	SET ESOT	NO	
00000	Sammons Enterprises, Inc. ESOT.	00000	32-0507004				JLB Chapman LP	DE	NIA	JLB Chapman GP LLC	Ownership	100.0	SET ESOT	NO.	
00000	Sammons Enterprises, Inc. ESOT.	00000	32-0507004				JLB Chapman LP	DE	NIA	CCI Residential LLC	Ownership	2.0	SET ESOT	NO.	
00000	Sammons Enterprises, Inc. ESOT.	00000	81-3984532				JLB Chapman GP LLC.	DE	NIA	Albion HoldCo LLC	Ownership	100.0	SET ESOT	NO	
00000	Sammons Enterprises, Inc. ESOT	00000	88-2282391				Albion 636 Division, LLC	DE	NIA	Albion HoldCo LLC	Ownership	100.0	SET ESOT	NO	
00000	Sammons Enterprises, Inc. ESOT. Sammons Enterprises, Inc. ESOT. Sammons Enterprises, Inc. ESOT.	00000	00 2202001				Albion on Lake Cook Mezz, LLC	DE	NIA	Albion HoldCo LLC	Ownership.	100.0	SET ESOT	NO.	
00000	Sammons Enterprises Inc FSOT	00000	88-2143965	1			Albion on Lake Cook. LLC	DE	NIA	Albion on Lake Cook Mezz. LLC	Ownership	100.0	SET ESOT.	NO.	
00000	Sammons Enterprises, Inc. ESOT.	00000		1			Albion Murfreesboro Member, LLC	DE	NIA	Albion HoldCo LLC	Ownership	100 0	SET ESOT	NO.	
				1			Albion Murfreesboro Investors,]	Albion Murfreesboro Member.					
00000	Sammons Enterprises, Inc. ESOT.	00000	88-2456865	J			LLC	DE	NIA	LLC	Ownership	20.0	SET ESOT	NO.	
										Albion Murfreesboro					
00000	Sammons Enterprises, Inc. ESOT.	00000	88-2440458	l			Albion at Murfreesboro, LLC	DE	NIA	Investors, LLC	Ownership	100.0	SEI ESOTSEI ESOT	NO	
00000	Sammons Enterprises, Inc. ESOT.	00000	47 - 2566125				CCI Historic, Inc.	DE.	NIA	Albion HoldCo LLC	Ownership.	100.0	SET ESOT.	NO	
00000	Sammons Enterprises, Inc. ESOT.	00000	92-3821611				Albion Music Row, LLC	DE	NIA	Albion HoldCo LLC	Ownership	100 0	ISEL ESOT	NO	
00000	Sammons Enterprises. Inc. ESOT	00000					Albion Music Row II, LLC	DE	NIA	Albion HoldCo LLC	Ownership	100.0	ISEL ESOT	NO	
00000	Sammons Enterprises, Inc. ESOT.	00000	92-3733634				Albion Lawrenceville, LLC	DE	NIA	Albion HoldCo LLC	Ownership	100.0	ISET ESOT	NO	
00000	Sammons Enterprises, Inc. ESOT.	00000	32-0497080				VGH/Dallas LLC	DE	NIA	CCI Residential LLC	Ownership	70.0	SET ESOT	NO	
00000	Sammons Enterprises, Inc. ESOT.	00000	81-2765840				CCI/HTC, Inc	DE	NIA	Compatriot Capital, Inc	Ownership	100.0	ISEL ESOT	NO	
00000	Sammons Enterprises, Inc. ESOT.	00000	20-1962246				E2M Holdings, LLC	DE	NIA	Compatriot Capital, Inc	Ownership	30.0	SET ESOT	NO	
00000	Sammons Enterprises, Inc. ESOT.	00000	20-1962023				E2M Partners, LLC	DE	NIA	E2M Holdings, LLC	Ownership	100.0	SET ESOT	NO	
00000	Sammons Enterprises Inc FSOT	00000	26-2811198				Legacy KDC Holdings, LLC	DE	NIA	Compatriot Capital, Inc	Ownership	35.6	SEI ESOT	NO	
00000	Sammons Enterprises, Inc. ESOT.	00000	38-3880287				JLB Partners LLC	DE	NIA	Compatriot Capital, Inc	Ownership	40.0	SEI ESOTSEI ESOT	N0	
00000	Sammons Enterprises, Inc. ESOT.	00000	26 - 1997454				JLB BUILDERS LLC	ТХ	NIA	JLB Partners LLC	Ownership	100.0	SEI ESOT	NO	
00000	Sammons Enterprises, Inc. ESOT.	00000	26-0153203				JLB REALTY LLC	TX	NIA	JLB Partners LLC.	Ownership	100.0	SEI ESOT.	NO	
00000	Sammons Enterprises, Inc. ESOT.	00000	36-4702578				JLB RESIDENTIAL LLC	<u>T</u> X	NIA	JLB Partners LLC	Ownership	100.0	SEI ESOTSEI ESOT	NO	
00000	Sammons Enterprises, Inc. ESOT.	00000	36-4817766				JLB Stafford Land LP	TX	NIA	JLB Partners LLC	Ownership	100.0	SE ES0	NO	
00000	Sammons Enterprises, Inc. ESOT.	00000	35-2441843				JLB 2728 Cedar Springs, LP	<u>TX</u>	NIA	JLB Partners LLC	Ownership	30.0	SEI ESOT	NO	
00000	Sammons Enterprises, Inc. ESOT.	00000	35-2441843				JLB 2728 Cedar Springs, LP	TX	NIA	Compatriot Capital, Inc	Ownership		SEI ESOTSEI ESOT	NO	
00000	Sammons Enterprises, Inc. ESOT.	00000	90-0982090	-			JLB McLean LLC	DE	NIA	Compatriot Capital, Inc	Ownership	39.0	DE ESU	NO	
00000	Sammons Enterprises, Inc. ESOT.	00000	90-0982090 90-0982090	-			JLB McLean LLC	DE	NIA	JLB McLean Partners LP	Ownership	Z1.9	SEI ESOTSEI ESOT	NO	
00000	Sammons Enterprises, Inc. ESOT. Sammons Enterprises, Inc. ESOT.	00000	90-0982090 84-3458126	-			JLB McLean Partners LP JLB West Paces Phase I L.P	DE TX	NIA NIA	JLB Partners LLC	Ownership	00./	SET ESUT	INU	
00000	Sammons Enterprises, Inc. ESOT.	00000	84-3458126	-			JLB West Paces Phase L.P	TX	NIA NIA	Compatriot Capital, Inc JLB Partners LLC	Ownership Ownership	10.0	SET ESOT	INU	
00000	Sammons Enterprises, Inc. ESOT.	00000	84-3458126	-			JLB West Paces Phase L.P	TX	NIA		Management	1 0	SET ESOT	INU N∩	
00000	Sammons Enterprises, Inc. ESOT.	00000	04-3400120	-			JLB West Paces Phase GP LLC	TX	NIA	JLB Partners LLC.	Ownership	100.0	SET ESOT	INU N∩	
00000	Joannions Litterprises, IIIC. ESUI.	00000		1			CCI Westfields Investor LLC	Λ	N I A	JULD I GI (IIGI S LLO	Owner 2111h	100.0	JULI LUUI	INU	
00000	Sammons Enterprises, Inc. ESOT.	00000					(fka CCI Ohana LLC)	DE	NIA	Compatriot Capital, Inc	Ownership.	100 0	SET ESOT	NO	
00000	Commons Littorprises, Inc. Loui	00000		1			(The OOT Official LLO)	الاا	111/^	CCI Westfields Investor LLC	οπιιστοιτιμ	100.0	021 2001	INO	
00000	Sammons Enterprises, Inc. ESOT.	00000	92-3619943				JLB CCI Westfields LLC	DE	NIA	(fka CCI Ohana LLC)	Ownership	80.0	SEI ESOT	NO	
00000	Sammons Enterprises, Inc. ESOT.	00000	92-3619943	1			JLB CCI Westfields LLC	DE	NIA	JLB Partners LLC	Ownership	11 6	SEI ESOT	N∩	
00000	Sammons Enterprises, Inc. ESOT.	00000	75-2885037				Ski Partners, LLC	DE	I NIA	Compatriot Capital, Inc	Ownership	32.7	SET ESOT	N∩	
00000	Sammons Enterprises, Inc. ESOT.	00000	83-0389296	1			SP Land Company, LLC.	DE	NIA	Ski Partners. LLC	Ownership	80.0	SET ESOT	N∩	
00000	Sammons Enterprises, Inc. ESOT.	00000	20-8563569				Ski Partners II, LLC.	DE	NIA	Compatriot Capital, Inc	Ownership	32 8	SET ESOT	N∩	
	Cammons Enterprises, 1110. E001.						Woodbine Legacy Investment		1	Joseph Compact Tot Gap Feat , 1110	•	1			
00000	Sammons Enterprises, Inc. ESOT.	00000	37 - 1845293				Partners, LP.	DE	NIA	Compatriot Capital, Inc	Ownership.	45.7	SEI ESOT	NO	
	1. [1.1.]									1 1 1 1 1 1 1 1 1 1 1 1 1 1 1 1 1 1 1 1			1		

Company																
Name of South Name	1	2	3	4	5	6	7	8	9	10	11	12	13	14	15	16
Exchange of Companies Comp							Name of									
Course Course Course Course Course Course Federal Course							Securities					(Ownership,				
Group Group December Contemplary December Contemplary December Contemplary December Contemplary December Contemplary December							Exchange if			Relationship		Board,	If Control is		Is an SCA	
Code Concuration Code Number RSSD CIK International Chaffillating Code Co			NAIC				Publicly	Names of		to		Management,	Ownership		Filing	
Note Section	Group		Company	ID	Federal		Traded (U.S. or	Parent, Subsidiaries	Domiciliary	Reporting	Directly Controlled by	Attorney-in-Fact,				
Service Enterprises, 10, 507, 0000, 66-197966. 15, 1000, 66-197966. 46obine Legopy Holdings, ILC, 15, 100, 100,	Code	Group Name	Code	Number	RSSD	CIK	International)		Location	Entity	(Name of Entity/Person)	Influence, Other)	Percentage	Entity(ies)/Person(s)	(Yes/No)	*
Sample Enterprises, Inc. ESMI (1900) 85-158746 Noothine Legacy Proidings, LLC. E. M. Partners, J.								Woodbine Legacy Pref Partners,								
	00000	Sammons Enterprises, Inc. ESOT.	00000	86 - 1367956				LP	DE	NIA	Compatriot Capital, Inc	Ownership	42.1	SET ESOT	NO .	
											Woodbine Legacy Investment					
Samoto Enterprises Inc. SST 00000 Set SST SST 00000 Set SST SS	00000	Sammons Enterprises, Inc. ESOT.	00000	86 - 1367046				Woodbine Legacy Holdings, LLC	DE	NIA	Partners, LP	Ownership	93.0	SET ESOT	NO .	
											Woodbine Legacy Pref					
Samous Enterprises, Inc. EST (0000) 2-8156991 Gerrity Facul Fund 3. P. DE MIA Comprise Control (2014) in Journal (2014) Gerrity Retail Fund 3. P. DE MIA Comprise (2014) in Journal (2014) Gerrity Retail Fund 3. P. DE MIA Comprise (2014) in Journal (2014) Gerrity Retail Fund 3. P. DE MIA Comprise (2014)	00000	Sammons Enterprises, Inc. ESOT.	00000	86 - 1367046				Woodbine Legacy Holdings, LLC					7.0	SE1 ES0T		
	00000	Sammons Enterprises, Inc. ESOT.	00000	84-2200867				Gerrity Holdings LLC					40.0	SET ESOT		
Descriptor Retail Funds Partners St. Co. C	00000	Sammons Enterprises, Inc. ESOT.	00000	20-8156591				Gerrity Group, LLC			Gerrity Holdings LLC		100.0	SET ESOT	. NO .	
	00000	Sammons Enterprises, Inc. ESOT.	00000	82-5494752				Gerrity Retail Fund 3, L.P	DE	NIA		Ownership	40.0	SET ESOT	. N0 .	
Decompose Samonos Enterprises Inc. ESP1 00000 \$2-5949752 Serity Retail Fund 3 LP DE NIA Gerrity Prop LLC Gerrity Retail Investors 3 LC DE NIA CC GERTITY CERTITY CE	00000	Sammons Enterprises, Inc. ESOT.	00000	82-5494752				Gerrity Retail Fund 3, L.P						SET ESOT		
Description Company	00000	Sammons Enterprises, Inc. ESOT.	00000	20-8156591							Gerrity Group, LLC		100 . 0	SE ESOT		
Samons Enterprises, Inc. EST, 00000, 82-5613736 GFF Special, LLC. DE NIA. LLC. DE NIA. LLC. Ownership, 100.0 SE EST, NO 00000, Samons Enterprises, Inc. EST, 00000, 22-915691 Management, LLC. DE NIA. Compart in Capital, Inc. Ownership, 94.7 SE EST, NO 00000, Samons Enterprises, Inc. EST, 00000, 22-915691 Management, LLC. DE NIA. Compart in Capital, Inc. Ownership, 94.7 SE EST, NO 00000, Samons Enterprises, Inc. EST, 00000, 82-05691 Management, LLC. DE NIA. Compart in Capital, Inc. Ownership, 100.0 SE EST, NO 00000, Samons Enterprises, Inc. EST, 00000, 82-05600 CEST, 100000, Samons Enterprises, Inc. EST, 00000, Samons Ente		Sammons Enterprises, Inc. ESOT.	00000	82-5494752				Gerrity Retail Fund 3, L.P			GRF Special, LLC		4.3	SET ESOT		
Description Samons Enterprises Inc. ESST 00000. 82-551736. GFF Spocial LLC DE MIA LLC Ownership 9.7 SE ESST MO	00000	Sammons Enterprises, Inc. ESOT.	00000	82-5513736				GRF Special, LLC	DE	NIA		.Management		SET ESOT	. N0 .	
Samons Enterprises, Inc. ESDT 00000 83-5560222 Serrity Retail Fund 3 Serrity Retail Fund 4 Serrity Retail Fund 3 Serrity Retail Fund 3 Serrity Retail Fund 3 Serrity Retail Fund 4											Gerrity Retail Investors 3,					
Common C		Sammons Enterprises, Inc. ESOT						GRF Special, LLC			LLC.		100.0	SEI ESOT	NO .	
	00000	Sammons Enterprises, Inc. ESOL	00000	83-0526222					DE	NIA	Gerrity Group, LLC	.Ownership	94.7	SET ESUL	. NONO	
000000 Samons Enterprises Inc. ESC 000000 88-3614656 Gerrity Prime 1.LC DE NIA CC G6 Prime 1.LC Ownership 9.1 0 SE ESC NO 000000 Samons Enterprises Inc. ESC 000000 Sec 0000000 Sec 000000 Sec 000000 Sec 000000 Sec 000000 Sec 000000 Sec 0000000 Sec 0000000 Sec 0000000 Sec 0000000 Sec 00000000 Sec 00000000 Sec 00000000 Sec 00000000 Sec 00000000000 Sec 00000000000000000000000000000000000		Sammons Enterprises, Inc. ESOL	00000	20-8156591				Management, LLC			Gerrity Group, LLC		100.0	SE ES0		
000000 000000 000000 000000 000000	00000	Sammons Enterprises, Inc. ESUL	00000								Compatriot Capital, Inc		100.0	SE ESO		
000000 000000 000000 000000 000000	00000	Sammons Enterprises, Inc. ESUL	00000	88-3614656									99.0	SET ESUT		
000000 Samons Enterprises Inc. ESDT 000000 22-0799208 Si Iverstone Senior Living, LLC DE NIA Compatriot Capital, Inc. Ownership. 37.3 SE ESDT NO 000000 Samons Enterprises Inc. ESDT 000000 25-0782247 Si Iverstone Tysons, LP DE NIA Compatriot Capital, Inc. Ownership. 85.0 SE ESDT NO 000000 Samons Enterprises Inc. ESDT 000000 Samons Enterprises	00000	Sammons Enterprises, Inc. ESUL	00000	88-3614656	-			Gerrity Prime 1, LLC			Gerrity Group, LLC		1.0	SET ESUT		
000000 Sammons Enterprises n. E. SDT 000000 85-0782247 Silverstone Tysons L. L.C. D.E. NIA Compatriol Capital n. Ownership 100.0 SE ESOT NO 00000 Sammons Enterprises n. ESOT 00000 85-0782247 Silverstone Tysons Owner, LLC. D.E. NIA Silverstone Tysons (P. D. NIA Silverstone Edhesda (P. D. NIA Silverstone	00000	Sammons Enterprises, Inc. ESUI	00000	00 0700000				ICCI SSL HOIDING LLC			Compatriot Capital, Inc		100.0	SET ESUT		
000000 Sammors Enterprises Inc. ESOT 000000 85-0782247 Silverstone Tysons, I.P. DE NIA CCI Tysons St., LLC Dumership 85.0 SEI ESOT NO 000000 Sammors Enterprises Inc. ESOT 000000 Self ESOT NO CCI Bethesda St., LLC DE NIA Compatriot Capital Inc. Ownership 100.0 SEI ESOT NO 000000 Sammors Enterprises Inc. ESOT 000000 86-1589152 Silverstone Bethesda, I.P. DE NIA Compatriot Capital Inc. Ownership 85.0 SEI ESOT NO NO 000000 Sammors Enterprises Inc. ESOT 00000 86-1589160 Silverstone Bethesda, I.P. DE NIA Compatriot Capital Inc. Ownership 85.0 SEI ESOT NO NO 000000 Sammors Enterprises Inc. ESOT 00000 86-1589160 SIlverstone Bethesda, I.P. DE NIA Compatriot Capital Inc. Ownership 100.0 SEI ESOT NO 000000 Sammors Enterprises Inc. ESOT 00000 86-1699160 SEI ESOT NO 000000 Sammors Enterprises Inc. ESOT 00000 88-1607554 SSL COI Funding LLC DE NIA Compatriot Capital Inc. Ownership 100.0 SEI ESOT NO 000000 Sammors Enterprises Inc. ESOT 00000 88-2873070 SIlverstone Alexandria II LP DE NIA Compatriot Capital Inc. Ownership 100.0 SEI ESOT NO 000000 Sammors Enterprises Inc. ESOT 00000 88-2889104 Ownership 100.0 SEI ESOT NO 000000 Sammors Enterprises Inc. ESOT 00000 88-2889104 Ownership 100.0 SEI ESOT NO 000000 Sammors Enterprises Inc. ESOT 000000 88-2889104 Ownership 000000 Sammors Enterprises Inc. ESOT 000000 Sammors Enterprises Inc. ESOT 000000 Sammors Enterprises Inc. ESOT 000000 Sammors Enterprises Inc. ESOT 000000 Sammors Enterprises Inc. ESOT 000000 Sammors Enterprises Inc. ESOT 000000 Sammors Enterprises Inc. ESOT 000000 Sammors Enterprises Inc. ESOT 000000 Sammors Enterprises Inc. ESOT 000000 SEI ESOT NO 000000 Sammors Enterprises Inc. ESOT 000000 SEI ESOT NO 000000 Sammors Enterprises In	00000	Sammons Enterprises, Inc. ESUI	00000	82-0799208	-						Compatible Constant		37.3	SE ESU	NU .	
000000 Sammons Enterprises Inc. ESDT 00000 Set 243782 Silverstone Tysons Owner, LLC DE NIA Silverstone Tysons, LP Ownership 100.0 SET ESDT NO 00000 Sammons Enterprises Inc. ESDT 00000 Set 2507 Silverstone Bethesda St. LLC DE NIA Compatrior Capital No Ownership 100.0 SET ESDT NO Ownership Set 2507 NO Ownership Set 2507 NO Ownership Set 2507	00000	Sammons Enterprises, Inc. ESUI	00000	05 0700047				C: Lucastana Tucana ID			CONTRACTION CAPITAL, INC		100.0	SET ESUT	NU .	
000000 Sammons Enterprises, Inc. ESOI, 000000 Sammons Enterprises, Inc.	00000	Sammons Enterprises, Inc. ESUI	00000	05-0/0224/	-			Silverstone Tysons, LP						SET ESUT	NU .	
000000 Sammons Enterprises, Inc. ESOI, 000000 Sammons Enterprises, Inc.	00000	Sammons Enterprises, Inc. ESUI.	00000	85-2413/82	-			STIVERSTONE TYSONS OWNER, LLG					100.0	SE ESU	NU .	
000000 Sammons Enterprises, Inc. ESOI, 000000 Sammons Enterprises, Inc.	00000	Sammons Enterprises, Inc. ESUI.	00000	06 1550122	-								0	SE ESU	NU .	
00000 Sammons Enterprises, Inc. ESOT, 000000 Sammons Enterprises, Inc. ESOT, 00000 Sammons Enterprises, Inc. ESOT, 00000 Sammons Enterprises, Inc. ESOT, 000000 Sammons Enterprises, Inc. ESOT, 00000 Sammons Enterprise	00000	Commons Enterprises, Inc. ESUL	00000		-								100.0	OET EOUT		
00000 Sammons Enterprises Inc. ESOT, 00000 Sammons Enterpr	00000	Sammone Enterprises, Inc. ESOT	00000	00-1009000	-			ICCL 991 Funding LLC.					100.0	ISET EGUT		
00000 Sammons Enterprises Inc. ESOT, 00000 Sammons Enterpr	00000	Sammone Enterprises, Inc. ESOT	00000	88 - 1607554	-			ISSI CCI Funding LLC					85.0	SEL ESOT		
00000. Sammons Enterprises, Inc. ESOT. 00000. 88-2889104. 00000. Sammons Enterprises, Inc. ESOT. 00000. Sammons Enterprises, Inc. ESOT. 00000. Sammons Enterprises, Inc. ESOT. 00000. Sammons Enterprises, Inc. ESOT. 00000. Sammons Enterprises, Inc. ESOT. 00000. 32-4165203. Jackson-Shaw Holdings LLC. DE. NIA. Compatriot Capital, Inc. 0wnership. 100.0 SEI ESOT. NO. 00000. Sammons Enterprises, Inc. ESOT. 00000. 93-4165203. Jackson-Shaw Holdings LLC. DE. NIA. Jackson-Shaw Holdings LLC. 0wnership. 100.0 SEI ESOT. NO. 00000. Sammons Enterprises, Inc. ESOT. 00000. 75-1392561. Jackson-Shaw Company LLC. DE. NIA. Jackson-Shaw Holdings LLC. 0wnership. 100.0 SEI ESOT. NO. 00000. SEI ESOT. NO. 00000. Sammons Enterprises, Inc. ESOT. 00000. SEI ESOT. NO. 000000. SEI ESOT. NO. 00000. SEI ESOT. NO. 0	00000	Sammons Enterprises, Inc. ESOT	00000	00-100/334	-			ICCI Alevandria SI IIC					100.0	SEL ESOT		
00000. Sammons Enterprises, Inc. ESOT. 00000. 88-2889104. 00000. Sammons Enterprises, Inc. ESOT. 00000. Sammons Enterprises, Inc. ESOT. 00000. Sammons Enterprises, Inc. ESOT. 00000. Sammons Enterprises, Inc. ESOT. 00000. Sammons Enterprises, Inc. ESOT. 00000. 32-4165203. Jackson-Shaw Holdings LLC. DE. NIA. Compatriot Capital, Inc. 0wnership. 100.0 SEI ESOT. NO. 00000. Sammons Enterprises, Inc. ESOT. 00000. 93-4165203. Jackson-Shaw Holdings LLC. DE. NIA. Jackson-Shaw Holdings LLC. 0wnership. 100.0 SEI ESOT. NO. 00000. Sammons Enterprises, Inc. ESOT. 00000. 75-1392561. Jackson-Shaw Company LLC. DE. NIA. Jackson-Shaw Holdings LLC. 0wnership. 100.0 SEI ESOT. NO. 00000. SEI ESOT. NO. 00000. Sammons Enterprises, Inc. ESOT. 00000. SEI ESOT. NO. 000000. SEI ESOT. NO. 00000. SEI ESOT. NO. 0	00000	Sammons Enterprises, Inc. ESOT	00000	88-2873070	1						ICCI Alexandria SI IIC		90.0	SEL ESOT		
00000. Sammons Enterprises, Inc. ESOT. 00000. 88-2889104. 00000. Sammons Enterprises, Inc. ESOT. 00000. Sammons Enterprises, Inc. ESOT. 00000. Sammons Enterprises, Inc. ESOT. 00000. Sammons Enterprises, Inc. ESOT. 00000. 93-4165203. Jackson-Shaw Holdings LLC. DE. NIA. CCI JSC Holdings LLC. Ownership. 44.8 SEI ESOT. NO	00000	Commons Enterprises, Inc. Ecol.	00000	2010010	1						TOTALONGIULIA OL LLO	. O #1101 3111 P		OL1 LOUI		
00000 Sammons Enterprises Inc. ESOT 00000 93-4165203 00000 93-4165203 00000 93-4165203 00000 93-4165203 00000 93-4165203 00000 93-4172460 00000 00000 00000 00000 00000 00000 00000 00000 00000 00000 000000	00000	Sammons Enterprises Inc FSOT	00000	88-2889104					DF	NIA	Silverstone Alexandria II IP	Ownership	100 0	SEL ESOT	NO	
00000 Sammons Enterprises, Inc. ESOT. 00000 93-4172460 JSC Manager LLC DE NIA Jackson-Shaw Holdings LLC Ownership 100.0 SEI ESOT NO Ownership 10	00000	Sammons Enterprises Inc FSOT	00000	2000104									100.0	SEL ESOT		
00000 Sammons Enterprises, Inc. ESOT. 00000 93-4172460 JSC Manager LLC DE NIA Jackson-Shaw Holdings LLC Ownership 100.0 SEI ESOT NO Ownership 10	00000	Sammons Enterprises Inc ESOT	00000	93-4165203	1						ICCL JSC Holdings LLC		44 8	SEL ESOT		
00000 Sammons Enterprises, Inc. ESOT. 00000 75-1392561 Jackson-Šhaw Company LLC. DE	00000	Sammons Enterprises Inc FSOT	00000	93-4172460							Jackson-Shaw Holdings IIC		100 0	SEL ESOT		
CCI Industrial - JSC Lakeview		Sammons Enterprises, Inc. FSOT	00000	75-1392561	1						Jackson-Shaw Holdings IIC		100 0	SEL ESOT	NO.	
00000. Sammons Enterprises, Inc. ESOT. 00000. 93-4649749. Investor LLC. DE. NIA. CCI Industrial Holdings LLC. Ownership. 100.0 SEI ESOT. NO. 00000. Sammons Enterprises, Inc. ESOT. 00000. 93-4649749. JSC-CCI Lakeview I JV LLC. DE. NIA. I Investor LLC. Ownership. 95.0 SEI ESOT. NO. 00000. Sammons Enterprises, Inc. ESOT. 00000. 93-4649749. JSC-CCI Lakeview I JV LLC. DE. NIA. Jackson-Shaw Company LLC. Ownership. 3.5 SEI ESOT. NO. 00000. Sammons Enterprises, Inc. ESOT. 00000. 93-469727. JSC-CCI Lakeview I Mezz LLC. DE. NIA. JSC-CCI Lakeview I JV LLC. Ownership. 100.0 SEI ESOT. NO.								CCI Industrial - JSC Lakeview I			land the same of t	1				
CC Industrial - JSC Lakeview Ownership	00000	Sammons Enterprises Inc ESOT	00000						DF	NIA	CCI Industrial Holdings IIC	Ownership	100 0	SEL ESOT	NO	
00000 Sammons Enterprises, Inc. ESOT 00000 93-4649749 JSC-CCI Lakeview JV LLC DE NIA I Investor LLC Ownership 95.0 SEI ESOT NO NO NO NO NO NO NO		- Commission Enterprised, 1110. E001.			1						CCI Industrial - JSC Lakeview	1	1	02. 2001		
00000 Sammons Enterprises, Inc. ESOT 00000 93-4649749 JSC-CCI Lakeview JV LLC. DE NIA. Jackson-Shaw Company LLC. Ownership 3.5 SEI ESOT NO SEI ESOT	00000	Sammons Enterprises. Inc. FSOT	00000	93-4649749	1			JSC-CCI Lakeview I JV LLC	DE	NIA			95.0	SEL ESOT	NO	
00000 Sammons Enterprises, Inc. ESOT 00000 93-4697227 JUSC-CCI Lakeview Mezz LLC DE NIA JSC-CCI Lakeview JV LLC Ownership 100.0 SEI ESOT NO SEI ES		Sammons Enterprises, Inc. ESOT.	00000									Ownership.	3.5	SET ESOT		
00000 Sammons Enterprises Inc. ESOT 00000 93-4640785 JSC-CCI Lakeview LLC DE NIA JSC-CCI Lakeview Mezz LLC Ownership 100.0 SEL FSOT NO		Sammons Enterprises. Inc. ESOT	00000								JSC-CCI Lakeview I JV LLC		100.0	SET ESOT.	NO	
	00000	Sammons Enterprises, Inc. ESOT	00000	93-4640785				JSC-CCI Lakeview I LLC.	DE	NIA	JSC-CCI Lakeview I Mezz LLC	Ownership	100.0	SET ESOT	NO .	

1	2	3	4	5	6	7	8	9	10	11	12	13	14	15	16
						Name of Securities					Type of Control (Ownership,				
						Exchange if			Relationship		Board.	If Control is		Is an SCA	
		NAIC				Publicly	Names of		to		Management,	Ownership		Filing	
Group		Company	ID	Federal		Traded (U.S. or	Parent, Subsidiaries	Domiciliary		Directly Controlled by	Attorney-in-Fact,	Provide		Required?	
Code	Group Name	Code	Number	RSSD	CIK	International)	Or Affiliates	Location	Entity	(Name of Entity/Person)	Influence, Other)	Percentage	Entity(ies)/Person(s)	(Yes/No)	*
							CCI Industrial - JSC Lakeview								
00000	Sammons Enterprises, Inc. ESOT.	00000					II Investor LLC	DE	NIA	CCI Industrial Holdings LLC	Ownership	100.0	SEI ESOT	N0	
00000	0	00000	00 4700040				100 001 1-1	DE	NII A	CCI Industrial - JSC Lakeview		05.0	051 5007	NO	
00000	Sammons Enterprises, Inc. ESOT.		93-4729013 93-4729013				JSC-CCI Lakeview II JV LLC JSC-CCI Lakeview II JV LLC	DE	NIA	Investor LLC Jackson-Shaw Company LLC	Ownership	95.0	SEI ESOTSEI ESOT	NU	
00000	Sammons Enterprises, Inc. ESOT.	00000	93-4729013				CC Industrial - JSC Lakeview	JDE	NIA	Jackson-Snaw Company LLC	Ownership	3.5	SET ESUI	NU	
00000	Sammons Enterprises, Inc. ESOT.	00000					II - SAF BTS Investor LLC	DE	NIA	CCI Industrial Holdings LLC	Ownershin	100 0	SEI ESOT	NO	
00000	diminorio Enterprisco, me. 2001.	00000					JSC-CCI Lakeview II - SAF BTS,			CCI Industrial - JSC Lakeview	. o #1101 5111 p		021 2001		
00000	Sammons Enterprises, Inc. ESOT	00000	99 - 1869133				LLC	DE	NIA	II - SAF BTS Investor LLC	Ownership	95.0	SEI ESOT	NO	
	· · · ·						JSC-CCI Lakeview II - SAF BTS,				'				
00000	Sammons Enterprises, Inc. ESOT.	00000	99-1869133				LLC	DE	NIA	Jackson-Shaw Company LLC	Ownership	3.5	SET ESOT	N0	
							CCI Industrial - JSC Landis I						051 5007		
00000	Sammons Enterprises, Inc. ESOT.	00000					Investor LLC	DE	NIA	CCI Industrial Holdings LLC	Ownership	100 . 0	SEI ESOT	. N0	
00000	Sammons Enterprises, Inc. ESOT.	00000	93-4845915				JSC-CCI Landis I, LLC	DE	NIA	CCI Industrial - JSC Landis I Investor LLC	Ownership	05.0	SEI ESOT	NO	
00000	Sammons Enterprises, Inc. ESOT.		93-4645915				JSC-CCI Landis I, LLC	DE	NIA	Jackson-Shaw Company LLC	Ownership	3.5	SET ESOT		
00000	Joannions Enterprises, Inc. Edoi.	00000	33-4043313				CCI Industrial - JSC Landis II		NI/^	Jackson-Snaw Company LLC	. Owner sirrp		JULI LUUI		
00000	Sammons Enterprises, Inc. ESOT.	00000					Investor LLC	DE	NIA	CCI Industrial Holdings LLC	Ownership	100 0	SEI ESOT	NO	
00000	- Commond 2.1(c) p. 1000, 11101 2001.									CCI Industrial - JSC Landis	, o o p		02. 2001		
00000	Sammons Enterprises, Inc. ESOT.	00000	93-4863935				JSC-CCI Landis II, LLC	DE	NIA	II Investor LLC	Ownership	95.0	SEI ESOT	NO	
00000	Sammons Enterprises, Inc. ESOT.	00000	93-4863935				JSC-CCI Landis II, LLC	DE	NIA	Jackson-Shaw Company LLC	Ownership	3.5	SET ESOT	NO	
							CCI Industrial - JSC Georgetown								
00000	Sammons Enterprises, Inc. ESOT.	00000					I Investor LLC	DE	NIA	CCI Industrial Holdings LLC	.Ownership	100.0	SEI ESOT	. NO	
00000	Sammons Enterprises, Inc. ESOT.	00000					JSC-CCI Georgetown I JV LLC	DE	NIA	CCI Industrial - JSC	Ownership	04.0	SEL ESOT	NO	
00000	Sammons Enterprises, Inc. ESOT.	00000					JSC-CCI Georgetown I JV LLC	DE	NIA	Georgetown Investor LLC Jackson-Shaw Company LLC	Ownership		SET ESOT		
00000	Joannions Enterprises, Inc. 2001.	00000					CCI Industrial - JSC Georgetown	DL	N17	Jackson-Snaw Company LLC	. Owner sirrp		OL1 L001		
00000	Sammons Enterprises, Inc. ESOT.	00000					I Investor LLC	DE	NIA	CCI Industrial Holdings LLC	Ownership	100 0	SEI ESOT	NO	
	Comment List of private 1110 1									CCI Industrial - JSC					
00000	Sammons Enterprises, Inc. ESOT.	00000					JSC-CCI Georgetown II JV LLC	DE	NIA	Georgetown II Investor LLC	Ownership	95.0	SEI ESOTSEI ESOT	NO	
00000	Sammons Enterprises, Inc. ESOT	00000					JSC-CCI Georgetown II JV LLC	DE	NIA	Jackson-Shaw Company LLC	Ownership	3.5	SEI ESOT	N0	
00000	Sammons Enterprises, Inc. ESOT.	00000					CCI MAC 5BW LLC.	DE	NIA	Compatriot Capital, Inc	Ownership	100.0	SEI ESOT	N0	
00000	Sammons Enterprises, Inc. ESOT.	00000	88 - 2734766				5 Burlington Woods JV, LLC	DE		CCI MAC 5BW LLC	Ownership	44.0	SEI ESOTSEI ESOT	NO	
00000	Sammons Enterprises, Inc. ESOT. Sammons Enterprises, Inc. ESOT.	00000	88-2699022				5 Burlington Woods, LLC CC Atlanta Industrial LLC	DE DE	NIA	5 Burlington Woods JV, LLC	Ownership	100.0	SEL ESOL	NU	
00000	Janinons Enterprises, Inc. ESUL	00000					IATCAP-CCI Atlanta Industrial LLC IATCAP-CCI Atlanta Industrial.	Σ⊏	NIA	Compatriot Capital, Inc	Ownership	100.0	DE1 E001	. NU	
00000	Sammons Enterprises, Inc. ESOT.	00000	93-1419954				LLC	DE	NIA	CCI Atlanta Industrial LLC	Ownership	92.5	SEI ESOT	NU	
00000	Commons Enterprises, 1116. E001.		00 1710007				Atlas Atlanta Cobb		NIA	ATCAP-CCI Atlanta Industrial.	. o milot ottip		OL1 L001		
00000	Sammons Enterprises, Inc. ESOT	00000	93 - 1386097				International, LLC	DE.	NIA	LLC	Ownership	100.0	SEI ESOT	NO	
	· · · ·						Atlas Atlanta Mountain			ATCAP-CCI Atlanta Industrial,					
00000	Sammons Enterprises, Inc. ESOT.	00000	93-1395801				Industrial, LLC	DE	NIA	LLC	Ownership	100.0	SET ESOT	N0	
									l	ATCAP-CCI Atlanta Industrial,	l				
00000	Sammons Enterprises, Inc. ESOT.	00000	93 - 1419540				Atlas Atlanta Oakcliff, LLC	DE	NIA	LLC	Ownership	100.0	SEI ESOT	. N0	
00000	Commono Enterprises Inc. FOOT	00000	02 1207105				Atlas Atlanta Royal Atlanta,	DE		ATCAP-CCI Atlanta Industrial,	Ownership	100.0	SEI ESOT	NO	
00000	Sammons Enterprises, Inc. ESOT.	UUUUU	93 - 1397 185				LLU	⊅⊏	NIA	ATCAP-CCI Atlanta Industrial,	Ownership	100.0	DE1 E901	. NU	
00000	Sammons Enterprises, Inc. ESOT.	00000	93-1398438				Atlas Atlanta Tuckerstone, LLC	DE	NIA	LLC	Ownership.	100 0	SEI ESOT	NO	
_ 00000	Commons Litterprises, Inc. Loui.	00000	00 1000400				ACTOS ACTORICO TOCKOTSCORE, ELO	µ∟	N+17	LLV	10 milor 3111 p	100.0	TOL 1 LOUI	. INO	

	,														
1	2	3	4	5	6	7 Name of	8	9	10	11	12 Type of Control	13	14	15	16
						Securities					(Ownership.				
						Exchange if			Relationship		Board,	If Control is		Is an SCA	
		NAIC				Publicly	Names of		to		Management,	Ownership		Filing	
Group Code	Group Name	Company Code	ID Number	Federal RSSD	CIK	Traded (U.S. or International)	Parent, Subsidiaries Or Affiliates	Domiciliary Location	Reporting Entity	Directly Controlled by (Name of Entity/Person)	Attorney-in-Fact, Influence. Other)	Provide	Ultimate Controlling Entity(ies)/Person(s)	Required? (Yes/No)	*
Code	Group Name	Code	Number	KOOD	CIK	international)	CCL Industrial - ATCAP Atlanta	Location	Entity	(Name of Emily/Person)	iniliderice, Other)	reiceillage	Enuty(les)/Ferson(s)	(Tes/NO)	
00000	Sammons Enterprises, Inc. ESOT	00000					II Investor LLC.	DE	NIA	CCI Industrial Holdings LLC	Ownership	100.0	SEI ESOT	N0	
							ATCAP-CCI Atlanta Industrial			CCI Industrial - ATCAP		05.0	051 5007		
00000	Sammons Enterprises, Inc. ESOT.	000009	99-3117646				III, LLCAtlas Atlanta II Shackleford.	DE	NIA	Atlanta II Investor LLC	Ownership	95.0	SEI ESOT	NU	
00000	Sammons Enterprises, Inc. ESOT.	00000	99-2923267				ILLC	DF	NIA	II, LLC	Ownership	100 0	SEI ESOT	NO	
	·						Atlas Atlanta II International,			ATCAP-CCI Atlanta Industrial	·				
00000	Sammons Enterprises, Inc. ESOT.	000009	99-2939374				LLC	DE	NIA	III, LLC	Ownership	100.0	SEI ESOT	N0	
00000	Sammons Enterprises, Inc. ESOT	00000	99-2939564				Atlas Atlanta II Park, LLC	DE	NIA	ATĆAP-CCI Atlanta Industrial	Ownership.	100.0	SEI ESOT	NO	
00000	diminorio Enterprisco, me. 2001	00000	70 Z000004				Acras Acranta 11 Fark, E20			ATCAP-CCI Atlanta Industrial	0 #1101 0111 p				
00000	Sammons Enterprises, Inc. ESOT.	000009	99-2939734				Atlas Atlanta II Doan, LLC	DE	NIA	II, LLC	Ownership	100.0	SEI ESOT	NO	
00000	Commons Enterprises Inc. FCOT	00000					CCI Industrial - ATCAP Emerson	DE	NIA	CCL Industrial Holdings IIC	Ownership	100.0	SEI ESOT	NO	
00000	Sammons Enterprises, Inc. ESOT.	00000					Investor LLC	 	N I A	CCI Industrial Holdings LLC CCI Industrial - ATCAP	Ownership	100.0	SET ESUI	INU	
00000	Sammons Enterprises, Inc. ESOT	00000 3	33-1492317				LLC	DE	NIA	Emerson Investor LLC	Ownership	95.0	SEI ESOT	N0	
00000		00000	20 4400040				Atlas Emerson, LLC	DE		ATCAP-CCI Emerson Industrial,		400.0	051 5007	NO	
00000	Sammons Enterprises, Inc. ESOT.	00000	33 - 1492648				(Indianapolis, IN) CCI Industrial - ATCAP Flint	DE	NIA	LLC	Ownership	100.0	SEI ESOT	NO	
00000	Sammons Enterprises, Inc. ESOT.	00000					Investor LLC	DE	N I A	CCI Industrial Holdings LLC	Ownership	100.0	SEI ESOT	NO	
	' ´									CCI Industrial - ATCAP Flint	'				
00000	Sammons Enterprises, Inc. ESOT.	000003	33 - 1483539				ATCAP-CCI Flint Industrial, LLC	DE	NIA	Investor LLCATCAP-CCI Flint Industrial.	Ownership	95.0	SEI ESOT	NO	
00000	Sammons Enterprises, Inc. ESOT.	00000 3	33-1650009				Atlas Flint 146, LLC	DE	NIA	LLC	Ownership.	100 0	SET ESOT	NO	
	·						,			ATCAP-CCI Flint Industrial,	'				
00000	Sammons Enterprises, Inc. ESOT.	000003	33-1661254				Atlas Flint Air Center, LLC	DE	NIA	LLC	.Ownership	100.0	SEI ESOT	N0	
00000	Sammons Enterprises, Inc. ESOT.	00000	33 - 1650199				Atlas Flint Bergen, LLC	DF	NIA	ATCAP-CCI Flint Industrial,	Ownership	100.0	SEI ESOT	NO	
00000	Joannions Enterprises, me. 2001.	00000	55-1050155				TACTOS TTTTC BOTGOTT, ELO			ATCAP-CCI Flint Industrial,	. Owner Sirrp				
00000	Sammons Enterprises, Inc. ESOT.	00000 3	33-1661104				Atlas Flint Dorothy, LLC	DE	NIA	LLC	Ownership	100.0	SEI ESOT	NO	
00000	Sammons Enterprises, Inc. ESOT.	00000	33-1650109				Atlas Flint International, LLC	DE	NIA	ATCAP-CCI Flint Industrial,	Ownership.	100.0	SEI ESOT	NO	
00000	Janinons Enterprises, mc. 2001	00000	00-1000100	-			TACTOS T TITLE TITLE TITLE TOTAL, LLG		N I / /	ATCAP-CCI Flint Industrial,	. Owner sirrp				
00000	Sammons Enterprises, Inc. ESOT.	000003	33 - 1661387				Atlas Flint Lake Emma, LLC	DE	NIA	LLC	Ownership	100.0	SEI ESOT	NO	
00000	Sammons Enterprises, Inc. ESOT.	00000	33-1687920				Atlas Flint Park Row, LLC	DE	NIA	ATCAP-CCI Flint Industrial,	Ownership	100.0	SEI ESOT	NO	
00000	Joannions Enterprises, Inc. ESUL	00000	JJ • 1001 JZU				CCI MFH - KV Tribeca/Encore	J	N I A	LLU	. Owner Sirip	100.0	OLI EOUI	NU	
00000	Sammons Enterprises, Inc. ESOT.	00000					Investor LLC	DE	NIA	CCI MF Holdings LLC	Ownership	100.0	SEI ESOT	NO	
00000	Commons Fatons in the 5007	00000	22 4220000				I/// Taibasa/Fassas Haldina 110	P.E.	NI A	CCI MFH - KV Tribeca/Encore	Owner and his	75.0	051 5001	NO	
00000	Sammons Enterprises, Inc. ESOT.	00000	93-4330020	-			KV Tribeca/Encore Holdings, LLC	DE	NIA	Investor LLCKV Tribeca/Encore Holdings.	Ownership	/5.0	SEI ESOT	NO	
00000	Sammons Enterprises, Inc. ESOT.	000009	93-4307102				KV Tribeca Apartments, LLC	DE	NIA	LLC	Ownership	100.0	SEI ESOT	N0	
	' · · ·						,			KV Tribeca/Encore Holdings,	· '				
00000	Sammons Enterprises, Inc. ESOT.	000009	99 - 2756454				KV Encore Apartments, LLC	DE	NIA	LLC	Ownership	100.0	SEI ESOT	N0	
00000	Sammons Enterprises, Inc. ESOT.	00000					CCI MFH - KV San Cierra Investor LLC	DE	NIA	CCI MF Holdings LLC.	Ownership.	100 0	SEI ESOT	NO	
	·									CCI MFH - KV Šan Cierra	'			1.0	
00000	Sammons Enterprises, Inc. ESOT	000009	99-4555909	.			KV San Cierra Holdings, LLC	DE	NIA	Investor LLC.	Ownership	85.0	SEI ESOT	NO	

1	2	3	4	5	6	7	8	9	10	11	12	13	14	15	16
						Name of					Type of Control				
						Securities					(Ownership,				
						Exchange if			Relationship		Board,	If Control is		Is an SCA	
		NAIC				Publicly	Names of		to		Management,	Ownership		Filing	
Group		Company	ID	Federal		Traded (U.S. or		Domiciliary		Directly Controlled by	Attorney-in-Fact,		Ultimate Controlling		
Code	Group Name	Code	Number	RSSD	CIK	International)	Or Affiliates	Location	Entity	(Name of Entity/Person)			Entity(ies)/Person(s)	(Yes/No)	*
00000	Sammons Enterprises, Inc. ESOT.	00000	99-4530811				KV San Cierra Apartments, LLC	DE	NIA	KV San Cierra Holdings, LLC	Ownership	100.0	SET ESOT	N0	
							CCI Industrial - SM Cary								
00000	Sammons Enterprises, Inc. ESOT.	00000					Investor LLC	DE		CCI Industrial Holdings LLC	Ownership	100.0	SET ESOT	N0	
										CCI Industrial - SM Cary				1	
	Sammons Enterprises, Inc. ESOT.		93-4194849				SFG Cary Investors, LLC	DE	NIA	Investor LLC	Ownership		SET ESOT	N0	
00000	Sammons Enterprises, Inc. ESOT.	00000					SFG Cary, LLC	DE	NIA	SFG Cary Investors, LLC	Ownership	100.0	SEI ESOT	N0	
							CCI Industrial - SM Locust					1		1 1	
00000	Sammons Enterprises, Inc. ESOT.	00000					Grove Investor LLC	DE	NIA	CCI Industrial Holdings LLC	Ownership	100.0	SET ESOT	NO	
	·									CCI Industrial - SM Locust					
00000	Sammons Enterprises, Inc. ESOT.	00000	99-2033251				SFG Locust Grove Investors, LLC.	DE	NIA	Grove Investor LLC	Ownership	95.0	SET ESOT	N0	
	'									SFG Locust Grove Investors,					
00000	Sammons Enterprises, Inc. ESOT.	00000					SFG Locust Grove, LLC	GA	NIA	LLC.	Ownership	100.0	SET ESOT	NO	
	' '	İ					CCI Retail - GBT TX Sprouts				İ '			i i	
00000	Sammons Enterprises, Inc. ESOT.	00000					Investor LLC	DE	N I A	CCI Retail Holdings LLC	Ownership.	100.0	SET ESOT.	NO NO	
										CCI Retail - GBT TX Sprouts					
00000	Sammons Enterprises, Inc. ESOT.	00000	99-3601235				GBT-CCI TX Sprouts JV, LLC	DE	NIA	Investor LLC	Ownership.	82.0	SET ESOT	NO NO	
	' '						Burleson Wilshire Investment				İ '			i i	
00000	Sammons Enterprises, Inc. ESOT.	00000	99-1606890				Partners, LLC	DE	NIA	GBT-CCI TX Sprouts JV, LLC	Ownership	100.0	SET ESOT	NO NO	
	' '						800 Main Street Providence			'	'				
00000	Sammons Enterprises, Inc. ESOT.	00000	99-3248297				Village Owner, LLC	DE	NIA	GBT-CCI TX Sprouts JV, LLC	Ownership.	100.0	SET ESOT	NO NO	
							19160 West Bellfort Richmond	1							
00000	Sammons Enterprises, Inc. ESOT.	00000	99-3288508				Owner LLC	DE	NIA	GBT-CCI TX Sprouts JV, LLC	Ownership	100.0	SEI ESOT	.NO	
	Sammons Enterprises, Inc. ESOT.		99-5017288				Kyle Kohlers Crossing, LLC.	DE	NIA	GBT-CCI TX Sprouts JV, LLC	Ownership.		SET ESOT	NO	
							,			Consolidated Investment					
00000	Sammons Enterprises, Inc. ESOT.	00000	26-3960584				SAGE Assets. Inc.	DE		Services, Inc.	Ownership.	100.0	SEI ESOT	NO	
							Sammons Distribution Holdings,]		Consolidated Investment]				
00000	Sammons Enterprises, Inc. ESOT.	00000	75-2738314				Inc.	DE		Services. Inc	Ownership	100 0	SEL ESOT	NO	
]		Sammons Distribution]	1]	
00000	Sammons Enterprises, Inc. ESOT.	00000	75-0155260				Sammons BW. Inc.	DE		Holdings. Inc.	Ownership	100 0	SET ESOT.	NO	
30000	1000, 1110. E001.		. 5 5 100200				, mo			Consolidated Investment			02. 2001		
00000	Sammons Enterprises, Inc. ESOT.	00000	75-2766799				Parkway Mortgage, Inc.	DE	NIA	Services. Inc.	Ownership.	100 0	SET ESOT.	NO	
30000	Cammons Enterprises, 1110. E001.		21 001 00				Asheville Resolution			Consolidated Investment		1	02. 2001	1	
00000	Sammons Enterprises, Inc. ESOT.	00000	59 - 1275568				Corporation	DE	NIA	Services. Inc.	Ownership	100 0	SET ESOT	NO	
00000	Commons Enterprises, Inc. Ecol.		1210000				001 por at 1011			1000, 1110	0 "1101 0111P		021 2001		
									1					1	
									4		·				

Asterisk	Explanation

54

SCHEDULE Y

PART 2 - SUMMARY OF INSURER'S TRANSACTIONS WITH ANY AFFILIATES

		PART 2 - SUIVIIVIART		OVEV 2	INANSA		AALLU WI	VI AFFIL	.1/	ILO		
1	2	3	4	5	6	7	8	9	10	11	12	13
						Income/						ı
					Purchases, Sales or	(Disbursements)						Reinsurance
					Exchanges of	Incurred in						Recoverable/
					Loans, Securities,	Connection with		Income/		Any Other Material		(Payable) on
					Real	Guarantees or		(Disbursements)		Activity Not in the		Losses and/or
					Estate, Mortgage	Undertakings for the	Management	Incurred Under		Ordinary Course of		Reserve
NAIC Company			Shareholder	Capital	Loans or Other	Benefit of any	Agreements and	Reinsurance		the Insurer's		Credit
Code	Number	Names of Insurers and Parent, Subsidiaries or Affiliates	Dividends	Contributions	Investments	Affiliate(s)	Service Contracts	Agreements	*	Business	Totals	Taken/(Liability)
00000	46-0441748	SAMMONS FINANCIAL GROUP, INC.	670,000,000	(845,000,000)					ļ		(175,000,000)	r
66044	46-0164570	MIDLAND NATIONAL LIFE INSURANCE COMPANY	(529,529,016)	(1,057,500,000)					ļ		(1,587,029,016)	12,500,247,440
66974	36-2428931	NORTH AMERICAN CO FOR LIFE & HEALTH INS	(24,491,408)	(608, 300, 000)					ļ		(632,791,408)	10,872,526,114 (2,695,660,267)
00000	27-4013872	MNL RE		25,000,000					ļ		25,000,000	,(2,695,660,267)
00000	61-1583842	SOLBERG RE.							ļ			(821,776,697)
00000	84-3081181	CANAL RE		25,000,000					ļ		25,000,000	(910,088,339)
00000	98 - 1600408	SFG Bermuda, LTD.		490,000,000					ļ		490,000,000	(18,945,248,250)
62383	42-0813782	Bestow_Life Insurance Company		20,800,000					ļ		20,800,000	r
	46-0164570	Stone Roots M Trust	(44,829,817)	413,500,000					ļ		368,670,183	r
00000	92-6632049	New Roots M Trust	(25,641,167)	694,000,000					ļ		668,358,833	r
00000		Stone Roots N Trust	(27,880,876)	316,500,000					ļ		288,619,124	r
00000	92-6636272	New Roots N Trust	(17,627,716)	526,000,000					ļ		508,372,284	r
									ļ			r
									ļ			·····
									ļ			·
									ļ			r
									ļ			· · · · · · · · · · · · · · · · · · ·
									ļ			· · · · · · · · · · · · · · · · · · ·
									ļ			·····
									ļ			·····
									ļ			·····
									ļ			r
												r
					ļ				ļ			r
					ļ				ļ			r
									ļ			·····
									ļ			
									ļ			
									ļ			
					ļ				ļ	·		
					ļ				ļ	ļ		
												
									ļ			
									ļ			
									ļ			
									ļ			
									ļ			
					ļ				ļ	-		······
									ļ	ļ		
									<u> </u>			
0000000	ontrol Totals								XXX			ı
9999999 C	บทเกิด Totals				I	I	1	I	I YYY	1		

SCHEDULE Y

PART 3 – ULTIMATE CONTROLLING PARTY AND LISTING OF OTHER U.S. INSURANCE GROUPS OR ENTITIES UNDER THAT ULTIMATE CONTROLLING PARTY'S CONTROL

1	2	3 Ownership Percentage Column 2 of	of Column 2 Over Column 1	5	6 U.S. Insurance Groups or Entities	7 Ownership Percentage (Columns 5	Column 6
Insurers in Holding Company	Owners with Greater than 10% Ownership	Column 1	(Yes/No)	Ultimate Controlling Party	Controlled by Column 5	of Column 6)	(Yes/No)
Midland National Life Insurance Company	Sammons Financial Group, Inc.	100.000 %	NO	Sammons Enterprises, Inc. ESOT.	Sammons Enterprises, Inc. ESOT.	100 . 000 %	NO
North American Company for Life and Health				, , ,	' '		
Insurance	Sammons Financial Group, Inc.	100.000 %	NO	Sammons Enterprises, Inc. ESOT	Sammons Enterprises, Inc. ESOT	100.000 %	NO NO
	North American Company for Life and Health						
Bestow Life Insurance Company	Insurance		NO NO	Sammons Enterprises, Inc. ESOT	Sammons Enterprises, Inc. ESOT	100.000 %	NO NO
20000 2110 111001 01100 00111100111		%			California 21100 pr. 1000 11101 2001	%	
		0/6				0/2	
		0/6				%	
		0/2				0/2	
		0/,			•	0/,	
		/0				0/.	
		/0				/0	
		/0					
		70					
		%				%	
						%	
		%				%	
		%				%	
		%				%	
		%				%	
		%				%	
		%				%	

SUPPLEMENTAL EXHIBITS AND SCHEDULES INTERROGATORIES

REQUIRED FILINGS

The following supplemental reports are required to be filed as part of your statement filing unless specifically waived by the domiciliary state. However, in the event that your domiciliary state waives the filing requirement, your response of **WAIVED** to the specific interrogatory will be accepted in lieu of filing a "NONE" report and a bar code will be printed below. If the supplement is required of your company but is not being filed for whatever reason enter **SEE EXPLANATION** and provide an explanation following the interrogatory questions.

	MARCH FILING	
1.	Will the Supplemental Compensation Exhibit be filed with the state of domicile by March 1?	YES
2.	Will the confidential Risk-based Capital Report be filed with the NAIC by March 1?	SEE EXPLANATION
3.	Will the confidential Risk-based Capital Report be filed with the state of domicile, if required, by March 1?	YES
4.	Will an actuarial opinion be filed by March 1?	YES.
5.	APRIL FILING Will Management's Discussion and Analysis be filed by April 1?	YES
6.	Will the Life, Health & Annuity Guaranty Association Assessable Premium Exhibit – Parts 1 and 2 be filed with the state of domicile and the	
	NAIC by April 1? (Not applicable to fraternal benefit societies)	SEE EXPLANATION
7.		YES
8.	JUNE FILING Will an audited financial report be filed by June 1?	YES
9.	Will Accountants Letter of Qualifications be filed with the state of domicile and electronically with the NAIC by June 1?	SEE EXPLANATION
	SUPPLEMENTAL FILINGS	
pple ecifi	owing supplemental reports are required to be filed as part of your annual statement filing if your company is engaged in the type of busines ment. However, in the event that your company does not transact the type of business for which the special report must be filed, your content interrogatory will be accepted in lieu of filing a "NONE" report and a bar code will be printed below. If the supplement is required of your whatever reason enter SEE EXPLANATION and provide an explanation following the interrogatory questions. MARCH FILING	r response of NO to the
10	Will Schedule SIS (Stockholder Information Supplement) be filed with the state of domicile by March 1? (Not applicable to fraternal benefit societies)	SEE EXPLANATION
11.	Will the Medicare Supplement Insurance Experience Exhibit be filed with the state of domicile and the NAIC by March 1?	N0
12.	Will the Trusteed Surplus Statement be filed with the state of domicile and the NAIC by March 1?	N0
13.	Will the actuarial opinion on participating and non-participating policies as required in Interrogatories 1 and 2 to Exhibit 5 be filed with the state of domicile and electronically with the NAIC by March 1?	N0
14.	Will the actuarial opinion on non-guaranteed elements as required in interrogatory #3 to Exhibit 5 be filed with the state of domicile and electronically with the NAIC by March 1?	N0
15.	Will the actuarial opinion on X-Factors be filed with the state of domicile and electronically with the NAIC by March 1?	YES
16.	Will the actuarial opinion on Separate Accounts Funding Guaranteed Minimum Benefit be filed with the state of domicile and electronically with the NAIC by March 1?	N0
17.	Will the actuarial opinion on Synthetic Guaranteed Investment Contracts be filed with the state of domicile and electronically with the NAIC by March 1?	N0
18.	Will the Reasonableness of Assumptions Certification required by Actuarial Guideline XXXV be filed with the state of domicile and electronically with the NAIC by March 1?	N0
19.	Will the Reasonableness and Consistency of Assumptions Certification required by Actuarial Guideline XXXV be filed with the state of domicile and electronically with the NAIC by March 1?	N0
20.	Will the Reasonableness of Assumptions Certification for Implied Guaranteed Rate Method required by Actuarial Guideline XXXVI be filed with the state of domicile and electronically with the NAIC by March 1?	N0
21.	Will the Reasonableness and Consistency of Assumptions Certification required by Actuarial Guideline XXXVI (Updated Average Market Value) be filed with the state of domicile and electronically with the NAIC by March 1?	N0
22.		N0
23.	Will the C-3 RBC Certifications required under C-3 Phase I be filed with the state of domicile and electronically with the NAIC by March 1?	N0
24.	Will the C-3 RBC Certifications required under C-3 Phase II be filed with the state of domicile and electronically with the NAIC by March 1?	N0
25.	Will the Actuarial Certifications Related to Annuity Nonforfeiture Ongoing Compliance for Equity Indexed Annuities be filed with the state of domicile and electronically with the NAIC by March 1?	N0
26.	Will the actuarial opinion required by the Modified Guaranteed Annuity Model Regulation be filed with the state of domicile and electronically with the NAIC by March 1?	NO
27.	Will the Actuarial Certification regarding the use of 2001 Preferred Class Tables required by the Model Regulation Permitting the Recognition of Preferred Mortality Tables for Use in Determining Minimum Reserve Liabilities be filed with the state of domicile and electronically with the NAIC by March 1?	N0
28.	Will the Workers' Compensation Carve-Out Supplement be filed by March 1? (Not applicable to fraternal benefit societies)	NO

SUPPLEMENTAL EXHIBITS AND SCHEDULES INTERROGATORIES

29.	Will Supplemental Schedule O be filed with the state of domicile and the NAIC by March 1?	NO
30	Will the Medicare Part D Coverage Supplement be filed with the state of domicile and the NAIC by March 1?	N0
30.	will the Medicale Part D Coverage Supplement be liled with the state of domicile and the NAIC by March 1?	NO
31.	Will an approval from the reporting entity's state of domicile for relief related to the five-year rotation requirement for lead audit partner be filed electronically with the NAIC by March 1?	N0
32.		N0
33	Will an approval from the reporting entity's state of domicile for relief related to the Requirements for Audit Committees be filed electronically with the NAIC by March 1?	NO
34.	Will the VM-20 Reserves Supplement be filed with the state of domicile and the NAIC by March 1?	N0
35.	Will the Health Supplement be filed with the state of domicile and the NAIC by March 1?	NO
36.	Will the Market Conduct Annual Statement (MCAS) Premium Exhibit for Year be filed with appropriate jurisdictions and with the NAIC by March 1?	N0
	APRIL FILING	
37.	Will the confidential Regulatory Asset Adequacy Issues Summary (RAAIS) required by the Valuation Manual be filed with the state of domicile by April 1?	N0
38.	Will the Long-Term Care Experience Reporting Forms be filed with the state of domicile and the NAIC by April 1?	NO
39.	Will the Credit Insurance Experience Exhibit be filed with the state of domicile and the NAIC by April 1? (Not applicable to fraternal benefit societies)	NO
40.	Will the Accident and Health Policy Experience Exhibit be filed by April 1?	NO
41.	Will the Supplemental Health Care Exhibit (Parts 1 and 2) be filed with the state of domicile and the NAIC by April 1?	NO
42.	Will the confidential Actuarial Memorandum required by Actuarial Guideline XXXVIII 8D be filed with the state of domicile by April 30?	NO
43.	Will the Supplemental Term and Universal Life Insurance Reinsurance Exhibit be filed with the state of domicile and the NAIC by April 1?	NO
44.	Will the Variable Annuities Supplement be filed with the state of domicile and the NAIC by April 1?	NO
45.	Will the confidential Executive Summary of the PBR Actuarial Report be filed with the state of domicile by April 1?	NO
46.	Will the confidential Life Summary of the PBR Actuarial Report be filed with the state of domicile by April 1?	N0
47.	Will the confidential Variable Annuities Summary of the PBR Actuarial Report be filed with the state of domicile by April 1?	N0
	AUGUST FILING	
48.	Will Management's Report of Internal Control Over Financial Reporting be filed with the state of domicile by August 1?	YES

Explanation:

2.As a captive reinsurer domiciled in lowa, the Company is not required to file any financial statements (inlcuding RBC) with the NAIC.

6.Exhibit will be filed with lowa, but not with the NAIC.

9.Letter will be filed with lowa, but not with the NAIC.

10.100% owned and controlled by one stockholder, therefore none of the disclosures in schedule SIS are relevant.


Bar code:








SUPPLEMENTAL EXHIBITS AND SCHEDULES INTERROGATORIES



SUPPLEMENTAL EXHIBITS AND SCHEDULES INTERROGATORIES



OVERFLOW PAGE FOR WRITE-INS

SUMMARY INVESTMENT SCHEDULE

	Gross Inve		Admitted Assets as Reported in the Annual Statement			
	1	2 Percentage of	3	4 Securities Lending Reinvested	5 Total	6 Percentage of
Investment Categories	Amount	Column 1 Line 13	Amount	Collateral Amount	(Col. 3+4) Amount	Column 5 Line 13
Long-Term Bonds (Schedule D, Part 1):	Amount	Line 15	Amount	Amount	Amount	Line 13
1.01 U.S. governments	15.605.600	25.946	15,605,600		15,605,600	25.946
1.02 All other governments						
1.03 U.S. states, territories and possessions, etc. guaranteed	2,037,183	3.387	2,037,183		2,037,183	3.387
1.04 U.S. political subdivisions of states, territories, and possessions, guaranteed						
1.05 U.S. special revenue and special assessment obligations, etc. non-guaranteed	19,826,844	i			19,826,844	32.964
1.06 Industrial and miscellaneous	7,992,116	13.288	7 ,992 ,116		7,992,116	13.288
1.07 Hybrid securities						
1.08 Parent, subsidiaries and affiliates						
1.09 SVO identified funds						
1.10 Unaffiliated bank loans						
1.11 Unaffiliated certificates of deposit		i				
1.12 Total long-term bonds	45 , 461 , 743	75 . 584	45,461,743		45,461,743	75.584
Preferred stocks (Schedule D, Part 2, Section 1):						
2.01 Industrial and miscellaneous (Unaffiliated)						
2.02 Parent, subsidiaries and affiliates						
2.03 Total preferred stocks						
Common stocks (Schedule D, Part 2, Section 2):						
3.01 Industrial and miscellaneous Publicly traded (Unaffiliated)						
3.02 Industrial and miscellaneous Other (Unaffiliated)						
3.03 Parent, subsidiaries and affiliates Publicly traded						
3.04 Parent, subsidiaries and affiliates Other						
3.05 Mutual funds						
3.06 Unit investment trusts						
3.07 Closed-end funds						
3.08 Exchange traded funds						
3.09 Total common stocks		i				
Mortgage loans (Schedule B):						
4.01 Farm mortgages						
4.02 Residential mortgages						
4.03 Commercial mortgages						
4.04 Mezzanine real estate loans						
4.05 Total valuation allowance						
4.06 Total mortgage loans						
Real estate (Schedule A):						
5.01 Properties occupied by company						
5.02 Properties held for production of income		1				
5.03 Properties held for sale						
Cash, cash equivalents and short-term investments:						
, ,	1 603 905	7 . 804	4,693,805		4,693,805	7.804
6.01 Cash (Schedule E, Part 1)		16.612	9,991,493		i	16.612
· · · · · · · · · · · · · · · · · · ·		10.012	,483		9,991,493	10.012
6.03 Short-term investments (Schedule DA)		24 . 416	14,685,298		1/ 605 200	24 446
6.04 Total cash, cash equivalents and short-term investments			14,000,290		14,685,298	24 . 416
7. Contract loans						ļ
8. Derivatives (Schedule DB)						
Other invested assets (Schedule BA)		1				·····
10. Receivables for securities				WW		
11. Securities Lending (Schedule DL, Part 1)				XXX	XXX	XXX
12. Other invested assets (Page 2, Line 11)	00 11	100	00		00	465.5
13. Total invested assets	60,147,041	100.000	60,147,041		60,147,041	100.000

SCHEDULE A – VERIFICATION BETWEEN YEARS

Real Estate

1.	Book/adjusted carrying value, December 31 of prior year
	Cost of acquired:
	2.1 Actual cost at time of acquisition (Part 2, Column 6)
	2.2 Additional investment made after acquisition (Part 2, Column 9)
3.	Current year change in encumbrances:
	3.1 Totals, Part 1, Column 13
	3.2 Totals, Part 3. Column 11
4.	Total gain (loss) on disposals, Part 3, Column 18 Deduct amounts received on disposals, Part 3, Column 15
5.	Deduct amounts received on disposals, Part 3, Column 15
6.	Total foreign exchange change in book/adjusted carrying wall
	6.1 Totals, Part 1, Column 15
	6.2 Totals, Part 3, Column 13
7.	Deduct current year's other-than-temporary impairment recognized:
	7.1 Totals, Part 1, Column 12
	7.2 Totals, Part 3, Column 10.
8.	Deduct current year's depreciation:
	8.1 Totals, Part 1, Column 11
	8.2 Totals, Part 3, Column 9.
9.	Book/adjusted carrying value at the end of current period (Lines 1+2+3+4-5+6-7-8).
	Deduct total nonadmitted amounts
	Statement value at end of current period (Line 9 minus Line 10).

SCHEDULE B – VERIFICATION BETWEEN YEARS

Mortgage Loans

	Book value/recorded investment excluding accrued interest, December 31 of prior year
۷.	Cost of acquired:
	2.1 Actual cost at time of acquisition (Part 2, Column 7)
_	2.2 Additional investment made after acquisition (Part 2, Column 8)
3.	Capitalized deferred interest and other:
	3.1 Totals, Part 1, Column 12
	3.2 Totals, Part 3, Column 11
4.	Accrual of discount.
5.	Unrealized valuation increase/(decrease):
	5.1 Totals, Part 1, Column 9
	5.2 Totals, Part 3, Column 8
6.	Total gain (loss) on disposals, Part 3, Column 18
7.	Deduct amounts received on disposals, Part 3, Column 15
8.	Deduct amortization of premium and mortgage interest points and commitment fees
9.	Total foreign exchange change in book value/recorded investment excluding accrued interest:
	9.1 Totals, Part 1, Column 13
	9.2 Totals, Part 3, Column 13
10.	Deduct current year's other-than-temporary impairment recognized:
	10.1 Totals, Part 1, Column 11
	10.2 Totals, Part 3, Column 10
11.	Book value/recorded investment excluding accrued interest at end of current period (Lines 1+2+3+4+5+6-7-8+9-10)
	Total valuation allowance.
13.	Subtotal (Line 11 plus Line 12).
	Deduct total nonadmitted amounts
15	Statement value of mortgage guined at and of guinent novied (Line 12 minus Line 14)

SCHEDULE BA - VERIFICATION BETWEEN YEARS

Other Long-Term Invested Assets

1.	Book/adjusted carrying value, December 31 of prior year
2.	Cost of acquired:
	2.1 Actual cost at time of acquisition (Part 2, Column 8)
	2.2 Additional investment made after acquisition (Part 2, Column 9)
3.	Capitalized deferred interest and other:
	3.1 Totals, Part 1, Column 16
	3.2 Totals, Part 3, Column 12
4.	Accrual of discount
5.	Unrealized valuation increase/(decrease):
	5.1 Totals, Part 1, Column 13
	5.2 Totals, Part 3, Column 9
6.	Total gain (loss) on disposals, Part 3, Column 19
7.	Deduct amounts received on disposals, Part 3, Column 16.
8.	Deduct amortization of premium and depreciation.
9.	Total foreign exchange change in book/adjusted carrying value:
	9.1 Totals, Part 1, Column 17
	9.2 Totals, Part 3, Column 14
10.	Deduct current year's other-than-temporary impairment recognized:
	10.1 Totals, Part 1, Column 15
	10.2 Totals, Part 3, Column 11
11.	Book/adjusted carrying value at end of current period (Lines 1+2+3+4+5+6-7-8+9-10)
12.	Deduct total nonadmitted amounts
13	Statement value at end of current period (Line 11 minus Line 12)

SCHEDULE D – VERIFICATION BETWEEN YEARS

Bonds and Stocks

1.	Book/adjusted carrying value, December 31 of prior year	50,602,420
2.	Cost of bonds and stocks acquired, Part 3, Column 7	
3.		
4.	Unrealized valuation increase/(decrease):	
	4.1 Part 1, Column 12	
	4.2 Part 2, Section 1, Column 15	
	4.3 Part 2, Section 2, Column 13	
	4.4 Part 4, Column 11	
5.	Total gain (loss) on disposals, Part 4, Column 19	4 000 500
6.	Deduction consideration for bonds and stocks disposed of, Part 4, Column 7	4,863,529
7.	Deduct amortization of premium.	505,680
8.	· · · · · · · · · · · · · · · · · · ·	
	8.1 Part 1, Column 15	
	8.2 Part 2, Section 1, Column 19	
	8.3 Part 2, Section 2, Column 16	
^	8.4 Part 4, Column 15	
9.		
	9.1 Part 1, Column 14	
	9.2 Part 2 Section 1, Column 17	
	9.3 Part 2, Section 2, Column 14	
10.	5.4 Fait 4, Column income recognized as a result of prepayment penalties and/or acceleration fees. Note 50 Line (2)	
11.	Total investment income recognized as a result of prepayment penalties and/or acceleration fees, Note 5Q, Line (2)	45 461 743
12.	Deduct total nonadmitted amounts	
	Statement value at end of current period (Line 11 minus Line 12)	

SCHEDULE D - SUMMARY BY COUNTRY

	Lo	ng-Term Bonds and Stocks	OWNED December 31 o	f Current Year		
			1 Book/Adjusted	2	3	4
Description			Carrying Value	Fair Value	Actual Cost	Par Value of Bonds
BONDS						
	1.	•			21,038,312	
Governments (including all obligations	2.					
guaranteed by governments)	3.	Other Countries				
	4.	Totals	15,605,600	15,200,950	21,038,312	14,710,000
U.S. States, Territories and Possessions						
(direct and guaranteed)	5.	Totals	2,037,183	2,015,594	2,181,136	2,015,000
U.S. Political Subdivisions of States, Territories						
and Possessions (direct and guaranteed)	6.	Totals				
U.S. Special Revenue and Special Assessment						
Obligations and all Non-Guaranteed						
Obligations of Agencies and Authorities of						
Governments and their Political Subdivisions	7.	Totals	19,826,844	19,316,370	18,001,448	21,170,881
Industrial and Miscellaneous, SVO Identified	8.	United States	, , , , , , , , , , , , , , , , , , ,	5,138,214	4,991,440	5,000,000
Funds, Unaffiliated Bank Loans, Unaffiliated	9.	Canada		1,045,150	1,000,000	1,000,000
Certificates of Deposit and Hybrid Securities	10.	Other Countries	1 ,999 ,797	1,992,580	1,997,060	2,000,000
(unaffiliated)	11.	Totals	7,992,117	8,175,944	7,988,500	8,000,000
Parent, Subsidiaries and Affiliates	12.	Totals				
	13.	Total Bonds	45,461,744	44,708,858	49,209,396	45,895,881
PREFERRED STOCKS						
	14.	United States				
Industrial and Miscellaneous (unaffiliated)	15.	Canada				
	16.	Other Countries				
	17.	Totals				
Parent, Subsidiaries and Affiliates	18.	Totals				
	19.	Total Preferred Stocks				
COMMON STOCKS		•	•	•		
	20.	United States				
Industrial and Miscellaneous (unaffiliated),	21.					
Mutual Funds, Unit Investment Trusts, Closed-	22.	i				
End Funds and Exchange Traded Funds	23.					
Parent, Subsidiaries and Affiliates	24.					
,	25.					
	26.					
	27.		45,461,744	44,708,858	49,209,396	
		. ota. Donas ana otocks	10, 101,177	11,700,000	10,200,000	I

SCHEDULE D - PART 1A - SECTION 1

Quality and Maturity Distribution of All Bonds Owned December 31, at Book/Adjusted Carrying Values by Major Types of Issues and NAIC Designations

	1	2	3	4	5	6	7	8	9	10	11	12
	4.77	Over 1 Year Through	Over 5 Years	Over 10 Years	0 00 1/	No Maturity	Total	Col. 7 as a	Total from Col. 7	% From Col. 8		Total Privately Place
NAIC Designation 1. U.S. Governments	1 Year or Less	5 Years	Through 10 Years	Through 20 Years	Over 20 Years	Date	Current Year	% of Line 12.7	Prior Year	Prior Year	Traded	(a)
1.1 NAIC 1	4,145,080	15,057,159				XXX	19,202,239	34.6	36,972,211	64.2	10 202 220	
	4, 145,080	15,057,159					19,202,239				19,202,239	
1.2 NAIC 2 1.3 NAIC 3						XXX XXX						-
	-											
1.4 NAIC 4						XXX						-
1.5 NAIC 5						XXX						
1.6 NAIC 6		45 057 450				XXX	40,000,000	04.0	00.070.044	04.0	40,000,000	
1.7 Totals	4,145,080	15,057,159				XXX	19,202,239	34.6	36,972,211	64.2	19,202,239	
2. All Other Governments												
2.1 NAIC 1						XXX						
2.2 NAIC 2						XXX						
2.3 NAIC 3						XXX						
2.4 NAIC 4						XXX						
2.5 NAIC 5						XXX						
2.6 NAIC 6						XXX						
2.7 Totals						XXX						
3. U.S. States, Territories and	Possessions, etc., Gua	ranteed										
3.1 NAIC 1	1,216,777	820,406				XXX	2,037,183	3.7			2,037,183	
3.2 NAIC 2	, , , ,	, , , , ,				XXX	, , , , , ,				, , , , ,	
3.3 NAIC 3						XXX						
3.4 NAIC 4						XXX						
3.5 NAIC 5						XXX						
3.6 NAIC 6						XXX						
3.7 Totals	1.216.777	820.406				XXX	2,037,183	3.7			2,037,183	
4. U.S. Political Subdivisions			ed			MM	2,001,100	0.7			2,001,100	
4.1 NAIC 1		l	Ī			XXX						
4.2 NAIC 2						XXX						
4.3 NAIC 3						XXX						
4.4 NAIC 4						XXX						
4.5 NAIC 5						XXX						
4.6 NAIC 6						XXX						
4.7 Totals	-					XXX						
5. U.S. Special Revenue & S	L necial Assessment Oblig	ations etc. Non-Guaran	I steed			ΛΛΛ						
5.1 NAIC 1			6,196,936			XXX	26,221,696	47.3	10,639,024	18.5	26,221,696	
	9,046,393	10,470,307	0, 190,930				20,221,090	47 . 3	10,039,024	18.5	20,221,090	
5.2 NAIC 2 5.3 NAIC 3		·····				XXXXXX						
		·										-
5.4 NAIC 4						XXX						-
5.5 NAIC 5	-	 				XXX						
5.6 NAIC 6		40.470.555	0.400.555			XXX	00.004.555	.= .	40.000.00		00.004.777	
5.7 Totals	9,548,393	10,476,367	6,196,936			XXX	26,221,696	47.3	10,639,024	18.5	26,221,696	

SCHEDULE D - PART 1A - SECTION 1 (Continued) Quality and Maturity Distribution of All Bonds Owned December 31, at Book/Adjusted Carrying Values by Major Types of Issues and NAIC Designations

	1	2 Over 1 Year Through		4 Over 10 Years	5	6 No Maturity	7 Total	8 Col. 7 as a	9 Total from Col. 7	10 % From Col. 8		12 Total Privately Placed
NAIC Designation	1 Year or Less	5 Years	Through 10 Years	Through 20 Years	Over 20 Years	Date	Current Year	% of Line 12.7	Prior Year	Prior Year	Traded	(a)
Industrial and Miscellaneo												
6.1 NAIC 1	1,999,796		1,000,000			XXX	2,999,796	5.4	2,999,455	5.2	2,999,796	
6.2 NAIC 2			4,992,320			XXX	4,992,320	9.0	6,990,713	12.1	4,992,320	
6.3 NAIC 3						ХХХ						
6.4 NAIC 4						XXX						
6.5 NAIC 5						XXX						
6.6 NAIC 6						XXX						
6.7 Totals	1,999,796		5,992,320			XXX	7,992,116	14.4	9,990,168	17.3	7,992,116	
7. Hybrid Securities												
7.1 NAIC 1						XXX						
7.2 NAIC 2						ХХХ						
7.3 NAIC 3						XXX						
7.4 NAIC 4						XXX						
7.5 NAIC 5						XXX						
7.6 NAIC 6						XXX						
7.7 Totals						XXX						
8. Parent, Subsidiaries an	nd Affiliates											
8.1 NAIC 1						XXX						
8.2 NAIC 2						XXX						
8.3 NAIC 3						XXX						
8.4 NAIC 4						XXX						
8.5 NAIC 5						XXX						
8.6 NAIC 6						XXX						
8.7 Totals						XXX						
9. SVO Identified Funds						7000						
9.1 NAIC 1	ХХХ	XXX	XXX	XXX	XXX							
9.2 NAIC 2	XXX	XXX	XXX	XXX	XXX							
9.3 NAIC 3	XXX	XXX	XXX	XXX	XXX							
9.4 NAIC 4	XXX	XXX	XXX	XXX	XXX							
9.5 NAIC 5	XXX	XXX	XXX	XXX	XXX							
9.6 NAIC 6	XXX	XXX	XXX	XXX	XXX							
9.7 Totals	XXX	XXX	XXX	XXX	XXX							
10. Unaffiliated Bank Loans	AAA	7///	AAA	AAA	AAA							
10.1 NAIC 1						XXX						
10.2 NAIC 2						XXX						
10.3 NAIC 3						XXX						
10.4 NAIC 4						XXX						
10.5 NAIC 5						XXX						
10.6 NAIC 6						XXX						
10.7 Totals						XXX						
11. Unaffiliated Certificate	e of Denosit					۸۸۸						
11.1 NAIC 1	l nehosir					XXX						
11.2 NAIC 1						XXX						
						ΛΛΛ						
11.3 NAIC 3						XXXXXX						
11.4 NAIC 4												
11.5 NAIC 5		 		 		XXX						
11.6 NAIC 6						XXX						
11.7 Totals		[[XXX						

SCHEDULE D - PART 1A - SECTION 1 (Continued) Quality and Maturity Distribution of All Bonds Owned December 31, at Book/Adjusted Carrying Values by Major Types of Issues and NAIC Designates.

				of All Bonds Owned De			s by Major Types of Is					
	1	2	3	4	5	6	7	8	9	10	11	12
		Over 1 Year Through	Over 5 Years	Over 10 Years		No Maturity	Total	Col. 7 as a	Total from Col. 7	% From Col. 8	Total Publicly	Total Privately Placed
NAIC Designation	1 Year or Less	5 Years	Through 10 Years	Through 20 Years	Over 20 Years	Date	Current Year	% of Line 12.7	Prior Year	Prior Year	Traded	(a)
12. Total Bonds Current Year	d) 4C 040 04C	00 050 000	7 400 000				FO 400 044	04.0	XXX	VVV	FO 400 044	
12.1 NAIC 1	d)16,910,046	26,353,932	7,196,936				50,460,914	91.0		XXX XXX	50,460,914	
12.2 NAIC 2	d)		4,992,320				4,992,320	9.0	XXX XXX	XXX	4,992,320	
12.3 NAIC 3	d)								XXX	XXX		
12.4 NAIC 4 ^(c)	d)						(c)		XXX	XXX		
	d)	-					(c)		XXX	XXX		
12.6 NAIC 6(c	40.040.040	00 050 000	40, 400, 050				(b) 55 450 004	100.0			FF 4F0 004	
12.7 Totals	16,910,046	26,353,932	12,189,256				(b)55,453,234	100.0	XXX	XXX	55,453,234	
12.8 Line 12.7 as a % of Col. 7	30.5	47.5	22.0				100.0	XXX	XXX	XXX	100.0	
13. Total Bonds Prior Year												
13.1 NAIC 1	9,010,173	31,779,218	9,821,299				XXX	XXX	50,610,690	87.9	48,611,235	1,999,455
13.2 NAIC 2	1,999,135		2,997,455	1,994,123			XXX	XXX	6,990,713	12.1	3,991,578	2,999,135
13.3 NAIC 3							XXX	XXX				
13.4 NAIC 4							XXX	XXX				
13.5 NAIC 5							XXX	XXX	(C)			
13.6 NAIC 6							XXX	XXX	(C)			
13.7 Totals	11,009,308	31,779,218	12,818,754	1,994,123			XXX	XXX	^(b) 57 , 601 , 403	100.0	52,602,813	
13.8 Line 13.7 as a % of Col. 9	19.1	55.2	22.3	3.5			XXX	XXX	100.0	XXX	91.3	8.7
14. Total Publicly Traded Bonds												
14.1 NAIC 1	16,910,047	26,353,932	7 , 196 , 936				50,460,915	91.0	48,611,235	84.4	50,460,915	XXX
14.2 NAIC 2			4,992,320				4,992,320	9.0	3,991,578	6.9	4,992,320	XXX
14.3 NAIC 3												XXX
14.4 NAIC 4												ХХХ
14.5 NAIC 5												XXX
14.6 NAIC 6												XXX
14.7 Totals	16,910,047	26,353,932	12,189,256				55,453,235	100.0	52,602,813	91.3	55, 453, 235	XXX
14.8 Line 14.7 as a % of Col. 7	30.5	47 . 5	22.0				100.0	XXX	XXX	XXX	100.0	XXX
14.9 Line 14.7 as a % of Line												
12.7, Col. 7, Section 12	30.5	47.5	22.0				100.0	XXX	XXX	XXX	100.0	XXX
15. Total Privately Placed Bonds												
15.1 NAIC 1									1,999,455	3.5	ХХХ	
15.2 NAIC 2									2,999,135	5.2	XXX	
15.3 NAIC 3											XXX	
15.4 NAIC 4											XXX	
15.5 NAIC 5											XXX	
15.6 NAIC 6											XXX	
15.7 Totals									4,998,590	8.7	ХХХ	
15.8 Line 15.7 as a % of Col. 7								XXX	XXX	ХХХ	XXX	
15.9 Line 15.7 as a % of Line												
12.7, Col. 7, Section 12								XXX	XXX	XXX	XXX	

(a) Includes \$ freely tradable under SEC Rule 144 or qualified for resale under SEC Rule 144A.

(b) Includes \$

(c) Includes \$ prior year of bonds with 5GI designations and \$current year, \$prior year of bonds with 6* designations. "5GI" means the NAIC designation was assigned by the SVO in ...current year, \$

..; NAIC 6 \$

SCHEDULE D - PART 1A - SECTION 2

			of All Bonds Owned	December 31, At B			r Type and Subtype	of Issues				
Distribution by Type	1 1 Year or Less	2 Over 1 Year Through 5 Years	3 Over 5 Years Through 10 Years	4 Over 10 Years Through 20 Years	5 Over 20 Years	6 No Maturity Date	7 Total Current Year	8 Col. 7 as a % of Line 12.09	9 Total from Col. 7 Prior Year	10 % From Col. 8 Prior Year	11 Total Publicly Traded	12 Total Privately Placed
1. U.S. Governments		Ĭ	Ĭ	Ŭ								
1.01 Issuer Obligations	4,145,080	15,057,159				XXX	19,202,239	34.6	36,972,211	64.2	19,202,239	
1.02 Residential Mortgage-Backed Securities						XXX						
1.03 Commercial Mortgage-Backed Securities						XXX				<u> </u>		
1.04 Other Loan-Backed and Structured Securities						XXX						
1.05 Totals	4,145,080	15,057,159				XXX	19,202,239	34.6	36,972,211	64.2	19,202,239	
2. All Other Governments	, .,	.,,					1, 1, 1, 1, 1		,-,		., . ,	
2.01 Issuer Obligations						XXX						
2.02 Residential Mortgage-Backed Securities						XXX				ll		
2.03 Commercial Mortgage-Backed Securities						XXX						
2.04 Other Loan-Backed and Structured Securities						XXX						
2.05 Totals						XXX						
U.S. States, Territories and Possessions, Guaranteed										 		
3.01 Issuer Obligations	1,216,777	820.406				XXX	2,037,183	3 7			2 , 037 , 183	
3.02 Residential Mortgage-Backed Securities		020,400				XXX					2,007,100	
3.03 Commercial Mortgage-Backed Securities						XXX						
						XXX				······		
3.04 Other Loan-Backed and Structured Securities	4 040 777	000 400					0.007.400	0.7			0.007.400	
3.05 Totals	1,216,777	820,406				XXX	2,037,183	3.7			2,037,183	
4. U.S. Political Subdivisions of States, Territories and Possessions	Guaranteed					VVV						
4.01 Issuer Obligations						XXX				······		
4.02 Residential Mortgage-Backed Securities						XXX				ļ		
4.03 Commercial Mortgage-Backed Securities												
4.04 Other Loan-Backed and Structured Securities						XXX						
4.05 Totals						XXX						
5. U.S. Special Revenue & Special Assessment Obligations, etc., Non	-Guaranteed											
5.01 Issuer Obligations	8,714,853	9,930,537	6, 196, 936			XXX	24,842,326	44.8	8,009,956	13.9	24,842,326	
5.02 Residential Mortgage-Backed Securities	833,540	545,830				XXX	1,379,370	2.5	2,629,067	4.6	1,379,371	
5.03 Commercial Mortgage-Backed Securities						.LXXX						
5.04 Other Loan-Backed and Structured Securities						XXX				i i		
5.05 Totals	9,548,393	10,476,367	6,196,936			XXX	26,221,696	47.3	10,639,023	18.5	26,221,697	
6. Industrial and Miscellaneous	0,0.0,000	10,110,001	0,100,000						,,		,,	
6.01 Issuer Obligations	1,999,796		5,992,320			XXX	7,992,116	14.4	9,990,168	17.3	7 , 992 , 116	
6.02 Residential Mortgage-Backed Securities						XXX	7,002,110				, ,002,110	
6.03 Commercial Mortgage-Backed Securities						XXX						
6.04 Other Loan-Backed and Structured Securities						XXX	†			·····		
6.04 Other Loan-Backed and Structured Securities	1.999.796		5.992.320			XXX	7.992.116	14.4	0 000 160	17.0	7.992.116	
6.05 Totals	1,999,790		5,992,320			λλλ	7,992,110	14.4	9,990,168	17.3	7,992,110	
7. Hybrid Securities						VVV						
7.01 Issuer Obligations						XXX				·····		
7.02 Residential Mortgage-Backed Securities						XXX				······		
7.03 Commercial Mortgage-Backed Securities						XXX						
7.04 Other Loan-Backed and Structured Securities.						XXX						
7.05 Totals						XXX						
Parent, Subsidiaries and Affiliates 8.01 Issuer Obligations						XXX						
8.02 Residential Mortgage-Backed Securities						XXX	T			ļ		
						XXX	†			·····		
8.03 Commercial Mortgage-Backed Securities		····				XXX	 	·		<u> </u>		
8.04 Other Loan-Backed and Structured Securities		····	<u> </u>				 	ļ		<u> </u>		
8.05 Affiliated Bank Loans – Issued						XXX	 	ļ		ļ		
8.06 Affiliated Bank Loans – Acquired						XXX						
8.07 Totals		I	I			I XXX	1			1		

SCHEDULE D - PART 1A - SECTION 2 (Continued)

		viaturity Distribution	n of All Bonds Owne	ed December 31, at E			r Type and Subtype					
D: 17 15 1 7	1	2 Over 1 Year	Over 5 Years	4 Over 10 Years	5	6 No Maturity	7 Total	8 Col. 7 as a	9 Total from Col. 7	10 % From Col. 8	11 Total Publicly	12 Total Privately
Distribution by Type 9. SVO Identified Funds	1 Year or Less	Through 5 Years	Through 10 Years	Through 20 Years	Over 20 Years	Date	Current Year	% of Line 12.09	Prior Year	Prior Year	Traded	Placed
9. SVO Identified Funds 9.01 Exchange Traded Funds Identified by the SVO	XXX	XXX	XXX	XXX	XXX							
0. Unaffiliated Bank Loans												
10.01 Bank Loans - Issued						XXX						
10.02 Bank Loans – Acquired						XXX						
10.03 Totals						XXX						
Unaffiliated Certificates of Deposit Totals						XXX						
2. Total Bonds Current Year						AAA						
12.01 Issuer Obligations	16,076,506	25,808,102	12,189,256			XXX	54.073.864	97.5	XXX	l xxx l	54.073.864	
12.02 Residential Mortgage-Backed Securities	833.540					XXX	1,379,370	2.5	XXX	XXX	1,379,371	
12.03 Commercial Mortgage-Backed Securities						XXX	1,070,070		XXX	XXX		
12.04 Other Loan-Backed and Structured Securities						XXX			XXX	XXX		
12.05 SVO Identified Funds	XXX	XXX	XXX	XXX	XXX				XXX	XXX		
12.06 Affiliated Bank Loans						XXX			XXX	XXX		
12.07 Unaffiliated Bank Loans						XXX			XXX	XXX		
12.08 Unaffiliated Certificates of Deposit						XXX			XXX	XXX		
12.09 Totals	16,910,046	26,353,932	12,189,256				55,453,234	100.0	XXX.	XXX	55,453,235	
12.10 Lines 12.09 as a % Col. 7	30.5	47 . 5	22.0				100.0	XXX	XXX	XXX	100.0	
3. Total Bonds Prior Year												
13.01 Issuer Obligations	10 , 208 , 163	29,951,295	12,818,754	1,994,123		XXX	XXX	XXX	54,972,335	95.4	49,973,746	4,998,5
13.02 Residential Mortgage-Backed Securities	801,144	1,827,923				XXX	ХХХ	XXX	2,629,067	4.6	2,629,067	
13.03 Commercial Mortgage-Backed Securities						XXX	XXX	XXX				
13.04 Other Loan-Backed and Structured Securities						XXX	ДХХХ	ДХХХ				
13.05 SVO Identified Funds	XXX	XXX	XXX	XXX	XXX		ДХХХ	ДХХХ				
13.06 Affiliated Bank Loans						XXX	ДХХХ	XXX				
13.07 Unaffiliated Bank Loans						XXX	XXX	XXX				
13.08 Unaffiliated Certificates of Deposit						XXX	XXX	XXX				
13.09 Totals	11,009,307	31,779,218	12,818,754	1,994,123			XXX	XXX	57,601,402	100.0	52,602,813	4,998,
13.10 Line 13.09 as a % of Col. 9	19.1	55.2	22.3	3.5			XXX	XXX	100.0	XXX	91.3	1
4. Total Publicly Traded Bonds	10 070 500	05 000 400	40 400 050			, , , , , , , , , , , , , , , , , , ,	54 070 004	.7.5	40.070.745		54 070 004	,,,,,,
14.01 Issuer Obligations	16,076,506	25,808,102	12,189,256			XXX	54,073,864	97.5	49,973,745	86.8	54,073,864	XXX
14.02 Residential Mortgage-Backed Securities	833,540	545,830				XXX	1,379,370	2.5	2,629,067	4.6	1,379,370	XXX
14.03 Commercial Mortgage-Backed Securities		•				XXX		-				XXX
14.04 Other Loan-Backed and Structured Securities	XXX	XXX	XXX	XXX	XXX	XXX	 	-				XXX
14.05 SVO Identified Funds				······		XXX	·	-				XXX
14.07 Unaffiliated Bank Loans						XXX	 	-				XXX
14.08 Unaffiliated Certificates of Deposit						XXX	·	-				XXX
14.09 Totals	16,910,046	26,353,932	12,189,256			////	55,453,234	100.0	52,602,812	91.3	55,453,234	XXX
14.10 Line 14.09 as a % of Col. 7	30.5	47.5	22.0					XXX	XXXXXX	XXX	100.0	XXX
14.11 Line 14.09 as a % of Line 12.09, Col. 7, Section 12	30.5	47.5	22.0				100.0	XXX	XXX	XXX	100.0	XXX
5. Total Privately Placed Bonds	00.0	11.0	22.0				100.0	7000	7007	7007	100.0	, , , , , , , , , , , , , , , , , , ,
15.01 Issuer Obligations						l xxx			4.998.590	8.7	XXX	
15.02 Residential Mortgage-Backed Securities						XXX					XXX	
15.03 Commercial Mortgage-Backed Securities		• • • • • • • • • • • • • • • • • • • •				XXX					XXX	•
15.04 Other Loan-Backed and Structured Securities						XXX					XXX	
15.05 SVO Identified Funds	XXX	XXX	XXX	XXX	XXX						XXX	
15.06 Affiliated Bank Loans						XXX		T		T	XXX	
15.07 Unaffiliated Bank Loans						XXX					XXX	
15.08 Unaffiliated Certificates of Deposit		***************************************				XXX					XXX	
15.09 Totals									4.998.590	8.7	XXX	
15.10 Line 15.09 as a % of Col. 7								XXX	XXX	XXX	XXX	
15.11 Line 15.09 as a % of Line 12.09. Col. 7. Section 12			T			T	T	XXX	XXX	XXX	XXX	

Schedule DA - Verification Between Yrs

NONE

Schedule DB - Part A - Verification

NONE

Schedule DB - Part B - Verification

NONE

Schedule DB - Part C - Section 1

NONE

Schedule DB - Part C - Section 2

NONE

Schedule DB - Verification

NONE

SCHEDULE E - PART 2 - VERIFICATION BETWEEN YEARS

(Cash Equivalents)

	1	2	3	4
	Total	Bonds	Money Market Mutual Funds	Other (a)
Book/adjusted carrying value, December 31 of prior year	6,998,983	6,998,983		
Cost of cash equivalents acquired	1,149,405,730	1, 149, 405, 730		
Accrual of discount	232,779	232,779		
Unrealized valuation increase/(decrease)				
Total gain (loss) on disposals				
Deduct consideration received on disposals	1,146,646,000	1,146,646,000		
Deduct amortization of premium				
Total foreign exchange change in book/adjusted carrying value				
Deduct current year's other-than-temporary impairment recognized				
10. Book/adjusted carrying value at end of current period (Lines 1+2+3+4+5-6-7+8-9)	9,991,492	9,991,492		
11. Deduct total nonadmitted amounts				
12. Statement value at end of current period (Line 10 minus Line 11)	9,991,492	9,991,492		

 $⁽a)\ Indicate\ the\ category\ of\ such\ investments,\ for\ example,\ joint\ ventures,\ transportation\ equipment$

Schedule A - Part 1

NONE

Schedule A - Part 2

NONE

Schedule A - Part 3

NONE

Schedule B - Part 1

NONE

Schedule B - Part 2

NONE

Schedule B - Part 3

NONE

Schedule BA - Part 1

NONE

Schedule BA - Part 2

NONE

Schedule BA - Part 3

NONE

SCHEDULE D - PART 1

												PARII									
												ember 31 of Current									
1	2		Code		6	7		Value	10	11		nange in Book / Adjuste	- , ,	45	10		Interes				ites
		3	4 F o r e i	5	NAIC Designation , NAIC Designation Modifier and SVO	n	8 Rate Used to Obtain	9		Book/ Adjusted	12 Unrealized Valuation	13 Current Year's	14 Current Year's Other Than Temporary	Total Foreign Exchange Change	16	17 Effective	18	19 Admitted Amount	20 Amount Rec.	21	22 Stated Contractual
CUSIP	Description		g	Bond	Administrat		Fair	Fair	Par	Carrying	Increase/	(Amortization)/	Impairment	In D (A C)	Rate	Rate	When	Due &	During	A = ==i== = =!	Maturity
Ronds - II S	Description Governments - Issuer Obligation	Code	n	CHAR	ive Symbo	I Cost	Value	Value	Value	Value	(Decrease)	Accretion	Recognized	B./A.C.V.	of	of	Paid	Accrued	Year	Acquired	Date
Borids 0.0	THOUSING URBAN DEVELOPMENT HUD		П																		
911759-MK-1.	3.25 08/01/ US TREASURY N/B T 7.625	ļ	 	2	1.A	1,590,000	94.7280	1,506,175	1,590,000	1,590,000					3.250	3.250	FA	21,531	51,675	05/18/2015	08/01/2028
912810-ET-1.	02/15/25	ļ			1.A	862,805	100.3870	547 , 109	545,000	548,441		(27,905)			7.625	2.398	FA	15,697	41,556	01/23/2012	02/15/2025
912810-EY-0.	US TREASURY N/B T 6.5				1.A	18.585.507	104.5540	13 . 147 . 666	12,575,000	13.467.159		(458.733)			6.500	2.592	MN	106 . 123	817.375	01/23/2012	11/15/2026
) - Bonds - U.S. Governments -	ssuer	0bliga	ations		21,038,312		15,200,950	14,710,000	15,605,600		(486,638)			XXX	XXX	XXX	143,351	910,606	XXX	XXX
	. Governments - Residential Mor				ies	,,.		.,,	, ,,,,,,	.,,		(/ /)						- ,	,		•
	. Governments - Commercial Mort																				
	. Governments - Other Loan-Back					1 24 020 242	I XXX	15 200 050	14 710 000	15 COE COO I		/40c c20\I			XXX	XXX	I XXX	140 051	040 606	VVV	I XXX
	0 - Bonds - U.S. Governments - S Other Governments - Issuer Obl			J.3. 60VE	THINEHLS	21,038,312		15,200,950	14,710,000	15,605,600		(486,638)		l	۸۸۸	۸۸۸	_ ^^^	143,351	910,606	XXX	۸۸۸
	Other Governments - Residentia			acked Sec	curities																
	Other Governments - Commercial																				
	Other Governments - Other Loan																				
	States, Territories and Poss ALASKA AK AKS 5.24 08/01/2026.		i (Dire	ect and 6	Juaranteed) -	- Issuer Ubligat		803,760	800,000	820,406		(12,316)		1	5.242	3.570	LFA	17 , 473	41,936	06/18/2012	08/01/2026
	NEW JERSEY NJ NJSMFH 3.77	·····				,		· ·	, i	, i		(12,310)						,	,		
646108-PZ-7.	11/01/2025 NEW JERSEY NJ NJSMFH 3.72		ļļ.		1.D FE	735,000	99.6650	732,538	735,000	735,000					3.772	3.772	MN	4,621	27 ,724	03/06/2015	11/01/2025
646108-QK-9 ₋					1.D FE	265,000	99.8090	264,494	265,000	265,000					3.722	3.722	MN	1,644	9,863	03/06/2015	05/01/2025
914460-FS-4.	UNIHGR 4.46 O		. .		1.C FE	242,096	99.9080	214,802	215,000	216,777		(1,518)			4.455	3.010	FA	3,991	9,578	05/22/2013	08/01/2025
0419999999	- Bonds - U.S. States, Territo		nd Pos	ssessions	(Direct and		VVV	0.045.504	0.045.000	2 027 402		(42,024)			VVV	VVV	VVV	07.700	00 404	VVV	VVV
Rondo II S	Guaranteed) - Issuer Obligat		/Diro	ct and Gu	iarantood)	2,181,136		2,015,594	2,015,000	2,037,183		(13,834)			XXX	XXX	XXX	27,729	89,101	XXX	XXX
	Bonds - U.S. States, Territories and Possessions (Direct and Guaranteed) - Residential Mortgage-Backed Securities Bonds - U.S. States, Territories and Possessions (Direct and Guaranteed) - Commercial Mortgage-Backed Securities																				
Bonds - U.S	. States, Territories and Posse	ssions	(Direc	ct and Gu	uaranteed) -	Other Loan-Back															
0509999999) - Bonds - U.S. States, Territo	ories a	nd Pos	ssessions	(Direct and																
	Guaranteed) - Subtotals - U.S Possessions (Direct and Guara			erritorie	s and	2.181.136	XXX	2.015.594	2.015.000	2.037.183		(13.834)			XXX	XXX	XXX	27.729	89.101	XXX	XXX
Bonds - U.S.	. Political Subdivisions of Sta			ries and	Possessions					2,037,103		(13,004)		l	۸۸۸	۸۸۸	۸۸۸	21,125	09,101	۸۸۸	۸۸۸
	Political Subdivisions of Sta									ities											
	. Political Subdivisions of Sta																				
	. Political Subdivisions of Sta										- D-1:4:1 0::-1:	:-:									
Bonds - U.S	. Special Revenue and Special A TFEDERAL HOME LOAN BANKS FHLB	Ssessme	ent ub	rigations	s and all Nor	1-Guaranteed Obt	igations of Ag	encies and Auth	orities of Gove	rnments and the	ir Politicai Subdi	Visions - issuer obi	gations	Ι							1
3130A0-A2-6.					1.A	4,989,500	98 . 7330	4,936,630	5,000,000	4,997,075		820			<u>4</u> .000	4.019	A0	45,000	200,000	10/09/2013	04/10/2028
3130A2-AU-0.	3.375 06/08	ļ			1.A	2,500,000	95.7610	2,394,013	2,500,000	2,500,000					3.375	3.375	JD	5,391	84,375	08/11/2014	06/08/2029
31358D-DR-2	FEDERAL NATIONAL MORTGAGE ASSO FNMAP 0 0				1.A	4,371,617	78.2580	5,900,616	7,540,000	6,196,936		222,200				3.685	N/A			06/10/2015	05/15/2030
673588-EQ-8.	OAKLAND UNIV MICH MI OKLHGR				1.E FE	750.000	99.6780	747 . 585	750,000	750,000		,			3.620	3.620	MN	3.469	27 . 150	05/23/2013	05/15/2025
673588-ER-6.	OAKLAND UNIV MICH MI OKLHGR				1.E FE.	220,000	99.0010	217 ,802	220,000	220,000					3.770	3.770	MN	1.060	8,294	05/23/2013	05/15/2026
	RHODE ISLAND HOUSING AND				I	1		· ·	, i	, i								, , , , , , , , , , , , , , , , , , , ,	,		
76221T-DD-8.	RHODE ISLAND HOUSING AND	ļ			1.B FE	745,000		743,838	745,000	745,000					3.836	3.836	A0	7 , 145	28,578	10/01/2014	04/01/2025
76221T-DE-6.	MORTG RI RISHSGSAN FRANCISCO CITY & CNTY CA	 	 -		1.B FE	825,000	99.6710	822,286	825,000	825,000					3.886	3.886	A0	8,015	32,060	10/01/2014	10/01/2025
79770G-BZ-8.	R CA SFRDEV	<u> </u>	<u> </u>		1.D FE	1,210,000	99.4740	1,203,635	1,210,000	1,210,000					4.080	4.080	FA	20,570	49,368	12/12/2014	08/01/2026

								SC	HEDU	LE D -	PART 1									
								Showing All L			ember 31 of Current									
1 1	2		odes 5	6	7	Fair	Value	10	11		hange in Book / Adjust		1 45	10	1 47	Interes		20		ates
CUSIP	Description	3 4 F o r e i g Code n	Bond	NAIC Designation , NAIC Designation Modifier and SVO Administrative Symbol	. Actual	Rate Used to Obtain Fair Value	9 Fair Value	Par Value	Book/ Adjusted Carrying Value	12 Unrealized Valuation Increase/ (Decrease)	Current Year's (Amortization)/	14 Current Year's Other Than Temporary Impairment Recognized	Total Foreign Exchange Change In B./A.C.V.	16 Rate	17 Effective Rate of	18 When Paid	Admitted Amount Due & Accrued	Amount Rec. During Year	21 Acquired	22 Stated Contractual Maturity Date
	SAN FRANCISCO CİTY & CNTY CA	Code II	CHAIN	1 1						(Decrease)		rtecognized	D./A.O.V.							
79770G-CA-2	- Bonds - U.S. Special Revenue	and Coosi		1.D FE	1,010,960	98.9970	989,970	1,000,000	1,003,462		2,664			4.410	4.303	FA	18,375	44 , 100	12/17/2014	08/01/2029
	Obligations and all Non-Guara and Authorities of Government Subdivisions - Issuer Obligat	anteed Öbli ts and Thei tions	igations of ir Politica	f Agencies al	16,622,077	XXX	17,956,375				225,684			XXX	XXX	XXX	109,025	473,925	XXX	XXX
	Special Revenue and Special As	ssessment (<u>Obligation</u>	<u>s and all Non</u>	-Guaranteed Obl					ir Political Subdi		Mortgage-Backed S	ecurities			I non I	0.450.1	11 107	0.1.10.1.100.10	1 04/05/0007
	Fannie Mae FNR 2011-144 BA			 1.A	1,379,371	98 . 4880	1,359,995	1,380,881	1,379,371		(1,330)			3.000	3.009	MON	3,452	41,427	01/24/2012	01/25/2027
	 Bonds - U.S. Special Revenue Obligations and all Non-Guara and Authorities of Government Subdivisions - Residential Mc 	anteed Öbli ts and Thei ortgage-Bad	igations of ir Politica cked Securi	f Agencies al ities	1,379,371		1,359,995	1,380,881			(1,330)			XXX	XXX	XXX	3,452	41,427	XXX	XXX
	Special Revenue and Special As																•			
	Special Revenue and Special As				-Guaranteed Obl	igations of Ag	encies and Auth	orities of Gove	rnments and The	ir Political Subdi	visions - Other Loan-	Backed and Structu	red Securities							
090999999	- Bonds - U.S. Special Revenue Obligations and all Non-Guara and Authorities of Government Subdivisions - Subtotals - U. Assessment Obligations and al	anteed Obli ts and Thei .S. Special	igations of ir Politica I Revenue a	f Agencies al and Special																
	Agencies of Governments and T	Their Polit	tical Subd	ivisions	18,001,448	XXX	19,316,370	21,170,881	19,826,844		224,354			XXX	XXX	XXX	112,477	515,352	XXX	XXX
Bonds - Indus	strial and Miscellaneous (Unafi	filiated)	- Issuer 0	bligations	, ,		, ,	, , , , , ,	.,,.		,							,		
114259-AX-2	DUKE ENERGY CORP DUK 5 3/4		1	2.A FE	1,000,000	104.4330	1,044,334	1,000,000	1,000,000		404			6.388	6.388	MS	18,809	63,880	09/12/2023	09/15/2033
26441C-BZ-7	09/15/33 NORDSON_CORP_NDSN_5.8	 	1	2.B FE	1,498,845	102.5250	1,537,875	1,500,000	1,498,984		134			5.750	5.760	MS	25,396	86,250	09/05/2023	09/15/2033
655663 - AB - 8 842587 - DT - 1			11	2.B FE 2.A FE	498,575 1,994,020	102.9450 102.0640	514,725 2,041,280	500,000 2,000,000	498,719 1,994,617		115 494			5.800 5.700	5.838 5.738	MS MS	8,539 33,567	29,000 114,000	09/07/2023 09/05/2023	09/15/2033 03/15/2034
13607L-WW-9	6.092 10/03/33MACQUARIE GROUP LTD MQGAU 4		1	1.F FE	1,000,000	104.5150	1,045,150	1,000,000	1,000,000					6.092	6.091	A0	14,892	60,920	09/26/2023	10/03/2033
55608P-AQ-7		D.	(Ilnaffilia	1.E FE	1,997,060	99.6290	1,992,580	2,000,000	1,999,797		341			4.000	4.018	JJ	33,778	80,000	07/23/2015	07/29/2025
1010000000	Obligations	Trancous (Onarrira	133001	7,988,500	XXX	8,175,944	8,000,000	7,992,116		1,084			XXX	XXX	XXX	134,981	434,050	XXX	XXX
	strial and Miscellaneous (Unaf																•			
	strial and Miscellaneous (Unaf																			
	strial and Miscellaneous (Unafi				Structured Seci	ırıtıes					1	I								
	- Bonds - Industrial and Misce Subtotals - Industrial and Mi	iscellaneou			7,988,500	XXX	8,175,944	8,000,000	7,992,116		1,084			XXX	XXX	XXX	134,981	434,050	XXX	XXX
	id Securities - Issuer Obligat																			
	id Securities - Residential Mon																			
	id Securities – Commercial Mori id Securities – Other Loan–Back																			
	nt. Subsidiaries and Affiliates																			
	nt, Subsidiaries and Affiliates				ecurities															
Bonds - Parer	nt, Subsidiaries and Affiliates	s - Commerc	cial Mortg	age-Backed Se	curities															
	nt, Subsidiaries and Affiliates																			
	nt, Subsidiaries and Affiliates																			
	nt, Subsidiaries and Affiliates Identified Funds – Exchange Tra																			
	filiated Bank Loans - Unaffilia				310															
	filiated Bank Loans - Unaffilia																			
	filiated Certificates of Depos																			
	- Bonds - Total Bonds - Subtot				47,830,025	XXX	43,348,863	44,515,000	44,082,372		(273,704)			XXX	XXX	XXX	415,086	1,907,682	XXX	XXX
2429999999	- Bonds - Total Bonds - Subtot Backed Securities	tais - Kesi	idential Mo	ortgage-	1,379,371	XXX	1,359,995	1,380,881	1,379,371		(1,330)			XXX	XXX	XXX	3,452	41,427	XXX	XXX
25000000	99 Total Bonds				49,209,396		44,708,858				(275,034)			XXX	XXX	XXX		1,949,109	XXX	XXX
20099999	aa Tulai Dulius				45,205,390	I ^^^	44,700,000	4J,08J,001	45,401,743		(210,034)	<u> </u>	L	1 ^^^	T vvv	1 ۷۷۷	410,000	1,348,108	۸۸۸	۸۸۸

ANNUAL STATEMENT FOR THE YEAR 2024 OF THE SOLBERG REINSURANCE COMPANY

1.																
Line																
Numbe	rBook/	Αdjι	usted Carrying Value b	y NAI	C Designation Category For	ootnote	e:									
1A	1A	\$	30,678,982	1B	\$ 1,570,000	1C	\$	216,777	1D	\$ 4,033,868	1E	\$ 2,969,797	1F	\$ 1,000,000	1G	\$
1B	2A	\$	2,994,617	2B	\$ 1,997,702	2C	\$									
1C	3A	\$		3B	\$	3C	\$									
1D	4A	\$		4B	\$	4C	\$									
1E	5A	\$		5B	\$	5C	\$									
1F	6	\$														

Schedule D - Part 2 - Section 1

NONE

Schedule D - Part 2 - Section 2

NONE

Schedule D - Part 3

NONE

SCHEDULE D - PART 4

CUSIP Identification Description Description Description Date Name of Purchaser Stock Consideration Par Value Actual Cost Value (Decrease) HOUSING URBAN DEVELOPMINT HUD 3.25	change in Book/Adjusted Carrying Value 12 13 14 Current Year's Other-Than-Temporary Impairment Recognized Recognized (3.142) Carrent Year's Other-Than-Temporary Impairment Recognized (3.142) (3.142) (3.142)	t Year 15 Total Foreign Exchange Change in B./A.C.V. Book/ Adjusted Carrying Value at Disposal Date 410,000 410,000	Foreign Exchange Gain (Loss) on Disposal Realized Gai (Loss) on Disposal	n Total Gain (Loss) on Disposal	Dividends C Received During Year	Stated Contractual Maturity Date
CUSIP Identification Descripti	Current Year's Other-Than- Temporary Impairment Accretion Current Year's Other-Than- Temporary Impairment Recognized Change in B./A.C.V. (11+12-13)	Total Foreign Exchange Change in B./A.C.V. Book/ Adjusted Carrying Value at Disposal Date	Foreign Exchange Gain (Loss) on (Loss) on	n Total Gain (Loss) on	Bond Interest/Stock Dividends C Received During Year	Stated Contractual Maturity Date
CUSIP Guildrei Custe Cus	Current Year's Other-Than- rent Year's Total Change in B./A.C.V. (11+12-13)	Total Foreign Exchange Change in B./A.C.V. Book/ Adjusted Carrying Value at Disposal Date	Exchange Gain Realized Gai (Loss) on (Loss) on	(Loss) on	Interest/Stock Dividends Received During Year	Contractual Maturity Date
CUSIP Identification Description Date Name of Purchaser Stock Consideration Par Value Actual Cost Value (Amount of Carrying Increase) (Decrease) Actual Cost Value (Amount of Carrying Par Value (Amount of Carrying Value (Amount	rent Year's Temporary Impairment Recognized (11+12-13)	Total Foreign Exchange Change in B./A.C.V. Adjusted Carrying Value at Disposal Date	Exchange Gain Realized Gai (Loss) on (Loss) on	(Loss) on	Interest/Stock Dividends Received During Year	Contractual Maturity Date
CUSIP Identification Description Date Name of Purchaser Stock Consideration Par Value Actual Cost Value (Amount of Carrying Increase) (Decrease) Actual Cost Value (Amount of Carrying Par Value (Amount of Carrying Value (Amount	rent Year's Temporary Impairment Recognized (11+12-13)	Total Foreign Exchange Change in B./A.C.V. Adjusted Carrying Value at Disposal Date	Exchange Gain Realized Gai (Loss) on (Loss) on	(Loss) on	Interest/Stock Dividends Received During Year	Contractual Maturity Date
CUSIP Identification Description Description Date Name of Purchaser Stock Consideration Par Value Actual Cost Value (Amount of Carrying Increase) (Actual Cost Value (Amount of Carrying Value (Amount o	rent Year's Temporary Impairment Recognized (11+12-13)	Total Foreign Exchange Change in B./A.C.V. Adjusted Carrying Value at Disposal Date	Exchange Gain Realized Gai (Loss) on (Loss) on	(Loss) on	Interest/Stock Dividends Received During Year	Contractual Maturity Date
CUSIP Identification Description Description Description Description Date Name of Purchaser Name of Purchaser Number of Shares of Stock Consideration Par Value Actual Cost Value Valuation Increase/ (Arroin (Ar	rent Year's Temporary Change in B./A.C.V. Recognized (11+12-13)	Exchange Carrying Value at Disposal Date	Exchange Gain Realized Gai (Loss) on (Loss) on	(Loss) on	Dividends Received During Year	Contractual Maturity Date
Identification Description Description Description Description Description Date Name of Purchaser Shares of Stock Consideration Par Value Actual Cost Carrying Value Carrying	ortization)/ Impairment Recognized B./A.Č.V. (11+12-13)	Change in B./A.C.V. Disposal Date	(Loss) on (Loss) on	(Loss) on	Received During Year	Maturity Date
Stock Consideration Par Value Actual Cost Value (Decrease) Accusion Actual Cost Value (Decrease) Accusion Actual Cost Value (Decrease) Accusion Actual Cost Value (Decrease) Accusion Actual Cost Value (Decrease) Accusion Actual Cost Value (Decrease) Accusion Actual Cost Value (Decrease) Accusion Actual Cost Value (Decrease) Accusion Actual Cost Value (Decrease) Accusion Accusion Actual Cost Value (Decrease) Accusion Actual Cost Value (Decrease) Accusion Accusion Actual Cost Value (Decrease) Accusion Accusion Actual Cost Value (Decrease) Accusion Accusion Actual Cost Value (Decrease) Accusion	Recognized (11+12-13)	B./A.Č.V. Disposal Date			During Year	Date '
Bonds - U.S. Governments			Disposal	Disposal		
HOUSING URBAN DEVELOPMNT HUD 3.25	(3.142) (3.142)					0010410000
911759-MK-1_08/01/08/01/2024. Call 100.0000XXX	(3.142) (3.142)					0010410000
Bonds - AII Other Governments Bonds - U.S. States, Territories and Possessions (Direct and Guaranteed) IUNIVERSITY OF MINNESOTA NN UNIHGR	(3.142) (3.142)	410,000			13 325	.08/01/2028.
Bonds - U.S. States, Territories and Possessions (Direct and Guaranteed) IUNIVERSITY OF MINNESOTA NN UNIHGR	(3 1/2) (3 1/2)				10,020	XXX
TUNIVERSITY OF MINNESOTA MN UNIHGR I	(3 1/2) (3 1/2					
I IUNIVERSITY OF MINNESOTA MN UNIHGR I I I I I I I I I I I I I I I I I I I	(3 1/2)					
		205.000			0.400	00/04/0005
	(3,142) (3,142				9,133(_08/01/2025_
0509999999 - Bonds - U.S. States, Territories and Possessions (Direct and Guaranteed) 205,000 205,000 230,836 208,142 Bonds - U.S. Political Subdivisions of States, Territories and Possessions (Direct and Guaranteed)	(3, 142)	2) 205,000			9,133	XXX
bonds - U.S. Special Revenue and Special Assessment and all Non-Guaranteed Obligations of Agencies and Authorities of Governments and Their Political Subdivisions						
Dollus - 0.3. Special Nevenue and special Assessment and all north-outstandings of special nevenue and special assessment and all north-outstandings of special nevenue and special assessment and all north-outstandings of special nevenue and special assessment and all north-outstandings of special nevenue and special neve	163	3 1.248.529			10 200 (_01/25/2027_
3/30/22-36-7-1 railine mater into 2011-14-9 1 2014-14-	103	1,240,323	·····			01/23/2021
673588-EP-0_05/15/205/15/2024_ MaturityXXX1,000,0001,000,0001,000,0001,000,000		1,000,000				.05/15/2024.
090999999 - Bonds - U.S. Special Revenue and Special Assessment and all Non-Guaranteed Obligations of						
Agencies and Authorities of Governments and Their Political Subdivisions 2,248,529 2,248,529 2,247,164 2,248,366	163 163	3 2,248,529			36,389	XXX
Bonds - Industrial and Miscellaneous (Unaffiliated)		<u> </u>				
ARES FINANCE CO II LLC ARES 4 10/08/26 10/08/24 1 10/08/2024 Maturity 2,000,000 2,000,000 1,990,490 1,999,135	865	5 2.000.000			80,000	_10/08/2024_
Gertin-An-C. 1000/000 Z-1000/000	865 865				80.000	XXX
103333333	803	2,000,000			00,000	
Bonds - Parent, Subsidiaries and Affiliates						
Bonds - SVO Identified Funds						
Bonds - Unaffiliated Bank Dans						
Bonds - Unaffiliated Certificates of Deposit						
2509999997 - Bonds - Subtotals - Bonds - Part 4 4,863,529 4,863,529 4,878,490 4,865,643	(2,114) (2,114	4,863,529			138,847	XXX
250999999 - Bonds - Subtotals - Bonds 4,863,529 4,863,529 4,878,490 4,865,643	(2,114) (2,114	4,863,529			138,847	XXX
Preferred Stocks - Industrial and Miscellaneous (Unaffiliated) - Perpetual Preferred						
Preferred Stocks - Industrial and Miscellaneous (Unaffiliated) - Redeemable Preferred						
Preferred Stocks - Parent, Subsidiaries and Affiliates - Perpetual Preferred						
Preferred Stocks - Parent, Subsidiaries and Affiliates - Redeemable Preferred						
Common Stocks - Industrial and Miscellaneous (Unaffiliated) - Publicly Traded						
Common Stocks - Industrial and Miscellaneous (Unaffiliated) Other						
Common Stocks - Mutual Funds - Designations Assigned by the SVO						
Common Stocks - Mutual Funds - Designations Not Assigned by the SVO Common Stocks - Unit Investment Trusts - Designations Assigned by the SVO						
Common Stocks - Unit Investment Trusts - Designations assigned by the SVO						
Common Stocks - Other Investment Houses - Designations not Assigned by the Sto						
Common Stocks - Closed-End Funds - Designations sastinged by the SVO						
Common Stocks - Exchange Traded Funds						
Common Stocks - Parent, Subsidiaries and Affiliates - Publicly Traded						
Common Stocks - Parent, Subsidiaries and Affiliates - Other						
600999999 Totals 4,863,529 XXX 4,878,490 4,865,643	(2.114) (2.114	4.863.529			138,847	XXX

Schedule D - Part 5
NONE

Schedule D - Part 6 - Section 1

NONE

Schedule D - Part 6 - Section 2

NONE

Schedule DA - Part 1

NONE

Schedule DB - Part A - Section 1

NONE

Schedule DB - Part A - Section 2

NONE

Schedule DB - Part B - Section 1

NONE

Schedule DB - Part B - Section 2

NONE

Schedule DB - Part D - Section 1

NONE

Schedule DB - Part D - Section 2

NONE

Schedule DB - Part E

NONE

Schedule DL - Part 1

NONE

Schedule DL - Part 2

SCHEDULE E - PART 1 - CASH

OONEDOLL L			OAOII			
1	2	3	4	5	6	7
			Amount of Interest	Amount of Interest		
			Received	Accrued		
		Rate of	During	December 31 of		
Depository	Code	Interest	Year	Current Year	Balance	*
OPEN DEPOSITORIES	Code	IIIIeiesi	I Cai	Current real	Dalatice	
CHIPDOL N.A. Now York NV		0.006	330,736		4 650 065	XXX
CitiBank N.A. New York, NY.		0.036	330,730		4,650,265	۸۸۸
0199998 Deposits in						
allowable limit in any one depository - Open Depositories	XXX	XXX			43,540	XXX
0199999 Totals - Open Depositories	XXX	XXX	330,736		4,693,805	XXX
			000,100		.,,,,,,,,,	
		ļ				
	·····					
				• • • • • • • • • • • • • • • • • • • •		
	······					
	·····					
		·····				
		·····				
		l				
		<u> </u>				
		ļ				
		ļ				
		·····				
		·····				
						ļ
		<u></u>				
0399999 Total Cash on Deposit	XXX	XXX	330,736		4,693,805	XXX
0499999 Cash in Company's Office	XXX	XXX	XXX	XXX	, , , , , , , , , , , , , , , , , , , ,	XXX
0599999 Total Cash	XXX	XXX	330,736		4,693,805	XXX
0000000 10(a) 0a311	ΛΛΛ		330,730		4,000,000	۸۸۸

TOTALS	OF DEPOSITORY E	BALANCES ON THE LAS	T DAY OF EACH MO	NTH DURING THE CU	RRENT YEAR

1. January	13,858,286	4. April	8,135,219	7. July	10,747,072	10. October	5,984,524
2. February	7,504,500	5. May	11,369,808	8. August	5,125,029	11. November	11,518,281
3. March	7,791,380	6. June	10,554,269	9. September	5,631,606	12. December	4,693,805

SCHEDULE E - PART 2 - CASH EQUIVALENTS

Show Investments	O	04 -£ 0 V
Show investments	()When I lecember	31 Of CHIPPONT YOUR

		Show	Investments Owned	l December 31 of Curren	t Year			
1	2	3	4 Date	5 Rate of	6 Maturity	7 Book/Adjusted	8 Amount of Interest	9 Amount Received
CUSIP	Description	Code	Acquired	Interest	Date	Carrying Value	Due & Accrued	During Year
	ments - Issuer Obligations	1						
	TREASURY BILL.		12/30/2024		01/09/2025	3,596,640		420
	s - U.S. Governments - Issuer Obligations					3,596,640		420
	nents - Residential Mortgage-Backed Securities							
Bonds - U.S. Governm	nents - Commercial Mortgage-Backed Securities nents - Other Loan-Backed and Structured Securities							
						2 500 040 1		100
	s - U.S. Governments - Subtotals - U.S. Governments overnments - Issuer Obligations					3,596,640		420
	overnments - Issuer vorigations overnments - Residential Mortgage-Backed Securities							
Ronde - All Other Go	overnments – Commercial Mortgage-Backed Securities							
	overnments - Other Loan-Backed and Structured Securities							
Bonds - II S States	Territories and Possessions (Direct and Guaranteed) - Issuer Obligations							
Bonds - U.S. States	Territories and Possessions (Direct and Guaranteed) - Residential Mortgage-Backed	Securities						
Bonds - S States	Territories and Possessions (Direct and Guaranteed) - Commercial Mortgage-Backed S	ecurities						
Bonds - U.S. States.	Territories and Possessions (Direct and Guaranteed) - Other Loan-Backed and Struc	tured Securities						
	cal Subdivisions of States, Territories and Possessions (Direct and Guaranteed) - I							,
	cal Subdivisions of States, Territories and Possessions (Direct and Guaranteed) - R		Securities					
Bonds - U.S. Politic	cal Subdivisions of States, Territories and Possessions (Direct and Guaranteed) - C	ommercial Mortgage-Backed	Securities					
Bonds - U.S. Politic	cal Subdivisions of States, Territories and Possessions (Direct and Guaranteed) – 0	ther Loan-Backed and Struc	tured Securities					
Bonds - U.S. Special	Revenue and Special Assessment Obligations and all Non-Guaranteed Obligations of	Agencies and Authorities o	of Governments and Their	r Political Subdivisions -	Issuer Obligations			
XXX	FANNIE DISCOUNT NOTE.	<u> </u>	12/26/2024		01/07/2025	3,996,882		2,076
XXX	FHLBDN 0.0 06/01/2022		12/30/2024		01/07/2025	1,399,018		164
XXX	FHLBDN 0.0 06/01/2022		12/27/2024		01/09/2025	998,953		131
	s - U.S. Special Revenue and Special Assessment Obligations and all Non-Guaranteed Obligations	Obligations of Agencies a	nd Authorities of Gover	nments and Their Political	Subdivisions -	6.394.853		2.371
Bonds - U.S. Special	Revenue and Special Assessment Obligations and all Non-Guaranteed Obligations of	Agencies and Authorities o	f Governments and Their	r Political Subdivisions -	Residential Mortgage-Bac	ked Securities		, , ,
U.S. Special Revenue	and Special Assessment Obligations and all Non-Guaranteed Obligations of Agencies	and Authorities of Govern	ments and Their Polition	cal Subdivisions - Commerci	al Mortgage-Backed Secur	ities		
Bonds - U.S. Special	Revenue and Special Assessment Obligations and all Non-Guaranteed Obligations of	Agencies and Authorities o	of Governments and Their	r Political Subdivisions –	Other Loan-Backed and St	ructured Securities		
0909999999 - Bonds	s - U.S. Special Revenue and Special Assessment Obligations and all Non-Guaranteed	Obligations of Agencies an	nd Authorities of Gover	nments and Their Political				
Subdiv	isionsSubtotals - Subtotals - Special Revenue and Special Assessment Obligations a	nd all Non-Guaranteed Obliq	gations of Agencies and	I Authorities of Government:	s and Their Political			
Subdiv						6,394,853		2,371
	and Miscellaneous - Issuer Obligations							
Bonds - Industrial a	and Miscellaneous (Unaffiliated) - Residential Mortgage-Backed Securities							
Bonds - Industrial a	and Miscellaneous (Unaffiliated) – Commercial Mortgage-Backed Securities							
	and Miscellaneous (Unaffiliated) - Other Loan-Backed and Structured Securities							
	ities - Issuer Obligations							
Bonds - Hybrid Secur	ities - Residential Mortgage-Backed Securities							
	ities – Commercial Mortgage-Backed Securities ities – Other Loan-Backed and Structured Securities							
	rities - Other Loan-backed and Structured Securities							
	sidiaries and Affiliates Bonds - Residential Mortgage-Backed Securities							
	sidiaries and Affiliates Bonds - Residential Mortgage-Backed Securities							
	sidiaries and Affiliates Bonds - Other Loan-Backed and Structured Securities							
	sidiaries and Affiliates Bonds - Affiliated Bank Loans - Issued							
	sidiaries and Affiliates Bonds - Affiliated Bank Loans - Acquired							
	ed Funds - Exchange Traded Funds —as Identified by the SVO							
	Bank Loans - Unaffiliated Bank Loans - Issued							
	I Bank Loans - Unaffiliated Bank Loans - Acquired							
	s - Total Bonds - Subtotals - Issuer Obligations					9,991,493		2,791
	s - Total Bonds - Subtotals - Issuer obrigations					9.991.493		2,791
Sweep Accounts	5 TOTAL DOMAS SUDTOTALS - DOMAS					3,331,433		2,791
	Mutual Funds — as Identified by SVO							
All Other Money Mark								
Qualified Cash Pools								
Other Cash Equivalen								
	Il Cash Equivalents					9,991,493		2,791
0005555555 10la	II Odon Equivalento					3,331,493		2,791

1.											
Line											
Number	Book/A	Adjusted Carrying Value by	y NAIC	Designation Category F	ootnote	:					
1A	1A	\$ 9,991,493	1B	\$	1C	\$	1D	\$ 1E	\$ 1F	\$ 1G	\$
1B	2A	\$	2B	\$	2C	\$					
1C	3A	\$	3B	\$	3C	\$					
1D	4A	\$	4B	\$	4C	\$					
1E	5A	\$	5B	\$	5C	\$					
1F	6	¢									

SCHEDULE E - PART 3 - SPECIAL DEPOSITS

		1	PEDULE E - PART 3	Deposit the Benefit of All	s For Policyholders	All Other Special Deposits		
		Type of	Purpose of	3 Book/Adjusted	4 Fair	5 Book/Adjusted	6 Fair	
	States, etc.	Deposits	Deposits	Carrying Value	Value	Carrying Value	Value	
i	. Alabama Al							
i	. Alaska Ał . Arizona Aż			-				
i	. Arkansas Af	i i						
i	. California							
i	. Colorado Co							
	. Connecticut							
1	. Delaware DI							
9.	. District of Columbia Do	o						
10.	. FloridaFl							
11.	. Georgia G	Α						
12.	. Hawaii HI							
13.	. Idaho ID							
14.	. Illinois IL							
i	. Indiana IN							
	. lowa IA							
i	. Kansas Ks							
i	. Kentucky K		<u></u>					
	. Louisiana L <i>F</i> . Maine M							
i		i		-				
1	. Maryland M . Massachusetts M.							
i	. Michigan M	i i						
1	. Minnesota M							
i	. Mississippi M							
1	. Missouri M							
	. Montana M							
i i	. Nebraska NI			1		1		
i	. Nevada N			. <u>-</u>				
	. New Hampshire NI							
31.	. New Jersey No	J						
32.	. New Mexico NI	и						
i	. New York N	i i						
i	. North Carolina No							
i	. North Dakota NI	i						
	. Ohio Ol							
ı	. Oklahoma Ol							
1	Oregon Ol			+				
	. Pennsylvania P./ . Rhode Island RI							
1	. South CarolinaS							
i	. South CarolinaSt . South DakotaSI							
i	. Tennessee Th	i						
	. Texas Τλ							
1	. Utah U							
i	. Vermont V	i						
	. Virginia V							
i	. Washington W							
49.	. West Virginia W	v						
50.	. Wisconsin W	ı						
51.	. Wyoming W	Υ						
1	. American Samoa As							
1	. Guam Gi							
i .	. Puerto Rico Pf							
1	. U.S. Virgin Islands VI					+		
	. Northern Mariana Islands M							
i	. Canada C/		VVV					
	. Aggregate Alien and Other O		XXX					
	. Total	XXX	XXX	+		+ +		
	S OF WRITE-INS							
5801.			<u></u>					
5802.								
5803. 5898.	Sum of remaining write-ins for Li	ne		-				
	58 from overflow page	XXX	XXX					
5899.	Totals (Lines 5801 - 5803 + 589 (Line 58 above)	B) XXX	XXX			1 1		