| QUARTERLY STATEMENT |
|--|
| |
| OF THE |
| Amerigroup Iowa, Inc. |
| |
| |
| |
| |
| TO THE |
| Insurance Department |
| OF THE |
| |
| STATE OF |
| lowa |
| |
| FOR THE QUARTER ENDED JUNE 30, 2022 |
| HEALTH |

2022



HEALTH QUARTERLY STATEMENT

AS OF JUNE 30, 2022

OF THE CONDITION AND AFFAIRS OF THE

AMERIGROUP lowa, Inc.

NAIC Group Code __0871 __0871 __NAIC Company Code __15807 Employer's ID Number ___47:3863197

| Organized under the Laws of | lowa | State of Domicile or Port of Entry | IA |
|---------------------------------|--|------------------------------------|------------------------------|
| Country of Domicile | | | |
| Licensed as business type: | Health N | faintenance Organization | |
| Is HMO Federally Qualified? Y | es[]No[X] | | |
| Incorporated/Organized | 04/28/2015 | Commenced Business | 04/01/2016 |
| Statutory Home Office | 4600 Westown Parkway, Bldg. 3, Suite 200 | West De | s Moines, IA, US 50266 |
| | (Street and Number) | | State, Country and Zip Code) |
| Main Administrative Office | 130 | C Amerigroup Way | , , , , |
| | (5 | treet and Number) | |
| Vi | ginia Beach, VA, US 23464 | | 757-490-6900 |
| | own, State, Country and Zip Code) | | le) (Telephone Number) |
| Mail Address | 1300 Amerigroup Way | Virginia | Beach, VA, US 23484 |
| | (Street and Number or P O. Box) | | State, Country and Zip Code) |
| Primary Location of Books and F | Records 130 | 0 Amerigroup Way | |
| | (S | treet and Number) | |
| | ginia Beach, VA, US 23464 | | 757-490-6900 |
| (Giy di Ti | own, State, Country and Zip Code) | (Area Cod | e) (Telephone Number) |
| nternet Website Address | | elevanceheaith.com | |
| Statutory Statement Contact | Bette Lou Gronselh | - | 757-490-6900 |
| h-th- | (Name) | (Area | Code) (Telephona Number) |
| Detter | ronseth@elevancehealth.com (E-mail Address) | | |
| | (Lines Augess) | (| FAX Number) |
| | | OFFICERS | |
| Chairperson, President and | Inflam: Daniat taxos | | |
| Vice President and | Jeffrey Daniel Jones | Secretary | Kathleen Susan Kieler |
| Assistant Secretary | Jack Louis Young | Treasurer | Vincent Edward Scher |
| | | OTHER | |
| Eric (Rick) Kenneth Noble | Assistant Treasurer | | |
| Jack Louis | | DRS OR TRUSTEES | Brittany Lynn Drake |
| | | | |
| State of | lowaSS | | |
| County of | Polk SS | | |

The officers of this reporting entity being duly swom, each depose and say that they are the described officers of said reporting entity, and that on the reporting period stated above all of the herein described assets were the absolute property of the said reporting entity, free and clear from any liens or claims therein, except as herein stated, and that this condition and affairs of the said reporting entity as of the reporting period stated above, and of its income and deductions therefrom for the period ended, and have been completed in accordance with the NAIC Annual Statement Instructions and Accounting Practices and Procedures according to the extent that: (1) state faw may differ or. (2) that state respectively. Furthermore, the scope of this attestation by the described officers also includes the related corresponding electronic filing with the NAIC, when required, that is and to the enclosed statement. The electronic filing may be requested by various regulators in electronic filing of the electronic filing of the electronic filing with the NAIC, when required, that is and to the enclosed statement. The electronic filing may be requested by various regulators in electronic filing of the electronic filing with the NAIC, when required, that is and to the enclosed statement.

| Jeffry D. Jones | Vincent E. Schor | Hitty theft |
|---|--|------------------------------------|
| Jeffrey Daniel Jones Chairperson, President & CEO | Vincent Edward Scher Treasurer | Kathleen Susan Kiefer Secretary |
| Suits a per and sworn to before me this day a July and a | a. Is this an original filing? b. If no, 1 State the amendment number 2 Date filed 3. Number of pages attached | Yes[X]No[] |



| | ASC | SETS | | | |
|------------|--|------------------|------------------------|--------------------------|------------------------------------|
| | | 1 | Current Statement Date | 3 Net Admitted Assets | 4 December 31 Prior Year Net |
| | | Assets | Nonadmitted Assets | (Cols. 1 - 2) | Admitted Assets |
| 1. | | | 0 | | |
| 2. | Stocks: | | | | |
| | 2.1 Preferred stocks | | | | |
| | 2.2 Common stocks | | 0 | | |
| 3. | Mortgage loans on real estate: | | | | |
| | 3.1 First liens | 0 | 0 | 0 | |
| | 3.2 Other than first liens | 0 | 0 | 0 | |
| 4. | Real estate: | | | | |
| | 4.1 Properties occupied by the company (less \$ | | | | |
| | encumbrances) | 0 | 0 | 0 | |
| | 4.2 Properties held for the production of income (less | | | | |
| | \$ | 0 | 0 | 0 | |
| | 4.3 Properties held for sale (less \$ | | | | |
| | encumbrances) | 0 | 0 | 0 | |
| _ | | 0 | | | |
| 5. | Cash (\$23,465,083), cash equivalents | | | | |
| | (\$179,010,005) and short-term | | | | |
| | investments (\$1,201,534) | | | | |
| 6. | Contract loans (including \$ premium notes) | 0 | 0 | 0 | |
| 7. | Derivatives | | 0 | 0 | |
| 8. | Other invested assets | | | 0 | |
| 9. | Receivables for securities | 0 | 0 | 0 | |
| 10. | Securities lending reinvested collateral assets | | 0 | | |
| 11. | Aggregate write-ins for invested assets | | | 0 | 0 |
| 12. | Subtotals, cash and invested assets (Lines 1 to 11) | | | | |
| 13. | Title plants less \$ charged off (for Title insurers | | | | |
| | only) | 0 | 0 | .0 | |
| 14. | Investment income due and accrued | | 0 | | 4.448.809 |
| 15. | Premiums and considerations: | , ,,, | | , ,,,, | , , , |
| | 15.1 Uncollected premiums and agents' balances in the course of collection | 74 936 846 | 0 | 74 936 846 | 112 088 699 |
| | 15.2 Deferred premiums, agents' balances and installments booked but | | | 1,000,010 | |
| | deferred and not yet due (including \$ | | | | |
| | earned but unbilled premiums) | 0 | 0 | ٥ | |
| | | 0 | 0 | 0 | |
| | 15.3 Accrued retrospective premiums (\$ | 4 707 450 | | 4 707 450 | 174 001 |
| | contracts subject to redetermination (\$1,727,156) | 1,727,156 | 0 | | 1/4,961 |
| 16. | Reinsurance: | | | | |
| | 16.1 Amounts recoverable from reinsurers | | | | |
| | 16.2 Funds held by or deposited with reinsured companies | | | | |
| | 16.3 Other amounts receivable under reinsurance contracts | | | | |
| 17. | Amounts receivable relating to uninsured plans | 2,556,643 | | | 3,457,635 |
| 18.1 | Current federal and foreign income tax recoverable and interest thereon | 2,206,031 | 0 | | |
| 18.2 | Net deferred tax asset | 6,768,044 | | | 5, 167, 294 |
| 19. | Guaranty funds receivable or on deposit | 0 | 0 | 0 | |
| 20. | Electronic data processing equipment and software | 0 | 0 | 0 | |
| 21. | Furniture and equipment, including health care delivery assets | | | | |
| | (\$ | | | 0 | 0 |
| 22. | Net adjustment in assets and liabilities due to foreign exchange rates | 0 | 0 | 0 | |
| 23. | Receivables from parent, subsidiaries and affiliates | 0 | 0 | 0 | |
| 24. | Health care (\$8,548,381) and other amounts receivable | | | | |
| 25. | Aggregate write-ins for other than invested assets | | | | |
| 20. 26. | Total assets excluding Separate Accounts, Segregated Accounts and | | | | |
| 20. | Protected Cell Accounts (Lines 12 to 25) | 1, 109, 260, 700 | | | |
| 27. | From Separate Accounts, Segregated Accounts and Protected Cell | | | | |
| | Accounts | 0 | 0 | 0 | |
| 28. | Total (Lines 26 and 27) | 1,109,260,700 | 18,869,671 | 1,090,391,029 | 969,746,559 |
| | DETAILS OF WRITE-INS | | | | |
| 1101. | | | | 0 | |
| 1102. | | | | 0 | |
| 1103. | | | | 0 | |
| 1198. | Summary of remaining write-ins for Line 11 from overflow page | | | 0 | 0 |
| 1199. | | 0 | 0 | 0 N | 0 |
| | SIT Receivable | - | 0 | 0 2 0/6 0/7 | |
| 2501. | | | | | 0 |
| 2502. | Prepaid Expenses | | 2,062,116 | | 0 |
| 2503. | | | | | |
| 2598. | Summary of remaining write-ins for Line 25 from overflow page | | | | 0 |
| 2599. | Totals (Lines 2501 through 2503 plus 2598)(Line 25 above) | 5,308,363 | 2,062,116 | 3,246,247 | 0 |

ASSETS

LIABILITIES, CAPITAL AND SURPLUS

| | | | Current Period | - | Prior Year |
|-------|---|------------|----------------|---------------|-------------|
| | - | 1 | 2 | 3 | 4 |
| | | Covered | Uncovered | Total | Total |
| | Claims unpaid (less \$ reinsurance ceded) | | | | |
| 2. | Accrued medical incentive pool and bonus amounts | | | | |
| 3. | Unpaid claims adjustment expenses | | | 7 , 177 , 574 | |
| 4. | Aggregate health policy reserves, including the liability of | | | | |
| | \$0 for medical loss ratio rebate per the Public | 17 000 070 | | 17,000,070 | 47 000 500 |
| _ | Health Service Act | | | | |
| 5. | Aggregate life policy reserves | | | | |
| 6. | Property/casualty unearned premium reserve | | | | |
| 7. | Aggregate health claim reserves | | | | |
| 8. | Premiums received in advance | | | | |
| 9. | General expenses due or accrued | | | | 9,442,666 |
| 10.1 | Current federal and foreign income tax payable and interest thereon | | | | |
| | (including \$ on realized gains (losses)) | | | | |
| 10.2 | Net deferred tax liability | | | | |
| 11. | Ceded reinsurance premiums payable | | | | |
| 12. | Amounts withheld or retained for the account of others | | | | |
| 13. | Remittances and items not allocated | | | | |
| 14. | Borrowed money (including \$ current) and | | | | |
| | interest thereon \$ (including | | | | |
| | \$ | | | | |
| 15. | Amounts due to parent, subsidiaries and affiliates | | | | |
| 16. | Derivatives | | | | |
| 17. | Payable for securities | | | | |
| 18. | Payable for securities lending | | | | |
| 19. | Funds held under reinsurance treaties (with \$ | | | | |
| | authorized reinsurers, \$0 unauthorized | | | | |
| | reinsurers and \$0 certified reinsurers) | | | 0 | 0 |
| 20. | Reinsurance in unauthorized and certified (\$ | | | | |
| | companies | | | 0 | 0 |
| 21. | Net adjustments in assets and liabilities due to foreign exchange rates | | | | 0 |
| 22. | Liability for amounts held under uninsured plans | | | | 14,676,423 |
| 23. | Aggregate write-ins for other liabilities (including \$ | | | | |
| | current) | | | | |
| 24. | Total liabilities (Lines 1 to 23) | | | | |
| 25. | Aggregate write-ins for special surplus funds | | | 0 | 0 |
| 26. | Common capital stock | | | | 10 |
| 27. | Preferred capital stock | | | | |
| 28. | Gross paid in and contributed surplus | | | | |
| 29. | Surplus notes | | | | |
| 30. | Aggregate write-ins for other than special surplus funds | | | | 0 |
| 31. | Unassigned funds (surplus) | XXX | XXX | | |
| 32. | Less treasury stock, at cost: | | | | |
| | 32.1 shares common (value included in Line 26 | | | | |
| | \$ | XXX | XXX | | |
| | 32.2 shares preferred (value included in Line 27 | | | | |
| | \$ | | | | |
| 33. | Total capital and surplus (Lines 25 to 31 minus Line 32) | XXX | XXX | | |
| 34. | Total liabilities, capital and surplus (Lines 24 and 33) | XXX | XXX | 1,090,391,029 | 969,746,559 |
| | DETAILS OF WRITE-INS | | | | |
| 2301. | Escheat Liability | | | | 3,820,168 |
| 2302. | Other Claims Liability | | | | |
| 2303. | | | | | |
| 2398. | Summary of remaining write-ins for Line 23 from overflow page | 0 | 0 | 0 | 0 |
| 2399. | Totals (Lines 2301 through 2303 plus 2398)(Line 23 above) | 2,967,728 | 0 | 2,967,728 | 3,840,846 |
| 2501. | | xxx | | | |
| 2502. | | xxx | | | |
| 2503. | | | | | |
| 2598. | Summary of remaining write-ins for Line 25 from overflow page | | | 0 | 0 |
| 2599. | Totals (Lines 2501 through 2503 plus 2598)(Line 25 above) | XXX | XXX | 0 | 0 |
| 3001. | | | | | |
| 3002. | | | | | |
| 3003. | | | XXX | | |
| 3098. | Summary of remaining write-ins for Line 30 from overflow page | | | | .0 |
| 5000. | Samuary or remaining write indior Line of norm overnow page | | | 0 | 0 |

STATEMENT OF REVENUE AND EXPENSES

| | | Current Year To Date | | Prior Year To Date | Prior Year Ended December 31 | |
|------------------------|---|-------------------------|---------------|-----------------------|---------------------------------|--|
| | | 1 Uncovered | 2 Total | 3 Total | 4 Total | |
| 1. | Member Months | | | | | |
| 2. | Net premium income (including \$ | | | 2,000,001 | | |
| | premium income) | xxx | 1.764.310.481 | 1.667.811.639 | 3,424,833,822 | |
| 3. | Change in unearned premium reserves and reserve for rate credits | | | | | |
| 4. | Fee-for-service (net of \$ medical expenses) | | | | | |
| 5. | Risk revenue | | | | .0 | |
| 6. | Aggregate write-ins for other health care related revenues | | | | 0 | |
| 7. | Aggregate write-ins for other non-health revenues | | | | | |
| 8. | Total revenues (Lines 2 to 7) | | | | | |
| | Hospital and Medical: | | | | | |
| 9. | Hospital/medical benefits | | 1,041,343,033 | | | |
| 10. | Other professional services | | | | | |
| 11. | Outside referrals | | | | 0 | |
| 12. | Emergency room and out-of-area | | | | | |
| 13. | Prescription drugs | | | | | |
| 14. | Aggregate write-ins for other hospital and medical | 0 | | 0 | 0 | |
| 15. | Incentive pool, withhold adjustments and bonus amounts | | | | | |
| 16. | Subtotal (Lines 9 to 15) | | | | | |
| | Less: | | | | | |
| 17. | Net reinsurance recoveries | | | | 0 | |
| 18. | Total hospital and medical (Lines 16 minus 17) | 0 | 1,614,349,087 | | | |
| 19. | Non-health claims (net) | | | | | |
| 20. | Claims adjustment expenses, including \$ | | | | | |
| | containment expenses | | | | | |
| 21. | General administrative expenses | | | | | |
| 22. | Increase in reserves for life and accident and health contracts | | | | | |
| | (including \$ increase in reserves for life only) | | | | 0 | |
| 23. | Total underwriting deductions (Lines 18 through 22) | | | | | |
| 24. | Net underwriting gain or (loss) (Lines 8 minus 23) | | | | | |
| 25. | Net investment income earned | | | | | |
| 26. | Net realized capital gains (losses) less capital gains tax of | | | | | |
| | \$(5,273,832) | | (19,867,996) | | (1, 117, 173) | |
| 27. | Net investment gains (losses) (Lines 25 plus 26) | 0 | (10,510,256) | | | |
| 28. | Net gain or (loss) from agents' or premium balances charged off [(amount | | | | | |
| | recovered \$) | | | | | |
| | (amount charged off \$ | | | | | |
| 29. | Aggregate write-ins for other income or expenses | 0 | | | | |
| 30. | Net income or (loss) after capital gains tax and before all other federal income taxes (Lines 24 plus 27 plus 28 plus 29) | XXX | 38 062 501 | | | |
| 31. | Federal and foreign income taxes incurred | | | | | |
| 32. | Net income (loss) (Lines 30 minus 31) | XXX | 26,260,315 | 75,244,189 | 154,358,558 | |
| - 52. | DETAILS OF WRITE-INS | ~~~~ | 20,200,010 | 10,244,100 | 104,000,000 | |
| 0601. | | NA/Y | | 0 | | |
| | Subcontract Premiums and other | | | | | |
| 0602. | | | | | | |
| 0603. | | | | | | |
| 0698. | Summary of remaining write-ins for Line 6 from overflow page | | 0 | 0 | 0 | |
| 0699. | Totals (Lines 0601 through 0603 plus 0698)(Line 6 above) | XXX | 0 | 0 | 0 | |
| 0701. | Miscellaneous Income (expense) | | | 0 | | |
| 0702. | | XXX | | | | |
| 0703. | | xxx | | | | |
| 0798. | Summary of remaining write-ins for Line 7 from overflow page | | 0 | 0 | 0 | |
| 0799. | Totals (Lines 0701 through 0703 plus 0798)(Line 7 above) | XXX | 0 | 0 | 0 | |
| 1401. | Home Healthcare, DME, Transportation, etc. | | | 0 | | |
| 1402. | | | | | | |
| 1403 | | | | | | |
| 1498. | Summary of remaining write-ins for Line 14 from overflow page | | | | 0 | |
| 1499. | Totals (Lines 1401 through 1403 plus 1498)(Line 14 above) | 0 | 9 | 0 | 0 | |
| 2901. | Miscellaneous (expense) income | | | | | |
| 2001. | | | | | | |
| 2000 | | | | | | |
| 2902. | | | | | | |
| 2902. 2903 2998. | Summary of remaining write-ins for Line 29 from overflow page | | | | 0 | |

STATEMENT OF REVENUE AND EXPENSES (Continued)

| | STATEMENT OF REVENUE AND EX | FLINGLO | Continue | |
|----------------|--|-------------------------|----------------------------|--------------------------------------|
| | | Current Year to Date | 2 Prior Year to Date | 3 Prior Year Ended December 31 |
| | | | | |
| | | | | |
| | CAPITAL AND SURPLUS ACCOUNT | | | |
| | | | | |
| | | | | |
| 33. | Capital and surplus prior reporting year | | | |
| 34. | Net income or (loss) from Line 32 | | | |
| 35. | Change in valuation basis of aggregate policy and claim reserves | 0 | | |
| 36. | Change in net unrealized capital gains (losses) less capital gains tax of \$ | (187,902) | | |
| 37. | Change in net unrealized foreign exchange capital gain or (loss) | 0 | | |
| 38. | Change in net deferred income tax | 1,225,099 | | |
| 39. | Change in nonadmitted assets | (6,568,919) | | 1,886,974 |
| 40 | Change in unauthorized and certified reinsurance | 0 | 0 | 0 |
| 41. | Change in treasury stock | 0 | 0 | 0 |
| 42. | Change in surplus notes | 0 | 0 | 0 |
| 43. | Cumulative effect of changes in accounting principles | 0 | | |
| 44. | Capital Changes: | | | |
| | 44.1 Paid in | 0 | | 0 |
| | 44.2 Transferred from surplus (Stock Dividend) | 0 | 0 | 0 |
| | 44.3 Transferred to surplus | | | |
| 45. | Surplus adjustments: | | | |
| | 45.1 Paid in | 0 | 0 | 0 |
| | 45.2 Transferred to capital (Stock Dividend) | 0 | | |
| | 45.3 Transferred from capital | 0 | | |
| 46. | Dividends to stockholders | 0 | | (150,000,000) |
| 47. | Aggregate write-ins for gains or (losses) in surplus | 0 | 0 | 0 |
| 48. | Net change in capital & surplus (Lines 34 to 47) | | | |
| 49. | Capital and surplus end of reporting period (Line 33 plus 48) | 521,859,939 | 571,733,989 | 501,131,346 |
| | DETAILS OF WRITE-INS | | | |
| 4701. | | | | |
| 4702. | | | | |
| 4702. | | | | |
| | | 0 | n | n |
| | | | U | 0 |
| 4798. 4799. | Summary of remaining write-ins for Line 47 from overflow page Totals (Lines 4701 through 4703 plus 4798)(Line 47 above) | 0 | 0 | |

CASH FLOW

| | | 1 Current Year | 2 Prior Year | 3 Prior Year Ended |
|-----|--|-------------------|---|-----------------------|
| | | To Date | To Date | December 31 |
| | Cash from Operations | 4 704 004 404 | 4 000 045 074 | 0 445 040 500 |
| | Premiums collected net of reinsurance | | | |
| | Net investment income | | | |
| 3. | Miscellaneous income | 0 | 0 | 0 |
| 4. | Total (Lines 1 to 3) | 1,804,030,349 | 1,692,997,333 | 3,466,826,289 |
| | Benefit and loss related payments | | , | |
| | Net transfers to Separate Accounts, Segregated Accounts and Protected Cell Accounts | | | |
| 7. | Commissions, expenses paid and aggregate write-ins for deductions | | | |
| 8. | Dividends paid to policyholders | | | |
| 9. | Federal and foreign income taxes paid (recovered) net of \$(5,273,832) tax on capital | | | |
| | gains (losses) | 15,851,654 | 17,212,107 | 35,907,220 |
| 10. | Total (Lines 5 through 9) | 1,601,137,216 | 1,542,294,502 | 3,233,416,034 |
| 11. | Net cash from operations (Line 4 minus Line 10) | 202,893,133 | 150,702,831 | 233,410,255 |
| | Cash from Investments | | | |
| 12. | Proceeds from investments sold, matured or repaid: | | | |
| | 12.1 Bonds | | | |
| | 12.2 Stocks | 0 | 0 | 0 |
| | 12.3 Mortgage loans | 0 | 0 | 0 |
| | 12.4 Real estate | | | 0 |
| | 12.5 Other invested assets | | 0 | 0 |
| | 12.6 Net gains or (losses) on cash, cash equivalents and short-term investments | | | |
| | 12.7 Miscellaneous proceeds | 40,915,752 | 0 | 0 |
| | 12.8 Total investment proceeds (Lines 12.1 to 12.7) | | | |
| | Cost of investments acquired (long-term only): | ,, | ,,,,,,,,, | , |
| | 13.1 Bonds | 633 662 250 | 122 251 029 | 331 450 721 |
| | 13.2 Stocks | | | |
| | 13.3 Mortgage loans | | 0 | |
| | 13.4 Real estate | 0 | 0 | 0 |
| | 13.5 Other invested assets | | | 0 |
| | | 0 | 5,415,282 | 23,274,776 |
| | 13.6 Miscellaneous applications | 633,662,250 | 127,666,311 | 354,725,497 |
| | 13.7 Total investments acquired (Lines 13.1 to 13.6) | | | 334,723,497 |
| | Net increase (or decrease) in contract loans and premium notes | 0 | 0 | 0 |
| 15. | Net cash from investments (Line 12.8 minus Line 13.7 and Line 14) | 25,745,350 | (58,565,540) | (85,196,187 |
| | Cash from Financing and Miscellaneous Sources | | | |
| | Cash provided (applied): | | | |
| | 16.1 Surplus notes, capital notes | | 0 | 0 |
| | 16.2 Capital and paid in surplus, less treasury stock | | 0 | 0 |
| | 16.3 Borrowed funds | | 0 | 0 |
| | 16.4 Net deposits on deposit-type contracts and other insurance liabilities | | 0 | 0 |
| | 16.5 Dividends to stockholders | 0 | 0 | |
| | 16.6 Other cash provided (applied) | (37,230,624) | 1,987,448 | 21,463,412 |
| 17. | Net cash from financing and miscellaneous sources (Line 16.1 through Line 16.4 minus Line 16.5 plus Line 16.6) | (37,230,624) | 1,987,448 | (128,536,588 |
| | RECONCILIATION OF CASH, CASH EQUIVALENTS AND SHORT-TERM INVESTMENTS | | | |
| 18. | | | | |
| | Cash, cash equivalents and short-term investments: | | | |
| | 19.1 Beginning of year | 12 268 764 | (7,408,716) | (7,408,716 |
| | 19.2 End of period (Line 18 plus Line 19.1) | 203,676,622 | 86,716,023 | 12,268,764 |
| | | ,, | | ,, |
| | pplemental disclosures of cash flow information for non-cash transactions: | | | |

N

EXHIBIT OF PREMIUMS, ENROLLMENT AND UTILIZATION

| | 1 | Compre (Hospital & | hensive & Medical) | 4 | 5 | 6 | 7 | 8 | 9 | 10 |
|--|---------------|-----------------------|-----------------------|------------------------|----------------|----------------|--|-------------------------|-----------------------|-------|
| | Total | 2 Individual | 3 Group | Medicare Supplement | Vision Only | Dental Only | Federal Employees Health Benefit Plan | Title XVIII Medicare | Title XIX Medicaid | Other |
| Total Members at end of: | | | | | | | | | | |
| 1. Prior Year | | | 0 | 0 | 0 | 0 | 0 | | 407,704 | |
| 2. First Quarter | | | 0 | 0 | 0 | 0 | 0 | | 412,949 | |
| 3. Second Quarter | | | | | | | | | 418,246 | |
| 4. Third Quarter | 0 | | | | | | | | | |
| 5. Current Year | 0 | | | | | | | | | |
| 6. Current Year Member Months | 2,743,610 | 218,201 | | | | | | 20,600 | 2,504,809 | |
| Total Member Ambulatory Encounters for Period: | | | | | | | | | | |
| 7 Physician | | | | | | | | | 1,079,067 | |
| 8. Non-Physician | 4,048,183 | 111,626 | | | | | | 52,066 | 3,884,491 | |
| 9. Total | 5,201,213 | 156,118 | 0 | 0 | 0 | 0 | 0 | 81,537 | 4,963,558 | |
| 10. Hospital Patient Days Incurred | 169,816 | 1,577 | | | | | | 7,610 | 160,629 | |
| 11. Number of Inpatient Admissions | 23,519 | 259 | | | | | | 566 | 22,694 | |
| 12. Health Premiums Written (a) | 1,764,310,481 | | | | | | | | 1,699,546,804 | |
| 13. Life Premiums Direct | 0 | | | | | | | | | |
| 14. Property/Casualty Premiums Written | 0 | | | | | | | | | |
| 15. Health Premiums Earned | 1,764,090,132 | | | | | | | | 1,699,546,804 | |
| 16. Property/Casualty Premiums Earned | 0 | | | | | | | | | |
| 17. Amount Paid for Provision of Health Care Services | 1,553,442,026 | | | | | | | | 1,504,748,591 | |
| Amount Incurred for Provision of Health Care Services a) For health premiums written: amount of Medicare Title XVIII exempt from state taxes or fermion of the service of the taxes or fermion of the service of the taxes or fermion of the taxes or fermion of the taxes or fermion of taxes or fermion or | 1,614,349,087 | 30,206,606 | | | | | | 22,457,075 | 1,561,685,406 | |

7

CLAIMS UNPAID AND INCENTIVE POOL, WITHHOLD AND BONUS (Reported and Unreported) Aging Analysis of Unpaid Claims

| | Aging | Analysis | of | Unpaid | Clai |
|--|-------|----------|----|--------|------|
|--|-------|----------|----|--------|------|

| 4 | Aging Analysis of Unpaid Claims | 0 | | | | | | | | | | | |
|--|---------------------------------|--|-------------------|--------------------|--------------------|------------|--|--|--|--|--|--|--|
| 1 Account | 2 1 - 30 Days | 3 31 - 60 Days | 4 61 - 90 Days | 5 91 - 120 Days | 6 Over 120 Days | 7 Total | | | | | | | |
| Claims Unpaid (Reported) | | | | | | | | | | | | | |
| Ingenio | | 0 | 0 | 0 | | | | | | | | | |
| Hills & Dales Child Development Ctr | 9,579,410 | ۵ | 0 | 0 | 0 | | | | | | | | |
| U of Iowa Hospital And Clinics | 5,314,424 | | 0 | 0 | | | | | | | | | |
| Azria Health Park Place | | 0 | 0 | 0 | 0 | | | | | | | | |
| Otimae LifeServices | 3,678,257 | 0 | 0 | 0 | 0 | | | | | | | | |
| lova Methodist Medical Center | 517,626 | 2,816,429 | 0 | | 4.068 | | | | | | | | |
| Davenport Lutheran Home | 3,312,216 | | | | | | | | | | | | |
| Daverport Cutter an nome | 2,415,003 | 39,145 | 0 | | | | | | | | | | |
| | | | | 0 0 | 0 | | | | | | | | |
| Handicapped Development Ctr | | | | | ······ | | | | | | | | |
| St Luke's Hospital | | 1,006,028 | 0 | 0 | | | | | | | | | |
| Comprehensive Systems | | | ۵ | 0 | 0 | 2, 178,05 | | | | | | | |
| Rem Iowa Community Svcs | | 0 | ۵ | 0 | 0 | 2,014,38 | | | | | | | |
| Jennie Edmundson Memorial Hospital | | 1, 171, 414 | 0 | 0 | 0 | 1,795,52 | | | | | | | |
| EA Motto Dialysis | | 0 | 0 | 0 | | | | | | | | | |
| United Community Svc | | 0 | 0 | 0 | | | | | | | | | |
| MercyOne Des Moines Medical Center | 901,183 | | 0 | 0 | | 1,692,06 | | | | | | | |
| Decatur County Hospital | 1,529,378 | 0 | Ō | 0 | 0 | 1,529,37 | | | | | | | |
| Nosai c | 1,291,658 | Ō | 0 | 0 | 0 | 1,291,65 | | | | | | | |
| Genesis Medical Ctr-Davenport | 1,118,760 | 162.226 | | و | 0 | | | | | | | | |
| Griest and the definition of t | | | 0 | و ۱ | 0 | | | | | | | | |
| FrivaRx Infusion Svcs 302 | | 0 | 0 | | 1,219,895 | | | | | | | | |
| bi rovanx mission oves ode | | | 0 | | | | | | | | | | |
| | | U | U | ر ۱ | 100.396 | | | | | | | | |
| MercyOne North Lowa Medical Center | | | | | 100,396 | | | | | | | | |
| Great River Medical Center | | | 0 | 0 | 0 | | | | | | | | |
| St Lukes Regional Medical | | | 0 | 0 | 0 | | | | | | | | |
| Recover Health | | 0 | 0 | 0 | 0 | | | | | | | | |
| MercyOne Clinton Medical Center | | | 0 | ۵۵ | 0 | | | | | | | | |
| Mercyone Waterloo Medical Ctr | | 0 | 0 | 0 | | | | | | | | | |
| Mary Greeley Medical Ctr | | | 0 | 0 | 0 | | | | | | | | |
| Mahaska Health Partnership | | | 0 | 0 | | | | | | | | | |
| Recover Health-Sioux City | | | 0 | 0 | | | | | | | | | |
| Javon Bea Hospital | 0 | 702,939 | 0 | 0 | 0 | 702,93 | | | | | | | |
| One Vision | | 0 | 0 | 0 | 0 | | | | | | | | |
| Harmony House Care Ctr | 684,546 | 0 | 0 | 0 | 0 | | | | | | | | |
| Opportunity Living | 682,707 | 0 | 0 | 0 | 0 | | | | | | | | |
| Prairie Ride Integrated Behavioral Health Care | | 0 | 0 | | 0 | | | | | | | | |
| rawford county Memorial Hospital | | 0 | | | | | | | | | | | |
| Children's Hospital & Medical Ctr | | 416.322 | 0 | | | | | | | | | | |
| Unituren sinspitatia weutaal Uti | | 530.414 | | | 65.413 | | | | | | | | |
| | | | 0 | | | | | | | | | | |
| City Of Des Moines | | 0 | 0 | 0 | 0 | | | | | | | | |
| Uni-Hope Life Skills & Svcs | | 0 | 0 | 0 | 0 | | | | | | | | |
| Grinnell Regional Medical Ctr | | | 0 | 0 | 0 | | | | | | | | |
| City Of Dubuque | | 0 | 0 | 0 | 0 | | | | | | | | |
| Precision Ventures | | 0 | 0 | 0 | 0 | | | | | | | | |
| Mercy Hospital | | | 0 | 0 | | | | | | | | | |
| Montgomery County Memorial Hospital | | ٥ | 0 | 0 | 0 | | | | | | | | |
| Trinity Bettendorf | 108,015 | | 0 | 0 | | | | | | | | | |
| Iowa Home Care | 480.752 | 12.386 | 0 | 0 | 7.599 | | | | | | | | |
| Nebraska Medicine | 178.373 | 311.803 | 0 | 0 | 0 | | | | | | | | |
| Next Step Counseling Svcs | 488,354 | 0 | 0 | 0 | 0 | | | | | | | | |
| MercyOne House of Mercy | | 0 | 0 | | y | | | | | | | | |
| lowa Methodist Medical Center-Methodist West | | | | 0 | 0 | | | | | | | | |
| | | | U | U | U | | | | | | | | |
| Mediapolis Care Facility | | ······································ | | | ····· v | | | | | | | | |
| Lutheran Svcs In Iowa | | 0 | 0 | 0 | D | | | | | | | | |
| Candeo | | 0 | 0 | 0 | 0 | 436,76 | | | | | | | |
| Alegent Health Bergan Mercy Health System | | | 0 | 0 | 0 | | | | | | | | |
| The Homestead Autism Svcs | | 0 | 0 | 0 | 0 | | | | | | | | |
| Vera French Community Mental Health Ctr | | 0 | 0 | 0 | | | | | | | | | |
| Jackson County Regional Health Ctr | 412.179 | 0 | 0 | 0 | 0 | 412, 17 | | | | | | | |

| 1 | 2 | 3 | 4 | 5 | 6 | 7 |
|---|-------------|--------------|--|--|---------------|-------|
| Account | 1 - 30 Days | 31 - 60 Days | 61 - 90 Days | 91 - 120 Days | Over 120 Days | Total |
| Claims Unpaid (Reported) Central Iova Hospital Corporation | 401.946 | 0 | 0 | 0 | 9 | 401 (|
| | | U | | | | |
| Frinity Medical Center | | | ۵ | 0 | ۵ | |
| Allen Memorial Hospital | | | 0 | 0 | | |
| MEP | | 0 | 0 | 0 | 0 | |
| Heritage Care & Rehabilitation Ctr | 0 | | 0 | 0 | 0 | |
| Imagine the Possibilities | | 0 | 0 | 0 | 0 | |
| ife Connection | | 0 | 0 | 0 | | |
| Greater Regional Medical Ctr | | 0 | 0 | 0 | | |
| Behavioral Technologies Corp | 343.955 | 0 | 0 | 0 | 0 | |
| Dttumwa Regional Health Ctr | 89,980 | 249.882 | 0 | 0 | 0 | |
| Recover Health- Council Bluffs | | 0 | 0 | 0 | 0 | |
| radiev K Hiatt | 338,111 | 0 | 0 | 0 | 0 | |
| Toyd Valley Healthcare | | 0 | | 0 | | |
| loyo Varrey real lineare | 219,783 | .108,849 | 0 | 0 | | |
| | | | | U | | |
| ladonna Rehab Hospi ta I | | | 0 | | ·0 | |
| Spencer Municipal Hospital | | | 0 | 0 | | |
| Avera Mckennan Hospital And University H | | | 0 | 0 | 0 | |
| liranda R Smalley Bcba | | 0 | 0 | 0 | 0 | |
| Innovative Counseling & Consulting | | ۵ | ۵۵ | 0 | | |
| Siouxland Community Health Ctr | .287,800 | 0 | ٥ | 0 | | |
| Successful Living Supportive Housing Program | | 0 | 0 | 0 | | |
| Broadlawns Medical Ctr | | 78.368 | 0 | 0 | 0 | |
| The University of Chicago Medical Center | 0 | 0 | 0 | 0 | | |
| iner sing of onlogg worked on the | 277.134 | 0 | | 0 | | |
| ella Regional Health Ctr | 277, 134 | | | 0 | | |
| | | 0 | | 0 | | |
| | | | ······································ | ······································ | | |
| Father Flanagan's Boys' Home | | | ۵ | 0 | | |
| Ennoble Nursing and Rehabilitation | | 0 | ۵۵ | 0 | ۵ | |
| /era French Community | | 0 | 0 | 0 | 0 | |
| (noxville Hospital & Clinics | | 0 | 0 | 0 | 0 | |
| North Memorial Medical Ctr | 0 | 0 | 0 | 0 | | |
| Central Des Moines Dialysis | 0 | 0 | 0 | 0 | | |
| MercyOne Cedar Falls Medical Center | .235.637 | 0 | 0 | 0 | | |
| Greenbelt Home Care | 228.366 | 0 | 0 | 0 | 0 | |
| Capstone Behavioral Healthcare | 222,722 | 0 | 0 | 0 | 0 | 222 |
| /ibrant Homecare | | 0 | 0 | 0 | 0 | |
| Veridian Credit Union | 217,141 | 0 | 0 | 0 | 0 | |
| lancock Courty Memorial Hospital | 216,114 | 0 | | 0 | 0 | |
| rainoon county memorial hispital | | | | 0 | | |
| Jark & Assoc Prosthetics & Orthotics | 207,804 | | 0 0 | 0 | | .207 |
| | | | | | | |
| | | | 0 | 0 | 0 | |
| Shell Rock Senior Living | | 0 | 0 | | | |
| Palo Alto County Hospital | | | 0 | 0 | | |
| Regional Health Services Of Howard County | | ۵ | ۵۵ | 0 | | |
| Ameriserve Intl II | | 0 | 0 | 0 | 0 | |
|)n With Life Outpatient | | 0 | 0 | 0 | | |
| JnityPoint Clinic-Express Care-North Port-RHC | 196,302 | 0 | 0 | 0 | | |
| Hancock County Health System Community Health | | 0 | 0 | | | |
| The Finley Hospital | 69.031 | 121.870 | 0 | 0 | 0 | |
| Jnified Therapy Svcs | 190,780 | 0 | 0 | 0 | Ő | |
| lefferson County Hospital Ctr | 186,737 | 0 | 0 | 0 | 0 | |
| Prairie Creek Healthcare | | 0 | 0 | 0 | 0 | |
| | | | U | U | | |
| lercyOne Centerville Medical Center | | 0 | ······ | ······································ | ····· | |
| ICHC Rural Health Clinic | | 0 | 0 | 0 | 0 | |
| Avera Holy Family Hospital | | 0 | 0 | 0 | 0 | |
| lercyOne Oelwein Medical Ctr | | 0 | 0 | 0 | 0 | |
| Bood Samaritan Society-Algona | | 0 | 0 | 0 | | |
| Asian Home Care | | 0 | 0 | 0 | | |
| ingraphicare America | 174,583 | 0 | 0 | 0 | 0 | |

| 1 | 2 | 3 | 4 | 5 | 6 | 7 |
|--|-------------|--------------|--------------|---------------|--|-------|
| Account | 1 - 30 Days | 31 - 60 Days | 61 - 90 Days | 91 - 120 Days | Over 120 Days | Total |
| Claims Unpaid (Reported) | 170,000 | 0 | • | 0 | | 170 |
| one Tree Health Care Ctr | | | | | | |
| riendship Village | | 0 | ۵۵ | 0 | 0 | 171, |
| Comprehensive Rehab Inc | | 0 | 0 | 0 | 0 | 171, |
| Fransitional Svcs Of Iowa | | ۵۵ | 0 | 0 | 0 | |
| ass County Memorial Hospital | | 0 | 0 | 0 | 0 | |
| Dedar Manor Nursing Home | | 0 | 0 | 0 | 0 | |
| enterville Fire Rescue | | 0 | 0 | 0 | | |
| MercyOne Dyersville Medical Center | | 0 | 0 | 0 | | |
| Palmer Lutheran Health Ctr | 162,224 | 0 | 0 | 0 | | |
| ctivstyle | 160,799 | 0 | 0 | 0 | | |
| oone County Hospital | | | 0 | 0 | 0 | |
| olden Age Properties | | 0 | 0 | 0 | 0 | |
| rea Substance Abuse Council | 157,088 | 0 | 0 | 0 | 0 | |
| rear obustance noise council | 157,000 | | پر ۱ | ۰ | 0 | |
| ashington County Hospital | 150, 181 | بر | | | | |
| ovenant Family Solutions | | v | 0 | U | 0 | |
| hildserve Therapy | | V | U | | U | |
| | | U | U | U | | |
| ew Choices | | 0 | 0 | 0 | ······································ | |
| ioux Center Health | | 0 | 0 | 0 | 0 | |
| ercyOne Newton Medical Center | | 0 | 0 | 0 | 0 | 140 |
| aring for People Svcs | | ۵۵ | 0 | 0 | 0 | |
| anger Prosthetics & Orthotics East | | 0 | 0 | 0 | 0 | |
| ommunity Health Care | | 0 | 0 | 0 | | |
| inneshiek Medical Ctr Hospital | | 0 | 0 | 0 | | |
| utler County Public Health | 135,320 | 0 | 0 | 0 | | |
| illiam J Thomas | 134,314 | 0 | 0 | 0 | | |
| akeside Lutheran Home | 133,395 | 0 | 0 | 0 | 0 | |
| ethodist Fremont Health | | 132,863 | 0 | 0 | 0 | |
| ul Circle Therapy Ctr | 132,733 | | 0 | 0 | 0 | |
| nry County Health Center - Mt. Pleasant Clinic | 130,637 | 0 | | 0 | 0 | |
| chanan County Health Ctr | 130,200 | | 0 | | 0 | |
| denaria contry ina tri cri | 128.260 | | | | 0 | |
| ugepark meurear suppries | | | | | | |
| | | | | | 9 | |
| If-Reliance | | | | | 0 | |
| aith & Family Care | | 0 | 0 | | 0 | |
| nautauqua Guest Homes #3 | | 0 | 0 | 0 | 0 | 121 |
| ernard I Leman | | ۵۵ | 0 | 0 | 0 | |
| ercyone Des Moines Laboratory | | 0 | 0 | 0 | 0 | 117 |
| nityPoint Clinic-Family Medicine-North Port-RHC | | Q | 0 | Q | 0 | 116 |
| ndrew C Nordine | | 0 | 0 | 0 | | |
| larinda Regional Health Ctr | | 0 | 0 | 0 | | |
| anford Usd Medical Ctr | | | 0 | 0 | | |
| rginia Gay Home Health | 110,931 | 0 | 0 | 0 | 0 | |
| ndra A Weston | | 0 | 0 | 0 | 0 | |
| | | 0 | 0 | 0 | 0 | |
| ichell County Regional Health Center-Osage Clini | 106,948 | 0 | | 0 | 0 | |
| Hamily Medicine | 106,926 | | | | 0 | |
| | | | | | 4, 109 | |
| amily Connections | | V | U | U | | |
| itypoint At Home | | Q | | 0 | | |
| mzah R Wiltaha | | 0 | 0 | 0 | 0 | |
| ityPoint Clinic-Pediatrics-Mulberry-RHC | | 0 | 0 | | ······································ | |
| ange City Municipal Hospital | | | ۵۵ | 0 | 0 | |
| thways Behavioral Svcs | | 0 | 0 | O | 0 | |
| tumwa Walk In Clinic | | ۵۵ | 0 | ۵ | 0 | |
| di H Alkhatib | | 0 | 0 | 0 | | |
| inity Regional Medical Center | | 0 | 0 | 0 | | |
| mfort Keepers | 91,457 | 0 | 0 | 0 | 0 | |
| ublio Ortiz | 91,060 | 0 | 0 | 0 | 0 | |
| aria Conzon E Astorga | | 0 | 0 | | 0 | |

| | ng Analysis of Unpaid Claims | | | | 1 | |
|--|------------------------------|-------------------|-------------------|--------------------|--|------------|
| 1 Account | 2 1 - 30 Days | 3 31 - 60 Days | 4 61 - 90 Days | 5 91 - 120 Days | 6 Over 120 Days | 7 Total |
| Claims Unpaid (Reported) | | 01 00 2 4 10 | 01 00 2 ajo | 01 120 20190 | | |
| merican Prosthetics & Orthotics | | 0 | 0 | 0 | 0 | |
| revor R Schmitz | | 0 | ٥ | 0 | 0 | |
| achel M Archer | | 0 | ٥ | 0 | 0 | |
| ock Valley Therapy Services PC | | 0 | 0 | 0 | 0 | |
| arah T Colaizy | | 0 | 0 | 0 | 0 | |
| lospice Of Pella, The Comfort House | 84,433 | 0 | 0 | 0 | 0 | |
| lizabeth W Boggs | | 0 | 0 | 0 | | |
| nroe County Hospital & Clinics | 82,926 | 0 | 0 | 0 | | |
| mmunity Health Centers of Southeastern Iowa | 82,439 | | 0 | 0 | | |
| omman ty hear to centers of oddinasterin towa | 81.922 | | 0 | | | |
| rescent community reaction of the second sec | | | 0 | 0 | | |
| | | | | | | |
| lonroe County Hospital | | U | | 0 0 | | |
| weet Peas Therapy | | U | | | | |
| amily Practice Clinic-Emmetsburg RHC | | | | 0 | | |
| ngela J Hanson | | 0 | 0 | 0 | | |
| laire L Garber | | 0 | 0 | 0 | | |
| he Spectrum Network | | 0 | 0 | 0 | ······································ | |
| iouxland Mental Health Ctr | | 0 | 0 | 0 | | |
| amily Resource Ctr | | 0 | 0 | ۵ | | |
| urgess Home Health | | 0 | 0 | 0 | | |
| arepro Home Medical | | 0 | 0 | 0 | 0 | |
| VA Renal Healthcare Inc | | 0 | 0 | 0 | | |
| ailee N Price | | 0 | 0 | 0 | 0 | |
| n L Morehouse | 69,121 | 0 | 0 | 0 | 0 | .69 |
| borah E Kay | | 0 | 0 | 0 | | |
| anning Regional Healthcare Ctr | | 0 | 0 | 0 | | |
| niani Ananth | | | 0 | 0 | | |
| anjani Pranti | | | 0 | 0 | | |
| itchell County Regional Health Center | | U | | ر ۱ | | |
| n cremer county negronal near in center | | U | 0 | 0 0 | | |
| | | U | | U | | |
| ome Sweet Home Care | | U | 0 | | | |
| isty Jeltry | | | 0 | 0 | | |
| honda K Herum | | 0 | 0 | 0 | | |
| wton Fire Dept | | 0 | 0 | 0 | | |
| outhwest Iowa Mental Health Ctr | | 0 | 0 | 0 | | |
| ipton Ambulance Svc | | 0 | ۵ | 0 | | |
| eoples Community Health Clinic | | 0 | 0 | 0 | | |
| oras R Even | | 0 | 0 | 0 | | |
| adelynn Lillie | | 0 | 0 | 0 | 0 | |
| umotion | | 0 | 0 | 0 | 0 | |
| obias R Mann | | 0 | 0 | 0 | 0 | |
| lantic Medical Ctr RHC | 58,782 | 0 | 0 | 0 | 0 | |
| ames M Jeffries | 57,561 | 0 | 0 | 0 | 0 | |
| eskwaki Health Ctr | | 0 | 0 | 0 | 0 | |
| Ther I y S Wiseman | | 0 | 0 | 0 | | |
| andoring Grisolandia gional Family Health-Manchester | | | 0 | 0 | | |
| george and the matched of the matched of the second s | 56,229 | | | و ۱ | | |
| very hearth ct | | U | | | | |
| poert D Mixsell | | U | | | | |
| | | U | | | | |
| ian J Dlouhy | | | | | | |
| ercy Home Infusion | | 0 | 0 | 0 | ······································ | |
| nityPoint Clinic Family Medicine Buena Vista RHC | | 0 | 0 | 0 | | |
| braska Methodist Hospital | | 0 | ۵ | 0 | ······································ | |
| scension SE Wisconsin St Joseph Campus | | 0 | 0 | 0 | 0 | |
| sa M Fehr | | 0 | 0 | 0 | | |
| hn Paul W Nganga | | 0 | 0 | 0 | | |
| warden Regional Healthcare | | 0 | 0 | 0 | 0 | |
| v H Stanford | 52,792 | 0 | 0 | 0 | 0 | |
| | | 0 0 | ······ | | | |

| 1 | 2 | 3 | 4 | 5 | 6 0 | 7 |
|---|-------------|--|--------------|---------------|--|-------|
| Account Claims Unpaid (Reported) | 1 - 30 Days | 31 - 60 Days | 61 - 90 Days | 91 - 120 Days | Over 120 Days | Total |
| lex Kartvelishvili | 52,550 | 0 | 0 | 0 | 0 | |
| son City Ambulatory Surgery Ctr | | 0 | 0 | 0 | 0 | |
| ranklin General Hospital | | ل | | | | |
| rain tin deneral nospiral | 51,692 | | 0 | 0 | | |
| | | ر ۵ | | 0 | | |
| ew Beginnings Counseling Service | | U | | U | | |
| amily Medicine Clinic | | | 0 | | ······································ | |
| obert W Pimentel | | 0 | 0 | | 0 | |
| idwest Christian Svos | | 0 | 0 | 0 | 0 | |
| larion Hospital | | | 0 | 0 | 0 | |
| alguni N Mehta | | 0 | 0 | 0 | 0 | |
| amily Solutions Services 1 | | ۵۵ | 0 | 0 | | |
| arroll Area Nursing Svc | | 0 | 0 | 0 | 0 | |
| avid D Saggau | | 0 | 0 | 0 | 0 | |
| imothy S Staudte | 48,079 | 0 | 0 | 0 | | |
| oward Ctr | 47.914 | 0 | 0 | 0 | 0 | |
| hristopher M Johnson | 47,063 | 0 | 0 | 0 | Ő | |
| mes J Turek | 47,063 | 0 | 0 | 0 | 0 | |
| eina Hajar | 46,319 | | ۰. ۱ | | 0 | |
| lare B Harney | 45.537 | 0 | 0 | 0 | 0 | |
| | | U | U | U | | |
| ack J Swanson | | U | | | | |
| eople's Memorial Hospital | | Û | 0 | 0 | | |
| i fescape | | 0 | 0 | 0 | 0 | |
| ight At Home | | 0 | 0 | 0 | 0 | |
| horu Yamada | | 0 | 0 | 0 | 0 | |
| ric J Potthoff | | 0 | 0 | 0 | | |
| estown Ambulatory Ctr | | 0 | 0 | 0 | 0 | |
| hawna M Freeman | | 0 | 0 | ٥ | ο | |
| arah P Powell | 44,607 | 0 | 0 | 0 | 0 | |
| agle View Behavioral Health | 44,518 | 0 | 0 | 0 | 0 | |
| ercy Home Care Sioux City | 44.077 | 0 | 0 | 0 | Ő | |
| i Community Homecare | 43,926 | 0 | 0 | 0 | 0 | 43, |
| eterans Menorial Hospital | 43,886 | | 0 | | 0 | |
| cerais memorial rospital | 43,494 | | | | | |
| | 43,494 | U | | U | | |
| | | U | | 0 | | |
| II Care Health Ctr | | ······································ | | | | |
| ee Memorial Hospital | 0 | 0 | 0 | 0 | | |
| aul Gisi | | 0 | 0 | 0 | 0 | |
| anette M Schulz | | 0 | 0 | 0 | 0 | |
| aren A Brenot | | 0 | 0 | 0 | 0 | |
| radley A Erickson | | 0 | 0 | 0 | 0 | |
| rystal M Sharp | | 0 | 0 | 0 | 0 | |
| rimary Health Care - East Side Clinic | | 0 | 0 | 0 | 0 | |
| n With Life Outpatient Neuro Rehab | 40,493 | 0 | 0 | 0 | | |
| achin S Nunnewar | | 0 | 0 | 0 | 0 | |
| HI Health Psychiatric Associates | 40,124 | 0 | 0 | 0 | 0 | |
| mber ly S Harmon | 39,972 | و | 0 | 0 | 0 | |
| nityPoint Clinic Family Health Ctr Storm Lake RHC | 39,152 | | 0 | 0 | 0 | |
| kanva R Makkapati | | | 0 | 0 | 0 | |
| unaniya n mankapati i typoint Health Grinnell Regional Medial Center | | | 0 | | 0 | 39 |
| | | | | 0 | | |
| ay, Beau | 0 | | 0 | | | |
| manche Fire Dept | | 0 | 0 | 0 | 0 | |
| syCare Walk In Clinic | | 0 | 0 | 0 | 0 | |
| ley R Plath | | 0 | | 0 | 0 | |
| ayne T Capper | | ۵۵ | 0 | 0 | 0 | |
| stern Iowa Health Center | | 0 | 0 | 0 | 0 | |
| na M Van Rybroek | | 0 | 0 | 0 | | |
| tegrative Counseling Solutions | 36,840 | 0 | 0 | 0 | Ő | |
| itypoint Health - Marshallow | 36.312 | 0 | 0 | | 0 | |
| in young reacting management of the second | 36,088 | | | 0 | 0 | |

CLAIMS UNPAID AND INCENTIVE POOL, WITHHOLD AND BONUS (Reported and Unreported)

| | Aging Analysis of Unpaid Claims | - | - | | | |
|---|---------------------------------|--|-------------------|--------------------|--------------------|------------|
| 1 Account | 2 1 - 30 Days | 3 31 - 60 Days | 4 61 - 90 Days | 5 91 - 120 Days | 6 Over 120 Days | 7 Total |
| Claims Unpaid (Reported) | 1 00 Days | 01 00 Days | 01 00 Days | 51 120 Days | Over 120 Days | rotar |
| ercy Home Medical Equipment | 35,533 | 0 | 0 | 0 | 0 | |
| ope Agency | | 0 | 0 | 0 | 0 | |
| iki L Burkenbine | 35.390 | 0 | | 0 | 0 | |
| udubon County Memorial Hospital | 35,249 | 0 | 0 | 0 | 0 | |
| ommunity & Family Resources | 35,204 | Ő | Ũ | 0 | 0 | |
| carlea J Norby | 35,196 | 0 | 0 | 0 | 0 | |
| ultur J Larsen | | 0 | 0 | 0 | 0 | |
| nityPoint Clinic Famiy Medicine Humboldt RHC | 34.750 | 0 | 0 | 0 | 0 | |
| t Luke's Jones Regional Medica | | | 0 | | | |
| le lissa M Anderson | | | 0 | 0 | | |
| Prashob Poravette | | | 0 | | 0 | |
| | | | | U | U | |
| Latsamy Luangdetmalay | | | 0 | u | | |
| _akes Regional Healthcare | | | 0 | | 0 | |
| Genesis Medical Ctr, DeWitt | | 0 | 0 | 0 | 0 | |
| Vanderbilt LifeFlight | | 0 | 0 | 0 | 0 | |
| UnityPoint Clinic-Family Medicine-Mulberry-RHC | | 0 | 0 | 0 | 0 | |
| ori A Katz | | 0 | 0 | 0 | 0 | |
| Katie L Kreamer | | 0 | 0 | 0 | 0 | |
| Gloria T Krause | | 0 | 0 | 0 | 0 | |
| Osceola Regional Health Center | | | ۵ | 0 | 0 | |
| Ringgold County Hospital | 6,011 | | 0 | 0 | 0 | |
| UnityPoint Clinic-Family Medicine-Grundy Center | 32,325 | 0 | 0 | 0 | 0 | |
| Malvern Medical Clinic | 32,213 | 0 | 0 | 0 | 0 | 32.2 |
| Hanger Prosthetics And Orthotics East | 32,188 | 0 | Ō | 0 | 0 | |
| Jonnie J. Blew | 31,974 | 0 | 0 | 0 | 0 | |
| Mercy Physician Associates | 31,827 | 0 | 0 | 0 | 0 | |
| city of Algona Ambulance | | 0 | 0 | | 0 | |
| Breane D Ward | | | 0 | | | |
| United Community Health Ctr | | | 0 | | ل | |
| stephanie J Chen | | | 0 | u | ں0 | |
| | | ······································ | | | | |
| NuCara Home Medical | | | 0 | 0 | 1,489 | |
| Eric D Andresen | | | 0 | 0 | 0 | |
| Unitypoint At Home Fd Hhc | | 0 | 0 | 0 | 0 | |
| White Oaks Estates | | 0 | 0 | 0 | 0 | |
| Systems Unlimited | | 0 | 0 | 0 | 0 | |
| Allison L Brown | | 0 | ۵ | 0 | 0 | |
| Acs Medical | | 0 | 0 | 0 | 0 | |
| Infinity Health | | | 0 | 0 | 0 | |
| UnityPoint Clinic-Family Medicine-Parkersburg-RHC | | 0 | 0 | 0 | 0 | |
| Hanger Prosthetics & Orthotics | | | .0 | 0 | 0 | |
| Medic Ems | 30,447 | 0 | 0 | 0 | 0 | |
| Iowa Family Assistants | | 0 | 0 | 0 | 0 | |
| Suleman M Hussain | 30,317 | 0 | 0 0 | 0 | 0 | 30,3 |
| city of Kansas City Missouri | 30,252 | 0 | 0 | 0 | 0 | |
| citry in Huber-Keener | | 0 | 0 | 0 | 0 | |
| a ling to hader keener | | | 0 | | 0 | |
| Jeau Shay | | | 0 | | | |
| | | U | 0 | U | U | |
| (imberly A Marshall | | | | | U | |
| HI Health Mercy Corning | | | 0 | 0 | U | |
| eather M Glasser | | | 0 | 0 | y | |
| ndrea N Ward | | 0 | 0 | 0 | 0 | |
| ban Kramer | | ۵ | 0 | 0 | 0 | |
| rimary Health Care - Story County Clinic | | 0 | 0 | 0 | 0 | |
| haron R Johnson | | 0 | 0 | 0 | 0 | |
| etro MRI Ctr | | 0 | 0 | 0 | 0 | |
| alinda J Bender | | 0 | | 0 | 0 | |
| egg Memorial Health Center/Avera | 28,420 | 0 | .0 | 0 | 0 | |
| sy L Kennedy | 28,342 | Ő | 0 | 0 | 0 | |
| r lan R Hansen | 28,263 | 0 | 0 | 0 | 0 | |

CLAIMS UNPAID AND INCENTIVE POOL, WITHHOLD AND BONUS (Reported and Unreported)

| | Aging Analysis of Unpaid Claims | • | • | • | • | |
|---|---------------------------------|-------------------|-------------------|--------------------|--------------------|------------|
| 1 Account | 2 1 - 30 Days | 3 31 - 60 Days | 4 61 - 90 Days | 5 91 - 120 Days | 6 Over 120 Days | 7 Total |
| Claims Unpaid (Reported) | 1 00 Days | 01 00 Days | 01 00 Days | 51 120 Days | Over 120 Days | Total |
| icci M Dolan | | 0 | 0 | 0 | 0 | |
| dam R Andrews | | 0 | 0 | 0 | 0 | |
| ara B Syring | | ۵۵ | ۵ | 0 | 0 | |
| aron W Swenson | | 0 | 0 | 0 | 0 | |
| yriad Genetic Laboratories | | 0 | 0 | 0 | | |
| li H Mardan | | 0 | 0 | 0 | 0 | |
| iana Kirk | | 0 | 0 | 0 | 0 | |
| rent J Derocher | | 0 | 0 | 0 | | |
| atthew D Donnolly | | 0 | 0 | 0 | | |
| illennum Health | | 0 | 0 | 0 | 0 | |
| oshua B Holt | | 0 | 0 | 0 | | |
| utaka Sato | | 0 | 0 | 0 | | |
| lejandro Pulido | | 0 | 0 | 0 | 0 | |
| icole D Villareal | | 0 | 0 | 0 | 0 | |
| atherine J Sandberg | | 0 | 0 | 0 | | |
| nitypoint Clinic | | 0 | 0 | 0 | | |
| eborah S Kacmarynski | | | 0 0 | 0 0 | U | |
| eepna Kukreja | | | | 0 | | |
| enry County Health Center - Winfield Clinic ouglas G Olk | | U | U | U | U | |
| homas J Kenny | | U | | U0 | | |
| avid U Agey | 26,474 | | 0 | 0 0 | | |
| avid o Agey Ivin W McCarl | 26,245 | U | 0 | | | |
| uttenberg Municipal Hospital | | | 0 | 0 0 | | |
| atheryn A Kuehner | | | 0 | 0 | | |
| allelyn a Koemer 11 A Jackson | 26,072 | | 0 | 0 | 0 | |
| actile Medical | | | 0 | 0 | | |
| athryn D Opheim | 25,950 | | | 0 | | |
| aun yn o cynenii | 25,838 | و ۱ | | 0 | | |
| recyone Laboratory | | | 0 | 0 | | |
| cki M Goldberg-Kahn | 25,706 | | 0 | 0 | | |
| wa Physicians Clinic Medical Foundation | (724) | 0 | 0 | 0 | | |
| nristíne U Schaplowsky | 25,429 | 0 | 0 | 0 | 0 | |
| ohn J Patton | 25,409 | 0 | 0 | 0 | 0 | |
| acob M Kusmak | | 0 | 0 | 0 | 0 | |
| enry County Health Center | | 0 | 0 | 0 | 0 | |
| illiam F Walker | | 0 | 0 | 0 | 0 | |
| nn E Rehan | | 0 | 0 | 0 | 0 | |
| organ C Barnell | 25,008 | 0 | 0 | 0 | 0 | |
| lexandra Vander Meide | | 0 | Ω | 0 | 0 | |
| ito Baccam | | 0 | 0 | 0 | 0 | |
| ared Kray | | 0 | 0 | 0 | 0 | |
| antell S Allbee | | 0 | 0 | 0 | 0 | |
| rian P Wilson | | ۵۵ | 0 | 0 | 0 | |
| izabeth A Newell | | 0 | 0 | 0 | 0 | |
| esco Medical Clinic | | 0 | 0 | 0 | 0 | |
| ran P Dunlay | | 0 | 0 | 0 | 0 | |
| naha Central Dialysis | 0 | 0 | 0 | 0 | | |
| lly E Pelzel | | 0 | 0 | 0 | 0 | |
| andon Henderson | | 0 | 0 | 0 | 0 | |
| rcyOne West Des Moines Medical Center | | | 0 | 0 | | |
| ssan M Mbi Ndakor | | ۵ | ۵ | 0 | 0 | |
| abetic Equipment & Supplies | | ۵ | 0 | 0 | 0 | |
| nald S Sims | | ٥ | 0 | 0 | | |
| tchell County Regional Health Center-St Ansgar C | | 0 | 0 | 0 | | |
| sters Home Style Entrees Inc | | 0 | 0 | 0 | 0 | |
| drey K Bush | | 0 | 0 | 0 | 0 | |
| ercyone Des Moines Ambulance Service | | 0 | 0 | 0 | | |
| I y Chup | 23,399 | 0 | 0 | 0 | 0 | |

| - | - | | , | _ | - | - | - | _ | - | - | - | _ | | | _ | | |
|---|---|---|-----|----|---|----|-----|----|-----|----|---|----|-----|-----|------|------|--|
| | | 4 | \ai | na | A | na | alv | si | S I | of | U | np | aid | Cla | iims | | |

| Acturi 1:31:30:0 0:11:00:0 0:10:10:0 0:10:100:0 0:10:100:0 | | Aging Analysis of Unpaid Claims | 1 | | | |
|--|---------------------------------------|---------------------------------|-------------------|-----------------------------------|--|------------|
| Cancel | 1 Ассо | nt 2 1 - 30 Davs | 3 31 - 60 Days | 4 5 61 - 90 Days 91 - 120 Days | 6 Over 120 Days | 7 Total |
| icau & mainti icau is mighti icau is mighti | | | | | | |
| plotImageImageImageImageImageImageImageImagecons300 | | 23,390 | 0 | 0 | 0 0 | |
| ChristerChriste | | | | 0 | 0 23.274 | 23,274 |
| Neyse Noti 'ne Mail and Day11 model11 mo | | 23 13 | 3 0 | 0 | | |
| Damp BoundDamp BDD | | | | | - | |
| Darie StatemDarie StatemDarie MathemDarie Mathem </td <td></td> <td></td> <td></td> <td></td> <td></td> <td></td> | | | | | | |
| Call True2 686666Call Answer2 6866666Call Answer2 68666666Call Answer2 68666 </td <td></td> <td></td> <td></td> <td></td> <td></td> <td></td> | | | | | | |
| Such Existing200 | | | | | - | |
| Octors 11 itrigency2.88 | | | | | | |
| Decispant in Minanang2.2.00000Tria Maxama2.2.000000Marge in Strange i | | | | | × | |
| Sing Regarmany control22,02000000Sing Net Regarmany samp Leitary samp Leitary sa | | | | | | |
| Circl News2, 21%0000Derive for energy22, 8%00000Attyben for intro22, 8%00000Attyben for intro22, 8%00000Attyben for intro22, 8%000000Attyben for intro22, 8%0000000Attyben for intro21, 8%00 | | | | | | 22,458 |
| Seque printing23 kg00 </td <td></td> <td></td> <td></td> <td></td> <td></td> <td></td> | | | | | | |
| Barby Ethany22.35000Driphot Christin Multickessend Are RC27.86000Name27.880000Contro Ethany27.880000Contro Ethalout27.880000Contro Ethalout27.880000Contro Ethalout27.8800000Contro Ethalout27.8800000Any 1th Multickessend Area27.8800000Any 1th Multickessend Area27.88000000Any 1th Multickessend Area27.8800 </td <td></td> <td></td> <td></td> <td></td> <td>-</td> <td></td> | | | | | - | |
| Ait yiel cluic Pauly Medicine Seams for WBC22 tot000 </td <td>berg</td> <td></td> <td></td> <td>0</td> <td>00 .</td> <td></td> | berg | | | 0 | 00 . | |
| Luk yörin i försin sond ve NAC 21 82 0 0 0 0 Ser 3 för 20 80 0 0 0 0 0 Förd A för 20 80 | ury | | 50 | | 00 | |
| LenseP1 9800000Sold Al Jarry21 98000000Son A Gore21 980000000Son A Gore21 98000000000Son A Gore21 98000 | inic Family Medicine Second Ave N RHC | | 2 0 | 0 | 0 | |
| brance 29.96 0 0 0 0 brance from the second sec | | | | 0 | 0 | 22 05 |
| Fand H informat21,8900000Start Brief21,8000 <td< td=""><td></td><td></td><td></td><td></td><td></td><td>21.945</td></td<> | | | | | | 21.945 |
| Control Wolfsare 21,81 0 | razi | | | | | |
| Sar & Ber 21,916 0 0 0 0 0 Jar, L'Aurin 21,824 0 <td< td=""><td></td><td></td><td></td><td></td><td></td><td></td></td<> | | | | | | |
| here Yit Begront Motion (Cr. 21,84 0 0 0 0 All in Tartene 21,94 0 0 0 0 0 All in Tartene 21,94 0 0 0 0 0 0 All in Tartene 21,94 0 </td <td>mourouro</td> <td></td> <td></td> <td></td> <td></td> <td></td> | mourouro | | | | | |
| Ar L Net of many 21,711 0 0 0 0 Arian L Astrong 21,821 0 0 0 0 Arian L Astrong 21,920 0 0 0 0 0 Arian L Astrong 21,920 | lagional Nadioal Ctr | | | | | |
| Arian Tahtson 21.850 0 0 0 0 Fail is on 21.454 0 0 0 0 Fail is on 21.479 0 0 0 0 0 Fail is on 21.479 0 | eyiunai meuical Uli | | | | | |
| Philos 21,50 0 0 0 0 Finities 21,476 0 0 0 0 0 Finities 21,38 0 | | | | | | |
| Families 21,479 0 0 0 0 Kathran 21,333 0 0 0 0 0 Vaser 21,334 0 | on | | | | | |
| Fic L Doddn 21,34 0 0 0 0 Khrun L Karlan 21,33 0 0 0 0 0 Yaser H Erkthe 21,35 0 0 0 0 0 0 Taser H Erkthe 21,36 0 | | | | | | |
| kathran 21,33 0 0 0 0 Yaser IP L-Natab 21,244 0 0 0 0 Maratra Box 21,244 0 0 0 0 0 Manual Sharras Box 21,940 0 <td< td=""><td></td><td></td><td></td><td></td><td>· · · · · · · · · · · · · · · · · · ·</td><td></td></td<> | | | | | · · · · · · · · · · · · · · · · · · · | |
| No Smi 21/20 0 0 0 0 0 Barbare Bos 21/40 0 <td></td> <td></td> <td></td> <td></td> <td>· ····································</td> <td></td> | | | | | · ···································· | |
| Yasar Ide i-Natitab 21 204 0 0 0 0 Warqing San 21 106 0 | fman | | | 0 | 00 . | |
| Barbare Bass 21 100 | | | 0 | 0 | 00 | |
| image Sin 21,56 0 0 0 0 Worther low Ibrary Asso 21,03 0 0 0 0 Kyle R Dachman 21,02 0 0 0 0 0 Robert V Fillipper 20,86 0 | lattab | | 10 | 0 | 00 | |
| image Sin 21,56 0 0 0 0 Worther low Ibrary Asso 21,03 0 0 0 0 Kyle R Dachman 21,02 0 0 0 0 0 Robert V Fillipper 20,86 0 | | | 00 | 0 | 00 | |
| Northern low Therapy Assoc 21,03 0 0 0 0 Trint Y Maschine 21,02 0 <td< td=""><td></td><td></td><td></td><td>0</td><td>0 0</td><td></td></td<> | | | | 0 | 0 0 | |
| kyle R Durhan 21,062 0 0 0 0 Robert Y Filippone 20,846 0 0 0 0 0 Robert Y Filippone 20,845 0 0 0 0 0 0 Robert Y Filippone 20,845 0 <td>Therapy Assoc</td> <td></td> <td></td> <td>0</td> <td>0 0</td> <td></td> | Therapy Assoc | | | 0 | 0 0 | |
| Trinity Macatine 20.646 0 0 0 0 Great P lairs Regional Medical Cater 20.83 0 0 0 0 Great P lairs Regional Medical Cater 20.83 0 0 0 0 0 Sare M Sesin Meti 20.68 0 <td></td> <td></td> <td></td> <td></td> <td></td> <td></td> | | | | | | |
| Bobert VF Hilspone 20 83 0 | | | | | | |
| Great Plains Regional Hedical Center .00 .00 .00 .00 Sara Mosci In Veff .00, 680 .00 .00 .00 Sara Mosci In Veff .00, 680 .00 .00 .00 Kari K Kore .00, 680 .00 .00 .00 .00 Kari K Kore .00, 370 .00 .00 .00 .00 .00 Kari K Kore .00, 370 .00 | | | | | | 20,843 |
| Ravemod Special ty Care 20,769 0 0 0 0 Sara M Gosin Nelf 20,668 0 0 0 0 0 Boundi Lovanh 20,664 0 0 0 0 0 0 Baurdi Lovanh 20,678 0 | | | | | | |
| Sara & Bosi in Veff 20,688 0 0 0 0 Boundi Lovanh 20,674 0 | | | | | | |
| Baundi Lovanh 20,674 0 0 0 0 Kar i K More 20,378 0 | | | | | | |
| kar is Moore 20,378 0 0 0 0 dar is a Le 20,378 0 0 0 0 0 Adri M Godinez 20,378 0 | | | | | - | |
| har isa Le 20,378 0 0 0 0 Addi M Godinez 20,378 0 0 0 0 0 Kerry L Berral 20,378 0 | | | | | | |
| Jodi M Godinez 20,378 0 0 0 0 Kerry L Bernal 20,177 0 0 0 0 Sarah C Massey 20,177 0 0 0 0 0 Carryn M Anderson 20,161 0 0 0 0 0 0 James Y Choi | | | | | | |
| kerry L Bernal 20,222 0 0 0 0 Sarah C Massey 20,177 0 0 0 0 0 Carryn M Anderson 20,177 0 0 0 0 0 0 James Y Choi 99,75 0 <td< td=""><td></td><td></td><td></td><td></td><td></td><td></td></td<> | | | | | | |
| Sarah C Massey | | | | | | |
| Carryn M Anderson 20, 161 0 0 0 0 James Y Choi 19,975 0 0 0 0 0 Armeet P Singh 19,975 0 0 0 0 0 0 Armeet P Singh 19,941 0 < | | | | | · ······ · | |
| James Y Choi 19,975 0 | | | | | | |
| Neal R Meylor 19,950 0 0 0 0 Armeet P Singh 19,941 0 0 0 0 Ileisha Butts 19,941 0 0 0 0 Kinber Iy A Thompson 19,760 0 0 0 0 Stacey Tennison 19,702 0 0 0 0 Leia Long 19,702 0 0 0 0 Elizabeth N Jones 19,702 0 0 0 0 Dawn R Ebach 19,571 0 0 0 0 0 Arm Sobaski 19,536 0 </td <td>rson</td> <td></td> <td>10</td> <td>0</td> <td>٥٥</td> <td></td> | rson | | 10 | 0 | ٥٥ | |
| Neal R Meylor 19,950 0 0 0 0 Armeet P Singh 19,941 0 0 0 0 Ileisha Butts 19,941 0 0 0 0 Kinber Iy A Thompson 19,760 0 0 0 0 Stacey Tennison 19,702 0 0 0 0 Leia Long 19,702 0 0 0 0 Elizabeth N Jones 19,702 0 0 0 0 Dawn R Ebach 19,571 0 0 0 0 0 Arm Sobaski 19,536 0 </td <td></td> <td></td> <td></td> <td></td> <td>00</td> <td></td> | | | | | 00 | |
| Armeet P Singh 19,941 0 0 0 0 Ileisha Butts 19,928 0 0 0 0 Kinber Jy A Thompson 19,780 0 0 0 0 Stacey Tennison 19,702 0 0 0 0 Lela Long 19,702 0 0 0 0 Elizabeth N Jones 19,570 0 0 0 0 Dawn R Ebach 19,571 0 0 0 0 Ann Sobaski 19,536 0 0 0 0 0 Donette Vander Linden 19,477 0 0 0 0 0 0 Johnson 19,381 0 0 0 0 0 0 0 0 0 | | | | 0 | o | |
| Ileisha Butts 19,928 0 0 0 0 Kimber Iy A Thompson 19,760 0 0 0 0 Stacey Tennison 19,760 0 0 0 0 Lela Long 19,702 0 0 0 0 0 Elizabeth N Jones 19,590 0 0 0 0 0 0 Dawn R Ebach 19,571 0 | | | | | | |
| Kimber ly A Thompson 19,760 0 0 0 0 Stacey Tennison 19,702 0 0 0 0 0 Lela Long 19,702 0 0 0 0 0 0 Lela Long 19,702 0< | | | | | | |
| Stacey Tennison 19,702 0 0 0 0 Lela Long 19,702 0 0 0 0 0 El izabeth N Jones 19,500 0 0 0 0 0 0 Dawn R Ebach 19,571 0 | | | | | · · · · · · · · · · · · · · · · · · · | |
| Lela Long | | | | | | |
| Elizabeth N Jones | vii | | | | | |
| Dawn R Ebach | | | | | | |
| Ann Sobaski 19,536 0 0 0 0 Donette Vander I inden 19,477 0 0 0 0 0 Er ic D Johnson 19,393 0 0 0 0 0 0 Josh Picker ing 19,381 0 0 0 0 0 0 | iones | | | | - | |
| Donette Vander Linden 19,477 0 0 0 0 Er ic D Johnson 19,393 0 0 0 0 0 0 Josh Pickering 19,381 0 0 0 0 0 0 0 0 0 | | | | | | |
| Eric D Johnson 19,393 0 0 0 0 Josh Pickering 19,381 0 0 0 0 0 | | | | | | |
| Josh Pickering000000 | | | | | | |
| | | | | | | .19,393 |
| | | | | | 00 . | |
| Franklin General Hospital Ambulance | | 19,381 | | 0 | 00 | |

OLAIMO UNDAID AND INCENTIVE DOOL WITHING DAND DONUG (Dependent of and Uprepented)

7 Total

..19,252

..19,233

..19, 139

...19,062

..19,027

..19,027

.19,008

..18,957

.18,934

.18,914

.18.864

18.861

..18.811

..18,785

..18,700

.18,689

..18,632

.18,590

..18,574

..18,517

18,419

..18.411

.18,347

..18,295

.18,279

.18,232

..18,092

..18.016

..18,014

..18,012

.17,901

...17,867

...17,829

...17,820

..17,798

...17,753

...17,724

..17,676

..17,676

.17,526

.17,474

..17,457

| | CLAIMS UNPAID AND INCENTIVE POO | Aging Analysis of Unpaid Claims | | - | - | rted) | |
|---------------------------------------|---------------------------------|---------------------------------|-------------------|-------------------|--------------------|--------------------|--|
| | 1 Account | 2 1 - 30 Days | 3 31 - 60 Days | 4 61 - 90 Days | 5 91 - 120 Days | 6 Over 120 Days | |
| Claims Unpaid (Reported) | | | 0. 00 2 4 30 | 01 00 2 4 30 | 01 120 20490 | | |
| Sarah J Yak | | | 0 | 0 | 0 | 0 | |
| Peter C Rink | | | ٥ | ۵ | ۵ | 0 | |
| Elizabeth Leblanc | | | 0 | 0 | 0 | ο | |
| John M Park | | | 0 | 0 | 0 | 0 | |
| Leisha K Fischer | | | 0 | 0 | 0 | | |
| Shari M Huntoon | | | 0 | 0 | 0 | | |
| Jason L Moore | | | 0 | 0 | Q | 0 | |
| Pallavi Patel | | | 0 | 0 | 0 | 0 | |
| Jay R Diaz-Parlet | | | 0 | 0 | 0 | 0 | |
| Mohanad Khairullah | | | 0 | 0 | 0 | | |
| Joseph P Tansey | | | ۵ | ۵ | ۵۵ | | |
| John A Becker | | | ۵ | ۵ | ۵۵ | | |
| Katherine E Ruff | | | 0 | 0 | 0 | | |
| Rashid Pharmacy & JRx Pharmacy Svcs | | | 0 | 0 | 0 | | |
| Avera Mckennan | | | 0 | 0 | 0 | | |
| Andjela Uredi | | | 0 | 0 | 0 | | |
| Ewa Kalinowska | | | 0 | 0 | 0 | | |
| Peter J Peraud | | | 0 | 0 | 0 | | |
| Kevin J Folchert | | | ٥ | 0 | 0 | | |
| Minimed Distribution Corp | | | 0 | 0 | 0 | | |
| Advanced Diabetes Supply | | | 0 | 0 | 0 | | |
| Diane E Adam | | | 0 | 0 | 0 | | |
| Wester Drug | | | 0 | 0 | 0 | | |
| Hawarden Regional Healthcare Clinics | | | 0 | 0 | 0 | | |
| John E Odome | | | 0 | 0 | 0 | 0 | |
| Larry K Lindell | | | 0 | 0 | 0 | 0 | |
| Kristie Solomon | | | 0 | 0 | 0 | ٥ | |
| Kayleen E Hornbrook | | | ٥ | 0 | 0 | | |
| Elizabeth Sewell | | | 0 | 0 | 0 | | |
| Julia Alcantar | | | 0 | 0 | 0 | 0 | |
| Angela M Ladwig | | | 0 | 0 | 0 | 0 | |
| Jela Sankovic | | | 0 | 0 | 0 | 0 | |
| Myriad Women's Health | | | 0 | 0 | 0 | | |
| Clinton T Rozycki | | | 0 | 0 | 0 | | |
| Brach R Jones | | | 0 | 0 | 0 | 0 | |
| Tasha R Beenken | | | 0 | 0 | 0 | 0 | |
| Deidre Reeh | | | 0 | 0 | 0 | | |
| Diabetes Supply Ctr of the Midlands | | | 0 | 0 | 0 | | |
| Greg A Hill | | | 0 | 0 | 0 | | |
| Hong T Nguyen | | | 0 | 0 | 0 | | |
| Tanner E Davis | | | 0 | 0 | 0 | | |
| Apria Healthcare | | | 0 | 0 | 0 | | |
| Lindsey S Caldwell | | | 0 | 0 | 0 | 0 | |
| Nitya Ĺ Brenner | | | 0 | 0 | 0 | ٥ | |
| Unitypoint Health Marshalltown | | | 0 | | 0 | ٥ | |
| Kyla A Reyes | | | 0 | 0 | 0 | 0 | |
| Akhtar Ashraf | | | 0 | Ō | 0 | 0 | |
| UnityPoint Clinic Family Medicine Poc | ahontas RHC | 17.375 | Ō | Ō | 0 | 0 | |
| UnityPoint Clinic Family Medicine Ken | yon Rd RHC | | 0 | 0 | 0 | 0 | |
| Vikram Agrawal | | | Ō | Ō | 0 | 0 | |
| | | | | | | | |

Unitypoint Health Kyla A Reyes17,446 .17.413 Akhtar Ashraf... UnityPoint Clinic .17,375 UnityPoint Clinic ..17,375 Vikram Agrawal .17,351 Nihada Batalevic . .17,338 .17,338 0 0 0 0 Stephanie M Smith .17,338 ...17,338 0 0 0 0 Michelle L Akan . ..17,286 ...17,286 0 0 0 0 Chelsev N Ashcraft .17.274 ..17.274 0 ..0 ..0 0 Wieslaw Machnowski ..17,248 0 ..17,248 ..0 ..0 0 Anastasia M Marx . .17.248 .0 ...0 .0 .17.248 0 17,107 .17,107 Kenneth J Hartman . 0 0 ...0 0 .17,080 Heritage Medical Equipment & Supplies .17,080 . 0 0 0 0 .17,020 .17,020 Chad M Schwander .0 . 0 .0 .0

| 1 | 2 | 3 | 4 | 5 | 6 | 7 |
|---|-------------|---|--------------|--|--|-------|
| Account | 1 - 30 Days | 31 - 60 Days | 61 - 90 Days | 91 - 120 Days | Over 120 Days | Total |
| Claims Unpaid (Reported) | | | | | | |
| le l inda Johnson | | 0 | 0 | 0 | 0 | |
| Sampson Family Therapy Svcs | | 0 | 0 | 0 | 0 | |
| Leona K Childs | | ۵۵ | 0 | 0 | 0 | |
| Leung T Seu | | 0 | 0 | 0 | 0 | |
| lartha C Early | | 0 | 0 | 0 | 0 | |
| Vim C Knobbe | | 0 | 0 | 0 | 0 | |
| Steven W Davis | | 0 | 0 | 0 | 0 | |
| ois L Kruse | | 0 | 0 | 0 | 0 | |
| JnityPoint Health - Berryhill Ctr | | 0 | 0 | 0 | | |
| Stanley J Mathew | | 0 | 0 | 0 | 0 | |
| Mandy A Steinfeldt | | 0 | 0 | 0 | | |
| Sharon Young | | 0 | 0 | 0 | 0 | |
| Villiam A Novicker | 16,651 | 0 | 0 | 0 | Ō | |
| Sharon J Kimetto | 16,609 | 0 | 0 | 0 | Ő | |
| rin S Rowan | 16,593 | | 0 | 0 | 0 | |
| fernica Harvev | | | 0 | 0 | 0 | |
| Jessica L Hunnell | | | 0 | 0 | | |
| /an Buren County Hospital | | U | | 0 | 0 | |
| | | ······································ | | | | |
| Tammy S Deschamp | | 0 | 0 | 0 | 0 | |
| Jessica L Hamill Schindler | | Q | 0 | 0 | 0 | |
| lennifer R Sleiter | | 0 | Ο | 0 | 0 | |
| Ashley L Uish | | 0 | 0 | 0 | 0 | |
| Barbara Neitzel-Schneider | | 0 | 0 | 0 | 0 | |
| legan E Gilmere | | 0 | 0 | 0 | 0 | |
| lohammed Irshad | | 0 | 0 | 0 | 0 | |
| St Anthony Regional Hospital & Nursing Home | | 0 | 0 | 0 | 0 | |
| ura J Houseman | | ۵ | 0 | 0 | ۵ | |
| Primary Health Care At Mercy | | 0 | 0 | 0 | 0 | |
| Kelly R Thomas | | 0 | 0 | 0 | 0 | |
| leishellete Flemming | | 0 | 0 | 0 | õ | |
| lears Ambulance Svc | 15,995 | 0 | 0 | 0 | 0 | |
| ania Amoutanee Gre | 15,988 | | 0 | 0 | | |
| Andrea L Porter | | | 0 | 0 | 0 | |
| Scripps Mercy Hospital | | 0 | 0 | 0 | | |
| | | U | U | 0 | | |
| Scott F Terry | | ······································ | | | ······································ | |
| (imberly K Hagner | | 0 | 0 | 0 | 0 | |
| Ryan R Jensen | | ۵ | Ω | 0 | 0 | |
| Javid E Swanson | | 0 | 0 | 0 | 0 | |
| Shawn Spooner | | 0 | 0 | 0 | 0 | |
| Javier Rodriguez Kovacs | | 0 | 0 | 0 | 0 | |
| Ellsworth Municipal Hospital | | 0 | 0 | 0 | 0 | |
| Julie Picray | | 0 | 0 | 0 | 0 | |
| Barbara D Erhardt | | 0 | 0 | 0 | 0 | 15 |
| asha M Hesseltine | | 0 | 0 | 0 | 0 | |
| enjamin T Heun | | <u>م</u> ــــــــــــــــــــــــــــــــــــ | 0 | 0 | 0 | |
| hristopher J Mulder | 15,654 | 0 | 0 | 0 | 0 | |
| ni ly Thursant | 15,649 | و ۱ | 0 | 0 | 0 | |
| regory J Yanish | | و | 0 | 0 | 0 | |
| asey A Shaffer | | | 0 | 0 | 0 | |
| | | U | | | | |
| essy Muniz | | | | 0 | | |
| ime D Droegmiller | | | | ······································ | | |
| oris Hall | | 0 | 0 | 0 | 0 | |
| hirley M Price | | ۵۵ | 0 | 0 | 0 | |
| ii Shehata | | 0 | Q | 0 | 0 | |
| PH Family Medicine Clinic | | 0 | 0 | 0 | 0 | |
| aula S Gordy | | 0 | 0 | 0 | 0 | |
| nerry Willer | | 0 | 0 | 0 | 0 | |
| ong Term Medical Supply Corporation | | 0 | 0 | 0 | 0 | |
| haron G Berkowitz | 15,385 | 0 | 0 | 0 | Ő | |

CLAIMS UNPAID AND INCENTIVE POOL, WITHHOLD AND BONUS (Reported and Unreported)

| 1 | Aging Analysis of Unpaid Claims | 3 | 4 | 5 | 6 | 7 |
|--|---------------------------------|--------------|--------------|---------------|---------------|-------|
| Account | 1 - 30 Days | 31 - 60 Days | 61 - 90 Days | 91 - 120 Days | Over 120 Days | Total |
| Claims Unpaid (Reported) | | | | | | 15.05 |
| erry J Johnson | | 0 | 0 | 0 | 0 | |
| ara E Wertz | | 0 | 0 | 0 | | |
| herapy Solutions | | 0 0 | 0 | 0 | 0 | |
| (aren Franklyn | | U | 0 | 0 | | |
| Dawn L Kling | | U | 0 0 | 0 0 | 0 | |
| Richard J Smith | | | | U | | |
| vavio rieming | | U | 0 | 0 0 | | |
| Nadia Naz | | | 0 | U | 0 | |
| Pott Pepperman, D E. | | | 0 | 0 0 | | |
| li lena Brakic | | | 0 | | | |
| iood Samaritan Society-Home Care | | | 0 | U | | |
| Joou Samarran Society-nome care | | | 0 | | | |
| hisa motson hei a Misoster | | | 0 | | 0 | |
| Jenny L Davis | | | 0 | | | |
| kathleen P Hathi Sayasit | | | 0 | | 0 | |
| autreen rinautri ogyasti lichel Ie M. Leriger | | | 0 | | 0 | |
| rad & Kluver | | | 0 | 0 | 0 | |
| na di stuve | | | 0 | | 0 | |
| wina in Gomini Z | 14.974 | | 0 | | 0 | |
| american Homepatient | | | 0 | 0 | | |
| Workskarten in Comparten in Comparison in Comp | 14,968 | 0 | 0 | | | |
| Surgery Center Cedar Rapids | 14.879 | 0 | 0 | 0 | | |
| lary conty Health Center - New London Clinic | | 0 | 0 | 0 | | |
| ster o scart y mark control to concernent of the | | 0 | 0 | 0 | | |
| liffany Welton | | 0 | 0 | 0 | 0 | |
| ama County Public Health & Home Care | 14,857 | 0 | 0 | 0 | 0 | |
| Jenda K Rabe | | 0 | 0 | 0 | | |
| Taffy H Wilkerson | 14,812 | 0 | 0 | 0 | 0 | |
| Scott A Honsey | 14,795 | 0 | 0 | 0 | 0 | |
| lark March | | 0 | 0 | 0 | 0 | |
| .eah A Dewitt | 14,749 | 0 | 0 | .0 | 0 | |
| Alexi J Chicoine | 14,743 | 0 | 0 | 0 | | |
| Duality Medical Svcs | 14.095 | 0 | 0 | 0 | | |
| larion L Sanders | | 0 | 0 | 0 | | |
| Navo Clinic Laboratories - Somsb | | ۵۵ | 0 | 0 | | |
| Nykeisha Williams | | 0 | 0 | 0 | | |
| Alecia P Allen | | 0 | 0 | 0 | | |
| largaret A Livingston | | 0 | 0 | 0 | | |
| lartin W Carpenter | | 0 | 0 | 0 | | |
| Carol Williams-Wilkinson | | 0 | 0 | 0 | | |
| .isa Coghill | | 0 | 0 | 0 | | |
| Thomas A Rexroth | | 0 | 0 | 0 | | |
| hane M Taffe | | ۵۵ | 0 | ۵۵ | | |
| lichael M Nguyen | | ۵۵ | 0 | 0 | | |
| teven A Cremer | | 0 | 0 | 0 | 0 | |
| andy Barker | | 0 | 0 | 0 | 0 | |
| irolamo J Trotti | | 0 | 0 | 0 | | |
| raxton N Pulley | | 0 | 0 | 0 | 0 | |
| ody C Breinholt | | 0 | 0 | 0 | | |
| ynthia A Wildemuth | | 0 | 0 | 0 | | |
| ark S Frisch | | ۵ | 0 | ۵ | | |
| rimary Health Care | | ۵ | ۵۵ | ۵ | | |
| incent A Kelly | | 0 | ۵۵ | ۵ | | |
| atrick T Sullivan | | 0 | 0 | 0 | | |
| ercyOne New Hampton Medical Center | | 0 | 0 | 0 | | |
| Irrin S Probst | | 0 | 0 | 0 | | |
| arah W Field | | 0 | 0 | 0 | | |
| adie Jackson | 14,073 | 0 | 0 | 0 | 0 | |

| 1 | 2 | 3 | 4 | 5 | 6 | 7 |
|---|-------------|--------------|--------------|---------------|---------------|-------|
| Account | 1 - 30 Days | 31 - 60 Days | 61 - 90 Days | 91 - 120 Days | Over 120 Days | Total |
| Claims Unpaid (Reported) | 10.005 | 0 | 0 | 0 | • | 10 |
| pseph M Wanzek | | U | | ······ | | |
| oshua L Rosebrook | | U | U | 0 0 | u | |
| chael J Page nina Abdul-Kadir | | v | U | U | U | |
| ina addui-kadir Hissa D Curiel | | U | | U | U | |
| ityPoint Clinic Pediatrics Ft Dodge RHC | | U | | 0 | | |
| | | U | | | | |
| ctive Life Medical Products ark D Fish | | U | | 0 | | |
| ard Difish agonda Smith | 13,850 | U | | | | |
| ebecca Lynne Hill | 13,848 | U | | 0 | | |
| randy J Lowerv | 13,848 | | | 0 | | |
| andy J Lowery | | ں | | | | |
| of e Bougnner | | ںں | | | | |
| | 13,766 | U | | U | U | |
| anager Place | | U | | U | | Ið, |
| atthew T Molin | | U | | | | |
| avid R Fisher mmar Bakkai | | U | | 0 | | |
| | | U | | 0 | | |
| aryn Hane | | | ļ0 | 0 | 0 | |
| istin D Derflinger | | 0 | 0 | 0 | 0 | |
| ristina Weathers | | Q | 0 | 0 | 0 | |
| Ily L Rawleigh | | Q | 0 | 0 | 0 | |
| ndsay K Al len | | 0 | 0 | 0 | 0 | |
| la Baccam | | 0 | 0 | 0 | 0 | |
| even J Rector | | 0 | 0 | 0 | 0 | |
| sa D Clark | | 0 | 0 | 0 | | |
| lee S Peyton | | 0 | 0 | 0 | 0 | |
| cholas J Honkamp | | 0 | 0 | 0 | 0 | |
| reder i ck R Stack | | 0 | 0 | 0 | 0 | |
| ityPoint Clinic Family Medicine Eagle Grove RHC | | Q | 0 | 0 | 0 | |
| II Thieman | | 0 | 0 | 0 | 0 | |
| rcy Home Care | | 0 | 0 | 0 | 0 | |
| nley Hartig Homecare | | 0 | 0 | 0 | 0 | |
| rah E Helwege | | 0 | 0 | 0 | 0 | |
| ristina M Shimak Morton | | 0 | 0 | 0 | 0 | |
| chael Arnz | | 0 | 0 | 0 | 0 | |
| athan C Froehner | | 0 | ٥ | 0 | 0 | |
| ancy S Loeffelholz | | 0 | 0 | 0 | | |
| pry Bacon | | 0 | 0 | 0 | 0 | |
| idi E Townsend | 13,369 | 0 | 0 | 0 | 0 | |
| elissa Kerchner Trout | | 0 | 0 | 0 | 0 | |
| ary C Raynor | 13,331 | 0 | 0 | 0 | 0 | |
| neryl Wilson | 13,328 | 0 | 0 | 0 | 0 | |
| ni ly E Connor | 13,321 | 0 | 0 | 0 | 0 | 13 |
| assie A Welt | 13.288 | 0 | 0 | 0 | 0 | |
| talia Chikovani | | 0 | 0 | 0 | 0 | |
| ena Gribovskaja-Rupp | 13,270 | 0 | 0 | 0 | 0 | |
| mothy J Daley | 13,263 | 0 | Ő | 0 | 0 | |
| i S AI Kadhimi | 13,217 | | 0 | 0 | 0 | |
| Active Pediatric Therapy | 13,212 | | 0 | 0 | 0 | |
| kis McCarthy | 13.172 | | 0 | 0 | 0 | |
| into mucan uny | | | ۰ ۱ | 0 | | |
| e Trene Wichmann | | | n | 0 | 0 | |
| an L Ivusic | | ۷ م | U | 0 | | |
| yan Li Yusic | | v | U | | | |
| | | v | | U | U | |
| ria G Trevino | | U | | U | | |
| andy L Reichert | | U | | U | | |
| Ily Broten | | 0 | 0 | | | |
| drew P Miller thryn B Bartlett | | 0 0 | 0 | 0 0 | | |

| 1 | ing Analysis of Unpaid Claims | 3 | 4 | 5 | 6 | 7 |
|--|-------------------------------|--------------|--------------|---------------|--|-----------|
| Account | 1 - 30 Days | 31 - 60 Days | 61 - 90 Days | 91 - 120 Days | Over 120 Days | Total |
| Claims Unpaid (Reported) lississippi Valley Surgery Ctr | | 0 | 0 | 0 | 0 | |
| | | | 0 | | | IO, 10 |
| akeviem Surgery Center | | U | U | | | |
| vierce Street Same Day Surgery | | | 0 | 0 | ······································ | |
| arah K Fett | | 0 | 0 | 0 | 0 | |
| im Hansen | | 0 | 0 | 0 | | |
| ailey Peterson | | 0 | 0 | 0 | | |
| lennifer Cooper | | 0 | 0 | 0 | 0 | |
| bue A Frank | | 0 | 0 | 0 | 0 | |
| mang Gupta | | 0 | 0 | 0 | 0 | |
| stephen M Ellestad | | 0 | 0 | 0 | 0 | |
| aregory J Beiermann | | 0 | 0 | 0 | 0 | |
| lagnetic Resonance Services Partnership | | 0 | 0 | 0 | | |
| Jennis S Lonzarich | | 0 | 0 | 0 | 0 | |
| lennifer R Bermick | 12,772 | 0 | 0 | 0 | 0 | |
| Naniel M Finn | | 0 | 0 | 0 | 0 | |
| rett V Kettelhut | 12,694 | | 0 | 0 | 0 | |
| had A Rayale | | | 0 | | | |
| anación regale | | | 0 | 0 | 0 | |
| Yelma Montgomery | | U | 0 | 0 | ······································ | |
| erma wontgomery Aatherine M Gray | | V | | | U | |
| | | U | | U | | |
| randy Ocker | | | | | ······································ | |
| lessica A Arp | | 0 | 0 | 0 | | |
| leeru Aggarwal | | 0 | 0 | 0 | 0 | |
| iarbara Mortenson | | 0 | | 0 | 0 | |
| lohn F Meyer | | 0 | 0 | 0 | 0 | |
| lohanna Engel-Brower | | 0 | 0 | 0 | 0 | |
| odd Brommel | | 0 | 0 | 0 | 0 | |
| enevieve Legrand | | 0 | 0 | 0 | 0 | |
| illian Erdahl | | 0 | 0 | 0 | | |
| barbara A Wood | | 0 | 0 | 0 | | |
| homas R McElderry | | 0 | 0 | 0 | | |
| Ronald Rouse | | 0 | 0 | 0 | 0 | |
| Nebra J Borcherding | | 0 | 0 | 0 | 0 | |
| argaret K Sheehy | | 0 | 0 | 0 | 0 | 12 |
| adong J Hu | 12,272 | 0 | 0 | 0 | 0 | 12 |
| Hendricksen | | 0 | 0 | 0 | 0 | |
| 'asemen Eroglu | | | 0 | 0 | 0 | |
| | | | 0 | | | |
| rin A Peterson | | | 0 | | | |
| lasil S Hassan | | ····· | | 0 | | |
| lohn M Tysk I ind | | 0 | 0 | 0 | 0 | |
| lyan C Birkland | | 0 | 0 | 0 | 0 | |
| leff Bowley | | 0 | 0 | 0 | 0 | 1 |
| innette L Montgomery | | 0 | 0 | 0 | 0 | |
| ori Hopkins | | 0 | 0 | 0 | 0 | |
| abina Sivac | | 0 | 0 | 0 | 0 | 1 |
| yndsey J Day | | 0 | 0 | 0 | 0 | |
| Bridget M Watters | | 0 | 0 | 0 | 0 | |
| abuji R Gandra | | 0 | 0 | 0 | | |
| ichael S Telisak | 12,098 | 0 | 0 | Ō | | 1 |
| erek J Reicks | 12,052 | 0 | 0 | Ō | | 1 |
| J Hills | | 0 | 0 | Ō | 0 | |
| ary S Horney | 12,035 | | 0 | 0 | 0 | |
| al y schorley | | | 0 | 0 | | |
| athan J Price | | | 0 | | 0 | |
| athan J Price | | U | | | | |
| | | | | | | |
| ichael R Berry | | | | 0 | | 1 |
| nitypoint Health - Marshalltown | | 0 | 0 | 0 | 0 | |
| risten N Moriarty | | 0 | | 0 | 0 | 1 |
| eepti S Kurra | 11,971 | 0 | 0 | 0 | 0 | 1 |

| • | | | |
|-------|----------|-----------|--------|
| Aging | Analysis | of Unpaid | Claims |

| | of Unpaid Claims | | 1 | | 1 1 | |
|---|------------------|--|-------------------|--------------------|--|------------|
| 1 Account | 2 1 - 30 Days | 3 31 - 60 Days | 4 61 - 90 Days | 5 91 - 120 Days | 6 Over 120 Days | 7 Total |
| Claims Unpaid (Reported) | 1 00 5030 | or of buye | or co bajo | 01 120 Dayo | over ize baye | 10101 |
| Benjamin Sweet | | 0 | 0 | 0 | 0 | |
| Allison J Allen | | 0 | 0 | 0 | 0 | |
| Sharick Colwell | | 0 | 0 | 0 | 0 | |
| Tina M Owens | | 0 | 0 | 0 | 0 | |
| Sarah B Klein | | 0 | 0 | 0 | 0 | |
| Nicole K Davis | | 0 | 0 | 0 | 0 | |
| Midwest Ambulance Service Of Iowa Inc | | 0 | 0 | 0 | 9,281 | |
| Rich D Posthuma | | 0 | 0 | 0 | 0 | |
| Arminka Maric | | 0 | 0 | 0 | 0 | |
| Primary Health Care - University Clinic | | 0 | 0 | 0 | 0 | |
| Jeffrey F Jones | | 0 | 0 | 0 | 0 | |
| Brett M Vowles | | | 0 | 0 | 0 | |
| Deanne M Hobert | | | 0 | 0 | 0 | |
| Jeanne mildert | | | | 0 | 0 | |
| Aaron T Krenek | | | | 0 | 0 | |
| Open Arms Health Care - Des Moines | | 0 0 | | 0 | | |
| | | U | | U | U | |
| The Larrabee Ctr | | U | | 0 | U | |
| Danamichelle F Taylor | | ······································ | | | | |
| Richelle C Bouska | | 0 | 0 | | 0 | |
| Brooke M Jewell | | 0 | 0 | 0 | 0 | |
| Ezra A Hallam | | 0 | 0 | 0 | 0 | |
| Michelle L Smith | | 0 | | | 0 | |
| Tawny M Chamberlain | | 0 | 0 | 0 | 0 | |
| Michael P Baker | | 0 | 0 | 0 | 0 | |
| Nancy J Preikschat | | 0 | 0 | 0 | 0 | |
| Mt Ayr Community Health Clinic | | 0 | 0 | 0 | 0 | |
| Daniel J Larose | | ۵۵ | ۵ | 0 | 0 | |
| Lisa A Meyer | | 0 | 0 | 0 | 0 | |
| Council Bluffs Foot & Ankle Care Pc | | 0 | 0 | 0 | 0 | |
| Ryan M Braun | | 0 | 0 | 0 | 0 | |
| Angela Carpenter | | 0 | 0 | 0 | | |
| April Swanson | | 0 | 0 | 0 | | |
| Zijada Alibasic | | 0 | 0 | 0 | 0 | |
| Vang Ying | | 0 | 0 | 0 | 0 | |
| Merima Kudic | | 0 | 0 | 0 | 0 | |
| David Hagen | | 0 | 0 | 0 | 0 | |
| Terri N sater | | 0 | 0 | 0 | 0 | |
| Meghan E Wooster | | 0 | 0 | 0 | 0 | |
| Joby F Holcomb | | 0 | 0 | 0 | 0 | |
| Stephen M Sorensen | | 0 | 0 | 0 | 0 | |
| Kristen CAnderson | | 0 | 0 | 0 | 0 | |
| David P Shaha | | 0 | 0 | 0 | 0 | |
| Lisa Addington | | | 0 | 0 | 0 | |
| Sisamore G Thamaroth | | 0 0 | 0 | 0 | 0 | |
| Graning Orthoney | | 0 | 0 | 0 | | 11 271 |
| Minako Hayakawa | | | | 0 | 0 | |
| Jones Regional Medical Center | | 0 0 | | 0 | | |
| Alison M Weisheipl | | | 0 | 0 | | |
| Stephanie L Burger | | | | U | U | |
| Stepnanie L burger | | 0 0 | 0 | 0 | 0 | |
| The Fitting Place | | U | 0 | 0 | | |
| | | U | U | U | U | |
| Amie Ngo | | | | | ······································ | |
| Jessica Eggleston | | 0 | 0 | 0 | 0 | |
| Anthony Nielsen | | 0 | 0 | 0 | 0 | |
| Lonnie L Pitts | | Q | 0 | 0 | 0 | |
| Paula M Thompson | | 0 | 0 | 0 | 0 | |
| Taylor P Hansen | | 0 | 0 | 0 | 0 | |
| Kather ine L Bechen | | 0 | 0 | 0 | 0 | |
| Mel issa R Smith | | | | | 0 | |

OLAIMO UNDAID AND INCENTIVE DOOL WITHING DAND DONUG (Dependent of and Uprepented)

| CLAIMS UNPAID AND INCENTIVE POOL, WITHHOLD AND BONUS (Reported and Unreported) Aging Analysis of Unpaid Claims | | | | | | | | |
|--|--------------|------------------|-------------------|-------------------|--------------------|--------------------|------------|--|
| | 1 Account | 2 1 - 30 Days | 3 31 - 60 Days | 4 61 - 90 Days | 5 91 - 120 Days | 6 Over 120 Days | 7 Total | |
| Claims Unpaid (Reported) | /0000110 | | 01 00 Days | 01 00 Days | 51 120 Days | Over 120 Days | 10101 | |
| Alicia E Schrader | | | 0 | 0 | 0 | | | |
| Sahara J Cathcart | | | ۵ | ۵ | 0 | | | |
| Chad O Paisley | | | ۵۵ | ۵۵ | 0 | | | |
| _eslie M Greenlee | | | 0 | 0 | 0 | | | |
| Shareef Mansour | | | 0 | 0 | 0 | | | |
| Shawn M Handeland | | | 0 | 0 | 0 | | | |
| Peggy A Hirte | | | 0 | 0 | 0 | | | |
| Dung Pham | | | 0 | 0 | 0 | | | |
| Shirley R Einerwold | | | 0 | 0 | 0 | | | |
| Marti A Buckner | | | 0 | 0 | 0 | | | |
| Nataliya Nichols | | | 0 | ٥ | 0 | ۵ | | |
| Leigh Jones Tigan | | | 0 | 0 | 0 | 0 | | |
| Kortany E McCauley | | | 0 | 0 | 0 | 0 | | |
| Cynthia Joy J Butler | | | 0 | Ō | 0 | 0 | | |
| Sachin Goyal | | | 0 | 0 | 0 | 0 | | |
| Jonathan J Davick | | | 0 | 0 | 0 | 0 | | |
| Wook H Lee | | | 0 | 0 | 0 | 0 | | |
| Aditya V Badheka | | 10,943 | 0 | 0 | 0 | 0 | 10,94 | |
| Sujan K Vadarevu | | | | 0 | 0 | 0 | .10,93 | |
| Yair Rubin | | | و ۱ | 0 | 0 | 0 | | |
| Cassandra A Baum | | | | 0 | 0 | 0 | | |
| Jennifer Thai | | | | | 0 | 0 | | |
| Judith M Larson | | | | | 0 | | | |
| Vicki L Fletcher | | | 0 | 0 | | 0 | | |
| Andrew J Mizerak | | | | | | 0 | | |
| Matthew J Kidwell | | | | | | | | |
| Courtney N Wilson | | | | | | 0 | | |
| Robert A Harms | | | U | | U | U | | |
| | | | U | | U | | | |
| Sheralyn Page | | | U | U | | U | | |
| Debra S Clark | | | | | | | | |
| Elenor Resh | | | 0 | 0 | 0 | 0 | | |
| William E Davis | | | 0 | 0 | 0 | 0 | | |
| Kyle J Ringenberg | | | | 0 | 0 | 0 | | |
| Clark J Obr | | | 0 | 0 | 0 | 0 | | |
| Renae A Kavlock | | | 0 | 0 | 0 | 0 | | |
| Vladimir Stare | | | 0 | ۵ | 0 | 0 | | |
| Lori S Wenzel | | | 0 | ۵۵ | 0 | 0 | | |
| Ishan Bhattacharya | | | 0 | 0 | 0 | 0 | | |
| Coby A Thompson | | | 0 | 0 | 0 | 0 | | |
| Teresa L Brown | | | 0 | 0 | 0 | 0 | | |
| Sarah J Bradbury | | | 0 | 0 | 0 | 0 | | |
| Francisco G Peralta | | | 0 | 0 | 0 | 0 | | |
| John Y Netten | | | 0 | 0 | 0 | 0 | | |
| David C Hudson | | | ۵ | ۵۵ | 0 | 0 | | |
| Andrew W Robertson | | | 0 | 0 | 0 | 0 | | |
| Jolene H Walter | | | 0 | 0 | 0 | 0 | | |
| londay V Chup | | | 0 | 0 | 0 | 0 | | |
| Adam Á Liudahl | | | 0 | 0 | 0 | 0 | | |
| Eric S Petersen | | 10,693 | 0 | Ō | Ō | 0 | | |
| nrique Pena | | 10,693 | 0 | Ō | Ō | 0 | | |
| Jacob A Cram | | 10,633 | 0 | Ő | 0 | 0 | | |
| Bradley A Scott | | | | 0 | n n | 0 | | |
| Debaaaa A Watta | | 10,007 | | | 0 | | 10,00 | |

.10,584

.10.583

.10,583

.10.570

.10,556

10,516

10,490

0

0

0

.0

0

0

. 0

0

0

...0

. 0

. 0

0

. 0

0

..0

..0

...0

...0

. 0

.0

..10,584

..10.583

..10,583

.10.570

.10,556

.10,516

.10,490

0

..0

..0

. 0

0

0

. 0

Rebecca A Watts

Nancy L Salter

Lisa M Starrett

Jordan R Gross

Shane A Gailushas

Andrea J Silvers .

Wayne County Home Care Aide Agency

| 1 | 2 | 3 | 4 | 5 | 6 | 7 |
|---|-------------|--------------|--------------|---------------|---------------|-------|
| Account | 1 - 30 Days | 31 - 60 Days | 61 - 90 Days | 91 - 120 Days | Over 120 Days | Total |
| Claims Unpaid (Reported) | | | | | | |
| dar County Public Health Nursing Svc | | | 0 | 0 | 0 | 1 |
| gust Satibanchong | | 0 | 0 | ۵۵ | 0 | 1 |
| borah Stehr | | 0 | 0 | 0 | 0 | 1 |
| rlene P Monroe | | 0 | 0 | 0 | 0 | 1 |
| mmunity Health Ctr of Fort Dodge | | 0 | ο | 0 | | |
| sott R Davison | .10,451 | 0 | 0 | 0 | 0 | |
| ndersen Palmer Lutheran West Union RHC | | 0 | 0 | 0 | 0 | |
| ityPoint Health-Family Medicine-Tipton | | 0 | 0 | 0 | 0 | |
| ri Kistenmacher | | 0 | 0 | 0 | 0 | |
| di th K Spahn | 10,418 | 0 | 0 | 0 | 0 | |
| nnifer C Steines Wagemester | | | | 0 | 0 | |
| nnrier o sternes wagemester | | | | | | |
| | | | U | U | | |
| anna Pizarro | | | | | | |
| ephanie L Washington | | 0 | 0 | 0 | 0 | |
| nisa Pajazetovic | | 0 | 0 | 0 | 0 | |
| bstance Abuse Treatment Unit of Central Iowa | | 0 | 0 | 0 | 0 | |
| jie Wang | | 0 | 0 | 0 | 0 | |
| bbert F Doyle | | 0 | 0 | 0 | 0 | |
| shley Bordon | | ۵ | 0 | ٥ | 0 | |
| van A Sink | | ٥ | ο | ٥ | 0 | |
| drea L Hilpipre | | 0 | 0 | 0 | 0 | |
| enda Lorenz | | 0 | 0 | 0 | 0 | |
| en K Lothi | | 0 | 0 | 0 | 0 | |
| san K Stewart | 10,245 | 0 | 0 | 0 | 0 | |
| val n ocean n | | 0 | 0 | 0 | 0 | |
| andon E Madson | | 0 | 0 | 0 | 0 | |
| | | 0 | | | 0 | |
| terling K Hansen | | و | | | | |
| ffrey A Brannen | | 0 | 0 | 0 | 0 | t |
| igela K Stork | | 0 | Q | 0 | 0 | |
| rron M Parrott | | 0 | 0 | 0 | 0 | |
| llie Jo Stier | | 0 | 0 | 0 | 0 | |
| nijel Banjanin | | 0 | 0 | 0 | 0 | |
| ne M Nelson | | 0 | 0 | 0 | 0 | |
| m Tran | | 0 | 0 | 0 | 0 | |
| rbara J Osterholz | | 0 | 0 | 0 | 0 | |
| lissa S Willis | | 0 | 0 | 0 | 0 | |
| vid P Fredrickson | | 0 | 0 | 0 | 0 | |
| gional Family Health-Strawberry Point | | õ | 0 | 0 | 0 | |
| good tamiy load to cranoly i of the second | 10,107 | 0 | 0 | 0 | 0 | |
| rcy Medical Center-Dubuque | | | | | | |
| cy were a center buildue | | | | | 0 | |
| | | | | | | |
| ticello Ambulance | | 0 | | 0 | | |
| sey M Lisius | | 0 | 0 | 0 | 0 | |
| herine D Patrick | | 0 | 0 | 0 | 0 | |
| tyPoint Clinic Family Medicine Sac City RHC | | ۵ | ۵ | 0 | 0 | |
| don Baustian | | 0 | 0 | 0 | 0 | |
| hen A Currie | | 0 | 0 | 0 | 0 | |
| leen Rousseau | | 0 | 0 | 0 | 0 | |
| Novitskiy | | 0 | 0 | 0 | 0 | |
| Quang | | 0 | 0 | 0 | 0 | |
| a Efendic | | 0 | 0 | 0 | 0 | |
| | 10,013 | 0 | 0 | n N | 0 | |
| elle M Wenzel | | | | | 0 | |
| er Providers not exceeding \$10,000 | | | | | | |
| 99999. Individually listed claims unpaid | | 8,879,654 | 47,351 | | 12,460,650 | 10 |
| | 121,873,353 | , , | , | | | 143 |
| 99999 Aggregate accounts not individually listed-uncovered | 0 | 0 | 0 | 0 | | |
| 99999 Aggregate accounts not individually listed-covered | 0 | 0 | 0 | 0 | | |
| 99999 Subtotals | 121,873,353 | 8,879,654 | 47,351 | 34,204 | 12,460,650 | 143 |

| 6 | 7 |
|---------------|-------------|
| Over 120 Days | Total |
| | |
| | 193,987,939 |
| | |
| | 337,283,151 |
| | 61,901,000 |
| | |

UNDERWRITING AND INVESTMENT EXHIBIT

ANALYSIS OF CLAIMS UNPAID - PRIOR YEAR - NET OF REINSURANCE

| | | Claims Paid Year to Date | | | 5 | 6 |
|---|---|---|--|---|--|---|
| Line of Business | 1 On Claims Incurred Prior to January 1 of Current Year | 2 On Claims Incurred During the Year | End of Curre 3 On Claims Unpaid Dec. 31 of Prior Year | 4 On Claims Incurred During the Year | Claims Incurred in Prior Years (Columns 1 + 3) | Estimated Claim Reserve and Claim Liability December 31 of Prior Year |
| Line of Business | Current Year | During the Year | of Phot Year | During the Year | (Columnis 1 + 3) | Phor rear |
| 1. Comprehensive (hospital and medical) | | | (169 , 636) | 4,917,148 | 7,896,397 | 4,377,404 |
| 2. Medicare Supplement | | | | | 0 | 0 |
| 3. Dental Only | | | | | 0 | 0 |
| 4. Vision Only | | | | | 0 | 0 |
| 5. Federal Employees Health Benefits Plan | | | | | 0 | 0 |
| 6. Title XVIII - Medicare | | | (123) | 4,322,484 | | |
| 7 Title XIX - Medicaid | | 1,239,250,863 | | | 270,994,765 | |
| 8. Other health | | | | | 0 | 0 |
| 9. Health subtotal (Lines 1 to 8) | | 1,293,088,922 | | | 279,707,414 | |
| 10. Healthcare receivables (a) | | | | | 7,575,520 | 0 |
| 11. Other non-health | | | | | 0 | 0 |
| 12. Medical incentive pools and bonus amounts | | | | | 45,881,671 | |
| 13. Totals (Lines 9-10+11+12) | 274,312,790 | 1,279,129,235 | 43,700,775 | 355,483,376 | 318,013,565 | 338,277,089 |

For the purposes of the quarterly interim financial information, it is presumed that the users of the interim financial information have read or have access to the Annual Statement as of December 31, 2021. This presentation addresses only significant events occurring since the last Annual Statement.

1. Summary of Significant Accounting Policies and Going Concern

A. Accounting Practices

The accompanying financial statements of AMERIGROUP Iowa, Inc. (the "Company") have been prepared in conformity with the National Association of Insurance Commissioners' ("NAIC") *Annual Statement Instructions* and in accordance with accounting practices prescribed by the NAIC *Accounting Practices and Procedures Manual* ("NAIC SAP"), subject to any deviations prescribed or permitted by the Iowa Insurance Division (the "IID").

A reconciliation of the Company's net income and capital and surplus between NAIC SAP and practices prescribed and permitted by the IID is shown below:

| | SSAP # | F/S Page | F/S Line # | June 30, 2022 | December 31, 2021 |
|--|-----------|-------------|---------------|------------------|----------------------|
| <u>Net Income</u> | | | | | |
| (1) AMERIGROUP Iowa, Inc. state basis (Page 4, Line 32, Columns 2 & 4) | XXX | XXX | XXX | \$ 26,260,315 | \$ 154,358,558 |
| (2) State Prescribed Practices that is an increase/(decrease) from NAIC SAP: | | | | | |
| (3) State Permitted Practices that is an increase/(decrease) from NAIC SAP: | | | | | |
| (4) NAIC SAP (1-2-3=4) | XXX | XXX | XXX | \$ 26,260,315 | \$ 154,358,558 |
| <u>Surplus</u> | | | | | |
| (5) AMERIGROUP Iowa, Inc. state basis (Page 3, Line 33, Columns 3 & 4) | XXX | XXX | XXX | \$ 521,859,939 | \$ 501,131,346 |
| (6) State Prescribed Practices that is an increase/(decrease) from NAIC SAP: | | | | | |
| (7) State Permitted Practices that is an increase/(decrease) from NAIC SAP: | | | | | |
| (8) NAIC SAP (5-6-7=8) | XXX | XXX | XXX | \$ 521,859,939 | \$ 501,131,346 |

B. Use of Estimates in the Preparation of the Financial Statements

No significant change.

C. Accounting Policies

(1) No significant change.

(2) Investment grade bonds not backed by other loans are stated at amortized cost, with amortization calculated based on the modified scientific method, using lower of yield to call or yield to maturity. Non-investment grade bonds are stated at the lower of amortized cost or fair value as determined by various third-party pricing sources.

The Company holds 15 SVO-Identified bond exchange trade funds ("ETFs") reported as bonds on Schedule D-1 in which the Company has made an irrevocable decision to report at systematic value. Systematic valuation has been consistently applied to these ETFs held at June 30, 2022 and previous periods.

The Company holds 1 SVO-Identified bond exchange traded funds ("ETFs") as unaffiliated common stock on Schedule D-2. The Company's investment in ETFs are carried at fair value.

- (3) (5) No significant change.
- (6) Loan-backed securities are stated at amortized cost. Pre-payment assumptions for loan-backed securities and structured securities were obtained from broker-dealer survey values or internal estimates. These assumptions are consistent with the current interest rate and economic environment. The retrospective adjustment method is used to value all loan-backed securities. Non-investment grade loan-backed securities are stated at the lower of amortized cost or fair value.

(7) - (14) No significant change.

D. Going Concern

Not applicable.

2. Accounting Changes and Corrections of Errors

Not applicable.

3. Business Combinations and Goodwill

Not applicable.

4. Discontinued Operations

Not applicable.

5. Investments

A. - C.

Not applicable.

D. Loan-Backed Securities

(1) Prepayment assumptions for single-class and multi-class mortgage-backed and assetbacked securities were obtained from broker-dealer survey values or internal estimates. The Company used various third-party pricing sources in determining the market value of its loan-backed securities.

- (2) The Company did not recognize other-than-temporary impairments ("OTTI") on its loan-backed securities during the six months ended June 30, 2022.
- (3) The Company did not recognize OTTI on its loan-backed securities at June 30, 2022.
- (4) All impaired securities (fair value is less than cost or amortized cost) for which an OTTI has not been recognized in earnings as a realized loss (including securities with a recognized OTTI for non-interest related declines when a non-recognized interest related impairment remains):

| a. | The aggregate amount of unrealized losses: | | | |
|----|--|----|---------------------|-------------------|
| | | 1. | Less than 12 Months | \$ (2,259,551) |
| | | 2. | 12 Months or Longer | \$ |
| b. | The aggregate related fair value of securities with unrealized losses: | | | |
| | | 1. | Less than 12 Months | \$ 138,097,985 |
| | | 2. | 12 Months or Longer | \$ — |

(5) The Company's bond portfolio is sensitive to interest rate fluctuations, which impact the fair value of individual securities. Unrealized losses on bonds were primarily caused by the effects of the interest rate environment and the widening of credit spreads on certain securities. The Company currently has the ability and intent to hold these securities until their full cost can be recovered. Therefore, the Company does not believe the unrealized losses represent an OTTI at June 30, 2022.

E. Dollar Repurchase Agreements and/or Securities Lending Transactions

- (1) Not applicable.
- (2) No significant change.
- (3) Collateral Received
 - a. No significant change.
 - b. The fair value of that collateral and of the portion of that collateral that it has sold or repledged

\$ 21,003,848

- c. No significant change.
- (4) Not applicable.
- (5) No significant change.
- (6) Not applicable.
- (7) Not applicable.

F. Repurchase Agreements Transactions Accounted for as Secured Borrowing

The Company did not enter into repurchase agreement transactions accounted for as secured borrowing at June 30, 2022.

G. Reverse Repurchase Agreements Transactions Accounted for as Secured Borrowing

The Company did not enter into reverse repurchase agreement transactions accounted for as a secured borrowing at June 30, 2022.

H. Repurchase Agreements Transactions Accounted for as a Sale

The Company did not enter into repurchase agreement transactions accounted for as a sale at June 30, 2022.

I. Reverse Repurchase Agreements Transactions Accounted for as a Sale

The Company did not enter into reverse repurchase agreement transactions accounted for as a sale at June 30, 2022.

J. Real Estate

Not applicable.

K. Investments in Low-Income Housing Tax Credits

Not applicable.

L. Restricted Assets

No significant change.

M. Working Capital Finance Investments

Not applicable.

N. Offsetting and Netting of Assets and Liabilities

The Company had no netted assets and liabilities at June 30, 2022.

O. 5GI Securities

The Company has no 5GI Securities as of June 30, 2022.

P. Short Sales

The Company did not have any short sales at June 30, 2022.

Q. Prepayment Penalty and Acceleration Fees

| | General Account | | |
|---|-----------------|---------|--|
| (1) Number of CUSIPs | | 3 | |
| (2) Aggregate Amount of Investment Income | \$ | 316,497 | |

R. Reporting Entity's Share of Cash Pool by Asset Type

The Company did not participate in a cash pool at June 30, 2022.

6. Joint Ventures, Partnerships and Limited Liability Companies

Not applicable.

7. Investment Income

No significant change.

8. Derivative Instruments

Not applicable.

9. Income Taxes

No significant change.

10. Information Concerning Parent, Subsidiaries, Affiliates and Other Related Parties

A. Nature of the Relationship

The Company is a wholly-owned subsidiary of Elevance Health, Inc. ("Elevance Health"), a publicly traded company. Elevance Health changed its name from Anthem, Inc. on June 27, 2022, following approval of its shareholders.

B. Significant Transactions for the Period

There were no significant transactions at June 30, 2022.

C. Transactions with Related Parties who are not Reported on Schedule Y

No significant change.

D. Amounts Due to or from Related Parties

At June 30, 2022, the Company reported no amounts due from affiliates and \$9,249,998 due to affiliates. The payable balance represents intercompany transactions that will be settled in accordance with the settlement terms of the intercompany agreement.

E. - O.

No significant change.

11. Debt

Not applicable.

12. Retirement Plans, Deferred Compensation, Postemployment Benefits and Compensated Absences and Other Postretirement Benefit Plans

A. Defined Benefit Plan

Not applicable.

- **B.** Not applicable.
- **C.** Not applicable.
- **D.** Not applicable.

E. Defined Contribution Plans

Not applicable.

F. Multiemployer Plans

The Company does not participate in a multiemployer plan.

G. Consolidated/Holding Company Plans

No significant change.

H. Post Employment Benefits and Compensated Absences

Not applicable.

I. Impact of Medicare Modernization Act on Postretirement Benefits (INT 04-17)

Not applicable.

13. Capital and Surplus, Shareholders' Dividend Restrictions and Quasi-Reorganizations

No significant change.

14. Liabilities, Contingencies and Assessments

No significant change.

15. Leases

No significant change.

16. Information About Financial Instruments With Off-Balance Sheet Risk and Financial Instruments With Concentrations of Credit Risk

No significant change.

17. Sale, Transfer and Servicing of Financial Assets and Extinguishments of Liabilities

A. Transfers of Receivables Reported as Sales

Not applicable.

B. Transfer and Servicing of Financial Assets

- (1) The Company participates in a securities lending program whereby marketable securities in its investment portfolio are transferred to independent brokers or dealers. At June 30, 2022 the fair value of securities loaned was \$20,549,974 and the carrying value of securities loaned was \$21,631,860.
- (2) (7) Not applicable.

C. Wash Sales

- 1. In the course of the Company's asset management, securities may be sold and reacquired within 30 days of the sale date to enhance the yield on the investments.
- 2. At June 30, 2022, there were no wash sales involving securities with an NAIC designation of 3 or below or unrated.

18. Gain or Loss to the Reporting Entity from Uninsured Plans and the Uninsured Portion of Partially Insured Plans

A. Administrative Services Only Plans

No significant change.

B. Administrative Services Contract Plans

No significant change.

C. Medicare or Other Similarly Structured Cost-Based Reimbursement Contract

No significant change.

19. Direct Premium Written/Produced by Managing General Agents/Third Party Administrators

Not applicable.

20. Fair Value Measurements

A.

(1) Fair Value Measurement at Reporting Date

| Description for each class of asset or liability | (| (Level 1) | (Level 2) | (1 | Level 3) | et Asset Value (NAV) | Total |
|---|------------------|------------|-----------------|----|----------|--------------------------------|------------|
| a. Assets at fair value | | | | | | | |
| Bonds | | | | | | | |
| U.S. special revenues | \$ | — | \$ 1,022,320 | \$ | _ | \$ — \$ | 1,022,320 |
| Total bonds | \$ | — | \$ 1,022,320 | \$ | — | \$ — \$ | 1,022,320 |
| Common stock | | | | | | | |
| Industrial and misc | \$ | 753,598 | \$ _ | \$ | _ | \$ — \$ | 753,598 |
| Total common stocks | \$ | 753,598 | \$ _ | \$ | — | \$ — \$ | 753,598 |
| Cash equivalents | | | | | | | |
| Industrial and miscellaneous money market funds | \$1 [′] | 79,010,005 | \$ _ | \$ | _ | \$ — \$1 | 79,010,005 |
| Total cash equivalents | \$1 | 79,010,005 | \$ — | \$ | — | \$ — \$1 | 79,010,005 |
| Total assets at fair value/NAV | \$1 | 79,763,603 | \$ 1,022,320 | \$ | | \$ - \$18 | 80,785,923 |

- (2) There are no investments in Level 3 as of June 30, 2022.
- (3) The Company's policy is to recognize transfers between Levels, if any, as of the beginning of the reporting period.
- (4) Fair values of bonds are based on quoted market prices, where available. These fair values are obtained primarily from third party pricing services, which generally use Level 1 or Level 2 inputs, for the determination of fair value to facilitate fair value measurements and disclosures. Level 2 securities primarily include United States government securities, corporate securities, securities from states, municipalities and political subdivisions, mortgage-backed securities and certain other asset-backed securities. For securities not actively traded, the pricing services may use quoted market prices of comparable instruments or discounted cash flow analyses, incorporating inputs that are currently observable in the markets for similar securities. Inputs that are often used in the valuation methodologies include, but are not limited to, broker quotes, benchmark yields, credit spreads, default rates and prepayment speeds. The Company has controls in place to review the pricing services' qualifications and procedures used to determine fair values. In addition, the Company periodically reviews the pricing services' pricing methodologies, data sources and pricing inputs to ensure the fair values obtained are reasonable.

Certain bonds, primarily corporate debt securities, are designated Level 3. For these securities, the valuation methodologies may incorporate broker quotes or discounted

cash flow analyses using assumptions for inputs such as expected cash flows, benchmark yields, credit spreads, default rates and prepayment speeds that are not observable in the markets.

Fair values of common and preferred stock are generally designated as Level 1 and are based on quoted market prices. For certain common and preferred stock, quoted market prices for the identical security are not always available and the fair value is estimated by reference to similar securities for which quoted prices are available. These securities are designated as Level 2. Certain equity securities, including private equity securities, for which the fair value is estimated based on each security's current condition and future cash flow projections. Such securities are designated as Level 3. The fair values of these private equity securities are generally based on either broker quotes, or discounted cash flow projections using assumptions for inputs such as the weighted-average cost of capital, long-term revenue growth rates and earnings before interest, taxes, depreciation and amortization, and/or revenue multiples that are not observable in the markets.

Cash equivalents primarily consist of highly rated money market funds or bonds with original maturities of three months or less. Due to the high ratings and short-term nature, these investments are designated as Level 1. The Company also holds bonds purchased with less than three months to maturity. Fair value of these bonds are based on quoted market prices obtained from third party pricing services which generally use Level 1 or Level 2 inputs.

There have been no significant changes in the valuation techniques during the current period.

B. Fair Value Measurements Under Other Accounting Pronouncements

Not applicable.

C. Financial Instruments

| Type of Financial Instrument | Aggregate Fair Value | Admitted Assets | (Level 1) | (Level 2) | (Level 3) | Not Practicable (Carrying Value) | Net Asset Value ("NAV") Included in Level 2 |
|------------------------------------|-------------------------|--------------------|---------------|---------------|-----------|---|--|
| Bonds | \$730,454,941 | \$760,458,454 | \$ 12,377,502 | \$718,077,439 | \$ | \$ | \$ |
| Unaffiliated common stock | 753,598 | 753,598 | 753,598 | _ | _ | _ | _ |
| Cash Equivalents | 179,010,005 | 179,010,005 | 179,010,005 | — | | — | — |
| Short-term investments | 1,203,747 | 1,201,534 | _ | 1,203,747 | _ | _ | _ |
| Securities lending collateral | 21,003,848 | 21,004,828 | _ | 21,003,848 | _ | _ | _ |

D. Not Practicable to Estimate Fair Value

There are no financial instruments that were not practicable to estimate at fair value.

E. Investments Measured at Net Asset Value

The Company has no investments measured at net asset value.

21. Other Items

No significant change.

22. Events Subsequent

Subsequent events have been considered through August 11, 2022 for the statutory statement issued on August 12, 2022. There were no events occurring subsequent to June 30, 2022 requiring recognition or disclosure.

23. Reinsurance

No significant change.

24. Retrospectively Rated Contracts & Contracts Subject to Redetermination

A. - D.

No significant change.

- E. Risk Sharing Provisions of the Affordable Care Act ("ACA")
 - (1) Did the reporting entity write accident and health insurance premium that is subject to the Affordable Care Act risk sharing provisions (YES/NO)?
 - (2) Impact of Risk-Sharing Provisions of the Affordable Care Act on Admitted Assets, Liabilities and Revenue for the Current Year.

Not applicable.

(3) Roll-forward of prior year ACA risk-sharing provisions for the following asset (gross of any nonadmission) and liability balances, along with the reasons for adjustments to prior year balance.

Not applicable.

(4) Roll-forward of Risk Corridors Asset and Liability Balances by Program Benefit Year.

Not applicable.

(5) ACA Risk Corridors Receivable as of Reporting Date.

Not applicable.

25. Change in Incurred Claims and Claim Adjustment Expenses

- **A.** The estimated cost of claims and claim adjustment expense attributable to insured events of prior years decreased by \$16,435,572 during 2022. This is approximately 4.7% of unpaid claims and claim adjustment expenses of \$346,369,105 as of December 31, 2021. The redundancy reflects the decreases in estimated claims and claims adjustment expenses as a result of claims payment during the year, and as additional information is received regarding claims incurred prior to 2022. Recent claim development trends are also taken into account in evaluating the overall adequacy of unpaid claims and unpaid claim adjustment expense.
- **B.** There were no significant changes in methodologies and assumptions used in calculating the liability for unpaid losses and loss adjustment expenses.

26. Intercompany Pooling Arrangements

Not applicable.

27. Structured Settlements

No

Not applicable.

28. Health Care Receivables

No significant change.

29. Participating Policies

Not applicable.

30. Premium Deficiency Reserves

The Company did not record any premium deficiency reserves at June 30, 2022.

31. Anticipated Salvage and Subrogation

No significant change.

GENERAL INTERROGATORIES

PART 1 - COMMON INTERROGATORIES

GENERAL

| 1.1 | Did the reporting entity experience any material transactions requiring the filing of Disclosure of Material Transactions with the State of Domicile, as required by the Model Act? | Yes [] No [X] |
|-----|---|--------------------|
| 1.2 | If yes, has the report been filed with the domiciliary state? | Yes [] No [] |
| 2.1 | Has any change been made during the year of this statement in the charter, by-laws, articles of incorporation, or deed of settlement of the reporting entity? | Yes [] No [X] |
| 2.2 | If yes, date of change: | |
| 3.1 | Is the reporting entity a member of an Insurance Holding Company System consisting of two or more affiliated persons, one or more of which is an insurer? | Yes [X] No [] |
| 3.2 | Have there been any substantial changes in the organizational chart since the prior quarter end? | Yes [] No [X] |
| 3.3 | If the response to 3.2 is yes, provide a brief description of those changes. | |
| 3.4 | Is the reporting entity publicly traded or a member of a publicly traded group? | Yes [X] No [] |
| 3.5 | If the response to 3.4 is yes, provide the CIK (Central Index Key) code issued by the SEC for the entity/group. | 0001156039 |
| 4.1 | Has the reporting entity been a party to a merger or consolidation during the period covered by this statement? | Yes [] No [X] |
| 4.2 | If yes, provide the name of the entity, NAIC Company Code, and state of domicile (use two letter state abbreviation) for any entity that has ceased to exist as a result of the merger or consolidation. | |
| | 1 2 3 Name of Entity NAIC Company Code State of Domicile | |
| | | |
| 5. | If the reporting entity is subject to a management agreement, including third-party administrator(s), managing general agent(s), attorney- in-fact, or similar agreement, have there been any significant changes regarding the terms of the agreement or principals involved? |] No [X] N/A [] |
| 6.1 | State as of what date the latest financial examination of the reporting entity was made or is being made | 12/31/2017 |
| 6.2 | State the as of date that the latest financial examination report became available from either the state of domicile or the reporting entity. This date should be the date of the examined balance sheet and not the date the report was completed or released. | 12/31/2017 |
| 6.3 | State as of what date the latest financial examination report became available to other states or the public from either the state of domicile or the reporting entity. This is the release date or completion date of the examination report and not the date of the examination (balance sheet date). | 10/30/2019 |
| 6.4 | By what department or departments? | |
| 6.5 | lowa Insurance Division Have all financial statement adjustments within the latest financial examination report been accounted for in a subsequent financial statement filed with Departments? Yes [|] No [] N/A [X] |
| 6.6 | Have all of the recommendations within the latest financial examination report been complied with? |] No [] N/A [X] |
| 7.1 | Has this reporting entity had any Certificates of Authority, licenses or registrations (including corporate registration, if applicable) suspended or revoked by any governmental entity during the reporting period? | Yes [] No [X] |
| 7.2 | If yes, give full information: | |
| 8.1 | Is the company a subsidiary of a bank holding company regulated by the Federal Reserve Board? | Yes [] No [X] |
| 8.2 | If response to 8.1 is yes, please identify the name of the bank holding company. | |
| 8.3 | Is the company affiliated with one or more banks, thrifts or securities firms? | Yes [] No [X] |
| 8.4 | If response to 8.3 is yes, please provide below the names and location (city and state of the main office) of any affiliates regulated by a federal regulatory services agency [i.e. the Federal Reserve Board (FRB), the Office of the Comptroller of the Currency (OCC), the Federal Deposit Insurance Corporation (FDIC) and the Securities Exchange Commission (SEC)] and identify the affiliate's primary federal regulator. | |

| 1 | 2 | 3 | 4 | 5 | 6 |
|----------------|------------------------|-----|-----|------|-----|
| Affiliate Name | Location (City, State) | FRB | OCC | FDIC | SEC |
| | | | | | |

GENERAL INTERROGATORIES

| 9.1 | Are the senior officers (principal executive officer, principal financial officer, principal accounting officer or controller, or persons performing similar functions) of the reporting entity subject to a code of ethics, which includes the following standards? (a) Honest and ethical conduct, including the ethical handling of actual or apparent conflicts of interest between personal and professional relationships; (b) Full, fair, accurate, timely and understandable disclosure in the periodic reports required to be filed by the reporting entity; (c) Compliance with applicable governmental laws, rules and regulations; (d) The prompt internal reporting of violations to an appropriate person or persons identified in the code; and (e) Accountability for adherence to the code. | Yes [X] | No [|] |
|----------------------------|---|---------|----------------|---|
| 9.11 | If the response to 9.1 is No, please explain: | | | |
| 9.2 9.21 9.3 9.31 | Has the code of ethics for senior managers been amended? If the response to 9.2 is Yes, provide information related to amendment(s). Code amended to reflect name change from Anthem to Elevance Health. Have any provisions of the code of ethics been waived for any of the specified officers? If the response to 9.3 is Yes, provide the nature of any waiver(s). | | No [No [X |] |
| | FINANCIAL | | | |
| 10.1 10.2 | Does the reporting entity report any amounts due from parent, subsidiaries or affiliates on Page 2 of this statement? | | | |
| | INVESTMENT | | | |

INVESTMENT

| 11.1 11.2 | Were any of the stocks, bonds, or other assets of the reporting entity loaned, placed under option agreement, or oth use by another person? (Exclude securities under securities lending agreements.) | | | Yes [] No | [X] |
|--------------|---|----------------|-------|-------------------|---------|
| 12. | Amount of real estate and mortgages held in other invested assets in Schedule BA: | | \$ | | 0 |
| 13. | Amount of real estate and mortgages held in short-term investments: | | \$ | | 0 |
| 14.1 14.2 | Does the reporting entity have any investments in parent, subsidiaries and affiliates? If ves, please complete the following: | | | Yes [] No | [X] |
| 14.2 | ii yes, please complete the following. | 1 | | 2 | |
| | | Prior Year-End | | ∠ Current Qu | uarter |
| | | Book/Adjusted | | Book/Adju | |
| | | Carrying Value | | Carrying V | |
| | Bonds | \$(|) | \$ | |
| 14.22 | Preferred Stock | \$(|) | \$ | 0 |
| 14.23 | Common Stock | \$(|) | \$ | 0 |
| | Short-Term Investments | |) | \$ | 0 |
| | Mortgage Loans on Real Estate | | | \$ | 0 |
| | All Other | | | \$ | |
| 14.27 | Total Investment in Parent, Subsidiaries and Affiliates (Subtotal Lines 14.21 to 14.26) | \$(|) | \$ | |
| 14.28 | Total Investment in Parent included in Lines 14.21 to 14.26 above | \$(|) | \$ | 0 |
| 15.1 | Has the reporting entity entered into any hedging transactions reported on Schedule DB? | | | Yes [] No | [X] |
| 15.2 | If yes, has a comprehensive description of the hedging program been made available to the domiciliary state? If no, attach a description with this statement. | | (es [|] No [] N | /A [] |
| 16. | For the reporting entity's security lending program, state the amount of the following as of the current statement dat | e: | | | |
| | 16.1 Total fair value of reinvested collateral assets reported on Schedule DL, Parts 1 and 2 | | \$ | | 003,848 |
| | 16.2 Total book adjusted/carrying value of reinvested collateral assets reported on Schedule DL, F | | | | |
| | 16.3 Total payable for securities lending reported on the liability page. | | | | |
| | | | Ψ | ····· L 1, | , |

GENERAL INTERROGATORIES

- Excluding items in Schedule E Part 3 Special Deposits, real estate, mortgage loans and investments held physically in the reporting entity's offices, vaults or safety deposit boxes, were all stocks, bonds and other securities, owned throughout the current year held pursuant to a custodial agreement with a qualified bank or trust company in accordance with Section 1, III General Examination Considerations, F. 17 Outsourcing of Critical Functions, Custodial or Safekeeping Agreements of the NAIC Financial Condition Examiners Handbook? For all agreements that comply with the requirements of the NAIC Financial Condition Examiners Handbook, complete the following: Yes [X] No [] 17.1 Name of Custodian(s) Custodian Address JP Morgan Chase Bank, N.A 383 Madison Ave. New York. NY 10179 17.2 For all agreements that do not comply with the requirements of the NAIC Financial Condition Examiners Handbook, provide the name, location and a complete explanation 2 3 Name(s) Location(s Complete Explanation(s) 17.3 Have there been any changes, including name changes, in the custodian(s) identified in 17.1 during the current guarter? Yes [] No [X] 17.4 If yes, give full information relating thereto: 4 Date of Change Old Custodian New Custodian Reason Investment management – Identify all investment advisors, investment managers, broker/dealers, including individuals that have the authority to make investment decisions on behalf of the reporting entity. For assets that are managed internally by employees of the reporting entity, note as such. ["...that have access to the investment accounts"; "...handle securities"] 17.5 2 Name of Firm or Individual Affiliation Elevance Health, Inc. Robert W. Baird & Co U 17.5097 For those firms/individuals listed in the table for Question 17.5, do any firms/individuals unaffiliated with the reporting entity (i.e. designated with a "U") manage more than 10% of the reporting entity's invested assets?..... Yes [X] No [] 17.5098 For firms/individuals unaffiliated with the reporting entity (i.e. designated with a "U") listed in the table for Question 17.5, does the Yes [X] No [] total assets under management aggregate to more than 50% of the reporting entity's invested assets? For those firms or individuals listed in the table for 17.5 with an affiliation code of "A" (affiliated) or "U" (unaffiliated), provide the information for the 17.6 table below. 2 3 4 5 1 Investment Management Agreement (IMA) Filed Central Registration Name of Firm or Individual Legal Entity Identifier (LEI) Registered With Depository Number Securities Exchange 8158 Robert W. Baird & Co 549300772UJAHRD6L053 Commission NO Have all the filing requirements of the Purposes and Procedures Manual of the NAIC Investment Analysis Office been followed? 18.1 Yes [X] No [] 18.2 If no, list exceptions: By self-designating 5GI securities, the reporting entity is certifying the following elements for each self-designated 5GI security: 19. a. Documentation necessary to permit a full credit analysis of the security does not exist or an NAIC CRP credit rating for an FE or PL security is not available. b. Issuer or obligor is current on all contracted interest and principal payments. c. The insurer has an actual expectation of ultimate payment of all contracted interest and principal. Has the reporting entity self-designated 5GI securities? Yes [] No [X] 20. By self-designating PLGI securities, the reporting entity is certifying the following elements of each self-designated PLGI security: a. The security was purchased prior to January 1, 2018. b. The reporting entity is holding capital commensurate with the NAIC Designation reported for the security. c. The NAIC Designation was derived from the credit rating assigned by an NAIC CRP in its legal capacity as a NRSRO which is shown on a current private letter rating held by the insurer and available for examination by state insurance regulators. d. The reporting entity is not permitted to share this credit rating of the PL security with the SVO. Has the reporting entity self-designated PLGI securities? Yes [] No [X] 21. By assigning FE to a Schedule BA non-registered private fund, the reporting entity is certifying the following elements of each self-designated FE fund: a. The shares were purchased prior to January 1, 2019. b. The reporting entity is holding capital commensurate with the NAIC Designation reported for the security.
 c. The security had a public credit rating(s) with annual surveillance assigned by an NAIC CRP in its legal capacity as an NRSRO prior to January 1, 2019. d. The fund only or predominantly holds bonds in its portfolio. e. The current reported NAIC Designation was derived from the public credit rating(s) with annual surveillance assigned by an NAIC CRP in its legal capacity as an NRSRO. f. The public credit rating(s) with annual surveillance assigned by an NAIC CRP has not lapsed.

GENERAL INTERROGATORIES

PART 2 - HEALTH

1. Operating Percentages:

| | 1.1 A&H loss percent | | | | 94.1 % |
|-----|---|-------|-----|----------|--------|
| | 1.2 A&H cost containment percent | | | | .2.6 % |
| | 1.3 A&H expense percent excluding cost containment expenses | | | | .3.2 % |
| 2.1 | Do you act as a custodian for health savings accounts? | Yes [|] [| No [X] | |
| 2.2 | If yes, please provide the amount of custodial funds held as of the reporting date | | | | |
| 2.3 | Do you act as an administrator for health savings accounts? | Yes [|] [| No [X] | |
| 2.4 | If yes, please provide the balance of the funds administered as of the reporting date | | | | |
| 3. | Is the reporting entity licensed or chartered, registered, qualified, eligible or writing business in at least two states? | Yes [|] [| No [X] | |
| 3.1 | If no, does the reporting entity assume reinsurance business that covers risks residing in at least one state other than the state of domicile of the reporting entity? | Yes [|] N | No [X] | |

SCHEDULE S - CEDED REINSURANCE

Showing All New Reinsurance Treaties - Current Year to Date

| | - | | Showing All New Reinsurar | | - Current rea | | | - | 1 |
|-------------------------|--------------|-------------------|---------------------------|-----------------------------|---------------------------------------|------------------------------|---------------------------------------|---|--|
| 1 | 2 | 3 | 4 | 5 | 6 | 7 | 8 | 9 | 10 |
| NAIC Company Code | ID Number | Effective Date | Name of Reinsurer | Domiciliary Jurisdiction | Type of Reinsurance Ceded | Type of Business Ceded | Type of Reinsurer | Certified Reinsurer Rating (1 through 6) | Effective Date of Certified Reinsurer Rating |
| | | | | | | | | | |
| | | | | | | | | | |
| | | | | | | | | | |
| | | | | | - | | · · · · · · · · · · · · · · · · · · · | | l |
| | | | | | | | | | |
| | | | | | | | | | ••••• |
| | | | | | | | | | |
| | | | | | | | | | |
| | | | | | | | | | |
| | | | | | | | | | |
| | | | | | | | | | |
| | | | | | | | | | ••••• |
| | | | | | | | | | |
| | | | | | | | | | |
| | | | | | | | | | |
| | | | NO | | | | | | |
| | | | | N | | | | | |
| | | | | | | | | | |
| | | | | ···· • | · · · · · · · · · · · · · · · · · · · | | | | |
| | | | | | | | | | |
| | | | | | | | | | |
| | | | | | | | | | |
| | | | | | | | | | |
| | | | | | | | | | |
| | | | | | | | | | L |
| | | | | | | | | | |
| | | | | | | | | | |
| | | | | | - | | | | |
| | | | | | | | | | [|
| | | | | | - | | | | |
| | | | | | | | | | |
| | | | | | | | | | |
| | | | | | | | | | l |
| | | | | | | | | | |
| | | | | | - | | | | <u> </u> |
| | | | | | | | | | |
| | | | | | | | | | L |

SCHEDULE T - PREMIUMS AND OTHER CONSIDERATIONS

Current Year to Date - Allocated by States and Territories

| Current Year to Date - Allocated by States and Territories | | | | | | | | | | | | |
|--|--|---------|----------|--------------|-----------------|--------------------|------------|---------------------|---------------------|-----------|-------------------------------|--------------|
| | | | • | 2 | 3 | 4 | 5 | 6 | 7 | 8 | 9 | 10 |
| | | | | | | | | Federal | Life and | | | |
| | | | | | | | | Employees Health | Life and Annuity | | | |
| | | | Active | Accident and | | | | Benefits | Premiums & | Property/ | Total | |
| | 01-1 | | Status | Health | Medicare | Medicaid | CHIP Title | Program | Other | Casualty | Columns 2 | Deposit-Type |
| 1. | States, etc. Alabama | A 1 | (a) N | Premiums | Title XVIII | Title XIX | XXI | Premiums | Considerations | Premiums | Through 8 | Contracts |
| 2. | Alaska | | N | | | | | | | | 0 | |
| | Arizona | | N. | | | | | | | | 0 | |
| | Arkansas | | NNN | | | | | | | | 0 | |
| 5. | California | | N | | | | | | | | 0 | |
| 6. | Colorado | - | N | | | | | | | | 0 | |
| 7. | Connecticut | | N | | | | | | | | 0 | |
| | Delaware | DE | N | | | | | | | | 0 | |
| 9. | District of Columbia. | | N. | | | | | | | | 0 | |
| 10. | Florida | FL | N | | | | | | | | 0 | |
| 11. | Georgia | GA | N | | | | | | | | 0 | |
| 12. | Hawaii | н | N | | | | | | | | 0 | |
| 13. | Idaho | ID | N | | | | | | | | 0 | |
| 14. | Illinois | IL | N. | | | | | | | | 0 | |
| 15. | Indiana | IN | N | | | | | | | | 0 | |
| 16. | lowa | IA | L | | 30, 147, 899 | 1,699,546,804 | 34,615,778 | | | | 1,764,310,481 | |
| 17. | Kansas | KS | N | | | | | | | | 0 | |
| 18. | Kentucky | KY | N | | | | | | | | 0 | |
| 19. | Louisiana | LA | N | | | | | | | | 0 | |
| | Maine | | N | | | | | | | | 0 | |
| | Maryland | | N | | | | | | | | 0 | |
| | Massachusetts | | N. | | | | | | | | 0 | |
| | Michigan | | N | | | | | | | | 0 | |
| | Minnesota | | N | | | | | | | | 0 | |
| | Mississippi | | N | | | | | | | | 0 | |
| | Missouri | - | N | | | | | | | | 0 | |
| | Montana | | N | | | | | | | | 0 | |
| | Nebraska | | N | | | | | | | | 0 | |
| | Nevada | | N | | | | | | | | 0 | |
| | New Hampshire | | N | | | | | | | | 0 | |
| | New Jersey | | N | | | | | | | | 0 | |
| | New Mexico | | N | | | | | | | | 0 | |
| | New York | | N N | | | | | | | | 0 | |
| | North Carolina North Dakota | | | | | | | | | | 0 | |
| | | | N N | | | | | | | | 0 0 | |
| | Ohio | - | NNNNNN | | | | | | | | | |
| 37. 38. | Oklahoma Oregon | - | N N | | | | | | | | 0 | |
| | Pennsylvania | | N | | | | | | | | 0 | |
| | Rhode Island | RI | N N | | | | | | | | 0 | |
| - | South Carolina | | N. | | | | | | | | | |
| | South Dakota | | N. | | | | | | | | 0 | |
| 43. | Tennessee | | N. | | | | | | | | 0 | |
| 44. | Texas | | N. | | | | | | | | 0 | |
| 45. | Utah | | N | | | | | | | | 0 | |
| | Vermont | - | N. | [| | [| | | | | 0 | [|
| | Virginia | | N. | | | | | | | | 0 | |
| | Washington | | N | | | | | | | | | |
| | West Virginia | | N | | | | | | | | 0 | |
| | Wisconsin | | N | | | | | | | | 0 | |
| 51. | Wyoming | | N | | | | | | | | 0 | |
| 52. | American Samoa | | N | | | | | | | | 0 | |
| 53. | Guam | | N | | | | | | | | 0 | |
| | Puerto Rico | | N | | | | | | | | 0 | |
| 55. | U.S. Virgin Islands | VI | N | | | | | | | | 0 | |
| 56. | Northern Mariana | | | | | | | | | | | |
| | Islands | | N | | | | | | | | 0 | |
| | Canada | CAN | N | | | | | | | | 0 | |
| 58. | Aggregate Other | OT | XXX | 0 | ^ | • | 0 | 0 | 0 | 0 | • | _ |
| 59. | Aliens | | | 0 | 0 30,147,899 | 0 1,699,546,804 | | 0 0 | 0 | 0 | 0 1,764,310,481 | 0 |
| | Reporting Entity Contributions for En | | | 0 | 90, 147,099 | .1,000,040,004 | 01,770 | 0 | 0 | 0 | , , <i>i</i> 04 , 3 10 , 46 l | 0 |
| | Benefit Plans | | xxx | | | | | | | | 0 | |
| 61. | Totals (Direct Busine | | XXX | 0 | 30,147,899 | 1,699,546,804 | 34,615,778 | 0 | 0 | 0 | 1,764,310,481 | 0 |
| | DETAILS OF WRITE | | | 5 | . , , | ,,, | . ,, | ľ | | , ř | , .,, | ľ |
| 58001. | | | XXX | | | | | | | | | |
| 58002. | | | XXX | | | | | | | | . | |
| 58003. | | | XXX | | | | | | | | | |
| 58998. | Summary of remaining | | | | | | | | | | | |
| | write-ins for Line 58 f | rom | XXX | 0 | 0 | ٥ | 0 | 0 | 0 | 0 | 0 | 0 |
| 58999 | overflow page Totals (Lines 58001 f | through | | | | 0 | U | U | U | U | | |
| 00000. | 58003 plus 58998)(L | | | | | | | | | | | |
| | above) | - | XXX | 0 | 0 | 0 | 0 | 0 | 0 | 0 | 0 | 0 |
| | Statue Counte: | | | | | | | | | | | |

 above)
 XXX
 0
 0

 (a) Active Status Counts:
 L
 L
 L.

 L - Licensed or Chartered - Licensed Insurance carrier or domiciled RRG.
 E
 E

 E - Eligible - Reporting entities eligible or approved to write surplus lines in the state...
 N - None of the above - Not allowed to write business in the state.

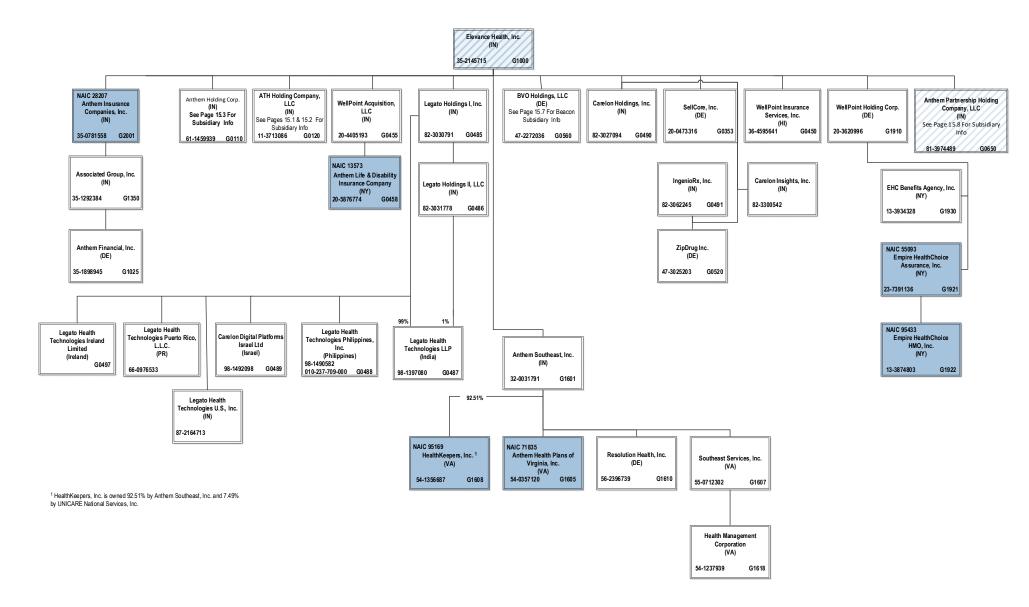
R - Registered - Non-domiciled RRGs... .0 Q - Qualified - Qualified or accredited reinsurer.

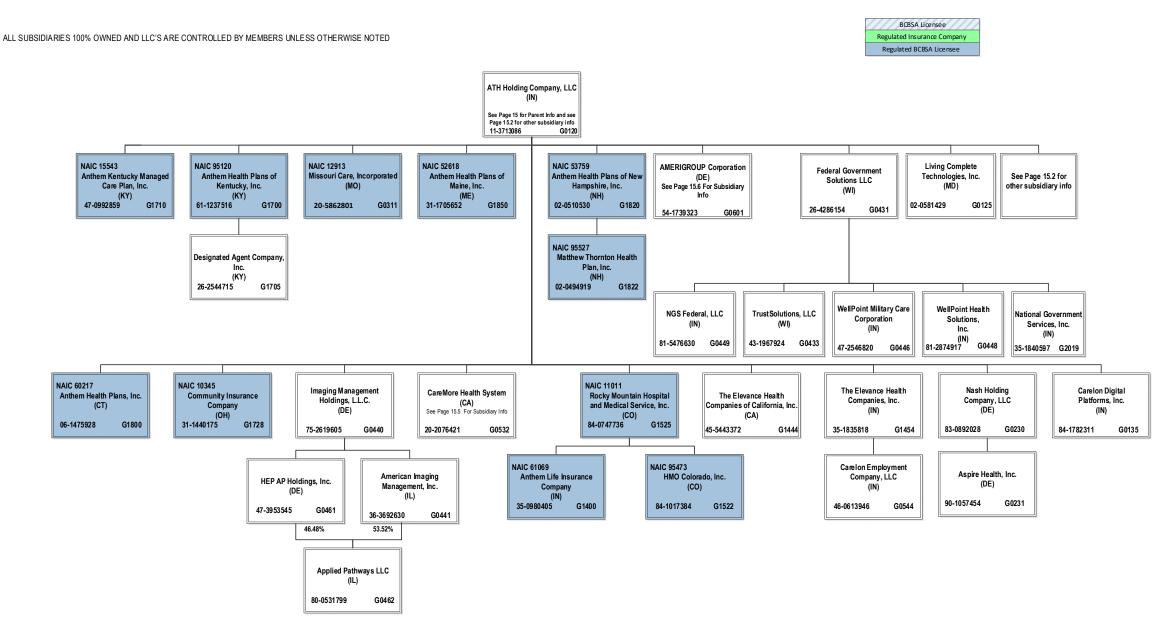
.1

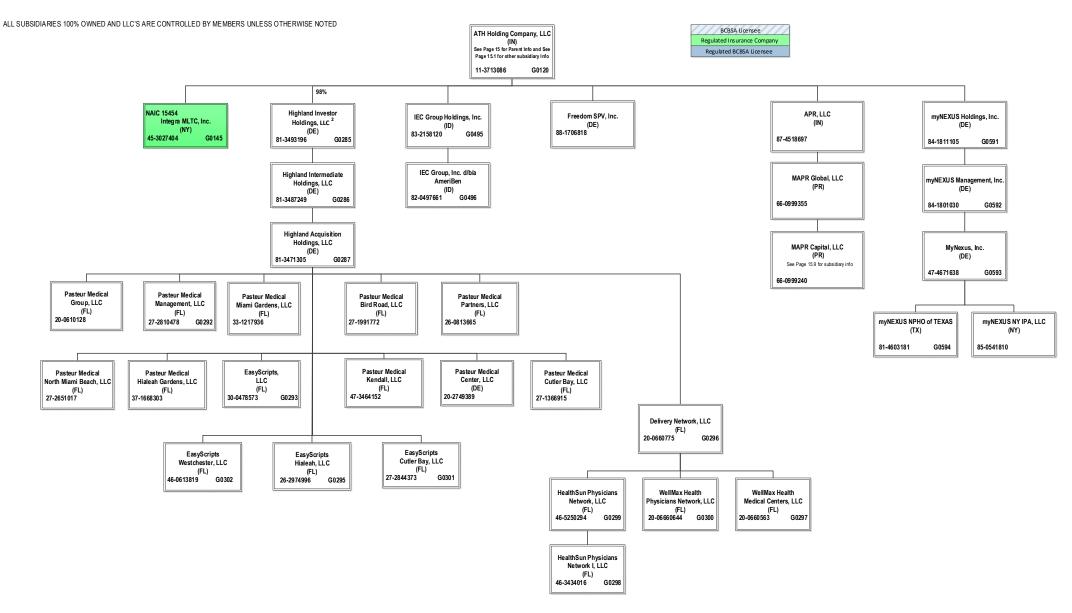
.0 .56



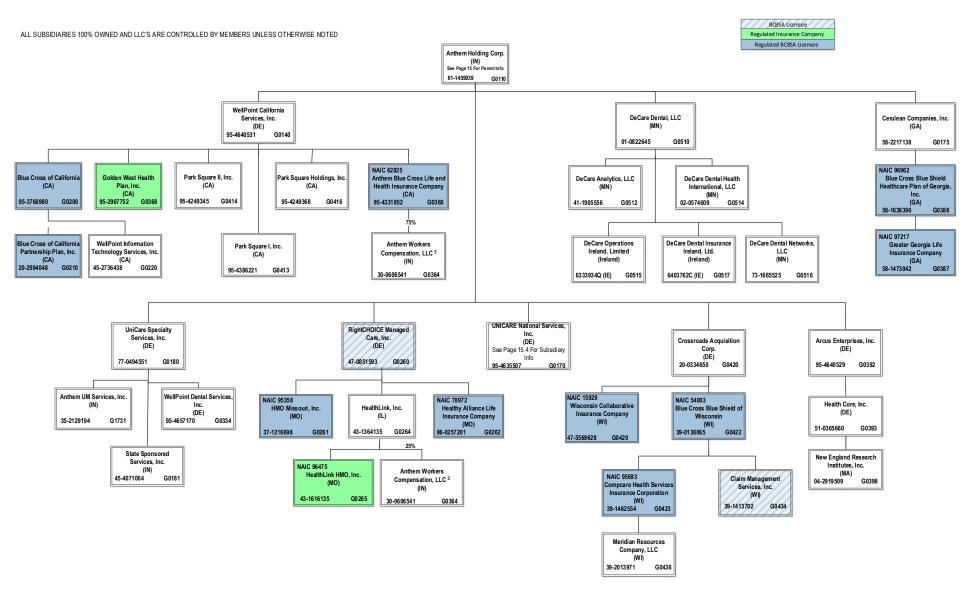
ALL SUBSIDIARIES 100% OWNED AND LLC'S ARE CONTROLLED BY MEMBERS UNLESS OTHERWISE NOTED



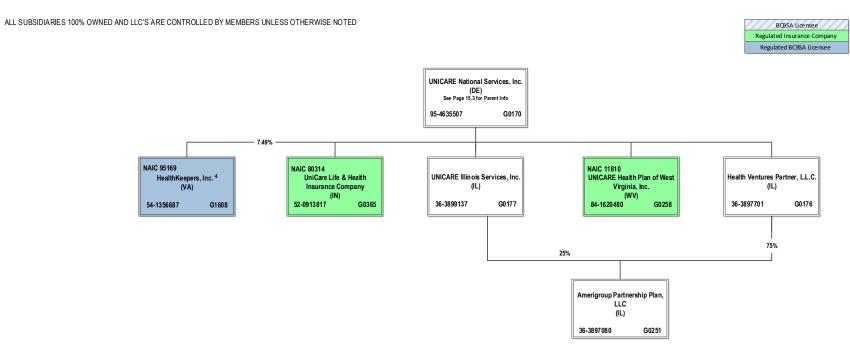




² ATH Holding Company, LLC holds a 98% interest in Highland Investor Holdings, LLC, and Amerigroup Corporation holds the remaining 2% interest.



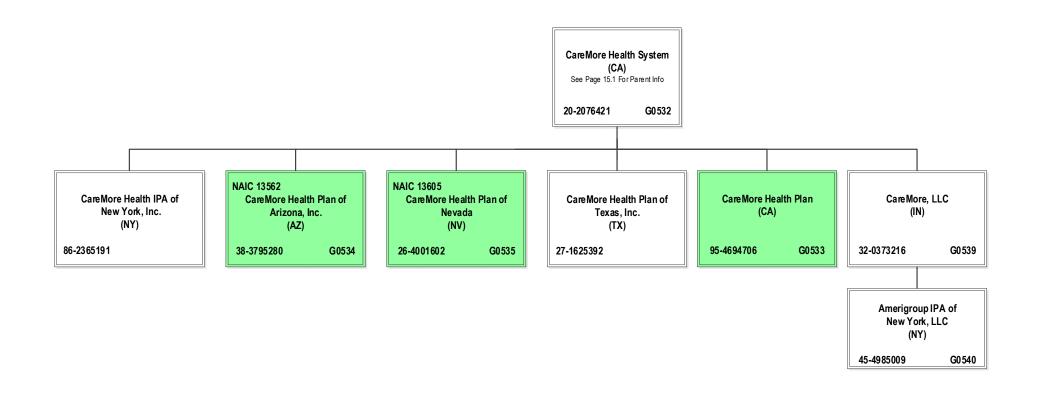
³ Anthem Workers' Compensation, LLC is owned 75% by Anthem Blue Cross Life and Health Insurance Company and 25% by HealthLink, Inc.

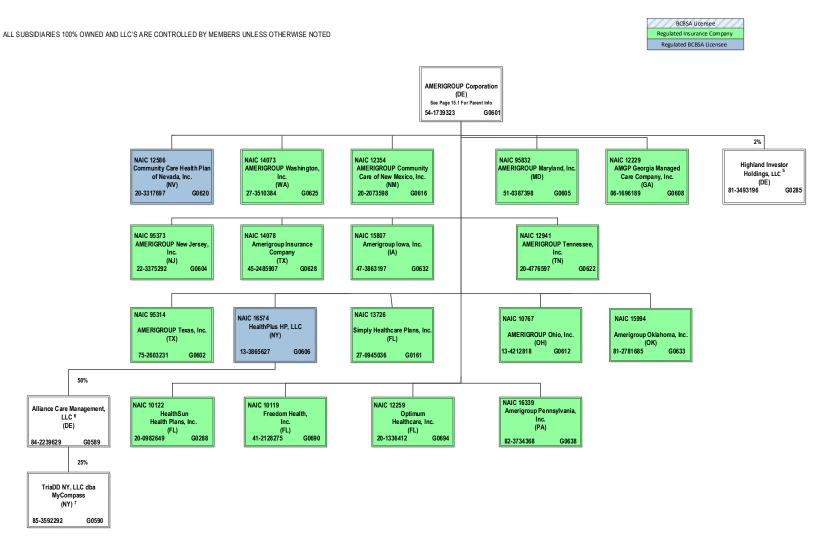


⁴ HealthKeepers, Inc. is owned 92.51% by Anthem Southeast, Inc. and 7.49% by UNICARE National Services, Inc.

BCBSA Licensee
Regulated Insurance Company
Regulated BCBSA Licensee

ALL SUBSIDIARIES 100% OWNED AND LLC'S ARE CONTROLLED BY MEMBERS UNLESS OTHERWISE NOTED

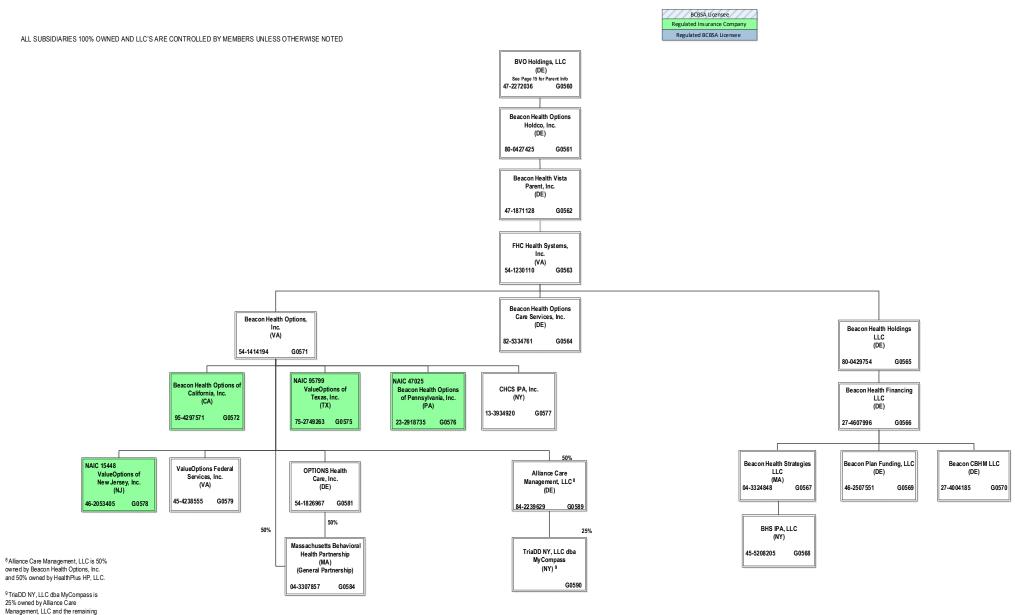




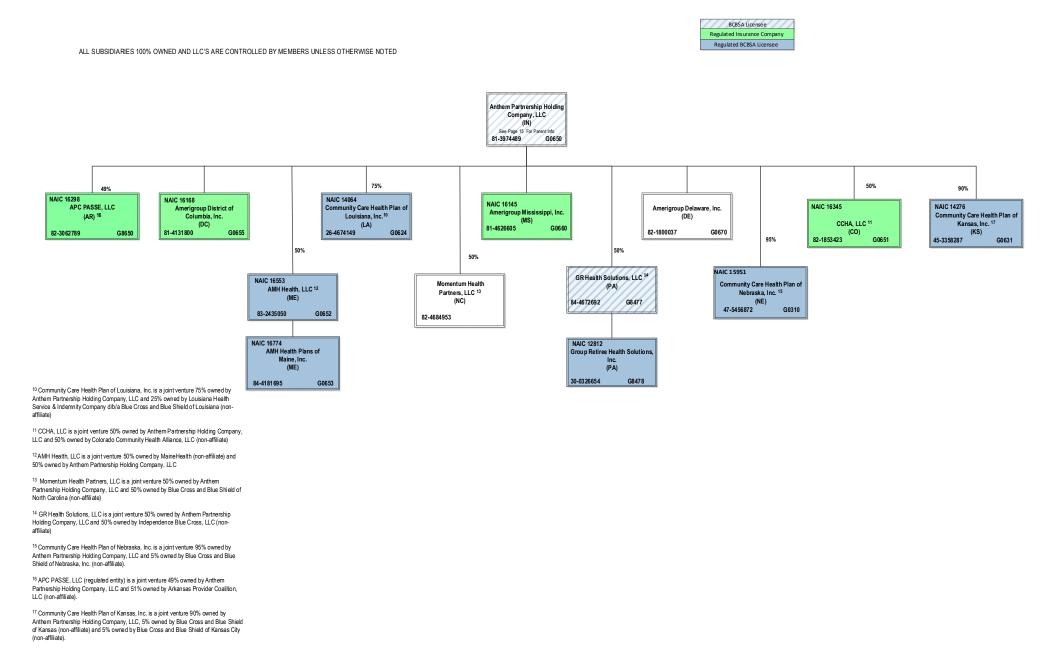
⁵ Amerigroup Corporation holds a 2% interest in Highland Investor Holdings, LLC, and ATH Holding Company, LLC holds the remaining 98% interest.

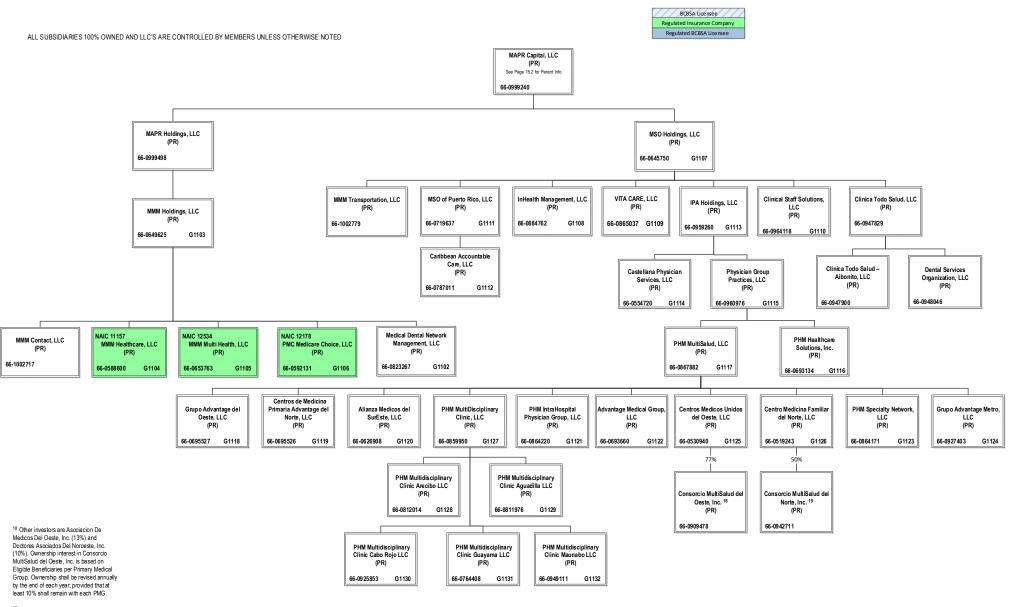
 6 Alliance Care Management, LLC is 50% owned by Beacon Health Options, Inc. and 50% owned by HealthPlus HP, LLC.

⁷ TriaDD NY, LLC dba MyCompass is 25% owned by Alliance Care Management, LLC and the remaining 75% interest is owned by unaffiliated investors.



75% interest is owned by unaffiliated investors.





¹⁹ Other 50% owned by ACO del Norte, LLC (non-affiliate)

| 1 | 2 | 3 | 4 | 5 | 6 | 7 | 8 | 9 | 10 | 11 | 12 | 13 | 14 | 15 16 |
|----------------|--|---------|----------------------------|----------|------------|--------------------|--|----------|------------|---|------------------------|---------|--|------------|
| | - | ů. | • | Ũ | Ŭ | | C C | Ũ | | | Туре | lf | | |
| | | | | | | | | | | | of Control | Control | | |
| | | | | | | | | | | | (Ownership, | is | | ls an |
| | | | | | | Name of Securities | | | Relation- | | Board. | Owner- | | SCA |
| | | | | | | | | Domi- | ship | | | ship | | Filing |
| | | NAIO | | | | Exchange | Newson | - | | | Management, | | | |
| ~ | | NAIC | 15 | | | if Publicly Traded | Names of | ciliary | to | | Attorney-in-Fact, | Provide | | Re- |
| Group | | Company | ID | Federal | 0.114 | (U.S. or | Parent, Subsidiaries | Loca- | Reporting | Directly Controlled by | Influence, | Percen- | Ultimate Controlling | quired? |
| Code | Group Name | Code | Number | RSSD | CIK | International) | Or Affiliates | tion | Entity | (Name of Entity/Person) | Other) | tage | Entity(ies)/Person(s) | (Yes/No) * |
| 0671 . | Elevance Health, Inc. | | . 66-0693660 | | 0001156039 | | Advantage Medical Group, LLC | PR | NIA | PHM MultiSalud, LLC | Ownership | | Elevance Health, Inc. | NO |
| 0671 . | Elevance Health, Inc. | | 66-0626908 | | 0001156039 | | Alianza Medicos del SurEste, LLC | PR | NIA | PHM MultiSalud, LLC | Ownership | | Elevance Health, Inc. | N0 |
| 0671 . | Elevance Health, Inc. | | 84-2239629 | | 0001156039 | | Alliance Care Management, LLC | DE | NIA | Beacon Health Options, Inc. | Ownership | | Elevance Health, Inc. | NO |
| 0671 . 0671 | Elevance Health, Inc. | | . 84-2239629 36-3692630 | | 0001156039 | | Alliance Care Management, LLC | DE | NIA NIA | HealthPlus HP, LLC | Ownership Ownership | | Elevance Health, Inc Elevance Health, Inc. | NO NO |
| | Elevance Health, Inc. | | . 30-3092030 | | 0001126039 | | American Imaging Management, Inc. | IL | NIA | Imaging Management Holdings, L.L.C. | ownersnip | | Elevance Health, Inc. | NU |
| 0671 | Elevance Health. Inc. | 12354 | 20-2073598 | | 0001156039 | | AMERIGROUP Community Care of New Mexico, Inc. | NM | IA | AMERIGROUP Corporation | Ownership | 100.000 | Elevance Health. Inc. | NO |
| 0671 | Elevance Health, Inc. | | 54-1739323 | | 0001156039 | | AMERIGROUP Corporation | DE | UDP | ATH Holding Company, LLC | Ownership | | Elevance Health, Inc. | NO |
| | Elevance Health. Inc. | | 82-1800037 | | 0001156039 | | AMERIGROUP Corporation | DE | NIA | Anthem Partnership Holding Company, LLC | Ownership | | Elevance Health, Inc. | NO |
| 0671 . | Elevance Health, Inc. | | 81-4131800 | | 0001156039 | | Amerigroup District of Columbia, Inc. | DE | IA | Anthem Partnership Holding Company, LLC | Ownership | | Elevance Health, Inc. | NO |
| 0671 | Elevance Health, Inc. | | 45-2485907 | | 0001156039 | | Amerigroup Insurance Company | TX | IA | AMERIGROUP Corporation | Ownership | | Elevance Health, Inc. | N0 |
| 0671 | Elevance Health, Inc. | | 47-3863197 | | 0001156039 | | AMERIGROUP Iowa, Inc. | IA | RE | AMERIGROUP Corporation | Ownership | | Elevance Health, Inc. | N0 |
| 0671 . | Elevance Health, Inc. | | 45-4985009 | | 0001156039 | | Amerigroup IPA of New York, LLC | NY | NIA | CareMore. LLC | Ownership | | Elevance Health, Inc. | N0 |
| 0671 | Elevance Health, Inc. | | 51-0387398 | | 0001156039 | | AMERIGROUP Maryland, Inc. | MD | IA | AMERIGROUP Corporation | Ownership. | | Elevance Health, Inc. | NO |
| 0671 | Elevance Health. Inc. | | 81-4626605 | | 0001156039 | | Amerigroup Mississippi, Inc. | MS | IA | | Ownership | | Elevance Health, Inc. | NO |
| 0671 | Elevance Health, Inc. | | 22-3375292 | | 0001156039 | | AMERIGROUP New Jersey, Inc. | NJ | IA | AMERIGROUP Corporation | Owner ship | | Elevance Health, Inc. | NO |
| 0671 | Elevance Health, Inc. | | 13-4212818 | | 0001156039 | | AMERIGROUP Ohio. Inc. | 0H | IA | AMERIGROUP Corporation | Ownership | | Elevance Health. Inc. | NO. |
| | Elevance Health, Inc. | | 81-2781685 | | 0001156039 | | AMERIGROUP Oklahoma. Inc. | OK | IA | AMERIGROUP Corporation | Ownership. | | Elevance Health. Inc. | NO. |
| | Elevance Health, Inc. | | 36-3897080 | | 0001156039 | | Amerigroup Partnership Plan, LLC | IL | NIA | Health Ventures Partner, L.L.C. | Ownership | | Elevance Health, Inc. | NO. |
| .0671 | Elevance Health, Inc. | | 36-3897080 | | 0001156039 | | Amerigroup Partnership Plan, LLC | IL | NIA | UNICARE III inois Services, Inc. | Owner ship | 25.000 | Elevance Health, Inc. | NO. |
| 0671 . | Elevance Health, Inc. | | 82-3734368 | | 0001156039 | | Amerigroup Pennsylvania, Inc. | PA | IA | AMERIGROUP Corporation | Ownership | | Elevance Health, Inc. | NO |
| 0671 . | . Elevance Health, Inc. | | 20-4776597 | | 0001156039 | | AMERIGROUP Tennessee, Inc. | TN | IIA | AMERIGROUP Corporation | Ownership | | Elevance Health, Inc. | NO |
| 0671. | Elevance Health, Inc. | | 75-2603231 | | 0001156039 | | AMERIGROUP Texas, Inc. | TX | IIA | AMERIGROUP Corporation | Owner ship | | Elevance Health, Inc. | NO |
| 0671 . | Elevance Health, Inc. | | 27-3510384 | | 0001156039 | | AMERIGROUP Washington, Inc. | WA | IA | AMERIGROUP Corporation | Ownership | | Elevance Health, Inc. | N0 |
| 0671 . | Elevance Health, Inc | | 06-1696189 | | 0001156039 | | AMGP Georgia Managed Care Company, Inc | GA | IA | AMERIGROUP Corporation | Ownership | | Elevance Health, Inc. | N0 |
| 0671 . | Elevance Health, Inc | | 84-4181695 | | 0001156039 | | AMH Health Plans of Maine, Inc | ME | IA | AMH Health, LLC | Ownership | | Elevance Health, Inc. | N0 |
| 0671 . | Elevance Health, Inc | 16553 | 83-2435050 | | 0001156039 | | AMH Health, LLC | ME | IA | Anthem Partnership Holding Company, LLC | Ownership | | Elevance Health, Inc | N00105 |
| | | | | | | | Anthem Blue Cross Life and Health Insurance | | | | | | | |
| 0671 . | Elevance Health, Inc | | 95-4331852 | | 0001156039 | | Company | CA | IA | WellPoint California Services, Inc | Ownership | | Elevance Health, Inc | NO |
| 0671 . | Elevance Health, Inc | | 35-1898945 | | 0001156039 | | Anthem Financial, Inc | DE | NIA | Associated Group, Inc | Ownership | | Elevance Health, Inc | N0 |
| 0671 . | Elevance Health, Inc | | 61-1237516 | | 0001156039 | | Anthem Health Plans of Kentucky, Inc | КҮ | IA | ATH Holding Company, LLC | Ownership | | Elevance Health, Inc. | N0 |
| 0671 . | Elevance Health, Inc | | 31-1705652 | | 0001156039 | | Anthem Health Plans of Maine, Inc | ME | IA | ATH Holding Company, LLC | Ownership | | Elevance Health, Inc. | N0 |
| 0671 . | Elevance Health, Inc. | | 02-0510530 | 40000047 | 0001156039 | | Anthem Health Plans of New Hampshire, Inc | NH | IA | ATH Holding Company, LLC | Ownership | | Elevance Health, Inc. | NO |
| 0671 . | Elevance Health, Inc. | | 54-0357120 | 40003317 | 0001156039 | | Anthem Health Plans of Virginia, Inc. | VA | IA | Anthem Southeast, Inc. | Ownership | | Elevance Health, Inc. | NO |
| 0671 . | Elevance Health, Inc. | | . 06-1475928 61-1459939 | | 0001156039 | | Anthem Health Plans, Inc. | CT IN | IA NIA | ATH Holding Company, LLC Elevance Health, Inc. | Ownership Ownership | | Elevance Health, Inc Elevance Health, Inc | NO NO |
| 0671 | Elevance Health, Inc. | | 61-1459939 35-0781558 | | 0001156039 | | Anthem Holding Corp Anthem Insurance Companies, Inc | IN | | Elevance Health, Inc. Elevance Health, Inc. | Ownership | | Elevance Health, Inc. | NO |
| 0671 . | Elevance Health, Inc Elevance Health, Inc | | 47-0992859 | | 0001156039 | | | IN KY | IA IA | ATH Holding Company, LLC | Ownership | | Elevance Health, Inc. Elevance Health, Inc. | NO NO |
| 0671. 0671 | Elevance Health, Inc. | | 47-0992859 20-5876774 | | 0001156039 | | Anthem Kentucky Managed Care Plan, Inc Anthem Life & Disability Insurance Company | KY | IA IA | WellPoint Acquisition, LLC | Ownership | | Elevance Health, Inc. | NO NO |
| | Erevance mearth, INC. | | 20-00/0//4 | | 0001100039 | | Anthem Life a Disability Insurance Company | | ······ | Rocky Mountain Hospital and Medical | owner snip | | Elevance mealth, Inc. | |
| 0671 | Elevance Health. Inc. | 61069 | 35-0980405 | | 0001156039 | | Anthem Life Insurance Company | IN | IA | Service. Inc. | Ownership | 100.000 | Elevance Health, Inc. | NO |
| | Elevance Health, Inc. | | 81-3974489 | | 0001156039 | | Anthem Partnership Holding Company. LLC | IN | NIA | Elevance Health. Inc. | Ownership Ownership | | Elevance Health, Inc. | NO |
| | Elevance Health, Inc. | | 32-0031791 | | 0001156039 | | Anthem Parthership Holding Company, LLC | IN | NIA | Elevance Health, Inc. | Ownership | | Elevance Health, Inc. | NU NO |
| | Elevance Health, Inc. | | 35-2129194 | | 0001156039 | | Anthem UM Services. Inc. | IN IN | | UNICARE Specialty Services, Inc. | Ownership | | Elevance Health, Inc. | NO |
| | | | | | | | Anthon UW OFFFICES, INC | | NIA | Anthem Blue Cross Life and Health Insurance | omorally | | LIGVANUE HEALTH, HIG. | 1W |
| 0671 | Elevance Health, Inc | | 30-0606541 | | 0001156039 | | Anthem Workers' Compensation, LLC | IN | NIA | Company | Ownership | 75.000 | Elevance Health, Inc. | NO. |
| 0671 | Elevance Health, Inc. | | 30-0606541 | | 0001156039 | | Anthem Workers' Compensation, LLC | IN | NIA | HealthLink. Inc. | Ownership. | | Elevance Health, Inc. | N0 |
| 0671 | Elevance Health, Inc. | | 82-3062789 | | 0001156039 | | APC Passe, LLC | AR | NIA | Anthem Partnership Holding Company, LLC | Ownership | | Elevance Health, Inc. | N0 0115 |
| | Elevance Health, Inc. | | 80-0531799 | | 0001156039 | | Applied Pathways, LLC | IL | NIA | American Imaging Management, Inc. | Ownership | | Elevance Health, Inc. | N0 |
| 0671 | Elevance Health, Inc. | | 80-0531799 | | 0001156039 | | Applied Pathways, LLC | IL | NIA | HEP AP Holdings, Inc. | Ownership. | | Elevance Health, Inc. | N0 |
| | Elevance Health, Inc. | | 87-4518697 | | 0001156039 | | APR. LLC | IN | | ATH Holding Company, LLC | Ownership | | Elevance Health, Inc. | N0 |
| 0671 . | Elevance Health. Inc. | | 95-4640529 | | 0001156039 | | Arcus Enterprises. Inc. | DE | NIA | Anthem Holding Corp. | Ownership. | | Elevance Health. Inc. | NO. |
| 0671 | Elevance Health, Inc. | | 90-1057454 | | 0001156039 | | Aspire Health, Inc. | DE | NIA | Nash Holding Company, LLC | Ownership | | Elevance Health, Inc. | NO. |
| 0671 . | Elevance Health, Inc. | | 35-1292384 | | 0001156039 | | Associated Group, Inc. | IN | NIA | Anthem Insurance Companies, Inc. | Ownership | | Elevance Health, Inc. | NO |
| · · · · · | | | | | | | | | | , | | | | |

| - | 1 | | | r | r | | | | | | | | | | |
|-------|----------------------------|---------|---------------|---------|------------|--------------------|---|---------|-----------|--|-------------------|---------|-----------------------|----------|------|
| 1 | 2 | 3 | 4 | 5 | 6 | 7 | 8 | 9 | 10 | 11 | 12 | 13 | 14 | 15 | 16 |
| | | | | | | | | | | | Туре | lf | | | |
| | | | | | | | | | | | of Control | Control | | | |
| | | | | | | | | | | | (Ownership. | is | | ls an | |
| | | | | | | | | | | | | | | | |
| | | | | | | Name of Securities | | | Relation- | | Board, | Owner- | | SCA | |
| | | | | | | Exchange | | Domi- | ship | | Management, | ship | | Filing | |
| | | NAIC | | | | if Publicly Traded | Names of | ciliary | to | | Attorney-in-Fact, | Provide | | Re- | |
| Group | | Company | ID | Federal | | (U.S. or | Parent, Subsidiaries | Loca- | Reporting | Directly Controlled by | Influence, | Percen- | Ultimate Controlling | quired? | |
| Code | Oracina Marina | | | RSSD | CIK | International) | Or Affiliates | | | | Other) | | | | |
| | Group Name | Code | Number | RSSD | | International) | | tion | Entity | (Name of Entity/Person) | 0 (1101) | tage | Entity(ies)/Person(s) | (Yes/No) |) ^ |
| 0671 | Elevance Health, Inc | | 11-3713086 | | 0001156039 | | ATH Holding Company, LLC | IN | UIP | Elevance Health, Inc | Ownership | | Elevance Health, Inc | N0 | |
| 0671 | Elevance Health, Inc. | | 27-4004185 | | 0001156039 | | Beacon CBHM LLC | DE | NIA | Beacon Health Financing LLC | Ownership | | Elevance Health, Inc | NO | |
| 0671 | Elevance Health, Inc. | | 27-4607996 | | 0001156039 | | Beacon Health Financing LLC | DE | NIA | Beacon Health Holdings, LLC | Ownership | | Elevance Health, Inc. | NO | |
| 0671 | Elevance Health, Inc. | | 80-0429754 | | 0001156039 | | Beacon Health Holdings. LLC | DE | NIA | FHC Health Systems, Inc. | Ownership | 100.000 | Elevance Health, Inc. | NO | |
| 0671 | Elevance Health, Inc. | | 82-5334761 | | 0001156039 | | Beacon Health Options Care Services, Inc | DE | NIA | FHC Health Systems, Inc. | Ownership | 100.000 | Elevance Health. Inc. | NO | |
| 0671 | Elevance Health, Inc. | | 80-0427425 | | 0001156039 | | Beacon Health Options Holdco. Inc. | DE | NIA | BVO Holdings, LLC | Ownership | 100.000 | Elevance Health, Inc. | NO. | |
| | Elevance Health, Inc. | | 95-4297571 | | 0001156039 | | Beacon Health Options of California, Inc | CA | IA | Beacon Health Options, Inc. | Ownership | | Elevance Health, Inc. | N0 | 0101 |
| | Elevance Health, Inc. | 47025 | 23-2918735 | | 0001156039 | | Beacon Health Options of Pennsylvania. Inc. | PA | IA | Beacon Health Options, Inc. | Ownership | 100.000 | Elevance Health, Inc. | NO | |
| | | | | | 0001156039 | | | | | | | 100.000 | | | |
| | Elevance Health, Inc. | | 54-1414194 | | | | Beacon Health Options, Inc. | VA | NIA | FHC Health Systems, Inc. | Ownership | | Elevance Health, Inc. | N0 | |
| | Elevance Health, Inc | | 04-3324848 | | 0001156039 | | Beacon Health Strategies LLC | MA | NIA | Beacon Health Financing LLC | Ownership | | Elevance Health, Inc | N0 | |
| | Elevance Health, Inc. | | 47-1871128 | | 0001156039 | | Beacon Health Vista Parent, Inc. | DE | NIA | Beacon Health Options Holdco, Inc | Ownership | | Elevance Health, Inc. | N0 | |
| 0671 | Elevance Health, Inc. | | 46-2507551 | | 0001156039 | | Beacon Plan Funding, LLC | DE | NIA | Beacon Health Financing LLC | Ownership | | Elevance Health, Inc. | NO | |
| 0671 | Elevance Health, Inc. | | 45-5208205 | | 0001156039 | | BHS IPA. LLC | NY | NIA | Beacon Health Strategies LLC | Ownership | | Elevance Health. Inc | NO | |
| | | | | | | | Blue Cross Blue Shield Healthcare Plan of | | | | | | | | |
| 0671 | Elevance Health, Inc. | 96962 | 58-1638390 | | 0001156039 | | Georgia. Inc. | GA | IA | Cerulean Companies, Inc. | Ownership | 100.000 | Elevance Health, Inc. | NO | |
| | Elevance Health, Inc. | 54003 | 39-0138065 | | 0001156039 | | Blue Cross Blue Shield of Wisconsin | | IA | Crossroads Acquisition Corp. | Ownership | | Elevance Health, Inc. | NO. | |
| 0671 | Elevance Health, Inc. | | 95-3760980 | | 0001156039 | | Blue Cross of California | | IA | | Owner ship | | Elevance Health. Inc. | NO | |
| | Elevance Health, Inc. | | 95-3/60980 | | 0001106039 | | Blue cross of california | CA | IA | WellPoint California Services, Inc | Uwnersnip | 100.000 | Elevance Health, Inc | NU | |
| | | | | | | | Blue Cross of California Partnership Plan, | | | | | | | | |
| 0671 | Elevance Health, Inc | | 20-2994048 | | 0001156039 | | Inc | CA | IA | Blue Cross of California | Ownership | 100.000 | Elevance Health, Inc | NO | 0101 |
| 0671 | Elevance Health, Inc | | 47-2272036 | | 0001156039 | | BVO Holdings, LLC | DE | NIA | Elevance Health, Inc. | Ownership | | Elevance Health, Inc | NO | |
| 0671 | Elevance Health, Inc. | | 98-1492098 | | 0001156039 | | Carelon Digital Platforms Israel Ltd | ISR | NIA | Legato Holdings I, Inc. | Ownership | | Elevance Health, Inc | NO | |
| .0671 | Elevance Health, Inc. | | 84-1782311 | | 0001156039 | | Carelon Digital Platforms. Inc | IN | NIA | ATH Holding Company, LLC | Ownership | 100.000 | Elevance Health, Inc. | NO | |
| 0671 | Elevance Health, Inc. | | 46-0613946 | | 0001156039 | | Carelon Employment Company, LLC. | IN | NIA | The Elevance Health Companies, Inc | Ownership | | Elevance Health. Inc. | NO | |
| .0671 | Elevance Health, Inc. | | 82-3027094 | | 0001156039 | | Carelon Holdings, Inc. | IN | NIA | Elevance Health. Inc. | Ownership. | | Elevance Health, Inc. | NO | |
| 0671 | Elevance Health, Inc. | | 82-3300542 | | 0001156039 | ••••• | Carelon Insights. Inc. | IN | NIA | Carelon Holdings, Inc. | Ownership | 100.000 | Elevance Health, Inc. | NO. | |
| | Elevance Health, Inc. | | 86-2365191 | | 0001156039 | | CareMore Health IPA of New York, Inc. | NY | NIA | CareMore Health System | Ownership | 100.000 | Elevance Health, Inc. | N0 | |
| | | | 95-4694706 | | 0001156039 | ••••• | | | IA | CareMore Health System | Ownership | 100.000 | | NO | |
| | Elevance Health, Inc. | | | | | | CareMore Health Plan | CA | | | | | Elevance Health, Inc. | | |
| | Elevance Health, Inc. | | 38-3795280 | | 0001156039 | | CareMore Health Plan of Arizona, Inc | AZ | IA | CareMore Health System | Ownership | | Elevance Health, Inc. | NO | |
| 0671 | Elevance Health, Inc | | 26-4001602 | | 0001156039 | | CareMore Health Plan of Nevada | NV | IA | CareMore Health System | Ownership | 100.000 | Elevance Health, Inc | N0 | |
| 0671 | Elevance Health, Inc | | 27-1625392 | | 0001156039 | | CareMore Health Plan of Texas, Inc | TX | NIA | CareMore Health System | Ownership | | Elevance Health, Inc | NO | |
| 0671 | Elevance Health, Inc. | | 20-2076421 | | 0001156039 | | CareMore Health System | CA | NIA | ATH Holding Company, LLC | Ownership | | Elevance Health, Inc. | NO | |
| 0671 | Elevance Health, Inc. | | 32-0373216 | | 0001156039 | | CareMore, LLC | IN | NIA | CareMore Health System | Ownership | | Elevance Health, Inc. | NO | |
| 0671 | Elevance Health, Inc. | | 66-0787011 | | 0001156039 | | Caribbean Accountable Care. LLC | PR | NIA | MSO of Puerto Rico. LLC | Ownership. | 100.000 | Elevance Health. Inc. | NO | |
| 0671 | Elevance Health, Inc. | | 66-0554720 | | 0001156039 | | Castellana Physician Services, LLC | PR | NIA | IPA Holdings, LLC | Ownership | 100.000 | Elevance Health. Inc. | NO | |
| | Elevance Health, Inc. | 16345 | 82-1853423 | | 0001156039 | | CCHA, LLC | CO | IA | Anthem Partnership Holding Company, LLC | | | Elevance Health, Inc. | NO | 0102 |
| | Liorando Hourtin, mo. | | | | | | Centros de Medicina Primaria Advantage del | | | and a choromp nording company, LEC | | | Liorando Hourtin, mo | | |
| | Elevance Health, Inc. | | 66-0695526 | | 0001156039 | | Norte. LLC | PR | NIA | PHM MultiSalud, LLC | Ownership. | | Elevance Health. Inc. | NO. | |
| | | | | | 0001156039 | | | | | | | | | | |
| | Elevance Health, Inc. | | 66-0519243 | | | | Centros Medicina Familiar del Norte, LLC | PR | NIA | PHM MultiSalud, LLC | Ownership | | Elevance Health, Inc. | NO | · [] |
| 0671 | Elevance Health, Inc. | | 66-0530940 | | 0001156039 | | Centros Medicos Unidos del Oeste, LLC | PR | NIA | PHM MultiSalud, LLC | Ownership | 100.000 | Elevance Health, Inc. | NO | |
| | Elevance Health, Inc | | 58-2217138 | | 0001156039 | | Cerulean Companies, Inc | GA | NIA | Anthem Holding Corp | Ownership | 100.000 | Elevance Health, Inc | N0 | |
| | Elevance Health, Inc | | 13-39324920 . | | 0001156039 | | CHCS IPA, Inc. | NY | NIA | Beacon Health Options, Inc | Ownership | | Elevance Health, Inc | NO | |
| | Elevance Health, Inc | | 39-1413702 | | 0001156039 | | Claim Management Services, Inc | WI | NIA | Blue Cross Blue Shield of Wisconsin | Ownership | | Elevance Health, Inc | NO | |
| 0671 | Elevance Health, Inc. | | 66-0947829 | | 0001156039 | | Clinica Todo Salud, LLC | PR | NIA. | MSO Holdings, LLC | Ownership. | 100.000 | Elevance Health, Inc. | NO | |
| | Elevance Health. Inc. | | 66-0947900 | | 0001156039 | | Clinica Todo Salud-Aibonito, LLC | PR | NIA | Clinica Todo Salud, LLC | Ownership. | 100.000 | Elevance Health, Inc. | NO | |
| | Elevance Health, Inc. | | 66-0964118 | | 0001156039 | | Clinical Staff Solutions, LLC | PR | NIA | MSO Holdings, LLC | Ownership. | 100.000 | Elevance Health, Inc. | NO | 1 |
| 0671 | Elevance Health, Inc. | 14276 | 45-3358287 | | 0001156039 | | Community Care Health Plan of Kansas, Inc | KS | IA | Anthem Partnership Holding Company, LLC | | | Elevance Health, Inc. | NO | 0114 |
| | LIGTANG HEALTH, HIG | | -10-0000201 | | | | Community Care Health Plan of Louisiana, Inc. | | ······ | nation i a thereinp noturing company, LLC. | omici alli p | | LIGVANUE HEALTH, HUG | | |
| 0074 | El anna a llas laboratoria | 14064 | 00 4074440 | 1 | 0001150000 | | community care meanth Fian of Louislana, Inc. | | 1.4 | Anthen Destaurabie Helding Ore 110 | 0 | 75 000 | Flowers Uselah Las | 10 | 0104 |
| | Elevance Health, Inc. | | 26-4674149 | | 0001156039 | | · · · · · · · · · · · · · · · · · · · | LA | IA | Anthem Partnership Holding Company, LLC | Ownership | | Elevance Health, Inc. | NO | 0104 |
| | Elevance Health, Inc. | 15951 | 47-5456872 | | 0001156039 | | Community Care Health Plan of Nebraska, Inc . | NE | IA | Anthem Partnership Holding Company, LLC | Ownership | | Elevance Health, Inc. | NO | 0112 |
| | Elevance Health, Inc | | 20-3317697 | | 0001156039 | | Community Care Health Plan of Nevada, Inc | NV | IA | AMERIGROUP Corporation | Ownership | 100.000 | Elevance Health, Inc | N0 | |
| 0671 | Elevance Health, Inc. | 10345 | 31-1440175 | | 0001156039 | | Community Insurance Company | 0H | IA | ATH Holding Company, LLC | Ownership | | Elevance Health, Inc. | NO | |
| 1 | 1 | | | 1 | | | Compcare Health Services Insurance | l | | | | | | 1 | |
| 0671 | Elevance Health, Inc. | 95693 | 39-1462554 | | 0001156039 | | Corporation | | IA | Blue Cross Blue Shield of Wisconsin | Ownership | 100.000 | Elevance Health. Inc. | NO | |
| | Elevance Health, Inc. | | 66-0942711 | | 0001156039 | | Consorcio MultiSalud del Norte. Inc. | PR | NIA | Centros Medicina Familiar del Norte. LLC | | | Elevance Health, Inc. | NO. | 0109 |
| | | | 00 0076/11 | | | | oonoororo murtroaraa aci Norte, IIIc | 1 I I I | p | John of mouronna raillinar uci norte, LLU | omior ann p | | LIOTANOO NOATTN, 110 | | |

| ADT Elevance Hail, Inc. Quere Paip. Quere Paip. <thquere paip.<="" th=""> Quere Paip.</thquere> | 14 | 15 | 16 |
|--|------------------------|----------|------|
| And County Name of Sociality Name of Sociality Description | 14 | 10 | 10 |
| Best Nume Count Nume of Socurities Exchange Num of Socurities Exchange Nume of Exchange | | | |
| Coup Number Federal Number Rame of Securities Number Reserve full Number Securities Securities Number Securities Se | | | |
| Process Coup Name Number Fast and Process Exchange (Policy) Numes of Process Dome Process minute (Policy) Dome Process Dome Process Dome Process | | ls an | |
| Crosp Company NACE Up Federal UP Ploaded by Today All one of the ploaded by the ploaded b | | SCA | |
| Code Comp Name Cong Name Code U.S. or Parent, Subsidiaries Loci Registry Direct/Controlled by Influence. Parent, Name 0071 everor Name 64.00014 00710000 Control Name 70.00 Everor Name 70.00 | | Filing | |
| Concept Number Concept Number Concept Number Concept Number Concept Number Concept Number Difference Percent-Version Difference Influence Percent-Version Percent-Version <th< td=""><td></td><td>Re-</td><td></td></th<> | | Re- | |
| Code Grange Name Cole Number PRSD Citk International Or Entity (Name of EntityPerson) Other) tigge Cole Human Markan Human Markan Human Markan Marka | Ultimate Controlling | auired? | ? |
| 16/1 Linux Hullin, Inc. 46-000/19 00019600 00019600 00019600 00019600 00019600 00019600 00019600 00019600 00019600 0000019600 0000019600 0000019600 0000019600 0000019600 0000019600 < | | (Yes/No | |
| bf*/1 Einance heith Int. | Elevance Health, Inc. | NO | 0103 |
| CAT Element bells, isc. 41-98055 00119509 Diare issuit is LU NN NA Diare issuit LU Ownership 100 00 Event bells COT Element bells, isc. C-24788 00119509 Diare issuit isc. Ownership 0000 Event bells NN NA Diare issuit isc. Ownership 0000 Event bells NN NA Diare issuit isc. Ownership 0000 Event bells Ownership 0000 Event bells Ownership 0000 Event bells NN NA N | Elevance Health, Inc. | N0 | |
| LAPT Elevance heal h, no. De C47400 O00119000 DeCare Deal has head instruction. U.C. America 100.00 Evence head has head instruction. 100.00 Evence head has h | Elevance Health, Inc. | NO | |
| 6471 Elsevent heilth, inc. Constraint Building Building </td <td>Elevance Health, Inc.</td> <td>N0</td> <td></td> | Elevance Health, Inc. | N0 | |
| DAT Evranse Health, Ixc. P3-985555 000115639 Datara Bental Hurdrey, LLC M. N.A. Outer Bental, LLC Ownership 1000.00 Eleman DAT Evranse Health, Ixc. | Elevance Health, Inc. | NO | |
| ORT Elevane Mailh, Inc. 01-062269 Obtars Dirate LUC Mi Mi Actars Dirate LUC Mi Mi Actars Dirate LUC Owner bits 00:00 Elevane Mailh, Inc. Inc. 00:00 Elevane Mailh, Inc. <th< td=""><td>Elevance Health, Inc.</td><td>N0</td><td></td></th<> | Elevance Health, Inc. | N0 | |
| DATA Excarce setal h, Inc. Decre operation (reland, Lini duil J.B., NIA, Braze bonta), LLC Description (LC, Marce A, M | Elevance Health, Inc. | NO | |
| 0677 Elevance Nath, Inc. 02-08075 00119029 Delivery Nath, Inc. R. N.A. Nightand Kazil ten Moling, L.C. Othership. 0000 Elevance 0671 Elevance Nath, Inc. 02-08075 000119009 Elevance Segnitation, L.C. R. N.A. Alther Vest (F) Pies of Kotaky, Inc. Othership. 0000 Elevance 0671 Elevance Nath, Inc. 02-08757 000119009 Elevance Nath, Inc. Othership. 0000 Elevance Nath Nath Nath Nath Othership. 0000 Elevance Nath Nath <td>Elevance Health, Inc.</td> <td>N0</td> <td></td> | Elevance Health, Inc. | N0 | |
| 0.677 Elevance Hailth, Inc. 06-06806. 000118000 Devial started spant Conversion, Lic. P.R. N.L. Citica Too Salud, LiC. Ownersion, None mail None mail <td>Elevance Health, Inc.</td> <td>NO</td> <td></td> | Elevance Health, Inc. | NO | |
| 677 Elvance hallh, Inc. 28-54775 000115030 Designate Agent Company, Inc. XY UAA Athem Keill Plane of Kenutaky, Inc. Description 00000 Elvance 677 Elvance Hallh, Inc. 26-274463 000115000 Elvance Failth, Inc. 26-274464 000115000 Elvance Failth Agent Stription Description 00000 Elvance 677 Elvance Hallh, Inc. 26-274662 000115000 Elvance Hallh, Inc. Failth Agent Stription Description 00000 Elvance Failth Agent Stription Description Description <td>Elevance Health, Inc.</td> <td>NO</td> <td></td> | Elevance Health, Inc. | NO | |
| 677 Elvance Haith, Inc. 27-84473 00019339 Essayer (rps full en lay, L/L C. FL NAL Highted Acquisition Holding, L/L Durentip. Operating. 00.000 Elvance Haith, Inc. Server (rps full en lay, L/L C. FL NAL Highted Acquisition Holding, L/L Durentip. Operating. 00.000 Elvance Haith, Inc. Server (rps full en lay, L/L C. FL NAL Highted Acquisition Holding, L/L Durentip. Operating. 00.000 Elvance Haith, Inc. Server (rps full en lay, L/L C. FL NAL Highted Acquisition Holding, L/L Durentip. Operating. 00.000 Elvance Haith, Inc. Server (rps full en lay, L/L Durentip. Operating. 00.000 Elvance Haith, Inc. Server (rps full en lay, L/L Durentip. NL Null en lay, L/L Durentip. Operating. 00.000 Elvance Haith, Inc. Server (rps full en lay, L/L Durentip. Operating. 00.000 Elvance Haith, Inc. NL Null en lay, L/L Durentip. Operating. Operati | Elevance Health, Inc. | NO | |
| 677 Elevance Health, Inc. 28-29/265 000155039 EasySer (rpt: Halth), LLC PL Nitk Highend Acguitton Molrings, LLC Omeratip. 000.000 Elevance 677 Elevance Health, Inc. 47-053919 000155039 EasySer (rpt: Halth), LLC PL Nitk Highend Acguitton Molrings, LLC Omeratip. 000.000 Elevance 677 Elevance Health, Inc. 32-047857 000155039 International Acguitton Molrings, LLC Omeratip. 000.000 Elevance 677 Elevance Health, Inc. 32-04775 000155039 International Acguitton Molrings, LLC Nitk Nitk Nitk Acguitton Molrings, LLC Nitk | Elevance Health, Inc. | NO | |
| 667 Elvance Nath, Inc. 39-07/8732 000150309 EasyGripTe LC P. NIA. High and Acquisit on Holding, LC Owner hip. 100.000 Elvance 667 Elvance Nath, Inc. 13-38428 000150309 EasyGripTe LC P. NIA. High and Acquisit on Holding, LC Owner hip. 100.000 Elvance 667 Elvance Nath, Inc. 5-349476 Owner hip. 100.000 Elvance 667 Elvance Nath, Inc. 5-5030 25-37168 001150309 Epire Nath/It/Diole 4M, Inc. M. M. M. M. Derris Holding Carp. Owner hip. 100.000 Elvance 6671 Elvance Nath, Inc. 55030 25-37168 001150309 Fife Halt/Diole 4M, Inc. M. N. N. M. N. M. Deris Halt/Diole 4M, Inc. Deris Halt/Diole 4M, Inc. Deris Halt/Diole 4M, Inc. M. N. N. M. Deris Halt/Diole 4M, Inc. Deris Halt/Diole 4M, In | Elevance Health, Inc. | NO NO | |
| AG71 Elevance Health, Inc. 46-013818 000119009 Elevance Health, Inc. PL NA High and Acquisit Lim Holding, LL Outer thip 100.000 Elevance 0571 Elevance Health, Inc. 55-245715 00119009 Elevance Health, Inc. NA | Elevance Health, Inc. | NO | |
| 6671 Elevance Health, Inc. 13-334/38 000150039 Eff Bereirts Agrey, Inc. NV NU. Nu. <t< td=""><td>Elevance Health, Inc.</td><td>NO NO</td><td></td></t<> | Elevance Health, Inc. | NO NO | |
| Bernanc Health, Inc. S2-24575 OUT160303 (NES) Elevance Health, Inc. IN. UP Inc. Outrafting Outrafting Out of the second seco | Elevance Health, Inc. | NO NO | |
| D671 Elevance Health, Inc. D32:445775 0001156039 Elevance Health, Inc. IN UIP Denership Doneship 100.000 Elevance 0671 Elevance Health, Inc. 55383 23:3874838 0001156039 Epipre HealthDoice Assurance, Inc. Mr. I.A. Elevance Health, Inc. Denership 100.000 Elevance 0671 Elevance Health, Inc. 28:42864 0001156039 EPipre HealthDoice Assurance, Inc. Mr. I.A. AltH Holding Company, ILC. Onership 100.000 Elevance 0671 Elevance Health, Inc. 90119 41:22375 0001156039 Freedmeestin, Inc. R. AltH Molding Company, ILC. Onership 100.000 Elevance 0671 Elevance Health, Inc. 9119 41:22375 0001156039 Freedmeestin, Inc. R. AltH Molding Company, ILC. Newship 100.000 Elevance 0671 Elevance Health, Inc. 97217 38-473782 0001156039 Greater Georgia Life Insurance Company G. N.A. Nine Health Solutions LLC. Onereship 0.0000 </td <td>. Elevance Health, Inc</td> <td>NU</td> <td></td> | . Elevance Health, Inc | NU | |
| L671 Elvance Haith, Inc. 5503 23-73116 000156039 Eprire HealthChoice Assurance, Inc. M. I.A. HeilPoint Holding Corp. Oncreating. 100.000 Elvance 0671 Elvance Health, Inc. 654.33 13-33443.33 000156039 FFederal Government Solutions, LLC JN AL Eprire HealthChoice Assurance, Inc. M. AT Holding Corpany, LLC Oncreating. 100.000 Elvance 0671 Elvance Health, Inc. 0119 41-218275 000156039 FFreedom Heilth, Inc. -VA NIA AttRCHORD Corporation Onership. 100.000 Elvance 0671 Elvance Health, Inc. 0119 41-218275 000156039 FFreedom Heilth, Inc. -FE I.A. AttRCHORD Corporation Onership. 100.000 Elvance 0671 Elvance Health, Inc. 97217 55<-447782 | Elevance Health, Inc. | NO | |
| L6F1 Elevance Healt Inic. 95433 13-3874033 000119039 Empire Healt ID/Colice H30, Inic. N. I.A. Envire Healt ID/Colice Assurance, Inic. Outership 100.000 Elevance Healt Inic. Defrail Elevance Healt Inic. Defrail Elevance Healt Inic. Defrail Elevance Healt Inic. Defrail | | NO NO | |
| D671 Elevance Health, Inc. 28-4286154 0001156039 Federal Severment Solutions, LC II. N.A. ATH Holing Orapary, LC Omership 100.00 Elevance Health, Inc. 0671 Elevance Health, Inc. 90119 41-2132075 0001156039 Freedon SP, Inc. PL A. NAL NAL Attending Orapary, LC Omership 100.000 Elevance 0671 Elevance Health, Inc. 95-290752 0001156039 Freedon SP, Inc. C.A. I.A. Attending Orapary, LC Omership 100.000 Elevance 0671 Elevance Health, Inc. 97277 58-4470242 0001156039 Greater Genrais L1/E Insurance Company G.A. I.A. Attending Orapary, LC Omership 100.000 Elevance 0671 Elevance Health, Inc. 97277 58-4470242 0001156039 Greater Genrais L1/E Insurance Company G.A. I.A. Georgia, Inc. Imach Palatership 100.000 Elevance 0671 Elevance Health, Inc. 97277 58-4470322 0001156039 Greater Genrais L1/E Insurance Company <td< td=""><td>Elevance Health, Inc</td><td>NO NO</td><td></td></td<> | Elevance Health, Inc | NO NO | |
| L671 Elevance Health, Inc. S4-122010 0001156039 PFP EMaith Systems, Inc. .VA. NA Beacon Health, Inc. Onnership. 100.000 Elevance Health, Inc. S0.000 | Elevance Health, Inc. | | |
| D671 Elevance Health, Inc. J019 41-212827 D00115039 Freedon Health, Inc. FL I.A. AtHENGOUP Corporation Domership. D000 Elevance D671 Elevance Health, Inc. 65-200752 D001150039 Group Alevance | Elevance Health, Inc | NO | |
| L6F1 Elevance Health, Inc. Predm SPV, Inc. LE NIA. ATH Holding Corpany, LLC. Onnership. 100.00 Elevance 0671 Elevance Health, Inc. 95-2907752 0001156039 O01156039 Glidem Vert Health Plan, Inc. CA. NIA. Anthem Partnership Holding Corpany, LLC. Onnership. 50.000 Elevance 0671 Elevance Health, Inc. .97217 58-467342 0001156039 Grader Georgia Life Insurance Corpany CA. NIA. Anthem Partnership. Holding Corpany, LLC. Onnership. 100.000 Elevance 0671 Elevance Health, Inc. .92217 58-473402 0001156039 Grage Retires Health Solutions, Inc. PA. IA. GR Health Solutions Grage Advantage del Deate, LLC. PR. NIA. PH MalthSlaud, LLC. Onnership. 100.000 Elevance 0671 Elevance Health, Inc. .96426 0001156039 Grage Advantage Metro, LLC. PR. NIA. PH MalthSlaud, LLC. Onnership. 100.000 Elevance 0671 Elevance Health, Inc. .96426 28-18204890 0001156039 <td>Elevance Health, Inc</td> <td>N0</td> <td></td> | Elevance Health, Inc | N0 | |
| D671 Elevance Health, Inc. 95-2007752 0001156039 Golden liest Health Plan, Inc. C.A. IA. NIIA. Mile IPoint California Services, Inc. Onership. 50:000 Elevance 0671 Elevance Health, Inc. 97217 58-1473042 0001156039 Greater Georgia Life Insurance Company GA Halt Meint Fartersen, Inc. Onership. 100.000 Elevance 0671 Elevance Health, Inc. 97217 58-1473042 0001156039 Greater Georgia Life Insurance Company GA Halt Meint Sultions LLC Onership. 100.000 Elevance 0671 Elevance Health, Inc. 97217 68-1473042 0001156039 Grup Advantage Heire Healt Nolutions LLC Denership. 100.000 Elevance 0671 Elevance Health, Inc. 964267403 0001156039 Grup Advantage Heirer, LC PR NIA PHM MultiSlaud, LLC Denership. 100.000 Elevance 0671 Elevance Health, Inc. 964267403 0001156039 Healt Horing Inc. C.O. IA Beacon Health Options, Inc. Denership. 100.000 Elevance | Elevance Health, Inc | NO | |
| LOP71 Elevance Health, Inc. 94-6672692 0001156039 GR Health Solutions LLC P.A. NIA. Anthee Partnership Bidlding Company, LLC Ownership. 50.000 Elevance 0671 Elevance Health, Inc. .9217 559-1473442 0001156039 Grater Georgia Life Insurance Company .0A. I.A. Anthee Cross Biold Healthcare Plan of Group Advantage del Osci LLC Derreship. 100.000 Elevance 0671 Elevance Health, Inc. .084.20000 0001156039 Group Advantage del Osci LLC PR. NIA. PH MultiStud. LLC Dereship. 100.000 Elevance 0671 Elevance Health, Inc. .16426 82-802099 0001158039 Group Advantage del Vos LLC PR. NIA. PH MultiStud. LLC Dereship. 100.000 Elevance 0671 Elevance Health, Inc. .16426 82-8027030 0001158039 Health Management Corporation .04. NIA. Southeast Services, Inc. Dereship. 100.000 Elevance 0671 Elevance Health, Inc. .95168 54-1358687 0001158039 Health Management Corporation <td>Elevance Health, Inc.</td> <td>N0</td> <td></td> | Elevance Health, Inc. | N0 | |
| OF1 Elevance Health, Inc. 97217 58-147302 0001156039 Greater Georgia Life Insurance Company GA I.A. Blue Cross Blue Shield Healthcare Plan of Ownership 100.000 Elevance J671 Elevance Health, Inc. 12812 30-030564 0001156039 Grup Actines Company .GA I.A. GP Health Solutions LLC Ownership 100.000 Elevance J671 Elevance Health, Inc. 66-0827403 0001156039 Grup Actines Mealter CC PR NIA PHI MultiSalud, LLC Ownership 100.000 Elevance J671 Elevance Health, Inc. 16426 82-1820099 0001156039 Health Colorado, Inc. .OO I.A. Rescon Health Quints Sudd, LLC Ownership 100.000 Elevance J671 Elevance Health, Inc. 54-0365607 0001156039 Health Manageent Corporation VA NIA Southeast Services, Inc. Ownership 100.000 Elevance J671 Elevance Health, Inc. 95169 54-1356667 0001156039 Health Manageent Corporation VA NA | Elevance Health, Inc | NO | |
| 0671 Elevance Health, Inc. | Elevance Health, Inc | N0 | 0108 |
| 0671 Elevance Health, Inc. 12812 30-026654 0001156039 Grupp Advantage del Oeste, LLC. .PA .IA. GH Healt It Solutions LLC. Ownership 100.000 Elevance .0671 Elevance Health, Inc. .66-0897270 00001156039 Grupp Advantage del Oeste, LLC .PR NIA. PHM MultiSalud, LLC Ownership .100.000 Elevance .0671 Elevance Health, Inc. .66-08972403 00001156039 Health Colorado, Inc. .00. IA. Beacon Health, Inc. .0mership .100.000 Elevance .0671 Elevance Health, Inc. .64-2872409 .0001156039 Health Core, Inc. .00. IA. Beacon Health, Inc. .0mership .100.000 Elevance .0671 Elevance Health, Inc. .54-287369 .0001156039 Health Ventures Partner, LL.C. .1L.C. .1NA. MIA. NIA. .0mership .200.000 .200.000 .200.000 .200.000156039 .4001156039 .4001156039 .4001156039 .4001156039 .4001156039 .4001156039 .4001156039 .4000156039 .400115 | | | |
| 0671 Elevance Health, Inc. 66-0605527 0001156039 001156039 001156039 001156039 001156039 001156039 001156039 001156039 001156039 001156039 001156039 001156039 001156039 001156039 001156039 001156039 001156039 001156039 Health Colorado, Inc. CO. I.A. Beacon Health Options, Inc. 0mership. 100.000 Elevance Health, Inc. 0mership. 100.000 | Elevance Health, Inc | N0 | |
| L0671 Elevance Health, Inc. 66-0927403 0001156039 (Grup Advantage Metro, LLC -PR NIA PRM MultiStud, LLC Omership 100.000 Elevance .0671 Elevance Health, Inc. 16426 82-182099 0001156039 Health Core, Inc. .0C. IA. Baccus Enterprises, Inc. Omership 100.000 Elevance .0671 Elevance Health, Inc. 54-1237839 0001156039 Health Core, Inc. .0E. NIA. Ascus Enterprises, Inc. Omership 100.000 Elevance .0671 Elevance Health, Inc. 36-3867701 0001156039 Health Mitrose Particity .0E. .0L. .0L. .0mership 100.000 Elevance .0671 Elevance Health, Inc. .95169 54-1356687 0001156039 HealthKiteepers, Inc. .VA. .VA. .0A. Antern Southeast, Inc. Omership. .7.400 Elevance .0671 Elevance Health, Inc. .95474 43-1616135 0001156039 HealthLink, Inc. .VA. .0A. .0A. HealthLink, Inc. .0mership. | Elevance Health, Inc | N0 | |
| D671 Elevance Health, Inc. 16426 82-1820099 0001156039 Health Colorado, Inc. .C0. IA Beacon Health Options, Inc. Ownership, 16.670 Elevance .0671 Elevance Health, Inc. 51-036660 0001156039 Health Arcus .DE NIA Arcus Enterprises, Inc. Ownership, 100.000 Elevance .0671 Elevance Health, Inc. 36-3987701 0001156039 Health Magement Corporation VA NIA Arcus Enterprises, Inc. Ownership, 100.000 Elevance .0671 Elevance Health, Inc. .95169 54-1356687 0001156039 HealthKeepers, Inc. .VA A Anthem Southeast Ervices, Inc. Ownership, .2.2.510 Elevance .0671 Elevance Health, Inc. .95169 54-1356687 0001156039 HealthKeepers, Inc. .VA A Anthem Southeast Ervices, Inc. Ownership, .2.2.510 Elevance .0671 Elevance Health, Inc. .96475 43-1616135 0001156039 HealthLink, Inc. .IL .IA NA A | Elevance Health, Inc. | N0 | |
| D671 Elevance Health, Inc. 51-0365660 0001156039 Health Core, Inc. DE NIA Arcus Enterprises, Inc. Ounership 100.000 Elevance .0671 Elevance Health, Inc. .36397701 0001156039 Health Ventures Partner, L.C. IL NIA Southeast Services, Inc. Ownership 100.000 Elevance .0671 Elevance Health, Inc. .95169 54-1356687 0001156039 Health Ventures Partner, L.C. IL NIA Multices, Inc. Ownership .92.7 490 Elevance .0671 Elevance Health, Inc. .95169 54-1356687 0001156039 HealthKeepers, Inc. VA IA Anthem Southeast, Inc. Ownership .92.7 490 Elevance .0671 Elevance Health, Inc. .96475 43-166135 0001156039 HealthKeepers, Inc. .04. IA Walthkin, Inc. .06.71 Elevance Health, Inc. .06.74 .13.866627 0001156039 HealthLink, Inc. .06.71 Elevance Health, Inc. .06.74 .3.866627 0001156039 HealthPlus P, LLC .04. . | Elevance Health, Inc | NO | |
| L.0671 Elevance Health, Inc. 54-1237339 0001156039 Health Management Corporation VA NIA Southeast Services, Inc. Ownership 100.000 Elevance 0671 Elevance Health, Inc. 36-3897701 0001156039 Health Ventures Partner, L.C. IL. NIA UNICAPE Mational Services, Inc. Ownership | Elevance Health, Inc | NO | 0111 |
| L.0671 Elevance Health, Inc. 36-3897701 0001156039 Health Ventures Partner, L.L.C. IL NIA UNICARE National Services, Inc. Ounership 100.000 Elevance 0671 Elevance Health, Inc. 95169 54-1356687 0001156039 HealthKepers, Inc. VA IA Anthem Southeast, Inc. Ounership 92.510 Elevance 0671 Elevance Health, Inc. 96475 43-1616135 0001156039 HealthKepers, Inc. VA IA Hui CARE National Services, Inc. Ounership | Elevance Health, Inc | NO | |
| | Elevance Health, Inc. | N0 | |
| L.0671 Elevance Health, Inc. .95169 54-1356687 .0001156039 HealthKeepers, Inc. VA | Elevance Health, Inc | NO | |
| D671 Elevance Health, Inc. 96475 43–1616135 0001156039 HealthLink HM0, Inc. M0. I.A. HealthLink, Inc. Ownership. 100.000 Elevance .0671 Elevance Health, Inc. 43–1364135 0001156039 HealthLink, Inc. II. NIA RightOHDICE Managed Care, Inc. Ownership. 100.000 Elevance .0671 Elevance Health, Inc. 116574 13-3865627 0001156039 HealthLink HPlus HP, LLC I.V.Y. I.A. AllERIGROUP Corporation Ownership. 0wnership. 100.000 Elevance .0671 Elevance Health, Inc. 10122 20-982649 0001156039 HealthSun HealthSun Physicians Network I, LLC I.R. NIA HealthSun Physicians Network, ILC Ownership. 100.000 Elevanc .0671 Elevance Health, Inc. 46-5250294 0001156039 HealthSun Physicians Network, ILC INA HealthSun Physicians Network, ILC Ownership. 100.000 Elevanc .0671 Elevance Health, Inc. 78972 86-0257201 0001156039 HealthSun Physicians Network, ILC Ownership | Elevance Health, Inc | N0 | |
| De71 Elevance Health, Inc. 43–1364135 0001156039 HealthLink, Inc. IL NIA RightCHDICE Managed Care, Inc. Ownership 100.000 Elevance 0671 Elevance Health, Inc. .16574 13-3865627 0001156039 HealthPlus HP, LLC NY IA AMERIGROUP Corporation Ownership 100.000 Elevance 0671 Elevance Health, Inc. .0122 20-0982649 0001156039 HealthSun Health Plus Nr. E. IA AMERIGROUP Corporation Ownership 100.000 Elevance 0671 Elevance Health, Inc. | Elevance Health, Inc. | N0 | |
| D671 Elevance Health, Inc. 16574 13-3865627 0001156039 HealthPlus HP, LLC .NY. IA. AllERIGROUP Corporation Ownership. 100.000 Elevance 0671 Elevance Health, Inc. .10122 20-9982649 0001156039 HealthSun Health Plans, Inc. FL .IA. AllERIGROUP Corporation Ownership. 100.000 Elevance 0671 Elevance Health, Inc. 46-3434016 0001156039 HealthSun Physicians Network I, LLC FL .NA HealthSun Physicians Network I, LLC Ownership. 100.000 Elevance 0671 Elevance Health, Inc. 46-525294 0001156039 HealthSun Physicians Network, LLC FL .NIA HealthSur Physicians Network, LLC Ownership. 100.000 Elevance 0671 Elevance Health, Inc. 78972 86-0257201 0001156039 HealthY Alliance Company MO. IA. RightCHOICE Managed Care, Inc. Ownership. 100.000 Elevance 0671 Elevance Health, Inc. 81-3471305 0001156039 HealthAqquisition Holdings, LLC DE . | Elevance Health, Inc | NO | |
| L.0671 Elevance Health, Inc. 10122 20-0982649 0001156039 HealthSun Health Plans, Inc. I.A. AMERIGROUP Corporation Ownership 100.000 Elevance 0671 Elevance Health, Inc. 46-3434016 0001156039 HealthSun Physicians Network I, LLC | Elevance Health, Inc. | N0 | |
| D671 Elevance Health, Inc. 46-3434016 0001156039 HealthSun Physicians Network I, LLC FL NIA HealthSun Physicians Network, LLC Ownership 100.000 Elevance 0671 Elevance Health, Inc. 46-3434016 0001156039 HealthSun Physicians Network I, LLC | Elevance Health, Inc | NO | 0100 |
| 0671 Elevance Health, Inc. 46-5250294 0001156039 HealthSun Physicians Network, LLC FL .NIA Delivery Network, LLC Ownership 100.000 Elevance 0671 Elevance Health, Inc. 0871 Be-0257201 001156039 Healthy Alliance Life Insurance Company MO A RightCHOICE Managed Care, Inc. Ownership. 0000 Elevance 0671 Elevance Health, Inc. 47-3953545 001156039 HEP AP Holdings, Inc. DE NIA Imaging Management Holdings, LLC. Ownership. 000.000 Elevance 0671 Elevance Health, Inc. 81-3471052 001156039 Highland Acquisition Holdings, LLC DE NIA Imaging Management Holdings, LLC Ownership. 00.000 Elevance 0671 Elevance Health, Inc. 81-3471025 001156039 Highland Intermediate Holdings, LLC 0E | Elevance Health, Inc. | N0 | |
| 0671 Elevance Health, Inc. 78972 86-0257201 001156039 Healthy Alliance Life Insurance Company M0 IA Right/HOLGE Managed Care, Inc. Ownership | Elevance Health, Inc | NO | |
| D671 Elevance Health, Inc. 47-3953545 0001156039 HEP AP Holdings, Inc. DE NIA Imaging Management Holdings, L.L.C. Ownership 100.000 Elevance .0671 Elevance Health, Inc. 81-3471305 0001156039 Highland Acquisition Holdings, LLC DE NIA Highland Intermediate Holdings, LLC Ownership 100.000 Elevance .0671 Elevance Health, Inc. 81-3487249 0001156039 Highland Intermediate Holdings, LLC DE NIA Highland Investor Holdings, LLC Ownership 100.000 Elevance .0671 Elevance Health, Inc. 81-3487249 0001156039 Highland Investor Holdings, LLC DE NIA Highland Investor Holdings, LLC Ownership 0000156039 Elevance .0671 Elevance Health, Inc. 81-3487166 0001156039 Highland Investor Holdings, LLC DE NIA ATH Holding Company, LC Ownership 98.000 Elevance | Elevance Health, Inc | N0 | |
| 0671 Elevance Health, Inc. 81-3471305 0001156039 Highland Acquisition Holdings, LLC DE NIA Highland Intermediate Holdings, LLC Ownership 100.000 Elevan 0671 Elevance Health, Inc. 81-3487249 0001156039 Highland Intermediate Holdings, LLC DE NIA Highland Investor Holdings, LLC Ownership 000000 Elevan 0671 Elevance Health, Inc. 81-3487249 0001156039 Highland Intermediate Holdings, LLC DE NIA Highland Investor Holdings, LLC Ownership 98.000 Elevan 0671 Elevance Health, Inc. 81-3493196 0001156039 Highland Investor Holdings, LLC DE NIA ATH Holding Company, LLC Ownership 98.000 Elevan | Elevance Health, Inc | NO | |
| D671 Elevance Health, Inc | Elevance Health, Inc | NO | |
| 0671 Elevance Health, Inc | Elevance Health, Inc | NO | |
| | Elevance Health, Inc | N0 | |
| | Elevance Health, Inc | NO | |
| | .Elevance Health, Inc | N0 | |
| Rocky Mountain Hospital and Medical | | | |
| | . Elevance Health, Inc | NO | |
| | . Elevance Health, Inc | NO | |
| | Elevance Health, Inc | NO | |
| | Elevance Health, Inc | NO | |

| Group Control Federal Image of Securities (U.S. or International) Name of Securities (U.S. or Internate Name of Securities (U.S. or International) | 1 | 2 | 3 | 4 | 5 | 6 | 7 | 8 | 9 | 10 | 11 | 12 | 13 | 14 | 15 | 16 |
|---|-------|-----------------------|-------|------------|---------|------------|--------------------|---|---------|------|--|-------------|---------|-----------------------|--------|------|
| Image: Source Source Non-or of Sou | | 2 | 5 | - | 5 | U | , | 0 | 3 | 10 | 11 | | | 14 | 15 | 10 |
| Image: Source for a constraint of the const | | | | | | | | | | | | | | | | |
| Image: Property in the second secon | | | | | | | | | | | | | | | | |
| Josep Jusc Field Set (1) Field Set (1) <th< td=""><td></td><td></td><td></td><td></td><td></td><td></td><td></td><td></td><td></td><td></td><td></td><td>(F,</td><td>-</td><td></td><td></td><td></td></th<> | | | | | | | | | | | | (F, | - | | | |
| Construct NNC Particip Provide Variable Provariable | | | | | | | | | | | | | | | | |
| Group Market Company Directly Controllation y Unitable Contrebid y Unitable Contrebid y Un | | | | | | | Exchange | | Domi- | ship | | Management, | ship | | Filing | |
| Group Market Company Directly Controllation y Unitable Contrebid y Unitable Contrebid y Un | | | NAIC | | | | if Publicly Traded | Names of | ciliarv | to | | | Provide | | Re- | |
| Code Code Name Code Name Financian Or Affilias Financian Code Parts Code Parts Code Parts Code Parts | Group | | | ID | Federal | | | | | | Directly Controlled by | | | Ultimate Controlling | | |
| Series Derivative fits Derivative fits <thderivative fits<="" th=""> Derivative fits<td></td><td>Group Name</td><td></td><td></td><td></td><td>CIK</td><td></td><td></td><td></td><td></td><td></td><td></td><td></td><td></td><td></td><td>*</td></thderivative> | | Group Name | | | | CIK | | | | | | | | | | * |
| BOD Excess bit In Exc. BOD Excess | | | Code | | ROOD | | international) | | | | | | | | | |
| Berner hall her. Berner hall her. Berner hall her. Prior berner hall her. Prior berner hall her. Prior berner hall her. Prior berner hall her. Description Description <thdescription< th=""> <thdescription< th=""></thdescription<></thdescription<> | | | | | | | | | | | | | | | | |
| John Ensure bettil: Int. John Source bettil: Int. John Source bettil: Int. Model Model Source bettil: Int. Model Model Source bettil: Int. Model Model Model Model Model Model | | | | | | | | | | | | | | | | |
| B Series bit In $\alpha_{\rm ell}$ | | | | | | | | | | | | | | | | |
| 007 Event bit ht 00.00 Control training of prints 10 R. Aut. Light bit form Normality 00.00 Control training No 07 Event bit ht 90.00 Control training 00.00 Control trainin <td></td> | | | | | | | | | | | | | | | | |
| bits service starts No. | | | | | | | | | | | | | | | | |
| 1001 2 states the 19, 16. 9 = 10000 000 100000 12 states the 11 factoring on Filling III. LC Nome in the constraint of t | | | | | | | | | | | | | | | | |
| Normal Mark Normal Normal Normal Mark Nor | | | | | | | | | | | | | | | | |
| Bit Diverse heith, Inc. Bit-Model Controls Diverse heith, Inc. Bit States Diverse heith, Inc. Diverse heith, Inc. <thdit< th=""> Dith</thdit<> | | Elevance Health, Inc | | 98-139/080 | | 0001156039 | | Legato Health lechnologies LLP | IN | NIA | Legato Holdings II, LLC | Ownership | 1.000 | Elevance Health, Inc. | N0 | |
| 970 Person Fraich, Inc. Perso Fraich, Inc. Perso | | | | | | | | Legato Health lechnologies Philippines, Inc. | | | | | | | | |
| 1011 Evence Halls, Inc. 27-26-71 0011830 Laple Hall frage 1, Ec. N. N. N. N. Description Description <thdescription< th=""> Description</thdescription<> | | | | 98-1490582 | | | | | | | | | | | | 0106 |
| Bits Bits Bits Control balls, fr.c., Bits Control balls, fr.c., Outer b | | | | | | | | Legato Health Technologies Puerto Rico, LLC . | | | | | | | | |
| Bit Process Nate Nate, Inc. Care State Nate, Inc. Description Description <thdescription< th=""> Description <</thdescription<> | | | | | | | | | | | | | | | | |
| Bit Prime Nucl. In (n | | | | | | | | | | | | | | | | |
| gb71 Hence Neuth Inc. Ge-Generation Unit Scale Unit Scale Unit Scale No. No. No. 671 Hence Neuth Inc. Ge-Generation Generation No. < | | | | | | | | | | | | | | | | |
| Bind Bindson beach hats Operation Operation Domarks Domarks <td></td> | | | | | | | | | | | | | | | | |
| Biology Balth, Inc. Biology Balth, Inc. Biology Balth, Inc. Biology Balth, Inc. Distribution Distribution <thdistribution< td="" th<=""><td></td><td></td><td></td><td></td><td></td><td></td><td></td><td></td><td></td><td></td><td></td><td></td><td></td><td></td><td></td><td></td></thdistribution<> | | | | | | | | | | | | | | | | |
| BOT Elonate Nall h, Irc. A-33087 OOT18039 Nasaatharist Beruivoal J wull fragment, L.W. NA Becom Nath Aprilors, Inc. Description 50.00 Elenate Nall h, Irc. NO 677 Elenate Nall h, Irc. 9527 Could Blance Nall h, Irc. NO Math April 100 NO Elenate Nall h, Irc. NO NO Elenate Nall h, Irc. NO Elenate Nall h, Irc. NO NO NO Elenate Nall h, Irc. NO NO | | | | | | | | | | | | | | | | |
| Bit Bit Control Status Status Bit < | | | | | | | | | | | MAPR Capital, LLC | | | | | |
| BC71 Evence Health, Inc. SC C-0484P1 O0115029 Writes Trunton Health Pian, Inc. NA Anthon Health Pians of Nex Heightair, Inc. Description Evence Health, Inc. Description Description Evence Health, Inc. Description Des | | | | | | | | | | | | Ownership | | | | |
| B/671 Elevance Halth, Inc. B/674 Elevance Halth, Inc. Description Inc. Description Description <thdescription< th=""> Description</thdescription<> | 0671 | Elevance Health, Inc. | | 04-3307857 | | 0001156039 | | Massachusetts Behavioral Health Partnership . | MA | NIA | OPTIONS Health Care, Inc | Ownership | | Elevance Health, Inc | N0 | |
| 677 Elevance Haith, Inc. 98.62237 00115039 Herical Dential Netron's Management, LLC PR MM MM Hipdings, LLC Omerable 100.000 Elevance Haith, Inc. 90. 677 Elevance Haith, Inc. 2258 2-560201 00115009 Hierarch Management, LLC NI MM Nonerable, LLC Omerable, 100.000 Elevance Haith, Inc. A0. 677 Elevance Haith, Inc. 2258 2-560201 00115009 WH Haithare, LLC PR AI. AIM Hipting, LLC Omerable, 100.000 Elevance Haith, Inc. A0. 677 Elevance Haith, Inc. 1157 64-568020 00115609 WH Haithare, LLC PR AI. MM Hipting, LLC Omerable, 100.000 Elevance Haith, Inc. A0. 677 Elevance Haith, Inc. 2524 64-56878 00115609 WH Haithare, LLC PR AI. MM Hipting, LLC Omerable, 100.000 Elevance Haith, Inc. A0. 677 Elevance Haith, Inc. 64-56878 00115609 WH Haithare, LLC PR AI. MM Hipting, LLC Omerable | | | | | | | | | | | Anthem Health Plans of New Hampshire, Inc. | | | | | |
| DR7 Evence Health, Inc. 39-20157 OUT 15038 Heridia Resource Comput, LC II. N.M. Compare Health Services Instaurane Owner High Dool Elevance Health, Inc. NO. 0677 Elevance Health, Inc. 1231 23-3682801 0001156038 Hill souri Care, Instaprated NO. A. ATH Holding Corput, LC Overerhip, 100.000 Elevance Health, Inc. NO. 0677 Elevance Health, Inc. 1157 6456828 0001156038 Hill contart, LC P.R. I.A. Mit Holding, LC Overerhip, 200.000 Elevance Health, Inc. NO. A. 0671 Elevance Health, Inc. 1157 64568285 0001156038 HIM Healthare, I.C. P.R. I.A. Mit Holding, LC Overerhip, 200.000 Elevance Health, Inc. NO. Overerhip, 20 | 0671 | Elevance Health, Inc. | 95527 | 02-0494919 | | 0001156039 | | Matthew Thornton Health Plan, Inc | NH | IA | | Ownership | 100.000 | Elevance Health, Inc. | NO | |
| BG71 Elvance Haith, Inc. B-3015071 000116509 Iller dian Rescree Corput, LLC II N.A. Corporation Once of the point of th | 0671 | Elevance Health, Inc | | 66-0823267 | | 0001156039 | | Medical Dental Network Management, LLC | PR | NIA | MMM Holdings, LLC | Ownership | | Elevance Health, Inc. | NO | |
| 6/67 Elvance Health, Inc. 1/28/3 20-5682801 000115039 Wissur Lore, Incorporated 00 L.A. Alth Hidding Corpany, LLC Ownership 1/00.00 Elevance Health, Inc. 1 | | | | | | | | | | | Compcare Health Services Insurance | | | · · · · · · · · · | | |
| B/67 Elvance Health, Inc. 12913 20-9828291 000115038 Wissur/ Care, Incorporated JUD. IA. Aff Holding Corpany, LLC Owner Print, 100.000 Elvance Health, Inc. 100.000 Elvance Health, Inc. NO. 667 Elvance Health, Inc. 1157 66-658280 000115038 WM Healthcare, LLC PR. IA. MM Holdings, LLC Ownership, 100.000 Elvance Health, Inc. NO. 667 Elvance Health, Inc. 12524 66-65878 000115038 WM Healthcare, LLC PR. NA. MW Peldings, LLC Durarship, 100.000 Elvance Health, Inc. NO. 667 Elvance Health, Inc. 12524 66-65878 000115038 WM Huith Healthcare, LLC PR. NA. MW Peldings, LLC Durarship, 100.000 Elvance Health, Inc. NO. 667 Elvance Health, Inc. 25-48458 000115039 Wornturn Huith Partners, LLC NC. NN. | 0671 | Elevance Health. Inc. | | 39-2013971 | | 0001156039 | | Meridian Resource Company, LLC | WI | NIA | Corporation | Ownership | | Elevance Health. Inc. | NO | |
| D67 Elevance Health, Inc. 06 D00116039 MM tontact, LLC PR IA. MM hiddings, LLC Description 100.000 Elevance Health, Inc. NO. D67 Elevance Health, Inc. 115 66-058805 00115039 MM hiddings, LLC PR NA. MM hiddings, LLC Description 100.000 Elevance Health, Inc. NO. D67 Elevance Health, Inc. 12534 66-05275 000115038 MM hiddings, LLC PR NA. MM hiddings, LLC Description 100.000 Elevance Health, Inc. NO. D671 Elevance Health, Inc. 66-071957 000115038 MM Intrasportation, LLC PR NA. MM hiddings, LLC Description 100.000 Elevance Health, Inc. NO. D671 Elevance Health, Inc. 66-071957 000115038 MM Intrasportation, LLC PR NA. MM Pickings, LLC Description 100.000 Elevance Health, Inc. NO. D671 Elevance Health, Inc. 66-071957 000115038 mMEDIS fieldings, LLC Descratip, 100.000 <td>0671</td> <td>Elevance Health, Inc.</td> <td>12913</td> <td>20-5862801</td> <td></td> <td>0001156039</td> <td></td> <td></td> <td>MO</td> <td>IA</td> <td>ATH Holding Company, LLC</td> <td></td> <td>100.000</td> <td>Elevance Health, Inc.</td> <td>NO</td> <td></td> | 0671 | Elevance Health, Inc. | 12913 | 20-5862801 | | 0001156039 | | | MO | IA | ATH Holding Company, LLC | | 100.000 | Elevance Health, Inc. | NO | |
| JAG7 Elevance Health, Inc. 11157 64-068800 0001150309 MM Healthbare, LLC PR. IA. MM Holdings, LLC Omerating 100.000 Elevance Health, Inc. NO. J667 Elevance Health, Inc. 1254 64-0653783 0001150309 MM Holdings, LLC PR. IA. MM Holdings, LLC Omerating 100.000 Elevance Health, Inc. NO. J667 Elevance Health, Inc. 84-0653783 0001150309 MM Holdings, LLC PR. IA. MM Holdings, LLC Omerating 100.000 Elevance Health, Inc. NO. J667 Elevance Health, Inc. 84-065070 0001150309 MM Holdings, LLC PR. NA. WD Holdings, LLC Omerating 60.000 Elevance Health, Inc. NO. J677 Elevance Health, Inc. 84-06700 0001150309 MR Holdings, LLC PR. NA. WD Holdings, LLC Omerating 60.000 Elevance Health, Inc. NO. J677 Elevance Health, Inc. 84-061801 0001150309 MR Holding Conpart, LLC RR. NA. | | | | 66-1002717 | | 0001156039 | | MMM Contact, LLC | PR | IA | | Ownership | 100.000 | Elevance Health, Inc. | NO | |
| Joff I. Elvance Health, Inc. IEvance Health, Inc. JOSA Elvance Health, Inc. JOSA Elvance Health, Inc. JOSA Joff I. Elvance Health, Inc. G6-002779 CO00156039 MM Jutit Health, LLC PR. JAM Holdings, LLC Onnership. JODO D. Elvance Health, Inc. NO. Joff I. Elvance Health, Inc. G6-002779 CO00156039 MM Jutit Health, LLC PR. NJA. MSD Holdings, LLC Onnership. JODO D. Elvance Health, Inc. NO. Joff I. Elvance Health, Inc. G6-06276 CO00156039 MSD Holdings, LLC PR. NJA. MSD Holdings, LLC Onnership. JODO D. Elvance Health, Inc. NO. Joff I. Elvance Health, Inc. G6-054750 CO00156039 myRCUS Morgenetic. C.E. NJA. MWR D. Onnership. JODO D. Elvance Health, Inc. NO. Joff I. Elvance Health, Inc. G6-054750 CO00156039 myRCUS Morgenetic. C.E. NJA. MWRD. MMRD. Holding. CON. Elvance Health, Inc. NO. | | | 11157 | 66-0588600 | | 0001156039 | | MMM Healthcare, LLC | PR | IA | MMM Holdings, LLC | Ownership | 100.000 | Elevance Health, Inc. | NO | |
| bf7 Elevance Health, Inc. 1253 66-0653763 000116039 MM Multi Health, LLC PR, NA MM Holdings, LLC Owership 100.000 Elevance Health, Inc. NO. 0677 Elevance Health, Inc. 82-4584533 0001156039 Momentur Health Partners, LLC NZ. NX. | | | | | | | | MMM Holdings, LLC | | NIA | MAPR Holdings, LLC | Ownership | | | NO | |
| 0571 Elevance Health, Inc. 96-002779 0001166038 MMI Trasportation, LLC PR NA. NSD Holdings, LLC One ship 100.000 Elevance Health, Inc. NO. 0.0 0671 Elevance Health, Inc. 66-0645750 0001166038 Morethur Health Partnership, Holdings, LLC PR NIA. Atthe Articlings, LLC Daneship, 100.000 Elevance Health, Inc. NO. 0.0 0671 Elevance Health, Inc. 66-0645750 0001165038 MVRCUS Holdings, LLC PR NIA. MXR MUR Capital, LLC Daneship, 100.000 Elevance Health, Inc. NO. 0671 Elevance Health, Inc. 84-981105 0001156038 myREUS Holdings, LLC Daneship, 100.000 Elevance Health, Inc. NO. 0671 Elevance Health, Inc. 84-981103 0001156038 myREUS Holdings, LLC Daneship, 100.000 Elevance Health, Inc. NO. 0671 Elevance Health, Inc. 84-98103 0001156038 myREUS Holdings, LLC Daneship, 100.000 Elevance Health, Inc. NO. 0671 | | | 12534 | | | 0001156039 | | | | | MMM Holdings, LLC | Ownership | 100.000 | Elevance Health, Inc. | NO | |
| b071 Elevance Health, Inc. 62-468453 0001156039 Momentum Health Partners, LLC N.C. N.N. Arthem Partnership Holding, Curpan, LLC Ownership 50.000 Elevance Health, Inc. 66-0479537 000.000 Elevance Health, Inc. 66-0479537 000.000 Elevance Health, Inc. N.N. MAR MAR Capital, LLC Ownership 100.000 Elevance Health, Inc. N.N. N.N. 0671 Elevance Health, Inc. 64-0799537 0001156039 myREXIS Holdings, Inc. D.E. N.N. MAR Capital, LLC Ownership 100.000 Elevance Health, Inc. N.N. 0671 Elevance Health, Inc. 64-4603181 0001156039 myREXIS Holdings, Inc. Dimership 100.000 Elevance Health, Inc. N.N. 0671 Elevance Health, Inc. 64-6431810 0001156039 myREXIS Holdings, Inc. Dimership 100.000 Elevance Health, Inc. N.N. 0671 Elevance Health, Inc. 65-643180 0001156039 myREXIS Holdings, Inc. Dimership 100.000 Elevance Health, Inc. N.N. 0671 <td< td=""><td></td><td></td><td></td><td></td><td></td><td></td><td></td><td></td><td></td><td></td><td></td><td></td><td></td><td></td><td></td><td></td></td<> | | | | | | | | | | | | | | | | |
| 0671 Elevance Health, Inc. 66-664750 0000115633 NSD Holfings, LC PR NA WMR Gladings, LC Ounership. 100.000 Elevance Health, Inc. ND 0671 Elevance Health, Inc. 84-181105 00001156039 myREUS Holdings, Inc. 0E NA ATH Holding, LC Ownership. 100.000 Elevance Health, Inc. ND 0671 Elevance Health, Inc. 84-181105 00001156039 myREUS Holdings, Inc. Ownership. 100.000 Elevance Health, Inc. ND 0671 Elevance Health, Inc. 81-4603161 00001156039 myREUS Holdings, Inc. Ownership. 100.000 Elevance Health, Inc. ND 0571 Elevance Health, Inc. 67-654180 00001156039 myREUS Holfing Corpany, LLC NN MN 0571 Elevance Health, Inc. 67-641627 0001156039 MyREUS Holfing Corpany, LLC NR MyREUS Hangement Solutions, LLC Ownership. 100.000 Elevance Health, Inc. ND 0571 Elevance Health, Inc. 67-64180 00001156039 NA MyREUS Holfing | | | | | | | | Momentum Health Partners IIC | | | | | | | | 0107 |
| 0.671 Elevance Health, Inc. 66-0719837 0001156039 WB0 of Puerto Rioc, LLC PR NA MS0 bidings, LLC Ownership 100.000 Elevance Health, Inc. NO 0.671 Elevance Health, Inc. 84-1911050 0001156039 myMEXB Margement Inc. DE NIA MyMEXB Midings, Inc. Denership 100.000 Elevance Health, Inc. NO 0.671 Elevance Health, Inc. 81-4603181 0001156039 myMEXB Midings, Inc. Denership 100.000 Elevance Health, Inc. NO 0.671 Elevance Health, Inc. 81-663181 0001156039 myMEXB Miding Corpany, LLC NN NIA MyMexus, Inc. Denership 100.000 Elevance Health, Inc. NO 0.671 Elevance Health, Inc. 83-0892028 0001156039 MyMexus, Inc. Denership 100.000 Elevance Health, Inc. NO 0.671 Elevance Health, Inc. 35-0892059 0001156039 Net England Research Institute, Inc. NIA MyMexus, Inc. Denership 100.0000 Elevance Health, Inc. NO | | | | | | | | | | | | | | | | |
| 0.071 Elevance Health, Inc. 0.01156039 myREUS Holdings, Inc. DE NIA. ATH Holding Corpany, LLC. Oumership. 100.000 Elevance Health, Inc. NO. .0671 Elevance Health, Inc. 64-1801030 0001156039 myREUS Holdings, Inc. DE NIA. MyREUS Holdings, Inc. Ownership. 100.000 Elevance Health, Inc. NO. .0671 Elevance Health, Inc. 65-0541810 0001156039 myREUS WIPA, LLC NY NIA. MyReus, Inc. Ownership. 100.000 Elevance Health, Inc. NO. .0671 Elevance Health, Inc. 65-0541810 0001156039 myREUS WIPA, LLC NY NIA. MyReus, Inc. Ownership. 100.000 Elevance Health, Inc. NO. .0671 Elevance Health, Inc. 63-0802028 0001156039 Nast Const Government Services, Inc. INI. NIA MyREUS Holdings, Inc. NO. Elevance Health, Inc. NO. .0671 Elevance Health, Inc. 63-0802028 0001156039 Nast Federal Government Services, Inc. INI. NIA Federal Government Servi | | | | | | | | MSO of Puerto Rico, LLC | | | | | | | | |
| 0.071 Elevance Health, Inc. 84-401030 0001156039 myKEUS Management, Inc. DE. N.I.A. myKEUS hiddings, Inc. Ownership. 100.000 Elevance Health, Inc. N.O. .0671 Elevance Health, Inc. 81-401030 0001156039 myKEUS NY IPA, LLC N.N. N.N. MyKeus, Inc. Ownership. 100.000 Elevance Health, Inc. N.O. .0671 Elevance Health, Inc. 47-4671638 0001156039 MyKeus, Inc. Ownership. 100.000 Elevance Health, Inc. NO. .0671 Elevance Health, Inc. 83-060228 0001156039 National Government Services, Inc. .N.N. MyKeus, Inc. Ownership. 100.000 Elevance Health, Inc. .NO. .0671 Elevance Health, Inc. 04-39599 0001156039 National Government Services, Inc. .N.N. NA Federal Government Services, Inc. .NO. | | | | | | | | | | | | | | | | |
| | | | | | | | | | DE | | myNEXUS Holdings Inc | | | | | |
| 0671 Elevance Health, Inc. 85-0541810 0001156039 mylEXUS NV IPA, LLC NV NIA Mylexus, Inc. Ownership 100.000 Elevance Health, Inc. NO. 0671 Elevance Health, Inc. 47-4671638 0001156039 Mylexus, Inc. Ownership 100.000 Elevance Health, Inc. NO. 0671 Elevance Health, Inc. 35-1840597 0001156039 National Government Services, Inc. INA ATH Holding Company, LLC Ownership 100.000 Elevance Health, Inc. NO. 0671 Elevance Health, Inc. 35-1840597 00001156039 National Government Services, Inc. INA NIA Helding Company, LLC Ownership 100.000 Elevance Health, Inc. NO. 0671 Elevance Health, Inc. 04-2919509 0001156039 New England Research Institute, Inc. INA NIA Heldral Government Solutions, LLC Ownership 100.000 Elevance Health, Inc. NO. 0671 Elevance Health, Inc. 125259 0001156039 Optimus Healthcare, Inc. N. NA AdeEHGROUP Corporation | | | | | | | | | | | | | | | | |
| 1 Elevance Health, Inc. 47-4671638 0001156039 M/kexus, Inc. | | | | | | | | | | | | | | | | |
| .0671 Elevance Health, Inc. 83-0892028 0001156039 Nash Holding Company, LLC .0E NIA. ATH Holding Company, LLC 0umership. 100.000 Elevance Health, Inc. NO. .0671 Elevance Haalth, Inc. 33-1840567 00001156039 Net Ional Government Services, Inc. .N. NNA. Federal GovernmentS, LC Ownership. .100.000 Elevance Health, Inc. .NO. .0671 Elevance Haalth, Inc. 81-5476630 0001156039 Net England Research Institute, Inc. .NA. Halt Core, Inc. .NA. NA Halt Core, Inc. .NO. .NO. .0671 Elevance Haalth, Inc. 1225 20-1336412 0001156039 .OPTIONS Health Care, Inc. .NA. Halt Care, Inc. .NO. .NO. .NO. .NO. .NO. .NO. .NO. .NO. .NO. .NO. .NO. .NO. | | | | | | | | | | | myNEXUS Management Inc | | | | | |
| .0671 Elevance Health, Inc. .35-1840597 .0001156039 National Government Services, Inc. .IN NIA Federal Government Solutions, LLC. Ownership. .100.000 Elevance Health, Inc. .N0 .0671 Elevance Health, Inc. .04-2919509 .0001156039 Nes England Research Institute, Inc. .NA Health Core, Inc. .0mership. .100.000 Elevance Health, Inc. .NO .0671 Elevance Health, Inc. .12259 .001156039 .0001156039 .001156039 .0001156039 .0001156039 .0001156039 .0001156039 .0001156039 .0001156039 .0001156039 .0001156039 .0001156039 .0001156039 .0001156039 .0001156039 .0001156039 .0001156039 .0001156039 .0001156039 .0001156039 .00115603 | | | | | | | | | | | | | | | | |
| | | | | | | | | | | | | | | | | |
| 0671 Elevance Health, Inc. 81-5476630 0001156039 00001156039 0001156039 <t< td=""><td></td><td></td><td></td><td></td><td></td><td></td><td>•••••</td><td></td><td></td><td></td><td></td><td></td><td></td><td></td><td></td><td></td></t<> | | | | | | | ••••• | | | | | | | | | |
| .0671 Elevance Health, Inc. .12259 20-1336412 .0001156039 .0ptimum Healthcare, Inc. .FL IA AMERIGROUP Corporation .0wnership .100.000 Elevance Health, Inc. .NO .0671 Elevance Health, Inc. .54-1826967 .0001156039 .0PTIONS Health Care, Inc. .DE .NIA Beacon Health Options, Inc. .0wnership .100.000 Elevance Health, Inc. .NO .0671 Elevance Health, Inc. .95-4249368 .0001156039 .Park Square Holdings, Inc. .CA .NIA WellPoint California Services, Inc. .0wnership .100.000 Elevance Health, Inc. .NO .0671 Elevance Health, Inc. .95-4249363 .0001156039 .Park Square I, Inc. .CA .NIA WellPoint California Services, Inc. .0wnership .100.000 Elevance Health, Inc. .NO .0671 Elevance Health, Inc. .95-4346345 .0001156039 .Park Square I, Inc. .CA .NIA WellPoint California Services, Inc. .0wnership .100.000 Elevance Health, Inc. .NO .0671 Elevance Health, Inc. .27-1991 | | | | | | | | | | | | | | | | |
| .0671 Elevance Health, Inc. .04 .0539 .001156039 .001001156039 .001001156039 .001000 | | | | | | | | | | | | | | | | |
| | | | | | | | | | | | | | | | | |
| .0671 Elevance Health, Inc. .0001156039 Park Square I, Inc. .CA. NIA WellPoint California Services, Inc. Ownership .100.000 Elevance Health, Inc. .N0. .0671 Elevance Health, Inc. .95-4249345 .0001156039 Park Square II, Inc. .CA. NIA WellPoint California Services, Inc. Ownership. .100.000 Elevance Health, Inc. .N0. .0671 Elevance Health, Inc. .27-1991772 .0001156039 Pasteur Medical Bird Road, LLC .FL. NIA Highland Acquisition Holdings, LC Ownership. .100.000 Elevance Health, Inc. .N0. .0671 Elevance Health, Inc. .20-2749389 .0001156039 Pasteur Medical Center, LLC .DE NIA Highland Acquisition Holdings, LLC Ownership. .100.000 Elevance Health, Inc. .N0. .0671 Elevance Health, Inc. .27-1366915 .0001156039 Pasteur Medical Center, LLC .DE NIA Highland Acquisition Holdings, LLC Ownership. .100.000 Elevance Health, Inc. .N0. .0671 Elevance Health, Inc. .20-o610128 .0001 | | | | | | | | | | | | | | | | |
| | | | | | | | | | | | | | | | | |
| 0671 Elevance Health, Inc. 27-1991772 0001156039 Pasteur Medical Bird Road, LLC FL NIA Highland Acquisition Holdings, LLC Ownership. 100.000 Elevance Health, Inc. NO 0671 Elevance Health, Inc. 20-2749389 0001156039 Pasteur Medical Center, LLC DE NIA Highland Acquisition Holdings, LLC Ownership. 100.000 Elevance Health, Inc. NO 0671 Elevance Health, Inc. 27-3696175 0001156039 Pasteur Medical Grup, LLC NL Highland Acquisition Holdings, LLC Ownership. 100.000 Elevance Health, Inc. NO 0671 Elevance Health, Inc. 27-3669128 0001156039 Pasteur Medical Grup, LLC NL Highland Acquisition Holdings, LLC Ownership. 100.000 Elevance Health, Inc. NO 0671 Elevance Health, Inc. 37-1668303 0001156039 Pasteur Medical Grup, LLC NL Highland Acquisition Holdings, LLC Ownership. 100.000 Elevance Health, Inc. NO 0671 Elevance Health, Inc. 37-1668303 0001156039 < | | | | 33-4300221 | | | •••••• | | | | | | | | | |
| | | | | | | | ••••• | | | | | | | | | |
| | | | | | | | | | | | | | | | | |
| | | | | | | | | | | | | | | | | |
| | | | | | | | | | | | | | | | | |
| | | | | | | | | | | | | | | | | |
| D671 | | | | | | | | | | | | | | | | |
| | Ø671 | Elevance Health, Inc. | | 47-3464152 | | 0001156039 | | Pasteur Medical Kendall, LLC | FL | NIA | Highland Acquisition Holdings, LLC | Uwnership | 100.000 | Elevance Health, Inc. | N0 | |

| | <u>^</u> | • | г <u>,</u> г | - 1 | • | - | <u>^</u> | • | 4.0 | | 10 | 10 | | 1 4- | |
|-------|-----------------------|---------|--------------|---------|------------|--------------------|--|---------|-----------|------------------------------------|---|---------|-----------------------|----------|------|
| 1 | 2 | 3 | 4 | 5 | 6 | 7 | 8 | 9 | 10 | 11 | 12 | 13 | 14 | 15 | 16 |
| | | | | | | | | | | | Туре | lf | | | |
| | | | | | | | | | | | | | | | |
| | | | | | | | | | | | of Control | Control | | | |
| | | | | | | | | | | | (Ownership, | is | | ls an | |
| | | | | | | | | | D. L. C | | | - | | | |
| | | | | | | Name of Securities | | | Relation- | | Board, | Owner- | | SCA | |
| | | | | | | Exchange | | Domi- | ship | | Management, | ship | | Filing | |
| | | NIALO | | | | | Number | - | | | | | | | |
| | | NAIC | | | | if Publicly Traded | Names of | ciliary | to | | Attorney-in-Fact, | Provide | | Re- | |
| Group | | Company | ID | Federal | | (U.S. or | Parent, Subsidiaries | Loca- | Reporting | Directly Controlled by | Influence, | Percen- | Ultimate Controlling | quired? | |
| Code | Group Name | Code | Number | RSSD | CIK | International) | Or Affiliates | tion | Entity | (Name of Entity/Person) | Other) | tage | Entity(ies)/Person(s) | (Yes/No) | * |
| | | Code | | K99D | - | international) | | | | | | | | 1 | / |
| 0671 | Elevance Health. Inc. | | 27-2810478 | | 0001156039 | | Pasteur Medical Management, LLC | FL | NIA | Highland Acquisition Holdings, LLC | Ownership | 100.000 | Elevance Health, Inc. | NO. | |
| | Elevance Health, Inc. | | 33-1217936 | | 0001156039 | | Pasteur Medical Miami Gardens, LLC | FL | NIA | Highland Acquisition Holdings, LLC | Ownership. | 100.000 | Elevance Health, Inc. | NO. | |
| | | | | | | | | I L | | | | | | | |
| | Elevance Health, Inc. | | 27-2651017 | | 0001156039 | | Pasteur Medical North Miami Beach, LLC | FL | NIA | Highland Acquisition Holdings, LLC | Ownership | | Elevance Health, Inc | N0 | |
| 0671 | Elevance Health. Inc. | | 26-0813665 | | 0001156039 | | Pasteur Medical Partners, LLC | FL | NIA | Highland Acquisition Holdings, LLC | Ownership | | Elevance Health, Inc. | NO | |
| 0671 | Elevance Health, Inc. | | 66-0693134 | | 0001156039 | | PHM Healthcare Solutions. Inc. | PR | NIA | Physician Group Practices, LLC | Ownership | 100.000 | Elevance Health, Inc. | NO | |
| | | | | | | | | | | | | | | | |
| | Elevance Health, Inc | | 66-0864220 | | 0001156039 | | PHM IntraHospital Physician Group, LLC | PR | NIA | PHM MultiSalud, LLC | Ownership | | Elevance Health, Inc | N0 | |
| 0671 | Elevance Health, Inc. | | 66-0811976 | | 0001156039 | | PHM Multidisciplinary Clinic Aguadilla LLC | PR | NIA | PHM MultiDisciplinary Clinic, LLC | Ownership | | Elevance Health, Inc. | NO | |
| 0671 | Elevance Health, Inc. | | 66-0812014 | | 0001156039 | | PHM Multidisciplinary Clinic Arecibo LLC | PR | NIA | PHM MultiDisciplinary Clinic, LLC | Ownership. | 100.000 | Elevance Health, Inc. | NO | |
| | | | | | | | | | | | | 100.000 | | N0 | |
| | Elevance Health, Inc | | 66-0925853 | | 0001156039 | | PHM Multidisciplinary Clinic Cabo Rojo LLC | PR | NIA | PHM MultiDisciplinary Clinic, LLC | Ownership | | Elevance Health, Inc | | |
| | Elevance Health, Inc. | | 66-0764408 | | 0001156039 | | PHM Multidisciplinary Clinic Guayama LLC | PR | NIA | PHM MultiDisciplinary Clinic, LLC | Ownership | | Elevance Health, Inc. | NO | |
| 0671 | Elevance Health, Inc. | | 66-0949111 | | 0001156039 | | PHM Multidisciplinary Clinic Maunabo LLC | PR | NIA | PHM MultiDisciplinary Clinic, LLC | Ownership | 100,000 | Elevance Health, Inc. | NO | |
| | | | | | | | | | | | Ownership | | Elevance Health, Inc. | N0 | |
| | Elevance Health, Inc | | 66-0859950 | | 0001156039 | | PHM MultiDisciplinary Clinic, LLC | PR | NIA | PHM MultiSalud, LLC | | | | | |
| 0671 | Elevance Health, Inc. | | 66-0867882 | | 0001156039 | | PHM MultiSalud, LLC | PR | NIA | Physician Group Practices, LLC | Ownership | | Elevance Health, Inc. | NO | |
| | Elevance Health, Inc. | | 66-0864171 | | 0001156039 | | PHM Specialty Network, LLC | PR | NIA | PHM MultiSalud. LLC | Ownership | 100.000 | Elevance Health, Inc. | NO | |
| | | •••••• | | | | | | | | | | | | | |
| | Elevance Health, Inc | | 66-0960976 | | 0001156039 | | Physician Group Practices, LLC | PR | NIA | IPA Holdings, LLC | Ownership | | Elevance Health, Inc | NO | |
| 0671 | Elevance Health, Inc. | | 66-0592131 | | 0001156039 | | PMC Medicare Choice, LLC | PR | IA | MMM Holdings, LLC | Ownership. | | Elevance Health, Inc. | NO | |
| 0671 | Elevance Health. Inc. | | 56-2396739 | | 0001156039 | | Resolution Health, Inc. | DE | NIA | Anthem Southeast, Inc | Ownership. | | Elevance Health, Inc. | NO | |
| | | | 47-0851593 | | 0001156039 | | | | | | | | | | |
| 0671 | Elevance Health, Inc | | 47-0851593 | | 0001156039 | | RightCHOICE Managed Care, Inc | DE | NIA | Anthem Holding Corp | Ownership | | Elevance Health, Inc | N0 | |
| | | | | | | | Rocky Mountain Hospital and Medical Service, | | | | | | | | |
| | Elevance Health, Inc. | 11011 | 84-0747736 | | 0001156039 | | Inc. | CO | IA | ATH Holding Company, LLC | Ownership. | 100.000 | Elevance Health, Inc. | NO | |
| | | | | | | | | | | | | | | N0 | |
| | Elevance Health, Inc | | 20-0473316 | | 0001156039 | | SellCore, Inc | DE | NIA | Elevance Health, Inc | Ownership | | Elevance Health, Inc | | |
| 0671 | Elevance Health, Inc. | 13726 | 27-0945036 | | 0001156039 | | Simply Healthcare Plans, Inc. | FL | IA | AMERIGROUP Corporation | Ownership | | Elevance Health, Inc. | NO | |
| 0671 | Elevance Health, Inc. | | 55-0712302 | | 0001156039 | | Southeast Services. Inc. | VA | NIA | Anthem Southeast, Inc. | Ownership. | | Elevance Health, Inc. | NO | |
| | | | 45-4071004 | | 0001156039 | | | IN | NIA | UNICARE Specialty Services, Inc. | Ownership | | Elevance Health, Inc. | NO | |
| | Elevance Health, Inc | | 45-407 1004 | | 0001106039 | | State Sponsored Services, Inc | IN | NIA | UNICARE Speciality Services, Inc. | Ownersnip | | Elevance Health, Inc. | NU | |
| | | | | | | | The Elevance Health Companies of California, | | | | | | | | |
| 0671 | Elevance Health, Inc. | | 45-5443372 | | 0001156039 | | Inc. | CA | NIA | ATH Holding Company, LLC | Ownership | 100.000 | Elevance Health, Inc. | NO | |
| | Elevance Health, Inc. | | 35-1835818 | | 0001156039 | | The Elevance Health Companies. Inc. | IN | NIA | ATH Holding Company, LLC | Ownership | 100.000 | Elevance Health, Inc. | N0 | |
| | | | 30-1830818 | | | | | | | AIH Holding Company, LLC | | | | | |
| 0671 | Elevance Health, Inc. | | | | 0001156039 | | TriaDD NY, LLC dba MyCompass | NY | NIA | Alliance Care Management, LLC | Ownership | | Elevance Health, Inc. | N0 | 0113 |
| 0671 | Elevance Health, Inc. | | 43-1967924 | | 0001156039 | | TrustSolutions. LLC | WI | NIA | Federal Government Solutions, LLC | Ownership | 100.000 | Elevance Health, Inc. | NO | |
| | Elevance Health, Inc. | 11810 | 84-1620480 | | 0001156039 | | UNICARE Health Plan of West Virginia. Inc. | WV | IA | UNICARE National Services. Inc. | Ownership | 100.000 | Elevance Health. Inc. | NO | |
| | | | | | | | | | | | | | | | |
| 0671 | Elevance Health, Inc. | | 36-3899137 | | 0001156039 | | UNICARE III inois Services, Inc. | IL | NIA | UNICARE National Services, Inc. | Ownership | | Elevance Health, Inc. | NO | |
| 0671 | Elevance Health, Inc. | | 52-0913817 | | 0001156039 | | UNICARE Life & Health Insurance Company | IN | IA | UNICARE National Services. Inc. | Ownership | 100.000 | Elevance Health, Inc. | NO | |
| | Elevance Health, Inc. | | 95-4635507 | | 0001156039 | | UNICARE National Services, Inc. | | NIA | Anthem Holding Corp. | Ownership | 100.000 | Elevance Health, Inc. | N0 | 1 |
| | | | | | | | | | | | | | | | |
| | Elevance Health, Inc. | | 77-0494551 | | 0001156039 | | UNICARE Specialty Services, Inc | DE | NIA | Anthem Holding Corp | Ownership | | Elevance Health, Inc | N0 | |
| 0671 | Elevance Health, Inc. | | 45-4238555 | | 0001156039 | | ValueOptions Federal Services, Inc. | VA | NIA | Beacon Health Options, Inc. | Ownership. | 100.000 | Elevance Health, Inc. | NO | J |
| | Elevance Health, Inc. | | 46-2053405 | | 0001156039 | | ValueOptions of New Jersey, Inc. | NJ | IA | Beacon Health Options, Inc. | Ownership | 100.000 | Elevance Health, Inc. | NO | |
| | | | | | | | | | | | • · · · · · · · · · · · · · · · · · · · | | | | 1 |
| | Elevance Health, Inc | 95799 | 75-2749263 | | 0001156039 | | ValueOptions of Texas, Inc | ТХ | IA | Beacon Health Options, Inc | Ownership | | Elevance Health, Inc | N0 | |
| 0671 | Elevance Health, Inc. | | 66-0865037 | | 0001156039 | | VITA CARE, LLC | PR | NIA | MSO Holdings, LLC | Ownership | | Elevance Health, Inc. | NO | J I. |
| | Elevance Health, Inc. | | 20-0660563 | | 0001156039 | | WellMax Health Medical Centers, LLC | FL | | Delivery Network, LLC | Ownership. | 100.000 | Elevance Health. Inc. | NO | |
| | | | | | | ••••• | | | | | | | | | 1 |
| | Elevance Health, Inc | | 20-0660644 | | 0001156039 | | WellMax Health Physicians Network, LLC | FL | NIA | Delivery Network, LLC | Ownership | | Elevance Health, Inc | NO | |
| 0671 | Elevance Health, Inc. | | 20-4405193 | | 0001156039 | | WellPoint Acquisition, LLC | IN | NIA | Elevance Health, Inc. | Ownership. | | Elevance Health, Inc. | NO | I |
| | Elevance Health, Inc. | | 95-4640531 | | 0001156039 | | WellPoint California Services, Inc. | DE | NIA | Anthem Holding Corp. | Ownership | | Elevance Health, Inc. | NO | |
| | | | | | | | | | | | | | | | [] |
| | Elevance Health, Inc | | 95-4657170 | | 0001156039 | | WellPoint Dental Services, Inc | DE | NIA | UNICARE Specialty Services, Inc | Ownership | | Elevance Health, Inc | N0 | |
| 0671 | Elevance Health, Inc | | 81-2874917 | | 0001156039 | | WellPoint Health Solutions, Inc | DE | NIA | Federal Government Solutions, LLC | Ownership | | Elevance Health, Inc. | NO | |
| | Elevance Health, Inc. | | 20-3620996 | | 0001156039 | | WellPoint Holding Corp | DE | NIA | Elevance Health, Inc. | Ownership | 100.000 | Elevance Health, Inc. | NO | |
| | Liotanoo noartii, mo. | •••••• | 20 0020330 | | | | | ···· PL | | Liovanoc noartii, mo. | omorantp | | | | |
| | | | | | | | WellPoint Information Technology Services, | 1 | | | 1 | | 1 | 1 | |
| 0671 | Elevance Health, Inc. | | 45-2736438 | | 0001156039 | | Inc | CA | NIA | Blue Cross of California | Ownership | | Elevance Health, Inc. | NO | |
| | Elevance Health, Inc. | | 36-4595641 | | 0001156039 | | WellPoint Insurance Services, Inc. | HI | NIA | Elevance Health. Inc. | Ownership | 100 000 | Elevance Health, Inc. | NO. | |
| | | | | | | | | | | | • | | | | |
| | Elevance Health, Inc | | 47-2546820 | | 0001156039 | | WellPoint Military Care Corporation | IN | NIA | Federal Government Solutions, LLC | Ownership | | Elevance Health, Inc | N0 | |
| 0671 | Elevance Health, Inc | | 47-5569628 | | 0001156039 | | Wisconsin Collaborative Insurance Company | WI | IA | Crossroads Acquisition Corp. | Ownership | | Elevance Health, Inc. | NO | I |
| | Elevance Health, Inc. | | 47-3025203 | | 0001156039 | | ZipDrug Inc. | DE | NIA | IngenioRx. Inc. | Ownership | 100.000 | Elevance Health, Inc. | NO | |
| | Eroranoo noartin, mo. | | | | | | Lipbing inv. | | | 11gon on, 110. | omioronitp | | Liovanoo noartii, mo. | | 1 |
| | | | | | | | | I | | <u> </u> | | | | | |
| | | | | | | | | | | | | | | | |

| Asterisk | Explanation |
|----------|---|
| 0100 | Insurer is deemed to be an insurance affiliate in column 10 and has an NAIC Company Code in column 3. However, it does not file an NAIC statutory statement because it is regulated by the New York State Department of Health. |
| 0101 | Insurer is deemed to be an insurance affiliate in column 10, but does not have an NAIC Company Code in column 3 because it is regulated by the California Department of Managed Health Care. |
| 0102 | CCHA, LLC is a joint venture 50% owned by Anthem Partnership Holding Company, LLC and 50% owned by Colorado Community Health Alliance, LLC, a non-affiliate. |
| 0103 | Owned 77% by Centros Medicos Unidos del Oeste, LLC, 13% by Asociacion de Medicos del Oeste, Inc. (a non-affiliate) and 10% by Doctores Asociados del Noroeste, Inc. (a non-affiliate). |
| 0104 | Community Care Health Plan of Louisiana, Inc. is a joint venture 75% owned by Anthem Partnership Holding Company, LLC and 25% owned by Louisiana Health Service & Indemnity Company d/b/a Blue Cross and Blue Shield of Louisiana (a non-affiliate). |
| 0105 | ANH Health, LLC is a joint venture 50% owned by Anthem Partnership Holding Company, LLC and 50% by MaineHealth, a non-affiliate. |
| 0106 | Legato Health Technologies Philippines, Inc. was incorporated under with the Republic of the Philippines, and is 100% owned by Legato Holdings I, Inc. an Indiana corporation. |
| 0107 | Momentum Health Partners, LLC is a joint venture 50% owned by Anthem Partnership Holding Company, LLC and 50% owned by Blue Cross and Blue Shield of North Carolina, a non-affiliate. |
| 0108 | GR Health Solutions, LLC is a joint venture 50% owned by Anthem Partnership Holding Company, LLC and 50% owned by Independence Blue Cross, LLC, a non-affiliate. |
| 0109 | Owned 50% by Centro Medicina Familiar del Norte, LLC and 50% by ACO del Norte, LLC, a non-affiliated entity. |
| 0110 | North Florida Behavioral Health Partners, Inc. is 50% owned by Beacon Health Options, Inc. and 50% owned by North Florida Behavioral Health Network, Inc. (non-affiliate) |
| 0111 | 83.33% owned by unaffiliated investors |
| 0112 | Community Care Health Plan of Nebraska, Inc. is a joint venture 95% owned by Anthem Partnership Holding Company, LLC and 5% owned by Blue Cross and Blue Shield of Nebraska, a non-affiliate. |
| 0113 | . TriaDD NY, LLC dba MyCompass (NY) is owned 25% by Alliance Care Management, LLC and 75% by non-affiliates. |
| 0114 | Community Care Health Plan of Kansas, Inc. is a joint venture 90% owned by Anthem Partnership Holding Company, LLC, 5% owned by Blue Cross and Blue Shield of Kansas (a non-affiliate), and 5% owned by Blue Cross and Blue Shield of Kansas City, a non-affiliate. |
| 0115 | APC Passe, LLC is 49% owned by Anthem Partnership Holding Company, LLC and 51% owned by the Arkansas Provider Coalition, LLC, which is not affiliated with Anthem, Inc. |
| | |

SUPPLEMENTAL EXHIBITS AND SCHEDULES INTERROGATORIES

The following supplemental reports are required to be filed as part of your statement filing. However, in the event that your company does not transact the type of business for which the special report must be filed, your response of NO to the specific interrogatory will be accepted in lieu of filing a "NONE" report and a bar code will be printed below. If the supplement is required of your company but is not being filed for whatever reason enter SEE EXPLANATION and provide an explanation following the interrogatory questions.

| | | Response |
|----|---|----------|
| 1. | - Will the Medicare Part D Coverage Supplement be filed with the state of domicile and the NAIC with this statement? | NO |
| 2. | AUGUST FILING Will the regulator-only (non-public) Communication of Internal Control Related Matters Noted in Audit be filed with the state of domicile and electronically with the NAIC (as a regulator-only non-public document) by August 1? The response for 1st and 3rd quarters should be N/A. A NO response resulting with a bar code is only appropriate in the 2nd quarter. | YES |
| | Explanation: | |
| 1. | | |

Bar Code:

1. Medicare Part D Coverage Supplement [Document Identifier 365]

STATEMENT AS OF JUNE 30, 2022 OF THE Amerigroup Iowa, Inc. OVERFLOW PAGE FOR WRITE-INS

| Addition | al Write-ins for Assets Line 11 | | | | | |
|----------|---|--------|------------------------|---------------------|-----------------|--|
| | | | Current Statement Date | | | |
| | | 1 | 2 | 3 | | |
| | | | | Net Admitted Assets | Prior Year Net | |
| | | Assets | Nonadmitted Assets | (Cols. 1 - 2) | Admitted Assets | |
| 1104. | | | | 0 | | |
| 1197. | Summary of remaining write-ins for Line 11 from overflow page | 0 | 0 | 0 | 0 | |

Additional Write-ins for Statement of Revenue and Expenses Line 6

| | | | nt Year Date | Prior Year To Date | Prior Year Ended December 31 |
|-------|--|-----------|-----------------|-----------------------|---------------------------------|
| | | 1 | 2 | 3 | 4 |
| | | Uncovered | Total | Total | Total |
| 0604. | | XXX | | | |
| 0697. | Summary of remaining write-ins for Line 6 from overflow page | XXX | 0 | 0 | 0 |

SCHEDULE A - VERIFICATION Real Estate

| | | 1 | 0 |
|-----|--|--------------|-------------------------|
| | | 1 | D: X ² = 1 1 |
| | | | Prior Year Ended |
| | | Year to Date | December 31 |
| 1. | Book/adjusted carrying value, December 31 of prior year | | |
| 2. | Cost of acquired: | | |
| | 2.1 Actual cost at time of acquisition | | |
| | 2.2 Additional investment made after acquisition | | |
| 3. | Current year change in encumbrances | | |
| 4. | Total gain (loss) on disposals | | |
| 5. | Deduct amounts received on disposals | | |
| 6. | Total foreign exchange change in book/adjusted arying and an | | |
| 7. | Deduct current year's other than temporary impairment recognized | | |
| 8. | Deduct current year's depreciation | | |
| 9. | Book/adjusted carrying value at the end of current period (Lines 1+2+3+4-5+6-7-8) | | |
| 10. | Deduct total nonadmitted amounts | | |
| 11. | Statement value at end of current period (Line 9 minus Line 10) | | |

SCHEDULE B - VERIFICATION

| | | 1 | 2 |
|-----|--|--------------|------------------|
| | | | Prior Year Ended |
| | | Year to Date | December 31 |
| 1. | Book value/recorded investment excluding accrued interest, December 31 of prior year | | |
| 2. | Cost of acquired: | | |
| | 2.1 Actual cost at time of acquisition | | |
| | 2.2 Additional investment made after acquisition | | |
| 3. | Capitalized deferred interest and other | | |
| 4. | Accrual of discount | | |
| 5. | Unrealized valuation increase (decrease) | | |
| 6. | Total gain (loss) on disposals | | |
| 7. | Deduct amounts received on disposals | | |
| 8. | Deduct amortization of premium and mortgage in est premand wamitmen est and the mitmen es | | |
| 9. | Total foreign exchange change in book value/recursed investment excession of a strain st | | |
| 10. | Deduct current year's other than temporary impairment recognized | | |
| 11. | Book value/recorded investment excluding accrued interest at end of current period (Lines 1+2+3+4+5+6-7-8+9-10) | | |
| 12. | Total valuation allowance | | |
| 13. | Subtotal (Line 11 plus Line 12) | | |
| 14. | Deduct total nonadmitted amounts | | |
| 15. | Statement value at end of current period (Line 13 minus Line 14) | | |

SCHEDULE BA - VERIFICATION

| | Other Long-Term Invested Assets | 1 | 2 |
|-----|--|--------------|------------------|
| | | | Prior Year Ended |
| | | Year to Date | December 31 |
| 1. | Book/adjusted carrying value, December 31 of prior year | | |
| 2. | Cost of acquired: | | |
| | 2.1 Actual cost at time of acquisition | | |
| | 2.2 Additional investment made after acquisition | | |
| 3. | Capitalized deferred interest and other | | |
| 4. | Accrual of discount | | |
| 5. | Unrealized valuation increase (decrease) | | |
| 6. | Total gain (loss) on disposals | | |
| 7. | Deduct amounts received on disposals | | |
| 8. | Deduct amortization of premium and depreciation | | |
| 9. | Total foreign exchange change in book/adjusted carrying value | | |
| 10. | Deduct current year's other than temporary impairment recognized | | |
| 11. | Book/adjusted carrying value at end of current period (Lines 1+2+3+4+5+6-7-8+9-10) | | |
| 12. | Deduct total nonadmitted amounts | | |
| 13. | Statement value at end of current period (Line 11 minus Line 12) | | |

SCHEDULE D - VERIFICATION

Bonds and Stocks

| | | 1 | 2 |
|-----|---|----------------|------------------|
| | | | Prior Year Ended |
| | | Year to Date | December 31 |
| 1. | Book/adjusted carrying value of bonds and stocks, December 31 of prior year | | |
| 2. | Cost of bonds and stocks acquired | | |
| 3. | Accrual of discount | | 1,345,406 |
| 4. | Unrealized valuation increase (decrease) | (243,856) | |
| 5. | Total gain (loss) on disposals | (25, 142, 829) | (982,576) |
| 6. | Deduct consideration for bonds and stocks disposed of | | |
| 7. | Deduct amortization of premium | | |
| 8. | Total foreign exchange change in book/adjusted carrying value | 0 | |
| 9. | Deduct current year's other than temporary impairment recognized | 0 | |
| 10. | Total investment income recognized as a result of prepayment penalties and/or acceleration fees | | 1,639,746 |
| 11. | Book/adjusted carrying value at end of current period (Lines 1+2+3+4+5-6-7+8-9+10) | | |
| 12. | Deduct total nonadmitted amounts | | |
| 13. | Statement value at end of current period (Line 11 minus Line 12) | 761,212,052 | 772,488,577 |

SCHEDULE D - PART 1B

Showing the Acquisitions, Dispositions and Non-Trading Activity During the Current Quarter for all Bonds and Preferred Stock by NAIC Designation

| | 1 | 2 | 3 | 4 | 5 | 6 | 7 | 8 |
|-------------------------------------|-----------------------------|------------------------|------------------------|--------------------------------|--------------------------|--------------------------|--------------------------|-------------------------------|
| | Book/Adjusted | • • • • • | D | | Book/Adjusted | Book/Adjusted | Book/Adjusted | Book/Adjusted |
| | Carrying Value Beginning | Acquisitions During | Dispositions During | Non-Trading Activity During | Carrying Value End of | Carrying Value End of | Carrying Value End of | Carrying Value December 31 |
| NAIC Designation | of Current Quarter | Current Quarter | Current Quarter | Current Quarter | First Quarter | Second Quarter | Third Quarter | Prior Year |
| | | | | | | | | |
| | | | | | | | | |
| BONDS | | | | | | | | |
| | | | | | | | | |
| | | | | | | | | |
| | | | | (18,245,608) | | | 0 | |
| 1. NAIC 1 (a) | | | , , | | | | 0 | |
| 2. NAIC 2 (a) | | | | | | | 0 | |
| 3. NAIC 3 (a) | | 0 | 0 | (79,240) | 1,101,560 | 1,022,320 | 0 | 1, 169, 765 |
| 4. NAIC 4 (a) | | 0 | 0 | 0 | 0 | 0 | 0 | |
| 5. NAIC 5 (a) | 0 | 0 | 0 | 0 | 0 | 0 | 0 | |
| 6. NAIC 6 (a) | 0 | 0 | 0 | 0 | 0 | 0 | 0 | |
| 7. Total Bonds | 747,261,127 | 587,119,800 | 548,809,832 | (23,911,108) | 747,261,127 | 761,659,987 | 0 | 772,488,577 |
| | | | | | | | | |
| | | | | | | | | |
| PREFERRED STOCK | | | | | | | | |
| | | | | | | | | |
| | | | | | | | | |
| 8. NAIC 1 | 0 | 0 | 0 | 0 | 0 | 0 | 0 | 0 |
| 9. NAIC 2 | | 0 | 0 | 0 | | 0 | 0 | 0 |
| | 0 | 0 | 0 | 0 | 0 | 0 | 0 | 0 |
| 10. NAIC 3 | | | 0 | | 0 | 0 | 0 | 0 |
| 11. NAIC 4 | | 0 | 0 | 0 | 0 | 0 | 0 | 0 |
| 12. NAIC 5 | 0 | 0 | 0 | 0 | 0 | 0 | 0 | 0 |
| 13. NAIC 6 | 0 | 0 | 0 | 0 | 0 | 0 | 0 | 0 |
| 14. Total Preferred Stock | | 0 | 0 | 0 | 0 | 0 | 0 | 0 |
| 15. Total Bonds and Preferred Stock | 747,261,127 | 587,119,800 | 548,809,832 | (23,911,108) | 747,261,127 | 761,659,987 | 0 | 772,488,577 |

(a) Book/Adjusted Carrying Value column for the end of the current reporting period includes the following amount of short-term and cash equivalent bonds by NAIC designation:

SCHEDULE DA - PART 1

| | Short-Te | erm Investments | | | |
|-------------------|---------------------------------|-----------------|-------------|------------------------------------|--|
| | 1 | 2 | 3 | 4 | 5 |
| | Book/Adjusted Carrying Value | Par Value | Actual Cost | Interest Collected Year-to-Date | Paid for Accrued Interest Year-to-Date |
| 7709999999 Totals | 1,201,534 | XXX | 1,205,773 | 0 | 3,292 |

SCHEDULE DA - VERIFICATION Short-Term Investments

| | | 1 | 2 |
|-----|---|--------------|---------------------------------|
| | | Year To Date | Prior Year Ended December 31 |
| 1. | Book/adjusted carrying value, December 31 of prior year | 0 | |
| 2. | Cost of short-term investments acquired | 1,205,773 | |
| 3. | Accrual of discount | 0 | |
| 4. | Unrealized valuation increase (decrease) | 0 | |
| 5. | Total gain (loss) on disposals | 0 | |
| 6. | Deduct consideration received on disposals | 0 | |
| 7. | Deduct amortization of premium | | |
| 8. | Total foreign exchange change in book/adjusted carrying value | 0 | |
| 9. | Deduct current year's other than temporary impairment recognized | | |
| 10. | Book/adjusted carrying value at end of current period (Lines 1+2+3+4+5-6-7+8-9) | 1,201,534 | 0 |
| 11. | Deduct total nonadmitted amounts | 0 | |
| 12. | Statement value at end of current period (Line 10 minus Line 11) | 1,201,534 | 0 |

Schedule DB - Part A - Verification - Options, Caps, Floors, Collars, Swaps and Forwards **NONE**

Schedule DB - Part B - Verification - Futures Contracts **NONE**

Schedule DB - Part C - Section 1 - Replication (Synthetic Asset) Transactions (RSATs) Open **NONE**

Schedule DB-Part C-Section 2-Reconciliation of Replication (Synthetic Asset) Transactions Open **NONE**

Schedule DB - Verification - Book/Adjusted Carrying Value, Fair Value and Potential Exposure of Derivatives

ΝΟΝΕ

SCHEDULE E - PART 2 - VERIFICATION (Cash Equivalents)

| | (Cash Equivalents) | 1 | 2 |
|-----|---|---------------|---------------------------------|
| | | Year To Date | Prior Year Ended December 31 |
| 1. | Book/adjusted carrying value, December 31 of prior year | 0 | 0 |
| 2. | Cost of cash equivalents acquired | 1,588,000,000 | |
| 3. | Accrual of discount | 0 | |
| 4. | Unrealized valuation increase (decrease) | | |
| 5. | Total gain (loss) on disposals | | |
| 6. | Deduct consideration received on disposals | 1,408,997,001 | |
| 7. | Deduct amortization of premium | 0 | |
| 8. | Total foreign exchange change in book/adjusted carrying value | 0 | |
| 9. | Deduct current year's other than temporary impairment recognized | 0 | |
| 10. | Book/adjusted carrying value at end of current period (Lines 1+2+3+4+5-6-7+8-9) | | 0 |
| 11. | Deduct total nonadmitted amounts | 0 | |
| 12. | Statement value at end of current period (Line 10 minus Line 11) | 179,010,005 | 0 |

Schedule A - Part 2 - Real Estate Acquired and Additions Made

Schedule A - Part 3 - Real Estate Disposed NONE

Schedule B - Part 2 - Mortgage Loans Acquired and Additions Made NONE

Schedule B - Part 3 - Mortgage Loans Disposed, Transferred or Repaid NONE

Schedule BA - Part 2 - Other Long-Term Invested Assets Acquired and Additions Made NONE

Schedule BA - Part 3 - Other Long-Term Invested Assets Disposed, Transferred or Repaid

NONE

NONE

SCHEDULE D - PART 3

| | | | SHOW AIL | ong-Term Bonds and Stock Acquired During the Current Quarter. | | | | | |
|----------------------------|--|----------|--------------------------|---|--------------------|-------------|-------------|---------------------------|--|
| 1 | 2 | 3 | 4 | 5 | 6 | 7 | 8 | 9 | 10 NAIC Designation, NAIC |
| | | | | | Number of | | | Paid for Accrued | Designation Modifier and SVO Admini- |
| CUSIP Identification | Description | Foreign | Date Acquired | Name of Vendor | Shares of Stock | Actual Cost | Par Value | Interest and Dividends | strative Symbol |
| 36179W-2X-5 | GNMA POOL MA7990 4.000% 04/20/52 | | 04/27/2022 | Goldman Sachs & Co | | 1,755,577 | | | |
| 91282C-CS-8 | | | 05/31/2022 | BMO Capital Markets | | 3,570,523 | | | |
| 91282C-CV-1 | US TREASURY N B 1.125% 08/31/28 | | 06/17/2022 | Various | | | | | |
| 91282C-CZ-2 | US TREASURY N B 0.875% 09/30/26 | | 05/23/2022 | Various | | | | | |
| 91282C-DJ-7 | | | 05/04/2022 | NOMURA SECURITIES | | 8, 100, 082 | | | |
| 91282C-EE-7 | US TREASURY N B 2.375% 03/31/29 | | 06/30/2022 | WELLS FARGO SECURITIES | | | | | |
| 91282C-EF-4 | WI TREASURY SEC 2.375% 03/31/27 | | 04/21/2022 | Morgan Stanley | | | | | 1.A FE |
| 91282C-EP-2 | US TREASURY N B 2.875% 05/15/32 | | | Morgan Stanley | | | | | |
| | Subtotal - Bonds - U.S. Governments | | | | | 204,349,494 | 216,996,028 | 350, 396 | |
| 452153-DE-6 | ILLINOIS ST SERIES B 5.000% 03/01/25 | | 05/19/2022 | Citigroup Global Markets | | | | 0 | |
| 0509999999. | Subtotal - Bonds - U.S. States, Territories and Possessions | | | | | 1,553,970 | 1,500,000 | 0 | XXX |
| 169583-JC-6 | CHINO VLY CA UNIF SCH DIST SERIES C 0.000% 08/01/28 | | | Morgan Stanley | | | 200,000 | 0 | 1.D FE |
| 169583-JD-4 | CHINO VLY CA UNIF SCH DIST SERIES C 0.000% 08/01/29 | | | Morgan Stanley | | | | 0 | 1.D FE |
| 169583-JE-2 | CHINO VLY CA UNIF SCH DIST SERIES C 0.000% 08/01/30 | | 04/06/2022 | Morgan Stanley | | | | 0 | 1.D FE |
| 622690-NT-8 | MOUNT PLEASANT TX 2.250% 05/15/45 | | 04/07/2022 | Morgan Stanley | | | 2,485,000 | | 1.E FE |
| 86735P-AL-9 | SUNFLOWER CNTY MS CONSOL SCH D 4.000% 06/01/33 | | | Morgan Stanley | | | | 0 | 1.C FE |
| 980337-UN-7 | WOODSTOCK IL SERIES B 3.500% 01/01/40 | | 04/01/2022 | Morgan Stanley | | | 1,120,000 | 0 | 1.C FE |
| 0709999999. | Subtotal - Bonds - U.S. Political Subdivisions of States. Territories and Poss | sessions | | | | 5.186.523 | 6.080.000 | 22.676 | XXX |
| 115065-D7-6 | BROWARD CNTY FL SCH BRD COPS 5.000% 07/01/36 | | 05/11/2022 | Morgan Stanley | | 3,414,960 | 3, 100,000 | 0 | 1.E FE |
| 13032U-VS-4 | CALIFORNIA ST HLTH FACS FING A SERIES B 3.566% 11/01/36 | | | Stifel Nicolaus & Co | | | 1,325,000 | | 1.D FE |
| 25483V-ZQ-0 | DIST OF COLUMBIA REVENUE SERIES A 5.000% 02/28/30 | | | Norgan Stanley | | 2,661,676 | 2,430,000 | | 1.G FE |
| 3128MJ-2A-7 | FHLMC POOL G08768 4.500% 06/01/47 | | | BNP Capital Markets | | | | | 1.A |
| 3132DV-MA-0 | FHLMC POOL SD7553 3.000% 03/01/52 | | 04/27/2022 | Morgan Stanley | | 2,404,846 | 2,518,987 | | 1.A |
| 3133KM-MM-4 | . FHLMC POOL RA5764 2.000% 09/01/51 | | 05/31/2022 | NOMURA SECURITIES | | | | | 1.A |
| 3133KP-GB-8 | . FHLMC POOL RA7394 4.000% 05/01/52 | | 05/27/2022 | Keybanc Capital Markets Inc | | 4,034,418 | 4,007,493 | | 1.A |
| 3133KY-V7-1 | . FHLMC POOL RB5138 2.000% 12/01/41 | | 05/10/2022 | J P Morgan | | 2,243,374 | | | 1.A |
| 3140QE-BR-2 | . FNMA POOL CA6347 2.500% 07/01/50 | | 05/20/2022 | Goldman Sachs & Co | | | | | 1.A |
| 3140X6-JS-1 | . FNMA POOL FM2972 4.000% 12/01/44 | | 04/22/2022 | Morgan Stanley | | 4,455,175 | | | 1.A |
| 3140XF-A5-0 | . FNMA POOL FS0027 2.500% 11/01/51 | | 05/18/2022 | Credit Suisse | | 2, 165, 484 | | | 1.A |
| 3140XF-GA-3 | . FNMA POOL FS0192 2.500% 01/01/52 | | 05/03/2022 | TD Securities | | | | | 1.A |
| 3140XG-LG-2 | FNMA POOL FS1226 4.000% 05/01/49 | | 04/08/2022 | Morgan Stanley | | 1,645,820 | 1,625,000 | | 1.A |
| 3140XG-QT-9 | FNMA POOL FS1365 2.500% 03/01/42 | | 04/19/2022 | Morgan Stanley | | | | | |
| 3140XG-VM-8 | . FNMA POOL F\$1519 3.000% 04/01/52 | | 05/12/2022 | Keybanc Capital Markets Inc | | | | | |
| 3140XG-ZJ-1 31418C-XP-4 | FNMA POOL FS1644 3.000% 04/01/42 FNMA POOL MA3385 4.500% 06/01/48 | | 05/06/2022 06/03/2022 | STONEX | | | | | |
| 31418C-XP-4 34061Q-BV-8 | FINMA POOL MA3385 4.500% 06/01/48 | | 06/03/2022 | J P Morgan Stifel Nicolaus & Co | | | | | |
| 426357-GF-0 | . FLORIDA DEV FIN CORP HLIFICAREF 3.223% 02/01/32 HENRY CNTY GA HOSP AUTH D B A SERIES A 5.000% 07/01/34 | | 04/26/2022 | Stifei Nicolaus & Co | | | | | 1.A 1.E FE |
| 426357-GF-0 | . HENRY CNIY GA HUSP AUTH D B A SERIES A 5.000% 07/01/34 I IDAHO ST HSG & FIN ASSN SALES SERIES A 5.000% 08/15/47 | | 04/11/2022 | Morgan Stanley Morgan Stanley | | | | | 1.E FE 1.B FE |
| 45469N-DU-9 | IDARU SI RSG & FIN ASSN SALES SERIES A 5.000% 08/15/47 | | 04/01/2022 | Goldman Sachs & Co | | | | | 1.0 FE |
| 45469N-DW-5 | . INDIANA CATI PA INDE DEV AUTH 5.000% 05/01/28 | | 04/29/2022 | Goldman Sachs & Co | | | | | 1.0 FE |
| 463794-KK-2 | IRVING TX HOSP AUTH 4.358% 10/15/32 | | | Norgan Stanley | | | | | 1.E FE |
| 491312-EF-7 | KENTUCKY ST HSG CORP MF REVENU 0.410% 04/01/24 | | .05/03/2022 | Deutsche Bank | | 1.554.130 | 1.645.000 | | 1.A FE |
| 54627R-AM-2 | LOUISIANA ST LOCAL GOVT ENVRNI SERIES A 4.145% 02/01/33 | | | Morgan Stanley | | 2,100,000 | 2,100,000 | | 1.A FE |
| 546749-AT-9 | LOUISVILLE & JEFFERSON CNTY KY SERIES A 2.000% 10/01/33 | | | Norgan Stanley | | | 1,000,000 | | 1.F FE |
| 57422J-BH-0 | MARYLAND ST ECON DEV CORP PRIV SERIES A 5.000% 11/12/28 | | | Morgan Stanley | | 1,057,820 | 1,000,000 | | |
| 57563R-SQ-3 | MASSACHUSETTS ST EDUCTNL FING SERIES A 4.299% 07/01/28 | | | RBC Capital Markets | | | | 0 | 1.C FE |
| 59333P-L7-1 | MIAMI DADE CNTY FL AVIATION RE SERIES A 5.000% 10/01/34 | | 04/21/2022 | Morgan Stanley | | | | | 1.F FE |
| 64987J-DS-7 | NEW YORK ST HSG FIN AGY AFFORD SERIES M-2 0.750% 11/01/25 | | 04/25/2022 | Stifel Nicolaus & Co | | | | | 1.C FE |
| 650116-FE-1 | . NEW YORK ST TRANSPRTN DEV CORP 5.000% 12/01/30 | | 04/06/2022 | Morgan Stanley | | | | | 2.B FE |
| 677525-WS-2 | . OHIO ST AIR QUALITY DEV AUTH SERIES A 4.250% 11/01/40 | | 05/13/2022 | Morgan Stanley | | | | | 2.A FE |
| 677525-WV-5 | . OHIO ST AIR QUALITY DEV AUTH SERIES A 4.250% 11/01/39 | | 05/20/2022 | Morgan Stanley | | 4,700,000 | | | 2.B FE |
| 67759Y-AX-5 | OHIO ST PRIVATE ACTIVITY REVE 5.000% 12/31/39 | | 05/03/2022 | Citigroup Global Markets | | | | | 1.G FE |
| 74443C-AF-0 | . PUBLIC FIN AUTH WI ARPT FACS R SERIES C 5.000% 07/01/42 | | 04/13/2022 | Morgan Stanley | | 4,011,920 | | | 2.A FE |
| 74443D-HF-1 | . PUBLIC FIN AUTH WI EDUCTNL FAC SERIES B 5.625% 03/01/32 | | 04/22/2022 | Morgan Stanley | | 2, 157, 215 | | | L.D.I.L |
| 74445M-AC-3 | . PUBLIC FIN AUTH WI SOL WST DIS SERIES A-3 1.100% 07/01/29 | | 04/05/2022 | Morgan Stanley | | 1, 121, 875 | | | 1.G FE |
| 798136-WR-4 | SAN JOSE CA APRT REVENUE SERIES B 5.000% 03/01/42 | | 05/02/2022 | Stifel Nicolaus & Co | | 1,637,513 | 1,550,000 | | 1.F FE |
| | | | | | | | | | |

SCHEDULE D - PART 3

| | | | Show All | Long-Term Bonds and Stock Acquired During the Current Quarter | | | | | |
|----------------|--|-------------|-------------|---|-----------|-------------|-------------|------------------|--------------|
| 1 | 2 | 3 | 4 | 5 | 6 | 7 | 8 | 9 | 10 |
| | | - | | | - | | _ | - | NAIC |
| | | | | | | | | | - |
| | | | | | | | | | Designation, |
| | | | | | | | | | NAIC |
| | | | | | | | | | Designation |
| | | | | | | | | | Modifier |
| | | | | | | | | | |
| | | | | | | | | | and |
| | | | | | | | | | SVO |
| | | | | | Number of | | | Paid for Accrued | Admini- |
| | | | Data | | | | | | |
| CUSIP | | | Date | | Shares of | | | Interest and | strative |
| Identification | n Description | Foreign | Acquired | Name of Vendor | Stock | Actual Cost | Par Value | Dividends | Symbol |
| 84129N-MN-6 | SOUTHCENTRL PA GEN AUTH REVEN SERIES W1 2.550% 05/01/50 | | | Stifel Nicolaus & Co | | | 3.000.000 | | 1.G FE |
| 88283K-BK-3 | TEXAS ST TRANSPRTN COMMISSION SERIES B 1.980% 08/15/42 | | | Morgan Stanley | | | 1,000,000 | 3,905 | |
| 0909999999 | | | | | | 100.047.362 | 100.536.274 | 280,360 | XXX |
| 00834W-AA-9 | | 1 | 04/07/0000 | BABCLAYS BANK PLC | | | | | |
| | AFFIRM INC SERIES 2022-A CLASS A 144A 4.300% 05/17/27 | | 04/27/2022 | | | 1,749,804 | | 0 | |
| 05552Y-AE-6 | BARCLAYS COMMERCIAL MORTGAGE SERIES 2022-C16 CLASS A5 4.600% 06/15/55 | | 06/07/2022 | BARCLAYS CAPITAL | | | | | 1.A FE |
| 06541C-BL-9 | BANK SERIES 2021-BN33 CLASS A5 2.556% 05/15/64 | | 05/26/2022 | Bank of America | | | | | |
| 06541R-BB-8 | BANK SERIES 2019-BN23 CLASS A3 2.920% 12/15/52 | | 05/11/2022 | BARCLAYS BANK PLC | | | | | 1.A |
| 073096-AA-7 | BAYPORT POLYMERS LLC SERIES 144A 4.743% 04/14/27 | | | Morgan Stanley | | | | | 2.A FE |
| 08162V-AE-8 | BENCHMARK MORTGAGE TRUST SERIES 2019-B10 CLASS A4 3,717% 03/15/62 | | | Citigroup Global Markets | | | 1.710.000 | 4.414 | 1.A |
| 096630-AF-5 | BOARDWALK PIPELINES LP 4.450% 07/15/27 | 1 | | Norgan Stanley | | | 2,397,000 | 25.778 | |
| 096630-AG-3 | BOARDWALK PIPELINES LP 4.800% 05/03/29 | | | Morgan Stanley | | 1, 117, 586 | 1, 125,000 | 25,950 | |
| 097023-CT-0 | BORNDIALK FIFELINGS EF 4.000% 03/03/23 | • •••••• | | Citigroup Global Markets | | | | | |
| 11135F-BA-8 | | | | | | | | | |
| | BROADCOM INC SERIES WI 4.750% 04/15/29 | · | | Morgan Stanley | | | | | 2.0 FE |
| 12567N-AA-7 | CIM TRUST SERIES 2022-R2 CLASS A1 144A 3.750% 12/25/61 | | 05/25/2022 | Citigroup Global Markets | | 2,959,092 | | | 1.A FE |
| 12591T-AE-6 | COMM MORTGAGE TRUST SERIES 2014-LC15 CLASS A4 4.006% 04/10/47 | | 04/19/2022 | Morgan Stanley | | 2,870,076 | | | |
| 12592K-BC-7 | COMM MORTGAGE TRUST SERIES 2014-UBS5 CLASS A4 3.838% 09/10/47 | | 05/23/2022 | Various | | | | | |
| 14040H-CN-3 | CAPITAL ONE FINANCIAL CO 3.273% 03/01/30 | | | Morgan Stanley | | | | | 2.A FE |
| 161175-CJ-1 | CHARTER COMM OPT LLC CAP 4.400% 04/01/33 | | | Goldman Sachs & Co | | | | 3.447 | 2.0 FE |
| 16412X-AC-9 | CHENIERE CORP CHRISTI HD 5.875% 03/31/25 | | | BARCLAYS CAPITAL | | | | | 2 C FF |
| 172967-NL-1 | CITIGROUP INC 3.290% 03/17/26 | | | SMBC NIKKO SECURITIES AMERICA. | | 1,471,365 | 1,500,000 | | 1 G FF |
| 17324K-AP-3 | CITIGROUP COMMERCIAL MORTGAG SERIES 2015-GC35 CLASS A4 3.818% 11/10/48 | | 04/06/2022 | Morgan Stanley | | 2.745.676 | 2.730.000 | 2.027 | 1 A |
| 17324K-AP-3 | | · ····· · | 05/10/2022 | Bank of America | | | 2,975,000 | 3.374 | |
| 20453K-AA-3 | COMPASS BANK 3.875% 04/10/25 | | | Morgan Stanlev | | | | | |
| | | • •••••• | | | | | | | |
| 205887-CB-6 | CONAGRA BRANDS INC 4.600% 11/01/25 | | 04/27/2022 | US Bancorp | | | | | |
| 20848F-AA-8 | CONSERVATION FUND SERIES 2019 3.474% 12/15/29 | | 05/09/2022 | MARKETAXESS EUROPE LII | | | | | |
| 26884L-AH-2 | EQT CORP 6.625% 02/01/25 | | 04/28/2022 | Goldman Sachs & Co | | | | | 2.C FE |
| 29429C-AD-7 | CITIGROUP COMMERCIAL MORTGAGE SERIES 2016-P3 CLASS A4 3.329% 04/15/49 | | 05/11/2022 | Citigroup Global Markets | | | | | 1.A |
| 33768N-AA-0 | FIRSTKEY HOMES TRUST SERIES 2022-SFR1 CLASS A 144A 4.145% 05/17/27 | | | Morgan Stanley | | 1,999,915 | | .0 | 1.A FE |
| 33939H-AA-7 | FLEX INTERMEDIATE HOLDCO SERIES 144A 3.363% 06/30/31 | | | Goldman Sachs & Co | | | 1.840.000 | 20.970 | 2.0 FE |
| 34528Q-HQ-0 | FORD CREDIT FLOORPLAN MASTER O SERIES 2020-2 CLASS A 1.060% 09/15/27 | | | TD Securities | | | | | |
| 34531N-AA-4 | FORD CREDIT AUTO OWNER TRUST SERIES 2020-1 CLASS A 144A 2.040% 08/15/31 | | .05/04/2022 | J P Morgan | | | 2.950.000 | 3,511 | |
| 34532R-AA-4 | FORD CREDIT AUTO OWNER TRUST F SERIES 2018-1 CLASS A 144A 3, 190% 07/15/31 | | .05/03/2022 | BNP Capital Markets | | 2,806,471 | 2.850.000 | | 1.A FE |
| 36253B-AU-7 | GS MORTGAGE SECURITIES TRUST SERIES 2018-1 CLASS A 144A 3.190% 07/15/31 | · ····· | 05/02/2022 | | | 1.538.075 | 1.540.000 | | 1.A FE |
| | | · | | Citigroup Global Markets | | | | | |
| 378272-AQ-1 | GLENCORE FUNDING LLC SERIES 144A 3.875% 10/27/27 | · [] | 04/08/2022 | Morgan Stanley | ····· | | | | |
| 37940X-AA-0 | GLOBAL PAYNENTS INC 2.650% 02/15/25 | | 04/29/2022 | Goldman Sachs & Co | | | | | |
| 38141G-XS-8 | GOLDMAN SACHS GROUP INC 0.855% 02/12/26 | | 04/28/2022 | Deutsche Bank | | | | | |
| 38239P-AA-5 | GOODMAN US FIN FIVE LLC SERIES 144A 4.625% 05/04/32 | | 04/27/2022 | WELLS FARGO SECURITIES | | 1,597,456 | | | 2.A FE |
| 38869P-AN-4 | GRAPHIC PACKAGING INTERN SERIES 144A 0.821% 04/15/24 | . | 04/29/2022 | Various | | | | | |
| 40480H-AA-5 | HCL AMERICA INC SERIES 144A 1.375% 03/10/26 | . l | 04/07/2022 | Morgan Stanley | | | | | 1.G FE |
| 43732V-AT-3 | HOME PARTNERS OF AMERICA TRUST SERIES 2021-2 CLASS A 144A 1.901% 12/17/26 | | 05/10/2022 | Deutsche Bank Securities Inc | | 3.020.108 | 3,293,214 | 1,913 | 1.A FE |
| 44934L-AD-4 | HYUNDAI AUTO LEASE SECURITIZAT SERIES 2022-B CLASS A3 144A 3.350% 06/16/25 | 1 | | J P Morgan | | | | 0 | |
| 45276K-AA-5 | IMPERIAL FUND LLC SERIES 2022-NOM3 CLASS A1 144A 4.380% 05/25/67 | | 04/14/2022 | Norgan Stanley | | 4,999,940 | 5.000.000 | 12.167 | |
| 46642C-BJ-8 | | h | 05/03/2022 | Credit Suisse | | | | 1,332 | |
| | JP MORGAN CHASE COMMERCIAL MOR SERIES 2014-C20 CLASS A5 3.805% 07/15/47 | · | | | | | | | |
| 46646R-AJ-2 | JPMDB COMMERCIAL MORTGAGE SECU SERIES 2016-C4 CLASS A3 3.141% 12/15/49 | · | | Credit Suisse | | | | 1,963 | |
| 46647T-AS-7 | JP MORGAN CHASE COMMERCIAL MOR SERIES 2017-JP5 CLASS A5 3.723% 03/15/50 | · | | Credit Suisse | | | | | |
| 49338L-AB-9 | KEYSIGHT TECHNOLOGIES SERIES WI 4.550% 10/30/24 | | 04/20/2022 | Morgan Stanley | | | | | |
| 50155Q-AA-8 | KYNDRYL HOLDINGS INC SERIES 144A 2.050% 10/15/26 | | 04/08/2022 | Morgan Stanley | | | | | |
| 52532X-AH-8 | LEIDOS INC SERIES WI 2.300% 02/15/31 | | 04/29/2022 | Goldman Sachs & Co | | | | | |
| 526057-CR-3 | LENNAR CORP SERIES WI 5.875% 11/15/24 | | 04/28/2022 | US Bancorp | | 1,457,946 | | | |
| 53227J-AB-0 | LIFE STORAGE LP 4.000% 06/15/29 | [| | HSBC | | | 3,875,000 | .63,292 | |
| 54750A-AB-2 | LOW INCOME INVESTMENT SERIES 2019 3.711% 07/01/29 | | .06/23/2022 | Var i ous | | 1.362.713 | 1,450,000 | | |
| 55336V-AA-8 | MPLX LP 4.000% 02/15/25 | | | US Bancorp | | 350.207 | 350,000 | 2.994 | |
| 57284P-AA-9 | MARSHFIELDS CLINIC HELTH 2.703% 02/15/30 | | | Norgan Stanley | | | 600,000 | 2,658 | |
| 610202-BN-2 | MONONGAHELA POWER CO SERIES 144A 4.100% 04/15/24 | | | Deutsche Bank | | | | | 1.G FE |
| | | | | | | | | | |
| 61691R-AE-6 | MORGAN STANLEY CAPITAL I TRUST SERIES 2018-H4 CLASS A4 4.310% 12/15/51 | · | 05/20/2022 | Morgan Stanley | | | | | |
| 61747Y-ER-2 | MORGAN STANLEY 4.210% 04/20/28 | | 04/18/2022 | Norgan Stanley | | | | 0 | 1.F FE |
| | | | | | | | | | |

SCHEDULE D - PART 3

| CLUP Description Defa August of the start of the | | T | | | Long-Term Bonds and Stock Acquired During the Current Quarter | | | | | 1 |
|--|----------------|--|----------------|------------|---|-----------|-------------|-------------|------------------|-------------|
| Line Number of States of S | 1 | 2 | 3 | 4 | 5 | 6 | 7 | 8 | 9 | 10 |
| Line Number of States of S | | | | | | | | | | NAIC |
| Lung Design Design <thdesign< th=""> <thdesign< th=""> <thdesign< th=""></thdesign<></thdesign<></thdesign<> | | | | | | | | | | |
| Description Description Proof Data Proof | | | | | | | | | | |
| Light Description Logic Numer of Younds N | | | | | | | | | | NAIC |
| Link Link <thlink< th=""> Link Link <thl< td=""><td></td><td></td><td></td><td></td><td></td><td></td><td></td><td></td><td></td><td>Designation</td></thl<></thlink<> | | | | | | | | | | Designation |
| CUSP Design Design Design Number of Storag | | | | | | | | | | |
| USBP Description Image Description Description Part of the set of th | | | | | | | | | | |
| Durby Durby Durby Durby Durby Durby Point of Durby Control Line Works Point of Durby Contro Durby Control Line Works <td></td> | | | | | | | | | | |
| LUSP Date of the per lange of the | | | | | | | | | | SVO |
| LUSP Date of the per lange of the | | | | | | Number of | | | Paid for Accrued | |
| Description Description Proof Acquired Name of Venco Situe Part Value Dividem Swale Statue Proof Part Value Proof Pa | | | | . . | | | | | | - |
| Notes ware for any field and fiel | | | | Date | | Shares of | | | | strative |
| Notes ware for any field and fiel | Identification | Description | Foreign | Acauired | Name of Vendor | Stock | Actual Cost | Par Value | Dividends | Symbol |
| High Star De In Star High Star Hi | | | | | | | | | | |
| SMB-1 Mode Not Link for A set No Link for A set No MOVE Mode Data | | | | | | | | | | |
| Name Name <th< td=""><td></td><td></td><td>••••••</td><td></td><td></td><td></td><td></td><td></td><td></td><td></td></th<> | | | •••••• | | | | | | | |
| NBB NBB Output NBB N | | | · [| | | | | | | |
| State Lange Hank Lange Hank </td <td></td> | | | | | | | | | | |
| MBR:1-44 MBR:1 Mol (1) Mol (2) | | | | | | | | | | |
| BURDER 46. BURDER | | | | | | | | | | |
| BURDER 46. BURDER | 79588T-AE-0 | SAMMONS FINANCIAL GROUP SERIES 144A 4.750% 04/08/32 | 1l. | 04/07/2022 | Morgan Stanley | | | | | 2.A FE |
| bitter bitter< | 80290C-AS-3 | | | 05/24/2022 | J P Morgan | | | 3,700,000 | 0 | 2.B FE |
| Interved | | | 1 | | • | | | | | |
| Disk is in the stand is allow in the stand | 87166P_AG_6 | | | | | | | | | |
| Bits 14-9 Dis 3 bit 14 field Bits 14-9 Dis 3 bit 14 field 14 field 14 field 8001-64 Field OutState Bit 24 field Bit 24 field 30 field | | | | | | | | | | |
| BITM BitM <th< td=""><td></td><td></td><td> </td><td></td><td></td><td></td><td></td><td></td><td></td><td></td></th<> | | | | | | | | | | |
| Basel | | | . | | | | | | | |
| Best Best Construction Status Statu | | | [| | | | | | | |
| BROUL-3 REL FROD LOWEW REPUBLIC ALL STORM ALL STORD ALL | | | | | | | | | | 2.C FE |
| BROUL-3 REL FROD LOWEW REPUBLIC ALL STORM ALL STORD ALL | 92939K-AE-8 | | [| 04/01/2022 | | | | | | |
| Bits Frage Bits Fr | 95000U-2H-5 | | [[_] | | | | | 4.300.000 | 50.867 | 1.E FE |
| BROTH -4 NULS PARC DUBBLIK UNTICE SELES 20-SCI AUGH 4 J. NER UYS 20 PU/S222 Purp S222 Purp S | | | 1 | | | | | | | |
| B000-5-3 His 15 F600 0MBC/LW (URTING SERIES 2011-67 CLAS 4.4 448: NOT/SET 6.0111202 Urtica 3.85,260 | | | | | | | | | | |
| secol will strato conversite with secol secol state at strate secol secol j. strate secol | | | | | | | | | | |
| BX00H-0: ILS FAGO CONNERCIAL MERTS SIBE S22-G2 (LSE 68) H44 4.400, GUTSS MAV/2022 Warms Same MAV/202 | | | | | | | | | | |
| MARTS 4 400, 00 /5 24 MARTS 4 400, 00 /5 24 MARTS 4 400, 00 /5 24 3.860, 00 3.860, 00 5.800 2.6 FE MARTS 4 400, 00 /5 24 MARTS 4 400, 00 /5 26 | | | | | | | | | | |
| Def Diff Area Jack of Full Social Socience Social Soc | | | | | | | | | | |
| BBBF-A-4 ILBDEF RETE WWREPDEF SHEE 1444 3.550, 001/252 A MOV/202 Bit part 11 Intrats 3.750, 000 3.750, 000 3.750, 000 1.4 FE 00000-4-2 Att JAD BY/AL B AVD/202 Bit part 11 Intrats 3.750, 000 3.750, | 960386-AN-0 | | . | | | | | | | |
| Bit Shi-2 | 06417X-AH-4 | . BANK OF NOVA SCOTIA 3.450% 04/11/25 | A | 04/26/2022 | | | | | | |
| Bit Shi-2 | 286181-AD-4 | ELEMENT FLEET MANAGEMENT SERIES 144A 3.850% 06/15/25 | Α | | RBC Capital Markets | | 3.546.237 | 3.550.000 | 50 873 | 2.A FE |
| 00000-2-2 J84 M80 DBW W SRIES HM4 A 1700 07/28/25 0 | | | A | | | | | | | |
| D1/411-6-7 ALLSION 16 0 3.000 10/02 Normal State in y 3.287 249 3.287 249 3.287 249 3.287 249 3.287 249 3.282 049 3.28 | | | n in | | | | | | | |
| 0388.4-1 AVEC.00117.4 4.500 0.117.20 0.006/2022 Normal Stating* 3.262.90 3.265.90 12.68 2.2 FE 05078.4-0.5 BS MIX 11107 Stating A 0.006/2022 Normal Stating* 3.265.90 11.63 2.2 FE 05078.4-0.5 BS MIX 11107 Stating A 0.006/2022 Normal Stating* 3.265.90 11.63 2.2 FE 05078.4-0.5 BS MIX 11107 Stating A 0.006/2022 Normal Stating* 3.265.90 3.650.90 | | | D | | | | | | | |
| 0x82A-4-5 Ase Bark LIVITED SERIES 144 5.2444 (50/17/22) D. 0.6/07/202 D. (1 graus Clobal Markets) 3.650,000 3.650,000 .0 1.6 FE 06738-0-5 SERIES 144 5.2044 (50/17/22) D. 0.6/07/202 D. <t< td=""><td></td><td></td><td>P</td><td></td><td></td><td></td><td></td><td></td><td></td><td></td></t<> | | | P | | | | | | | |
| 056780-0-5 BYC & SIRIES 144 4.000 (02/15/26) 0. 0.400/2022 Morgan Stanley 3.007.300 3.265.000 3.275.000 11.053 2.6 FE 22558-0-2 CMEDIT ARIOLE LUDON SELS 144. 1.307.00 /16/26 0. 0.400/2022 Morgan Stanley 3.307.26 3.800.000 3.465.000 3.466.000 3.466.000 3.466.000 3.466.000 3.466.000 3.466.000 3.466.000 3.466.000 3.466.000 3.466.000 3.466.000 3.466.000 3.466.000 3.466.000 3.466.000 3.466.000 3.466.000 3.466.000 3.466.000 3 | | | U | | | | | | | |
| bits_045 PL 0 2.27% 11/2/27 0 0.04/05/202 lurgin State y 3.307,244 3.800,000 3.1402 2.8 FE. 25580-P-2 DEUT AGINCE LUXON SHEEL SHAAL 1.307% 06/1/202 0 0.04/05/202 lurgin State y 3.355,30 3.855,000 3.400 2.8 FE. 25580-P-2 DEUTS GENERAL W 2.355,172 0 0.04/05/202 lurgin State y 3.305,50 3.855,000 3.400 2.8 FE. 3388.4-1 FEL FLINXE THUN SWEINE 144.4 4.505 60/15/27 0 0.04/05/2022 BERLANS CAPTIAL 3.456,503 3.450,500 3.400 2.8 FE. 3388.4-1 FEL FLINXE THUN SWEINE 144.4 2.005 (7/17/26) 0 0.04/25/202 BERLANS CAPTIAL 3.456,503 3.450,000 7.708 2.2 FE. 308.04-6 HSE TLINIXE THUS NEIN 11/1/202 0.04/02/202 HERE FLINXE THUN SWEIN 11/1/202 3.456,503 3.450,000 2.1 FE. 402.080-FL-6 HSE THUN SWEIN 11/1/202 0.04/1/202 BERLE FLINXE THUN SWEIN 11/1/201 3.456,503 3.650,500 3.650,500 2.0 FE. 402.080-1/1/202 BERLE FLINXE THUN SWEIN 11/1/201 | | | U | | | | | | | |
| 22585-6-2 IORDIT ARROX LUXON SUIS 144 1.07.001/6/26 0. 0.4/25/2022 Morgen Stanley 3.65.00 | | | D | | | | | | | |
| 25/36-P-2 DEL FINGE BANK W 2.3111 11/16/27 D. M4/09/2022 Morgan Stanley 3.300,500 3.490,000 9.2 8 FE 33888.4-8-1 FELF FINGE TUN W SHES 1544A 4.6526 (615/27) D. M4/25/2022 BMALXS (2011a) 3.467,630 3.450,000 77.068 2.6 FE 33888.4-8-1 FELF FINGE TUN W SHES 1544A 4.6526 (615/27) D. M4/25/2022 BMALXS (2011a) 3.467,630 3.450,000 77.068 2.C FE 3388.4-8-1 FELF FINGE TUN W SHES 1544A 4.6250 (615/27) D. M4/25/2022 HSD 3.656,531 3.450,000 77.068 2.C FE 40.2008.4-6 HSD (HLUINS A COUND (N7/578) D. M4/27/2022 HSD 3.856,531 3.650,000 .01017 16 FE 50682-76-2 WITSB ISHI 44 2.000% (N1/9/28 D. M4/27/2022 HSD 3.856,531 3.859,000 .01017 16 FE 50682-76-2 WITSB ISHI 44 2.000% (N1/9/28 D. M4/27/2022 HSD 3.856,531 3.859,000 .01017 16 FE 50682-76-2 WITSB ISHI 44 2.000% (N1/9/28 D. M4/27/2022 | | | D | | | | | | | |
| 25/26-2-2 [EUSDOE ENN W 2.3111/16/27 D. 0.4/09/2022 [Virgaus Global Nartes] 3.450.500 3.450.000 9.4.269 2.8 FE 33808.4-8-1 PLEL FINUSC TILL VI SPRIS 144.4 4.6525 (6/12/3) D. 0.0/25/2022 BARLUNS (APTILA 3.450.000 .77.068 2.6 FE 33808.4-8-1 PLEL FINUSC TUS VISTOR D. 0.0/25/2022 BARLUNS (APTILA 3.450.000 .77.068 2.6 FE 44280.4-56- MSU NAIL 1.590.04/1/26 D. 0.0/25/2022 BARLUNS (APTILA 3.450.000 .77.068 2.6 FE 44280.4-56- MSU NAIL 1.590.04/1/26 D. 0.0/25/2022 HSE | 22535W-AG-2 | | D | 04/25/2022 | Morgan Stanley | | | | | 1.G FE |
| 22786-M-9 ENEL FINANCE INTL W SERIES 1444 4 625 00/15/27 D 606/07/2022 C1 Figroup Global Markets A 489 672 A 900 000 | 251526-CP-2 | | D | | Morgan Stanley | | | 3,650,000 | | 2.B FE |
| 33888-8-1 FLX LUT 0 4.875 05/12/30 3.467.630 3.450.00 77.068 2.C FE 340289-8-6-1 MSC MLDINS 4.282 09/12/26 D 0.4725/2022 HBRL FAND SCRITTES 565.103 77.400 0.669.2 C FE 40289-8-6-4 MSC MLDINS 4.282 09/12/26 D 0.4726/2022 HBRL FAND SCRITTES 565.103 77.400 0.15.6 C FE 50737-8-4-6 LUNN MERKY FSRIES 144 2.0003 07/15/26 D .04727/2022 HELS FAND SCRITTES 3.800.00 .300.000 .01.15.6 C FE 50878-80-0 M12D6 FINKURAL GGUP 2.2265 D .04727/222 MSR .04727/222 MSR .04727/22 .00.4727/22 .01.15.6 C FE .0.11111111111111111111111111111111111 | | | D | | | | | | | |
| 37190-A-7. GPL LUX SPL GPU SA NC 1.70% GV10/26 0 0.4027 2022 HELLS FARG SEXDITIES 0.665.103 .724.000 .666.103 .724.000 .666.103 .724.000 .666.103 .724.000 .666.103 .724.000 .666.103 .724.000 .666.103 .666.103 .724.000 .666.103 .666.1020 | | | D | | | | | | | |
| 40/280-08-6 H88C HUDINS 4.262 09/12/26 3.666,54 3.660,000 | | | l n | | | | | | | |
| Storm A-A-B LUNIN DERKY FI SERIES 14A 2.000 007 07/15/26 D. 0.40/27/2022 WELLS FARDO SEC/RITIES. 3.00 000 0.01 56 2.6 FE. Sores2-G-2 WITZBUSH ILLY FIN GP CIMINA 3 SERIES 14A 4.000 007 02/27/24 D. 0.40/17/2022 WitzBuS Fin Series 3.00 000 0.01 67 1.6 FE. Sores2-G-2 WITZBUSH ILLY FIN GP CIMINA 3 SERIES 14A 4.000 007 02/27/24 D. 0.60/07/2022 Tis Free Ecchange 0.01 000 .01 72.07 2.6 FE. Sores2-G-2 STANAHO CHATTERD PLOS DELS 14A 1.4665 01/14/27 D. 0.60/07/2022 Tis Free Ecchange .01 0.1 0.7 0.00 .07.20 2.6 FE. Sor2B-4-2 STANAHO CHATTERD VELS SERIES 14A 1.4665 01/14/27 D. 0.61/12/202 Tis Free Ecchange .03.00.00 .03.00.00 .04.20 1.0 FE. Sor2B-4-2 STANAHO CHATTERD VELS SERIES 14A 1.465 01/14/27 D. 0.41/12/202 Morgan Stanley .03.00.00 .03.00.00 .04.20 1.0 FE. Sor2B-4-2 STANAHO CHATTERD VELS SERIES 14A 1.405 00/14/27 D. 0.41/12/202 Morgan Stanley .03.44.49 .03.00.00 .04.20 2.0 FE. Sor2D-14-2 STANAHO CHATTERD VELS SERIES | | | D | | | | | | | |
| BitsBitsHit UFJ Fin GPP 4.0805 0/19/28. D. | | | N | | | | | | | |
| 06087*0-0-0 MIZHD FINWCILK group 2, 226 (b)/25/26 0, 04/26/2022 He85 1, 04 3, 459, 661 3, 459, 661 3, 459, 661 3, 459, 661 3, 169, 000 9, 272 1, 16 1, 100 9, 272 1, 16 1, 100 9, 272 1, 16 1, 100 9, 272 1, 28 1, 100 9, 272 1, 28 1, 100 9, 272 1, 28 1, 100 9, 272 1, 28 1, 100 9, 272 1, 28 1, 100 9, 272 1, 28 1, 100 9, 272 1, 28 1, 100 9, 272 1, 28 1, 100 9, 272 1, 28 1, 100 9, 272 1, 28 1, 106 1, 28 1, 106 1, 28 1, 106 1, 28 1, 106 1, 28 1, 106 1, 28 1, 106 1, 28 1, 106 1, 28 1, 106 1, 28 1, 106 1, 28 1, 106 1, 28 1, 106 1, 28 1, 106 1, 28 1, 106 1, 28 1, 106 1, 28 1, 106 1, 28 1, 106 1, 28 1, 106 1, 28 1, 106 | | | U | | | | | | | |
| M02400 F.N. GPC AVMUN 3 SENES 144A 4.6000 03/27/24 D. 0.6/01/2022 To Securities 1.1101-04 1.1000 9.277 2.8 FE 62854-42-1 NVP BV NKP TG NVP VGA 3.875% 06/18/26 D. .65/16/2022 Tax Free Exchange | | | U | | | | | | | |
| 62854H-A2-1 NVP BV NVP DG NVP USA 3.87% 06/18/26 D. 0.5/16/2022 Tax Free Exchange 0.5/16/2022 Tax Free Exchange 0.5/16/2022 Norgan Starley 0.5/16/2022 0.5/16/2022 Norgan Starley 0.5/12/2022 Norgan Starley 0.5/12/202 Norgan Starley 0.5/12/202 Norgan Starley 0.5/12/202 Norgan Starley 0.5/12/202 Norgan Starley 0.5/ | | | D | | | | | | | |
| 85328-82-2 STANDARO CHARTERED PLC SENES 144A 1.45% 01/14/27 D. | 60688U-AB-2 | | D | 06/01/2022 | TD Securities | | | 1,100,000 | | 2.B FE |
| 85328-82-2 STANDARO CHARTERED PLC SENES 144A 1.45% 01/14/27 D. | 62954H-AZ-1 | NXP BV NXP FDG NXP USA 3.875% 06/18/26 | D | 05/16/2022 | Tax Free Exchange | | | | | 2.C FE |
| 87020P-A-0. SWEDBAWK AB SERIES 144A 3.356% (4/04/25 | | | D | | | | | | | |
| 92212ll-AA-8 VAR BNERGI ASA SERIES 144 5 500% 05/18/27 0. 0.05/12/2022 BNP Paribas Securities 0.05/12/202 0.05/12/20 | | | D | | | | | | | |
| 32852AA-7 [VITERA FINANCE BV SERIES 144 2.0005 04/21/26 0. 0.04/06/2022 Norgan Stanley 0.0 3.291,804 3.600,000 | | | n | | | | | | | |
| 1109999999. Subtotal - Bonds - Industrial and Miscellaneous (Unaffiliated) 275,982,437 282,782,999 1,664,741 XXX 2509999997. Total - Bonds - Part 3 607,905,301 2,318,173 XXX 2509999998. Total - Bonds - Part 5 XXX XXX XXX XXX 2509999997. Total - Bonds 607,905,301 2,318,173 XXX 2509999999. Total - Bonds Part 5 XXX XXX XXX 2509999997. Total - Bonds 607,905,301 2,318,173 XXX 2509999999. Total - Bonds 607,905,301 2,318,173 XXX 2509999997. Total - Preferred Stocks - Part 5 607,905,301 2,318,173 XXX 4509999997. Total - Preferred Stocks - Part 5 0 XXX 4509999999. Total - Preferred Stocks - Part 5 0 XXX 4509999999. Total - Preferred Stocks Part 5 XXX 0 XXX 4509999999. Total - Preferred Stocks Part 5 XXX 0 XXX 4509999999. Total - Preferred Stocks 0 XXX 4509999999. Total - Preferred Stocks 0 XXX | | | n | | | | | | | |
| 2509999997. Total - Bonds - Part 3 607,905,301 2,318,173 XXX 2509999998. Total - Bonds - Part 5 XXX XXX XXX XXX XXX 2509999999. Total - Bonds 587,119,786 607,905,301 2,318,173 XXX 2509999999. Total - Bonds 587,119,786 607,905,301 2,318,173 XXX 4509999997. Total - Preferred Stocks - Part 3 0 XXX 4509999998. Total - Preferred Stocks - Part 5 XXX XXX XXX XXX 4509999999. Total - Preferred Stocks - Part 5 XXX XXX XXX XXX XXX 4509999999. Total - Preferred Stocks Part 5 XXX XXX XXX XXX 4509999999. Total - Preferred Stocks Part 5 XXX XXX XXX XXX 4509999999. Total - Preferred Stocks Part 5 XXX XXX XXX XXX 4509999999. Total - Preferred Stocks 0 XXX 0 XXX | | | | | mui yan otanity | | | | | |
| 2509999998. Total - Bonds - Part 5 XXX XXX XXX XXX XXX XXX 2509999999. Total - Bonds 587, 119,786 607,905,301 2,318,173 XXX 4509999997. Total - Preferred Stocks - Part 3 0 XXX 0 XXX 4509999998. Total - Preferred Stocks - Part 5 XXX XXX XXX XXX XXX 4509999999. Total - Preferred Stocks - Part 5 0 XXX XXX XXX XXX XXX 4509999999. Total - Preferred Stocks 0 XXX 0 XXX XX | | | | | | | | | | |
| 250999999. Total - Bonds 607,905,301 2,318,173 XXX 450999999. Total - Preferred Stocks - Part 3 0 XXX 0 XXX 450999999. Total - Preferred Stocks - Part 5 XXX XXX XXX XXX XXX 450999999. Total - Preferred Stocks - Part 5 XXX XXX XXX XXX XXX 450999999. Total - Preferred Stocks 0 XXX XXX XXX XXX | 2509999997. | Total - Bonds - Part 3 | | | | | 587,119,786 | 607,905,301 | 2,318,173 | XXX |
| 250999999. Total - Bonds 607,905,301 2,318,173 XXX 450999999. Total - Preferred Stocks - Part 3 0 XXX 0 XXX 450999999. Total - Preferred Stocks - Part 5 XXX XXX XXX XXX XXX 450999999. Total - Preferred Stocks - Part 5 XXX XXX XXX XXX XXX 450999999. Total - Preferred Stocks 0 XXX XXX XXX XXX | | | | | | | | 1 1 - | 1. 1 . | |
| 4509999997. Total - Preferred Stocks - Part 3 0 XXX 0 XXX 4509999998. Total - Preferred Stocks - Part 5 XXX XXXX XXX XXX | | | | | | | | | | |
| 4509999998. Total - Preferred Stocks - Part 5 XXX XXX XXX XXX 4509999999. Total - Preferred Stocks 0 XXX 0 XXX | | | | | | | 587,119,786 | 1 1 - | | |
| 450999999. Total - Preferred Stocks 0 0 XXX 0 XXX | | | | | | | 0 | | • | |
| 450999999. Total - Preferred Stocks 0 0 XXX 0 XXX | 4509999998. | Total - Preferred Stocks - Part 5 | | | | | XXX | XXX | XXX | XXX |
| | | | | | | | | | | |
| 5959999997. Total - Common Stocks - Part 3 0 XX | | | | | | | v | | • | |
| | 5989999997. | Total - Common Stocks - Part 3 | | | | | 0 | XXX | 0 | XXX |

SCHEDULE D - PART 3

| | | | | ong-renn bonds and stock Acquired burning the current Quarter | • | | | | |
|----------------|------------------------------------|---------|----------|---|-----------|---------------|-----------|------------------|--------------|
| 1 | 2 | 3 | 4 | 5 | 6 | 7 | 8 | 9 | 10 |
| | | | | | | | | | NAIC |
| | | | | | | | | | Designation, |
| | | | | | | | | | NAIC |
| | | | | | | | | | Designation |
| | | | | | | | | | Modifier |
| | | | | | | | | | and |
| | | | | | | | | | SVO |
| | | | | | Number of | | | Paid for Accrued | Admini- |
| CUSIP | | | Date | | Shares of | | | Interest and | strative |
| Identification | Description | Foreign | Acquired | Name of Vendor | Stock | Actual Cost | Par Value | Dividends | Symbol |
| 598999998. To | otal - Common Stocks - Part 5 | | | | | XXX | XXX | XXX | XXX |
| 5989999999. To | otal - Common Stocks | | | | | 0 | XXX | 0 | XXX |
| 5999999999. To | otal - Preferred and Common Stocks | | | | | 0 | XXX | 0 | XXX |
| 6009999999 - T | Fotals | | | | | 587, 119, 786 | XXX | 2,318,173 | XXX |

SCHEDULE D - PART 4

| | | | | | | | | ck Sold, Red | | | | or Daring a | | | | | | | | | |
|---|--|---------------------------------------|--|---|-----------|---|---|--|---|---|--|---|--|---|--|---|---|---|-----------|---|--|
| 1 | 2 | 3 | 4 | 5 | 6 | 7 | 8 | 9 | 10 | Ch | hange In Ro | ok/Adjusted | Carrving Val | lue | 16 | 17 | 18 | 19 | 20 | 21 | 22 |
| • | - | Ŭ | | Ũ | Ŭ | | Ŭ | Ŭ | 10 | | | | | | 10 | | 10 | 10 | 20 | | |
| | | | | | | | | | | 11 | 12 | 13 | 14 | 15 | | | | | | | NAIC |
| | | | | | | | | | | | | | | | | | | | | | Desig- |
| | | | | | | | | | | | | | | | | | | | | | |
| | | | | | | | | | | | | | | | | | | | | | nation, |
| | | | | | | | | | | | | | | | | | | | | | NAIC |
| | | | | | | | | | | | | | - · · | - · · | | | | | | | |
| | | | | | | | | | | | | | Total | Total | | | | | | | Desig- |
| | | | | | | | | | | | | Current | Change in | Foreign | | | | | Bond | | nation |
| | | | | | | | | | | | | | 0 | | - · · / | | | | | | |
| | | | | | | | | | | | | Year's | Book/ | Exchange | Book/ | | | | Interest/ | | Modifier |
| | | | | | | | | | Prior Year | | Current | Other Than | Adjusted | Change in | Adjusted | Foreign | | | Stock | Stated | and |
| | | | | | | | | | | | | | | - | | | | | | | |
| | | | | | | | | | Book/ | Unrealized | Year's | Temporary | Carrying | Book | Carrying | Exchange | Realized | | Dividends | Con- | SVO |
| CUSIP | | | | | Number of | | | | Adjusted | Valuation | (Amor- | Impairmont | t Value | /Adjusted | Value at | Gain | Gain | Total Gain | Received | tractual | Admini- |
| | | _ | | | | | | | | valuation | | Impairment | i value | /Adjusted | | | | | | | |
| Ident- | | For- | Disposal | Name | Shares of | Consid- | | Actual | Carrying | Increase/ | tization)/ | Recog- | (11 + 12 - | Carrying | Disposal | (Loss) on | (Loss) on | (Loss) on | During | Maturity | strative |
| ification | Description | eign | Date | of Purchaser | Stock | eration | Par Value | Cost | Value | (Decrease) | | | ` 13) | Value | Date | Disposal | Disposal | Disposal | Year | Date | Symbol |
| | | eigii | | OI F UICHASEI | SIUCK | | | | value | (Decrease) | Accretion | nized | 13) | value | | Dispusai | Dispusai | Dispusai | | | Symbol |
| 36179W-2X-5 | GNMA POOL MA7990 4.000% 04/20/52 | | 06/01/2022 | Paydown | | | | 6,279 | 0 | 0 | (34) | 0 | (34) | 0 | | 0 | 0 | 0 | | .04/20/2052 | . 1.A |
| 912828-VD-6 | US TREASURY N B 1.375% 08/31/26 | | 05/04/2022 | BNP Paribas Securities . | | 4, 195, 662 | 4,475,000 | 4,375,361 | 0 | 0 | 4,411,631 | 0 | 4,411,631 | 0 | 4,411,631 | 0 | (215,969) | (215,969) | | .08/31/2026 | 1 4 |
| | | | | | | | | | | 0 | | 0 | | 0 | | 0 | | | | | |
| | US TREASURY N B 1.375% 01/31/25 | | 05/04/2022 | NOMURA SECURITIES | | 13, 115, 698 | | 13,576,787 | U | 0 | 13,602,639 | 0 | 13,602,639 | 0 | 13,602,639 | 0 | (486,941) | (486,941) | 142,942 | .01/31/2025 | . 1.A |
| 912828-Z7-8 | US TREASURY N B 1.500% 01/31/27 | | 05/02/2022 | Various | | 4,520,250 | | 4,702,875 | Ω | 0 | 4,706,115 | 0 | 4,706,115 | 0 | 4,706,115 | 0 | (185,865) | (185,865) | 15,209 | .01/31/2027 | . 1.A |
| | US TREASURY N B 0.625% 05/15/30 | 1 | 05/04/2022 | NOMURA SECURITIES | | 3.217.307 | 3,850,000 | 3,853,309 | 0 | 0 | 3.852.723 | 0 | 3.852.723 | 0 | 3.852.723 | 0 | (635,416) | (635,416) | .11.433 | 05/15/2030 | 1 A |
| | | | 05/04/2022 | NOMURA SECURITIES | | | | | , , | | 14,785,227 | | 14,785,227 | | | | | (1,147,836) | | | 1 1 |
| | US TREASURY N B 0.250% 06/30/25 | | | | | | 14,800,000 | | V | 0 | | 0 | | 0 | 14,785,227 | 0 | (1, 147, 836) | | | .06/30/2025 | |
| 91282C-AB-7 | US TREASURY N B 0.250% 07/31/25 | | 05/03/2022 | Various | | 11,699,424 | | | 0 | 0 | 12,693,018 | 0 | 12,693,018 | 0 | | 0 | (993,595) | (993,595) | | .07/31/2025 | . 1.A |
| | US TREASURY N B 0.375% 07/31/27 | 1 | 04/11/2022 | Morgan Stanley | 1 | | | 2,587,000 | 0 | 0 | 2,590,034 | 0 | 2,590,034 | 0 | 2,590,034 | 0 | (300,511) | (300,511) | 6,814 | .07/31/2027 | 1.A |
| | | 1 | 06/17/2022 | | [| | | | ر م | ^ | | 0 | 6,994,092 | ^ | | ^ | | | | | 1 1 |
| | US TREASURY N B 0.625% 08/15/30 | ••••• | | Various | | | | | | 0 | 6,994,092 | | | 0 | 6,994,092 | 0 | (1,167,971) | (1,167,971) | | .08/15/2030 | |
| | US TREASURY N B 0.375% 09/30/27 | | 05/04/2022 | Various | | 10, 162, 400 | | 11,410,594 | 0 | 0 | 11,450,624 | 0 | 11,450,624 | 0 | 11,450,624 | 0 | (1,288,223) | (1,288,223) | | .09/30/2027 | . 1.A |
| 91282C-AM-3 | US TREASURY N B 0.250% 09/30/25 | | .04/07/2022 | Morgan Stanley | | 1,589,370 | 1,730,000 | 1,727,297 | | | 1,728,114 | | 1,728,114 | 0 | 1,728,114 | | (138,744) | (138,744) | | .09/30/2025 | 1.A |
| | US TREASURY N B 1.125% 08/31/28 | 1 | 06/16/2022 | Various | | | | | 0 | 0 | | 0 | | 0 | | 0 | (393, 392) | (393, 392) | | .08/31/2028 | 1 4 |
| | | | | | | | | | | 0 | | | | 0 | | 0 | | | | | |
| | US TREASURY N B 1.250% 09/30/28 | | 04/12/2022 | Morgan Stanley | | 2,615,960 | 2,870,000 | 2,833,228 | Q | 0 | 2,835,565 | 0 | 2,835,565 | 0 | 2,835,565 | 0 | (219,605) | (219,605) | | .09/30/2028 | . 1.A |
| 91282C-CZ-2 | US TREASURY N B 0.875% 09/30/26 | | 06/07/2022 | Various | | | | | 0 | 0 | 14,547,415 | 0 | 14,547,415 | 0 | | 0 | (922, 163) | (922, 163) | | 09/30/2026 | . 1.A |
| 91282C-DA-6 | US TREASURY N B 0.250% 09/30/23 | | 05/04/2022 | BNP Paribas Securities . | | 9,555,270 | 9,850,000 | 9,808,484 | 0 | 0 | 9.819.699 | 0 | 9,819,699 | 0 | 9,819,699 | 0 | (264,430) | (264,430) | | .09/30/2023 | 1 4 |
| | | | | | | | | | | | | | | | | | | | | | |
| | WI TREASURY SEC 0.500% 10/15/24 | | 04/11/2022 | Morgan Stanley | | | 2,145,000 | 2, 135, 280 | V | 0 | 2, 136, 765 | 0 | 2, 136, 765 | 0 | 2, 136, 765 | 0 | (98, 429) | (98,429) | 6,629 | | . I.A |
| 91282C-DJ-7 | WI TREASURY SEC 1.375% 11/15/31 | | 06/07/2022 | Various | | | | 35,224,270 | Q | 0 | 27, 158, 133 | 0 | 27, 158, 133 | 0 | | 0 | (2,514,597) | (2,514,597) | | 11/15/2031 | . 1.A |
| 91282C-DS-7 | WI TREASURY SEC 1.125% 01/15/25 | | 05/04/2022 | BNP Paribas Securities . | | 2, 110,635 | 2,205,000 | 2, 166, 929 | 0 | 0 | 2,169,660 | 0 | 2, 169, 660 | 0 | 2,169,660 | 0 | (59,026) | (59,026) | | .01/15/2025 | 1 4 |
| | | | | | | 3,684,702 | | 3,738,480 | | 0 | | | 3,742,655 | | 3,742,655 | | (57,953) | (57,953) | | | 1.4 |
| | WI TREASURY SEC 1.000% 01/31/24 | | 05/04/2022 | Various | | | | | y | 0 | | 0 | | 0 | | 0 | | | 6,612 | .01/31/2024 | |
| 91282C-EF-4 | WI TREASURY SEC 2.375% 03/31/27 | | 05/06/2022 | Various | | 95,261,508 | | | 0 | 0 | 5, 167 | 0 | 5, 167 | 0 | | 0 | (245,319) | (245,319) | 148,987 | .03/31/2027 | . 1.A |
| 01000000 | 99. Subtotal - Bonds - U.S. Governmer | nte | | | | 277,331,627 | 297,037,245 | 288,400,308 | 0 | ٥ | 139,267,032 | ٥ | 139,267,032 | ٥ | 288,667,610 | 0 | (11,335,985) | (11,335,985) | 947,634 | XXX | XXX |
| 010333333 | | 1113 | 1 | | | 211,001,021 | 231,031,243 | 200,400,300 | 0 | 0 | 139,207,032 | U | 139,207,032 | 0 | 200,007,010 | 0 | (11,000,000) | (11,000,900) | 347,034 | 7000 | 7000 |
| | FARMINGTON N M POLLUTN CTL REV SERIES B | | | Redemption 100.0000 | | | | | | | | | | | | | | | | | |
| 311450-FP-0 | 2.125% 06/01/40 | | | | | | | | 0 | 0 | | 0 | | 0 | | 0 | | | | .06/01/2040 | 2.B FE |
| | FHLMC POOL G08768 4.500% 06/01/47 | | | Paydown | | | | | n. | 0 | (2,617) | 0 | (2,617) | 0 | | 0 | 0 | 0 | 374 | .06/01/2047 | 1 A |
| | | | | | | | | | | 0 | | 0 | | 0 | | 0 | 0 | 0 | | | |
| | FHLMC POOL SD7553 3.000% 03/01/52 | | 06/01/2022 | Paydown | | | | 16,821 | 0 | 0 | 798 | 0 | | 0 | | 0 | 0 | 0 | 44 | .03/01/2052 | . 1.A |
| 3140FP-AV-1 | FNMA POOL BE3619 4.000% 05/01/47 | | 06/01/2022 | Paydown | | | | | Q | 0 | | 0 | | 0 | | 0 | 0 | 0 | | .05/01/2047 | . 1.A |
| 31/0 IX_BN_0 | FNMA POOL B03192 3.000% 10/01/49 | | 06/01/2022 | Paydown | | | | | ٥ | ٥ | | 0 | | ٥ | .65,094 | 0 | 0 | - | | | 1 4 |
| | FNMA POOL FM2972 4.000% 12/01/44 | | | | | | | | ····· | | | | | | | | | | | | |
| | ENMA PUUL EM29/2 4.000% 12/01/44 | | 00/04/0000 | n í i | | | | 50.007 | | 0 | | | (040) | 0 | | | 0 | 0 | | 10/01/2049 | 4.4 |
| 3140XF-GA-3 | | | 06/01/2022 | Paydown | | | | | Q | 0 | (816) | 0 | (816) | 0 | | 0 | 0 | 0 | | 12/01/2044 | . 1.A |
| | FNMA POOL FS0192 2.500% 01/01/52 | | 06/01/2022 06/01/2022 | Paydown Paydown | | | | | 0 0 | 0 0 | | 0 0 | | 0 0 | | 0 0 | 0 0 | 0 0 0 | | | . 1.A . 1.A |
| | FNMA POOL FS0192 2.500% 01/01/52 | | 06/01/2022 | Paydown | | 53, 151 18, 204 | 53, 151 18, 204 | | ۵۵ ۵ ۱ | 0 0 0 | | 0 0 0 | 1,624 | 0 0 n | | 0 0 0 | 0 0 0 | 0 0 0 0 | | 12/01/2044 01/01/2052 | . 1.A . 1.A 1.A |
| | FNMA POOL FS0192 2.500% 01/01/52 FNMA POOL FS1226 4.000% 05/01/49 | | 06/01/2022 06/01/2022 | Paydown Paydown | | 53, 151 18, 204 86, 540 | 53, 151 18, 204 | | 0 0 | 0 0 | | 0 0 0 | 1,624 | 0 0 | | 0 0 | | 0 0 0 | | 12/01/2044 01/01/2052 05/01/2049 | . 1.A . 1.A . 1.A |
| 3140XG-QT-9 | FNMA POOL FS0192 2.500% 01/01/52 FNMA POOL FS1226 4.000% 05/01/49 FNMA POOL FS1365 2.500% 03/01/42 | | 06/01/2022 06/01/2022 06/01/2022 | Paydown Paydown Paydown | | 53, 151 18, 204 86, 540 14, 004 | 53, 151 18, 204 | | 0 0 0 | 0 0 0 | (816) 1,624 (1,109) 978 | 0 0 0 | 1,624 (1,109) 978 | 0 0 0 | | 0 0 0 | 0 0 0 | 0 0 0 0 | | 12/01/2044 01/01/2052 05/01/2049 03/01/2042 | . 1.A . 1.A . 1.A . 1.A |
| 3140XG-QT-9 3140XG-ZJ-1 | FNMA POOL FS0192 2.500% 01/01/52 FNMA POOL FS1226 4.000% 05/01/49 FNMA POOL FS1365 2.500% 03/01/42 FNMA POOL FS1644 3.000% 04/01/42 | | 06/01/2022 06/01/2022 06/01/2022 06/01/2022 | Paydown Paydown | | 53, 151 18, 204 86, 540 14, 004 22, 633 | 53, 151 18, 204 86, 540 14, 004 22, 633 | | 0 0 0 0 | 0 0 0 0 | (816) 1,624 (1,109) 978 1,096 | 0 0 0 0 | 1,624 (1,109) | 0 0 0 0 0 | | 0 0 0 0 | | 0 0 0 0 0 0 0 | | 12/01/2044 01/01/2052 05/01/2049 03/01/2042 04/01/2042 | . 1.A 1.A 1.A 1.A 1.A |
| 3140XG-QT-9 3140XG-ZJ-1 | FNMA POOL FS0192 2.500% 01/01/52 FNMA POOL FS1226 4.000% 05/01/49 FNMA POOL FS1365 2.500% 03/01/42 FNMA POOL FS1644 3.000% 04/01/42 | | 06/01/2022 06/01/2022 06/01/2022 | Paydown Paydown Paydown | | 53, 151 18, 204 86, 540 14, 004 | 53, 151 18, 204 86, 540 14, 004 22, 633 | | | 0 0 0 0 0 | (816) 1,624 (1,109) 978 | 0 0 0 0 0 | 1,624 (1,109) | 0 0 0 0 0 | | 0 0 0 0 0 0 | | | | 12/01/2044 01/01/2052 05/01/2049 03/01/2042 04/01/2042 | |
| 3140XG-QT-9 3140XG-ZJ-1 | FNMA POOL FS0192 2.500% 01/01/52 FNMA POOL FS1226 4.000% 05/01/49 FNMA POOL FS1252 2.500% 03/01/42 FNMA POOL FS1644 3.000% 04/01/42 FNMA POOL MA3802 3.000% 10/01/49 | · · · · · · · · · · · · · · · · · · · | 06/01/2022 06/01/2022 06/01/2022 06/01/2022 | Paydown Paydown Paydown Paydown Paydown | | 53, 151 18, 204 86, 540 14, 004 22, 633 | 53, 151 18, 204 | | 0 0 0 0 0 | 0 0 0 0 0 | (816) 1,624 (1,109) 978 1,096 | 0 0 0 0 0 | 1,624 (1,109) 978 | 0 0 0 0 0 | | 0 0 0 0 0 | 0 0 0 0 0 | | | 12/01/2044 01/01/2052 05/01/2049 03/01/2042 | . 1.A |
| 3140XG-QT-9 3140XG-ZJ-1 31418D-GL-0 | FNMA POOL FS0192 2.500% 01/01/52 FNMA POOL FS1226 4.000% 05/01/49 FNMA POOL FS1365 2.500% 03/01/42 FNMA POOL FS1644 3.000% 04/01/42 FNMA POOL M3802 3.000% 10/01/49 MET TRANSPRTN AUTH NY REVENUE SERIES B-1 | | 06/01/2022 06/01/2022 06/01/2022 06/01/2022 06/01/2022 | Paydown Paydown Paydown Paydown Paydown Paydown | | 53, 151 18,204 86,540 14,004 22,633 50,678 | | | | 0 0 0 0 0 0 | | 0 0 0 0 0 | 1, 624 (1, 109) 978 1, 096 50, 678 | 0 0 0 0 0 | | 0 0 0 0 0 | 0 0 0 0 0 0 0 | 0 0 0 0 0 | | 12/01/2044 .01/01/2052 .05/01/2049 .03/01/2042 .04/01/2042 .10/01/2049 | . 1.A 1.A |
| 3140XG-QT-9 3140XG-ZJ-1 31418D-GL-0 | FNMA POOL FS0192 2.500% 01/01/52 FNMA POOL FS1226 4.000% 05/01/49 FNMA POOL FS1365 2.500% 03/01/42 FNMA POOL FS1362 3.000% 04/01/42 FNMA POOL IS1644 3.000% 04/01/42 FNMA POOL IS1644 3.000% 04/01/42 FNMA POOL INA3802 3.000% 04/01/42 | | 06/01/2022 06/01/2022 06/01/2022 06/01/2022 | Paydown Paydown Paydown Paydown Paydown | | 53, 151 18, 204 86, 540 14, 004 22, 633 | 53, 151 18, 204 86, 540 14, 004 22, 633 | | 0 0 0 0 0 0 0 0 | 00 00 00 00 | (816) 1,624 (1,109) 978 1,096 | 0 0 0 0 0 0 0 0 0 | 1,624 (1,109) | 0 0 0 0 0 0 | | 0 0 0 0 0 0 | | | | 12/01/2044 01/01/2052 05/01/2049 03/01/2042 04/01/2042 | . 1.A 1.A |
| 3140XG-QT-9 3140XG-ZJ-1 31418D-GL-0 | FNMA POOL FS0192 2.500% 01/01/52 FNMA POOL FS1226 4.000% 05/01/49 FNMA POOL FS1365 2.500% 03/01/42 FNMA POOL FS1644 3.000% 04/01/42 FNMA POOL M3802 3.000% 10/01/49 MET TRANSPRTN AUTH NY REVENUE SERIES B-1 | | 06/01/2022 06/01/2022 06/01/2022 06/01/2022 06/01/2022 | Paydown Paydown Paydown Paydown Paydown Paydown | | 53, 151 18,204 86,540 14,004 22,633 50,678 | | | 0 0 0 0 0 0 0 0 | 0 0 0 0 0 0 0 0 | | 0 0 0 0 0 0 0 0 | 1, 624 (1, 109) 978 1, 096 50, 678 | 0 0 0 0 0 0 | | 0 0 0 0 0 0 | 0 0 0 0 0 0 0 0 0 | 0 0 0 0 0 0 0 0 0 0 0 | | 12/01/2044 .01/01/2052 .05/01/2049 .03/01/2042 .04/01/2042 .10/01/2049 | . 1.A 1.A |
| 3140XG-QT-9 3140XG-ZJ-1 31418D-GL-0 59261A-ZB-6 | FNMA POOL FS0192 2.500% 01/01/52 FNMA POOL FS1226 4.000% 05/01/49 FNMA POOL FS1865 2.500% 03/01/42 FNMA POOL FS1864 3.000% 04/01/42 FNMA POOL FS1844 3.000% 04/01/42 FNMA POOL FS1644 3.000% 10/01/49 MET TRANSPRTN AUTH NY REVENUE SERIES B-1 5.000% 05/15/22 NEW JERSEY ST ECON DEV AUTH SERIES A 4.150% | | 06/01/2022 06/01/2022 06/01/2022 06/01/2022 06/01/2022 05/15/2022 | Paydown Paydown Paydown Paydown Paydown Matur i ty | | | | | 0 0 0 0 0 0 0 0 0 | 00 00 00 00 0 | (816) 1,624 (1,109) 978 1,096 50,678 1,500,000 | 0 0 0 0 0 0 0 0 0 0 | 1,624 (1,109) | 0 0 0 0 0 0 | | 0 0 0 0 0 0 0 | | | | .12/01/2044 .01/01/2052 .05/01/2049 .03/01/2042 .04/01/2042 .10/01/2049 | . 1.A 1.A . 1.G FE |
| 3140XG-QT-9 3140XG-ZJ-1 31418D-GL-0 59261A-ZB-6 | FNMA POOL FS0192 2.500% 01/01/52 FNMA POOL FS1252 4.000% 05/01/49 FNMA POOL FS1365 2.500% 03/01/42 FNMA POOL FS1364 3.000% 04/01/42 FNMA POOL FS1364 3.000% 04/01/42 FNMA POOL FS1644 3.000% 10/01/49 FNMA POOL S13602 3.000% 10/01/49 FNMA POOL MA3802 3.000% 10/01/49 FNT TRANSFRITN AUTH NY REVENUE SERIES B-1 5.000% 05/15/22 NEW JERSEY ST ECON DEV AUTH SERIES A 4.150% 06/15/22 2 | | 06/01/2022 06/01/2022 06/01/2022 06/01/2022 06/01/2022 | Paydown Paydown Paydown Paydown Paydown Paydown | | 53, 151 18,204 86,540 14,004 22,633 50,678 | | | 0 0 0 0 0 0 0 0 0 | 0 0 0 0 0 0 0 0 0 0 0 0 0 | | 0 0 0 0 0 0 0 0 0 0 0 0 | 1, 624 (1, 109) 978 1, 096 50, 678 | 0 0 0 0 0 0 | | | 0 0 0 0 0 0 0 0 0 0 | | | 12/01/2044 .01/01/2052 .05/01/2049 .03/01/2042 .04/01/2042 .10/01/2049 | . 1.A 1.A . 1.G FE |
| 3140XG-0T-9 3140XG-ZJ-1 31418D-GL-0 59261A-ZB-6 64578E-LL-9 | FNMA POOL FS0192 2.500% 01/01/52 FNMA POOL FS1252 4.000% 05/01/49 FNMA POOL FS1365 2.500% 03/01/42 FNMA POOL FS1362 3.000% 04/01/42 FNMA POOL MA3802 3.000% 04/01/42 NET TRANSPRIN AUTH NY REVENUE SERIES B-1 5.000% 05/15/22 NEW JERSEY ST ECON DEV AUTH SERIES A 4.150% 06/15/22 PORT AUTH OF NEW YORK & NEW JE 5.000% | | 06/01/2022 06/01/2022 06/01/2022 06/01/2022 06/01/2022 05/15/2022 06/15/2022 | Paydown | | | | | 0 0 0 0 0 0 0 0 0 0 0 0 | 0 0 0 0 0 0 0 0 0 0 0 0 | | 0 0 0 0 0 0 0 0 0 0 0 0 0 | 1,624 1,109) | 0 0 0 0 0 0 0 0 0 0 | | 0 0 0 0 0 0 0 0 0 | 0 0 0 0 0 0 0 0 0 0 0 0 0 | | | .12/01/2044 .01/01/2052 .05/01/2049 .03/01/2042 .04/01/2042 .10/01/2049 .05/15/2022 .06/15/2022 | . 1.A 1.A 1.G FE 2.A FE |
| 3140XG-0T-9 3140XG-ZJ-1 31418D-GL-0 59261A-ZB-6 | FNMA POOL FS0192 2.500% 01/01/52 FNMA POOL FS1252 4.000% 05/01/49 FNMA POOL FS1365 2.500% 03/01/42 FNMA POOL FS1362 3.000% 04/01/42 FNMA POOL MA3802 3.000% 04/01/42 NET TRANSPRIN AUTH NY REVENUE SERIES B-1 5.000% 05/15/22 NEW JERSEY ST ECON DEV AUTH SERIES A 4.150% 06/15/22 PORT AUTH OF NEW YORK & NEW JE 5.000% | | 06/01/2022 06/01/2022 06/01/2022 06/01/2022 06/01/2022 05/15/2022 | Paydown Paydown Paydown Paydown Paydown Matur i ty | | | | | 0 0 0 0 0 0 0 0 0 0 0 | 0 0 0 0 0 0 0 0 0 0 0 0 0 0 0 0 | (816) 1,624 (1,109) 978 1,096 50,678 1,500,000 | 0 0 0 0 0 0 0 0 0 0 0 0 0 0 0 0 0 0 0 | 1,624 (1,109) | 0 0 0 0 0 0 0 0 0 0 0 0 | | 0 0 0 0 0 0 0 0 0 0 | | 0 0 0 0 0 0 0 0 0 0 0 0 | | .12/01/2044 .01/01/2052 .05/01/2049 .03/01/2042 .04/01/2042 .10/01/2049 | . 1.A 1.A . 1.G FE |
| 3140XG-0T-9 3140XG-ZJ-1 31418D-GL-0 59261A-ZB-6 64578E-LL-9 | FNMA POOL FS0192 2.500% 01/01/52 FNMA POOL FS1226 4.000% 05/01/49 FNMA POOL FS1365 2.500% 03/01/42 FNMA POOL FS1644 3.000% 04/01/42 NET TRANSPRTN AUTH NY REVENUE SERIES B-1 5.000% 05/15/22 NEW JERSEY ST ECON DEV AUTH SERIES A 4.150% 06/15/22 | | 06/01/2022 06/01/2022 06/01/2022 06/01/2022 06/01/2022 05/15/2022 06/15/2022 | Paydown Paydown | | | | | 0 0 0 0 0 0 0 0 0 0 0 0 0 0 | 0 0 0 0 0 0 0 0 0 0 0 0 0 | | 0 0 0 0 0 0 0 0 0 0 0 0 0 | 1,624 1,109) | 0 0 0 0 0 0 0 0 0 0 0 | | 0 0 0 0 0 0 0 0 0 | 0 0 0 0 0 0 0 0 0 0 | 0 0 0 0 0 0 0 0 0 0 0 0 0 0 0 0 0 0 0 | | .12/01/2044 .01/01/2052 .05/01/2049 .03/01/2042 .04/01/2042 .10/01/2049 .05/15/2022 .06/15/2022 | . 1.A 1.A 1.G FE 2.A FE |
| 3140XG-QT-9 3140XG-ZJ-1 31418D-GL-0 59261A-ZB-6 64578E-LL-9 73358W-GX-6 | FNMA POOL FS0192 2.500% 01/01/52 FNMA POOL FS1256 4.000% 05/01/49 FNMA POOL FS1365 2.500% 03/01/42 FNMA POOL FS1364 3.000% 04/01/42 FNMA POOL FS1364 3.000% 04/01/42 FNMA POOL FS1644 3.000% 10/01/49 MET TRANSPRIN AUTH NY REVENUE SERIES B-1 5.000% 05/15/22 NEW JERSEY ST ECON DEV AUTH SERIES A 4.150% 06/15/22 PORT AUTH OF NEW YORK & NEW JE 5.000% 10/01/27 REND NV CAPITAL IMPT REVENUE SERIES A-2 -2 | | 06/01/2022 .06/01/2022 .06/01/2022 .06/01/2022 .06/01/2022 06/01/2022 05/15/2022 06/15/2022 | Paydown | | | | | | 0 0 0 0 0 0 0 0 0 0 0 0 0 0 0 0 0 | (816) | 0 0 0 0 0 0 0 0 0 0 0 0 0 0 0 0 0 0 0 | 1,624 1,109 | 0 0 0 0 0 0 0 0 0 0 0 0 | | 0 0 0 0 0 0 0 0 0 | 0 0 0 0 0 0 0 0 0 0 0 0 | 0 0 0 0 0 0 0 0 0 0 0 0 0 0 0 0 0 0 | | .12/01/2044 01/01/2052 05/01/2049 03/01/2042 04/01/2042 10/01/2049 05/15/2022 06/15/2022 10/01/2027 | . 1.A 1.A . 1.G FE . 2.A FE . 1.E FE |
| 3140XG-QT-9 3140XG-ZJ-1 31418D-GL-0 59261A-ZB-6 64578E-LL-9 73358W-GX-6 759831-DA-5 | FNMA POOL FS0192 2.500% 01/01/52 FNMA POOL FS1252 4.000% 05/01/49 FNMA POOL FS1365 2.500% 03/01/42 FNMA POOL FS1362 3.000% 04/01/42 FNMA POOL FS1362 3.000% 04/01/42 FNMA POOL IN3802 3.000% 04/01/42 FNMA POOL IN3802 3.000% 04/01/42 FNMA POOL STAFT AUTH SERIES B-1 5.000% 05/15/22 SERIES B-1 NEW JERSEY ST ECON DEV AUTH SERIES A 4.150% 06/15/22 SERIES B-1 PORT AUTH OF NEW YORK & NEW JE 5.000% 10/01/27 RENO NV CAPITAL IMPT REVENUE SERIES A-2 3.750% 06/01/24 3.750% | | 06/01/2022 .06/01/2022 .06/01/2022 .06/01/2022 .06/01/2022 .05/15/2022 .06/15/2022 .06/20/2022 .06/20/2022 | Paydown Paydown | | | | | 0 0 0 0 0 0 0 0 0 0 0 0 0 0 | 0 0 0 0 0 0 0 0 0 0 0 0 0 0 0 0 0 | | 0 0 0 0 0 0 0 0 0 0 0 0 0 0 0 0 0 0 0 | 1,624 1,109) | 0 0 0 0 0 0 0 0 0 0 0 0 | | 0 0 0 0 0 0 0 0 0 0 0 | 0 0 0 0 0 0 0 0 0 0 | 0 0 0 0 0 0 0 0 0 0 0 0 0 0 0 0 0 | | .12/01/2044 .01/01/2052 .05/01/2049 .03/01/2042 .04/01/2042 .05/15/2022 .06/15/2022 .06/15/2022 .06/15/2022 .06/01/2027 .06/01/2024 | . 1.A 1.A . 1.G FE . 2.A FE . 1.E FE . 1.E FE |
| 3140XG-QT-9 3140XG-ZJ-1 31418D-GL-0 59261A-ZB-6 64578E-LL-9 73358W-GX-6 759831-DA-5 | FNMA POOL FS0192 2.500% 01/01/52 FNMA POOL FS1252 4.000% 05/01/49 FNMA POOL FS1365 2.500% 03/01/42 FNMA POOL FS1362 3.000% 04/01/42 FNMA POOL FS1362 3.000% 04/01/42 FNMA POOL IN3802 3.000% 04/01/42 FNMA POOL IN3802 3.000% 04/01/42 FNMA POOL STAFT AUTH SERIES B-1 5.000% 05/15/22 SERIES B-1 NEW JERSEY ST ECON DEV AUTH SERIES A 4.150% 06/15/22 SERIES B-1 PORT AUTH OF NEW YORK & NEW JE 5.000% 10/01/27 RENO NV CAPITAL IMPT REVENUE SERIES A-2 3.750% 06/01/24 3.750% | | 06/01/2022 .06/01/2022 .06/01/2022 .06/01/2022 .06/01/2022 .05/15/2022 .06/15/2022 .06/20/2022 .06/20/2022 | Paydown Paydown | | | | | 0 0 0 0 0 0 0 0 0 0 0 0 0 0 0 0 0 0 0 | 0 0 0 0 0 0 0 0 0 0 0 0 0 0 0 0 0 0 0 | (816) | 0 0 0 0 0 0 0 0 0 0 0 0 0 0 0 0 0 0 0 | | 0 0 0 0 0 0 0 0 0 0 0 0 0 | | 0 0 0 0 0 0 0 0 0 0 0 0 0 0 0 | 0 0 0 0 0 0 0 0 0 0 0 0 0 0 0 0 0 0 0 | | | .12/01/2044 .01/01/2052 .05/01/2049 .03/01/2042 .04/01/2042 .05/15/2022 .06/15/2022 .06/15/2022 .06/15/2022 .06/01/2027 .06/01/2024 | . 1.A 1.A . 1.G FE . 2.A FE . 1.E FE . 1.E FE |
| 3140XG-QT-9 3140XG-ZJ-1 31418D-GL-0 59261A-ZB-6 64578E-LL-9 73358W-GX-6 759831-DA-5 | FNMA POOL FS0192 2.500% 01/01/52 FNMA POOL FS1252 4.000% 05/01/49 FNMA POOL FS1365 2.500% 03/01/42 FNMA POOL FS1362 3.000% 04/01/42 FNMA POOL FS1362 3.000% 04/01/42 FNMA POOL MA3802 3.000% 04/01/42 FNMA POOL MA3802 3.000% 04/01/42 FNMA POOL ST1542 | | 06/01/2022 .06/01/2022 .06/01/2022 .06/01/2022 .06/01/2022 .05/15/2022 .06/15/2022 .06/20/2022 .06/20/2022 | Paydown Paydown | | | | | 0 0 0 0 0 0 0 0 0 0 0 0 0 0 0 0 | 0 0 0 0 0 0 0 0 0 0 0 0 0 0 0 0 0 0 0 | (816) | 0 0 0 0 0 0 0 0 0 0 0 0 0 0 0 0 0 0 0 | 1,624 1,109 | 0 0 0 0 0 0 0 0 0 0 0 0 0 0 0 | | 0 0 0 0 0 0 0 0 0 0 0 0 0 0 | | | | .12/01/2044 01/01/2052 05/01/2049 03/01/2042 04/01/2042 10/01/2049 05/15/2022 06/15/2022 10/01/2027 | . 1.A 1.A . 1.G FE . 2.A FE . 1.E FE |
| 3140XG-0T-9 3140XG-ZJ-1 31418D-GL-0 59261A-ZB-6 64578E-LL-9 73358W-GX-6 759831-DA-5 0909999995 | FNMA POOL FS0192 2.500% 01/01/52 FNMA POOL FS1226 4.000% 05/01/49 FNMA POOL FS1365 2.500% 03/01/42 FNMA POOL FS1365 3.000% 04/01/42 FNMA POOL FS1644 3.000% 04/01/42 FNMA POOL FS1644 3.000% 04/01/42 FNMA POOL MA3802 3.000% 04/01/42 NET TRANSPRTIN AUTH NY REVENUE SERIES B-1 5.000% 05/15/22 NEW JERSEY ST ECON DEV AUTH SERIES A 4.150% 06/15/22 PORT AUTH OF NEW YORK & NEW JE 5.000% 10/01/27 RENO NV CAPITAL IMPT REVENUE SERIES A-2 3.750% 06/01/24 199. SUbtotal - Bonds - U.S. Special Rep APN ABSPROPO1 LLC SERIES 2019-1A CLASS A2 | | 06/01/2022 06/01/2022 06/01/2022 06/01/2022 06/01/2022 05/15/2022 06/15/2022 06/15/2022 06/20/2022 06/20/2022 es | Paydown Paydown | | | | | | 0 0 0 0 0 0 0 0 0 0 0 0 0 0 0 0 0 | (816) | 0 0 0 0 0 0 0 0 0 0 0 0 0 0 0 0 0 | | 0 0 0 0 0 0 0 0 0 0 0 0 0 0 | | 0 0 0 0 0 0 0 0 0 0 0 0 0 0 0 0 | | | | .12/01/2044 .01/01/2052 .05/01/2049 .03/01/2042 .04/01/2042 .05/15/2022 .06/15/2022 .06/15/2022 .06/01/2024 XXX | . 1.A 1.A 1.G FE 2.A FE 1.E FE XXX |
| 3140XG-0T-9 3140XG-ZJ-1 31418D-GL-0 59261A-ZB-6 64578E-LL-9 73358W-GX-6 759831-DA-5 0909999995 | FNMA POOL FS0192 2.500% 01/01/52 FNMA POOL FS1252 4.000% 05/01/49 FNMA POOL FS1365 2.500% 03/01/42 FNMA POOL FS1362 3.000% 04/01/42 FNMA POOL FS1362 3.000% 04/01/42 FNMA POOL MA3802 3.000% 04/01/42 FNMA POOL MA3802 3.000% 04/01/42 FNMA POOL ST1542 | | 06/01/2022 .06/01/2022 .06/01/2022 .06/01/2022 .06/01/2022 .05/15/2022 .06/15/2022 .06/20/2022 .06/20/2022 | Paydown Paydown | | | | | 0 0 0 0 0 0 0 0 0 0 0 0 0 0 0 0 0 0 0 | 0 0 0 0 0 0 0 0 0 0 0 0 0 0 0 0 | (816) | 0 | | 0 0 0 0 0 0 0 0 0 0 0 0 | | 0 0 0 0 0 0 0 0 0 0 0 0 0 | | 0 0 0 0 0 0 0 0 0 0 0 0 0 0 0 0 0 0 0 | | .12/01/2044 .01/01/2052 .05/01/2049 .03/01/2042 .04/01/2042 .05/15/2022 .06/15/2022 .06/15/2022 .06/15/2022 .06/01/2027 .06/01/2024 | . 1.A 1.A . 1.G FE . 2.A FE . 1.E FE . 1.E FE |
| 3140XG-0T-9 3140XG-ZJ-1 31418D-GL-0 59261A-ZB-6 64578E-LL-9 73358W-GX-6 759831-DA-5 0909999995 | FNMA POOL FS0192 2.500% 01/01/52 FNMA POOL FS1252 4.000% 05/01/42 FNMA POOL FS1265 4.000% 05/01/42 FNMA POOL FS1262 3.000% 04/01/42 FNMA POOL FS1644 3.000% 04/01/42 FNMA POOL SCONE SERIES B-1 5.000% 5.000% 05/15/22 NEW JERSEY ST ECON DEV AUTH SERIES A 4.150% 06/15/22 PORT AUTH OF NEW YORK & NEW JE 5.000% 10/01/27 RENO NV CAPITAL IMPT REVENUE SERIES A-2 3.750% 06/01/24 99. Subtotal - Bonds - U.S. Special Re AFN ABSPR0POI LLC SERIES 2019-1A CLASS A2 144A 4.460% 05/20/49 | | 06/01/2022 06/01/2022 06/01/2022 06/01/2022 06/01/2022 05/15/2022 06/15/2022 06/15/2022 06/20/2022 06/20/2022 es | Paydown Paydown | | | | | | 0 0 0 0 0 0 0 0 0 0 0 0 0 0 0 0 | (816) | 0 0 0 0 0 0 0 0 0 0 0 0 0 0 0 0 | | 0 0 0 0 0 0 0 0 0 0 0 0 0 | | 0 0 0 0 0 0 0 0 0 0 0 0 0 0 0 0 | | | | .12/01/2044 .01/01/2052 .05/01/2049 .03/01/2042 .04/01/2042 .05/15/2022 .06/15/2022 .06/15/2022 .06/01/2024 XXX | . 1.A 1.A 1.G FE 2.A FE 1.E FE XXX |
| 3140XG-0T-9 3140XG-ZJ-1 31418D-GL-0 59261A-ZB-6 64578E-LL-9 73358W-6X-6 759831-DA-5 090999999 D0109B-AB-1 | FNMA POOL FS0192 2.500% 01/01/52 FNMA POOL FS1252 4.000% 05/01/49 FNMA POOL FS1365 2.500% 03/01/42 FNMA POOL FS1362 3.000% 04/01/42 FNMA POOL FS1362 3.000% 04/01/42 FNMA POOL FS1644 3.000% 04/01/42 FNMA POOL FS1362 3.000% 04/01/42 FNMA POOL FS1362 3.000% 04/01/42 FNMA POOL FS1362 3.000% 04/01/42 FNMA POOL FS1522 3.000% 05/15/22 NEW JERSEY ST ECON DEV AUTH SERIES A 4.150% 06/15/22 PORT AUTH OF NEW YORK & NEW JE 5.000% 10/01/27 RENO NV CAPITAL IMPT REVENUE SERIES A-2 3.750% 06/01/24 ISO Subtotal - Bonds - U.S. Special Rev AFN ABSPROPOT LLC SERIES 2019-1A CLASS A2 AFN ABSPROPOT LLC SERIES 2019-1A CLASS A2 144A AFN ABSPROPOT LLC SERIES 2019-1A CLASS A2 144A | | 06/01/2022 06/01/2022 06/01/2022 06/01/2022 06/01/2022 06/15/2022 06/15/2022 06/20/2022 | Paydown | | | | | | 0 0 0 0 0 0 0 0 0 0 0 0 0 0 0 | (816) | 0 0 0 0 0 0 0 0 0 0 0 0 0 0 | | 0 0 0 0 0 0 0 0 0 0 0 | | 0 0 0 0 0 0 0 0 0 0 0 0 0 | | | | .12/01/2044 01/01/2052 05/01/2049 03/01/2042 04/01/2042 10/01/2049 05/15/2022 06/15/2022 10/01/2027 06/01/2024 XXX .05/20/2049 | . 1.A 1.A 1.G FE 2.A FE 1.E FE 1.E FE XXX . 1.F FE |
| 3140XG-0T-9 3140XG-ZJ-1 314180-GL-0 59261A-ZB-6 64578E-LL-9 73358W-GX-6 739831-DA-5 090999999 D0109B-AB-1 | FNMA POOL FS0192 2.500% 01/01/52 FNMA POOL FS1252 4.000% 05/01/49 FNMA POOL FS1365 2.500% 03/01/42 FNMA POOL FS1365 3.000% 04/01/42 FNMA POOL FS1644 3.000% 04/01/42 FNMA POOL MA3802 3.000% 04/01/42 PNMA TAMINA AUTH NY REVENUE SERIES B-1 5.000% 5.000% 05/16/22 | | 06/01/2022 06/01/2022 06/01/2022 06/01/2022 06/01/2022 05/15/2022 06/15/2022 06/15/2022 06/20/2022 06/20/2022 es | Paydown Paydown | | | | | | 0 0 0 0 0 0 0 0 0 0 0 0 0 0 0 0 0 0 0 | (816) | 0 0 0 0 0 0 0 0 0 0 0 0 0 0 0 0 0 | | 0 0 0 0 0 0 0 0 0 0 0 0 0 | | 0 0 0 0 0 0 0 0 0 0 0 0 0 0 0 | | | | .12/01/2044 .01/01/2052 .05/01/2049 .03/01/2042 .04/01/2042 .05/15/2022 .06/15/2022 .06/15/2022 .06/01/2024 XXX | . 1.A 1.A 1.G FE 2.A FE 1.E FE 1.E FE XXX . 1.F FE |
| 3140XG-0T-9 3140XG-ZJ-1 314180-GL-0 59261A-ZB-6 64578E-LL-9 73358W-GX-6 739831-DA-5 090999999 D0109B-AB-1 | FNMA POOL FS0192 2.500% 01/01/52 FNMA POOL FS1252 4.000% 05/01/42 FNMA POOL FS1265 4.000% 05/01/42 FNMA POOL FS1262 3.000% 04/01/42 FNMA POOL FS1644 3.000% 04/01/42 FNMA POOL STATE SERIES B-1 5.000% 05/15/22 NEW JERSEY ST ECON DEV AUTH SERIES B-1 06/15/22 PORT AUTH OF NEW YORK & NEW JE 5.000% 10/01/27 RENO NV CAPITAL IMPT REVENUE SERIES A 4.150% 909. Subtotal - Bonds - U.S. Special Revenue SERIES 2019-1A CLASS A2 144A AFN ABSPROPOOT LLC SERIES 2019-1A CLASS A2 144A 440% 05/20/49 AFN ABSPROPOUT LLC SERIES 2021-1A CLASS A2 14AN A460% 05/20/49 AFN ABSPROPOUT LLC SERIES 2021-1A CLASS A2 14AN A460% 05/20/49 AFN ABSPROPOUT LLC SERIES 2021-1A CLASS A3 | | 06/01/2022 06/01/2022 06/01/2022 06/01/2022 06/01/2022 06/11/2022 06/15/2022 06/20/2022 06/01/2022 es 05/18/2022 05/18/2022 | Paydown | | | | | | 0 0 0 0 0 0 0 0 0 0 0 0 0 0 0 0 0 | (816) | 0 0 0 0 0 0 0 0 0 0 0 0 0 0 0 0 0 | | 0 0 0 0 0 0 0 0 0 0 0 0 0 | | 0 0 0 0 0 0 0 0 0 0 0 0 0 | | | | .12/01/2044 01/01/2052 05/01/2049 03/01/2042 04/01/2042 10/01/2049 05/15/2022 06/15/2022 10/01/2027 06/01/2024 XXX .05/20/2049 | . 1.A 1.A 1.G FE 2.A FE 1.E FE 1.E FE XXX . 1.F FE |
| 3140XG-0T-9 3140XG-ZJ-1 31418D-GL-0 59261A-ZB-6 64578E-LL-9 73358W-GX-6 759831-DA-5 O9O9999995 D0109B-AB-1 D0109B-AB-1 | FNMA POOL FS0192 2.500% 01/01/52 FNMA POOL FS1256 4.000% 05/01/42 FNMA POOL FS1365 2.500% 03/01/42 FNMA POOL FS1365 2.500% 03/01/42 FNMA POOL FS1364 3.000% 04/01/42 FNMA POOL S1644 3.000% 04/01/42 FNMA POOL MA3802 3.000% 04/01/42 FNMA POOL MA3802 3.000% 04/01/42 FNMA POOL MA3802 3.000% 05/15/22 PORT AUTH OF NEW YORK & NEW JE 5.000% 10/01/27 EREN NV CAPITAL IMPT REVENUE SERIES A 4.150% FN ABSPROPONT LLC SERIES 2019-1A CLASS A2 144A 4.460% 05/20/49 AFN ABSPROPONT LLC SERIES 2019-1A CLASS A2 144A 4.460% 05/20/49 AFN ABSPROPONT LLC SERIES 2019-1A CLASS A2 14A 4.460% 05/20/49 AFN ABSPROPONT LLC SERIES 2019-1A CLASS A2 14A 4.460% 05/20/49 AFN ABSPROPONT LLC SERIES 2021-1A CLASS A3 14N 4.463% 05/20/49 | | 06/01/2022 06/01/2022 06/01/2022 06/01/2022 06/01/2022 06/11/2022 06/15/2022 06/20/2022 06/01/2022 es 05/18/2022 05/18/2022 | Paydown | | | | | | 0 0 0 0 0 0 0 0 0 0 0 0 0 0 0 0 0 0 0 | (816) | 0 0 0 0 0 0 0 0 0 0 0 0 0 0 0 0 0 0 | | 0 0 0 0 0 0 0 0 0 0 0 0 | | 0 0 0 0 0 0 0 0 0 0 0 0 0 0 0 | | | | .12/01/2044 01/01/2052 05/01/2042 03/01/2042 04/01/2042 10/01/2049 05/15/2022 06/15/2022 06/01/2027 06/01/2027 06/01/2027 05/20/2049 05/20/2049 | 1.A 1.A 1.G FE 2.A FE 1.E FE 1.E FE XXX 1.F FE 1.F FE |
| 3140XG-0T-9 3140XG-ZJ-1 31418D-GL-0 59261A-ZB-6 64578E-LL-9 73358W-GX-6 759831-DA-5 090999999 D0109B-AB-1 00109B-AB-1 00110X-AC-8 | FNMA POOL FS0192 2.500% 01/01/52 FNMA POOL FS1252 4.000% 05/01/49 FNMA POOL FS1365 2.500% 03/01/42 FNMA POOL FS1362 3.000% 04/01/42 FNMA POOL FS1362 3.000% 04/01/42 FNMA POOL FS1644 3.000% 04/01/42 FNMA POOL FS1362 3.000% 04/01/42 FNMA POOL FS1362 3.000% 04/01/42 FNMA POOL MA3802 3.000% 04/01/42 FNMA POOL MA3802 3.000% 04/01/42 FNMA POOL MA3802 3.000% 04/01/42 MET TRANSPRTN AUTH NY REVENUE SERIES B-1 5.000% 5.000% 05/15/22 EON DEV AUTH SERIES A 4.150% 06/15/22 FORT AUTH OF NEW YORK & NEW JE 5.000% 10/01/27 RENO NV CAPITAL IMPT REVENUE SERIES A-2 3.750% 06/01/24 199. Subtotal - Bonds - U.S. Special Rev AFN ABSPROPO01 LLC SERIES 2019-1A CLASS A2 144A 4.460% 05/20/49 AFN ABSPROPO01 LLC SERIES 2019-1A CLASS A2 144A 4.460% 05/20/49 AFN ABSPROPO01 LLC SERIES 2019-1A CLASS A3 144A 3.030% 05/20/49 AFN ABSPROPO01 LLC SERIES 2019-1A CLASS A3 | | 06/01/2022 06/01/2022 06/01/2022 06/01/2022 06/01/2022 06/15/2022 06/15/2022 06/20/2022 06/11/2022 05/18/2022 05/18/2022 05/20/2022 | Paydown | | | | 16,580 | | 0 0 0 0 0 0 0 0 0 0 0 0 0 0 0 0 0 0 0 | | 0 0 0 0 0 0 0 0 0 0 0 0 0 0 0 0 0 | | 0 0 0 0 0 0 0 0 0 0 0 0 0 | | 0 0 0 0 0 0 0 0 0 0 0 0 0 | | (68, 148) 0 (113, 893) | | .12/01/2044 01/01/2052 05/01/2042 03/01/2042 04/01/2042 10/01/2049 05/15/2022 06/15/2022 06/01/2024 05/20/2049 05/20/2049 05/20/2051 | 1.A 1.A 1.G FE 2.A FE 1.E FE 1.E FE XXX . 1.F FE 1.F FE |
| 3140XG-0T-9 3140XG-ZJ-1 314180-GL-0 59261A-ZB-6 64578E-LL-9 73358W-6X-6 759831-DA-5 090999999 00109B-AB-1 00109B-AB-1 00100X-AC-8 007944-AE-1 | FNMA POOL FS0192 2.500% 01/01/52 FNMA POOL FS126 4.000% 05/01/49 FNMA POOL FS1365 2.500% 03/01/42 FNMA POOL FS1364 3.000% 04/01/42 FNMA POOL FS1644 3.000% 05/10/49 MET TRANSPRIN AUTH NY REVENUE SERIES B-1 5.000% 05/15/22 PORT AUTH OF NEW YORK & NEW JE PORT AUTH OF NEW YORK & NEW JE 10/01/27 REND NV CAPITAL IMPT REVENUE SERIES A-2 3.750% 06/01/24 109 SUbtotal - Bonds - U.S. Special Rev AFN ABSPROPO1 LLC SERIES 2019-14 CLASS A2 144A 4.60% 05/20/49 AFN ABSPROPO1 LLC SERIES 202-14 CLASS A3 144A 3.03% 05/20/49 AFN ABSPROPO1 LLC SERIES 2019-14 CLASS A3 144A 3.03% 05/20/49 AFN ABSPROPO1 LLC SERIES 202-14 CLASS A3 144A 3.03% 05/20/49 AFN ABSPREVENT LC SERIES 202-14 CLASS A3 144A 3.03% 05/20/49 AFN ABSPREVENT LC SERIES 202-14 CLAS | | 06/01/2022 06/01/2022 06/01/2022 06/01/2022 06/15/2022 06/15/2022 06/15/2022 06/20/2022 06/01/2022 05/18/2022 05/18/2022 05/20/2022 04/12/2022 04/07/2022 | Paydown | | | | 1, 16, 580 | | 0 0 0 0 0 0 0 0 0 0 0 0 0 0 0 0 0 0 0 | | 0 0 0 0 0 0 0 0 0 0 0 0 0 0 0 0 0 0 0 | | 0 0 0 0 0 0 0 0 0 0 0 0 0 0 0 0 0 0 0 | | 0 0 0 0 0 0 0 0 0 0 0 0 0 0 0 0 0 | | (68, 148) 0 (113, 893) (83, 947) | | .12/01/2044 01/01/2052 05/01/2049 03/01/2042 04/01/2042 04/01/2042 05/15/2022 06/15/2022 06/01/2024 06/01/2024 05/20/2049 05/20/2049 05/20/2051 09/01/2024 | . 1.A 1.A 1.G FE 2.A FE 1.E FE XXX . 1.F FE 1.F FE 1.F FE 1.F FE |
| 3140XG-0T-9 3140XG-ZJ-1 31418D-GL-0 59261A-ZB-6 64578E-LL-9 73358W-GX-6 739831-DA-5 O9O9999990 00109B-AB-1 00109B-AB-1 00109B-AB-1 00109B-AB-1 00109B-AB-4 007944-AE-1 02360B-AK-8 | FNMA POOL FS0192 2.500% 01/01/52 FNMA POOL FS1252 4.000% 05/01/42 FNMA POOL FS1265 4.000% 05/01/42 FNMA POOL FS1262 3.000% 10/01/42 FNMA POOL FS1644 3.000% 10/01/42 FNMA POOL FS1645 3.000% 10/01/42 FNMA POOL FS1644 3.000% 10/01/42 FNMA POOL FS1644 3.000% 10/01/42 FNMA POOL SCOM SCOM EV MET TRANSPRIN AUTH NY REVENUE SERIES B-1 5.000% 05/15/22 PORT AUTH OF NEW YORK & NEW JE PORT AUTH OF NEW YORK & NEW JE 10/01/27 REND NV CAPITAL IMPT REVENUE SERIES A -2 3.750% 06/01/24 99. Subtotal - Bonds - U.S. Special Re AFN ABSPROPO01 LLC SERIES 2019-1A CLASS A2 144A 4.460% 05/20/49 AFN ABSPROPO1 LLC SERIES 2021-1A CLASS A2 144A 3.030% 05/20/51 AFN ABSPROPO1 LLC SERIES 2021-1A CLASS A3 144A 4.460% 05/20/49 AFN ABSPROPO1 LLC SERIES 2021-1A CLASS A3 144A 3.030% 05/20/51 ADVENT HEALTH SYSTEM 2.433% 09/01/24 AUREBN COPP 1.750% 03/15/28 <td></td> <td>06/01/2022 06/01/2022 06/01/2022 06/01/2022 06/01/2022 06/11/2022 06/15/2022 06/20/2022 06/01/2022 05/18/2022 05/18/2022 05/20/2022 04/07/2022 04/07/2022</td> <td>Paydown</td> <td></td> <td></td> <td></td> <td></td> <td></td> <td>0 0 0 0 0 0 0 0 0 0 0 0 0 0 0 0 0 0 0</td> <td></td> <td>0 0 0 0 0 0 0 0 0 0 0 0 0 0 0 0 0 0 0</td> <td></td> <td>0 0 0 0 0 0 0 0 0 0 0 0 0 0 0 0 0 0 0</td> <td>53, 151 18, 204 86, 540 14, 004 22, 633 50, 678 1, 500, 000 100, 000 100, 000 3, 943, 389 994, 578 842 1, 249, 440 3, 425, 000 2, 697, 890</td> <td>0 0 0 0 0 0 0 0 0 0 0 0 0 0 0 0 0 0 0</td> <td></td> <td></td> <td></td> <td>.12/01/2044 01/01/2052 05/01/2042 03/01/2042 04/01/2042 05/05/2022 06/15/2022 06/01/2027 06/01/2027 06/01/2027 05/20/2049 05/20/2049 05/20/2049 05/20/2049 05/20/2049 05/20/2049 05/20/2049 05/20/2049 05/20/2049 05/20/2049 05/20/2049 05/20/2049 05/20/2049 05/20/2049 05/20/2049 05/20/2049 05/20/2049 05/20/2049 03/15/2022</td> <td>1.A 1.A 1.G FE 2.A FE 1.E FE 1.F FE XXX 1.F FE 1.F FE 1.F FE 2.8 FE</td> | | 06/01/2022 06/01/2022 06/01/2022 06/01/2022 06/01/2022 06/11/2022 06/15/2022 06/20/2022 06/01/2022 05/18/2022 05/18/2022 05/20/2022 04/07/2022 04/07/2022 | Paydown | | | | | | 0 0 0 0 0 0 0 0 0 0 0 0 0 0 0 0 0 0 0 | | 0 0 0 0 0 0 0 0 0 0 0 0 0 0 0 0 0 0 0 | | 0 0 0 0 0 0 0 0 0 0 0 0 0 0 0 0 0 0 0 | 53, 151 18, 204 86, 540 14, 004 22, 633 50, 678 1, 500, 000 100, 000 100, 000 3, 943, 389 994, 578 842 1, 249, 440 3, 425, 000 2, 697, 890 | 0 0 0 0 0 0 0 0 0 0 0 0 0 0 0 0 0 0 0 | | | | .12/01/2044 01/01/2052 05/01/2042 03/01/2042 04/01/2042 05/05/2022 06/15/2022 06/01/2027 06/01/2027 06/01/2027 05/20/2049 05/20/2049 05/20/2049 05/20/2049 05/20/2049 05/20/2049 05/20/2049 05/20/2049 05/20/2049 05/20/2049 05/20/2049 05/20/2049 05/20/2049 05/20/2049 05/20/2049 05/20/2049 05/20/2049 05/20/2049 03/15/2022 | 1.A 1.A 1.G FE 2.A FE 1.E FE 1.F FE XXX 1.F FE 1.F FE 1.F FE 2.8 FE |
| 3140XG-0T-9 3140XG-ZJ-1 31418D-GL-0 59261A-ZB-6 64578E-LL-9 73358W-GX-6 739831-DA-5 O9O9999990 00109B-AB-1 00109B-AB-1 00109B-AB-1 00109B-AB-1 00109B-AB-4 007944-AE-1 02360B-AK-8 | FNMA POOL FS0192 2.500% 01/01/52 FNMA POOL FS1252 4.000% 05/01/42 FNMA POOL FS1265 4.000% 05/01/42 FNMA POOL FS1262 3.000% 10/01/42 FNMA POOL FS1644 3.000% 10/01/42 FNMA POOL FS1645 3.000% 10/01/42 FNMA POOL FS1644 3.000% 10/01/42 FNMA POOL FS1644 3.000% 10/01/42 FNMA POOL SCOM SCOM EV MET TRANSPRIN AUTH NY REVENUE SERIES B-1 5.000% 05/15/22 PORT AUTH OF NEW YORK & NEW JE PORT AUTH OF NEW YORK & NEW JE 10/01/27 REND NV CAPITAL IMPT REVENUE SERIES A -2 3.750% 06/01/24 99. Subtotal - Bonds - U.S. Special Re AFN ABSPROPO01 LLC SERIES 2019-1A CLASS A2 144A 4.460% 05/20/49 AFN ABSPROPO1 LLC SERIES 2021-1A CLASS A2 144A 3.030% 05/20/51 AFN ABSPROPO1 LLC SERIES 2021-1A CLASS A3 144A 4.460% 05/20/49 AFN ABSPROPO1 LLC SERIES 2021-1A CLASS A3 144A 3.030% 05/20/51 ADVENT HEALTH SYSTEM 2.433% 09/01/24 AUREBN COPP 1.750% 03/15/28 <td></td> <td>06/01/2022 06/01/2022 06/01/2022 06/01/2022 06/01/2022 06/11/2022 06/15/2022 06/20/2022 06/01/2022 05/18/2022 05/18/2022 05/20/2022 04/07/2022 04/07/2022</td> <td>Paydown</td> <td></td> <td></td> <td></td> <td></td> <td></td> <td>0 0 0 0 0 0 0 0 0 0 0 0 0 0 0 0 0 0 0</td> <td></td> <td>0 0 0 0 0 0 0 0 0 0 0 0 0 0 0 0 0 0 0</td> <td></td> <td>0 0 0 0 0 0 0 0 0 0 0 0 0 0 0 0 0 0</td> <td>53, 151 18, 204 86, 540 14, 004 22, 633 50, 678 1, 500, 000 100, 000 100, 000 3, 943, 389 994, 578 842 1, 249, 440 3, 425, 000 2, 697, 890</td> <td>0 0 0 0 0 0 0 0 0 0 0 0 0 0 0 0 0 0 0</td> <td></td> <td></td> <td></td> <td>.12/01/2044 01/01/2052 05/01/2042 03/01/2042 04/01/2042 05/05/2022 06/15/2022 06/01/2027 06/01/2027 06/01/2027 05/20/2049 05/20/2049 05/20/2049 05/20/2049 05/20/2049 05/20/2049 05/20/2049 05/20/2049 05/20/2049 05/20/2049 05/20/2049 05/20/2049 05/20/2049 05/20/2049 05/20/2049 05/20/2049 05/20/2049 05/20/2049 03/15/2022</td> <td>1.A 1.A 1.G FE 2.A FE 1.E FE 1.F FE XXX 1.F FE 1.F FE 1.F FE 2.8 FE</td> | | 06/01/2022 06/01/2022 06/01/2022 06/01/2022 06/01/2022 06/11/2022 06/15/2022 06/20/2022 06/01/2022 05/18/2022 05/18/2022 05/20/2022 04/07/2022 04/07/2022 | Paydown | | | | | | 0 0 0 0 0 0 0 0 0 0 0 0 0 0 0 0 0 0 0 | | 0 0 0 0 0 0 0 0 0 0 0 0 0 0 0 0 0 0 0 | | 0 0 0 0 0 0 0 0 0 0 0 0 0 0 0 0 0 0 | 53, 151 18, 204 86, 540 14, 004 22, 633 50, 678 1, 500, 000 100, 000 100, 000 3, 943, 389 994, 578 842 1, 249, 440 3, 425, 000 2, 697, 890 | 0 0 0 0 0 0 0 0 0 0 0 0 0 0 0 0 0 0 0 | | | | .12/01/2044 01/01/2052 05/01/2042 03/01/2042 04/01/2042 05/05/2022 06/15/2022 06/01/2027 06/01/2027 06/01/2027 05/20/2049 05/20/2049 05/20/2049 05/20/2049 05/20/2049 05/20/2049 05/20/2049 05/20/2049 05/20/2049 05/20/2049 05/20/2049 05/20/2049 05/20/2049 05/20/2049 05/20/2049 05/20/2049 05/20/2049 05/20/2049 03/15/2022 | 1.A 1.A 1.G FE 2.A FE 1.E FE 1.F FE XXX 1.F FE 1.F FE 1.F FE 2.8 FE |
| 3140XG-0T-9 3140XG-ZJ-1 31418D-GL-0 59261A-ZB-6 64578E-LL-9 73358W-GX-6 739831-DA-5 O9O9999990 00109B-AB-1 00109B-AB-1 00109B-AB-1 00109B-AB-1 00109B-AB-4 007944-AE-1 02360B-AK-8 | FNMA POOL FS0192 2.500% 01/01/52 FNMA POOL FS1252 4.000% 05/01/49 FNMA POOL FS1365 2.500% 03/01/42 FNMA POOL FS1362 3.000% 04/01/42 FNMA POOL IN3802 3.000% 04/01/42 FNMA POOL IN3802 3.000% 04/01/42 FNMA POOL IN43802 3.000% 04/01/42 MET TRANSPRTN AUTH NY REVENUE SERIES B-1 5.000% 5.000% 05/15/22 ECON DEV AUTH SERIES A 4.150% 06/15/22 PORT AUTH OF NEW YORK & NEW JE 5.000% 10/01/27 RENO NV CAPITAL IMPT REVENUE SERIES A-2 3.750% 06/01/24 129. Subtotal - Bonds - U.S. Special Rev AFN ABSPROPO1 LLC SERIES 2019-1A CLASS A2 144A 4.460% 05/20/49 AFN ABSPROPO1 LLC SERIES 2019-1A CLASS A2 144A 4.460% 05/20/49 AFN ABSPROPO1 LLC SERIES 2019-1A CLASS A3 144A 3.030% 05/20/49 AFN ABSPROPO1 LLC SERIES 2019-1A CLASS A3 144A 4.460% 05/20/49 AFN ABSPROPO1 LLC SERIES 2019-1A CLASS A3 144A 4.4 | | 06/01/2022 06/01/2022 06/01/2022 06/01/2022 06/15/2022 06/15/2022 06/15/2022 06/20/2022 06/01/2022 05/18/2022 05/18/2022 05/20/2022 04/12/2022 04/07/2022 | Paydown | | | | 1, 16, 580 | | 0 | | 0 0 0 0 0 0 0 0 0 0 0 0 0 0 0 0 0 0 0 | | 0 0 0 0 0 0 0 0 0 0 0 0 0 0 0 0 0 0 0 | | 0 0 0 0 0 0 0 0 0 0 0 0 0 0 0 0 0 0 0 | | (68, 148) 0 (113, 893) (83, 947) | | .12/01/2044 01/01/2052 05/01/2049 03/01/2042 04/01/2042 04/01/2042 05/15/2022 06/15/2022 06/01/2024 06/01/2024 05/20/2049 05/20/2049 05/20/2051 09/01/2024 | 1.A 1.A 1.G FE 2.A FE 1.E FE 1.F FE XXX 1.F FE 1.F FE 1.F FE 2.8 FE |
| 3140XG-0T-9 3140XG-ZJ-1 31418D-GL-0 59261A-ZB-6 64578E-LL-9 73358W-6X-6 759831-DA-5 090999999 00109B-AB-1 00109B-AB-1 00109B-AB-1 00109B-AB-1 00198-AA-1 00198-AA-1 00198-AA-1 | FNMA POOL FS0192 2.500% 01/01/52 FNMA POOL FS126 4.000% 05/01/49 FNMA POOL FS1365 2.500% 03/01/42 FNMA POOL FS1364 3.000% 04/01/42 FNMA POOL FS1364 3.000% 05/10/49 MET TRANSPRIN AUTH NY REVENUE SERIES B-1 5.000% 5.000% 05/15/22 PORT AUTH OF NEW YORK & NEW JE 5.000% PORT AUTH OF NEW YORK & NEW JE 5.000% 10/01/27 FRND NV CAPITAL IMPT REVENUE SERIES A-2 3.750% 06/01/24 IS9 SUbtotal - Bonds - U.S. Special Rev AFN A85PR0P01 LLC SERIES 2019-14 CLASS A2 144A 4.460% 05/20/49 ARN A85PR0P01 LLC SERIES 2021-14 CLASS A3 144A 3.03% 05/20/49 ARN A85PR0P01 LLC SERIES 2021-14 CLASS A3 144A 3.03% 05/20/49 ARN A85PR0P01 LLC SERIES 2021-14 CLASS A3 144A 3.03% 05/20/49 ARN A85PR0P01 LLC SERIES 2021-14 CLASS A3 144A 3.03% 05/20/49 ARN A85PR0P01 LLC SERIES 2021-14 CLASS A3 144A 3.03% 05/20/49 ARN A85PR014 | | 06/01/2022 06/01/2022 06/01/2022 | Paydown | | | | 16,580 .87,649 .13,025 .21,536 .51,262 .1,494,255 | | 0 | (816) | 0 0 0 0 0 0 0 0 0 0 0 0 0 0 0 0 0 0 0 | | 0 0 0 0 0 0 0 0 0 0 0 0 0 0 0 0 0 0 0 | | 0 0 0 0 0 0 0 0 0 0 0 0 0 0 0 0 0 0 0 | | | | .12/01/2044 01/01/2052 05/01/2049 03/01/2042 04/01/2042 04/01/2042 05/15/2022 06/15/2022 06/01/2024 06/01/2024 05/20/2049 05/20/2049 05/20/2051 09/01/2024 03/15/2028 09/11/2024 | 1.A 1.A 1.G FE 2.A FE 1.E FE XXXX 1.F FE 1.F FE 1.F FE 2.8 FE 1.8 FE |
| 3140XG-0T-9 3140XG-ZJ-1 31418D-GL-0 59261A-ZB-6 64578E-LL-9 73358W-6X-6 759831-DA-5 090999999 00109B-AB-1 00109B-AB-1 00109B-AB-1 00109B-AB-1 00109B-AB-1 00109B-AB-1 00109B-AB-1 | FNMA POOL FS0192 2.500% 01/01/52 FNMA POOL FS1252 4.000% 05/01/49 FNMA POOL FS1365 2.500% 03/01/42 FNMA POOL FS1362 3.000% 04/01/42 FNMA POOL IN3802 3.000% 04/01/42 FNMA POOL IN3802 3.000% 04/01/42 FNMA POOL IN43802 3.000% 04/01/42 MET TRANSPRTN AUTH NY REVENUE SERIES B-1 5.000% 5.000% 05/15/22 ECON DEV AUTH SERIES A 4.150% 06/15/22 PORT AUTH OF NEW YORK & NEW JE 5.000% 10/01/27 RENO NV CAPITAL IMPT REVENUE SERIES A-2 3.750% 06/01/24 129. Subtotal - Bonds - U.S. Special Rev AFN ABSPROPO1 LLC SERIES 2019-1A CLASS A2 144A 4.460% 05/20/49 AFN ABSPROPO1 LLC SERIES 2019-1A CLASS A2 144A 4.460% 05/20/49 AFN ABSPROPO1 LLC SERIES 2019-1A CLASS A3 144A 3.030% 05/20/49 AFN ABSPROPO1 LLC SERIES 2019-1A CLASS A3 144A 4.460% 05/20/49 AFN ABSPROPO1 LLC SERIES 2019-1A CLASS A3 144A 4.4 | | 06/01/2022 06/01/2022 06/01/2022 06/01/2022 06/01/2022 06/11/2022 06/15/2022 06/20/2022 06/01/2022 05/18/2022 05/18/2022 05/20/2022 04/07/2022 04/07/2022 | Paydown | | | | | | 0 0 0 0 0 0 0 0 0 0 0 0 0 0 0 0 0 0 0 | | 0 0 0 0 0 0 0 0 0 0 0 0 0 0 0 0 0 0 0 | | 0 0 0 0 0 0 0 0 0 0 0 0 0 0 0 0 0 0 0 | 53, 151 18, 204 86, 540 14, 004 22, 633 50, 678 1, 500, 000 100, 000 100, 000 3, 943, 389 994, 578 842 1, 249, 440 3, 425, 000 2, 697, 890 | 0 0 0 0 0 0 0 0 0 0 0 0 0 0 0 0 0 0 0 | | | | .12/01/2044 01/01/2052 05/01/2042 03/01/2042 04/01/2042 05/05/2022 06/15/2022 06/01/2027 06/01/2027 06/01/2027 05/20/2049 05/20/2049 05/20/2049 05/20/2049 05/20/2049 05/20/2049 05/20/2049 05/20/2049 05/20/2049 05/20/2049 05/20/2049 05/20/2049 05/20/2049 05/20/2049 05/20/2049 05/20/2049 05/20/2049 05/20/2049 03/15/2022 | 1.A 1.A 1.G FE 2.A FE 1.E FE XXXX 1.F FE 1.F FE 1.F FE 2.8 FE 1.8 FE |
| 3140XG-0T-9 3140XG-ZJ-1 31418D-GL-0 59261A-ZB-6 64578E-LL-9 73358W-GX-6 759831-DA-5 <u>0909999995</u> 00109B-AB-1 00109B-AB-1 00109B-AB-1 00109B-AB-1 00109B-AB-1 00109A-AB-1 00109A-AB-1 00109A-AB-1 00109A-AB-1 00109A-AB-1 00109A-AB-1 00109A-AB-1 0010A-AC-8 007803-DM-9 | FNMA POOL FS0192 2.500% 01/01/52 FNMA POOL FS126 4.000% 05/01/49 FNMA POOL FS1365 2.500% 03/01/42 FNMA POOL FS1364 3.000% 04/01/42 FNMA POOL FS1364 3.000% 05/10/49 MET TRANSPRIN AUTH NY REVENUE SERIES B-1 5.000% 5.000% 05/15/22 PORT AUTH OF NEW YORK & NEW JE 5.000% PORT AUTH OF NEW YORK & NEW JE 5.000% 10/01/27 FRND NV CAPITAL IMPT REVENUE SERIES A-2 3.750% 06/01/24 IS9 SUbtotal - Bonds - U.S. Special Rev AFN A85PR0P01 LLC SERIES 2019-14 CLASS A2 144A 4.460% 05/20/49 ARN A85PR0P01 LLC SERIES 2021-14 CLASS A3 144A 3.03% 05/20/49 ARN A85PR0P01 LLC SERIES 2021-14 CLASS A3 144A 3.03% 05/20/49 ARN A85PR0P01 LLC SERIES 2021-14 CLASS A3 144A 3.03% 05/20/49 ARN A85PR0P01 LLC SERIES 2021-14 CLASS A3 144A 3.03% 05/20/49 ARN A85PR0P01 LLC SERIES 2021-14 CLASS A3 144A 3.03% 05/20/49 ARN A85PR014 | | 06/01/2022 06/01/2022 06/01/2022 | Paydown | | | | 16,580 .87,649 .13,025 .21,536 .51,262 .1,494,255 | | 0 0 0 0 0 0 0 0 0 0 0 0 0 0 0 0 0 0 0 | (816) | 0 0 0 0 0 0 0 0 0 0 0 0 0 0 0 0 0 0 0 | | 0 0 0 0 0 0 0 0 0 0 0 0 0 0 0 0 0 0 0 | | 0 0 0 0 0 0 0 0 0 0 0 0 0 0 0 0 0 0 0 | | | | .12/01/2044 01/01/2052 05/01/2049 03/01/2042 04/01/2042 04/01/2042 05/15/2022 06/15/2022 06/01/2024 06/01/2024 05/20/2049 05/20/2049 05/20/2051 09/01/2024 03/15/2028 09/11/2024 | 1.A 1.A 1.G FE 2.A FE 1.E FE XXXX 1.F FE 1.F FE 1.F FE 2.8 FE 1.8 FE |

SCHEDULE D - PART 4

| r | | | | | | | | | | 1 | | | | | 1 | 1 | 1 | 1 | | | · · · · · · · · · · · · · · · · · · · |
|--------------|---|------|--------------|----------------------------|--------------|-------------|-----------|-------------|------------|------------|-------------|-------------|--------------|-----------|-----------|-------------|-----------|------------|-----------|--------------|---------------------------------------|
| 1 | 2 | 3 | 4 | 5 | 6 | 7 | 8 | 9 | 10 | Ch | nange In Bo | ok/Adjusted | Carrying Val | lue | 16 | 17 | 18 | 19 | 20 | 21 | 22 |
| | | | | | | | | | | 11 | 12 | 13 | 14 | 15 | | | | | | | NAIC |
| | | | | | | | | | | | | 10 | | 10 | | | | | | | |
| | | | | | | | | | | | | | | | | | | | | | Desig- |
| | | | | | | | | | | | | | | | | | | | | | nation, |
| | | | | | | | | | | | | | | | | | | | | | |
| | | | | | | | | | | | | | | | | | | | | | NAIC |
| | | | | | | | | | | | | | Total | Total | | | | | | | Desig- |
| | | | | | | | | | | | | 0 | | | | | | | Dand | | |
| | | | | | | | | | | | | Current | Change in | Foreign | | | | | Bond | | nation |
| | | | | | | | | | | | | Year's | Book/ | Exchange | Book/ | | | | Interest/ | | Modifier |
| | | | | | | | | | DalaaVaaa | | 0 | | | | | E a nationa | | | | 01-1-1 | |
| | | | | | | | | | Prior Year | | Current | Other Than | Adjusted | Change in | Adjusted | Foreign | | | Stock | Stated | and |
| | | | | | | | | | Book/ | Unrealized | Year's | Temporary | Carrying | Book | Carrying | Exchange | Realized | | Dividends | Con- | SVO |
| | | | | | Niversia and | | | | | | | | | | | | | Tatal Oala | | | |
| CUSIP | | | | | Number of | | | | Adjusted | Valuation | (Amor- | Impairment | Value | /Adjusted | Value at | Gain | Gain | Total Gain | Received | tractual | Admini- |
| Ident- | | For- | Disposal | Name | Shares of | Consid- | | Actual | Carrying | Increase/ | tization)/ | Recog- | (11 + 12 - | Carrying | Disposal | (Loss) on | (Loss) on | (Loss) on | During | Maturity | strative |
| | Description | | | | | | DINKI | | | | | | | | | | | | 0 | | |
| ification | Description | eign | Date | of Purchaser | Stock | eration | Par Value | Cost | Value | (Decrease) | Accretion | nized | 13) | Value | Date | Disposal | Disposal | Disposal | Year | Date | Symbol |
| | ARROYO MORTGAGE TRUST SERIES 2019-2 CLASS A2 | | | | | | | | | | | | | | | | | | | | |
| 042858-AB-6 | | | 06/01/2022 | Paudown | | | | | 0 | 0 | | 0 | | 0 | | ٥ | 0 | 0 | 557 | 04/25/2049 | 1 / |
| 042030-AD-0 | | | | Paydown | | | | | v | 0 | | 0 | | 0 | | 0 | 0 | 0 | | | 1.0 |
| | ARROYO MORTGAGE TRUST SERIES 2019-1 CLASS A1 | | | | | | | | | | | | | | | | | | | | |
| 042859-AA-6 | 144A 3.805% 01/25/49 | | 06/01/2022 | Paydown | | | | | Ω | 0 | | 0 | | 0 | | 0 | 0 | 0 | | 01/25/2049 | 1.A |
| | AVIATION CAPITAL GROUP SERIES 144A 5.500% | | | | | | | | | | | | | | | | | | | | |
| 05369A-AH-4 | | | 04/06/2022 | Morgan Stanley | | 0 000 010 | 2 200 000 | 2 207 205 | ^ | ^ | 2 205 700 | ^ | 2 205 760 | ^ | 0 005 700 | • | 77 664 | 77 554 | 10 050 | 10/15/0004 | 2 B EF |
| UD309A-AH-4 | | | 04/06/2022 | Morgan Stanley | | 2,383,313 | 2,320,000 | 2,297,705 | V | 0 | 2,305,762 | 0 | 2,305,762 | 0 | 2,305,762 | 0 | 77 , 551 | 77,551 | | 12/15/2024 | 2.0 FE |
| 1 | AVIS BUDGET RENTAL CAR FUNDIN SERIES 2019-2A | | 1 | | | 1 | | 1 | | 1 | 1 | 1 | 1 | | | | 1 | | | | |
| 05377R-DN-1 | CLASS C 144A 4.240% 09/22/25 | | 04/29/2022 | Bank of America | | | | | | 0 | | 0 | 2 | 0 | | 0 | (7,631) | (7,631) | 7,049 | | 2.B FE |
| | AVIS BUDGET RENTAL CAR FUNDIN SERIES 2019-3A | | | Citigroup Global Markets | | | | , | | | | | | | | | , 201) | | , | | |
| 050770 00 0 | | | 04/10/0000 | ortigioup diobar markets | | 005 400 | 000 000 | 000 040 | 000 000 | · · | - | - | | - | 000 005 | _ | (04 550) | (04 550) | 0.070 | 00/00/0000 | 0.0.55 |
| 05377R-DS-0 | | | 04/12/2022 | | | | | | | 0 | | 0 | 3 | 0 | | 0 | (34,558) | (34,558) | 8,978 | | 2.B FE |
| 06051G-HF-9 | BANK OF AMERICA CORP 3.550% 03/05/24 | | 04/07/2022 | Morgan Stanley | | | | | 0 | 0 | 746, 174 | 0 | 746, 174 | 0 | 746,174 | 0 | | | | 03/05/2024 | 1.F FE |
| | BARCLAYS COMMERCIAL MORTGAGE S SERIES 2019-C4 | | | | | | | | | 1 | 1 | | | | | | | | | | |
| 07335C-AG-9 | | | 04/12/2022 | Morgan Stanley | | | | 617,968 | 0 | <u>م</u> | | 0 | | 0 | 613,531 | 0 | (46,343) | (46,343) | | | 1 4 |
| 0/3330-A0-9 | | | 04/ 12/ 2022 | worgan stanley | | | | 017,900 | v | 0 | | 0 | | 0 | | 0 | | (40, 343) | | | 1.A |
| | BENEFIT STREET PARTNERS CLO LT SERIES 2018- | | | | | | | | | | | | | | | | | | | | |
| 08181V-AS-4 | 16A CLASS BR 144A 2.594% 01/17/32 | | 04/08/2022 | Deutsche Bank | | 3,957,080 | 4,000,000 | 4,000,000 | 4,000,000 | 0 | 0 | 0 | 0 | 0 | 4,000,000 | 0 | (42,920) | (42,920) | | 01/17/2032 | 1.B FE |
| 08652B-AA-7 | BEST BUY CO INC 4.450% 10/01/28 | | 04/06/2022 | Morgan Stanley | | 5, 191,050 | | 5,731,150 | | 0 | 5,645,810 | 0 | 5,645,810 | 0 | 5,645,810 | 0 | (454,760) | (454,760) | | 10/01/2028 | |
| | | | | | | | | | | 0 | | 0 | | 0 | | 0 | | | | | |
| 092113-AH-2 | | | 04/07/2022 | Morgan Stanley | | | 750,000 | | V | 0 | | 0 | | 0 | | 0 | 5,480 | 5,480 | 11,599 | 11/30/2023 | 2.A FE |
| | BLACKSTONE SECURED LEND SERIES 144A 2.850% | | | | | | | | | | | | | | | | | | | | |
| 09261X-AF-9 | 09/30/28 | | 04/29/2022 | MARKETAXESS EUROPE LII | | 3,236,657 | | 3,816,659 | 0 | 0 | 3,819,219 | 0 | 3,819,219 | 0 | 3,819,219 | 0 | (582,563) | (582,563) | | | 2.C FE |
| | | | 04/07/2022 | | | | | | p | 0 | | 0 | | | | 0 | (4,859) | | 17, 111 | | |
| 097023-CC-7 | | | | Morgan Stanley | | | 1,000,000 | | V | 0 | | 0 | | 0 | | 0 | (4,809) | (4,859) | | 03/01/2024 | 2.6 FE |
| | BRISTOL MYERS SQUIBB CO SERIES WI 2.900% | | | | | | | | | | | | | | | | | | | | |
| 110122-CM-8 | 07/26/24 | | 04/07/2022 | Morgan Stanley | | | | 1,993,967 | 0 | 0 | 1,996,490 | 0 | 1,996,490 | 0 | 1,996,490 | 0 | | | | 07/26/2024 | 1.F FE |
| | BRISTOL MYERS SQUIBB CO SERIES WI 3.875% | | | | | , , , | , , | ,, | | | | | | | | | , | , | , . | | |
| 440400 00 0 | | | 04/07/0000 | | | 000 075 | 000,000 | 014 040 | | | 005 007 | | 005 007 | | 005 007 | 0 | (4.000) | (1.000) | 5 744 | 00 /45 /0005 | 4 5 55 |
| 110122-DC-9 | | | 04/07/2022 | Morgan Stanley | | | | | V | 0 | | 0 | | 0 | | 0 | (4,962) | (4,962) | 5,741 | 08/15/2025 | 1.F FE |
| | BRISTOL MYERS SQUIBB CO SERIES WI 3.875% | | | | | | | | | | | | | | | | | | | | |
| 110122-DC-9 | 08/15/25 | | 04/04/2022 | Call 103.2850 | | | | | 0 | 0 | | 0 | | 0 | | 0 | (33,893) | (33,893) | | 08/15/2025 | 1.F FE |
| | CCG RECEIVABLES TRUST SERIES 2020-1 CLASS C | | | | | | | | | | | | | | | | | | | | |
| 105000 10 1 | | | | | | 4 070 450 | 4 750 000 | 4 740 700 | 4 740 000 | | | | | | 4 740 040 | | (70,007) | (70,007) | | 10/11/0007 | |
| 12509D-AD-4 | 144A 1.840% 12/14/27 | | 04/21/2022 | Chase | | 1,670,156 | | 1,749,763 | 1,749,820 | 0 | 24 | 0 | 24 | 0 | 1,749,843 | 0 | (79,687) | (79,687) | 11,717 | 12/14/2027 | 1.F FE |
| | CCG RECEIVABLES TRUST SERIES 2020-1 CLASS D | | | First Union Capital | | | | | | | | | | | | | | | | | |
| 12509D-AE-2 | 144A 2.680% 12/14/27 | | 04/21/2022 | Markets | | 1,207,943 | | 1,280,741 | 1,280,801 | 0 | 24 | 0 | 24 | 0 | 1,280,824 | 0 | | | | 12/14/2027 | 2.A FE |
| | CAPITAL AUTOMOTIVE REIT SERIES 2020-1A CLASS | | | | | ,, | | ····· | | | | | | | | | | | , 100 | | |
| 1051011 45 0 | | | 04/10/0000 | 00 First Brates | | 000 040 | 710 110 | 710 000 | 710.050 | | 40 | | 40 | _ | 710 000 | | (10,005) | (10.005) | 7 500 | 00/15/0050 | 1.5.55 |
| 12510H-AD-2 | | | 04/12/2022 | CS First Boston | | 699,843 | 719, 142 | 719,020 | 719,056 | 0 | | ·····0 | | 0 | 719,068 | 0 | (19,225) | (19,225) | | 02/15/2050 | |
| 125523-AF-7 | CIGNA CORP SERIES WI 3.750% 07/15/23 | | 04/07/2022 | Morgan Stanley | | | | | D | 0 | | 0 | | 0 | | 0 | | 3,580 | 9,947 | 07/15/2023 | 2.A FE |
| | CLI FUNDING LLC SERIES 2020-3A CLASS A 144A | | | | | | | | | 1 | 1 | | | | | | | | | | |
| 12563L-AS-6 | | | 05/11/2022 | WELLS FARGO SECURITIES . | | 3, 102, 879 | | | 0 | <u>م</u> | 3,398,950 | ٥ | 3,398,950 | 0 | | 0 | (296,071) | (296,071) | | | 1 F FF |
| 12300L-A3-0 | | | | ILLES I ANGU SLOUNTITES . | | | | | v | 0 | | 0 | | 0 | | 0 | (230,0/1) | (230,0/1) | | | 1.1 16 |
| 1 | CLI FUNDING LLC SERIES 2020-3A CLASS A 144A | | 1 | | | 1 | | 1 | | 1 | 1 | 1 | 1 | | | | 1 | | | | |
| 12563L-AS-6 | 2.070% 10/18/45 | | 04/18/2022 | Paydown | | | | | D | 0 | | 0 | | 0 | | 0 | 0 | 0 | | 10/18/2045 | 1.F FE |
| 1 | CIM TRUST SERIES 2022-R2 CLASS A1 144A | | 1 | | | | | | | | | 1 | | | | | | · · · | | | |
| 12567N-AA-7 | | | 06/01/2022 | Pavdown | | | | | 0 | <u>م</u> | | ٥ | 1,379 | 0 | | 0 | 0 | 0 | 198 | | 1 A FE |
| 1230/11-44-7 | | | | 1 ayuuwii | | 03,200 | | | ······ | 0 | | 0 | 1, 3/9 | 0 | | ······ | 0 | | | | 1.0.16 |
| 1 | COMM MORTGAGE TRUST SERIES 2015-PC1 CLASS AM | | 1 | | | 1 | | 1 | | 1 | 1 | 1 | 1 | | | | 1 | | | | |
| 12593G-AH-5 | 4.290% 07/10/50 | | 05/23/2022 | Bank of America | | | | | 0 | 0 | | 0 | | 0 | | 0 | | | | 07/10/2050 | 1.A |
| | CREDIT SUISSE MORTGAGE TRUST SERIES 2014-USA | | | | | | | ,, | | | | | | | | | , | | | | |
| 100404 4 1 0 | | | 04/10/0000 | Deschier | | 1 000 041 | 0 000 000 | 0 444 050 | 0 000 700 | · · | (7.0/0) | - | (7.040) | - | 0.004.004 | _ | (045 050) | (045 050) | A4 A4A | 00/15/0007 | 1.4 |
| 12649A-AJ-8 | | | 04/13/2022 | Pershing | | 1,866,641 | 2,000,000 | | 2,088,709 | 0 | (7,018) | 0 | (7,018) | 0 | 2,081,691 | 0 | (215,050) | (215,050) | | 09/15/2037 | I.A |
| | COMM MORTGAGE TRUST SERIES 2020-CX CLASS B | | | | | | | | | 1 | 1 | | | | | | | | | | |
| 12656K-AE-7 | | | 04/13/2022 | Bank of America | | 3,962,054 | | 4,686,122 | | n | (3,807) | ٥ | (3,807) | n | 4,667,738 | ٥ | (705,684) | (705,684) | | | 1.A |
| | | | | | | | | | | 0 | | | | 0 | | 0 | | | | | |
| 126650-DE-7 | | | 04/07/2022 | Morgan Stanley | | | 1,000,000 | | V | 0 | | 0 | | 0 | | 0 | (4,109) | (4, 109) | | 08/15/2024 | 2.B FE |
| 1 | CARE CAPITAL PROPERTIES LP SERIES WI 5.125% | | | | | 1 | | 1 | | 1 | 1 | 1 | | | | | 1 | | | | |
| 14162V-AB-2 | 08/15/26 | | 04/06/2022 | Morgan Stanley | | 4,552,560 | | 5,082,795 | 0 | 0 | 5,007,193 | 0 | 5,007,193 | 0 | 5,007,193 | 0 | (454,633) | (454,633) | | 08/15/2026 | 2.C FE |
| 1 | CITIGROUP COMMERCIAL MORTGAGE SERIES 2018-C5 | | 1 | Citigroup Global Markets | | | | | | | 1 | | | | | | | | | | |
| 170040 45 0 | | | 05 (00 (0000 | si rigi oup urobar markets | | 004 055 | 1 000 000 | 1 400 477 | _ | · · | 1 000 001 | - | 1 000 001 | _ | 1 000 001 | · - | (107 000) | (107 000) | 04 005 | 00/10/0054 | 1.4 |
| 17291D-AF-0 | | | 05/23/2022 | | | | | 1, 123, 477 | 0 | 0 | 1,089,021 | 0 | 1,089,021 | 0 | 1,089,021 | 0 | (107,966) | (107,966) | | 06/10/2051 | I.A |
| 1 | CITIGROUP COMMERCIAL MORTGAGE SERIES 2016-P6 | | | Citigroup Global Markets | | | | | | 1 | 1 | | | | | | | | | | |
| 17291E-AZ-4 | CLASS B 4.307% 12/10/49 | | | | | 2,415,679 | | 2,821,778 | 0 | 0 | 2,720,276 | 0 | 2,720,276 | 0 | 2,720,276 | 0 | (304,597) | (304,597) | | | 1.A |
| | CITIGROUP INC 2.876% 07/24/23 | | 04/07/2022 | Nergen Stepley | | | | | y | 0 | | 0 | | | | 0 | | | | | |
| | | | | Morgan Stanley | | | | | u | 0 | | ······ | | 0 | | ······ | | 7,633 | | 07/24/2023 | 1.0 FC |
| 17325F-AS-7 | CITIBANK NA SERIES BKNT 3.650% 01/23/24 | | 04/07/2022 | Morgan Stanley | | | 400,000 | | D | 0 | | 0 | | 0 | | 0 | 6,237 | 6,237 | 10,463 | 01/23/2024 | 1.E FE |
| | | | | | | | | | | | | | | | | | | | | | |

SCHEDULE D - PART 4

| | | | | | | ing renn be | | | | | Diopooca | or During t | | Quarter | | | | - | | | |
|-------------|---|-------|--------------|---|-----------|-------------|-----------|-----------|------------|-------------|-------------|-------------|----------------|-----------|-----------|-----------|-----------|------------|-----------|--------------|----------|
| 1 | 2 | 3 | 4 | 5 | 6 | 7 | 8 | 9 | 10 | Ch | nange In Bo | ok/Adjusted | Carrying Va | ue | 16 | 17 | 18 | 19 | 20 | 21 | 22 |
| | - | Ũ | | ů, | v | | Ũ | ũ | | | | | | | | | | | =• | | NAIC |
| | | | | | | | | | | 11 | 12 | 13 | 14 | 15 | | | | | | | |
| | | | | | | | | | | | | | | | | | | | | | Desig- |
| | | | | | | | | | | | | | | | | | | | | | 0 |
| | | | | | | | | | | | | | | | | | | | | | nation, |
| | | | | | | | | | | | | | | | | | | | | | NAIC |
| | | | | | | | | | | | | | — · · · | - | | | | | | | |
| | | | | | | | | | | | | | Total | Total | | | | | | | Desig- |
| | | | | | | | | | | | | Current | Change in | Foreign | | | | | Bond | | nation |
| | | | | | | | | | | | | | | | De els/ | | | | | | |
| | | | | | | | | | | | | Year's | Book/ | Exchange | Book/ | | | | Interest/ | | Modifier |
| | | | | | | | | | Prior Year | | Current | Other Thar | n Adjusted | Change in | Adjusted | Foreign | | | Stock | Stated | and |
| | | | | | | | | | | | | _ | | | | - | D. I. I. | | | | |
| | | | | | | | | | Book/ | Unrealized | Year's | Temporary | Carrying | Book | Carrying | Exchange | Realized | | Dividends | Con- | SVO |
| CUSIP | | | | | Number of | | | | Adjusted | Valuation | (Amor- | Impairmen | t Value | /Adjusted | Value at | Gain | Gain | Total Gain | Received | tractual | Admini- |
| | | For | Dianagal | Nama | | Consid | | Actual | | | `` | | | | | | | | | | |
| Ident- | | For- | Disposal | Name | Shares of | Consid- | | Actual | Carrying | Increase/ | tization)/ | Recog- | (11 + 12 - | Carrying | Disposal | (Loss) on | (Loss) on | (Loss) on | During | Maturity | strative |
| ification | Description | eign | Date | of Purchaser | Stock | eration | Par Value | Cost | Value | (Decrease) | Accretion | nized | 13) | Value | Date | Disposal | Disposal | Disposal | Year | Date | Symbol |
| mounom | | 0.g.i | 2410 | 011 01000 | 010011 | 0.01.01. | | 0000 | 10.00 | (100010000) | 71001011011 | mzoa | 10) | Value | Bato | Diopodai | Diopoodi | Biopoodi | | 2410 | 0, |
| | COLOGIX DATA CENTERS ISSUER LL SERIES 2021-1A | | | | | | | | | | | | | | | | | | | | |
| 19521U-AA-1 | CLASS A2 144A 3.300% 12/26/51 | | 04/25/2022 | Deutsche Bank | | 3, 132,680 | | | | 0 | 9 | 0 | 9 | 0 | | 0 | (167,146) | (167,146) | | 12/26/2051 . | 1.G FE |
| | COMMONBOND STUDENT LOAN T SERIES 2019-AGS | | | | | | | | | | | | | | | | | | | | |
| 20268C-AA-6 | CLASS A1 144A 2.540% 01/25/47 | | 06/25/2022 | Baudawn | | .44.980 | | | 0 | 0 | | 0 | .44.980 | 0 | | 0 | 0 | 0 | | 01/25/2047 . | 1.A FE |
| | | | | Paydown | | | | | v | 0 | | | | 0 | | 0 | | | | | |
| 20268J-AA-1 | COMMONSPIRIT HEALTH 2.760% 10/01/24 | | 04/07/2022 . | . Morgan Stanley | | 1,968,680 | | 2,000,000 | Q | 0 | 2,000,000 | 0 | 2,000,000 | 0 | 2,000,000 | 0 | (31,320) | (31,320) | | 10/01/2024 . | 2.A FE |
| | COMMONBOND STUDENT LOAN T SERIES 2018-BGS | 1 | 1 | Bony/Barclays Capital | | | | 1 | | 1 | 1 | 1 | 1 | | | 1 | 1 | | | | |
| 20268M-AC-0 | CLASS B 144A 3.990% 09/25/45 | 1 | 04/29/2022 | Inc | | | | | | ٥ | (364) |) 0 | (364) | ٥ | | ٥ | (14,339) | (14,339) | 4,965 | 09/25/2045 | 1.8 FF |
| | | 1 | | | | | | | | | | , | | | | | | | | | |
| | COMMONBOND STUDENT LOAN T SERIES 2018-BGS | 1 | | | | | | | | | | | | | | - | - | | | | 1 0 55 |
| 20268M-AC-0 | CLASS B 144A 3.990% 09/25/45 | | 04/25/2022 | Paydown | | 14, 141 | 14, 141 | 14,596 | 14,475 | 0 | (333) |) 0 | (333) | 0 | 14, 141 | 0 | 0 | 0 | | 09/25/2045 . | 1.8 HE |
| | JOHN DEERE CAPITAL CORP SERIES MTN 3.450% | 1 | 1 | 1 | | | | 1 | | 1 | 1 | 1 | 1 | | | 1 | 1 | | | | |
| 24422E-UR-8 | 01/10/24 | 1 | | Morgan Stanley | | | | | n | 0 | 540,327 | 0 | 540,327 | ٥ | | ٥ | | | | | 1.F FE |
| | | | | | | | | | | | | | | 0 | | 0 | | | | | |
| 24703T-AC-0 | DELL INT LLC EMC CORP 5.850% 07/15/25 | | 04/07/2022 . | . Morgan Stanley | | 4,214,492 | | 4,487,473 | U | 0 | 4,380,881 | 0 | 4,380,881 | 0 | 4,380,881 | 0 | (166,389) | (166,389) | 1/0,/39 | 07/15/2025 . | 2.B FE |
| | | | | Citigroup Global Markets | | | | | | | | | | | | | | | | | |
| 24703T-AG-1 | DELL INT LLC EMC CORP 5.300% 10/01/29 | | 04/25/2022 | | | 1,608,807 | 1,550,000 | 1,859,966 | 0 | 0 | 1,829,547 | 0 | 1,829,547 | 0 | 1,829,547 | 0 | (220,740) | (220,740) | | 10/01/2029 . | 2 B FF |
| | DOMINOS PIZZA MASTER ISSUER SERIES 2019-1A | | | Pany/Paralawa Canital | | | | | ······ | | | •••••• | , 020, 011 | | | ••••• | | (220,110) | | | |
| | | | | Bony/Barclays Capital | | | | | | | | | | | | | | | | | |
| 25755T-AL-4 | CLASS A2 144A 3.668% 10/25/49 | | 04/21/2022 . | Inc | | 1,662,728 | | | | 0 | 0 | 0 | 0 | 0 | | 0 | | | 16 , 135 | 10/25/2049 . | 2.A FE |
| | DOMINOS PIZZA MASTER ISSUER SERIES 2019-1A | | | | | | | | | | | | | | | | | | | | |
| 25755T-AL-4 | CLASS A2 144A 3.668% 10/25/49 | | 04/25/2022 | Paydown | | 4,500 | 4,500 | 4,500 | 4,500 | 0 | 0 | 0 | 0 | 0 | 4,500 | 0 | 0 | 0 | | 10/25/2049 . | 2 A FE |
| | | | | 1 uyuunii | | | | | | | | | | | | | | | | | |
| | DRIVEN BRANDS FUNDING LLC SERIES 2020-1A | | | | | | | | | | | | | | | | | | | | |
| 26209X-AA-9 | CLASS A2 144A 3.786% 07/20/50 | | 04/21/2022 . | CLARKE + CO | | 2, 340, 976 | 2,480,813 | 2,480,813 | 2,480,813 | 0 | 0 | 0 | 0 | 0 | 2,480,813 | 0 | (139,836) | (139,836) | | 07/20/2050 . | 2.C FE |
| | DRIVEN BRANDS FUNDING LLC SERIES 2020-1A | | | | | | | | | | | | | | | | | | | | |
| | CLASS A2 144A 3.786% 07/20/50 | | 04/20/2022 | Paydown | | | | | 6,313 | 0 | ٥ | 0 | 0 | ٥ | | 0 | 0 | ٥ | | 07/20/2050 . | 2 0 55 |
| | | | | rayuuwii | | 0,010 | 0,010 | 0,010 | | 0 | 0 | 0 | 0 | 0 | | 0 | 0 | 0 | 120 | | |
| | DRYDEN SENIOR LOAN FUND SERIES 2019-80A CLASS | | | | | | | | | | | | | | | | | | | | |
| 26245J-AS-7 | BR 144A 1.964% 01/17/33 | | 04/08/2022 . | RBC | | 7, 358, 078 | | 7,430,000 | D | 0 | 0 | 0 | 0 | 0 | 7,430,000 | 0 | (71,922) | (71,922) | | 01/17/2033 . | 1.C FE |
| | DRYDEN SENIOR LOAN FUND SERIES 2021-95A CLASS | | | | | | | | | | | | | | | | | | | | |
| | B 144A 2.057% 08/20/34 | | 04/08/2022 | Morgan Stanley | | 7, 333, 770 | 7,400,000 | 7,400,000 | 7,400,000 | 0 | 0 | 0 | 0 | ٥ | 7,400,000 | 0 | | | | | 1.C FE |
| | | | | morgan stanley | | | | | | 0 | 0 | 0 | 0 | 0 | | 0 | (00,200) | (00,230) | | | |
| | ELFI GRADUATE LOAN PROGRAM SERIES 2019-A | | | | | | | | | | | | | | | | | | | | |
| 26857E-AA-6 | CLASS A 144A 2.540% 03/25/44 | | 04/29/2022 | Paribas | | | | | | 0 | | 0 | | 0 | | 0 | (36,004) | | 7 , 104 | 03/25/2044 . | . 1.A FE |
| | ELFI GRADUATE LOAN PROGRAM SERIES 2019-A | | | | | | | | | | | | | | | | | | | | |
| | CLASS A 144A 2.540% 03/25/44 | | 04/25/2022 | Baudawn | | | | | | 0 | 4 | 0 | 4 | 0 | 04 704 | 0 | 0 | 0 | 210 | 03/25/2044 . | 1 A EE |
| | | ••••• | | Paydown | | | | | | 0 | | 0 | 4 | 0 | | 0 | 0 | 0 | | | 1.A FE |
| | ELM TRUST SERIES 2020-3A CLASS A2 144A | 1 | 1 | 1 | | | | 1 | | 1 | 1 | 1 | 1 | | | 1 | 1 | | | | |
| 289338-AB-1 | 2.954% 08/20/29 | | 04/29/2022 | Deutsche Bank | | 4, 357, 090 | | 4,499,894 | 4,499,877 | 0 | (2) |)0 | (2) | 0 | 4,499,875 | 0 | (142,785) | (142,785) | | | 1.F FE |
| | EMPOWER FINANCE 2020 LP SERIES 144A 1.357% | 1 | 1 | | | | | | | 1 | | 1 | | | | 1 | | | | | |
| | 09/17/27 | 1 | 04/06/2022 . | Margan Stanlov | | 4,435,750 | 5,000,000 | | 0 | 0 | | 0 | 5,000,000 | 0 | | 0 | (564,250) | (564,250) | | | 1.F FE |
| | | | | Morgan Stanley | | | | | v | 0 | | | | 0 | | | (J04,230) | (J04,230) | | | |
| | ENERGY TRANSFER PARTNERS SERIES 10Y 4.950% | 1 | | Citigroup Global Markets | | | | | | 1 | ·· | 1 | · ··· | | | 1 | | | | | |
| 29278N-AF-0 | 06/15/28 | | 04/26/2022 | | | | | | 0 | 0 | | 0 | | 0 | | 0 | (90,312) | (90,312) | | 06/15/2028 . | 2.C FE |
| 294429-AN-5 | EQUIFAX INC SERIES 5Y 3.950% 06/15/23 | l | 04/07/2022 . | Morgan Stanley | | | | | 0 | | | 0 | | 0 | | 0 | 4,601 | 4,601 | 6,364 | 06/15/2023 . | 2.B FE |
| | EQUITABLE FINANCIAL LIFE SERIES 144A 0.800% | 1 | | J | | | , | | | | | | ,, | | ,, | | | | ,,, | | |
| 20440# 41.0 | | 1 | 04/07/0000 | Margan Stanley | | 4 700 500 | E 000 000 | 4 000 550 | _ | _ | 4 000 040 | _ | 1 000 040 | ~ | 4 000 040 | _ | (070 440) | (070 440) | 00 550 | 00/10/0004 | 1 5 55 |
| | 08/12/24 | | 04/07/2022 . | Morgan Stanley | | 4,720,500 | 5,000,000 | | Q | 0 | 4,999,649 | | 4,999,649 | 0 | 4,999,649 | 0 | (279,149) | (279, 149) | | 08/12/2024 . | 1.F FE |
| 302635-AG-2 | FS KKR CAPITAL CORP 3.400% 01/15/26 | | 04/25/2022 | Various | | 2,856,390 | | 2,964,900 | 0 | 0 | 2,973,776 | 0 | 2,973,776 | 0 | 2,973,776 | 0 | (117,386) | (117,386) | | .01/15/2026 | 2.C FE |
| | FIRSTKEY HOMES TRUST SERIES 2022-SFR1 CLASS A | | | | | | | | | | | | | | | | | | | | |
| 33768N-AA-0 | 144A 4.145% 05/17/27 | | 06/01/2022 . | Paydown | | 1,694 | 1,694 | 1,693 | 0 | 0 | 0 | 0 | 0 | 0 | 1,694 | 0 | 0 | 0 | 8 | 05/17/2027 . | 1.A FE |
| | | | | | | | | | ····· | | | | | 0 | | 0 | | | | | |
| | FIVE GUYS FUNDING LLC SERIES 2017-1A CLASS A2 | | | Citigroup Global Markets | | | | | | | | | | | | | | | | | |
| 33830J-AA-3 | 144A 4.600% 07/25/47 | | 05/18/2022 . | | | 1,553,170 | 1,583,038 | 1,676,597 | 1,632,609 | 0 | (5,055) |) 0 | (5,055) | 0 | 1,627,553 | 0 | (74,383) | (74,383) | | 07/25/2047 . | 2.C FE |
| | FORD CREDIT FLOORPLAN MASTER 0 SERIES 2020-2 | 1 | | | | | | | | 1 | | 1 | | | | 1 | | | | | |
| | CLASS C 1.870% 09/15/27 | 1 | 04/12/2022 . | Morgan Stanlov | | 6,048,555 | 6,500,000 | 6,499,479 | ^ | ^ | 6,499,637 | ^ | 6,499,637 | ^ | | ^ | (451,082) | (451,082) | | | |
| 04J20V-N3-0 | | | | . Morgan Stanley | | 0,040,000 | | | v | 0 | 0,499,03/ | | 0,499,03/ | 0 | | | (401,002) | (401,002) | | | 1.F FE |
| | FOUNDATION FINANCE TRUST SERIES 2019-1A CLASS | 1 | 1 | 1 | | | | 1 | | 1 | 1 | 1 | 1 | | | 1 | 1 | | | | |
| 35041J-AA-3 | A 144A 3.860% 11/15/34 | | 06/15/2022 . | Paydown | | | | | 0 | 0 | | 0 | | 0 | | 0 | 0 | 0 | | 11/15/2034 . | 1.B FE |
| | FOUNDATION FINANCE TRUST SERIES 2020-1A CLASS | 1 | 1 | _ · · · · · · · · · · · · · · · · · · · | | | | | | 1 | | | | | | | | | | | |
| 35041K-AA-0 | A 144A 3.540% 07/16/40 | 1 | 06/15/2022 . | Paydown | | | | | ^ | • | | • | | ^ | | ^ | ^ | ^ | | 07/16/2040 . | |
| | | | | Paydown | | | | | V | 0 | | 0 | | 0 | | | | | | | |
| 35137L-AG-0 | FOX CORP SERIES WI 4.030% 01/25/24 | | 04/07/2022 . | . Morgan Stanley | | | | | 0 | 0 | | 0 | | 0 | | 0 | 6,964 | 6,964 | 10,747 | 01/25/2024 . | 2.B FE |
| | GENERAL MOTORS SERIES 2019-2 CLASS C 144A | 1 | 1 | 1 | | | | 1 | | 1 | 1 | 1 | 1 | | | 1 | 1 | | | | |
| 361886-CF-9 | 3.300% 04/15/26 | 1 | 04/12/2022 . | Morgan Stanley | | 1.014.149 | | 1,024,808 | n | 0 | 1,024,918 | 0 | 1,024,918 | Λ | | <u>م</u> | (10,768) | (10,768) | 11 191 | 04/15/2026 . | 1.F FE |
| | | | | | | | | | v | 0 | | | | 0 | | 0 | | | | | |
| | GOLDMAN SACHS GROUP INC 3.625% 02/20/24 | | 04/07/2022 . | . Morgan Stanley | | 2,018,640 | 2,000,000 | 2,099,780 | Ο | 0 | 2,042,114 | 0 | 2,042,114 | 0 | 2,042,114 | 0 | (23,474) | (23,474) | | 02/20/2024 . | I.F FE |
| | | | | | | | | | | | | | | | | | | | | | |

SCHEDULE D - PART 4

| | | | 1 | | SHOW ALL LU | ng renn be | | | | 1 | | | | 1 | | | | | | | |
|--------------|---|------|--------------|---|-------------|-------------|-------------|-------------|------------|------------|-------------|-------------|-------------|-----------|-------------|-----------|------------|------------|-----------|----------------|----------|
| 1 | 2 | 3 | 4 | 5 | 6 | 7 | 8 | 9 | 10 | Ch | nange In Bo | ok/Adjusted | Carrying Va | lue | 16 | 17 | 18 | 19 | 20 | 21 | 22 |
| | | | | - | - | | - | | | 11 | 12 | 13 | 14 | 15 | | | | - | - | | NAIC |
| | | | | | | | | | | 11 | 12 | 13 | 14 | 15 | | | | | | | NAIC |
| | | | | | | | | | | | | | | | | | | | | | Desig- |
| | | | | | | | | | | | | | | | | | | | | | 0 |
| | | | | | | | | | | | | | | | | | | | | | nation, |
| | | | | | | | | | | | | | | | | | | | | | NAIC |
| | | | | | | | | | | | | | | | | | | | | | _ |
| | | | | | | | | | | | | | Total | Total | | | | | | | Desig- |
| | | | | | | | | | | | | Current | Change in | Foreign | | | | | Bond | | nation |
| | | | | | | | | | | | | | | | | | | | | | |
| | | | | | | | | | | | | Year's | Book/ | Exchange | Book/ | | | | Interest/ | | Modifier |
| | | | | | | | | | Prior Year | | Current | | | | Adjusted | Foreign | | | Stock | Stated | and |
| | | | | | | | | | | | Current | Other Thar | n Adjusted | Change in | Adjusted | Foreign | | | | | |
| | | | | | | | | | Book/ | Unrealized | Year's | Temporary | Carrying | Book | Carrying | Exchange | Realized | | Dividends | Con- | SVO |
| CUSIP | | | | | Number of | | | | | | | | , , | | | 0 | Gain | Total Gain | Dessived | tractual | Admini- |
| | | | | | | | | | Adjusted | Valuation | (Amor- | Impairment | t Value | /Adjusted | Value at | Gain | | | Received | tractual | - |
| Ident- | | For- | Disposal | Name | Shares of | Consid- | | Actual | Carrying | Increase/ | tization)/ | Recog- | (11 + 12 - | Carrying | Disposal | (Loss) on | (Loss) on | (Loss) on | During | Maturity | strative |
| ification | Description | | | of Purchaser | Stock | orotion | DerVelue | | | | | | | | | | | | 0 | | |
| mcation | Description | eign | Date | of Purchaser | SLOCK | eration | Par Value | Cost | Value | (Decrease) | Accretion | nized | 13) | Value | Date | Disposal | Disposal | Disposal | Year | Date | Symbol |
| | GUARDIAN LIFE GLOB FUND SERIES 144A 2.900% | | | | | | | | | | | | | | | | | | | | |
| 40139L-AF-0 | 05/06/24 | | 04/07/2022 . | Morgan Stanley | | | 1,000,000 | | ٥ | 0 | | 0 | | 0 | | 0 | (1,943) | (1,943) | | | 1.B FE |
| 40133L-AI -0 | | | | morgan stanley | | | | | | 0 | | 0 | | 0 | | 0 | (1,343) | (1,343) | 12,400 | | |
| | HARLEY DAVIDSON FINL SER SERIES 144A 3.350% | | | | | | | | | | | | | | | | | | | | |
| 41283L-AY-1 | 06/08/25 | | 04/06/2022 . | . Morgan Stanley | | | | 4, 124, 313 | 0 | 0 | 4,061,122 | 0 | 4,061,122 | 0 | | 0 | (201,774) | (201,774) | | 06/08/2025 . | 2.C FE |
| | HOME PARTNERS OF AMERICA TRUST SERIES 2021-2 | | | · • • · · · · · · · · · · · · · · · · · | | | | , , , , | | | | | , , , | | | | , , , | | | | |
| 40700V AT 0 | | | 00/04/0000 | | | 40.000 | 40,000 | 47,400 | • | | 4 504 | 0 | 4 504 | 0 | 40.000 | | 0 | 0 | 00 | 40 (47 (0000 | 4.4.55 |
| | CLASS A 144A 1.901% 12/17/26 | | 06/01/2022 . | Paydown | | | | | 9 | 0 | 1,581 | 0 | 1,581 | 0 | | 0 | 0 | 0 | | 12/17/2026 . | |
| 446150-AQ-7 | HUNTINGTON BANCSHARES 2.625% 08/06/24 | | 04/07/2022 | Morgan Stanley | | 1,533,090 | 1,550,000 | 1,546,606 | 0 | 0 | 1,548,370 | 0 | 1,548,370 | 0 | 1,548,370 | 0 | (15,280) | (15,280) | | | 2.A FE |
| | HYUNDAI CAPITAL AMERICA SERIES 144A 1.800% | 1 | 1 | 1 | | | | | | 1 | 1 | 1 | 1 | | | 1 | | | | | |
| 44891A-BT-3 | 01/08/28 | 1 | 04/07/2022 . | Norgan Stanley | | 1,440,417 | | 1,648,268 | ^ | • | 1,648,563 | ^ | 1,648,563 | 0 | 1,648,563 | • | (000 140) | (208, 146) | | 01/08/2028 . | 2.A FE |
| 4409 IA-DI-3 | | | | . Morgan Stanley | | 1,440,41/ | | | y | 0 | 1,048,003 | 0 | 1,048,563 | 0 | | 0 | (208,146) | (208,146) | | 01/08/2028 . | 2.A FE |
| | IMPERIAL FUND LLC SERIES 2022-NQM3 CLASS A1 | 1 | | 1 | | | | | | 1 | 1 | | 1 | | | 1 | | | | | |
| 45276K-AA-5 | 144A 4.380% 05/25/67 | L | | Paydown | | 67.710 | | | 0 | 0 | 1 | 0 | 1 | 0 | | 0 | 0 | 0 | 392 | .05/25/2067 | 1.A FE |
| | INDEPENDENCE PLAZA TRUST SERIES 2018-INDP | | | , | | | | | | | | | | | | | | | | | |
| | | | | | | | | | | - | | | | - | | | | | | | |
| | CLASS A 144A 3.763% 07/10/35 | | 04/21/2022 . | . Morgan Stanley | | 1,513,174 | | | 0 | 0 | 1,595,202 | | 1,595,202 | 0 | | 0 | (82,028) | | | 07/10/2035 . | |
| 458140-BT-6 | INTEL CORP 1.600% 08/12/28 | | 04/07/2022 . | . Morgan Stanley | | 4,521,800 | 5,000,000 | | 0 | 0 | 4,990,719 | 0 | 4,990,719 | 0 | | | (468,919) | (468,919) | | 08/12/2028 . | 1.E FE |
| | INVESCO CLO LTD SERIES 2021-2A CLASS B 144A | | | | | , , | , , , | ,, | | | | | ,, | | | | ,, | | , , , | | |
| 1011011.10.0 | | | | | | 0 000 7/0 | 0 000 000 | 0 000 000 | 0 000 000 | | | | | | 0 000 000 | | (70,000) | (70,000) | 70.004 | 07 / 15 /000 / | 4 9 55 |
| 46149M-AC-0 | 2.644% 07/15/34 | | 04/08/2022 . | . Bank of America | | 8,926,740 | | | | 0 | 0 | 0 | 0 | 0 | | 0 | (73,260) | (73,260) | | 07/15/2034 . | 1.0 FE |
| | JPMDB COMMERCIAL MORTGAGE SECU SERIES 2018-C8 | | | | | | | | | | | | | | | | | | | | |
| 46591A-BE-4 | CLASS AS 4.421% 06/15/51 | | 04/12/2022 . | Morgan Stanley | | | | | 0 | 0 | | 0 | | 0 | | 0 | (27,341) | | | | 1 4 |
| | | | | morgan oranney | | | | | | | | | | 0 | | 0 | | | | | |
| | JP MORGAN MORTGAGE TRUST SERIES 2019-5 CLASS | | | | | | | | | | | | | | | | | | | | |
| 46591F-AC-8 | A3 144A 4.000% 11/25/49 | | 06/01/2022 . | Pavdown | | | 8,834 | | 0 | 0 | | 0 | | 0 | 8,834 | 0 | 0 | 0 | | 11/25/2049 . | |
| | JP MORGAN MORTGAGE TRUST SERIES 2019-5 CLASS | | | ., | | | | | | | | | , . | | | | | | | | |
| 405045 40 5 | | | 00/04/0000 | | | 0.004 | 0.004 | 0.000 | • | | 0.004 | 0 | 0.004 | 0 | 0.004 | | 0 | 0 | 404 | 44 /05 /00 40 | |
| 46591F-AR-5 | A15 144A 4.000% 11/25/49 | | 06/01/2022 . | . Paydown | | 8,834 | 8,834 | | y | 0 | | 0 | 8,834 | 0 | | 0 | 0 | 0 | 134 | 11/25/2049 . | I.A |
| | 321 HENDERSON RECEIVABLE LLC SERIES 2014-2A | | | | | | | | | | | | | | | | | | | | |
| 46618A-AA-2 | CLASS A 144A 3.610% 01/17/73 | | 04/13/2022 . | CS First Boston | | 1,776,383 | 1,807,376 | 1,935,587 | | 0 | (1,259) | 0 | (1,259) | 0 | | 0 | (148,474) | (148,474) | | 01/17/2073 . | 1 A FF |
| | | | | 00 1 11 31 003 1011 | | | | | | | (1,200) | | (1,200) | | | | (140,474) | (1+0,+7+7) | | | |
| | 321 HENDERSON RECEIVABLE LLC SERIES 2014-2A | | | | | | | | | | | | | | | | | | | | |
| 46618A-AA-2 | CLASS A 144A 3.610% 01/17/73 | | 04/15/2022 . | . Paydown | | | | 13,912 | 13,843 | 0 | (853) | 0 | (853) | 0 | | 0 | 0 | 0 | 5,594 | 01/17/2073 . | 1.A FE |
| | JPMBB COMMERCIAL MORTGAGE SECU SERIES 2013- | | | Citigroup Global Markets | | | | | | | | | | | | | | | | | |
| 466401 4 1 1 | | | 05 (00 (0000 | ortrigioup crobar maritoro | | | EE0 000 | | 0 | 0 | EC1 0EC | 0 | 561 056 | 0 | EC1 0EC | 0 | (00,606) | (00.696) | 10 150 | 00/15/00/6 | 1 4 |
| | C14 CLASS B 4.699% 08/15/46 | | 05/23/2022 . | | | | | | v | 0 | | | | 0 | | 0 | (20,686) | (20,686) | | 08/15/2046 . | |
| 46647P-AE-6 | JPMORGAN CHASE & C0 2.776% 04/25/23 | | 04/07/2022 . | . Morgan Stanley | | | 750,000 | 739,913 | 0 | 0 | | 0 | | 0 | | 0 | 2,572 | 2,572 | | 04/25/2023 . | 1.F FE |
| 46647P-AY-2 | JPMORGAN CHASE & CO 4.023% 12/05/24 | | 04/07/2022 . | Morgan Stanley | | | | | 0 | 0 | | | | 0 | | 0 | 7,633 | | | 12/05/2024 . | 1.F FE |
| · · · | LCM LTD PARTNERSHIP SERIES 13A CLASS CR3 144A | | | Citigroup Global Markets | | | | | | | | | | | | | | | | | |
| 50104W DO 0 | | 1 | 04/00/00000 | or rigitup or obar markets | | 0 450 000 | 0 500 000 | 0 500 000 | 0 500 000 | | · · | - | · · | | 0 500 000 | · - | (40,000) | (10,000) | 00.057 | 07/10/0007 | 1 5 55 |
| | 3.044% 07/19/27 | | 04/08/2022 . | | | 3, 458, 000 | 3,500,000 | 3,500,000 | 3,500,000 | ·····.0 | 0 | 0 | ······0 | 0 | 3,500,000 | 0 | (42,000) | (42,000) | | 07/19/2027 _ | 1.F FE |
| 517834-AE-7 | LAS VEGAS SANDS CORP 3.500% 08/18/26 | | 04/06/2022 . | . Morgan Stanley | | 1,866,160 | 2,000,000 | 2, 118,800 | Q | 0 | 2,093,916 | 0 | 2,093,916 | 0 | 2,093,916 | 0 | (227,756) | (227,756) | | 08/18/2026 . | 2.C FE |
| 517834-AG-2 | LAS VEGAS SANDS CORP 3.200% 08/08/24 | 1 | 04/06/2022 . | Morgan Stanley | | 3,924,233 | 4, 100,000 | 4,221,815 | 0 | 0 | 4, 169, 321 | 0 | 4, 169, 321 | 0 | 4, 169, 321 | 0 | (245,088) | (245,088) | | 08/08/2024 . | 2.0 FE |
| | MADISON AVENUE TRUST SERIES 2017-330M CLASS B | | | gan otano, | | | | ,,,, | | | | | ,, 00,021 | | | | (2.00,000) | | | | |
| 5500011 45 | | 1 | | | | 100 0.5 | 500 6 | 540.675 | - | | F04 | - | | | | - | (01 5 | (04 5 | | 00 /15 /005 - | |
| | 144A 3.478% 08/15/34 | | 04/21/2022 . | . Morgan Stanley | | | | | 0 | 0 | | 0 | | 0 | | 0 | (21,545) | (21,545) | 6,816 | 08/15/2034 . | 1.A |
| 55336V-AE-0 | MPLX LP SERIES WI 4.500% 07/15/23 | | 04/07/2022 . | Morgan Stanley | | | | | 0 | 0 | | 0 | | 0 | | 0 | | | | 07/15/2023 . | 2.B FE |
| | MADISON PARK FUNDING LTD SERIES 2021-38A | 1 | | SG Americas Securities | | | | | | | | | 1 | | | | | | | | |
| 55004W AF 0 | | 1 | 04/00/00000 | | | 0 477 000 | 0 500 000 | 0 500 000 | 0 500 000 | | · · | - | · · | | 0 500 000 | · - | (00, 100) | (00 400) | F0 001 | 07/17/0001 | 1.0.55 |
| 55821K-AE-6 | CLASS B 144A 2.694% 07/17/34 | | 04/08/2022 . | . LLC | | | 3,500,000 | | 3,500,000 | 0 | 0 | 0 | ·····0 | 0 | 3,500,000 | 0 | (22,400) | (22,400) | | 07/17/2034 . | I.C FE |
| | MANHATTAN WEST SERIES 2020-OMW CLASS C 144A | 1 | 1 | 1 | | | | | | 1 | 1 | 1 | 1 | | | 1 | | | | | |
| 563136-AG-5 | 2.413% 09/10/40 | 1 | 04/21/2022 . | Morgan Stanley | | 1,288,291 | | 1,426,457 | ٥ | 0 | 1,431,427 | ٥ | 1,431,427 | 0 | 1,431,427 | ٥ | (143,136) | (143,136) | | | 1.4 |
| | MORGAN STANLEY SERIES 144A 3.737% 04/24/24 | | | | | | | | ······ | 0 | | | | | | | | | | | |
| | WUNDAN STANLET SENTES 144A 3.737% 04/24/24 | 1 | | | | | | | | | | | | | | | | | | | 1 0 5- |
| 61744Y-AQ-1 | | | 04/07/2022 . | . Morgan Stanley | | 3,275,350 | 3,250,000 | | 0 | 0 | 3,282,190 | 0 | 3,282,190 | 0 | | 0 | (6,840) | (6,840) | | 04/24/2024 . | 1.G FE |
| 61772B-AB-9 | MORGAN STANLEY 1.593% 05/04/27 | | 04/07/2022 . | Morgan Stanley | | 1,603,149 | 1,745,000 | 1,745,000 | | 0 | 1,745,000 | | 1,745,000 | 0 | 1,745,000 | | (141,851) | (141,851) | | | 1.F FE |
| | MOTOROLA SOLUTIONS INC 4.600% 02/23/28 | | 04/06/2022 . | Morgan Stanley | | 3,384,275 | | | م م | ^ | 3,772,018 | ^ | 3,772,018 | ^ | | ^ | (387,743) | (387,743) | | | |
| D20070-DL-2 | | | | . morgan stanley | | | a, ozu, 000 | | עע | 0 | | ······ | | 0 | | 0 | (301,143) | (301,143) | ສວ,4ວບ | | |
| | NELNET STUDENT LOAN TRUST SERIES 2021-A CLASS | 1 | 1 | | | | | | | 1 | 1 | | | | | 1 | | | | | |
| 64035D-AB-2 | APT1 144A 1.360% 04/20/62 | | 06/20/2022 . | Paydown | | | | | 0 | 0 | 10,499 | 0 | 10,499 | 0 | | 0 | 0 | 0 | | 04/20/2062 . | 1.A FE |
| | NEUBERGER BERMAN CLO LTD SERIES 2019-34A | | | | | | | | | | 1 | | 1 | | | | | | | | |
| CA100V ALL C | | 1 | 04/00/0000 | Niteshishi Osessiti | | 000 000 | 1 000 000 | 1 000 000 | • | _ | _ | _ | | _ | 1 000 000 | _ | (11 740) | (11 740) | 0.440 | 01/00/0005 | 1 5 55 |
| 64132Y-AU-6 | CLASS CR 144A 2.177% 01/20/35 | | 04/08/2022 . | . Mitsubishi Securities | | | 1,000,000 | 1,000,000 | U | 0 | ·····. | 0 | ······ | 0 | 1,000,000 | ·····. | (11,740) | (11,740) | | 01/20/2035 . | . I.E FE |
| | OLYMPIC TOWER MORTGAGE TRUST SERIES 2017-0T | 1 | 1 | | | | | | | 1 | 1 | | | | | 1 | | | | | |
| 68162M-AA-0 | CLASS A 144A 3.566% 05/10/39 | 1 | 04/21/2022 . | . Morgan Stanley | | 4,422,052 | 4,680,000 | | 0 | 0 | 4,968,190 | 0 | 4,968,190 | 0 | | 0 | (546,138) | (546,138) | 66.756 | 05/10/2039 . | 1.A |
| | | | | | | | | | ······ | | , 300, 100 | | , 300, 100 | | | | | | | | |
| | OMEGA HLTHCARE INVESTORS SERIES WI 4.500% | 1 | | | | | | | | 1 | - | 1 | | | | 1 | | | | | |
| 681936-BF-6 | 04/01/27 | | 04/25/2022 . | MARKETAXESS EUROPE LII . | | 2,781,871 | 2,822,000 | | 0 | 0 | 3, 112, 372 | 0 | 3, 112, 372 | 0 | | 0 | (330,501) | (330,501) | | 04/01/2027 . | 2.C FE |
| | | | | | | | | | | | | | | | | | | | | | |

SCHEDULE D - PART 4

| | _ | · - | | | 1 | | | | | | | 9 | | | | | | | | |
|---------------|---|------|--------------|--------------------------|-----------|-----------|-----------|-----------|------------|------------|-------------|-------------|------------------------|------------------|-----------|-----------|------------|-----------|--------------|----------|
| 1 | 2 | 3 | 4 | 5 | 6 | 7 | 8 | 9 | 10 | Ch | nange In Bo | ok/Adjusted | Carrying Value | 16 | 17 | 18 | 19 | 20 | 21 | 22 |
| | | | | | | | | | | 11 | 12 | 13 | 14 | 15 | | | | | | NAIC |
| | | | | | | | | | | | | | | - | | | | | | Desig- |
| | | | | | | | | | | | | | | | | | | | | |
| | | | | | | | | | | | | | | | | | | | | nation, |
| | | | | | | | | | | | | | | | | | | | | NAIC |
| | | | | | | | | | | | | | Total 1 | Fotal | | | | | | Desig- |
| | | | | | | | | | | | | | | | | | | David | | 0 |
| | | | | | | | | | | | | Current | Change in Fo | oreign | | | | Bond | | nation |
| | | | | | | | | | | | | Year's | Book/ Exc | change Book/ | | | | Interest/ | | Modifier |
| | | | | | | | | | Prior Year | | Current | Other Than | | ange in Adjusted | Foreign | | | Stock | Stated | and |
| | | | | | | | | | | | | | | | | Dealined | | | | |
| | | | | | | | | | Book/ | Unrealized | Year's | Temporary | | Book Carrying | Exchange | | | Dividends | Con- | SVO |
| CUSIP | | | | | Number of | | | | Adjusted | Valuation | (Amor- | Impairment | t Value /Ac | djusted Value at | Gain | Gain | Total Gain | Received | tractual | Admini- |
| Ident- | | For- | Disposal | Name | Shares of | Consid- | | Actual | Carrying | Increase/ | tization)/ | Recog- | (11 + 12 - Ca | arrying Disposal | (Loss) on | (Loss) on | (Loss) on | During | Maturity | strative |
| ification | Description | | | of Purchaser | Stock | | Dor Voluo | | Value | | | | | , , | | | | Year | Date | |
| IIICation | Description | eign | Date | of Fulchasel | SLUCK | eration | Par Value | Cost | value | (Decrease) | Accretion | nized | 13) V | /alue Date | Disposal | Disposal | Disposal | fear | Dale | Symbol |
| | OMEGA HEALTHCARE INVESTORS 4.375% 08/01/23 | | | | | | | | | | | | | | | | | | | |
| 681936-BJ-8 | | | 04/06/2022 | . Morgan Stanley | | | | | 0 | 0 | | 0 | | | 0 | | | 4,653 | 08/01/2023 | . 2.C FE |
| | ONEMAIN FINANCIAL ISSUANCE T SERIES 2019-1A | | | | | | | | | | | | | | | | | | | |
| 68267D-AB-2 | CLASS B 144A 3.790% 02/14/31 | | 06/14/2022 . | Paydown | | | | | 0 | 0 | | 0 | | | 0 | 0 | 0 | 3,554 | 02/14/2031 | . 1.C FE |
| | ONEMAIN FINANCIAL ISSUANCE TR SERIES 2019-2A | | | | | | | | | | 202,011 | | | | | | | | | |
| 68269B-AA-6 | CLASS A 144A 3.140% 10/14/36 | | 05/11/2022 | Bank of America | | 1.871.094 | | 1,999,148 | 0 | 0 | 1,999,386 | 0 | 1,999,386 | | | (128,292) | (128,292) | | 10/14/2036 | 1 / 55 |
| 002030-AA-0 | | | | . Dalik of Allerica | | 1,071,034 | 2,000,000 | | 9 | 0 | 1,333,300 | 0 | 1,333,300 | | | (120,232) | (120,232). | | 10/ 14/ 2000 | |
| | ONEMAIN FINANCIAL ISSUANCE T SERIES 2018-2A | | 05 (11 (0000 | 22.0 | | | | 005 704 | | | | | 000.050 | | | (5.070) | (5.070) | | | 4.1.55 |
| 68269C-AA-4 | CLASS A 144A 3.570% 03/14/33 | | 05/11/2022 . | . RBC | | | | | 0 | 0 | | 0 | | | | (5,072) | (5,072) . | 4,861 | 03/14/2033 | . 1.A FE |
| 69121K-AE-4 | OWL ROCK CAPITAL CORP 3.400% 07/15/26 | | 04/25/2022 | . Various | | 4,655,383 | 5,000,000 | 4,942,250 | 0 | 0 | 4,955,455 | 0 | 4,955,455 | | | (300,073) | (300,073). | | | . 2.C FE |
| 69144A-AA-7 | 0XFIN 0 2028-02-15 3.101% 02/15/28 | | 04/12/2022 . | . Mitsubishi Securities | | 2,870,654 | 2,869,757 | 2,869,757 | 2,869,757 | 0 | 0 | 0 | 0 | | 0 | | | | 02/15/2028 | . 1.F FE |
| | OXFORD FINANCE FUNDING TRUST SERIES 2019-1A | | | | | | | | | | | | | | | | | | | |
| 69145A-AB-4 | CLASS A2 144A 4.459% 02/15/27 | | 04/13/2022 . | Pershing | | | | | | 0 | 0 | 0 | 0 | | 0 | | 1,695 | | 02/15/2027 | . 1.F FE |
| | OXFORD FINANCE FUNDING TRUST SERIES 2019-1A | | | 3 | | , | , . | , . | | | | | | | | , | , | | | |
| | CLASS A2 144A 4.459% 02/15/27 | | 04/15/2022 . | Paydown | | | | | | 0 | 0 | 0 | 0 | | . 0 | 0 | 0 | | 02/15/2027 | 1.F FE |
| | PRICOA GLOBAL FUNDING 1 SERIES 144A 2.400% | | | | | | | | | | | | | | | | | | | |
| 744500 01 4 | | | 04/07/0000 | | | 0.050.440 | 0 400 000 | 0 000 704 | • | | 0.000.004 | | 0.000.004 | 0 000 000 | | (40, 475) | (40, 475) | 04 000 | 00/00/0004 | 10.55 |
| 74153W-CL-1 | 09/23/24 | | 04/07/2022 . | . Morgan Stanley | | 2,359,416 | 2,400,000 | 2,399,784 | V | 0 | 2,399,891 | 0 | 2,399,891 | | 0 | (40,475) | (40,475). | | 09/23/2024 | . 1.D FE |
| | PROTECTIVE LIFE GLOBAL SERIES 144A 2.615% | | | | | | | | | | | | | | | | | | | |
| 74368C-AH-7 | 08/22/22 | | 04/07/2022 . | . Morgan Stanley | | | 750,000 | 733,808 | 0 | 0 | | 0 | | | 0 | 4,674 | 4,674 . | | 08/22/2022 | . 1.E FE |
| | PROV ST JOSEPH HLTH OBL SERIES 19A 2.532% | | | | | | | | | | | | | | | | | | | |
| 743820-AA-0 | 10/01/29 | | 04/07/2022 . | . Morgan Stanley | | 1,856,780 | | 2,000,000 | 0 | 0 | 2,000,000 | 0 | 2,000,000 | | 0 | (143,220) | (143,220) | | 10/01/2029 | . 1.D FE |
| | PUREWEST FUNDING LLC SERIES 2021-1 CLASS A1 | | | | | | | | | | | | | | | | | | | |
| 746245-AA-7 | 144A 4.091% 12/22/36 | | 04/29/2022 | . Cantor Fitzgerald & Co | | 4,941,336 | | | 5,089,242 | 0 | 0 | 0 | 0 | | 0 | (147,906) | (147,906) | | 12/22/2036 | 2.A FE |
| | PUREWEST FUNDING LLC SERIES 2021-1 CLASS A1 | | | cantor i itzgerara a co | | | | | | | | | | | | | | | | |
| 746245-AA-7 | 144A 4.091% 12/22/36 | | | Paudawn | | | | | | 0 | 0 | 0 | 0 | | | 0 | 0 | 2 001 | 12/22/2036 | |
| /40243-AA-/ | | | | . Paydown | | | | | | 0 | 0 | | | | | | | | 12/22/2030 | 2.A FE |
| 7005511.1/10 | RYDER SYSTEM INC MTN SERIES MTN 3.650% | | | | | 757 005 | 750.000 | 740.005 | | | 740 704 | | 740 704 | | | | 7 7 . | 15 100 | | |
| 78355H-KL-2 | 03/18/24 | | 04/07/2022 . | . Morgan Stanley | | | 750,000 | 749,295 | 0 | 0 | | 0 | 749,721 | | 0 | 7,974 | 7,974 . | | 03/18/2024 | . 2.B FE |
| | RYDER SYSTEM INC MTN SERIES MTN 2.500% | | | | | | | | | | | | | | | | | | | |
| 78355H-KN-8 | 09/01/24 | | 04/07/2022 . | Morgan Stanley | | 1,967,520 | | | 0 | 0 | 1,999,221 | 0 | 1,999,221 | | 0 | (31,701) | (31,701) | | 09/01/2024 | . 2.B FE |
| 785592-AJ-5 | SABINE PASS LIQUEFACTION 5.750% 05/15/24 | | 04/07/2022 . | . Morgan Stanley | | 146,325 | | | 0 | 0 | 142,844 | 0 | | | 0 | | | | 05/15/2024 | . 2.C FE |
| | SABINE PASS LIQUEFACTION SERIES WI 5.625% | | | с <i>у</i> | | | | | | | | | | | | | | | | |
| 785592-AM-8 | 03/01/25 | | 04/07/2022 | Morgan Stanley | | 3,213,633 | 3,050,000 | | 0 | 0 | 3,216,049 | 0 | 3,216,049 | | 0 | (2,417) | (2,417) | | 03/01/2025 | 2 C FF |
| | SANTANDER RETAIL AUTO LEASE T SERIES 2019-B | | | morgan orantoj | | | | | | | | | | | | | | | | |
| 80281G-AH-9 | CLASS D 144A 3.310% 06/20/24 | 1 | | Southwest Securities | | 1,001,641 | | | | 0 | | ^ | | | · ^ | 1,714 | 1,714 | | 06/20/2024 | 2.A FE |
| | SANTANDER RETAIL AUTO LEASE TR SERIES 2019-C | | | | | | | | | 0 | | 0 | | | 0 | | | | | |
| 0000411 411 4 | | 1 | 04/00/0000 | Desilher | 1 | 0 400 040 | 0 500 000 | 0 400 070 | 0 400 047 | _ | (00) | | (00) | 0 0 100 050 | | (1 540) | (1 540) | 00,000 | 00/00/0004 | 4 5 55 |
| 80284N-AH-1 | CLASS D 144A 2.880% 06/20/24 | | 04/29/2022 . | . Paribas | | 2,498,340 | 2,500,000 | 2,499,873 | 2,499,917 | 0 | (60) | 0 | (60) | | 0 | (1,518) | (1,518) . | | 06/20/2024 | . 1.F FE |
| | SANTANDER BANK AUTO CREDIT LI SERIES 2022-A | | | | | | | | | | | | | | | | | | | |
| 80290C-AS-3 | CLASS B 144A 5.281% 05/15/32 | | 06/15/2022 . | . Paydown | | 175,444 | | | Ω | 0 | 0 | 0 | 0 | | 0 | 0 | 0 | | 05/15/2032 | . 2.B FE |
| | SERVICE EXPERTS ISSUER SERIES 2021-1A CLASS A | 1 | 1 | 1 | 1 | | | | | 1 | | | I | | | 1 | | | | |
| 81758V-AA-3 | 144A 2.670% 02/02/32 | | 04/13/2022 | Paribas | | 1,628,228 | 1,727,849 | 1,723,658 | 1,723,718 | 0 | | 0 | | | 0 | (95,728) | (95,728) | | 02/02/2032 | 1.F FE |
| 828807-CS-4 | SIMON PROPERTY GROUP LP 3.375% 10/01/24 | | .04/07/2022 | Morgan Stanley | | 1,007,980 | 1,000,000 | 1,003,130 | 0 | 0 | 1,001,387 | 0 | 1,001,387 | | 0 | | 6,593 | | 10/01/2024 | 1.G FE |
| | SOCIAL PROFESSIONAL LOAN PROGR SERIES 16-D | | | | | | , , | , , , | | | | | | | | | , | , , | | |
| 83404L-AC-5 | CLASS A2B 144A 2.340% 04/25/33 | | 06/25/2022 . | Paydown | | | | | ٥ | ٥ | | 0 | | | | 0 | 0 | | 04/25/2033 | . 1.A FE |
| | SOFI CONSUMER LOAN PROGRAM SERIES 2019-3 | | | . i aydowii | | | | | | | | | | | | | | | | |
| 83405T-AC-7 | | | 00 /05 /0000 | Devidence | | 070 100 | 070 100 | 000 000 | 0 | • | 070 100 | 0 | 070 100 | 0 070 100 | | 0 | 0 | 0.000 | 05 (05 (0000 | 1 0 55 |
| 834051-AC-7 | CLASS C 144A 3.350% 05/25/28 | | 06/25/2022 . | Paydown | ••••• | | | | y | 0 | | 0 | | | | 0 | | | 05/25/2028 | . I.B FE |
| | SPRINT SPECTRUM SPEC I SERIES 144A 4.738% | 1 | | I., ., . | 1 | | | | | | | | I - - - - - - - | | | | | | | I |
| 85208N-AD-2 | 03/20/25 | | 04/06/2022 . | . Morgan Stanley | | 5,282,087 | 5,212,500 | 5,610,786 | ρ | 0 | 5, 457, 383 | 0 | 5,457,383 | | 0 | (175,296) | (175,296). | 74,777 | 03/20/2025 | . 2.A FE |
| | STORE MASTER FUNDING LLC SERIES 2021-1A CLASS | 1 | 1 | 1 | 1 | | | | | 1 | | 1 | | | | 1 | | | | |
| 86190B-AA-2 | A1 144A 2.120% 06/20/51 | | 04/29/2022 | . Cantor Fitzgerald & Co | | 4,401,117 | | 4,977,404 | | 0 | | 0 | | | 0 | (576,479) | (576,479) | | 06/20/2051 | . 1.A FE |
| | STORE MASTER FUNDING LLC SERIES 2021-1A CLASS | 1 | 1 | - | | | | | | | | | | | | | | | | |
| 86190B-AA-2 | A1 144A 2.120% 06/20/51 | 1 | 04/20/2022 . | Paydown | | 2,083 | | 2,083 | | 0 | 1 | 0 | 1 | | 0 | 0 | 0 | | 06/20/2051 | . 1.A FE |
| | STORE MASTER FUNDING LLC SERIES 2021-1A CLASS | 1 | | | [| | £,000 | | | | [| | [| | | | | | | |
| 86190B-AC-8 | A3 144A 2.860% 06/20/51 | 1 | 04/13/2022 . | CS First Boston | | 1,828,741 | 1,992,500 | 1,991,535 | | 0 | 17 | ^ | 47 | | · ^ | (162,899) | (162,899) | | 06/20/2051 | 1.E FE |
| | | | | | | | | | | 0 | 4/ | 0 | 400 700 | | | | | | | |
| 86/65B-AN-9 | SUNOCO LOGISTICS PARTNER 4.250% 04/01/24 | | 04/07/2022 . | . Morgan Stanley | | | | | 0 | 0 | | 0 | | | 0 | | | 4,262 | 04/01/2024 | . 2.0 FE |
| | | | | | | | | | | | | | | | | | | | | |

SCHEDULE D - PART 4

| - | | | | | | , v | | - | | 1 | | of During the Current | | | | | | | |
|--------------|---|-----------------|------------------------------|------------------------------|-----------|-------------|-------------|-------------|------------|------------|---------------|-------------------------|-----------|-------------|---------------------|---|-------------|--------------|----------|
| 1 | 2 | 3 | 4 | 5 | 6 | 7 | 8 | 9 | 10 | Ch | nange In Bo | ok/Adjusted Carrying Va | alue | 16 | 17 18 | 19 | 20 | 21 | 22 |
| | | | | | | | | | | 11 | 12 | 13 14 | 15 | | | | | | NAIC |
| | | | | | | | | | | | | | | | | | | | Desig- |
| | | | | | | | | | | | | | | | | | | | |
| | | | | | | | | | | | | | | | | | | | nation, |
| | | | | | | | | | | | | | | | | | | | NAIC |
| | | | | | | | | | | | | Total | Total | | | | | | Desig- |
| | | | | | | | | | | | | Current Change in | | | | | Bond | | nation |
| | | | | | | | | | | | | | | D | | | | | |
| | | | | | | | | | | | | Year's Book/ | Exchange | Book/ | | | Interest/ | | Modifier |
| | | | | | | | | | Prior Year | | Current | Other Than Adjusted | Change in | Adjusted | Foreign | | Stock | Stated | and |
| | | | | | | | | | Book/ | Unrealized | Year's | Temporary Carrying | Book | Carrying | Exchange Realized | | Dividends | Con- | SVO |
| CLICID | | | | | Number of | | | | | | | | | | | Total Cain | | | |
| CUSIP | | _ | | | Number of | | | | Adjusted | Valuation | (Amor- | Impairment Value | /Adjusted | Value at | Gain Gain | Total Gain | Received | tractual | Admini- |
| Ident- | | For- | Disposal | Name | Shares of | Consid- | | Actual | Carrying | Increase/ | tization)/ | Recog- (11 + 12 - | Carrying | Disposal | (Loss) on (Loss) on | (Loss) on | During | Maturity | strative |
| ification | Description | eign | Date | of Purchaser | Stock | eration | Par Value | Cost | Value | (Decrease) | Accretion | nized 13) | Value | Date | Disposal Disposal | Disposal | Year | Date | Symbol |
| mouton | SWISS RE TREASURY SERIES 144A 2.875% | 0.g.i | | | 0.000.0 | 0.000 | | 0000 | 14.40 | (20010000) | 71001011011 | 11200 10) | Value | 24.0 | Biopecai Biopecai | Diopodai | | 240 | 0 |
| 0700011 44 4 | | | 04/00/0000 | | | 750.005 | 750.000 | 705 050 | 0 | 0 | 747.004 | 0 717 001 | | 747.004 | | 5 004 | 7 007 | 40 /00 /0000 | 4.0.55 |
| 87089H-AA-1 | | | 04/06/2022 | Morgan Stanley | | | 750,000 | | V | 0 | | | 0 | 747,321 | | | 7,307 | 12/06/2022 . | 1.D FE |
| | TCI FLATIRON CLO LTD SERIES 2016-1A CLASS AR3 | | | | | | | | | | | | | | | | | | |
| 87230A-AW-6 | 144A 1.390% 01/17/32 | | 04/08/2022 | Mitsubishi Securities | | | | | 0 | 0 | 0 | 0 | 0 | | |)(2,584) | | 01/17/2032 . | 1.A FE |
| | TIAA ASSET MGMT FIN LLC SERIES 144A 4.125% | | | | | | | | | | | | | | | | | | |
| 87246Y-AC-0 | 11/01/24 | | | Morgan Stanley | | | | | 0 | 0 | | | 0 | | | | 10,614 | 11/01/2024 . | 1.F FE |
| | TESLA AUTO LEASE TRUST SERIES 2020-A CLASS D | | | | | | | | | | | | | | | | | | |
| 88167H-AG-1 | 144A 2.330% 02/20/24 | | | Bank of America | | 1,964,219 | | | | 0 | 5 | 0 5 | 0 | | |) | | 02/20/2024 . | 2.B FE |
| | TOWD POINT MORTGAGE TRUST SERIES 2019-3 CLASS | | | | | | | | | | | | | | | , | | | |
| 90177L_AM_5 | A1 144A 3.750% 02/25/59 | 1 | 06/01/2022 | Paydown | | 02 242 | 02 242 | 00 475 | 0 | • | 769 | 0 769 | 0 | 02 040 | | 0 | 001 | 02/25/2050 | 1 4 |
| 091//L-AM-5 | | | | Paydown | | 93,243 | | | y | | | | 0 | | ······ | 0 | | 02/25/2059 . | . 1.8 |
| 000055 15 5 | LIBERTY STREET TRUST SERIES 2016-225L CLASS C | 1 | | | | 504 075 | | | - | | | | | | | | 10.555 | | |
| 902055-AE-2 | 144A 4.501% 02/10/36 | | 04/21/2022 | Morgan Stanley | | | 600,000 | | 0 | 0 | | | 0 | 621, 158 | | | 10,802 | 02/10/2036 . | 1.A |
| 907818-FA-1 | UNION PACIFIC CORP 3.150% 03/01/24 | | 04/07/2022 | Morgan Stanley | | | | | 0 | 0 | | | 0 | | | 3,373 | 9,240 | | |
| 91324P-DM-1 | UNITEDHEALTH GROUP INC 3.500% 02/15/24 | | 04/07/2022 | Morgan Stanley | | | 750,000 | | 0 | 0 | | | 0 | 751,862 | | 9,441 | | 02/15/2024 . | . 1.F FE |
| | UPSTART SECURITIZATION TRUST SERIES 2020-3 | | | | | | | | | | | | | | | | | | |
| 91680F-AA-3 | CLASS A 144A 1.702% 11/20/30 | | | Paydown | | | | | 0 | 0 | | | 0 | | 0 0 | 0 | 6,577 | 11/20/2030 . | |
| | VORNADO REALTY LP 2.150% 06/01/26 | | | US Bancorp | | 3,576,807 | | | 0 | 0 | 3,895,609 | | 0 | 3,895,609 | |) (318,802) | | | 2.C FE |
| | VOYA CLO LTD SERIES 2019-1A CLASS BR 144A | | | oo bancorp | | | | | ······ | 0 | 0,000,000 | | | | | (010,002) | | | 2.012 |
| 0001701 41 0 | | | 04/00/0000 | Desiles | | | 005 000 | 005 000 | 005 000 | 0 | 0 | | 0 | 0.05 0.00 | 0 (0.10) | (0.100) | 7 170 | 04/15/0001 | 1.0.55 |
| | | | 04/08/2022 | Paribas | | | | | | 0 | 0 | | 0 | | | | 7, 179 | 04/15/2031 . | 1.C FE |
| 95040Q-AG-9 | | | 04/06/2022 | Morgan Stanley | | 1,257,000 | 1,250,000 | 1,245,713 | 0 | 0 | 1,248,289 | 1,248,289 | 0 | 1,248,289 | | 8,711 | | 03/15/2024 . | 2.A FE |
| | WENDYS FUNDING LLC SERIES 2019-1A CLASS A21 | | | Bony/Barclays Capital | | | | | | | | | | | | | | | |
| 95058X-AG-3 | 144A 3.783% 06/15/49 | | 04/13/2022 | Inc | | | | | | 0 | 0 | 0 | 0 | | |)(15,841) | | 06/15/2049 . | 2.B FE |
| 959802-AY-5 | WESTERN UNION CO THE 2.850% 01/10/25 | | | MARKETAXESS EUROPE LII . | | 4,464,644 | 4,585,000 | 4,623,033 | 0 | 0 | 4,606,210 | | 0 | 4,606,210 | |) (141,567) | | 01/10/2025 . | 2.B FE |
| | AERCAP IRELAND CAP GLOBA 4.500% 09/15/23 | D | | Morgan Stanley | | 4, 486, 136 | 4,460,000 | 4,431,679 | 0 | 0 | 4,446,728 | | 0 | 4,446,728 | | | | | 2.C FE |
| | ALLIED WORLD ASSURANCE 4.350% 10/29/25 | D | | MARKETAXESS EUROPE LII | | | | | 0 | 0 | | | 0 | | | | | | |
| | AVOLON HOLDINGS FNDG LTD SERIES 144A 2.875% | D | | INTITLET/INCODE CONDIE ETT : | | | | | | | | | | | | | | | 2.012 |
| 05401A-AH-4 | | D | | Margan Stanlay | | 4, 140, 983 | | | 0 | 0 | 4,402,718 | | 0 | 4,402,718 | |)(261,735) | | 02/15/2025 . | 2 C EE |
| 03401A-AR-4 | | D | | Morgan Stanley | | 4, 140,903 | | | y | 0 | 4,402,710 | | 0 | | | (201,733) | 01,900 | | 2.C FE |
| | CREDIT SUISSE GROUP AG SERIES 144A 4.207% | _ | | | | | | | | | | | | | | | | | |
| 225401-AG-3 | | D | | Morgan Stanley | | | | | 0 | 0 | | | 0 | | 10,884 | 10,884 | | 06/12/2024 . | 2.A FE |
| | NXP BV NXP FDG NXP USA SERIES 144A 3.875% | 1 | | | | | | | | | 1 | | 1 | | | | | | 1 |
| 62954H-AA-6 | | D | | Tax Free Exchange | | 5,061,611 | 4,750,000 | 5,207,140 | 0 | 0 | 5,061,611 | 05,061,611 | 0 | 5,061,611 | 0 | 0 | | 06/18/2026 . | 2.B FE |
| | NISSAN MOTOR CO SERIES 144A 3.522% 09/17/25 | 1 | | - | | | | | | | | | | | | | | | 1 |
| 654744-AB-7 | | D | | Morgan Stanley | | 4,203,928 | | | 0 | 0 | 4,285,000 | | 0 | 4,285,000 | | | | 09/17/2025 . | 2.C FE |
| | SUNTORY HOLDINGS LTD SERIES 144A 2.550% | | | , otanio, | | ,200,020 | | | | | ,200,000 | ,200,000 | | ,200,000 | (01,01 | ,,,,,,,,,,,,,,,,,,,,,,,,,,,,,,,,,,,,,,, | | | |
| 86803U-AC-5 | | n | | Maturity | | | 4,000,000 | 4,029,120 | ٥ | ٥ | 4.000.000 | | ٥ | 4,000,000 | 0 0 | ٥ | | | 2.B FE |
| - | | 1 ¹² | | | | | | | | 0 | | | | | | | | | |
| 110999999 | Subtotal - Bonds - Industrial and M | uscell | ianeous (Un | amilated) | | 262,670,146 | 270,527,795 | 277,054,437 | 82,686,636 | 0 | 183,275,063 | 0 183,275,063 | 0 | 275,342,603 | 0 (12,697,891 |) (12,697,891) | 4, 169, 197 | XXX | XXX |
| | SCENTRE GROUP TRUST 2 SERIES 144A HYB | 1 | | | | | | | | | | | | | I I — | | | | |
| 76025L-AA-2 | 4.750% 09/24/80 | D | | Morgan Stanley | | 4,855,050 | | 5,000,000 | 0 | 0 | 5,000,000 | | 0 | 5,000,000 | |) (144,950) | | 09/24/2080 . | 2.A FE |
| | 99. Subtotal - Bonds - Hybrid Securitie | 24 | | | | 4,855,050 | 5,000,000 | 5,000,000 | 0 | 0 | | 0 5,000,000 | 0 | 5,000,000 | 0 (144,950 | | 127,986 | XXX | XXX |
| | | | | | | | | | - | | | | 0 | | | | | | |
| | 97. Total - Bonds - Part 4 | | | | | 548,809,818 | 576,518,035 | 574,429,903 | 82,686,636 | 0 | 331, 173, 591 | 0 331, 173, 591 | 0 | 572,953,602 | 0 (24, 169, 220 | | 5,337,607 | XXX | XXX |
| 250999999 | 98. Total - Bonds - Part 5 | | | | | XXX | XXX | XXX | XXX | XXX | XXX | XXX XXX | XXX | XXX | XXX XXX | XXX | XXX | XXX | XXX |
| | 99. Total - Bonds | | | | | 548.809.818 | 576.518.035 | 574,429,903 | 82.686.636 | ^ | 331.173.591 | 0 331,173,591 | • | 572.953.602 | 0 (24, 169, 220 | | 5.337.607 | XXX | XXX |
| - | | | | | | 040,009,018 | | | 1 1 - | 0 | | | U | 5/2,953,602 | | | 5,337,607 | | |
| 450999999 | 97. Total - Preferred Stocks - Part 4 | | | | | 0 | XXX | 0 | 0 | 0 | 0 | 0 0 | 0 | 0 | 0 0 | 0 | 0 | XXX | XXX |
| 450999999 | 98. Total - Preferred Stocks - Part 5 | | | | | XXX | XXX | XXX | XXX | XXX | XXX | XXX XXX | XXX | XXX | XXX XXX | XXX | XXX | XXX | XXX |
| - | | | | | | | XXX | | | | | | | | | | ,,,,, | XXX | XXX |
| | 99. Total - Preferred Stocks | | | | | 0 | | 0 | 0 | 0 | 0 | 0 0 | 0 | 0 | 0 0 | 0 | 0 | | |
| 598999999 | 97. Total - Common Stocks - Part 4 | | | | | 0 | XXX | 0 | 0 | 0 | 0 | 0 0 | 0 | 0 | 0 0 | 0 | 0 | XXX | XXX |
| | 98. Total - Common Stocks - Part 5 | | | | | XXX | XXX | XXX | XXX | XXX | XXX | XXX XXX | XXX | XXX | XXX XXX | XXX | XXX | XXX | XXX |
| | | | | | | 7000 | | | | //// | | | | //// | | | //// | | |
| | 99. Total - Common Stocks | | | | | 0 | XXX | 0 | 0 | 0 | 0 | 0 0 | 0 | 0 | 0 0 | 0 | 0 | XXX | XXX |
| 599999999 | 99. Total - Preferred and Common Sto | ocks | | | | 0 | XXX | 0 | 0 | 0 | 0 | 0 0 | 0 | 0 | 0 0 | 0 | 0 | XXX | XXX |
| 600999999 | | - | | | | 548.809.818 | XXX | 574,429,903 | 82.686.636 | 0 | 331.173.591 | 0 331,173,591 | 0 | 572.953.602 | 0 (24, 169, 220 |) (24, 169, 220) | 5.337.607 | XXX | XXX |
| 000333333 | - i Ulais | | | | | J40,0U9,018 | ~~~ | 014,429,903 | 0∠,000,030 | 0 | 331,1/3,391 | 0 331,1/3,591 | U | 012,903,002 | U (24, 109, 220 | (24, 109, 220) | 0,337,007 | ~~~ | ~~~ |
| | | | | | | | | | | | | | | | | | | | |

Schedule DB - Part A - Section 1 - Options, Caps, Floors, Collars, Swaps and Forwards Open **NONE**

> Schedule DB - Part B - Section 1 - Futures Contracts Open **NONE**

Schedule DB - Part B - Section 1B - Brokers with whom cash deposits have been made **NONE**

Schedule DB - Part D - Section 1 - Counterparty Exposure for Derivative Instruments Open **NONE**

Schedule DB - Part D-Section 2 - Collateral for Derivative Instruments Open - Pledged By **NONE**

Schedule DB - Part D-Section 2 - Collateral for Derivative Instruments Open - Pledged To **NONE**

Schedule DB - Part E - Derivatives Hedging Variable Annuity Guarantees

NONE

SCHEDULE DL - PART 1

SECURITIES LENDING COLLATERAL ASSETS Reinvested Collateral Assets Owned Current Statement Date (Securities lending collateral assets reported in aggregate on Line 10 of the Assets page and not included on Schedules A, B, BA, D, DB and E)

| | es lending collateral assets reported in aggregate on Line 10 | | 1 0 | | | BB ana Ej |
|---|--|--|--|---|---|---|
| 1 | 2 | 3 | 4 | 5 | 6 | 7 |
| | | | NAIC | | | |
| | | | Designation, | | | |
| | | | NAIC | | | |
| | | | Designation | | | |
| | | | Modifier and SVO | | | |
| CUSIP | | | Administrative | | Book/Adjusted | |
| Identification | Description | Code | | Fair Value | Carrying Value | Maturity Date |
| 912828-T9-1 | UNITED STATES OF AMERICA NOTES FIXED 1.625% 31/OCT/2023 USD 100 | | | | | |
| 912828-B2-5 | UNITED STATES OF AMERICA NOTES FIXED 0.625% 15/JAN/2024 USD 100 | | | | | |
| 912828-B6-6 | UNITED STATES OF AMERICA NOTES FIXED 2.75% 15/FEB/2024 USD 100 | | | | | |
| 912828-WJ-5 | UNITED STATES OF AMERICA NOTES FIXED 2.5% 15/MAY/2024 USD 100 | | 1.A | | | 05/15/2024 |
| 91282C-CC-3 | UNITED STATES OF AMERICA NOTES FIXED 0.25% 15/MAY/2024 USD 100 | | 1.A | | | 05/15/2024 |
| 91282C-DH-1 | UNITED STATES OF AMERICA NOTES FIXED 0.75% 15/NOV/2024 USD 100 UNITED STATES OF AMERICA NOTES FIXED 0.25% 15/JAN/2025 USD 100 | | 1.A | | | |
| 912828-H4-5 | UNITED STATES OF AMERICA NOTES FIXED 0.25% 15/JAN/2025 USD 100 | | 1.A | | | 01/15/2025 |
| 912828-XL-9 912828-K7-4 | UNITED STATES OF AMERICA NOTES FIXED 0.375% 15/JUL/2025 USD 100 UNITED STATES OF AMERICA NOTES FIXED 2% 15/AUG/2025 USD 100 | | I.A | | | 07/15/2025 |
| 912828-4Z-0 | UNITED STATES OF AMERICA NOTES FIXED 2.% 15/A00/2025 OSD 100 | | | | | |
| 912828-M5-6 | UNITED STATES OF AMERICA NOTES FIXED 2.25% 15/NOV/2025 USD 100 | | | | | |
| 912828-5N-6 | UNITED STATES OF AMERICA NOTES FIXED 2.875% 30/NOV/2025 USD 100 | | 1.A | | | |
| 91282C-AZ-4 | UNITED STATES OF AMERICA NOTES FIXED 0.375% 30/NOV/2025 USD 100 UNITED STATES OF AMERICA NOTES FIXED 2.625% 31/JAN/2026 USD 100 | | 1.A | | | |
| 912828-6A-3 | UNITED STATES OF AMERICA NOTES FIXED 2.625% 31/JAN/2026 USD 100 | | 1.A | | | 01/31/2026 |
| 912828-2L-3 | UNITED STATES OF AMERICA NOTES FIXED 0.375% 15/JUL/2027 USD 100 | | 1.A | | | 07/15/2027 |
| 912828-2R-0 | UNITED STATES OF AMERICA NOTES FIXED 2.25% 15/AUG/2027 USD 100 | | 1.A | | | |
| 912828-4N-7 | UNITED STATES OF AMERICA NOTES FIXED 2.875% 15/MAY/2028 USD 100 UNITED STATES OF AMERICA NOTES FIXED 1.25% 31/MAY/2028 USD 100 | | 1.A | | | |
| 912820-0E-9 | UNITED STATES OF AMERICA NOTES FIXED 1.25% 31/MAT/2028 USD 100 | | I.A | | | 05/31/2028 |
| 912020-3/-0 | UNITED STATES OF AMERICA NOTES FIXED 3.123% 13/NOV/2020 03D 100 | | 1.Α 1 Λ | 213,737 | | |
| 912810-ST-6 | UNITED STATES OF AMERICA BOND FIXED 1.375% 15/NOV/2040 USD 100 | | 1 A | 10 934 | | |
| 912810-RZ-3 | UNITED STATES OF AMERICA BOND FIXED 2.75% 15/NOV/2047 USD 100 | | | | | |
| 912810-SD-1 | UNITED STATES OF AMERICA BOND FIXED 3% 15/AUG/2048 USD 100 | | 1.A | | | |
| 0019999999. S | ubtotal - Bonds - U.S. Governments - Issuer Obligations | | | 3,326,558 | 3,326,558 | XXX |
| | otal - U.S. Government Bonds | | | 3,326,558 | 3,326,558 | XXX |
| | otal - All Other Government Bonds | | | 3,320,338 | 3,320,338 | XXX |
| | | | | | | |
| | otal - U.S. States, Territories and Possessions Bonds | | | 0 | 0 | XXX |
| | otal - U.S. Political Subdivisions Bonds | | | 0 | 0 | XXX |
| | otal - U.S. Special Revenues Bonds | | | 0 | 0 | XXX |
| 11099999999. T | otal - Industrial and Miscellaneous (Unaffiliated) Bonds | | | 0 | 0 | XXX |
| | otal - Hybrid Securities | | | 0 | 0 | XXX |
| | otal - Parent, Subsidiaries and Affiliates Bonds | | | 0 | 0 | XXX |
| | ubtotal - Unaffiliated Bank Loans | | | 0 | 0 | XXX |
| | otal - Issuer Obligations | | | 3,326,558 | 3,326,558 | XXX |
| | | | | | | |
| | otal - Residential Mortgage-Backed Securities | | | 0 | 0 | XXX |
| | otal - Commercial Mortgage-Backed Securities | | | 0 | 0 | XXX |
| | otal - Other Loan-Backed and Structured Securities | | | 0 | 0 | XXX |
| 2459999999. T | otal - SVO Identified Funds | | | 0 | 0 | XXX |
| 2469999999. T | otal - Affiliated Bank Loans | | | 0 | 0 | XXX |
| 24799999999. T | otal - Unaffiliated Bank Loans | | | 0 | 0 | XXX |
| | otal - Unaffiliated Certificates of Deposit | | | 0 | 0 | XXX |
| 2509999999. T | | | | 3,326,558 | 3,326,558 | XXX |
| | otal Donos otal - Preferred Stocks (Schedule D, Part 2, Section 1 type) - Industria | l and Mi | aallanaaua | 3,320,338 | 3,320,338 | |
| | olar - Freierreu Slocks (Schedule D, Fait 2, Section T type) - industria | | scellarieous | | | VAAV |
| (Unaffiliated) | | | | 0 | 0 | XXX |
| | otal - Preferred Stocks (Schedule D, Part 2, Section 1 type) - Parent, S | Subsidia | ries and Affiliates | 0 | 0 | XXX |
| | otal - Preferred Stocks (Schedule D, Part 2, Section 1 type) | | | 0 | 0 | XXX |
| 5109999999. T | otal - Common Stocks (Schedule D, Part 2, Section 2 type) - Industria | I and Mi | scellaneous | | | |
| | | | SectionCous | | | |
| (Unaffiliated) | | | scenaricous | 0 | 0 | XXX |
| | otal - Common Stocks (Schedule D, Part 2, Section 2 type) - Mutual F | | | 0 | 0 | XXX XXX |
| 5409999999. T | otal - Common Stocks (Schedule D, Part 2, Section 2 type) - Mutual F otal - Common Stocks (Schedule D, Part 2, Section 2 type) - Unit Inve | unds | | | 0 | XXX |
| 54099999999. T 56099999999. T | otal - Common Stocks (Schedule D, Part 2, Section 2 type) - Unit Inve | unds stment | Trusts | 0 | 0 | XXX XXX |
| 54099999999. T 56099999999. T 58099999999. T | otal - Common Stocks (Schedule D, Part 2, Section 2 type) - Unit Inve otal - Common Stocks (Schedule D, Part 2, Section 2 type) - Closed-E | unds estment | Trusts ds | 0 | 0 0 0 | XXX XXX XXX |
| 54099999999. T 56099999999. T 58099999999. T 59799999999. T | otal - Common Stocks (Schedule D, Part 2, Section 2 type) - Unit Inve otal - Common Stocks (Schedule D, Part 2, Section 2 type) - Closed-E otal - Common Stocks (Schedule D, Part 2, Section 2 type) - Parent, \$ | unds estment | Trusts ds | 0 0 0 | 0 0 0 | XXX XXX XXX XXX XXX |
| 54099999999. T 56099999999. T 58099999999. T 59799999999. T 59899999999. T | otal - Common Stocks (Schedule D, Part 2, Section 2 type) - Unit Inve otal - Common Stocks (Schedule D, Part 2, Section 2 type) - Closed-E otal - Common Stocks (Schedule D, Part 2, Section 2 type) - Parent, S otal - Common Stocks (Schedule D, Part 2, Section 2 type) | unds estment | Trusts ds | 0 0 0 0 0 | 0 0 0 0 0 | XXX XXX XXX XXX XXX XXX |
| 54099999999. T 56099999999. T 58099999999. T 59799999999. T 59899999999. T 59999999999. T | otal - Common Stocks (Schedule D, Part 2, Section 2 type) - Unit Inve otal - Common Stocks (Schedule D, Part 2, Section 2 type) - Closed-E otal - Common Stocks (Schedule D, Part 2, Section 2 type) - Parent, S otal - Common Stocks (Schedule D, Part 2, Section 2 type) otal - Preferred and Common Stocks | unds estment End Fund Subsidia | Trusts ds ries and Affiliates | 0 0 0 0 0 0 | 0 0 0 0 0 0 | XXX XXX XXX XXX XXX XXX XXX |
| 54099999999. T 56099999999. T 58099999999. T 59799999999. T 59899999999. T 59999999999. T | otal - Common Stocks (Schedule D, Part 2, Section 2 type) - Unit Inve otal - Common Stocks (Schedule D, Part 2, Section 2 type) - Closed-E otal - Common Stocks (Schedule D, Part 2, Section 2 type) - Parent, S otal - Common Stocks (Schedule D, Part 2, Section 2 type) otal - Preferred and Common Stocks | unds estment End Fund Subsidia | Trusts ds ries and Affiliates | 0 0 0 0 0 | 0 0 0 0 0 | XXX XXX XXX XXX XXX XXX |
| 54099999999. T 56099999999. T 58099999999. T 59799999999. T 59899999999. T 59899999999. T | otal - Common Stocks (Schedule D, Part 2, Section 2 type) - Unit Inve otal - Common Stocks (Schedule D, Part 2, Section 2 type) - Closed-E otal - Common Stocks (Schedule D, Part 2, Section 2 type) - Parent, S otal - Common Stocks (Schedule D, Part 2, Section 2 type) otal - Preferred and Common Stocks | unds estment End Fund Subsidia | Trusts ds ries and Affiliates | 0 0 0 0 0 0 0 | 0 0 0 0 0 0 | XXX XXX XXX XXX XXX XXX XXX 07/05/2022 |
| 54099999999. T 56099999999. T 58099999999. T 59799999999. T 59899999999. T 59999999999. T 000000-00-0 | otal - Common Stocks (Schedule D, Part 2, Section 2 type) - Unit Inve otal - Common Stocks (Schedule D, Part 2, Section 2 type) - Closed-E otal - Common Stocks (Schedule D, Part 2, Section 2 type) - Parent, S otal - Common Stocks (Schedule D, Part 2, Section 2 type) otal - Preferred and Common Stocks STARBIRD FMDING CORP MORGMI STANLEY | unds estment End Fund Subsidia | Trusts ds ries and Affiliates | 0 0 0 0 0 0 0 0 0 0 0 0 0 0 0 0 0 0 0 | 0 0 0 0 0 0 0 0 0 0 0 0 0 0 0 0 0 0 0 | XXX XXX XXX XXX XXX XXX XXX 10/03/2022 |
| 54099999999. T 56099999999. T 58099999999. T 59799999999. T 59899999999. T 59899999999. T | otal - Common Stocks (Schedule D, Part 2, Section 2 type) - Unit Inve otal - Common Stocks (Schedule D, Part 2, Section 2 type) - Closed-E otal - Common Stocks (Schedule D, Part 2, Section 2 type) - Parent, S otal - Common Stocks (Schedule D, Part 2, Section 2 type) otal - Preferred and Common Stocks | unds estment End Fund Subsidia | Trusts ds ries and Affiliates | 0 0 0 0 0 0 0 | 0 0 0 0 0 0 | XXX XXX XXX XXX XXX XXX XXX 07/05/2022 |
| 54099999999. T 56099999999. T 58099999999. T 59799999999. T 5999999999. T 5999999999. T 000000-00-0 | otal - Common Stocks (Schedule D, Part 2, Section 2 type) - Unit Inve otal - Common Stocks (Schedule D, Part 2, Section 2 type) - Closed-E otal - Common Stocks (Schedule D, Part 2, Section 2 type) - Parent, S otal - Common Stocks (Schedule D, Part 2, Section 2 type) otal - Preferred and Common Stocks STARBIRD FNDING CORP MORGAN STANLEY MORGAN STANLEY MORGAN STANLEY DEN NORSKE BANK CSL0 | unds estment End Fund Subsidia | Trusts ds ries and Affiliates | 0 0 0 0 0 0 0 0 0 0 0 0 0 0 0 0 0 0 0 | 0 0 0 0 0 0 0 0 0 0 0 0 0 0 0 0 0 0 0 | XXX XXX XXX XXX XXX XXX XXX XXX XXX XX |
| 54099999999. T 56099999999. T 58099999999. T 59799999999. T 5999999999. T 5999999999. T 000000-00-0 000000-00-0 000000-00-0 000000 | otal - Common Stocks (Schedule D, Part 2, Section 2 type) - Unit Inve otal - Common Stocks (Schedule D, Part 2, Section 2 type) - Closed-E otal - Common Stocks (Schedule D, Part 2, Section 2 type) - Parent, S otal - Common Stocks (Schedule D, Part 2, Section 2 type) otal - Preferred and Common Stocks STABIRD FUNDING CORP MORGAN STANLEY MACQUARIE BANK LTD NORGAN STANLEY DEN MORSKE BANK CSL0 MACQUARIE BANK LTD | unds stment End Fund Subsidia | Trusts ds ries and Affiliates 1.4 1.5 1.6 1.6 1.6 1.6 1.6 1.1 1.6 | 0 0 0 0 0 0 0 0 0 0 0 0 0 0 0 0 0 0 0 | 0 0 0 0 0 0 0 0 0 0 0 0 0 0 0 0 0 0 0 | XXX XXX XXX XXX XXX XXX XXX XXX XXX XX |
| 54099999999. T 5609999999. T 5809999999. T 59799999999. T 5999999999. T 5999999999. T 000000-00-0 000000-00-0 000000-00-0 000000 | otal - Common Stocks (Schedule D, Part 2, Section 2 type) - Unit Inve otal - Common Stocks (Schedule D, Part 2, Section 2 type) - Closed-E otal - Common Stocks (Schedule D, Part 2, Section 2 type) - Parent, S otal - Common Stocks (Schedule D, Part 2, Section 2 type) otal - Preferred and Common Stocks STARBIRD FUNDING CORP MORGAN STANLEY MORGAN STANLEY DEN NORSKE BANK LTD INN BANK W, LODON BRANCH | iunds estment End Fund Subsidia | Trusts ds ries and Affiliates | 0 0 0 0 0 0 0 0 0 0 0 0 0 0 0 0 0 0 0 | 0 0 0 0 0 0 0 0 0 0 0 0 0 0 0 0 0 0 0 | XXX XXX XXX XXX XXX XXX XXX XXX XXX XX |
| 5409999999. T 5609999999. T 5809999999. T 598999999. T 598999999. T 598999999. T 598999999. T 000000-00-0 000000-00-0 000000-00-0 000000-00-0 000000-00-0 000000-00-0 000000-00-0 000000-00-0 000000-00-0 000000-00-0 000000-00-0 000000-00-0 | otal - Common Stocks (Schedule D, Part 2, Section 2 type) - Unit Inve otal - Common Stocks (Schedule D, Part 2, Section 2 type) - Closed-E otal - Common Stocks (Schedule D, Part 2, Section 2 type) - Parent, S otal - Common Stocks (Schedule D, Part 2, Section 2 type) otal - Preferred and Common Stocks STARBIRD FUNDING CORP. MORGAN STANLEY MCGUMPIE BANK LTD. MORGAN STANLEY MCGUMPIE BANK CSL0 MCGUMPIE BANK CSL0 MCGUMPIE BANK LTD. MCGAN STANLEY MCGUMPIE BANK CSL0 MCGUMPIE BANK LTD. | iunds estment End Fund Subsidia | Trusts ds nies and Affiliates 1.4 | 0 0 0 0 0 0 0 0 0 0 0 0 0 0 0 0 0 0 0 | 0 0 0 0 0 0 0 0 0 0 0 0 0 0 0 0 0 0 0 | XXX XXX XXX XXX XXX XXX XXX 07/05/2022 |
| 54099999999. T 56099999999. T 5809999999. T 59799999999. T 5999999999. T 5999999999. T 000000-00-0 000000-00-0 000000-00-0 000000 | otal - Common Stocks (Schedule D, Part 2, Section 2 type) - Unit Inve otal - Common Stocks (Schedule D, Part 2, Section 2 type) - Closed-E otal - Common Stocks (Schedule D, Part 2, Section 2 type) - Parent, S otal - Common Stocks (Schedule D, Part 2, Section 2 type) otal - Preferred and Common Stocks STARBIRD FUNDING CORP MORGAN STANLEY MACQUARIE BANK LTD MORGAN STANLEY DEN MORSKE BANK OSLO MACQUARIE BANK LTD ING BANK M, LONDON BRANCH UBS AG LONDON WITED STATES OF AMERICA NOTES FIXED 1.625% 15/N0V/2022 USD 100 | unds estment 1 End Fund Subsidia | Trusts ds ries and Affiliates | 0 0 0 0 0 0 0 0 0 0 0 0 0 0 0 0 0 0 0 | 0 0 0 0 0 0 0 0 0 0 0 0 0 0 0 0 0 0 0 | XXX XXX XXX XXX XXX XXX XXX XXX |
| 54099999999. T 5609999999. T 5809999999. T 59799999999. T 5999999999. T 5999999999. T 000000-00-0 000000-00-0 000000-00-0 000000 | otal - Common Stocks (Schedule D, Part 2, Section 2 type) - Unit Inve otal - Common Stocks (Schedule D, Part 2, Section 2 type) - Closed-E otal - Common Stocks (Schedule D, Part 2, Section 2 type) - Parent, S otal - Common Stocks (Schedule D, Part 2, Section 2 type) otal - Preferred and Common Stocks STARBIRD FUNDING CORP MORGAN STANLEY MORGAN STANLEY DEN NORSKE BANK DLO MACQUARIE BANK LTD INS BANK W, LONDON BRANCH UBS AG LONDON WNITED STATES OF AMERICA NOTES FIXED 1.625% 15/N0V/2022 USD 100 | unds sstment i End Fun Subsidia | Trusts ds ries and Affiliates | 0 0 0 0 0 0 0 0 0 0 0 0 0 0 0 0 0 0 0 | 0 0 0 0 0 0 0 0 0 0 0 0 0 0 0 0 0 0 0 | XXX XXX XXX XXX XXX XXX XXX 07/05/2022 10/03/2022 08/04/2022 12/28/2022 09/07/2022 11/16/2022 08/03/2022 09/03/2022 08/03/2022 09/23/2023 11/15/2022 01/31/2023 |
| 5409999999. 5609999999. 5809999999. 5979999999. 598999999. 598999999. 599999999. 599999999. 50000-00-0 000000-00-0 000000-00-0 000000-00-0 000000-00-0 000000-00-0 000000-00-0 000000-00-0 000000-00-0 000000-00-0 000000-00-0 000000-00-0 000000-00-0 000000-00-0 | otal - Common Stocks (Schedule D, Part 2, Section 2 type) - Unit Inve otal - Common Stocks (Schedule D, Part 2, Section 2 type) - Closed-E otal - Common Stocks (Schedule D, Part 2, Section 2 type) - Parent, S otal - Common Stocks (Schedule D, Part 2, Section 2 type) otal - Common Stocks (Schedule D, Part 2, Section 2 type) otal - Preferred and Common Stocks starBiRD FUNDING CORP MORGAN STANLEY MACQUARIE BANK LTD ING BANK W, LONDON BRAICH US AG LONDON UNITED STATES OF AMERICA NOTES FIXED 1,625% 15/N0V/2022 USD 100 UNITED STATES OF AMERICA NOTES FIXED 0.625% 15/APP/2023 USD 100 | unds sstment End Fun Subsidia | Trusts ds ries and Affiliates 1.4 1.5 1.6 1.6 1.6 1.6 1.6 1.6 1.6 1.6 1.6 1.6 | 0 0 0 0 0 0 0 0 0 0 0 0 0 0 0 0 0 0 0 | 0 0 0 0 0 0 0 0 0 0 0 0 0 0 0 0 0 0 0 | XXX XXX XXX XXX XXX XXX XXX 07/05/2022 10/03/2022 08/04/2022 12/28/2022 12/28/2022 09/07/2022 11/16/2022 03/23/2023 01/31/2023 04/15/2023 |
| 54099999999.T 56099999999.T 5809999999.T 5979999999.T 5989999999.T 5999999999.T 5999999999.T 000000-00-0 000000-00-0 000000-00-0 000000 | otal - Common Stocks (Schedule D, Part 2, Section 2 type) - Unit Inve otal - Common Stocks (Schedule D, Part 2, Section 2 type) - Closed-E otal - Common Stocks (Schedule D, Part 2, Section 2 type) - Parent, S otal - Common Stocks (Schedule D, Part 2, Section 2 type) otal - Preferred and Common Stocks STABIRD FUNDING CORP MORGAN STANLEY MACQUARIE BANK LTD MORGAN STANLEY DEN NORSKE BANK CSLO MACQUARIE BANK LTD MACQUARIE BANK LTD MACQUARIE BANK LTD MACQUARIE BANK LTD MACQUARIE BANK LTD MACQUARIE BANK LTD MACQUARIE BANK CSLO MACQUARIE BANK CSLO | unds estment End Fund Subsidia | Trusts ds ries and Affiliates 1.4 1.5 1.6 1.6 1.6 1.6 1.6 1.6 1.6 1.6 1.6 1.6 | 0 0 0 0 0 0 0 0 0 0 0 0 0 0 0 0 0 0 0 | 0 0 0 0 0 0 0 0 0 0 0 0 0 0 0 0 0 0 0 | XXX XXX XXX XXX XXX XXX XXX XXX XXX XX |
| 5409999999. 5609999999. 5809999999. 5979999999. 5979999999. 599999999. 599999999. 00000-00-0 000000-00-0 | otal - Common Stocks (Schedule D, Part 2, Section 2 type) - Unit Inve otal - Common Stocks (Schedule D, Part 2, Section 2 type) - Closed-E otal - Common Stocks (Schedule D, Part 2, Section 2 type) - Parent, S otal - Common Stocks (Schedule D, Part 2, Section 2 type) otal - Preferred and Common Stocks STABIRD FUNDING CORP MORGAN STANLEY MORGAN STANLEY DEN NORSKE BANK UTD MORGAN STANLEY DEN NORSKE BANK UTD ING BANK W, LODON BRANCH USS BANK W, LODON BRANCH USS BANK W, LODON BRANCH USS BANK W, LODON BRANCH USS BANK W, LODON BRANCH UNITED STATES OF AMERICA NOTES FIXED 1.625% 15/NOV/2022 USD 100 UNITED STATES OF AMERICA NOTES FIXED 1.625% 15/NOV/2022 USD 100 UNITED STATES OF AMERICA NOTES FIXED 0.125% 30/APP/2023 USD 100 UNITED STATES OF AMERICA NOTES FIXED 0.12 | iunds estment i End Fund Subsidia | Trusts ds ries and Affiliates | 0 0 0 0 0 0 0 0 0 0 0 0 0 0 0 0 0 0 0 | 0 0 0 0 0 0 0 0 0 0 0 0 0 0 0 0 0 0 0 | XXX XXX XXX XXX XXX XXX XXX XXX |
| 54099999999. 56099999999. 58099999999. 59799999999. 5999999999. 5999999999. 5999999999. 000000-00-0 000000-00-0 000000-00-0 000000-00-0 000000-00-0 000000-00-0 000000-00-0 000000-00-0 000000-00-0 000000-00-0 000000-00-0 000000-00-0 000000-00-0 000000-00-0 000000-00-0 000000-00-0 | otal - Common Stocks (Schedule D, Part 2, Section 2 type) - Unit Inve otal - Common Stocks (Schedule D, Part 2, Section 2 type) - Closed-E otal - Common Stocks (Schedule D, Part 2, Section 2 type) - Parent, S otal - Common Stocks (Schedule D, Part 2, Section 2 type) otal - Preferred and Common Stocks STARBIRD FUNDING CORP. MORGAN STANLEY MACQUARIE BANK LTD. MORGAN STANLEY MACQUARIE BANK UTD. MORGAN STANLEY DEN NORSKE BANK OSLO MACQUARIE BANK UTD. MORGAN STANLEY DEN NORSKE BANK OSLO MACQUARIE BANK UTD. MORGAN STANLEY UNITED STATES OF AMERICA NOTES FIXED 1.625% 15/N0V/2022 USD 100 MITED STATES OF AMERICA NOTES FIXED 1.625% 15/N0V/2023 USD 100 MITED STATES OF AMERICA NOTES FIXED 0.625% 15/APR/2023 USD 100 MITED STATES OF AMERICA NOTES FIXED 0.125% 30/APR/2023 USD 100 Otal - Short-Term Invested Assets (Schedule DA type) LANDESBANK BADEH-IINTFIBERS LDN | iunds sstment i End Fund Subsidia | Trusts ds ries and Affiliates 1.A 1.E 1.E 1.E 1.E 1.E 1.E 1.E 1.E 1.A 1.A 1.A 1.A | 0 0 0 0 0 0 0 0 0 0 0 0 0 0 0 0 0 0 0 | 0 0 0 0 0 0 0 0 0 0 0 0 0 0 0 0 0 0 0 | XXX XXX XXX XXX XXX XXX XXX XXX |
| 5409999999. 5609999999. 5809999999. 5979999999. 5979999999. 599999999. 599999999. 00000-00-0 000000-00-0 | otal - Common Stocks (Schedule D, Part 2, Section 2 type) - Unit Inve otal - Common Stocks (Schedule D, Part 2, Section 2 type) - Closed-E otal - Common Stocks (Schedule D, Part 2, Section 2 type) - Parent, S otal - Common Stocks (Schedule D, Part 2, Section 2 type) otal - Preferred and Common Stocks STABIRD FUNDING CORP MORGAN STANLEY MORGAN STANLEY DEN NORSKE BANK UTD MORGAN STANLEY DEN NORSKE BANK UTD ING BANK W, LODON BRANCH USS BANK W, LODON BRANCH USS BANK W, LODON BRANCH USS BANK W, LODON BRANCH USS BANK W, LODON BRANCH UNITED STATES OF AMERICA NOTES FIXED 1.625% 15/NOV/2022 USD 100 UNITED STATES OF AMERICA NOTES FIXED 1.625% 15/NOV/2022 USD 100 UNITED STATES OF AMERICA NOTES FIXED 0.125% 30/APP/2023 USD 100 UNITED STATES OF AMERICA NOTES FIXED 0.12 | iunds sstment i End Fund Subsidia | Trusts ds ries and Affiliates 1.A 1.E 1.E 1.E 1.E 1.E 1.E 1.E 1.A 1.A 1.A 1.A 1.A | 0 0 0 0 0 0 0 0 0 0 0 0 0 0 0 0 0 0 0 | 0 0 0 0 0 0 0 0 0 0 0 0 0 0 0 0 0 0 0 | XXX XXX XXX XXX XXX XXX XXX XXX |
| 54099999999. 56099999999. 5809999999. 598999999. 598999999. 598999999. 599999999. 599999999. 599999999. 599999999. 00000-00-0 00000-00-0 00000-00-0 00000-00-0 00000-00-0 00000-00-0 00000-00-0 00000-00-0 00000-00-0 00000-00-0 00000-00-0 00000-00-0 00000-00-0 00000-00-0 00000-00-0 00000-00-0 | otal - Common Stocks (Schedule D, Part 2, Section 2 type) - Unit Inve otal - Common Stocks (Schedule D, Part 2, Section 2 type) - Closed-E otal - Common Stocks (Schedule D, Part 2, Section 2 type) - Parent, S otal - Common Stocks (Schedule D, Part 2, Section 2 type) otal - Preferred and Common Stocks STARBIRD FUNDING CORP. MORGAN STANLEY MCGUARIE BANK LTD. MORGAN STANLEY MCGUARIE BANK UTD. MORGAN STANLEY MCGUARIE BANK USLO MCGUARIE BANK USLO MCGUARIE BANK USLO MCGUARIE BANK USLO MCGUARIE BANK USLO MCGUARIE BANK USLO MCGUARIE BANK USLO MITED STATES OF AMERICA NOTES FIXED 1.625% 15/NOV/2022 USD 100 MITED STATES OF AMERICA NOTES FIXED 1.625% 15/NOV/2023 USD 100 MITED STATES OF AMERICA NOTES FIXED 0.125% 30/APR/2023 U | iunds istment i End Fund Subsidia | Trusts ds ries and Affiliates | 0 0 0 0 0 0 0 0 0 0 0 0 0 0 0 0 0 0 0 | 0 0 0 0 0 0 0 0 0 0 0 0 0 0 0 0 0 0 0 | XXX XXX XXX XXX XXX XXX XXX XXX |
| 5409999999. 5609999999. 5809999999. 598999999. 598999999. 598999999. 598999999. 598999999. 599999999. 599999999. 00000-00-0 000000-00-0 000000-00-0 000000-00-0 | otal - Common Stocks (Schedule D, Part 2, Section 2 type) - Unit Inve otal - Common Stocks (Schedule D, Part 2, Section 2 type) - Closed-E otal - Common Stocks (Schedule D, Part 2, Section 2 type) - Parent, S otal - Common Stocks (Schedule D, Part 2, Section 2 type) otal - Preferred and Common Stocks STARBIRD FUNDING CORP MORGAN STANLEY MACQUARIE BANK LTD MORGAN STANLEY MORGAN STANLEY MACQUARIE BANK LTD MORGAN STANLEY MORGAN ST | iunds istment i End Fund Subsidia | Trusts ds ries and Affiliates 1.A 1.E 1.E 1.E 1.E 1.E 1.E 1.E 1.A 1.A 1.A 1.A | 0 0 0 0 0 0 0 0 0 0 0 0 0 0 0 0 0 0 0 | 0 0 0 0 0 0 0 0 0 0 0 0 0 0 0 0 0 0 0 | XXX XXX XXX XXX XXX XXX XXX XXX |
| 5409999999. 5609999999. 5609999999. 5979999999. 5979999999. 599999999. 599999999. 599999999. 00000-00-0 000000-00-0 | otal - Common Stocks (Schedule D, Part 2, Section 2 type) - Unit Inve otal - Common Stocks (Schedule D, Part 2, Section 2 type) - Closed-E otal - Common Stocks (Schedule D, Part 2, Section 2 type) - Parent, S otal - Common Stocks (Schedule D, Part 2, Section 2 type) otal - Preferred and Common Stocks STABIRD FUNDING CORP MORGAN STANLEY MORGAN STANLEY DEN NORSKE BANK UTD MORGAN STANLEY DEN NORSKE BANK UTD MORGAN STANLEY UNITED STATES OF AMERICA NOTES FIXED 1.625% 15/NOV/2022 USD 100 UNITED STATES OF AMERICA NOTES FIXED 1.625% 15/NOV/2022 USD 100 UNITED STATES OF AMERICA NOTES FIXED 0.625% 15/NOV/2022 USD 100 UNITED STATES OF AMERICA NOTES FIXED 0.125% 30/APP/2023 USD 100 UNITED STATES OF AMERICA NOTES FIXED 0.125% 30/APP/2023 USD 100 UNITED STATES OF AMERICA NOTES FIXED 0.125% 30/APP/2023 USD 100 UNITED STATES OF AMERICA NOTES FIXED 0.125% 30/APP/2023 USD 100 UNITED STATES OF AMERICA NOTES FIXED 0.125% 30/APP/2023 USD 100 UNITED STATES OF AMERICA NOTES FIXED 0.125% 30/APP/2023 USD 100 UNITED STATES OF AMERICA NOTES FIXED 0.125% 30/APP/2023 USD 100 UNITED STATES OF AMERICA NOTES FIXED 0.125% 30/APP/2023 USD 100 UNITED STATES OF AMERICA NOTES FIXED 0.125% 30/APP/2023 USD 100 UNITED STATES OF AMERICA NOTES FIXED 0.125% 30/APP/2023 USD 100 UNITED STATES OF AMERICA NOTES FIXED 0.125% 30/APP/2023 USD 100 UNITED STATES OF AMERICA NOTES FIXED 0.125% 30/APP/2023 USD 100 UNITED STATES OF AMERICA NOTES FIXED 0.125% 30/APP/2023 USD 100 UNITED STATES OF AMERICA NOTES FIXED 0.125% 30/APP/2023 USD 100 UNITED STATES OF AMERICA NOTES FIXED 0.125% 30/APP/2023 USD 100 UNITED STATES OF AMERICA NOTES FIXED 0.125% 30/APP/2023 USD 100 UNITED STATES OF AMERICA NOTES FIXED 0.125% 30/APP/2023 USD 100 UNITED STATES OF AMERICA NOTES FIXED 0.125% 30/APP/2023 USD 100 UNITED STATES OF AMERICA NOTES FIXED 0.25% 30/APP/2023 USD 100 UNITED STATES OF AMERICA NOTES FIXED 0.25% 30/APP/2023 USD 100 UNITED STATES OF AMERICA NOTES FIXED 0.25% 30/APP/2023 USD 100 UNITED STATES OF AMERICA NOTES FIXED 0.25% 30/APP/2023 USD 100 UNITED STATES OF AMERICA NO | iunds istment i End Fund Subsidia | Trusts ds ries and Affiliates | 0 0 0 0 0 0 0 0 0 0 0 0 0 0 0 0 0 0 0 | 0 0 0 0 0 0 0 0 0 0 0 0 0 0 0 0 0 0 0 | XXX XXX XXX XXX XXX XXX XXX XXX |
| 54099999999. 56099999999. 5809999999. 5809999999. 598999999. 598999999. 598999999. 599999999. 599999999. 599999999. 000000-00-0 | otal - Common Stocks (Schedule D, Part 2, Section 2 type) - Unit Inve otal - Common Stocks (Schedule D, Part 2, Section 2 type) - Closed-E otal - Common Stocks (Schedule D, Part 2, Section 2 type) - Parent, S otal - Common Stocks (Schedule D, Part 2, Section 2 type) otal - Preferred and Common Stocks STARBIRD FUNDING CORP. MORGAN STANLEY MCQUARIE BANK LTD. MORGAN STANLEY MCQUARIE BANK UTD. MORGAN STANLEY DEN NORSKE BANK OSLO MCQUARIE BANK UTD. MORGAN STANLEY UNITED STATES OF AMERICA NOTES FIXED 1.625% 15/NOV/2022 USD 100 | iunds istment i End Fund Subsidia | Trusts ds ries and Affiliates 1.A 1.E 1.E 1.E 1.E 1.E 1.E 1.E 1.A 1.A 1.A 1.A | 0 0 0 0 0 0 0 0 0 0 0 0 0 0 0 0 0 0 0 | 0 0 0 0 0 0 0 0 0 0 0 0 0 0 | XXX XXX XXX XXX XXX XXX XXX XXX |
| 54099999999.T 56099999999.T 5809999999.T 598999999.T 598999999.T 598999999.T 598999999.T 598999999.T 5989999999.T 5989999999.T 00000-00-0 000000-00-0 000000-00-0 000000-00-0 000000-00-0 000000-00-0 000000-00-0 000000-00-0 000000-00-0 000000-00-0 000000-00-0 | otal - Common Stocks (Schedule D, Part 2, Section 2 type) - Unit Inve otal - Common Stocks (Schedule D, Part 2, Section 2 type) - Closed-E otal - Common Stocks (Schedule D, Part 2, Section 2 type) - Parent, S otal - Common Stocks (Schedule D, Part 2, Section 2 type) otal - Preferred and Common Stocks STARBIRD FUNDING CORP MORGAN STANLEY MACQUARIE BANK LTD MORGAN STANLEY DEN NORSKE BANK OSLO MACQUARIE BANK LTD NORGAN STANLEY DEN NORSKE BANK OSLO MACQUARIE BANK LTD UNITED STATES OF AMERICA NOTES FIXED 1.625% 15/N0V/2022 USD 100 UNITED STATES OF AMERICA NOTES FIXED 1.625% 15/N0V/2022 USD 100 UNITED STATES OF AMERICA NOTES FIXED 1.625% 15/N0V/2022 USD 100 UNITED STATES OF AMERICA NOTES FIXED 0.625% 15/N0V/2022 USD 100 UNITED STATES OF AMERICA NOTES FIXED 0.125% 30/APR/2023 USD 100 UNITED STATES OF AMERICA NOTES FIXED 0.125 | iunds istment i End Fund Subsidia | Trusts ds ries and Affiliates 1.A 1.E 1.E 1.E 1.E 1.E 1.E 1.A 1.A 1.A 1.A 1.A | 0 0 0 0 0 0 0 0 0 0 0 0 0 0 0 0 0 0 0 | 0 0 0 0 0 0 0 0 0 0 0 0 0 0 | XXX XXX XXX XXX XXX XXX XXX XXX |
| 5409999999. 5609999999. 5809999999. 5979999999. 5979999999. 599999999. 599999999. 599999999. 5999999999. 00000-00-0 000000-00-0 | otal - Common Stocks (Schedule D, Part 2, Section 2 type) - Unit Inve otal - Common Stocks (Schedule D, Part 2, Section 2 type) - Closed-E otal - Common Stocks (Schedule D, Part 2, Section 2 type) - Parent, S otal - Common Stocks (Schedule D, Part 2, Section 2 type) otal - Preferred and Common Stocks STARBIRD FUNDING CORP MORGAN STANLEY MORGAN STANLEY DEN NORSKE BANK CSLO MACQUARIE BANK LTD MORGAN STANLEY DEN NORSKE BANK OSLO MACQUARIE BANK LTD ING BANK W, LONDON BRANCH UBS AG LONDON UNITED STATES OF AMERICA NOTES FIXED 1.625% 15/NOV/2022 USD 100 UNITED STATES OF AMERICA NOTES FIXED 1.625% 15/NOV/2022 USD 100 UNITED STATES OF AMERICA NOTES FIXED 1.625% 15/NOV/2022 USD 100 UNITED STATES OF AMERICA NOTES FIXED 0.625% 15/APR/2023 USD 100 UNITED STATES OF AMERICA NOTES FIXED 0.125% 30/APR/2023 USD 100 UNITED STATES OF AMER | iunds istment i End Fund Subsidia | Trusts ds ries and Affiliates 1.A 1.E 1.E 1.E 1.E 1.E 1.E 1.A 1.A 1.A 1.A | 0 0 0 0 0 0 0 0 0 0 0 0 0 0 0 0 0 0 0 | 0 0 0 0 0 0 0 0 0 0 0 0 0 0 | XXX XXX XXX XXX XXX XXX XXX XXX |
| 54099999999.T 56099999999.T 5809999999.T 5809999999.T 598999999.T 598999999.T 598999999.T 598999999.T 598999999.T 5989999999.T 5989999999.T 000000-00-0 <td< td=""><td>otal - Common Stocks (Schedule D, Part 2, Section 2 type) - Unit Inve otal - Common Stocks (Schedule D, Part 2, Section 2 type) - Closed-E otal - Common Stocks (Schedule D, Part 2, Section 2 type) - Parent, S otal - Common Stocks (Schedule D, Part 2, Section 2 type) otal - Common Stocks (Schedule D, Part 2, Section 2 type) otal - Preferred and Common Stocks STARBIRD FUNDING CORP MOGUNATIE BANK LTD MORGAN STANLEY MCOUMPIE BANK LTD ING BANK W, LONDON BRANCH USS AG LONON UNITED STATES OF AUERICA NOTES FIXED 1.625% 15/NOV/2022 USD 100 UNITED STATES OF AUERICA NOTES FIXED 1.625% 15/NOV/2022 USD 100 UNITED STATES OF AUERICA NOTES FIXED 0.625% 15/NOV/2023 USD 100 UNITED STATES OF AUERICA NOTES FIXED 0.125% 30/APR/2023 USD 100 UNITED STATES OF AUERICA NOTES FIXED</td><td>iunds istment i End Fund Subsidia</td><td>Trusts ds ries and Affiliates 1.A 1.E 1.E 1.E 1.E 1.E 1.E 1.E 1.A 1.A 1.A 1.A 1.A</td><td>0 0 0 0 0 0 0 0 0 0 0 0 0 0 0 0 0 0 0</td><td>0 0 0 0 0 0 0 0 0 0 0 0 0 0</td><td>XXX XXX XXX XXX XXX XXX XXX XXX</td></td<> | otal - Common Stocks (Schedule D, Part 2, Section 2 type) - Unit Inve otal - Common Stocks (Schedule D, Part 2, Section 2 type) - Closed-E otal - Common Stocks (Schedule D, Part 2, Section 2 type) - Parent, S otal - Common Stocks (Schedule D, Part 2, Section 2 type) otal - Common Stocks (Schedule D, Part 2, Section 2 type) otal - Preferred and Common Stocks STARBIRD FUNDING CORP MOGUNATIE BANK LTD MORGAN STANLEY MCOUMPIE BANK LTD ING BANK W, LONDON BRANCH USS AG LONON UNITED STATES OF AUERICA NOTES FIXED 1.625% 15/NOV/2022 USD 100 UNITED STATES OF AUERICA NOTES FIXED 1.625% 15/NOV/2022 USD 100 UNITED STATES OF AUERICA NOTES FIXED 0.625% 15/NOV/2023 USD 100 UNITED STATES OF AUERICA NOTES FIXED 0.125% 30/APR/2023 USD 100 UNITED STATES OF AUERICA NOTES FIXED | iunds istment i End Fund Subsidia | Trusts ds ries and Affiliates 1.A 1.E 1.E 1.E 1.E 1.E 1.E 1.E 1.A 1.A 1.A 1.A 1.A | 0 0 0 0 0 0 0 0 0 0 0 0 0 0 0 0 0 0 0 | 0 0 0 0 0 0 0 0 0 0 0 0 0 0 | XXX XXX XXX XXX XXX XXX XXX XXX |
| 5409999999. 5609999999. 5809999999. 598999999. 598999999. 598999999. 598999999. 598999999. 5989999999. 599999999. 00000-00-0 000000-00-0 000000-00-0 000000-00-0 000000-00-0 000000-00-0 000000-00-0 000000-00-0 000000-00-0 000000-00-0 000000-00-0 00000-00-0 | otal - Common Stocks (Schedule D, Part 2, Section 2 type) - Unit Inve otal - Common Stocks (Schedule D, Part 2, Section 2 type) - Closed-E otal - Common Stocks (Schedule D, Part 2, Section 2 type) - Parent, S otal - Common Stocks (Schedule D, Part 2, Section 2 type) otal - Preferred and Common Stocks STARBIRD FUNDING CORP MORGAN STANLEY MACQUARIE BANK LTD MORGAN STANLEY MORGAN STANLEY MOR | iunds istment i End Fund Subsidia | Trusts ds ries and Affiliates 1.A 1.E 1.E 1.E 1.E 1.E 1.E 1.A 1.A 1.A 1.A 1.A | 0 0 0 0 0 0 0 0 0 0 0 0 0 0 0 0 0 0 0 | 0 0 0 0 0 0 0 0 0 0 0 0 0 0 | XXX XXX XXX XXX XXX XXX XXX XXX |
| 5409999999. 5609999999. 5809999999. 5979999999. 5979999999. 599999999. 599999999. 599999999. 5999999999. 00000-00-0 00000-00-0 0000000-00-0 0000000-00- | otal - Common Stocks (Schedule D, Part 2, Section 2 type) - Unit Inve otal - Common Stocks (Schedule D, Part 2, Section 2 type) - Closed-E otal - Common Stocks (Schedule D, Part 2, Section 2 type) - Parent, S otal - Common Stocks (Schedule D, Part 2, Section 2 type) otal - Preferred and Common Stocks STARBIRD FUNDING CORP MORGAN STANLEY MORGAN STANLEY DEN NORSKE BANK OSLO MACQUARIE BANK LTD MORGAN STANLEY DEN NORSKE BANK OSLO MACQUARIE BANK LTD ING BANK W, LONDON BRANCH UBS AG LONDON UNITED STATES OF AMERICA NOTES FIXED 1.625% 15/NOV/2022 USD 100 UNITED STATES OF AMERICA NOTES FIXED 1.625% 15/NOV/2022 USD 100 UNITED STATES OF AMERICA NOTES FIXED 1.625% 15/NOV/2022 USD 100 UNITED STATES OF AMERICA NOTES FIXED 0.125% 30/APR/2023 USD 100 UNITED STATES OF AMERICA NOTES STOCK UNCOLLANDESANK LIMITED NEW YORK UNCOLANDA NANL B | iunds istment i End Fund Subsidia | Trusts ds ries and Affiliates 1.A 1.E 1.E 1.E 1.E 1.E 1.E 1.A 1.A 1.A 1.A | 0 0 0 0 0 0 0 0 0 0 0 0 0 0 0 0 0 0 0 | 0 0 0 0 0 0 0 0 0 0 0 0 0 0 | XXX XXX XXX XXX XXX XXX XXX XXX |
| 5409999999. 5609999999. 5809999999. 598999999. 598999999. 598999999. 599999999. 599999999. 599999999. 00000-00-0 000000-00-0 000000-00-0 000000-00-0 000000-00-0 | otal - Common Stocks (Schedule D, Part 2, Section 2 type) - Unit Inve otal - Common Stocks (Schedule D, Part 2, Section 2 type) - Closed-E otal - Common Stocks (Schedule D, Part 2, Section 2 type) - Parent, S otal - Common Stocks (Schedule D, Part 2, Section 2 type) otal - Preferred and Common Stocks STARBIRD FUNDING CORP MORGAN STANLEY MACQUARIE BANK LTD MORGAN STANLEY MORGAN STANLEY MOR | iunds istment i End Fund Subsidia | Trusts ds ries and Affiliates 1.A 1.E 1.E 1.E 1.E 1.E 1.E 1.A 1.A 1.A 1.A 1.A | 0 0 0 0 0 0 0 0 0 0 0 0 0 0 | 0 0 0 0 0 0 0 0 0 0 0 0 0 0 | XXX XXX XXX XXX XXX XXX XXX XXX |
| 5409999999. 5609999999. 5809999999. 5979999999. 5979999999. 599999999. 599999999. 599999999. 5999999999. 00000-00-0 00000-00-0 0000000-00-0 0000000-00- | otal - Common Stocks (Schedule D, Part 2, Section 2 type) - Unit Inve otal - Common Stocks (Schedule D, Part 2, Section 2 type) - Closed-E otal - Common Stocks (Schedule D, Part 2, Section 2 type) - Parent, S otal - Common Stocks (Schedule D, Part 2, Section 2 type) otal - Preferred and Common Stocks STARBIRD FUNDING CORP MORGAN STANLEY MORGAN STANLEY DEN NORSKE BANK CSLO MACQUARIE BANK LTD MORGAN STANLEY DEN NORSKE BANK OSLO MACQUARIE BANK LTD ING BANK NV, LONDON BRANCH UBS AG LONDON UNITED STATES OF AMERICA NOTES FIXED 1.625% 15/NOV/2022 USD 100 UNITED STATES OF AMERICA NOTES FIXED 1.625% 15/NOV/2022 USD 100 UNITED STATES OF AMERICA NOTES FIXED 1.625% 15/NOV/2022 USD 100 UNITED STATES OF AMERICA NOTES FIXED 1.625% 15/NOV/2022 USD 100 UNITED STATES OF AMERICA NOTES FIXED 0.125% 30/APP/2023 USD 100 UNITED STATES OF AME | iunds istment i End Fund Subsidia | Trusts ds ries and Affiliates 1.A 1.E 1.E 1.E 1.E 1.E 1.E 1.A 1.A 1.A 1.A 1.A | 0 0 0 0 0 0 0 0 0 0 0 0 0 0 0 0 0 0 0 | 0 0 0 0 0 0 0 0 0 0 0 0 0 0 | XXX XXX XXX XXX XXX XXX XXX XXX |
| 5409999999. 5609999999. 5809999999. 598999999. 598999999. 598999999. 599999999. 599999999. 599999999. 00000-00-0 000000-00-0 000000-00-0 000000-00-0 000000-00-0 | otal - Common Stocks (Schedule D, Part 2, Section 2 type) - Unit Inve otal - Common Stocks (Schedule D, Part 2, Section 2 type) - Closed-E otal - Common Stocks (Schedule D, Part 2, Section 2 type) - Parent, S otal - Common Stocks (Schedule D, Part 2, Section 2 type) otal - Common Stocks (Schedule D, Part 2, Section 2 type) otal - Common Stocks (Schedule D, Part 2, Section 2 type) otal - Preferred and Common Stocks STARBIRD FUNDING CORP MOGUNATIE BANK LTD INGRAN STANLEY MACQUARIE BANK (LTD ING BANK W, LONDON BRANCH US AG LONON UNITED STATES OF AMERICA NOTES FIXED 1.625% 15/NOV/2022 USD 100 UNITED STATES OF AMERICA NOTES FIXED 1.625% 15/NOV/2023 USD 100 UNITED STATES OF AMERICA NOTES FIXED 0.625% 15/APP/2023 USD 100 UNITED STATES OF AMERICA NOTES FIXED 0.125% 30/APP/2023 USD 100 UNITED STATES OF AMERICA NOTES FIXED 0.125% 30/APP/2023 USD 100 UNITED STATES OF AMERICA NOTES FIXED 0.125% 30/APP/2023 USD 100 UNITED STATES OF AMERICA NOTES FIXED 0.125% 30/APP/2023 USD 100 UNITED STATES OF AMERICA NOTES FIXED 0.125% 30/APP/2023 USD 100 UNITED STATES OF AMERICA NOTES FIXED 0.125% 30/APP/2023 USD 100 UNITED STATES OF AMERICA NOTES FIXED 0.125% 30/APP/2023 USD 100 UNITED STATES OF AMERICA NOTES FIXED 0.125% 30/APP/2023 USD 100 UNITED STATES OF AMERICA NOTES FIXED 0.125% 30/APP/2023 USD 100 UNITED STATES OF AMERICA NOTES FIXED 0.125% 30/APP/2023 USD 100 UNITED STATES OF AMERICA NOTES FIXED 0.125% 30/APP/2023 USD 100 UNITED STATES OF AMERICA NOTES FIXED 0.125% 30/APP/2023 USD 100 UNITED STATES OF AMERICA NOTES FIXED 0.125% 30/APP/2023 USD 100 UNITED STATES OF AMERICA NOTES FIXED 0.125% 30/APP/2023 USD 100 UNITED STATES OF AMERICA NOTES FIXED 0.125% 30/APP/2023 USD 100 UNITED STATES OF AMERICA NOTES FIXED 0.125% 30/APP/2023 USD 100 UNITED STATES OF AMERICA NOTES FIXED 0.125% S0/APP/2023 USD 100 UNITED STATES OF AMERICA NOTES FIXED 0.125% S0/APP/2023 USD 100 UNITED STATES OF AMERICA NOTES FIXED 0.125% S0/APP/2023 USD 100 UNITED SUISSE NY USAND NY NATL BANK CANDA UNT DANK CANDA UNT USD DANK VN UNTED STATES OF MERICA UNDON UNIT | iunds istment i End Fund Subsidia | Trusts ds ries and Affiliates 1.A 1.E 1.E 1.E 1.E 1.E 1.E 1.A 1.A 1.A 1.A 1.A | 0 0 0 0 0 0 0 0 0 0 0 0 0 0 | 0 0 0 0 0 0 0 0 0 0 0 0 0 0 | XXX XXX XXX XXX XXX XXX XXX XXX |
| 5409999999. 5609999999. 5809999999. 598999999. 598999999. 598999999. 598999999. 598999999. 598999999. 599999999. 599999999. 00000-00-0 000000-00-0 000000-00-0 000000-00-0 000000-00-0 000000-00-0 | otal - Common Stocks (Schedule D, Part 2, Section 2 type) - Unit Inve otal - Common Stocks (Schedule D, Part 2, Section 2 type) - Closed-E otal - Common Stocks (Schedule D, Part 2, Section 2 type) - Parent, S otal - Common Stocks (Schedule D, Part 2, Section 2 type) otal - Preferred and Common Stocks STARBIRD FUNDING CORP MORGAN STANLEY MACQUARIE BANK LTD MORGAN STANLEY MORGAN STANLEX MORGAN STANLEY MORGAN STANLEY MOR | iunds istment i End Fund Subsidia | Trusts ds ries and Affiliates 1.A 1.E 1.E 1.E 1.E 1.E 1.E 1.A 1.A 1.A 1.A 1.A | 0 0 0 0 0 0 0 0 0 0 0 0 0 0 | 0 0 0 0 0 0 0 0 0 0 0 0 0 0 | XXX XXX XXX XXX XXX XXX XXX XXX |
| 5409999999. 5609999999. 5809999999. 5979999999. 5979999999. 599999999. 599999999. 599999999. 5999999999. 00000-00-0 00000-00-0 00000-00-0 00000-00-0 00000-00-0 00000-00-0 00000-00-0 00000-00-0 00000-00-0 0000000-00-0 0000000-00-0 | otal - Common Stocks (Schedule D, Part 2, Section 2 type) - Unit Inve otal - Common Stocks (Schedule D, Part 2, Section 2 type) - Closed-E otal - Common Stocks (Schedule D, Part 2, Section 2 type) - Parent, S otal - Common Stocks (Schedule D, Part 2, Section 2 type) otal - Preferred and Common Stocks STARBIRD FUNDING CORP MORGAN STANLEY MACQUARIE BANK LTD MORGAN STANLEY DEN NORSKE BANK CSLO MACQUARIE BANK LTD MORGAN STANLEY UNITED STATES OF AMERICA NOTES FIXED 1.625% 15/NOV/2022 USD 100 UNITED STATES OF AMERICA NOTES FIXED 1.625% 15/NOV/2022 USD 100 UNITED STATES OF AMERICA NOTES FIXED 1.625% 15/NOV/2022 USD 100 UNITED STATES OF AMERICA NOTES FIXED 1.625% 15/APR/2023 USD 100 UNITED STATES OF AMERICA NOTES FIXED 0.625% 15/APR/2023 USD 100 UNITED STATES OF AMERICA NOTES FIXED 0.125% 30/APR/2023 USD 100 UNITED STATES OF A | iunds istment i End Fund Subsidia | Trusts ds | 0 0 0 0 0 0 0 0 0 0 0 0 0 0 0 0 0 0 0 | 0 0 0 0 0 0 0 0 0 0 0 0 0 0 | XXX XXX XXX XXX XXX XXX XXX XXX |
| 5409999999. 5609999999. 5809999999. 59999999. 59999999. 59999999. 599999999. 599999999. 599999999. 599999999. 50000-00-0 000000-00-0 | otal - Common Stocks (Schedule D, Part 2, Section 2 type) - Unit Inve otal - Common Stocks (Schedule D, Part 2, Section 2 type) - Closed-E otal - Common Stocks (Schedule D, Part 2, Section 2 type) - Parent, S otal - Common Stocks (Schedule D, Part 2, Section 2 type) otal - Common Stocks (Schedule D, Part 2, Section 2 type) otal - Preferred and Common Stocks STARBIRD FUNDING CORP MORGAN STANLEY MACQUARIE BANK LTD ING BANK W, LONDON BRANCH US AG LONON UNITED STATES OF AIRERICA NOTES FIXED 1,625% 15/N0V/2022 USD 100 UNITED STATES OF AIRERICA NOTES FIXED 1,625% 15/N0V/2023 USD 100 UNITED STATES OF AIRERICA NOTES FIXED 0,625% 15/APR/2023 USD 100 UNITED STATES OF AIRERICA NOTES FIXED 0,125% 30/APR/2023 USD 100 UNITED STATES OF AIRERICA NOTES FIXED 0,125% 30/APR/2023 USD 100 UNITED STATES OF AIRERICA NOTES FIXED 0,125% 30/APR/2023 USD 100 UNITED STATES OF AIRERICA NOTES FIXED 0,125% 30/APR/2023 USD 100 UNITED STATES OF AIRERICA NOTES FIXED 0,125% 30/APR/2023 USD 100 UNITED STATES OF AIRERICA NOTES FIXED 0,125% 30/APR/2023 USD 100 UNITED STATES OF AIRERICA NOTES FIXED 0,125% 30/APR/2023 USD 100 UNITED STATES OF AIRERICA NOTES FIXED 0,125% 30/APR/2023 USD 100 UNITED STATES OF AIRERICA NOTES FIXED 0,125% 30/APR/2023 USD 100 UNITED STATES OF AIRERICA NOTES FIXED 0,125% 30/APR/2023 USD 100 UNITED STATES OF AIRERICA NOTES FIXED 0,125% 30/APR/2023 USD 100 UNITED STATES OF AIRERICA NOTES FIXED 0,125% 30/APR/2023 USD 100 UNITED STATES OF AIRERICA NOTES FIXED 0,125% 30/APR/2023 USD 100 UNITED STATES OF AIRERICA NOTES FIXED 0,125% 30/APR/2023 USD 100 UNITED STATES OF AIRERICA NOTES FIXED 0,125% 30/APR/2023 USD 100 UNITED STATES OF AIRERICA NOTES FIXED 0,125% 30/APR/2023 USD 100 UNITED STATES OF AIRERICA NOTES FIXED 0,125% 30/APR/2023 USD 100 UNITED STATES OF AIRERICA NOTES FIXED 0,125% 30/APR/2023 USD 100 UNITED STATES OF AIRERICA NOTES FIXED 0,125% 30/APR/2023 USD 100 UNITED STATES OF AIRERICA NOTES FIXED 0,125% 30/APR/2023 USD 100 UNITED STATES OF AIRERICA NOTES USD 0 UNITED STATES OF AIRERICA NOTES FIXED 0,125% 30/APR/2023 US | iunds istment i End Fund Subsidia | Trusts ds ries and Affiliates 1.A 1.E 1.E 1.E 1.E 1.E 1.E 1.E 1.A 1.A 1.A 1.A 1.A | 0 0 0 0 0 0 0 0 0 0 0 0 0 0 | 0 0 0 0 0 0 0 0 0 0 0 0 0 0 | XXX XXX XXX XXX XXX XXX XXX XXX |
| 5409999999. 5609999999. 5809999999. 598999999. 598999999. 598999999. 598999999. 598999999. 5989999999. 599999999. 00000-00-0 000000-00-0 000000-00-0 000000-00-0 000000-00-0 000000-00-0 000000-00-0 000000-00-0 000000-00-0 000000-00-0 000000-00-0 00000-00-0 | otal - Common Stocks (Schedule D, Part 2, Section 2 type) - Unit Inve otal - Common Stocks (Schedule D, Part 2, Section 2 type) - Closed-E otal - Common Stocks (Schedule D, Part 2, Section 2 type) - Parent, S otal - Common Stocks (Schedule D, Part 2, Section 2 type) otal - Preferred and Common Stocks STARBIRD FUNDING CORP MORGAN STANLEY MACQUARIE BANK LTD MORGAN STANLEY MORGAN | iunds istment i End Fund Subsidia | Trusts ds ries and Affiliates | 0 0 0 0 0 0 0 0 0 0 0 0 0 0 | 0 0 0 0 0 0 0 0 0 0 0 0 0 0 | XXX XXX XXX XXX XXX XXX XXX XXX |
| 5409999999. 5609999999. 5809999999. 5979999999. 5979999999. 599999999. 599999999. 599999999. 5999999999. 50000-00-0 0000000-00-0 0000000-00 | otal - Common Stocks (Schedule D, Part 2, Section 2 type) - Unit Inve otal - Common Stocks (Schedule D, Part 2, Section 2 type) - Closed-E otal - Common Stocks (Schedule D, Part 2, Section 2 type) - Parent, S otal - Common Stocks (Schedule D, Part 2, Section 2 type) otal - Preferred and Common Stocks STARBIRD FUNDING CORP MORGAN STANLEY MACQUARIE BANK LTD MORGAN STANLEY DEN NORSKE BANK CSLO MACQUARIE BANK LTD MORGAN STANLEY UNITED STATES OF AMERICA NOTES FIXED 1.625% 15/NOV/2022 USD 100 UNITED STATES OF AMERICA NOTES FIXED 1.625% 15/NOV/2022 USD 100 UNITED STATES OF AMERICA NOTES FIXED 1.625% 15/NOV/2022 USD 100 UNITED STATES OF AMERICA NOTES FIXED 0.625% 15/APR/2023 USD 100 UNITED STATES OF AMERICA NOTES FIXED 0.625% 15/APR/2023 USD 100 UNITED STATES OF AMERICA NOTES FIXED 0.125% 30/APR/2023 USD 100 UNITED STATES OF A | iunds istment i End Fund Subsidia | Trusts ds | 0 0 0 0 0 0 0 0 0 0 0 0 0 0 0 0 0 0 0 | 0 0 0 0 0 0 0 0 0 0 0 0 0 0 | XXX XXX XXX XXX XXX XXX XXX XXX |
| 5409999999. 5609999999. 5809999999. 598999999. 598999999. 598999999. 598999999. 598999999. 598999999. 598999999. 5989999999. 000000-00-0 <td>otal - Common Stocks (Schedule D, Part 2, Section 2 type) - Unit Inve otal - Common Stocks (Schedule D, Part 2, Section 2 type) - Closed-E otal - Common Stocks (Schedule D, Part 2, Section 2 type) - Parent, S otal - Common Stocks (Schedule D, Part 2, Section 2 type) otal - Common Stocks (Schedule D, Part 2, Section 2 type) otal - Preferred and Common Stocks STARBIRD FUNDING CORP MORGAN STANLEY MACQUARIE BANK LTD INGRAM STANLEY MACQUARIE BANK LTD INGRAM STANLEY MACQUARIE BANK UTD INGRAM STANLEY MACQUARIE BANK UTD INGRAM STANLEY MACQUARIE BANK UTD UNITED STATES OF AMERICA NOTES FIXED 1,625% 15/N0V/2022 USD 100 UNITED STATES OF AMERICA NOTES FIXED 1,625% 15/N0V/2023 USD 100 UNITED STATES OF AMERICA NOTES FIXED 0,625% 15/N0V/2023 USD 100 UNITED STATES OF AMERICA NOTES FIXED 0,625% 15/APR/2023 USD 100 UNITED STATES OF AMERICA NOTES FIXED 0,125% 30/APR/2023 USD 100 UNITED STATES OF AMERICA NOTES FIXED 0,125% 30/APR/2023 USD 100 UNITED STATES OF AMERICA NOTES FIXED 0,125% 30/APR/2023 USD 100 UNITED STATES OF AMERICA NOTES FIXED 0,125% 30/APR/2023 USD 100 UNITED STATES OF AMERICA NOTES FIXED 0,125% 30/APR/2023 USD 100 UNITED STATES OF AMERICA NOTES FIXED 0,125% 30/APR/2023 USD 100 UNITED STATES OF AMERICA NOTES FIXED 0,125% 30/APR/2023 USD 100 UNITED STATES OF AMERICA NOTES FIXED 0,125% 30/APR/2023 USD 100 UNITED STATES OF AMERICA NOTES FIXED 0,125% 30/APR/2023 USD 100 UNITED STATES OF AMERICA NOTES FIXED 0,125% 30/APR/2023 USD 100 UNITED STATES OF AMERICA NOTES FIXED 0,125% 30/APR/2023 USD 100 UNITED STATES OF AMERICA NOTES FIXED 0,125% 30/APR/2023 USD 100 UNITED STATES OF AMERICA NOTES FIXED 0,125% 30/APR/2023 USD 100 UNITED STATES OF AMERICA NOTES FIXED 0,025% 15/APR/2023 USD 100 UNITED STATES OF AMERICA NOTES FIXED 0,025% 15/APR/2023 USD 100 UNITED STATES OF AMERICA NOTES FIXED 0,025% 15/APR/2023 USD 100 UNITED STATES OF AMERICA NOTES FIXED 0,025% 15/APR/2023 USD 100 UNITED STATE APR VECK UNDERVECKING ANDA NATL BANK CANDA NATL BANK CANDA NATL BANK CANDA NATL BANK CANDA NATL BANK CANDA NATL BANK CANDA NATL BANK CANA</td> <td>iunds istment i End Fund Subsidia</td> <td>Trusts ds ries and Affiliates 1.A 1.E 1.E 1.E 1.E 1.E 1.E 1.E 1.A 1.A 1.A 1.A 1.A</td> <td>0 0 0 0 0 0 0 0 0 0 0 0 0 0</td> <td>0 0 0 0 0 0 0 0 0 0 0 0 0 0</td> <td>XXX XXX XXX XXX XXX XXX XXX XXX</td> | otal - Common Stocks (Schedule D, Part 2, Section 2 type) - Unit Inve otal - Common Stocks (Schedule D, Part 2, Section 2 type) - Closed-E otal - Common Stocks (Schedule D, Part 2, Section 2 type) - Parent, S otal - Common Stocks (Schedule D, Part 2, Section 2 type) otal - Common Stocks (Schedule D, Part 2, Section 2 type) otal - Preferred and Common Stocks STARBIRD FUNDING CORP MORGAN STANLEY MACQUARIE BANK LTD INGRAM STANLEY MACQUARIE BANK LTD INGRAM STANLEY MACQUARIE BANK UTD INGRAM STANLEY MACQUARIE BANK UTD INGRAM STANLEY MACQUARIE BANK UTD UNITED STATES OF AMERICA NOTES FIXED 1,625% 15/N0V/2022 USD 100 UNITED STATES OF AMERICA NOTES FIXED 1,625% 15/N0V/2023 USD 100 UNITED STATES OF AMERICA NOTES FIXED 0,625% 15/N0V/2023 USD 100 UNITED STATES OF AMERICA NOTES FIXED 0,625% 15/APR/2023 USD 100 UNITED STATES OF AMERICA NOTES FIXED 0,125% 30/APR/2023 USD 100 UNITED STATES OF AMERICA NOTES FIXED 0,125% 30/APR/2023 USD 100 UNITED STATES OF AMERICA NOTES FIXED 0,125% 30/APR/2023 USD 100 UNITED STATES OF AMERICA NOTES FIXED 0,125% 30/APR/2023 USD 100 UNITED STATES OF AMERICA NOTES FIXED 0,125% 30/APR/2023 USD 100 UNITED STATES OF AMERICA NOTES FIXED 0,125% 30/APR/2023 USD 100 UNITED STATES OF AMERICA NOTES FIXED 0,125% 30/APR/2023 USD 100 UNITED STATES OF AMERICA NOTES FIXED 0,125% 30/APR/2023 USD 100 UNITED STATES OF AMERICA NOTES FIXED 0,125% 30/APR/2023 USD 100 UNITED STATES OF AMERICA NOTES FIXED 0,125% 30/APR/2023 USD 100 UNITED STATES OF AMERICA NOTES FIXED 0,125% 30/APR/2023 USD 100 UNITED STATES OF AMERICA NOTES FIXED 0,125% 30/APR/2023 USD 100 UNITED STATES OF AMERICA NOTES FIXED 0,125% 30/APR/2023 USD 100 UNITED STATES OF AMERICA NOTES FIXED 0,025% 15/APR/2023 USD 100 UNITED STATES OF AMERICA NOTES FIXED 0,025% 15/APR/2023 USD 100 UNITED STATES OF AMERICA NOTES FIXED 0,025% 15/APR/2023 USD 100 UNITED STATES OF AMERICA NOTES FIXED 0,025% 15/APR/2023 USD 100 UNITED STATE APR VECK UNDERVECKING ANDA NATL BANK CANDA NATL BANK CANDA NATL BANK CANDA NATL BANK CANDA NATL BANK CANDA NATL BANK CANDA NATL BANK CANA | iunds istment i End Fund Subsidia | Trusts ds ries and Affiliates 1.A 1.E 1.E 1.E 1.E 1.E 1.E 1.E 1.A 1.A 1.A 1.A 1.A | 0 0 0 0 0 0 0 0 0 0 0 0 0 0 | 0 0 0 0 0 0 0 0 0 0 0 0 0 0 | XXX XXX XXX XXX XXX XXX XXX XXX |
| 5409999999. 5609999999. 5809999999. 5979999999. 5979999999. 599999999. 599999999. 599999999. 5999999999. 50000-00-0 0000000-00-0 0000000-00 | otal - Common Stocks (Schedule D, Part 2, Section 2 type) - Unit Inve otal - Common Stocks (Schedule D, Part 2, Section 2 type) - Closed-E otal - Common Stocks (Schedule D, Part 2, Section 2 type) - Parent, S otal - Common Stocks (Schedule D, Part 2, Section 2 type) otal - Preferred and Common Stocks STARBIRD FUNDING CORP MORGAN STANLEY MACQUARIE BANK LTD MORGAN STANLEY MORGAN | iunds istment i End Fund Subsidia | Trusts ds ries and Affiliates | 0 0 0 0 0 0 0 0 0 0 0 0 0 0 | 0 0 0 0 0 0 0 0 0 0 0 0 0 0 | XXX XXX XXX XXX XXX XXX XXX XXX |
| 5409999999. 5609999999. 5809999999. 598999999. 598999999. 598999999. 598999999. 598999999. 599999999. 00000-00-0 000000-00-0 000000-00-0 000000-00-0 000000-00-0 000000-00-0 000000-00-0 | otal - Common Stocks (Schedule D, Part 2, Section 2 type) - Unit Inve otal - Common Stocks (Schedule D, Part 2, Section 2 type) - Closed-E otal - Common Stocks (Schedule D, Part 2, Section 2 type) - Parent, S otal - Common Stocks (Schedule D, Part 2, Section 2 type) otal - Preferred and Common Stocks STARBIRD FUNDING CORP MORGAN STANLEY MCQUARIE BANK LTD MORGAN STANLEY DEN NORSKE BANK OSLO MCQUARIE BANK UTD MORGAN STANLEY DEN NORSKE BANK OSLO MCQUARIE BANK UTD NO BANK W, LONDON BRANCH USS AG LONON UNITED STATES OF AMERICA NOTES FIXED 1.625%, 15/N0V/2022 USD 100 UNITED STATES OF AMERICA NOTES FIXED 0.625%, 15/N0V/2023 USD 100 UNITED STATES OF AMERICA NOTES FIXED 0.125%, 30/APR/2023 USD 100 UNITED STATES OF AMERICA NOTES FIXED 0.125%, 30/APR/2023 USD 100 Otal - Short-Term Invested Assets (Schedule DA type) LANDESBANK BADEH-IIURTTEIBERG LDN BARCLAYS NEW YORK ANTL BANK CANADA NATL | iunds istment i End Fund Subsidia | Trusts ds | 0 0 0 0 0 0 0 0 0 0 0 0 0 0 | 0 0 0 0 0 0 0 0 0 0 0 0 0 0 | XXX XXX XXX XXX XXX XXX XXX XXX |
| 5409999999. 5609999999. 5809999999. 598999999. 598999999. 598999999. 598999999. 598999999. 599999999. 599999999. 00000-00-0 000000-00-0 000000-00-0 000000-00-0 000000-00-0 000000-00-0 000000-00-0 000000-00-0 000000-00-0 | otal - Common Stocks (Schedule D, Part 2, Section 2 type) - Unit Inve otal - Common Stocks (Schedule D, Part 2, Section 2 type) - Closed-E otal - Common Stocks (Schedule D, Part 2, Section 2 type) - Otarent, S otal - Common Stocks (Schedule D, Part 2, Section 2 type) otal - Preferred and Common Stocks STARBIRD FUNDING CORP MORGAN STANLEY MACQUARIE BANK LTD MORGAN STANLEY MACQUARIE BANK LTD MORGAN STANLEY MACQUARIE BANK LTD MORGAN STANLEY MACQUARIE BANK LTD MORGAN STANLEY MORGAN STANLEX MORGAN STANLEY MORGAN STA | iunds istment i End Fund Subsidia | Trusts ds ries and Affiliates 1.A 1.E 1.E 1.E 1.E 1.E 1.E 1.A 1.A 1.A 1.A 1.A | 0 0 0 0 0 0 0 0 0 0 0 0 0 0 | 0 0 0 0 0 0 0 0 0 0 0 0 0 0 | XXX XXX XXX XXX XXX XXX XXX XXX |
| 5409999999. 5609999999. 5609999999. 5809999999. 59799999999. 599999999. 599999999. 599999999. 500000-00-0 000000-00 | otal - Common Stocks (Schedule D, Part 2, Section 2 type) - Unit Inve otal - Common Stocks (Schedule D, Part 2, Section 2 type) - Closed-E otal - Common Stocks (Schedule D, Part 2, Section 2 type) - Parent, S otal - Common Stocks (Schedule D, Part 2, Section 2 type) otal - Preferred and Common Stocks STARBIRD FUNDING CORP MORGAN STANLEY MCQUARIE BANK LTD MORGAN STANLEY DEN NORSKE BANK OSLO MACQUARIE BANK UTD MORGAN STANLEY DEN NORSKE BANK OSLO MACQUARIE BANK UTD MORGAN STANLEY UNITED STATES OF AMERICA NOTES FIXED 1.625%, 15/N0V/2022 USD 100 UNITED STATES OF AMERICA NOTES FIXED 1.625%, 15/N0V/2023 USD 100 UNITED STATES OF AMERICA NOTES FIXED 0.125%, 30/APR/2023 USD 100 UNITED STATES OF AMERICA NOTES FIXED 0.125%, 30/APR/2023 USD 100 Otal - Short-Term Invested Assets (Schedule DA type) LANDESBANK BADEH-IIURTEIBERG LDN BARCLAYS NEW YORK ANTL BANK CANADA NATL BANK | iunds istment i End Fund Subsidia | Trusts ds ries and Affiliates | 0 0 0 0 0 0 0 0 0 0 0 0 0 0 | 0 0 0 0 0 0 0 0 0 0 0 0 0 0 | XXX XXX XXX XXX XXX XXX XXX XXX |
| 5409999999. 5609999999. 5809999999. 598999999. 598999999. 598999999. 598999999. 598999999. 599999999. 599999999. 00000-00-0 00000-00-0 00000-00-0 00000-00-0 00000-00-0 00000-00-0 00000-00-0 00000-00-0 00000-00-0 00000-00-0 00000-00-0 00000-00-0 00000-00-0 000000-00-0 | otal - Common Stocks (Schedule D, Part 2, Section 2 type) - Unit Inve otal - Common Stocks (Schedule D, Part 2, Section 2 type) - Parent, S otal - Common Stocks (Schedule D, Part 2, Section 2 type) otal - Common Stocks (Schedule D, Part 2, Section 2 type) otal - Common Stocks (Schedule D, Part 2, Section 2 type) otal - Preferred and Common Stocks starBiRD FUNDING CORP MORGAN STANLEY MACQUARIE BANK LTD IN BANK W, LONDON BRACH US AG LONON UNITED STATES OF AMERICA NOTES FIXED 1,625% 15/N0V/2022 USD 100 UNITED STATES OF AMERICA NOTES FIXED 1,625% 15/N0V/2023 USD 100 UNITED STATES OF AMERICA NOTES FIXED 0,025% 15/APR/2023 USD 100 UNITED STATE OF AMERICA OCOM UNITED STATES OF AMERICA OCOM UNITED STA | iunds istment i End Fund Subsidia | Trusts ds ries and Affiliates 1.A 1.E 1.E 1.E 1.E 1.E 1.E 1.A 1.A 1.A 1.A 1.A 1.A | 0 0 0 0 0 0 0 0 0 0 0 0 0 0 | 0 0 0 0 0 0 0 0 0 0 0 0 0 0 | XXX XXX XXX XXX XXX XXX XXX XXX |
| 5409999999. 5609999999. 5809999999. 598999999. 598999999. 598999999. 598999999. 598999999. 599999999. 599999999. 00000-00-0 000000-00-0 000000-00-0 000000-00-0 000000-00-0 000000-00-0 | otal - Common Stocks (Schedule D, Part 2, Section 2 type) - Unit Inve otal - Common Stocks (Schedule D, Part 2, Section 2 type) - Parent, S otal - Common Stocks (Schedule D, Part 2, Section 2 type) otal - Common Stocks (Schedule D, Part 2, Section 2 type) otal - Preferred and Common Stocks STARBIRD FUNDING CORP MORGAN STANLEY MACQUARIE BANK LTD MORGAN STANLEY MACQUARIE BANK LTD MORGAN STANLEY MACQUARIE BANK LTD MORGAN STANLEY MORGAN STAN | iunds istment i End Fund Subsidia | Trusts ds rices and Affiliates | 0 0 0 0 0 0 0 0 0 0 0 0 0 0 | 0 0 0 0 0 0 0 0 0 0 0 0 0 0 | XXX XXX XXX XXX XXX XXX XXX XXX |
| 5409999999. 5609999999. 5809999999. 59999999. 59999999. 599999999. 599999999. 599999999. 599999999. 599999999. 000000-00-0 | otal - Common Stocks (Schedule D, Part 2, Section 2 type) - Unit Inve otal - Common Stocks (Schedule D, Part 2, Section 2 type) - Closed-E otal - Common Stocks (Schedule D, Part 2, Section 2 type) otal - Common Stocks (Schedule D, Part 2, Section 2 type) otal - Preferred and Common Stocks STARBIRD FUNDING CORP MORGAN STANLEY MCQUARIE BANK LTD MORGAN STANLEY MCQUARIE BANK USU UNITED STATES OF AMERICA NOTES FIXED 1.625% 15/NOV/2022 USD 100 MCQUARIE BANK USU UNITED STATES OF AMERICA NOTES FIXED 1.625% 15/NOV/2022 USD 100 UNITED STATES OF AMERICA NOTES FIXED 0.625% 15/APR/2023 USD 100 UNITED STATES OF AMERICA NOTES FIXED 0.125% 30/APR/2023 USD 100 UNITED STATES OF AMERICA NOTES FIXED 0.125% 30/APR/2023 USD 100 Otal - Short-Term Invested Assets (Schedule DA type) LANDESBANK BADEH-IIURTIBERG LDN BARCLAYS NEW YORK FIRST ABU DHABI BANK USA NV NATL BANK CANADA NATL BANK | iunds istment i End Fund Subsidia | Trusts ds | 0 0 0 0 0 0 0 0 0 0 0 0 0 0 | 0 0 0 0 0 0 0 0 0 0 0 0 0 0 | XXX XXX XXX XXX XXX XXX XXX XXX |
| 5409999999. 5609999999. 5809999999. 598999999. 598999999. 598999999. 598999999. 598999999. 5989999999. 5989999999. 000000-00-0 0000000-00-0 0000000-00- | otal - Common Stocks (Schedule D, Part 2, Section 2 type) - Unit Inve otal - Common Stocks (Schedule D, Part 2, Section 2 type) - Parent, S otal - Common Stocks (Schedule D, Part 2, Section 2 type) otal - Common Stocks (Schedule D, Part 2, Section 2 type) otal - Preferred and Common Stocks starBiRD FUNDING CORP MORGAN STANLEY MACQUARIE BANK LTD INGRAM STANLEY MACQUARIE BANK LTD INGRAM STANLEY MACQUARIE BANK LTD INGRAM STANLEY MACQUARIE BANK LTD UNITED STATES OF AMERICA NOTES FIXED 1,625% 15/N0V/2022 USD 100 UNITED STATES OF AMERICA NOTES FIXED 1,625% 15/N0V/2023 USD 100 UNITED STATES OF AMERICA NOTES FIXED 0,625% 15/N0V/2023 USD 100 UNITED STATES OF AMERICA NOTES FIXED 0,625% 15/APR/2023 USD 100 UNITED STATES OF AMERICA NOTES FIXED 0,125% 30/APR/2023 USD 100 UNITED STATES OF AMERICA NOTES FIXED 0,125% 30/APR/2023 USD 100 UNITED STATES OF AMERICA NOTES FIXED 0,125% 30/APR/2023 USD 100 UNITED STATES OF AMERICA NOTES FIXED 0,125% 30/APR/2023 USD 100 UNITED STATES OF AMERICA NOTES FIXED 0,125% 30/APR/2023 USD 100 UNITED STATES OF AMERICA NOTES FIXED 0,125% 30/APR/2023 USD 100 UNITED STATES OF AMERICA NOTES FIXED 0,125% 30/APR/2023 USD 100 UNITED STATES OF AMERICA NOTES FIXED 0,125% 30/APR/2023 USD 100 UNITED STATES OF AMERICA NOTES FIXED 0,125% 30/APR/2023 USD 100 UNITED STATES OF AMERICA NOTES FIXED 0,125% 30/APR/2023 USD 100 UNITED STATES OF AMERICA NOTES FIXED 0,125% 30/APR/2023 USD 100 UNITED STATES OF AMERICA NOTES FIXED 0,125% 30/APR/2023 USD 100 UNITED STATES OF AMERICA NOTES FIXED 0,125% 30/APR/2023 USD 100 UNITED STATES OF AMERICA NOTES FIXED 0,025% 15/APR/2023 USD 100 UNITED STATES OF AMERICA NOTES FIXED 0,025% 15/APR/2023 USD 100 UNITED STATES OF AMERICA NOTES FIXED 0,025% 15/APR/2023 USD 100 UNITED STATES OF AMERICA NOTES FIXED 0,026% 15/APR/2023 USD 100 UNITED STATES OF AMERICA NOTES FIXED 0,026% 15/APR/2023 USD 100 USD TOM DK NY USD STATE ANY USD STA | iunds istment i End Fund Subsidia | Trusts ds fries and Affiliates | 0 0 0 0 0 0 0 0 0 0 0 0 0 0 | 0 0 0 0 0 0 0 0 0 0 0 0 0 0 | XXX XXX XXX XXX XXX XXX XXX XXX |
| 5409999999. 5609999999. 5809999999. 598999999. 598999999. 598999999. 599999999. 599999999. 00000-00-0 000000-00-0 000000-00-0 000000-00-0 000000-00-0 000000-00-0 | otal - Common Stocks (Schedule D, Part 2, Section 2 type) - Unit Inve otal - Common Stocks (Schedule D, Part 2, Section 2 type) - Closed-E otal - Common Stocks (Schedule D, Part 2, Section 2 type) otal - Common Stocks (Schedule D, Part 2, Section 2 type) otal - Preferred and Common Stocks STABIRD FUNDING CORP MORGAN STANLEY MCQUARIE BANK LTD MORGAN STANLEY MCQUARIE BANK LTD MORGAN STANLEY MCQUARIE BANK CSLO MCQUARIE BANK CSLO MCQUARIE BANK CSLO MCQUARIE BANK LTD INS BANK MV, LONON BRANCH UNITED STATES OF AUERICA NOTES FIXED 1.625% 15/N0V/2022 USD 100 UNITED STATES OF AUERICA NOTES FIXED 1.625% 15/N0V/2022 USD 100 UNITED STATES OF AUERICA NOTES FIXED 1.625% 15/NPV/2023 USD 100 UNITED STATES OF AUERICA NOTES FIXED 1.625% 15/NPV/2023 USD 100 UNITED STATES OF AUERICA NOTES FIXED 0.625% 15/NPV/2023 USD 100 UNITED STATES OF AUERICA NOTES FIXED 0.625% 15/NPV/2023 USD 100 UNITED STATES OF AUERICA NOTES FIXED 0.625% 15/NPV/2023 USD 100 UNITED STATES OF AUERICA NOTES FIXED 0.625% 15/NPV/2023 USD 100 UNITED STATES OF AUERICA NOTES FIXED 0.625% 15/NPV/2023 USD 100 UNITED STATES OF AUERICA NOTES FIXED 0.625% 15/NPV/2023 USD 100 UNITED STATES OF AUERICA NOTES FIXED 0.625% 15/NPV/2023 USD 100 UNITED STATES OF AUERICA NOTES FIXED 0.625% 15/NPV/2023 USD 100 UNITED STATES OF AUERICA NOTES FIXED 0.625% 15/NPV/2023 USD 100 UNITED STATES OF AUERICA NOTES FIXED 0.625% 15/NPV/2023 USD 100 UNITED STATES OF AUERICA NOTES FIXED 0.625% 15/NPV/2023 USD 100 UNITED STATE OF AUERICA NOTES FIXED 0.625% 15/NPV/2023 USD 100 UNITED STATE OF AUERICA NOTES VIEW OFK NATL BANK CANADA NATL BANK CANAD | iunds istment i End Fund Subsidia | Trusts ds ries and Affiliates | 0 0 0 0 0 0 0 0 0 0 0 0 0 0 | 0 0 0 0 0 0 0 0 0 0 0 0 0 0 | XXX XXX XXX XXX XXX XXX XXX XXX |
| 5409999999. 5609999999. 5809999999. 59999999. 59999999. 599999999. 599999999. 599999999. 599999999. 50000-00-0 000000-00-0 | otal - Common Stocks (Schedule D, Part 2, Section 2 type) - Closed-E otal - Common Stocks (Schedule D, Part 2, Section 2 type) - Parent, S otal - Common Stocks (Schedule D, Part 2, Section 2 type) otal - Preferred and Common Stocks STABIRD FUDING CORP MOGAN STALEY MACQUARLE BARK LTD MCRAN STALEY MACQUARLE BARK LTD ING BARK NY, LODON BRANCH UBS AG LONDON UNITED STATES OF AUERICA NOTES FIXED 1.625% 15/NOV/2022 USD 100 UNITED STATES OF AUERICA NOTES FIXED 1.625% 15/NOV/2022 USD 100 UNITED STATES OF AUERICA NOTES FIXED 1.625% 15/NOV/2023 USD 100 UNITED STATES OF AUERICA NOTES FIXED 0.625% 15/NPR/2023 USD 100 UNITED STATES OF AUERICA NOTES FIXED 0.125% 30/APR/2023 USD 100 UNITED STATES OF AUERICA NOTES FIXED 0.125% 30/APR/2023 USD 100 UNITED STATES OF AUERICA NOTES FIXED 0.125% 30/APR/2023 USD 100 UNITED STATES OF AUERICA NOTES FIXED 0.125% 30/APR/2023 USD 100 UNITED STATES OF AUERICA NOTES FIXED 0.125% 30/APR/2023 USD 100 UNITED STATES OF AUERICA NOTES FIXED 0.125% 30/APR/2023 USD 100 UNITED STATES OF AUERICA NOTES FIXED 0.125% 30/APR/2023 USD 100 UNITED STATES OF AUERICA NOTES FIXED 0.125% 30/APR/2023 USD 100 UNITED STATES OF AUERICA NOTES FIXED 0.125% 30/APR/2023 USD 100 UNITED STAT | iunds istment i End Fund Subsidia | Trusts ds | 0 0 0 0 0 0 0 0 0 0 0 0 0 0 | 0 0 0 0 0 0 0 0 0 0 0 0 0 0 | XXX XXX XXX XXX XXX XXX XXX XXX |
| 5409999999. 5609999999. 5809999999. 598999999. 598999999. 598999999. 598999999. 598999999. 5989999999. 599999999. 00000-00-0 00000-00-0 00000-00-0 00000-00-0 00000-00-0 00000-00-0 00000-00-0 00000-00-0 00000-00-0 00000-00-0 00000-00-0 00000-00-0 00000-00-0 000000-00-0 | otal - Common Stocks (Schedule D, Part 2, Section 2 type) - Closed-E otal - Common Stocks (Schedule D, Part 2, Section 2 type) - Parent, S otal - Common Stocks (Schedule D, Part 2, Section 2 type) otal - Common Stocks (Schedule D, Part 2, Section 2 type) otal - Preferred and Common Stocks STABIRD FUNDING CORP MORGAN STANLEY MACQUARIE BANK LTD NORGAN STANLEY MACQUARIE BANK CSLO MACQUARIE BANK LTD INS BANK NV, LONON BRANCH UBS AG LONDON UNITED STATES OF AMERICA NOTES FIXED 1.625% 15/N0V/2022 USD 100 UNITED STATES OF AMERICA NOTES FIXED 1.625% 15/N0V/2023 USD 100 UNITED STATES OF AMERICA NOTES FIXED 0.125% 30/APR/2023 USD 100 UNITED STATES OF AMERICA NOTES FIXED 0.125% 30/APR/2023 USD 100 UNITED STATES OF AMERICA NOTES FIXED 0.125% 30/APR/2023 USD 100 UNITED STATES OF AMERICA NOTES FIXED 0.125% 30/APR/2023 USD 100 UNITED STATES OF AMERICA NOTES FIXED 0.125% 30/APR/2023 USD 100 UNITED STATES OF AMERICA NOTES FIXED 0.125% 30/APR/2023 USD 100 UNITED STATES OF AMERICA NOTES FIXED 0.125% 30/APR/2023 USD 100 UNITED STATES OF AMERICA NOTES FIXED 0.125% 30/APR/2023 USD 100 UNITED STATES OF AMERICA NOTES FIXED 0.125% 30/APR/2023 USD 100 UNITED STATES OF AMERICA NOTES FIXED 0.125% 30/APR/2023 | iunds istment i End Fund Subsidia | Trusts ds ies and Affiliates i.A | 0 0 0 0 0 0 0 0 0 0 0 0 0 0 | 0 0 0 0 0 0 0 0 0 0 0 0 0 0 | XXX XXX XXX XXX XXX XXX XXX XXX |
| 5409999999. 5609999999. 5809999999. 59999999. 59999999. 599999999. 599999999. 599999999. 599999999. 50000-00-0 000000-00-0 | otal - Common Stocks (Schedule D, Part 2, Section 2 type) - Closed-E otal - Common Stocks (Schedule D, Part 2, Section 2 type) - Parent, S otal - Common Stocks (Schedule D, Part 2, Section 2 type) otal - Preferred and Common Stocks STABIRD FUDING CORP MOGAN STALEY MACQUARLE BARK LTD MCRAN STALEY MACQUARLE BARK LTD ING BARK NY, LODON BRANCH UBS AG LONDON UNITED STATES OF AUERICA NOTES FIXED 1.625% 15/NOV/2022 USD 100 UNITED STATES OF AUERICA NOTES FIXED 1.625% 15/NOV/2022 USD 100 UNITED STATES OF AUERICA NOTES FIXED 1.625% 15/NOV/2023 USD 100 UNITED STATES OF AUERICA NOTES FIXED 0.625% 15/NPR/2023 USD 100 UNITED STATES OF AUERICA NOTES FIXED 0.125% 30/APR/2023 USD 100 UNITED STATES OF AUERICA NOTES FIXED 0.125% 30/APR/2023 USD 100 UNITED STATES OF AUERICA NOTES FIXED 0.125% 30/APR/2023 USD 100 UNITED STATES OF AUERICA NOTES FIXED 0.125% 30/APR/2023 USD 100 UNITED STATES OF AUERICA NOTES FIXED 0.125% 30/APR/2023 USD 100 UNITED STATES OF AUERICA NOTES FIXED 0.125% 30/APR/2023 USD 100 UNITED STATES OF AUERICA NOTES FIXED 0.125% 30/APR/2023 USD 100 UNITED STATES OF AUERICA NOTES FIXED 0.125% 30/APR/2023 USD 100 UNITED STATES OF AUERICA NOTES FIXED 0.125% 30/APR/2023 USD 100 UNITED STAT | iunds istment i End Fund Subsidia | Trusts ds rices and Affiliates 1.A 1.E 1.E 1.E 1.E 1.E 1.E 1.A | 0 0 0 0 0 0 0 0 0 0 0 0 0 0 | 0 0 0 0 0 0 0 0 0 0 0 0 0 0 | XXX XXX XXX XXX XXX XXX XXX XXX |
| 5409999999. 5609999999. 5809999999. 598999999. 598999999. 598999999. 598999999. 5989999999. 599999999. 599999999. 00000-00-0 000000-00-0 000000-00-0 000000-00-0 000000-00-0 000000-00-0 000000-00-0 000000-00-0 000000-00-0 000000-00-0 000000-00-0 000000-00-0 | otal - Common Stocks (Schedule D, Part 2, Section 2 type) - Closed-Level - Common Stocks (Schedule D, Part 2, Section 2 type) - Parent, Stotal - Common Stocks (Schedule D, Part 2, Section 2 type) otal - Common Stocks (Schedule D, Part 2, Section 2 type) otal - Preferred and Common Stocks STABIRD FUNDING CORP MORAM STANLEY MACQUARIE BANK LTD MORAM STANLEY DEN NORSKE BANK S010 MACQUARIE BANK LTD MORAM STANLEY DEN NORSKE BANK OS10 MACQUARIE BANK LTD ING BANK NV, LONDON BRANCH USS A LONDON UNITED STATES OF AUERICA NOTES FIXED 1.62%, 15/N0V/2022 USD 100 UNITED STATES OF AUERICA NOTES FIXED 0.25%, 15/N0V/2022 USD 100 UNITED STATES OF AUERICA NOTES FIXED 0.25%, 15/N0V/2022 USD 100 UNITED STATES OF AUERICA NOTES FIXED 0.25%, 15/N0V/2022 USD 100 UNITED STATES OF AUERICA NOTES FIXED 0.25%, 15/N0V/2022 USD 100 UNITED STATES OF AUERICA NOTES FIXED 0.25%, 15/N0V/2022 USD 100 UNITED STATES OF AUERICA NOTES FIXED 0.25%, 15/N0V/2023 USD 100 UNITED STATES OF AUERICA NOTES FIXED 0.25%, 15/N0V/2023 USD 100 UNITED STATES OF AUERICA NOTES FIXED 0.25%, 15/N0V/2023 USD 100 UNITED STATES OF AUERICA NOTES FIXED 0.25% STADATE OTHANCHTER DANK NOTES FIXED 0.25% MARCLAN SANCH | iunds istment i End Fund Subsidia | Trusts ds ies and Affiliates i | 0 0 0 0 0 0 0 0 0 0 0 0 0 0 | 0 0 0 0 0 0 0 0 0 0 0 0 0 0 | XXX XXX XXX XXX XXX XXX XXX XXX |
| 5409999999. 5609999999. 5809999999. 59799999999. 59799999999. 599999999. 599999999. 599999999. 500000-00-0. 000000-00-0. < | otal - Common Stocks (Schedule D, Part 2, Section 2 type) - Closed-E otal - Common Stocks (Schedule D, Part 2, Section 2 type) - Parent, S otal - Common Stocks (Schedule D, Part 2, Section 2 type) otal - Common Stocks (Schedule D, Part 2, Section 2 type) otal - Common Stocks (Schedule D, Part 2, Section 2 type) otal - Common Stocks (Schedule D, Part 2, Section 2 type) otal - Common Stocks (Schedule D, Part 2, Section 2 type) otal - Common Stocks (Schedule D, Part 2, Section 2 type) otal - Common Stocks (Schedule D, Part 2, Section 2 type) otal - Common Stocks (Schedule D, Part 2, Section 2 type) otal - Common Stocks (Schedule D, Part 2, Section 2 type) otal - Stort - Term Invested Assets (Schedule DA type) LANDESANK BADEN-UNITER STARE OF AWERICA NOTES FIXED 0.425% 15/APR/2023 USD 100 unite States OF AWERICA NOTES FIXED 0.425% 15/APR/2023 USD 100 unite States OF AWERICA NOTES FIXED 0.425% 0.5/APR/2023 USD 100 unite States OF AWERICA NOTES FIXED 0.425% 0.5/APR/2023 USD 100 otal - Short-Term Invested Assets (Schedule DA type) LANDESANK BADEN-UNITTENDERG LDN BARLAYS NEW (YOK FIRST ABU DHABI BANK USA W NATL BANK CANADA NATL BANK CANADA NATL BANK CANADA NATL BANK CANADA NATL BANK VIMITE | iunds istment i End Fund Subsidia | Trusts ds iries and Affiliates | 0 0 0 0 0 0 0 0 0 0 0 0 0 0 | 0 0 0 0 0 0 0 0 0 0 0 0 0 0 | XXX XXX XXX XXX XXX XXX XXX XXX |

SCHEDULE DL - PART 1

SECURITIES LENDING COLLATERAL ASSETS

Reinvested Collateral Assets Owned Current Statement Date (Securities lending collateral assets reported in aggregate on Line 10 of the Assets page and not included on Schedules A, B, BA, D, DB and E)

| 1 | 2 | 3 | 4 | 5 | 6 | 7 |
|-------------------------|---|------|------------------|------------|----------------|---------------|
| | | | NAIC | | | |
| | | | Designation, | | | |
| | | | NAIC | | | |
| | | | Designation | | | |
| | | | Modifier and SVO | | | |
| 011015 | | | | | | |
| CUSIP | | | Administrative | | Book/Adjusted | |
| Identification | Description | Code | Symbol | Fair Value | Carrying Value | Maturity Date |
| | otal - Cash (Schedule E Part 1 type) | | | 6,889,225 | 6,890,273 | XXX |
| 261908-10-7 | | | 1.A | | | 07/01/2022 |
| 61747C-70-7 | | | 1.A | | | 07/01/2022 |
| 44330V-48-0 | | | 1.A | | | 07/01/2022 |
| | | | 1.F | | | 07/01/2022 |
| 31607A-70-3 | | | 1.A | | | 07/01/2022 |
| | FIGXX FID INST GOVT LEX | | 1.A | | | 07/01/2022 |
| 38141W-27-3 | Goldman Sachs Fin Square Govt Fd | | 1.A | | | 07/01/2022 |
| | ING FINANCIAL MARKETS LLC | | | | | 07/01/2022 |
| 825252-88-5 | INVESCO GOVT AND AGCY LEX | | 1.A | | | 07/01/2022 |
| | NATIXIS NEW YORK BRANCH | | 1.F | | | 07/01/2022 |
| | RBC CAPITAL MKS | | 1.D | | | 07/01/2022 |
| 74926P-69-6 | RBC US GOVT MONEY NKT FUND | | 1.A | | | 07/01/2022 |
| 949921-12-6 | WELLS FARGO GOVT FD LEX | | 1.A | | | 07/01/2022 |
| 52470G-79-1 | | | 1.A | | | 07/01/2022 |
| | BANK OF MONTREAL, LONDON SCM USD | | 1.E | | | |
| | BANK OF MONTREAL, LONDON SCM USD | | 1.E | | | |
| | BANK OF MONTREAL, LONDON SCM USD | | 1.E | | | |
| | NATIXIS FINANCIAL PRODUCTS LLC | | 1.F | | | |
| | LIBERTY STREET FUNDING COMPANY | | | | | |
| | | | | | | |
| | | | 1.E | | | .07/01/2022 |
| | | | 1.E | .167.435 | | 07/01/2022 |
| | UNITED OF OMAHA LIFE INSURANCE | | 1.E | | 66.974 | 07/18/2022 |
| | | | 1.E | | | |
| | | | 1.G | | | .08/04/2022 |
| | ING BANK NV. LONDON BRANCH | | 1.E | 354.962 | | .08/04/2022 |
| | ING FINANCIAL MARKETS LLC RPEQ | | | 167.435 | 167.435 | 08/04/2022 |
| | ING FINANCIAL MARKETS LLC RPEQ | | | 167.435 | 167.435 | 08/04/2022 |
| | | | 1.F | 100.461 | 100,461 | 08/04/2022 |
| | RBC CAPITAL MKS | | 1.D | 468.817 | 468.817 | .08/04/2022 |
| | | | 1.D | 334,869 | 334,869 | 08/04/2022 |
| | | | 1.D | 502.304 | 502.304 | 08/04/2022 |
| | ROYAL BANK CANADA TORONTO | | 1.D | | | 08/04/2022 |
| | | | | 334,869 | | .08/04/2022 |
| | | | 1.D | 502.304 | 502.304 | 08/04/2022 |
| | ROYAL BANK CANADA TORONTO | | | 267.896 | 267.896 | 08/04/2022 |
| | UNITED STATES OF AMERICA NOTES VARIABLE 31/JUL/2022 USD 100 | | | | | |
| 9709999999. T | otal - Cash Equivalents (Schedule E Part 2 type) | | | 8.054.948 | 8,055,043 | XXX |
| 9999999999999999999 - T | | | | 21,003,848 | 21.004.828 | XXX |
| <u>General Interro</u> | | | | 21,003,848 | 21,004,828 | ~~~ |

......21,004,828 NAIC 2 \$ NAIC 1 \$ NAIC 3 \$ NAIC 4 \$... NAIC 5 \$ NAIC 6 \$

SCHEDULE DL - PART 2 SECURITIES LENDING COLLATERAL ASSETS

Reinvested Collateral Assets Owned Current Statement Date (Securities lending collateral assets included on Schedules A, B, BA, D, DB and E and not reported in aggregate on Line 10 of the Assets page)

| 1 | 2 | 3 | 4 NAIC Designation, NAIC Designation Modifier and SVO | 5 | 6 | 7 |
|-----------------|-------------|----------|--|------------|---------------------------------|---------------|
| CUSIP | | | Administrative | | Book/Adjusted Carrying Value | |
| Identification | Description | Code | Symbol | Fair Value | Carrying Value | Maturity Date |
| | | | | | | |
| | | | | | | |
| | | | | | | |
| | | <u>.</u> | | | | |
| | | | | | | |
| | | | | | | |
| | ····· | | | | | |
| | | | | | | |
| | | | | | | |
| | | | | | | |
| | | ····· | | | | |
| | | | | | | |
| | | | | | | |
| 99999999999 - T | | | r | | | XXX |

Total activity for the year
 Average balance for the year

 Fair Value \$
 Book/Adjusted Carrying Value \$

 Fair Value \$
 Book/Adjusted Carrying Value \$

| | SCH | IED | ULE | ΞΕ-ΡΑ | RT 1 - C | ASH | | | |
|---|---|------|----------|--|----------------|---|--------------|--------------|---------------------------------------|
| | | | Month | End Depository | Balances | | | | |
| | 1 | | 3 | 4 | 5 | Book Balance at End of Each Month During Current Quarter | | | |
| | | | Rate of | Amount of Interest Received During Current | at Current | 6 | 7 | 8 | |
| Depo | ository | Code | Interest | Quarter | Statement Date | First Month | Second Month | Third Month | * |
| Bank of America | 101 S. Tryon Street, 19th Floor, Charlotte, NC 28255 | | 0.000 | 0 | 0 | (10 554 753) | (28,045,123) | (13 697 470) | XXX |
| | 4 New York Plaza, 13th | | 0.000 | | | (10,004,700) | | | |
| JP Morgan Chase | | | 0.000 | 0 | 0 | | | | xxx. |
| 0199998. Deposits in exceed the allowable limit in instructions) - Open Deposit | | xxx | xxx | | | | | | xxx |
| 0199999. Totals - Open Depositories | | XXX | XXX | 0 | 0 | 57.272.605 | 20.697.066 | 23,465,083 | XXX |
| 0299998. Deposits in exceed the allowable limit in instructions) - Suspended De | depositories that do not any one depository (See | xxx | | | | •• ,=• =, - •• | | | XXX |
| 0299999. Totals - Suspended | • | XXX | XXX | 0 | 0 | 0 | 0 | 0 | XXX |
| 0399999. Total Cash on Depo | | XXX | XXX | 0 | 0 | 57.272.605 | 20.697.066 | 23,465,083 | XXX |
| 04999999. Cash in Company's | | XXX | XXX | XXX | XXX | 0.,2.2,000 | | 20, 200,000 | XXX |
| | | | | | | | | | · · · · · · · · · · · · · · · · · · · |
| | | | | | | | | | · · · · · · · · · · · · · · · · · · |
| | | | | | | | | | · · · · · · · · · · · · · · · · · · · |
| | | XXX | xxx | 0 | 0 | 57,272,605 | 20,697,066 | 23,465,083 | XXX |

SCHEDULE E - PART 2 - CASH EQUIVALENTS

Show Investments Owned End of Current Quarter

| 1 | 2 | 3 | 4 | 5 | 6 | 7 | 8 | 9 |
|---|---|------|--------------------------|------------------|---------------|---------------------------------|---------------------------------------|--------------------------------|
| CUSIP | Description | Code | Date Acquired | Rate of Interest | Maturity Date | Book/Adjusted Carrying Value | Amount of Interest Due and Accrued | Amount Received During Year |
| 01099999999. Total - U.S. Government Bond | | 0000 | Baterrequired | | Matanty Date | ourrying value | 0 | During Four |
| 03099999999. Total - All Other Government E | | | | | | 0 | 0 | 0 |
| 0509999999. Total - U.S. States, Territories | | | | | | 0 | 0 | 0 |
| 0709999999. Total - U.S. Political Subdivisio | | | | | | 0 | 0 | 0 |
| 0909999999. Total - U.S. Special Revenues | | | | | | 0 | 0 | 0 |
| 11099999999. Total - Industrial and Miscellan | eous (Unaffiliated) Bonds | | | | | 0 | 0 | 0 |
| 1309999999. Total - Hybrid Securities | | | | | | 0 | 0 | 0 |
| 1509999999. Total - Parent, Subsidiaries an | d Affiliates Bonds | | | | | 0 | 0 | 0 |
| 1909999999. Subtotal - Unaffiliated Bank Lo | ans | | | | | 0 | 0 | 0 |
| 2419999999. Total - Issuer Obligations | | | | | | 0 | 0 | 0 |
| 2429999999. Total - Residential Mortgage-B | | | | | | 0 | 0 | 0 |
| 24399999999. Total - Commercial Mortgage-I | Backed Securities | | | | | 0 | 0 | 0 |
| 24499999999. Total - Other Loan-Backed and | d Structured Securities | | | | | 0 | 0 | 0 |
| 2459999999. Total - SVO Identified Funds | | | | | | 0 | 0 | 0 |
| 2469999999. Total - Affiliated Bank Loans | | | | | | 0 | 0 | 0 |
| 24799999999. Total - Unaffiliated Bank Loans | 8 | | | | | 0 | 0 | 0 |
| 25099999999. Total Bonds | | | | | | 0 | 0 | 0 |
| 857492-86-2 STATE ST INST TR PL MM PREM | | | | 0.000 | | | 0 | |
| 82099999999. Subtotal - Exempt Money Mark | ket Mutual Funds - as Identified by the SVO | | | | | 95,000,000 | 0 | 8,273 |
| 61747C-71-5 MORGAN STANLEY LIQ PRIME - IN 4812C0-67-0 JP MORGAN TAXABLE GOVT AGENCY MMKT | | | 03/10/2022 06/09/2022 | 0.000 | | | 0 | |
| 8309999999. Subtotal - All Other Money Mai | rkat Mutual Funda | | | | | | | |
| 65099999999. Subtotal - All Other Molley Ma | | | | | | 84,010,005 | 0 | 10, 133 |
| | | | | | | | | |
| | | | | | | | | |
| | | | | | | | | |
| | | | | | | | | |
| | | | | | | | | |
| | | | | | | | | |
| | | | | | | | | |
| | | | | | | | | |
| | | | | | | | | |
| | | | | | | | | |
| | | | | | | | | |
| | | | | | | | | |
| | | | | | | | | |
| | | | | | | | | |
| | | | | | | | | |
| 8609999999 - Total Cash Equivalents | | | | | | 179.010.005 | | 24.408 |



SUPPLEMENT FOR THE QUARTER ENDING JUNE 30, 2022 OF THE Amerigroup Iowa, Inc.

MEDICARE PART D COVERAGE SUPPLEMENT

| (Net of Reinsurance) | | (Net of Reinsurance) |
|----------------------|--|----------------------|
|----------------------|--|----------------------|

| | | Individual Coverage | | Group C | 5 | |
|-----|--|---------------------------------------|---------------------------------------|---------|-----------|------------|
| | | 1 Incurred | 2 | 3 | 4 | Total Cash |
| | | Insured | Uninsured | Insured | Uninsured | Total Cash |
| 1. | Premiums Collected | | XXX | | XXX | |
| 2. | Earned Premiums | | XXX | | XXX | XXX |
| 3. | Claims Paid | | XXX | | | |
| 4. | Claims Incurred | · · · · · · · · · · · · · · · · · · · | · · · · · · · · · · · · · · · · · · · | | | xxx |
| 5. | Reinsurance Coverage and Low Income Cost Sharing - Claims Paid Net of Reimbursements Applied (a) | | JN | | | |
| 6. | Aggregate Policy Reserves - Change | | | | | |
| 7. | Expenses Paid | | XXX | | | |
| 8. | Expenses Incurred | | XXX | | | XXX |
| 9. | Underwriting Gain or Loss | | XXX | | XXX | XXX |
| 10. | Cash Flow Result | XXX | XXX | XXX | XXX | |