

ANNUAL STATEMENT

For the Year Ended December 31, 2016 OF THE CONDITION AND AFFAIRS OF THE

SOLBERG REINSURANCE COMPANY

NAIC Group Code	00431	, <u>00431</u>	NAIC Compar	ny Code	00000	Employer's ID	Number	61-1583842			
رں Organized under the Laws	Current Period)	(Prior Period)		Stato	of Domicilo or	Port of Entry		lowa			
Country of Domicile		IOWE			d States	For or Entry		IOWa			
ncorporated/Organized		12/27/2011					12/30/20	 n11			
Statutory Home Office		4350 Westo		ommencea		West Des Moir	Moines, IA, US 50266				
otatatory mome omoo		(Street and			,	(City or Town, State					
Main Administrative Office		4350 Westown Par				s, IA, US 50266		515-226-7100			
Mail Addraga	425	(Street and Numbe	,	(Cit		ountry and Zip Code)	, , , , , ,				
Mail Address		O Westown Parkwa et and Number or P.O. Bo				West Des Moines, City or Town, State, Cour					
Primary Location of Books	,		,			ines, IA, US 50266		515-273-0874			
			et and Number)			te, Country and Zip Code	(Area	Code) (Telephone Number)			
Internet Web Site Address					N/A						
Statutory Statement Conta	act	Da	aniel E Edsen				73-0874				
DEDSI	EN@SFGMEN	MBERS COM	(Name)			(Area Code) (Telepho 877-586-0249		Extension)			
	(E-Mail Addre					(FAX Number)					
			OFFI	CERS							
Name		Title			Name			Title			
		President, Chairn	nan and Chief				SVP, Gen	eral Counsel and			
Esfandyar Eruch Din	shaw, _	Executive	Officer	Bri	an Darrel Hans	sen #,		Secretary			
Daniel Merle Kief	er, _	Chief Financ	ial Officer		Timothy Al Re	uer,		porate Actuary & inted Actuary			
			OTHER O	FFICE	RS						
Theresa Baird Kui	per .	AVP & Tre									
•	· _										
			RECTORS C								
Donald T. Lyons		Estandyar Eru	ch Dinshaw	Bri	an Darrel Hans	sen #	Heather	r Lynn Kreager			
Steven Craig Palm	<u> </u>										
State of	lowa										
			SS								
County of	Polk										
The officers of this reporting of above, all of the herein describat this statement, together iabilities and of the condition and have been completed in a may differ; or, (2) that state reknowledge and belief, respectively the required, that is an exercise and the condition of	ribed assets were with related exh and affairs of the accordance with ules or regulatio tively. Furthermonant copy (except	e the absolute proper publis, schedules and le said reporting entit the NAIC Annual Sta ns require differences one, the scope of this for formatting differe	ty of the said reporti explanations therein y as of the reporting tement Instructions as in reporting not rela attestation by the de	ng entity, fre n contained, period stated and Accountinated to account escribed office	e and clear from annexed or refe d above, and of i ng Practices and unting practices a ers also includes	any liens or claims to the total and total and total and total and total and procedures manual of the total and procedures, account the related corresponding to the related corresponding to the related corresponding to the related	thereon, exceptions therefore true statementions therefore except to the ording to the onding electro	ept as herein stated, and ent of all the assets and om for the period ended extent that: (1) state law best of their information onic filing with the NAIC			
Esfandvar Er	ruch Dinshaw		Brian Dai	rrel Hansen			Daniel Merle	e Kiefer			
President, Chairman and		ive Officer	SVP, General Co			Ch	nief Financi	al Officer			
					a. Is thi	s an original filing?		Yes [X] No []			
Subscribed and sworn to be day		,			2. Da	ate the amendment nate filed					
					0.140						

ASSETS

		JOE 10			
			Current Year		Prior Year
		1	2	3	4
		Assets	Nonadmitted Assets	Net Admitted Assets (Cols. 1 - 2)	Net Admitted Assets
1.	Bonds (Schedule D)	123.797.293		123,797,293	169.727.024
2.	Stocks (Schedule D):				
	2.1 Preferred stocks				
	2.2 Common stocks				
3.	Mortgage loans on real estate (Schedule B):				
	3.1 First liens				
	3.2 Other than first liens				
4.	Real estate (Schedule A):				
	4.1 Properties occupied by the company (less				
	\$encumbrances)				
	4.2 Properties held for the production of income				
	(less \$ encumbrances)				
	4.3 Properties held for sale (less				
	\$ encumbrances)				
5.	Cash (\$28,381,561 , Schedule E-Part 1), cash equivalents				
	(\$9,998,792 , Schedule E-Part 2) and short-term				
	investments (\$, Schedule DA)	38,380,353		38,380,353	19,089,820
6.	Contract loans (including \$premium notes)				
7.	Derivatives (Schedule DB)				
8.	Other invested assets (Schedule BA)				
9.	Receivables for securities		İ		
-		i		i i	
10.	Securities lending reinvested collateral assets (Schedule DL)			1	
11.	Aggregate write-ins for invested assets	i			
12.	Subtotals, cash and invested assets (Lines 1 to 11)	162,177,646		162 , 177 , 646	188 , 816 , 844
13.	Title plants less \$				
	only)				
14.	Investment income due and accrued	1,178,263		1,178,263	1,564,923
15.	Premiums and considerations:				
	15.1 Uncollected premiums and agents' balances in the course of				
	collection				
	15.2 Deferred premiums, agents' balances and installments booked but				
	deferred and not yet due (including \$earned				
	but unbilled premiums)				
	15.3 Accrued retrospective premiums (\$) and				
	contracts subject to redetermination (\$)				
16.	Reinsurance:				
	16.1 Amounts recoverable from reinsurers				
	16.2 Funds held by or deposited with reinsured companies	i		200,079,365	142,993,694
	16.3 Other amounts receivable under reinsurance contracts				3,883,462
17			i	i i	,0,000,402
17.	Amounts receivable relating to uninsured plans		i	4 000 000	4 400 000
18.1	Current federal and foreign income tax recoverable and interest thereon			1,063,363	1,160,328
18.2	Net deferred tax asset				
19.	Guaranty funds receivable or on deposit				
20.	Electronic data processing equipment and software				
21.	Furniture and equipment, including health care delivery assets				
	(\$)				
22.	Net adjustment in assets and liabilities due to foreign exchange rates				
23.	Receivables from parent, subsidiaries and affiliates				
	•	i			
24.	Health care (\$			E02 247 200	FF0 007 004
25.	Aggregate write-ins for other-than-invested assets	583,347,288		583,347,288	558,037,294
26.	Total assets excluding Separate Accounts, Segregated Accounts and				
	Protected Cell Accounts (Lines 12 to 25)	948,025,992		948,025,992	896, 456, 544
27.	From Separate Accounts, Segregated Accounts and Protected Cell Accounts				
20			†	040 005 000	OUC VEC EVY
28.	Total (Lines 26 and 27)	948,025,992		948,025,992	896,456,544
	S OF WRITE-INS				
1101.					
1102.				ļ	
1103.					
1198.	Summary of remaining write-ins for Line 11 from overflow page			<u> </u>	
1199.	Totals (Lines 1101 through 1103 plus 1198) (Line 11 above)				
2501.	Irrevocable standby letters of credit	522 217 200		583,347,288	558 027 204
	·		i		
2502.					
2503.			 		
2598.	Summary of remaining write-ins for Line 25 from overflow page				
2599.	Totals (Lines 2501 through 2503 plus 2598) (Line 25 above)	583,347,288		583,347,288	558,037,294

LIABILITIES, SURPLUS AND OTHER FUNDS

	LIABILITIES, SURPLUS AND OTHER FO	1	2
1.	Aggregate reserve for life contracts \$783,426,653 (Exhibit 5, Line 9999999) less	Current Year	Prior Year
	\$ included in Line 6.3 (including \$ Modco Reserve)	783,426,653	701,030,988
	Aggregate reserve for accident and health contracts (including \$		
	Contract claims:		
	4.1 Life (Exhibit 8, Part 1, Line 4.4, Col. 1 less sum of Cols. 9, 10 and 11)		
5.	4.2 Accident and health (Exhibit 8, Part 1, Line 4.4, sum of Cols. 9, 10 and 11)		
	Line 10)		
6.	Provision for policyholders' dividends and coupons payable in following calendar year—estimated amounts: 6.1 Dividends apportioned for payment (including \$		
	6.2 Dividends not yet apportioned (including \$		
_	6.3 Coupons and similar benefits (including \$ Modco)		
1	Amount provisionally held for deferred dividend policies not included in Line 6		
	\$discount; including \$accident and health premiums (Exhibit 1,		
_	Part 1, Col. 1, sum of Lines 4 and 14)		
9.	9.1 Surrender values on canceled contracts		
	9.2 Provision for experience rating refunds, including the liability of \$		
	health experience rating refunds of which \$ is for medical loss ratio rebate per the Public Health Service Act		
	9.3 Other amounts payable on reinsurance, including \$301,532 assumed and \$	301,532	
10	9.4 Interest Maintenance Reserve (IMR, Line 6)	441,463	
10.	Commissions to agents due or accrued-life and annuity contracts \$accident and health \$and deposit-type contract funds \$		
11.	Commissions and expense allowances payable on reinsurance assumed		
	General expenses due or accrued (Exhibit 2, Line 12, Col. 6)	25,000	25,000
	allowances recognized in reserves, net of reinsured allowances)		
	Taxes, licenses and fees due or accrued, excluding federal income taxes (Exhibit 3, Line 9, Col. 5)		
	Current federal and foreign income taxes, including \$ on realized capital gains (losses)		
16.	Unearned investment income		
	Amounts withheld or retained by company as agent or trustee		
	Remittances and items not allocated		
20.	Net adjustment in assets and liabilities due to foreign exchange rates		
21.	Liability for benefits for employees and agents if not included above		
23.	Dividends to stockholders declared and unpaid		
24.	Miscellaneous liabilities: 24.01 Asset valuation reserve (AVR, Line 16, Col. 7)	312 565	271 770
	24.02 Reinsurance in unauthorized and certified (\$) companies		211,770
	24.03 Funds held under reinsurance treaties with unauthorized and certified (\$) reinsurers		
	24.04 Payable to parent, subsidiaries and affiliates		
	24.06 Liability for amounts held under uninsured plans		
	24.07 Funds held under coinsurance		
	24.09 Payable for securities		
	24.10 Payable for securities lending.	l l	
25.	24.11 Capital notes \$and interest thereon \$ Aggregate write-ins for liabilities		
26.	Total liabilities excluding Separate Accounts business (Lines 1 to 25)	784,507,213	701,327,758
i e	From Separate Accounts statement	784,507,213	701,327,758
i e	Common capital stock		100,000
30.	Preferred capital stock		
	Aggregate write-ins for other than special surplus funds		
33.	Gross paid in and contributed surplus (Page 3, Line 33, Col. 2 plus Page 4, Line 51.1, Col. 1)	2,400,000	2,400,000
34.	Aggregate write-ins for special surplus funds Unassigned funds (surplus)	583,347,288	558,037,294
	Less treasury stock, at cost:		(000,400,000)
	36.1shares common (value included in Line 29 \$)		
37	36.2shares preferred (value included in Line 30 \$	163,418,780	195,028,786
38.	Totals of Lines 29, 30 and 37 (Page 4, Line 55)	163,518,780	195, 128, 786
	Totals of Lines 28 and 38 (Page 2, Line 28, Col. 3)	948,025,992	896,456,544
	LS OF WRITE-INS		
2502.			
2503.	Summary of remaining write-ins for Line 25 from overflow page		
2599.	Totals (Lines 2501 through 2503 plus 2598) (Line 25 above)		
3101.			
3102. 3103.		i i	
1	Summary of remaining write-ins for Line 31 from overflow page		
	Totals (Lines 3101 through 3103 plus 3198) (Line 31 above)	E00 047 000	EE0 007 004
	Irrevocable standby letters of credit		
3403.			
	Summary of remaining write-ins for Line 34 from overflow page	583,347,288	
J 4 99.	Totals (Lines 3401 through 3403 plus 3498) (Line 34 above)	JUJ, J41, Z00	558,037,294

SUMMARY OF OPERATIONS

	SUIVINART OF OPERATIONS	1	2
		Current Year	2 Prior Year
		134,512,088	142,940,803
2.	Considerations for supplementary contracts with life contingencies	12 041 820	9 648 209
4.	Amortization of Interest Maintenance Reserve (IMR, Line 5)	21,367	(1,163)
5.	Separate Accounts net gain from operations excluding unrealized gains or losses	· · · · · · · · · · · · · · · · · · ·	
	Commissions and expense allowances on reinsurance ceded (Exhibit 1, Part 2, Line 26.1, Col. 1)		
	Reserve adjustments on reinsurance ceded		
0.	Miscellaneous Income: 8.1 Income from fees associated with investment management, administration and contract guarantees from Separate Accounts		
	8.2 Charges and fees for deposit-type contracts		
	8.3 Aggregate write-ins for miscellaneous income		
9.	Totals (Lines 1 to 8.3)	146,575,275	152,587,849
10.	Death benefits	63,298,831	51, 103, 639
	Matured endowments (excluding guaranteed annual pure endowments) Annuity benefits (Exhibit 8, Part 2, Line 6.4, Cols. 4 + 8)		
	Disability benefits and benefits under accident and health contracts		
	Coupons, guaranteed annual pure endowments and similar benefits		
	Surrender benefits and withdrawals for life contracts		
	Group conversions		
	Interest and adjustments on contract or deposit-type contract funds		
	Payments on supplementary contracts with life contingencies Increase in aggregate reserves for life and accident and health contracts	82,395,664	106,076,031
	Totals (Lines 10 to 19)		157,179,670
	Commissions on premiums, annuity considerations and deposit-type contract funds (direct business only) (Exhibit 1, Part		, -,
000	2, Line 31, Col. 1)	40 445 000	00 000 000
22.	Commissions and expense allowances on reinsurance assumed (Exhibit 1, Part 2, Line 26.2, Col. 1)	13,445,923	23,236,669
23.	Insurance expenses (Exhibit 2, Line 10, Columns 1, 2, 3 and 4)	133,932 100	133,230 100
	Increase in loading on deferred and uncollected premiums		
26.	Net transfers to or (from) Separate Accounts net of reinsurance		
27.	Aggregate write-ins for deductions	87,572,915	70,353,124
28.	Totals (Lines 20 to 27)	246,847,366	250,902,794
	Net gain from operations before dividends to policyholders and federal income taxes (Line 9 minus Line 28)	(100,272,090)	(98, 314, 945)
30.	Dividends to policyholders	(100, 272, 000)	(00 214 045)
	Federal and foreign income taxes incurred (excluding tax on capital gains)	(43,296,358)	(42,070,817)
	Net gain from operations after dividends to policyholders and federal income taxes and before realized capital gains or	(40,200,000)	(42,070,017)
	(losses) (Line 31 minus Line 32)	(56,975,732)	(56,244,128)
34.	Net realized capital gains (losses) (excluding gains (losses) transferred to the IMR)	, , , ,	, , ,
	less capital gains tax of \$(excluding taxes of \$301,193 transferred to the IMR)		
35.	Net income (Line 33 plus Line 34)	(56,975,732)	(56,244,128)
36	CAPITAL AND SURPLUS ACCOUNT	195.128.786	207,445,335
30.	Capital and surplus, December 31, prior year (Page 3, Line 38, Col. 2)		(56,244,128)
38.	Change in net unrealized capital gains (losses) less capital gains tax of \$		
	Change in net unrealized foreign exchange capital gain (loss)		
40.	Change in net deferred income tax		
41.	Change in nonadmitted assets		
42.	Change in liability for reinsurance in unauthorized and certified companies.		
43.	Change in reserve on account of change in valuation basis, (increase) or decrease. Change in asset valuation reserve.	(40.795)	(58 699)
45.	Change in treasury stock (Page 3, Lines 36.1 and 36.2 Col. 2 minus Col. 1)	(10,700)	(00,000)
	Surplus (contributed to) withdrawn from Separate Accounts during period		
47.	Other changes in surplus in Separate Accounts statement		
48.	Change in surplus notes		
	Cumulative effect of changes in accounting principles		
50.	50.1 Paid in		
	50.2 Transferred from surplus (Stock Dividend)		
	50.3 Transferred to surplus		
51.	Surplus adjustment:		
	51.1 Paid in		
	51.2 Transferred to capital (Stock Dividend)		
	51.4 Change in surplus as a result of reinsurance		
52.	Dividends to stockholders		
53.	Aggregate write-ins for gains and losses in surplus	25,406,522	43,986,278
54.	Net change in capital and surplus for the year (Lines 37 through 53)	(31,610,006)	(12,316,549)
	Capital and surplus, December 31, current year (Lines 36 + 54) (Page 3, Line 38)	163,518,780	195, 128, 786
DETAIL 08.301	S OF WRITE-INS		
	Summary of remaining write-ins for Line 8.3 from overflow page		
08.399	Totals (Lines 08.301 through 08.303 plus 08.398) (Line 8.3 above)		
	Experience refund on reinsurance assumed.	87,5/2,915	
2702.	Reinsurance assumed risk charge.		
2703. 2798.	Summary of remaining write-ins for Line 27 from overflow page		
2799.	Totals (Lines 2701 through 2703 plus 2798) (Line 27 above)	87,572,915	70,353,124
5301.	Change in irrevocable standby letters of credit.	25,309,994	44,082,806
5302.	Change in disallowed IMR.		
5303.			
5398.	Summary of remaining write-ins for Line 53 from overflow page		42 DOG 270
5399.	Totals (Lines 5301 through 5303 plus 5398) (Line 53 above)	25,406,522	43,986,278

CASH FLOW

		1 Current Year	2 Prior Year
	Cash from Operations		
1.	Premiums collected net of reinsurance		, ,
2.	Net investment income	12,838,514	9,793,649
3.	Miscellaneous income		
4.	Total (Lines 1 through 3)		98,774,775
5.	Benefit and loss related payments	63,298,831	51 , 103 , 639
6.	Net transfers to Separate Accounts, Segregated Accounts and Protected Cell Accounts		
7.	Commissions, expenses paid and aggregate write-ins for deductions	101,152,870	93 , 723 , 123
8.	Dividends paid to policyholders		
9.	Federal and foreign income taxes paid (recovered) net of \$tax on capital gains (losses)		(64,779,088
10.	Total (Lines 5 through 9)		80,047,674
11.	Net cash from operations (Line 4 minus Line 10)	(27,089,714)	18,727,10
	Cash from Investments		
12.	Proceeds from investments sold, matured or repaid:		
	12.1 Bonds	56,376,910	14, 183, 354
	12.2 Stocks		
	12.3 Mortgage loans		
	12.4 Real estate		
	12.5 Other invested assets		
	12.6 Net gains or (losses) on cash, cash equivalents and short-term investments		
	12.7 Miscellaneous proceeds		
	12.8 Total investment proceeds (Lines 12.1 to 12.7)	56,376,910	14 , 183 , 354
13.	Cost of investments acquired (long-term only):		
	13.1 Bonds	9,996,663	54,744,912
	13.2 Stocks		
	13.3 Mortgage loans		
	13.4 Real estate		
	13.5 Other invested assets		
	13.6 Miscellaneous applications		
	13.7 Total investments acquired (Lines 13.1 to 13.6)	9,996,663	54,744,912
14.	Net increase (decrease) in contract loans and premium notes		
	Net cash from investments (Line 12.8 minus Line 13.7 minus Line 14)		(40,561,558
	Cash from Financing and Miscellaneous Sources	, ,	, , ,
16.	Cash provided (applied):		
	16.1 Surplus notes, capital notes		
	16.2 Capital and paid in surplus, less treasury stock		
	16.3 Borrowed funds		
	16.4 Net deposits on deposit-type contracts and other insurance liabilities	1 1	
	16.5 Dividends to stockholders	1 1	
	16.6 Other cash provided (applied)		
17.	Net cash from financing and miscellaneous sources (Lines 16.1 to 16.4 minus Line 16.5 plus Line 16.6)		
	RECONCILIATION OF CASH, CASH EQUIVALENTS AND SHORT-TERM INVESTMENTS		
18	Net change in cash, cash equivalents and short-term investments (Line 11, plus Lines 15 and 17)	19,290,533	(21.834.45)
	Cash, cash equivalents and short-term investments:		
	19.1 Beginning of year	19,089,820	40.924.27
	19.2 End of year (Line 18 plus Line 19.1)	38.380.353	19,089,820

ANALYSIS OF OPERATIONS BY LINES OF BUSINESS

	1	2		Ordinary		6	Gro	oup		Accident and Health		12
			3	4	5		7	8	9	10	11	Aggregate of A
					Supplementary	Credit Life (Group	Life Insurance			Credit (Group and		Other Lines of
	Total	Industrial Life	Life Insurance	Individual Annuities	Contracts	and Individual)	(a)	Annuities	Group	Individual)	Other	Business
Premiums and annuity considerations for life and accident and health contracts	134,512,088		132,221,517				2,290,571					
Considerations for supplementary contracts with life contingencies	, , , , , , , , , , , , , , , , , , ,		· · · · · · · · · · · · · · · · · · ·									
3. Net investment income	12,041,820		11,800,983				240,836					
Amortization of Interest Maintenance Reserve (IMR)	21,367		20.940				427					
Separate Accounts net gain from operations excluding unrealized gains or losses												
Commissions and expense allowances on reinsurance ceded												
Reserve adjustments on reinsurance ceded												
Niscellaneous Income:				†····								
8.1 Fees associated with income from investment management, administration and contract												
guarantees from Separate Accounts												
8.2 Charges and fees for deposit-type contracts		+		†·····								
8.3 Aggregate write-ins for miscellaneous income	110 575 075		444.040.444				0.504.005					
9. Totals (Lines 1 to 8.3)	146,575,275		144,043,441				2,531,835					
10. Death benefits	63,298,831		63,048,831				250,000					
11. Matured endowments (excluding guaranteed annual pure endowments)												
12. Annuity benefits												
13. Disability benefits and benefits under accident and health contracts												
14. Coupons, guaranteed annual pure endowments and similar benefits				l								
15. Surrender benefits and withdrawals for life contracts												
16. Group conversions												
17. Interest and adjustments on contract or deposit-type contract funds												
Payments on supplementary contracts with life contingencies												
Increase in aggregate reserves for life and accident and health contracts	82.395.664		80.760.983				1.634.682					
20. Totals (Lines 10 to 19)	145 . 694 . 495		143.809.814				1,884,682					
21. Commissions on premiums, annuity considerations and deposit-type contract funds (direct	140,094,490		143,009,014									
21. Commissions on premiums, annuity considerations and deposit-type contract funds (direct												
business only)	13,445,923		13,216,916									
	13,445,923		13,210,910				229,000		·			
23. General insurance expenses			131,254				2,679					
24. Insurance taxes, licenses and fees, excluding federal income taxes	100		98				2					
25. Increase in loading on deferred and uncollected premiums												
26. Net transfers to or (from) Separate Accounts net of reinsurance												
27. Aggregate write-ins for deductions	87,572,915		85,821,457				1,751,458					
28. Totals (Lines 20 to 27)	246,847,366		242,979,539				3,867,827					
29. Net gain from operations before dividends to policyholders and federal income taxes (Line 9												
minus Line 28)	(100,272,090)		(98,936,098)				(1,335,992)					
30. Dividends to policyholders	,		,				, , , , ,					
31. Net gain from operations after dividends to policyholders and before federal income taxes												
(Line 29 minus Line 30)	(100,272,090)		(98,936,098)				(1,335,992)					
32. Federal income taxes incurred (excluding tax on capital gains)	(43,296,358)		(42,430,431)				(865,927)					
33. Net gain from operations after dividends to policyholders and federal income taxes and	(1) 11) 11)		(,, . ,				(***)					
before realized capital gains or (losses) (Line 31 minus Line 32)	(56.975.732)		(56.505.667)				(470.065)					
DETAILS OF WRITE-INS	(22,2.2,702)		(55,555,007)				(5 , 555)					
08.301.												
08.302.		1							1			
08.303.		· †							1			
08.398. Summary of remaining write-ins for Line 8.3 from overflow page				†								
08.399. Total (Lines 08.301 through 08.303 plus 08.398) (Line 8.3 above)		+		t			+		†			
00.399. Total (Liftes 00.301 tiffough 00.303 plus 08.398) (Lifte 8.3 above)	07 570 045		05 004 457				4 754 450		1	+		
2701. Experience refund on reinsurance assumed.	87 , 572 , 915		85 , 821 , 457				1,751,458					
2702.		·	 	 					.			
2703.			ļ	ļ	ļ				ļ			
2798. Summary of remaining write-ins for Line 27 from overflow page				ļ								
2799. Total (Lines 2701 through 2703 plus 2798) (Line 27 above)	87,572,915	1	85.821.457			1	1.751.458	l	1			

.

ANNUAL STATEMENT FOR THE YEAR 2016 OF THE SOLBERG REINSURANCE COMPANY

ANALYSIS OF INCREASE IN RESERVES DURING THE YEAR

	1	2		Ordinary		6	Gro	quo
		_	3	4	5	i	7	8
	Total	Industrial Life	Life Insurance	Individual Annuities	Supplementary Contracts	Credit Life (Group and Individual)	Life Insurance	Annuities
Involving Life or Disability Contingencies (Reserves)								
(Net of Reinsurance Ceded)								
Reserve December 31, prior year	701,030,988		687,053,544				13,977,444	
Tabular net premiums or considerations	261,569,146		256,250,608			-	5,318,538	
Present value of disability claims incurred					xxx			
4. Tabular interest	31,470,502		30,843,203				627 ,299	
Tabular less actual reserve released								
6. Increase in reserve on account of change in valuation basis								
7. Other increases (net)								
8. Totals (Lines 1 to 7)	994,070,637		974,147,355				19,923,281	
9. Tabular cost	170,435,765		166,925,880		xxx		3,509,885	
10. Reserves released by death	1,546,052		1,515,242	XXX	XXX		30,810	XXX
11. Reserves released by other terminations (net)	38,662,167		37,891,707				770,460	
12. Annuity, supplementary contract, and disability payments involving life contingencies								
13. Net transfers to or (from) Separate Accounts								
14. Total deductions (Lines 9 to 13)	210,643,984		206,332,830				4,311,154	
15. Reserve December 31, current year	783,426,653		767,814,526				15,612,127	

EXHIBIT OF NET INVESTMENT INCOME

		1	2
		Collected	Earned
		During Year	During Year
1.	U.S. Government bonds	(a)2,241,606	1,918,228
1.1	Bonds exempt from U.S. tax	(a)	
1.2	Other bonds (unaffiliated)	(a)3,038,868	2,975,586
1.3	Bonds of affiliates	(a)	
2.1	Preferred stocks (unaffiliated)	(b)	
2.11			
2.2	Common stocks (unaffiliated)	```	
2.21	Common stocks of affiliates		
3.	Mortgage loans	(c)	
4.	Real estate	(d)	
5.	Contract loans		
6.	Cash, cash equivalents and short-term investments	(e)6,649	6,649
7.	Derivative instruments	(f)	
8.	Other invested assets		
9.	Aggregate write-ins for investment income	7 , 339 , 508	7 , 339 , 508
10.	Total gross investment income	12,626,630	12,239,971
11.	Investment expenses		(g)198,151
12.	Investment taxes, licenses and fees, excluding federal income taxes		(g)
13.	Interest expense		
14.	Depreciation on real estate and other invested assets		(i)
15.	Aggregate write-ins for deductions from investment income		
16.	Total deductions (Lines 11 through 15)		198 , 151
17.	Net investment income (Line 10 minus Line 16)		12,041,820
DETAI	LS OF WRITE-INS		
0901.	Investment income - funds withheld coinsurance.	7 ,339 ,508	7,339,508
0902.			, , , , , , , , , , , , , , , , ,
0903.			
	Summary of remaining write-ins for Line 9 from overflow page		
0999.	Totals (Lines 0901 through 0903 plus 0998) (Line 9 above)	7.339.508	7,339,508
1501.			
1501.			
1502.			
1503.	Summary of remaining write-ins for Line 15 from overflow page		
1599.	Totals (Lines 1501 through 1503 plus 1598) (Line 15 above)		
1399.	Totals (Lines 1301 tillough 1303 plus 1398) (Line 13 above)		<u> </u>
(a) Incl	udes \$309,153 accrual of discount less \$719,187 amortization of premium and less \$	paid for accrue	l interest on nurchases
	udes \$accrual of discount less \$		
	udes \$ accrual of discount less \$ amortization of premium and less \$ amortization of premium and less \$		
	udes \$		interest on purchases.
	udes \$		Linterest on nurchases
	udes \$ accrual of discount less \$ amortization of premium.	paid for accided	interest on puronases.
	udes \$investment expenses and \$investment taxes, licenses and fees, exc	luding federal income taxes	attributable to
(0)	regated and Separate Accounts.	idania rederal income taxes	, attributuble to
	udes \$interest on surplus notes and \$interest on capital notes.		
	udes \$ depreciation on real estate and \$ depreciation on other invested asse	ts	
(1) 11101	depressation on real estate and ψ depressation on other invested asset		

EXHIBIT OF CAPITAL GAINS (LOSSES)

	EVUIDII	OF CAPI	IAL GAIN	13 (LU33E	3]	
		1	2	3	4	5
		Realized Gain (Loss) On Sales or Maturity	Other Realized Adjustments	Total Realized Capital Gain (Loss) (Columns 1 + 2)	Change in Unrealized Capital Gain (Loss)	Change in Unrealized Foreign Exchange Capital Gain (Loss)
1.	U.S. Government bonds	673,730		673,730		
1.1	Bonds exempt from U.S. tax					
1.2	Other bonds (unaffiliated)	186,821		186,821		
1.3	Bonds of affiliates					
2.1	Preferred stocks (unaffiliated)					
2.11	Preferred stocks of affiliates					
2.2	Common stocks (unaffiliated)					
2.21	Common stocks of affiliates					
3.	Mortgage loans					
4.	Real estate					
5.	Contract loans					
6.	Cash, cash equivalents and short-term investments .					
7.	Derivative instruments					
8.	Other invested assets					
9.	Aggregate write-ins for capital gains (losses)					
10.	Total capital gains (losses)	860,551		860,551		
DETAI	LS OF WRITE-INS					
0901.						
0902.						
0903.						
0998.	Summary of remaining write-ins for Line 9 from overflow page					
0999.	Totals (Lines 0901 through 0903 plus 0998) (Line 9					

. .

ANNUAL STATEMENT FOR THE YEAR 2016 OF THE SOLBERG REINSURANCE COMPANY

EXHIBIT 1 - PART 1 - PREMIUMS AND ANNUITY CONSIDERATIONS FOR LIFE AND ACCIDENT AND HEALTH CONTRACTS

LAHIDH	I-PARI I-I	PREMIUMS A			KAHUNS F	OK LIFE AN	D ACCIDEN	AND DEAL		1013	
	1	2		nary	5		oup		Accident and Health		11
			3	4		6	7	8	9	10	1
	Total	Industrial Life	Life Insurance	Individual Annuities	Credit Life (Group and Individual)	Life Insurance	Annuities	Group	Credit (Group and Individual)	Other	Aggregate of All Other Lines of Business
FIRST YEAR (other than single)											
Uncollected											
Deferred and accrued	-						 		ļ		
Deferred , accrued and uncollected:											
3.1 Direct											
3.2 Reinsurance assumed											
3.3 Reinsurance ceded						ł					-
3.4 Net (Line 1 + Line 2)											+
4. Advance						·····					+
6. Collected during year:											
6.1 Direct											
6.2 Reinsurance assumed										•••••	
6.3 Reinsurance ceded											
6.4 Net											
7. Line 5 + Line 6.4											
Prior year (uncollected + deferred and accrued - advance)											
First year premiums and considerations:											
9.1 Direct						ł					-
9.2 Reinsurance assumed	·					ł	 		†		+
9.3 Reinsurance ceded						·					-
9.4 Net (Line 7 - Line 6)											+
Single premiums and considerations: 10.1 Direct											
10.2 Reinsurance assumed							1		1		1
10.3 Reinsurance ceded					•••••	İ		• • • • • • • • • • • • • • • • • • • •		• • • • • • • • • • • • • • • • • • • •	
10.4 Net											
RENEWAL 11. Uncollected											
12. Deferred and accrued											
13. Deferred, accrued and uncollected:						1	1		1		1
13.1 Direct											
13.2 Reinsurance assumed											
13.3 Reinsurance ceded											1
13.4 Net (Line 11 + Line 12)											
14. Advance											
15. Line 13.4 - Line 14											
16. Collected during year:											
16.1 Direct	134,512,088		132,221,517	····		2 200 574	 	ļ	 		+
16.2 Reinsurance assumed	134,312,088		132,221,51/			2,290,571					+
16.4 Net	134 . 512 . 088		132,221,517			2,290,571	·		†		†
17. Line 15 + Line 16.4	134,512,000		132,221,517			2,290,571					1
18. Prior year (uncollected + deferred and accrued -			102,221,011			,200,011					
Renewal premiums and considerations:											
19.1 Direct	134 .512 .088					2,290,571			<u> </u>		+
19.2 Reinsurance assumed	134,312,000										+
19.4 Net (Line 17 - Line 18)	134.512.088		132,221,517			2,290,571					1
TOTAL	,,300		,==.,								1
Total premiums and annuity considerations: 20.1 Direct											
20.1 Direct	134 . 512 . 088		132.221.517			2.290.571	1		†	•	1
20.3 Reinsurance ceded						2,200,011					1
20.4 Net (Lines 9.4 + 10.4 + 19.4)	134,512,088		132,221,517			2,290,571					

10

EXHIBIT 1 - PART 2 - DIVIDENDS AND COUPONS APPLIED, REINSURANCE COMMISSIONS AND EXPENSE ALLOWANCES AND COMMISSIONS INCURRED (Direct Business Only)

	1	2	Ordi		SIONS IN	Gro	·		Accident and Health		11
			3	4	Credit Life	6	7	8	9 Credit	10	Aggregate of All Othe
	Total	Industrial Life	Life Insurance	Individual Annuities	(Group and Individual)	Life Insurance	Annuities	Group	(Group and Individual)	Other	Lines of Business
DIVIDENDS AND COUPONS APPLIED (included in Part 1)											
21. To pay renewal premiums											
22. All other											
REINSURANCE COMMISSIONS AND EXPENSE ALLOWANCES INCURRED											
23. First year (other than single):											
23.1 Reinsurance ceded											
23.2 Reinsurance assumed											
23.3 Net ceded less assumed											
24. Single:											
24.1 Reinsurance ceded											
24.2 Reinsurance assumed											
24.3 Net ceded less assumed											
25. Renewal:											
25.1 Reinsurance ceded											
25.2 Reinsurance assumed	13,445,923		13,216,916			229,006					
25.3 Net ceded less assumed	(13,445,923)		(13,216,916)			(229,006)					
26. Totals:	(- / - / - /		(1, 1, 1, 1, 1, 1, 1, 1, 1, 1, 1, 1, 1,			(- / /					
26.1 Reinsurance ceded (Page											
6, Line 6)											
26.2 Reinsurance assumed (Page 6, Line 22)	13,445,923		13,216,916			229,006					
26.3 Net ceded less assumed	(13,445,923)		(13,216,916)			(229,006)					
COMMISSIONS INCURRED (direct business only)	(10,440,320).		(13,210,910)			(229,000)					
27. First year (other than single)											
28. Single											
29. Renewal											
30. Deposit-type contract funds											
31. Totals (to agree with Page 6, Line 21)											

EXHIBIT 2 - GENERAL EXPENSES

		Insur		5	6	
	1	Accident a	and Health	4		
	Life	2 Cost Containment	3 All Other	All Other Lines of Business	Investment	Total
1. Rent						
Salaries and wages						
3.11 Contributions for benefit plans for employees						
3.22 Payments to agents under non-funded benefit plans						
3.31 Other employee welfare						
3.32 Other agent welfare						
4.1 Legal fees and expenses						
4.2 Medical examination fees						
4.3 Inspection report fees						
4.4 Fees of public accountants and consulting actuaries						25,000
4.5 Expense of investigation and settlement of policy claims						
5.1 Traveling expenses						
5.2 Advertising						
5.3 Postage, express, telegraph and telephone						
5.4 Printing and stationery	1,823					1,823
5.5 Cost or depreciation of furniture and equipment						
5.6 Rental of equipment						
5.7 Cost or depreciation of EDP equipment and software						
6.2 Bureau and association fees						
6.3 Insurance, except on real estate						
6.5 Collection and bank service charges	4,597					4,597
6.6 Sundry general expenses						
6.7 Group service and administration fees	100,000					100,000
6.8 Reimbursements by uninsured plans						
7.2 Agents' balances charged off (less						
7.3 Agency conferences other than local meetings						
9.1 Real estate expenses						
9.2 Investment expenses not included elsewhere					198.151	198.151
9.3 Aggregate write-ins for expenses.	2,513					2,513
10. General expenses incurred					198, 151	(a)332,083
General expenses incurred General expenses unpaid December 31, prior year	25 000				190, 131	(a)25,000
12. General expenses unpaid December 31, prior year	25,000					25,000
13. Amounts receivable relating to uninsured plans, prior year						
14. Amounts receivable relating to uninsured plans, prior year						
vear						
15. General expenses paid during year (Lines 10+11-12-	133,932				198, 151	332,083
13+14)	100,002				.55,101	332,000
DETAILS OF WRITE-INS						
00.001.	2,513					2,513
09.302.						
09.303.						
09.398. Summary of remaining write-ins for Line 9.3 from overflow page						
09.399. Totals (Lines 09.301 through 09.303 + 09.398) (Line 9.3	·····		•			
above)	2,513					2,513
a) Includes management fees of \$100,000 to	affiliates and \$		to non-affiliates			_,,,,,

EXHIBIT 3 - TAXES, LICENSES AND FEES (EXCLUDING FEDERAL INCOME TAXES)

			<u>, </u>		
		Insurance		4	5
	1	2	3		
			All Other Lines of		
	Life	Accident and Health	Business	Investment	Total
Real estate taxes					
State insurance department licenses and fees	100				100
State taxes on premiums					
Other state taxes, incl. \$					
for employee benefits					
U.S. Social Security taxes					
6. All other taxes					
Taxes, licenses and fees incurred	100				100
8. Taxes, licenses and fees unpaid December 31, prior year					
Taxes, licenses and fees unpaid December 31, current year					
10. Taxes, licenses and fees paid during year (Lines 7 + 8 - 9)	100				100

EXHIBIT 4 - DIVIDENDS OR REFUNDS

		1 Life	2 Accident and Health
1	Applied to pay renewal premiums	Lile	Accident and Health
2	Applied to pay renewal premiums		
3	Applied to shorter the endownient or premium-paying period		
4	Applied to provide paid-up annulties		
5			
6	Total Lines 1 through 4		
7	Fattern despecit		
'	Left on deposit Aggregate write-ins for dividend or refund options Total Lines 5 through 8 Amount due and unpaid Provision for dividends or refunds payable in the following calendar y ar		
9	Aggregate witherns for dividend of retain options		
10	Amount due and unpaid		
11	Provision for dividends or refunds payable in the following calendary lar		
12.	Terminal dividends		
13.	Provision for deferred dividend contracts		
14.	Amount provisionally held for deferred dividend contracts not included in Line 13		
15.	Total Lines 10 through 14		
16.	Total from prior year		
17.	Total dividends or refunds (Lines 9 + 15 - 16)		
	S OF WRITE-INS		
0801.			
0802.			
0803.			
0898.	Summary of remaining write-ins for Line 8 from overflow page		
0899.	Totals (Line 0801 through 0803 + 0898) (Line 8 above)		

EXHIBIT 5 - AGGREGATE RESERVE FOR LIFE CONTRACTS

	/		. • – –	<u> </u>	<u> </u>
1	2	3	4	5	6
				0 "	
Valuation Standard	Total	Industrial	Ordinary	Credit (Group and Individual)	Group
LIFE INSURANCE		aactiiai	1	(Group and marriadal)	0.0up
0100001. 80 CSO 4.0% CRVM 2006	39,376				10 570 011
0100002. 2001 CSO 4.0% CRVM 2000-2012. 0100003. 2001 CSO 3.5% CRVM 2013-2014					12,579,011 2,540,081
0199997 Totals (Gross)	755,379,316		740,260,225		15,119,092
0199998 Reinsurance ceded					
0199999 Totals (Net)	755,379,316		740,260,225		15,119,092
ANNUITIES (excluding supplementary contracts with life contingencies):					
0299997 Totals (Gross)		XXX		XXX	
0299998 Reinsurance ceded		XXX		XXX	
0299999 Totals (Net)		XXX		XXX	
SUPPLEMENTARY CONTRACTS WITH LIFE					
CONTINGENCIES: 0399997 Totals (Gross)					
0399998 Reinsurance ceded					
0399999 Totals (Net)					
ACCIDENTAL DEATH BENEFITS:					
0499997 Totals (Gross)					
0499998 Reinsurance ceded 0499999 Totals (Net)					
DISABILITY-ACTIVE LIVES:					
0599997 Totals (Gross)					
0599998 Reinsurance ceded					
0599999 Totals (Net)					
DISABILITY-DISABLED LIVES:					
0699997 Totals (Gross)					
0699999 Totals (Net)					
MISCELLANEOUS RESERVES					
0700001. DEFICIENCY	28,047,336				493,034
0700007 Totals (Gross)	28,047,336				493,034
0799997 Totals (Gross) 0799998 Reinsurance ceded	20,041,330				490,004
	00 047 000		27,554,302		493,034
0799999 Totals (Net)	28,047,336 783,426,653		21,004,002		



EXHIBIT 5 - INTERROGATORIES

	Has the reporting entity ever issued both participating and non-participating contracts?	Yes []	No	[X]
2	If not, state which kind is issued:				
	The Company reinsurers non-participating policies.	٧ ٢	,	M.	r v 1
	Does the reporting entity at present issue both participating and non-participating contracts?	Yes [J	IVO	[X]
_	If not, state which kind is issued: The Company reinsurers non-participating policies.				
	Does the reporting entity at present issue or have in force contracts that contain non-guaranteed elements?	Yes [1	No	[X]
	If so, attach a statement that contains the determination procedures, answers to the interrogatories and an actuarial opinion	168 [J	INO	[\]
	as described in the instructions.				
	Has the reporting entity any assessment or stipulated premium contracts in force?	Yes []	No	[X]
	If so, state:				
1	Amount of insurance: \$\$				
2	Amount of reserve:				
3	Basis of reserve:				
1	Basis of regular assessments:				
5	Basis of special assessments:				
6	Assessments collected during the year:				
	If the contract loan interest rate guaranteed in any one or more of its currently issued contracts is less than 5%, not in advance, state the contract loan rate guarantees on any such contracts:				
	Does the reporting entity hold reserves for any annuity contracts that are less than the reserves that would be held on a standard basis?	Yes []	No	[X]
1	If so, state the amount of reserve on such contracts on the basis actually held:\$.				
2	That would have been held (on an exact or approximate basis) using the actual ages of the annuitants; the interest rate(s) used in 6.1; and the same mortality basis used by the reporting entity for the valuation of comparable annuity benefits issued to standard lives. If the reporting entity has no comparable annuity benefits for standard lives to be valued, the				
	mortality basis shall be the table most recently approved by the state of domicile for valuing individual annuity benefits:\$				
	Does the reporting entity have any Synthetic GIC contracts or agreements in effect as of December 31 of the current year?	1 20V	1	No	r v 1
	If yes, state the total dollar amount of assets covered by these contracts or agreements: \$\text{Signature} = \text{The total dollar amount of assets covered by these contracts or agreements: \$\text{Signature} = \text{Signature} = Si				
	Specify the basis (fair value, amortized cost, etc.) for determining the amount				
	State the amount of reserves established for this business: \$\\$\\$				
	Identify where the reserves are reported in the blank				
	Does the reporting entity have any Contingent Deferred Annuity contracts or agreements in effect as of December 31 of the current year?	Yes []	No	[X]
	If yes, state the total dollar amount of account value covered by these contracts or agreements:\$				
	State the amount of reserves established for this business:				
3	Identify where the reserves are reported in the blank:				
	Does the reporting entity have any Guaranteed Lifetime Income Benefit contracts, agreements or riders in effect as of December 31 of the current year?	Yes [1	No	[X]
	If yes, state the total dollar amount of any account value associated with these contracts, agreements or riders:\$				
	State the amount of reserves established for this business:				
	Identify where the reserves are reported in the blank:				

EXHIBIT 5A - CHANGES IN BASES OF VALUATION DURING THE YEAR

1	Valuatio	n Basis	4		
	2	3	Increase in Actuarial Reserve Due to		
Description of Valuation Class	Changed From	Changed To	Change		
LIFE CONTRACTS (Including supplementary contracts set upon a basis other than that used to determine benefits) (Exhibit 5)					
0199999 Subtotal (Page 7, Line 6)	XXX	XXX			
ACCIDENT AND HEALTH CONTRACTS (Exhibit 6)					
0299999 Subtotal	XXX	XXX			
DEPOSIT-TYPE CONTRACTS (Exhibit 7)					
			-		
0399999 Subtotal	XXX	XXX			

Exhibit 6 - Agg. Res. for A&H Contracts NONE

Exhibit 7 - Deposit Type Contracts

NONE

Exhibit 8 - Part 1

EXHIBIT 8 - CLAIMS FOR LIFE AND ACCIDENT AND HEALTH CONTRACTS

PART 2 - Incurred During the Year											
	1	2		Ordinary		6	Gro	oup		Accident and Health	
			3	4	5	7 [7	8	9	10	11
	Total	Industrial Life (a)	Life Insurance (b)	Individual Annuities	Supplementary Contracts	Credit Life (Group and Individual)	Life Insurance (c)	Annuities	Group	Credit (Group and Individual)	Other
 Settlements during the year: 											
1.1 Direct											
1.2 Reinsurance assumed	63,298,831		63,048,831				250,000				
1.3 Reinsurance ceded											
1.4 Net	(d)63,298,831		63,048,831				250,000				
Liability December 31, current year from Part 1: 2.1 Direct											
2.2 Reinsurance assumed											
2.3 Reinsurance ceded											
2.4 Net											
Amounts recoverable from reinsurers December 31, current year											
Liability December 31, prior year: 4.1 Direct											
4.2 Reinsurance assumed											
4.3 Reinsurance ceded											
4.4 Net											
Amounts recoverable from reinsurers December 31, prior year											
6. Incurred benefits:											
6.1 Direct											
6.2 Reinsurance assumed	63,298,831		63,048,831				250,000				
6.3 Reinsurance ceded	, , , , , , , , , , , , , , , , , , , ,										
6.4 Net	63,298,831		63,048,831				250,000				

(a) Including matured endowments (but not guaranteed annual pure endowments) amounting t	to \$	in Line 1.1, \$	in Line 1.4.
	\$	in Line 6.1 and \$	in Line 6.4.
(b) Including matured endowments (but not guaranteed annual pure endowments) amounting to	to \$	in Line 1.1, \$	in Line 1.4.
	\$	in Line 6.1 and \$	in Line 6.4.
(c) Including matured endowments (but not guaranteed annual pure endowments) amounting t	to \$	in Line 1.1, \$	in Line 1.4.
	\$	in Line 6.1 and \$	in Line 6.4.

(d) Includes \$ ______premiums waived under total and permanent disability benefits.

EXHIBIT OF NONADMITTED ASSETS

		JIVIII I ED AS	2	3
		Current Year Total Nonadmitted Assets	Prior Year Total Nonadmitted Assets	Change in Total Nonadmitted Assets (Col. 2 - Col. 1)
1	Bonds (Schedule D)	Trondamica / issois	11011001111110011	(00.12 00.1.1)
1	Stocks (Schedule D):			
	2.1 Preferred stocks			
	2.2 Common stocks			
3.	Mortgage loans on real estate (Schedule B):			
0.	3.1 First liens			
	3.2 Other than first liens			
4.	Real estate (Schedule A):			
	4.1 Properties occupied by the company			
	4.2 Properties held for the production of income			
	4.3 Properties held for sale			
5.	Cash (Schedule E-Part 1), cash equivalents (Schedule E-Part 2) and			
	short-term investments (Schedule DA)			
6.	Contract loans			
	Derivatives (Schedule DB)			
İ	Other invested assets (Schedule BA)			
İ	Receivables for securities			
i	Securities lending reinvested collateral assets (Schedule DL)	i		
İ	Aggregate write-ins for invested assets			
İ	Subtotals, cash and invested assets (Lines 1 to 11)			
	Title plants (for Title insurers only)			
	Investment income due and accrued			
İ	Premiums and considerations:			
	15.1 Uncollected premiums and agents' balances in the course of collection			
	Deferred premiums, agents' balances and installments booker but eren d and not yet due	NE		
	15.3 Accrued retrospective premiums and contracts subject to recommendation	\		
16.	Reinsurance:			
	16.1 Amounts recoverable from reinsurers			
	16.2 Funds held by or deposited with reinsured companies			
	16.3 Other amounts receivable under reinsurance contracts			
	Amounts receivable relating to uninsured plans			
İ	Current federal and foreign income tax recoverable and interest thereon			
1	Net deferred tax asset			
İ	Guaranty funds receivable or on deposit			
İ	Electronic data processing equipment and software			
	Furniture and equipment, including health care delivery assets			
İ	Net adjustment in assets and liabilities due to foreign exchange rates			
	Receivables from parent, subsidiaries and affiliates			1
İ	Health care and other amounts receivable.			<u> </u>
	Aggregate write-ins for other-than-invested assets			
	Total assets excluding Separate Accounts, Segregated Accounts and Protected Cell Accounts (Lines 12 to 25)			
1	From Separate Accounts, Segregated Accounts and Protected Cell Accounts			
	Total (Lines 26 and 27)			
	LS OF WRITE-INS			
1102.				-
1103.				
1198.	Summary of remaining write-ins for Line 11 from overflow page		-	-
1199.	Totals (Lines 1101 through 1103 plus 1198) (Line 11 above)			
2501.				
2502.				
2503.				ļ
	Summary of remaining write-ins for Line 25 from overflow page			
2599	Totals (Lines 2501 through 2503 plus 2598) (Line 25 above)			

Summary of Significant Accounting Policies and Going Concern

A. Basis of presentation

Under the certificate of authority granted as a limited purpose subsidiary company by the State of Iowa, the Company prepares its statutory basis financial statements in accordance with accounting practices prescribed or permitted by the lowa Insurance Division. Prescribed statutory accounting practices include state laws, regulations and general administrative rules. Permitted practices encompass all accounting practices not so prescribed. The Company utilized a prescribed practice that allows a limited purpose subsidiary company domiciled in lowa to carry an irrevocable standby letter of credit as an admitted asset.

(5) NAIC SAP (3-4=5)	XXX	XXX	XXX	\$ (419,828,508)	\$ (362,908,508)
(4) State Prescribed Practices that increase/(decrease) NAIC SAP: Irrevocable standby letters of credit	00	3	34	\$583,347,288	\$558,037,294
SURPLUS (3) Company state basis (Page 3, Line 38, Columns 1 & 2)	XXX	XXX	XXX	\$163,518,780	\$195,128,786
(2) NAIC SAP	XXX	XXX	XXX	\$(56,975,732)	\$(56,244,128)
NET INCOME (1) Company state basis (Page 4, Line 35, Columns 1 & 2)	XXX	XXX	XXX	\$(56,975,732)	\$(56,244,128)
NET INCOME	SSAP#	F/S <u>Page</u>	F/S <u>Line #</u>	<u>2016</u>	<u>2015</u>

- The preparation of financial statements in conformity with the practices prescribed and permitted by the State of lowa requires management to make estimates and assumptions that affect the reported amounts of assets and liabilities. It also requires disclosures of contingent assets and liabilities at the date of the financial statements and the reported amount of revenue and expenses during the period. Actual results could differ from those estimates.
- The Company uses the following accounting policies:
 - Short-term investments are stated at amortized cost.
 - 2 Bonds are backed by other loans are stated at amortized cost using the interest method.
 - 3. The Company has no common stocks.
 - The Company has no preferred stocks.
 - The Company has no mortgage loans.
 - 6. Loan-backed bonds, CMO's and other structured securities are stated at amortized cost using the interest method including anticipated prepayments.
 - The Company has no investments in subsidiary, controlled, or affiliated companies
 - The Company has no ownership interest in joint ventures, partnerships, or limited liability companies.
 - The Company has no derivative instruments.
 - 10 The Company does not need to perform a premium deficiency calculation.
 - The Company holds no A & H contracts.
 - The Company has not modified its capitalization policy from prior period.
 - The Company has no estimated pharmaceutical rebate receivable
- After evaluating the Company's ability to continue as a going concern, management was not aware of any conditions or events which raised substantial doubts concerning the Company's ability to continue as a going concern as of the filing of this statement.

Accounting Changes and Corrections of Errors

A. The Company had no changes in accounting principles or corrections of errors during 2016.

Business Combinations and Goodwill

- The Company was not subject to any business combinations in 2016.
- The Company does not carry any goodwill resulting from a statutory merger. The Company does not have goodwill resulting from assumption reinsurance. C.
- The Company did not recognize an impairment loss on the transactions described above.

Discontinued Operations

The Company does not have any amounts related to Discontinued Operations.

Investments

- The Company does not hold any mortgage loans.
- В. The Company is not a creditor for any restructured debt.
- The Company has no reverse mortgages.
- D. Loan-backed Securities
 - The Company obtains its prepayment assumptions on loan-backed securities from market observable sources and internal prepayment models.
 - 2 The Company has no loan-backed securities with a recognized other than temporary impairment to be disclosed in aggregate as of December 31,
 - There were no loan-backed securities with a recognized other than temporary impairment as of December 31, 2016. 3.
 - The following summarizes the aggregate unrealized losses and fair values of loan-backed securities with unrealized losses segregated by those loan-backed securities that have been at an unrealized loss position for less than twelve months and those in an unrealized loss position for greater than twelve months.

a.	The aggregate amount of unrealized losses:	1. 2.	Less than 12 Months 12 Months or Longer	\$ \$(5,531)
b.	The aggregate related fair value of securities with unrealized losses:	1.	Less than 12 Months	*

Not applicable

- E. The Company has no repurchase agreements.
- The Company has no real estate investments.
- The Company has no investments in low-income housing tax credits. The Company has no restricted assets. G.
- Η.
- The Company has no working capital finance investments
- The Company has no offsetting and netting of assets or liabilities
- The Company has no structured notes The Company has no 5* securities.

Joint Ventures, Partnerships and Limited Liability Companies

- The Company has no investments in Joint Ventures, Partnerships, or Limited Liability Companies that exceed 10% of its admitted assets.
- The Company did not recognize any impairment write down for its investments in Joint Ventures, Partnerships and Limited Liability Companies during the statement periods.

Investment Income

There was no due and accrued income excluded from investment income for 2016.

Derivative Instruments

1.

2.

Carry backs.

Threshold.

Below)

(b)

The Company has no derivative instruments.

Income Taxes

The components of the net deferred tax asset(liability) at December 31, are as follows:

iponem	s of the fiel deferred tax asset(liability) at December 31, are as follows.			
			12/31/2016	
		(1)	(2)	(3)
		Ordinary	Capital	(Col 1+2) Total
(a) (b)	Gross Deferred Tax Assets Statutory Valuation Allowance Adjustments			\$13,027,498 \$12,990,538
(c) (d)	Adjusted Gross Deferred Tax Assets (1a - 1b) Deferred Tax Assets Non-admitted		\$ \$	\$36,960 \$
(e) (f)	Subtotal Net Admitted Deferred Tax Asset (1c -1d) Deferred Tax Liabilities		\$ \$	
(g)	Net Admitted Deferred Tax Asset/(Net Deferred Tax Liability) (1e - 1f)	\$	\$	\$
		(1)	12/31/2015 (2)	(3)
				(Col 1+2)
		Ordinary	Capital	Total
(a) (b) (c)	Gross Deferred Tax Assets Statutory Valuation Allowance Adjustments Adjusted Gross Deferred Tax Assets	\$21,244,397 \$21,184,185	\$ \$	\$21,244,397 \$21,184,185
(d) (e)	(1a - 1b) Deferred Tax Assets Non-admitted Subtotal Net Admitted Deferred Tax Asset			\$60,212 \$
(f) (g)	(1c -1d) Deferred Tax Liabilities Net Admitted Deferred Tax Asset/(Net Deferred Tax Liability)			\$
(9)	(1e - 1f)	\$	\$	\$
			Change	
		(7)	(8)	(9)
		(Col 1-4) Ordinary	(Col 2-5) Capital	(Col 7+8) Total
(a) (b) (c)	Gross Deferred Tax Assets Statutory Valuation Allowance Adjustments Adjusted Gross Deferred Tax Assets	\$(8,216,899) \$(8,193,647)		\$(8,216,899) \$(8,193,647)
(d) (e)	(1a - 1b) Deferred Tax Assets Non-admitted Subtotal Net Admitted Deferred Tax Asset			\$(23,252) \$
(f) (g)	(1c -1d) Deferred Tax Liabilities Net Admitted Deferred Tax Asset/(Net Deferred Tax Liability)	\$(23,252) \$(23,252)	\$ \$	\$(23,252) \$(23,252)
(9)	(1e - 1f)	\$	\$	\$
			12/31/2016	_
		(1)	(2)	(3)
Adm	ission Calculation Components SSAP No. 101	Ordinary	Capital	(Col 1+2) Total
(a)	Federal Income Taxes Paid In Prior Years Recoverable Through Loss	\$	\$	\$

... \$...

XXX

XXX

.... \$.....

\$.....24,527,817

Adjusted Gross Deferred Tax Assets Expected To Be Realized (Excluding The Amount Of Deferred Tax Assets From 2(a) above) After

Application of the Threshold Limitation. (The Lesser of 2(b)1 and 2(b)2

Following the Balance Sheet Date.

Adjusted Gross Deferred Tax Assets Expected to be Realized

Adjusted Gross Deferred Tax Assets Allowed per Limitation

	(c)	Deferred Deferred	Gross Deferred Tax Assets (Excluding The Amount Of Tax Assets From 2(a) and 2(b) above) Offset by Gross Tax Liabilities.	\$	36,960	\$		\$	36,960
	(d)	101.	Tax Assets Admitted as the result of application of SSAP No.	Φ.	20.000	•		Φ.	20,000
		Total	(2(a) + 2(b) + 2(c))	\$	36,960			\$	36,960
				(4)		12/31/201 (5)	15		(6)
				Ordinary	,	Capital			(Col 4+5) Total
	(a)		ncome Taxes Paid In Prior Years Recoverable Through Loss					_	
	(b)		Gross Deferred Tax Assets Expected To Be Realized	\$		\$		\$	
			ng The Amount Of Deferred Tax Assets From 2(a) above) After on of the Threshold Limitation. (The Lesser of 2(b)1 and 2(b)2	\$		\$		¢	
		1. Ád	justed Gross Deferred Tax Assets Expected to be Realized llowing the Balance Sheet Date.	\$				*******	
		2. Ad	justed Gross Deferred Tax Assets Allowed per Limitation reshold.	XXX		XXX			29,269,318
	(c)	Deferred	Gross Deferred Tax Assets (Excluding The Amount Of Tax Assets From 2(a) and 2(b) above) Offset by Gross						
	(d)	Deferred	Tax Liabilities. Tax Assets Admitted as the result of application of SSAP No.	\$	60,212	\$		\$	60,212
		101. Total	(2(a) + 2(b) + 2(c))	\$	60,212	\$		\$	60,212
				(7)		Change (8)			(9)
				(Col 1-4))	(Col 2-5)	,		(Col 7+8)
				Ordinary		Capital	, I		Total
	(a)	Carry bad		\$		\$		\$	
	(b)	(Excludin	Gross Deferred Tax Assets Expected To Be Realized ig The Amount Of Deferred Tax Assets From 2(a) above) After						
		Below)	on of the Threshold Limitation. (The Lesser of 2(b)1 and 2(b)2 justed Gross Deferred Tax Assets Expected to be Realized	\$		\$		\$	
		Fo	llowing the Balance Sheet Date. justed Gross Deferred Tax Assets Expected to be Realized	\$		\$		\$	
	(c)	Th	reshold. Gross Deferred Tax Assets (Excluding The Amount Of	XXX		XXX		\$	(4,741,501)
		Deferred	Tax Assets From 2(a) and 2(b) above) Offset by Gross Tax Liabilities.	\$(2	23,252)	\$		\$	(23,252)
	(d)	101.	Tax Assets Admitted as the result of application of SSAP No.	Φ //)	Φ.		•	(02.050)
3.		Total	(2(a) + 2(b) + 2(c))	2016	23,252)	2015		Φ	(23,252)
0.	(a)	Ratio Per	rcentage Used To Determine Recovery Period And Threshold	2010	. 861%	2010	992%		
	(b)	Limitation	n Amount. Of Adjusted Capital And Surplus Used To Determine Recovery	\$ 163,5	18.780	\$195,1	28.786		
		Period A	nd Threshold Limitation In 2(b) 2 Above.						
4.						(1)	2/31/2016)	(2)
						Ordinary			Capital
	Impa (a)		Planning Strategies ation Of Adjusted Gross Deferred Tax Assets And Net Admitte	d Deferred Tax		Ordinary			Сирни
	(-)	Assets 1. Adjust	s, By Tax Character As A Percentage. ted Gross DTAs Amount From Note 9A1(c)			36,	,960		
		Tax Pla	ntage Of Adjusted Gross DTAs By Tax Character Attributable Tanning Strategies	To The Impact Of					
		Perce	dmitted Adjusted Gross DTAs Amount From Note 9A1(e) ntage Of Net Admitted Adjusted Gross DTAs By Tax Character Of The Impact Of Tax Planning Strategies	Admitted					
						(3)	2/31/2015	5	(4)
						(0)			(4)
						Ordinary			Capital
	(a)	Perce	ted Gross DTAs Amount From Note 9A1(c) ntage Of Adjusted Gross DTAs By Tax Character Attributable 1	Γο The Impact Of		60, 0	.212 .0%		
		 Net A Perce 	anning Strategies dmitted Adjusted Gross DTAs Amount From Note 9A1(e) ntage Of Net Admitted Adjusted Gross DTAs By Tax Character Of The Impact Of Tax Planning Strategies	⁻ Admitted					
							Change	_	
						(5)		_	(6)
						(Col 1-3) Ordinary			(Col 2-4) Capital
	(a)		ted Gross DTAs Amount From Note 9A1(c) ntage Of Adjusted Gross DTAs By Tax Character Attributable 1	To The Impact Of		(23,2	252) .0%		
			•	•					

			3. N 4. P	ax Planning Strategies let Admitted Adjusted Gross DTAs Amount From Note 9A1(e) ercentage Of Net Admitted Adjusted Gross DTAs By Tax Chara ause Of The Impact Of Tax Planning Strategies	acter Admitted		(23,252)	
		(b)	Does	s the Company's tax-planning strategy include the use of reinsu	ırance?	Yes	No	X
3.	Regardin	a defe	erred ta	ax liabilities that are not recognized:				
	1.	_	t appli	-				
) .	Current in	ncome	taxes	incurred consist of the following major components:				
					(1)	(2)	(3)
					12/31	1/2016	12/31/2015	(Col 1-2) Change
	1.	Curr	ent Inc	come Tax				
		(a)	Fede					\$(1,225,541)
		(b) (c)	Fore Sub	ign total		43,296,358)	\$(42,070,817)	
		(d) (e)		eral income tax on net capital gains cation of capital loss carry-forwards	\$	301,193		\$360,929
		(f) (g)	Othe		\$		\$	
	2.	,		ax Assets:	Ψ(12,000,100)	ψ(12,100,000)	ţ(001,012)
		(a)	Ordii					
		(-)	(1)	Discounting of unpaid losses	\$		\$	\$
			(2)	Unearned premium reserve	\$		\$	\$
			(3) (4)	Policyholder reserves Investments			\$21,173,569 \$	\$(8,146,071) \$
			(5) (6)	Deferred acquisition costs Policyholder dividends accrual			\$70,828 \$	\$(70,828) \$
			(7)	Fixed assets	\$		\$	\$
			(8) (9)	Compensation and benefits accrual Pension accrual	\$			\$
				Receivables – non-admitted Net operating loss carry-forward				\$ \$
				Tax credit carry-forward	\$		\$	\$ \$
			(10)	(99)				\$(8,216,899)
		(b)		utory valuation allowance adjustment -admitted				\$(8,193,647) \$
		(d)	Adm	itted ordinary deferred tax assets (2a99 - 2b - 2c)	\$	36,960	\$ 60,212	\$(23,252)
		(e)	Capi	ital:				
			(1)	Investments				\$
			(2) (3)	Net capital loss carry-forward Real estate	\$		\$	\$ \$
			(4)	Other (including items <5% of total capital tax assets) (99) Subtotal				\$ \$
		(f) (g)		utory valuation allowance adjustment -admitted				\$ \$
		(h)	Adm	itted capital deferred tax assets (2e99 - 2f - 2g)	\$		\$	\$
		(i)	Adm	itted deferred tax assets (2d + 2h)	\$	36,960	\$ 60,212	\$(23,252)
	3.	Defe	erred T	ax Liabilities:				
		(a)	Ordi	nary				
			(1)	Investments				\$(23,252)
			(2) (3)	Fixed assets Deferred and uncollected premium				\$ \$
			(4) (5)	Policyholder reserves Other (including items<5% of total ordinary tax liabilities)	:		:	\$ \$
			(-)	(99) Subtotal				\$(23,252)
		(b)	Capi	tal:				
			(1)	Investments	,		*	\$ \$
			(2) (3)	Real estate Other (including items <5% of total capital tax liabilities)	\$		\$	\$
				(99) Subtotal	·		\$	•
		(c)		erred tax liabilities (3a99 + 3b99)				\$(23,252)
	4.	Net	deferre	ed tax assets/liabilities (2i - 3c)	\$		\$	\$

The provision for federal and foreign income taxes incurred is different from that which would be obtained by applying the statutory Federal income tax rate to income before income taxes. The significant items causing this difference are as follows:

	12/31/2016	Effective Tax Rate
Provision computed at statutory rate	(34,794,039)	35.0%
IMR amortization	(7,478)	0.0%
Accrual adjustments prior year	-	0.0%
Change in non-admitted assets	-	0.0%
Change in statutory valuation allowance	(8,193,648)	8.2%
Other	- 1	0.0%
Total	(42,995,165)	43.2%
Federal and Foreign income tax incurred	(42,995,165)	43.2%
Change in net deferred income taxes	-	0.0%
Total statutory income taxes	(42,995,165)	43.2%

- E. Operating Loss and Tax Credit Carry-forwards and Protective Tax Deposits
 - At December 31, 2016, the Company did not have any unused operating loss or tax credit carry-forwards available to offset against future taxable income.
 - 2. The following are income taxes incurred in the current and prior years that will be available for recoupment in the event of a future operations loss:

Year	Amount
2016	\$0
2015	\$0
2014	\$0

- 3. The Company did not have any protective tax deposits under Section 6603 of the Internal Revenue Code.
- F. Consolidated Federal Income Tax Return
 - 1. The Company's Federal Income Tax return is consolidated with the following entities for the current year:

Midland National Life Insurance Company, MNL Reinsurance Company

- 2. The method of federal income tax allocation is subject to a written agreement. Allocation is based upon separate return calculations with credit applied for losses as appropriate. The Company has the enforceable right to recoup prior year payments in the event of future losses.
- G. Federal or Foreign Federal Income Tax Loss Contingencies
 - 1. The Company does not have any tax loss contingencies for which it is reasonably possible that the total liability will significantly increase within twelve months of the reporting date.

10. Information Concerning Parent, Subsidiaries and Affiliates

- A., B., C. No transactions were entered into by the Company or any affiliated insurer with any affiliate other than what is reflected on Schedule Y Part 2 of this statement. The transactions exclude any non-insurance transaction that involves less than 1/2 of 1% of the total assets of Midland National Life insurance Company, which is the largest affiliated insurer, and cost allocation transactions that are based on generally accepted accounting principles.
- D. Amounts due/to from related parties at December 31, 2016 are presented on Page 2, Line 23 and Page 3, Line 24.04 of this statement. The terms of the settlement require that these amounts be settled within 90 days.
- E. The Company is not a party to any guarantee or undertaking for the benefit of an affiliate, which results in a material contingent exposure of the Company or any affiliated insurer's assets or liabilities.
- F. The following describes the management or service contracts and all cost sharing arrangements involving the Company or any affiliated insurer with any affiliate during 2016.
 - 1. The Company received management and administrative services from its parent, Midland National Life Insurance Company. Under the terms of the agreement, Midland National Life Insurance Company provides the Company with general management and administrative services, which include regulatory reporting, compliance services, legal, accounting, financial reporting, tax reporting and other services as may be required.
 - 2. The Company received investment management services from Guggenheim Partners Investment Management, LLC, in return for which the Company paid a fee.
- G. The Company's outstanding shares are 100% owned by Midland National Life Insurance Company which is in turn 100% owned by Sammons Financial Group, Inc., which is in turn 100% owned by Consolidated Investment Services, Inc. (CISI), which is in turn 100% owned by SEI, which is in turn 100% owned by Sammons Enterprises, Inc. ESOT. More detailed information concerning the domiciliary of the above corporations and other affiliated corporations of the Company are reflected on the organizational chart of Schedule Y Part 1 of this statement.
- H. The Company does not own shares, either directly or indirectly via a downstream subsidiary, controlled or affiliated company, of an upstream intermediate or ultimate parent.
- I. The Company does not hold a Subsidiary, Controlled or Affiliated Company that exceeds 10% of admitted assets of the insurer.
- J. The Company did not recognize an impairment write-down for investment in Subsidiary, Controlled, or Affiliated Companies in 2016.
- K. The Company has no investment in a foreign subsidiary.
- L. The Company does not hold any investments in a downstream noninsurance holding company.
- M., N.. The Company has no SCA investments as of December 31, 2016.

11. Debt

- A. The Company has no capital note obligations, no outstanding liabilities for borrowed money, and no reverse repurchase agreements.
- B. The Company does not hold any agreements with Federal Home Loan Bank (FHLB).

12. Retirement Plans, Deferred Compensation, Post Employment Benefits and Compensated Balances and Other Postretirement Benefit Plans

A. The Company has no deferred benefit plans, no deferred compensation plans, no post-retirement benefit plans, no compensated balances, no other postretirement benefit plans, and no impact from the Medicare Modernization Act on Postretirement Benefits. The Company has no employees.

13. Capital and Surplus and Shareholder's Dividend Restrictions

- 1. The Company has 100,000 shares authorized, issued, and outstanding.
- 2. The Company has no preferred stock outstanding.
- Dividends to shareholders may be paid, provided such dividends do not decrease the paid-in capital and surplus below the minimum amount designated by the Commissioner or reduce the Company's RBC to a level below that required by lowa Regulation 191-99.
- 4. The Company has never paid dividends, either ordinary or extraordinary.

- 5. Within the limitations of (3) above, there are no restrictions placed on the portion of the Company's profits that may be paid as ordinary dividends to its
- 6 The unassigned surplus of \$(422,328,508) is unrestricted and held for the benefit of the Company's stockholder.
- The Company has no unpaid advances to surplus.
- The Company holds no stock, including stock of affiliated companies, for special purposes such as conversion of preferred stock and employee stock 8.
- 9 The Company has a special surplus fund balance of \$583,347,288 which is due to Irrevocable Standby Letters of Credit.
- The unassigned funds (surplus) has not been increased or decreased by unrealized gains or losses since they are zero. 10.
- The Company has no surplus debentures outstanding.
- 13. The Company has never been involved in quasi-reorganization.

14. Contingencies

- At December 31, 2016, the Company had no outstanding capital commitments to limited partnerships.
- B.
- The Company has no assessments that may materially affect the Company's financial position. The Company has no gain contingencies recognized in the financial statements. C.
- The Company is not a defendant in any lawsuits. D.
- F The Company has no contingent liabilities, loss contingencies, or impairment of assets that may materially affect the Company's financial position.

15. Leases

- Lessee Operating Lease
 - The Company has no leases.
 - The Company has no rental commitments.
 - The Company is not involved in any material sale-leaseback transactions.
- Leasing is not a part of the Company's business activities

16. Information about Financial Instruments with Off-Balance Sheet Risk and Financial Instruments with Concentration of Credit Risk

The Company does not have any financial instruments with off-balance sheet risk.

17. Sale, Transfer and Servicing of Financial Assets and Extinguishment of Liabilities

- The Company did not have any transfers of receivables reported as sales
- The Company had no repurchase or reverse repurchase transactions.
- The Company did not have any wash sales.

18. Gain or Loss to the Insurer from Uninsured A & H Plans and the Uninsured Portion of Partially Insured Plans

The Company does not administer an uninsured accident and health plan or a partially uninsured plan.

19. Direct Premium Written by Managing General Agents/Third Party Administrators

The Company had no direct premiums written through a managing general agent or third party administrator.

20. Fair Value Measurements

- Not applicable
- Not applicable
- The Company is able to obtain a fair value for the following assets.

	Types of Financial Instruments	Aggregate Fair Value	Admitted Assets	Level 1	Level 2	Level 3	Not Practicable Carrying Value
a.	Bonds	126,230,523	123,797,293		126,230,523		
b.	Preferred stock – industrial and misc.						
C.	Common stock – industrial and misc.						
d.	Mortgage Loans						
e.	Cash, cash equivalents & short-terms	38,380,353	38,380,353	38,380,353			
f.	Total	164.610.876	162.177.646	38.380.353	126.230.523		

D. Not applicable

Other Items

- The Company has no unusual or infrequent items.
- The Company has no restructuring of troubled debt. B.
- The Company has no other disclosures and unusual items.
- D. The Company has no business interruption insurance recoveries.
- F The Company has no state transferable tax credits.
- The Company has no subprime mortgage related risk exposure, either direct or indirect.
- The Company has no retained asset accounts.
- The Company has no insurance-linked securities.

22. Events Subsequent

The Company is not aware of any recognized event occurring subsequent to the close of the books that would have a material effect on the financial condition of the Company. The date through which subsequent events have been evaluated is February 27, 2017, for the statutory statement issued on February 27, 2017.

23. Reinsurance

Ceded Reinsurance Report

Section 1 – General Interrogatories

- Are any of the reinsurers, listed in Schedule S as non-affiliated, owned in excess of 10% or controlled, either directly or indirectly, by the company or by any representative, officer, trustee, or director of the company? Yes () No (X)
- Have any policies issued by the company been reinsured with a company chartered in a country other than the United States (excluding U.S. Branches of such companies) which is owned in excess of 10% or controlled directly or indirectly by an insured, a beneficiary, a creditor or an insured or any other person not primarily engaged in the insurance business? Yes () No (X)

Section 2 - Ceded Reinsurance Report - Part A

- Does the company have any reinsurance agreements in effect under which the reinsurer may unilaterally cancel any reinsurance for reasons other than for nonpayment of premium or other similar credits? Yes () No (X)
 - If yes, what is the estimated amount of the aggregate reduction in surplus of a unilateral cancellation by the reinsurer as of the date of this statement, for those agreements in which cancellation results in a net obligation of the company to the reinsurer, and for which such obligation is not presently accrued? N/A

- What is the total amount of reinsurance credits taken, whether as an asset or as a reduction of liability, for these agreements in the statement?
- Does the company have any reinsurance agreements in effect such that the amount of losses paid or accrued through the statement date may result in 2. a payment to the reinsurer of amount which, in aggregate and allowing for offset of mutual credit from other reinsurance agreements with the same reinsurer, exceed the total direct premium collected under the reinsured policies? Yes () No (X)

Section 2 - Ceded Reinsurance Report - Part B

- What is the estimated amount of the aggregate reduction in surplus, (for agreements other than those under which the reinsurer may unilaterally cancel for reasons other than for nonpayment of premium or other similar credits that are reflected in Section 2 above) of termination of all reinsurance agreements, by either party, as of the date of this statement? NA
- Have any new agreements been executed by the company as of the effective date of the agreement? Yes () No (X)
- The Company has no uncollectible reinsurance.
- The Company has not commuted any ceded reinsurance.
- D. The Company has no reinsurance agreements with certified reinsurers.
- E. The Company has no variable annuity contracts or certificates.
- The Company has no variable annuity contracts or certificates with an affiliated captive reinsurer.
- The Company does not utilize captive reinsurers to reinsure XXX/AXXX reserves.

24. Retrospectively Rated Contracts & Contracts Subject to Redetermination

The Company does not have any retrospectively rated contracts and contracts subject to redetermination.

25. Change in Incurred Losses and Loss Adjustment Expenses

The Company did not have a change in incurred losses or loss adjustment expense during the reported year.

26. Intercompany Pooling Arrangements

The Company was not involved in any intercompany pooling arrangements.

27. Structured Settlements

The Company does not operate in the structured settlement market and carries no reserves associated with such products.

28. Health Care Receivables

The Company does not operate in the health care market and carries no receivables associated with such products.

29. Participating Policies

The Company has never issued participating policies.

30. Premium Deficiency Reserves

- Liability carried for premium deficiency reserves Date of the most recent evaluation of this liability
- Was anticipated investment income utilized in the calculation?

Φ	
	12/31/201
Yes []	No[X]

31. Reserves for Life Contracts and Deposit-Type Contracts

- 1. Not applicable
- 2. Not applicable
- 3. As of December 31, 2016, the Company had \$4,942,121,132 of insurance in force for which the gross premiums are less than the net premiums according to the standard of valuation set by the State of Iowa. Reserves to cover the above insurance totaled \$28,047,336 at year end and are reported in Exhibit 5, Life Insurance and Annuities sections.
- 4. Not applicable
- 5. Not applicable
- 6. Not applicable

32. Analysis of Annuity Actuarial Reserves and Deposit Liabilities by Withdrawal Characteristics

The Company has no annuity reserves or deposit liabilities.

33. Premiums and Annuity Considerations Deferred and Uncollected

The Company has no deferred and uncollected life insurance premiums and annuity considerations.

34. Separate Accounts

The Company has no Separate Accounts.

35. Loss/Claim Adjustment Expenses

The Company has no loss/claim adjustment expenses.

GENERAL INTERROGATORIES

PART 1 - COMMON INTERROGATORIES

	PART 1 - COMMON INTERROGATORIES			
1.1	GENERAL Is the reporting entity a member of an Insurance Holding Company System consisting of two or more affiliated pe	ersons, one or more of		
	which is an insurer?		Yes [X	X] No []
1.2	If yes, complete Schedule Y, Parts 1, 1A and 2. If yes, did the reporting entity register and file with its domiciliary State Insurance Commissioner, Director or Superinte regulatory official of the state of domicile of the principal insurer in the Holding Company System, a registration so disclosure substantially similar to the standards adopted by the National Association of Insurance Commissioners (Insurance Holding Company System Regulatory Act and model regulations pertaining thereto, or is the reporting standards and disclosure requirements substantially similar to those required by such Act and regulations?	tatement providing NAIC) in its Model g entity subject to	X] No [] N/A []
1.3	State Regulating?	low	ıa	
2.1	Has any change been made during the year of this statement in the charter, by-laws, articles of incorporation, or de reporting entity?] No [X]
2.2 3.1	If yes, date of change: State as of what date the latest financial examination of the reporting entity was made or is being made.			12/31/2016
3.2	, , ,	he reporting entity. This		12/31/2010
3.3		the state of domicile or mination (balance sheet		
3.4	,			507 1172012
3.5	Have all financial statement adjustments within the latest financial examination report been accounted for in a su statement filed with Departments?	bsequent financial	1 No f] N/A [X]
3.6	·	Yes [] N/A [X]
4.1	During the period covered by this statement, did any agent, broker, sales representative, non-affiliated sales/serv combination thereof under common control (other than salaried employees of the reporting entity) receive credit control a substantial part (more than 20 percent of any major line of business measured on direct premiums) of: 4.11 sales of new business?		Yes [] No [X]
	4.12 renewals?] No [X]
4.2	During the period covered by this statement, did any sales/service organization owned in whole or in part by the affiliate, receive credit or commissions for or control a substantial part (more than 20 percent of any major line of			
	direct premiums) of: 4.21 sales of new business?		Yes [] No [X]
	4.22 renewals?		Yes [] No [X]
5.1	Has the reporting entity been a party to a merger or consolidation during the period covered by this statement? If yes, provide the name of the entity, NAIC company code, and state of domicile (use two letter state abbreviation)	for any ontity that has	Yes [] No [X]
5.2	ceased to exist as a result of the merger or consolidation.	ior any entity that has		
	1 Name of Entity NAIC Company Code	3 State of Domicile		
	Name of Entity (NAIC Company Code	State of Domicile		
6.1	or revoked by any governmental entity during the reporting period?	f applicable) suspended	Yes [] No [X]
7.1			Yes [] No [X]
7.2	If yes, 7.21 State the percentage of foreign control			
	7.21 State the percentage of foreign control 7.22 State the nationality(s) of the foreign person(s) or entity(s); or if the entity is a mutual or reciproc manager or attorney-in-fact and identify the type of entity(s) (e.g., individual, corporation, governme in-fact).			
	1 2 Nationality Type of Entity			

GENERAL INTERROGATORIES

8.1 8.2	Is the company a subsidiary of a bank holding company re If response to 8.1 is yes, please identify the name of the bases.	• ,	ard?			Yes [] No	[X]
8.3 8.4	Is the company affiliated with one or more banks, thrifts or If response to 8.3 is yes, please provide the names and lor financial regulatory services agency [i.e. the Federal Rese Federal Deposit Insurance Corporation (FDIC) and the Se regulator.	cations (city and state of the main orve Board (FRB), the Office of the C	Comptroller of the Cu	rrency (OCC)	, the	Yes []	X] No	[]
	1	2	3	4	5	6	7	
		Location						
	Affiliate Name Asset Consulting Group, LLC	(City, State)	FRB	OCC	FDIC	SEC YES	4	
	Guggenheim Funds Distributors, LLC	liste II				YES		
	Guagenheim Investment Advisors IIC	New York NY				YES	.]	
	Security Investors, LLC dba Guggenheim Investments Guggenheim Partners Investment Management, LLC	New York, NY				YES		
	Guggenheim Partners Investment Management, LLC	Santa Monica, CA			ļ	YES YES		
	Guggenheim Fund Solutions, LLCGS Gamma Advisors, LLC	New York, NY				VES	-	
	Guggenheim Real Estate LLC	Boston, MA				YES	-	
	Guggenheim Funds Investment Advisors, LLC	Lisle, IL			<u> </u>	YES		
	Security Distributors, LLC	ITopeka, KS			1	YES		
	Guggenheim Securities, LLC	INEW YORK, NY			l	YES		
	Guggenheim Investor Services, LLC	West Des Moines. IA				YES	-	
	E2M Partners, LLC					YES	.]	
	Guagenheim Partners Advisors, LLC	IChicago. IL			J	YES		
	Guggenheim Liquid Markets, LLC	.New York, NY			l	YES		
							_	
0	What is the name and address of the independent contification	l nublic accountant or accounting fi	rm ratained to condi	at the engine	oudit0			
9.	What is the name and address of the independent certified PricewaterhouseCoopers, LLP, Chicago, IL							
10.1	Has the insurer been granted any exemptions to the prof requirements as allowed in Section 7H of the Annual Fina	nibited non-audit services provided	by the certified inde	pendent publi	ic accountant	V F	1 N. f	V 1
10.2	law or regulation? If the response to 10.1 is yes, provide information related to	o this exemption:				Yes [] No [Х
10.3	Has the insurer been granted any exemptions related to	the other requirements of the An	nual Financial Repo	rting Model F	Regulation as			
	allowed for in Section 18A of the Model Regulation, or sub	,	tion?	_	_	Yes [] No [Χ]
10.4	If the response to 10.3 is yes, provide information related t	o this exemption:						
	Has the reporting entity established an Audit Committee in If the response to 10.5 is no or n/a, please explain	compliance with the domiciliary sta	ate insurance laws?		Yes [] No [] N/A	[X]
11.	As a captive reinsurer, the Company is exempt from esta What is the name, address and affiliation (officer/empl consulting firm) of the individual providing the statement of Timothy A. Reuer, SVP & Corporate Actuary, 5400 S. So	oyee of the reporting entity or activation of actuarial opinion/certification?	ctuary/consultant ass	sociated with	an actuarial			
12 1	Does the reporting entity own any securities of a real estat	_				Yes [1 No	[X]
	boos the reporting entity own any securities of a real estate	• , ,	e of real estate holding	•		100 [•	
			ber of parcels involve					
			book/adjusted carryi					
12.2	If yes, provide explanation		, ,	•				
4.0								
					0			
13.1	What changes have been made during the year in the Unit	led States manager or the United S	tates trustees of the	eporting entit	y r			
13.2	Does this statement contain all business transacted for the	e reporting entity through its United	States Branch on risk	s wherever lo	ocated?	Yes [] No	[]
	Have there been any changes made to any of the trust ind					Yes [] No	ii
13.4	If answer to (13.3) is yes, has the domiciliary or entry state	approved the changes?			Yes [] No [j N/A	ίί
14.1	Are the senior officers (principal executive officer, princip	al financial officer, principal accour	nting officer or contro	ller, or persor	ns performing			
	similar functions) of the reporting entity subject to a code of a. Honest and ethical conduct, including the ethical hand relationships;		=	personal and	l professional	Yes []	X] No	[]
	b. Full, fair, accurate, timely and understandable disclosure	e in the periodic reports required to	be filed by the report	ing entity;				
	c. Compliance with applicable governmental laws, rules ar	nd regulations;						
	d. The prompt internal reporting of violations to an appropri	riate person or persons identified in	the code; and					
	e. Accountability for adherence to the code.							
14.11	If the response to 14.1 is no, please explain:							
14.2	Has the code of ethics for senior managers been amended	1?				Yes [] No	[X]
	If the response to 14.2 is yes, provide information related to					. 55 [,	1
4						\/ ·	,	
	Have any provisions of the code of ethics been waived for					Yes [] No	[X]
14.31	If the response to 14.3 is yes, provide the nature of any wa	aiver(s).						

GENERAL INTERROGATORIES

SVO Ban	ık List?	-			ne issuing or confirming bank is not on th	Yes []	No [
						ng		
	1		2		3	4]
	Associat	tion	Landa Carlos					
			Issuing or Confirming Bank Name		es That Can Trigger the Letter of Credit	Amount		
								1
			DOADD	OF DIDECTOR	0			J
	rchase or sale of	all investments of				ttee	V 1	Na f
	reporting entity k	reen a complete r	permanent record of the pro-	ceedings of its board of	of directors and all subordinate commit		ΧJ	NO [
thereof?	reporting entity is	cop a complete p	remainent record of the pro-	occurrige of its board t	or an octors and an suboramate commit		Х]	No [
the part of	of any of its office					s of	Х]	No [
			FINANC	CIAL				
		epared using a ba			inciples (e.g., Generally Accepted	V r	1	NI ₂ .
	. ,	the year (inclusive	e of Senarate Accounts, evol	usive of policy loans):	20 11 To directors or other officers	•	-	
TOLAT ATTIC	ount loaned during	ille year (illclusiv	e or Separate Accounts, excr	usive of policy loans).	20.12 To stockholders not officers	•		
					20.13 Trustees, supreme or grand (Fraternal only)			
		anding at the end	of year (inclusive of Separate	e Accounts, exclusive o		¢		
policy loa	ii 13 j.				20.22 To stockholders not officers	•		
					20.23 Trustees, supreme or grand			
			ubject to a contractual obligat	ion to transfer to anoth	*			
•	•		31 of the current year:	21.21 Rented f	rom others		•	
				21.22 Borrowe	d from others	\$		
					rom others	•		
			essments as described in the		etructions other than guaranty fund or	·		
,		omento:		22.21 Amount	paid as losses or risk adjustment			
	•				•	\$		
				22.23 Other a	mounts paid	•		
		-	•	_	of this statement?		•	
If yes, ind	dicate any amounts	s receivable from p	Č			\$		
			IN	VESTMENT				
the actua	I possession of the	e reporting entity o	n said date? (other than secu]	No [
	•		· ·	nt with Bank of New Yo	rk Mellon			
For secur	rity lending progra	ams, provide a de	escription of the program inc	cluding value for collat	eral and amount of loaned securities,			
whether o	collateral is carried	l on or off-balance	sheet. (an alternative is to re	eference Note 17 where	this information is also provided)			
		ity lending progra	m meet the requirements for	r a conforming prograr	n as outlined in the Risk-Based Capital	Yes [] No]	NA [
	-	•		ims.				
	•		• •	s) and 105% (foreign				
		ng program requil	C 102/0 (domestic secultile:	o, and 100 /0 (101 eight	scounties, nom the counterparty at the	Yes [] No		-
				, ,]	NA [
conduct s	securities lending?	_]	NA [
For the re				_				
	24.101 24.102			•		S		
	Is the put thereof? Does the the part is uch personal ampolicy load. Were any obligation If yes, state the part is uch personal ampolicy load. Were all the actual If no, give All bond. For security and the personal ampolicy load is under the personal ampolicy load. Does the If yes, incomplete the personal ampolicy load. Does the If yes, incomplete the personal ampolicy load.	Is the purchase or sale of thereof? Is the purchase or sale of thereof? Does the reporting entity and the part of any of its office such person? Has this statement been processed amount for a mount of loans outst policy loans): Were any assets reported in obligation being reported in obligation being reported in lif yes, state the amount the form of the actual possession of the lift no, give full and complete All bonds, stocks, and other of the contract? Does the reporting entity relif yes, indicate any amounts. Were all the stocks, bonds the actual possession of the lift no, give full and complete All bonds, stocks, and other or security lending programments of the contract? Does the company's securing lending programments of the contract? Does the company's securing lending programments of the contract? Does the reporting entity of conduct securities lending?	Is the purchase or sale of all investments of thereof? Is the purchase or sale of all investments of thereof? Does the reporting entity keep a complete partners of any of its officers, directors, trusticated partners, and the end policy loans): Total amount of loans outstanding at the end policy loans): Were any assets reported in this statement subligation being reported in the statement? If yes, state the amount thereof at December Does this statement include payments for assignantly association assessments? If answer is yes: Does the reporting entity report any amounts if yes, indicate any amounts receivable from partners, indicate any amounts receivable from partners, and the payment on or off-balance of the company's security lending program instructions? If answer to 24.04 is yes, report amount of coll poes the reporting entity or off-balance of the company's security lending program instructions? If answer to 24.04 is yes, report amount of coll poes the reporting entity or the reporting encount of the contract? Does the reporting entity or the reporting encount of the contract? Does the reporting entity or the reporting encount of the contract? Does the reporting entity or the reporting encount of the contract? Does the reporting entity or the reporting encount of the contract? Does the reporting entity or the reporting encount of the contract? Does the reporting entity or the reporting encount of the contract? Does the reporting entity or the reporting encount of the contract? Does the reporting entity or the reporting encount of the contract? To the reporting entity or the reporting encount of the contract? Does the reporting entity or the reporting encount of the contract? Does the reporting entity or the reporting encount of the contract?	If the response to 15.1 is yes, indicate the American Bankers Association bank of the Letter of Credit and describe the circumstances in which the Letter of Credit and describe the circumstances in which the Letter of Credit and describe the circumstances in which the Letter of Credit and describe the circumstances in which the Letter of Credit and described in the Letter of Credit and Bankers Association (ABA) Routing Bank Name Bankers Association (ABA) Routing Bank Name	SVO Bank List? If the response to 15.1 is yes, indicate the American Bankers Association (ABA) Routing Number bank of the Letter of Credit and describe the circumstances in which the Letter of Credit is triggen and the Letter of Credit and describe the circumstances in which the Letter of Credit is triggen and the Letter of Credit is triggen and the Letter of Credit is triggen and the Letter of Credit and describe the circumstances in which the Letter of Credit is triggen and triggen and triggen and triggen and triggen and triggen and triggen and triggen and triggen and triggen and triggen and triggen and triggen and triggen and triggen and triggen and triggen and trig	If the response to 15.1 is yes, indicate the American Bankers Association (ABA) Routing Number and the name of the issuing or confirmit bank of the Letter of Credit is triggered. American Bankers	The seconds of 15 is yes, inclode the American Bankers Association (ABA) Routing Number and the name of the issuing or confirming bank of the Letter of Credit and describe the circumstances in which the Letter of Credit is triggered. BOARD OF DIRECTORS BE AND A Routing Interface Property Pr	Sex O Break List? This response to 15.1 is yes, includes the American Bankers Association (ABA) Routing Number and the name of the issuing or confirming bank of the Letter of Cited and occupied the circumstances in which the Letter of Cited is not occupied to the product of the Cited is not occupied to the Cited and Cited is not occupied to the Cited is not o

GENERAL INTERROGATORIES

	control of the report (Exclude securities	ocks, bonds or other assets o ting entity or has the reporting of subject to Interrogatory 21.1 ar	entity sold or trans nd 24.03).						Yes	[]	No [X]
25.2	If yes, state the amo	ount thereof at December 31 of	the current year:								
		25.2	21 Subject to rep	urchase agr	eements						
		25.2	22 Subject to rev	erse repurch	nase agreeme	nts		\$			
		25.2	23 Subject to doll	ar repurcha	se agreement	5		\$			
		25.2	24 Subject to rev	erse dollar r	epurchase ag	reements		\$			
		25.2	25 Placed under	option agree	ements			\$			
		25.2	26 Letter stock or	securities r	estricted as to	sale – exclud	ding FHLB Capital Stock	\$			
		25.2	27 FHLB Capital	Stock				\$			
		25.2	28 On deposit wit	h states				\$			
		25.2	29 On deposit wit	th other regu	ulatory bodies			\$			
		25.3	30 Pledged as co	llateral – ex	cluding collate	ral pledged to	an FHLB	\$			
		25.3	31 Pledged as co	llateral to FI	HLB – includin	g assets bacl	king funding agreements	\$			
		25.3	32 Other					\$			
25.3	For category (25.26) provide the following:									
		1 Nature of Restriction				2 Description	on		3 Amount		
						•					
								1			-
				İ							
				İ				l			İ
								1			-
											_
26.1	Does the reporting e	entity have any hedging transac	ctions reported on	Schedule D	B?				Yes [] 1	No [X]
26.2		ehensive description of the hed iption with this statement.	ging program bee	n made ava	ilable to the do	miciliary state	e?	Yes [] No [] N	/A [X]
27.1	Were any preferred the issuer, convertib	stocks or bonds owned as of Dole into equity?	ecember 31 of the	e current yea	ar mandatorily	convertible ir	nto equity, or, at the option of		Yes [] [No [X]
27.2	If yes, state the amo	ount thereof at December 31 of	the current year.					\$			
28.	entity's offices, vault pursuant to a custod	Schedule E – Part 3 – Special D ts or safety deposit boxes, were dial agreement with a qualified l Dutsourcing of Critical Function	all stocks, bonds bank or trust comp	and other so	securities, own ordance with S	ed throughou ection 1, III –	t the current year held General Examination		Yes [X] I	No []
28.01	For agreements that	t comply with the requirements	of the NAIC Finar	ncial Conditi	on Examiners	Handbook, co	omplete the following:				
			1				2	7			
		Name of C	Custodian(s)				an's Address	-			
		Bank of New York Mellon			P0 Box 11214	, New York,	NY 10286-1214				
28.02	For all agreements to location and a comp	that do not comply with the requilete explanation:	uirements of the N	IAIC Financ	ial Condition E	xaminers Hai	ndbook, provide the name,				
		1 Nama(a)		2			3 Complete Evalenction(s)				
		Name(s)		Location	ni(s)		Complete Explanation(s)				
		y changes, including name cha complete information relating th		dian(s) iden	tified in 28.01	during the cu	rrent year?		Yes [] [No [X]
		1		2		3	4				
		Old Custodian	New	Custodian		Date of Change	Reason				

1	2	3	4
		Date of	
Old Custodian	New Custodian	Date of Change	Reason

GENERAL INTERROGATORIES

28.05	Investment management - Identify all investment advisors, investment managers, broker/dealers, including individuals that have the
	authority to make investment decisions on behalf of the reporting entity. For assets that are managed internally by employees of the
	reporting entity, note as such. ["that have access to the investment accounts"; "handle securities"]

1 Name of Firm or Individual	2 Affiliation
Guggenheim Partners Investment Management, LLC	A

28.0597	For	those firms/individuals	listed in the table for	Question 28.05,	do any firms/individuals	unaffiliated with t	he reporting entity
	(i e	designated with a "U") manage more than	10% of the repor	ting entity's assets?		

Yes	[χ]	No]]
.,						

28.0598 For firms/individuals unaffiliated with the reporting entity (i.e., designated with a "U") listed in the table for Question 28.05, does the total assets under management aggregate to more than 50% of the reporting entity's assets?

/es	ſ	Χ	1	No	ſ	1

28.06 For those firms or individuals listed in the table for 28.05 with an affiliation code of "A" (affiliated) or "U" (unaffiliated), provide the information for the table below.

1 Central Registration Depository Number	2 Name of Firm or Individual	3 Legal Entity Identifier (LEI)	4 Registered With	5 Investment Management Agreement (IMA) Filed
	Guggenheim Partners Investment Management, LLC		Securities Exchange Commission	DS

29.1 Does the reporting entity have any diversified mutual funds reported in Schedule D - Part 2 (diversified according to the Securities and Exchange Commission (SEC) in the Investment Company Act of 1940 [Section 5 (b) (1)])?

Yes	ſ	1	No	ſ	χ	1

29.2 If yes, complete the following schedule:

1	2	3
CUSIP#	Name of Mutual Fund	Book/Adjusted Carrying Value
20 2000 TOTAL		
29.2999 TOTAL		

29.3 For each mutual fund listed in the table above, complete the following schedule:

1	2	3	4
Name of Mutual Fund	Name of Significant Holding	Amount of Mutual Fund's	
(from above table)	Name of Significant Holding of the Mutual Fund	Book/Adjusted Carrying Value Attributable to the Holding	Date of Valuation

30. Provide the following information for all short-term and long-term bonds and all preferred stocks. Do not substitute amortized value or

tatement value for fair value.								
	1	2	3 Excess of Statement over Fair Value (-),					
	Statement (Admitted) Value	Fair Value	or Fair Value over Statement (+)					
30.1 Bonds	133,796,085	136,229,314	2,433,229					
30.2 Preferred Stocks								
30.3 Totals	133,796,085	136,229,314	2,433,229					

30.4 Describe the sources or methods utilized in determining the fair values:

Fair values for securities are obtained from quoted market prices, independent pricing sources, broker quotes, and fair value/cash flow

Yes	[Χ]	No]]
Yes	[Х]	No]]

- 31.1 Was the rate used to calculate fair value determined by a broker or custodian for any of the securities in Schedule D?
- 31.2 If the answer to 31.1 is yes, does the reporting entity have a copy of the broker's or custodian's pricing policy (hard copy or electronic copy) for all brokers or custodians used as a pricing source?
- 31.3 If the answer to 31.2 is no, describe the reporting entity's process for determining a reliable pricing source for purposes of disclosure of fair value for Schedule D:

Yes	[)]	No	[]
-----	-----	---	----	---	---

32.2 If no. list exceptions:

GENERAL INTERROGATORIES

OTHER

33.1	Amount of payments t	trade associations, service organizations and statistical or rating bureaus, if any?	\$					
33.2		organization and the amount paid if any such payment represented 25% or more of the organizations and statistical or rating bureaus during the period covered by this statement.	e total payments to trad	e				
		1 Name	2 Amount Paid					
			\$					
			\$					
			\$					
34.1	Amount of payments f	or legal expenses, if any?	\$					
34.2	List the name of the fit the period covered	m and the amount paid if any such payment represented 25% or more of the total payments by this statement.	for legal expenses durin	g				
		1	2					
		Name	Amount Paid					
			\$ \$					
			\$					
			-					
35.1	Amount of payments f	or expenditures in connection with matters before legislative bodies, officers or departments of	of government,					
	if any?		\$					
35.2	35.2 List the name of the firm and the amount paid if any such payment represented 25% or more of the total payment expenditures in connection with matters before legislative bodies, officers or departments of government during the period covered by this statement.							
		1	2					
		Name	Amount Paid					
			\$					
			\$					
			D					

GENERAL INTERROGATORIES

PART 2 - LIFE INTERROGATORIES

1.1 1.2	Does the reporting entity have any direct Medicare Supplement Insurance in force If yes, indicate premium earned on U. S. business only.		Yes [] No [X]
1.3	What portion of Item (1.2) is not reported on the Medicare Supplement Insurance	Experience Exhibit? \$	
	1.31 Reason for excluding:		
1 1	Indicate amount of corned premium attributable to Connelling and/or Other Alica pe		
1.4	Indicate amount of earned premium attributable to Canadian and/or Other Alien no		
1.5	Indicate total incurred claims on all Medicare Supplement insurance.	Φ	
1.6	Individual policies:	Most current three years:	
		Most current three years:	
		•	
		All years prior to most current three years:	
17	Group policios:		
1.7	Group policies:	Most current three years:	
		•	
		•	
		,	
		All years prior to most current three years: 1.74 Total premium earned\$	
		•	
		,	
2.	Health Test:	1.76 Number of covered lives	
۷.	nealth rest.		
		1 2	
		Current Year Prior Year	
	2.1 Premium Numerator	\$ \$	
	2.2 Premium Denominator	\$134,512,088 \$142,940,8	;03
	2.3 Premium Ratio (2.1/2.2)		
	2.4 Reserve Numerator	\$ \$	
	2.5 Reserve Denominator	\$755,379,316 \$650,789,7	60
	2.6 Reserve Ratio (2.4/2.5)		
3.1	Does this reporting entity have Separate Accounts?		Yes [] No [X]
3.2	If yes, has a Separate Accounts statement been filed with this Department?] No [] N/A [X]
3.3	What portion of capital and surplus funds of the reporting entity covered by asset distributable from the Separate Accounts to the general account for use by the	ts in the Separate Accounts statement, is not currently	
3.4	State the authority under which Separate Accounts to the general account for use by the	ş gerleral account?	
3.4	·		
3.5	Was any of the reporting entity's Separate Accounts business reinsured as of Dec		Yes [] No []
3.6	Has the reporting entity assumed by reinsurance any Separate Accounts business		Yes [] No [X]
3.7	If the reporting entity has assumed Separate Accounts business, how much, if ar		100 [] 110 [11]
0.7	Separate Accounts reserve expense allowances is included as a negative amount	ount in the liability for "Transfers to Separate Accounts	
	due or accrued (net)?		
4.1	Are personnel or facilities of this reporting entity used by another entity or entitie used by this reporting entity (except for activities such as administration of	es or are personnel or facilities of another entity or entities	
	morbidity studies)?		Yes [X] No []
4.2	Net reimbursement of such expenses between reporting entities:		
		4.21 Paid\$	100,000
		4.22 Received\$	
5.1	Does the reporting entity write any guaranteed interest contracts?		Yes [] No [X]
5.2	If yes, what amount pertaining to these items is included in:	5.21 Page 3, Line 1 \$	
		5.22 Page 4, Line 1 \$	
6.	For stock reporting entities only:		
6.1	Total amount paid in by stockholders as surplus funds since organization of the re	eporting entity: \$	2,400,000
7.	Total dividends paid stockholders since organization of the reporting entity:	7.11 Cash\$	
		7.12 Stock\$	

GENERAL INTERROGATORIES

8.1	Does the rep	porting entity reinsure any	Workers' Compen	sation Carve-Out bu	usiness defined as:			Yes	[]	No [X]
			ational illness and	accident exposures			dical, wage loss and de sures, of business origin			
8.2	If yes, has th	ne reporting entity comple	ted the Workers Co	ompensation Carve-	-Out Supplement to	the Annual Staten	nent?	Yes	[]	No []
8.3	If 8.1 is yes,	the amounts of earned pr	remiums and claims	s incurred in this sta	atement are:					
					1 Reinsurance	2 Reinsurance	3 Net			
	8.31	Earned premium			Assumed	Ceded	Retained			
	8.32	Paid claims								
	8.33	Claim liability and reserv								
	8.34	Claim liability and reserv		•						
	8.35	Incurred claims								
8.4		ce assumed included amo	ounts with attachm	ent points below \$	1,000,000, the distr	ribution of the amo	·			
		Attachm Point			1 arned emium		2 n Liability Reserve			
	8.41	<\$25,000								
	8.42	\$25,000 – 99,9	99							
	8.43	\$100,000 - 249	9,999							
	8.44	\$250,000 - 999	9,999							
	8.45	\$1,000,000 or r	more							
8.59.19.2	Does the rep	of earned premium repor orting entity have variable s, complete the following to	annuities with gua	ranteed benefits?				\$Yes		No [X]
		Туре	3	4	5	6	7	8		9
	1 Guarante Death Ber		Waiting Period Remaining	Account Value Related to Col.3	Total Related Account Values	Gross Amount of Reserve	Location of Reserve	Portion Reinsured		surance ve Credit
10. 10.1 10.2	the result of Amount of lo	g entities having sold anni the purchase of an annuit oss reserves established to the and location of the insu	ty from the reporting by these annuities o	g entity only: luring the current ye	ear:			\$		
			1 P&C Insurance Co and Location		Statemen	2 t Value on Purchas (i.e., Present V	e Date of Annuities			
						,				
								1		
	-	s a custodian for health sa	=							No [X
		s provide the amount of cu s an administrator for hea								No [X
	•	e provide the balance of the	•							•

GENERAL INTERROGATORIES

1	2	3	4	Assets S	Supporting Reserve	Credit
Company Name	NAIC Company Code	AIC mpany Domiciliary	Reserve Credit	5 Letters of Credit	6 Trust Agreements	7 Other
				-		
ded).	ary me insurance policie.	•		ear (prior to reinsura		
eeded).	ary life insurance policie.	13.1 Dire	ect Premium Writter	ear (prior to reinsura	\$	
ceded).	ary life insurance policie.	13.1 Dire	ect Premium Writter al Incurred Claims	1	\$ \$	
ceded).		13.1 Dire	ect Premium Writter al Incurred Claims nber of Covered Liv	1	\$ \$	
,		13.1 Dire 13.2 Tot 13.3 Nur Life Insurance In	ect Premium Writter al Incurred Claims mber of Covered Liv	1	\$ \$	
Term (whether full ur	*Ordinary	13.1 Dire 13.2 Tot 13.3 Nur Life Insurance In writing, jet issue, "s	ect Premium Writter al Incurred Claims mber of Covered Liv cludes short form app")	res	\$ \$	
Term (whether full ur Whole Life (whether	*Ordinary nderwriting, limited unden	13.1 Dire 13.2 Tot 13.3 Nur Life Insurance In writing, jet issue, "s underwriting, jet iss	ect Premium Writter al Incurred Claims mber of Covered Liv cludes short form app")	res	\$ \$	
Term (whether full ur Whole Life (whether Variable Life (with or	*Ordinary nderwriting, limited under full underwriting, limited u	13.1 Direction 13.2 Tot 13.3 Nur Life Insurance Inwriting, jet issue, "sunderwriting, jet issunderwriting, Writter al Incurred Claims mber of Covered Liv cludes short form app")	res	\$ \$		

FIVE-YEAR HISTORICAL DATA

Show amounts in whole dollars only, no cents; show percentages to one decimal place, i.e., 17.6.

Show amounts of life insurance in this exhibit in thousands (OMIT \$000)

	Show amou	unts of life insurance in the	his exhibit in thousands 2	(OMIT \$000) 3	4	5
		2016	2015	2014	2013	2012
	nsurance in Force bit of Life Insurance)					
i —	,					
2	Ordinary-term (Line 21, Col. 4, less Line 34, Col. 4)	52,957,916	55,329,238	58,275,264	51,346,006	44 , 180 , 007
3	Credit life (Line 21, Col. 6)					
4	Group, excluding FEGLI/SGLI (Line 21, Col. 9 less Lines 43 & 44, Col. 4)	220 005	950 175	000 740	967 262	749,841
5	Industrial (Line 21, Col. 2)		I .	1	007 ,202	149,041
i	FEGLI/SGLI (Lines 43 & 44, Col. 4)					
	Total (Line 21, Col. 10)	53,790,781	56,188,413	59,184,012	52,213,268	44,929,848
1	Business Issued				, , , ,	,,,,,,
1 '	bit of Life Insurance)					
	• • • • • • • • • • • • • • • • • • • •				0.454.470	0.005.054
i	Ordinary-term (Line 2, Col. 4, less Line 34, Col. 2)		ı	I		8,035,851
1	Credit life (Line 2, Col. 6)		1	i i		107,774
1	Industrial (Line 2, Col. 2)				142,303	107,774
	Total (Line 2, Col. 10)			9 112 663	9 293 764	8 143 625
1	nium Income - Lines of Business					, 110,020
	bit 1 – Part 1)					
	Industrial life (Line 20.4, Col. 2)					
i	1 Ordinary life insurance (Line 20.4, Col. 3)					
1	2Ordinary individual annuities (Line 20.4, Col. 4)		I .	I		
1	Credit life, (group and individual) (Line 20.4, Col. 5)					
	1 Group life insurance (Line 20.4, Col. 6)					2,232,855
1			I .	1	1	
1	2A & H-group (Line 20.4, Col. 8)		I .	1	i	
1	3A & H-other (Line 20.4, Col. 10)		ı	ı		
i	Aggregate of all other lines of business (Line 20.4,					
	Col. 11)					
20	· Total	134,512,088	142,940,803	147 , 647 , 120	130,930,487	111,642,747
	nce Sheet					
1, ,	es 2 and 3) Total admitted assets excluding Separate Accounts					
-	business (Page 2, Line 26, Col. 3)	948,025,992	896,456,544	802,651,611	627,057,986	482,921,464
22	Total liabilities excluding Separate Accounts	704 507 040	704 007 750	505 000 070	450 570 700	244 404 220
	business (Page 3, Line 26)		701,327,758	' ' ' I	· · · · · · · · · · · · · · · · · · ·	344, 104, 339
	Aggregate life reserves (Page 3, Line 1)		701,030,988	994,954,957	456,320,095	343 , 999 , 190
1	Deposit-type contract funds (Page 3, Line 2)					
	Asset valuation reserve (Page 3, Line 24.01)		I .		i	77 ,881
	Capital (Page 3, Lines 29 & 30)			i i		100,000
	Surplus (Page 3, Line 37)		195,028,786	′		138,717,124
1	Flow (Page 5)			,,,,,,,		, ,
29	Net cash from operations (Line 11)	(27,089,714)	18,727,101	35,450,141	11,400,385	48,148,436
1	Based Capital Analysis					
	Total adjusted capital		195,400,556		· · · · ·	138,895,005
31	Authorized control level risk-based capital	19,027,362	19,688,259	20 , 475 , 172	18,441,874	16,346,837
	entage Distribution of Cash, Cash Equivalents and sted Assets					
	e 2, Col. 3) (Line No./Page 2, Line 12, Col. 3) x 100.0					
	Bonds (Line 1)	76.3	89.9	76.0	74.4	54.1
1	Stocks (Lines 2.1 and 2.2)					
34	Mortgage loans on real estate (Lines 3.1 and 3.2)					
1	Real estate (Lines 4.1, 4.2 and 4.3)					
36	Cash, cash equivalents and short-term investments (Line 5)	22.7	10.1	24.0	25.6	45.9
37		23.1	10.1	24.0	20.0	40.9
i	Derivatives (Page 2, Line 7)					
1	Other invested assets (Line 8)	1				
1	Receivables for securities (Line 9)					
1	Securities lending reinvested collateral assets (Line					
	10)					
1	Aggregate write-ins for invested assets (Line 11)					
43	. Cash, cash equivalents and invested assets (Line	100.0	100.0	100.0	100.0	100.0
	12)	100.0	100.0	100.0	100.0	100.0

FIVE-YEAR HISTORICAL DATA

(Continued) 2016 2013 2012 Investments in Parent, Subsidiaries and Affiliates 44. Affiliated bonds (Sch. D Summary, Line 12, Col. 1) 45. Affiliated preferred stocks (Sch. D Summary, Line 46. Affiliated common stocks (Sch. D Summary, Line 24. Col. 1). Affiliated short-term investments (subtotal included in Schedule DA Verification, Col. 5, Line 10). 48. Affiliated mortgage loans on real estate 49. All other affiliated . 50. Total of above Lines 44 to 49 51. Total investment in parent included in Lines 44 to 49 above Total Nonadmitted and Admitted Assets 52. Total nonadmitted assets (Page 2, Line 28, Col. 2) 53. Total admitted assets (Page 2, Line 28, Col. 3) 948 025 992 896.456.544 802 651 611 627 057 986 482 921 464 Investment Data 54. Net investment income (Exhibit of Net Investment 12.041.820 9.648.209 .6.256.020 3.783.410 1.900.878 Income). 55. Realized capital gains (losses) (Page 4, Line 34, Column 1). 56. Unrealized capital gains (losses) (Page 4, Line 38, .9,648,209 3,783,410 57. Total of above Lines 54, 55 and 56 12,041,820 .6,256,020 1,900,878 Benefits and Reserve Increase (Page 6) 58. Total contract benefits-life (Lines 10, 11, 12, 13, 14 and 15, Col.1 minus Lines 10, 11, 12, 13, 14, and 15, Cols. 9, 10 and 11)... .63,298,831 .51,103,639 49,377,964 .38,153,955 27.200.569 59. Total contract benefits-A & H (Lines 13 & 14, Cols. 9, 10 & 11) .. 60. Increase in life reserves-other than group and annuities (Line 19, Cols. 2 & 3) 80.760.983 103.954.511 136.249.396 110.106.288 89.746.565 61. Increase in A & H reserves (Line 19, Cols. 9, 10 &11) 62. Dividends to policyholders (Line 30, Col. 1) ... Operating Percentages 63. Insurance expense percent (Page 6, Col. 1, Lines 21, 22 & 23, less Line 6)/(Page 6, Col.1, Line 1 plus Exhibit 7, Col. 2, Line 2) x 100.00 27.7 .32.1 .10.1 .16.3 .31.2 Lapse percent (ordinary only) [(Exhibit of Life Insurance, Column 4, Lines 14 & 15) / 1/2 (Exhibit of Life Insurance, Column 4, Lines 1 & 21)] x 100.00 4.3 5 1 3 7 4.1 4.9 A & H loss percent (Schedule H, Part 1, Lines 5 & 6, Col. 2) 66. A & H cost containment percent (Schedule H, Part 1, Line 4, Col. 2) .. 67. A & H expense percent excluding cost containment expenses (Schedule H, Part 1, Line 10, Col. 2) A & H Claim Reserve Adequacy 68. Incurred losses on prior years' claims-group health (Sch. H, Part 3, Line 3.1, Col. 2) 69. Prior years' claim liability and reserve-group health (Sch. H, Part 3, Line 3.2, Col. 2) Incurred losses on prior years' claims-health other than group (Sch. H, Part 3, Line 3.1, Col. 1 less Col. 71. Prior years' claim liability and reserve-health other than group (Sch. H, Part 3, Line 3.2, Col. 1 less Col. 2) Net Gains From Operations After Federal Income Taxes by Lines of Business (Page 6, Line 33) 72. Industrial life (Col. 2) .(65,282,371) (56.505.667) (54.280.682) (53.906.102) (14.845.951) 73. Ordinary-life (Col. 3) 74. Ordinary-individual annuities (Col. 4) 75. Ordinary-supplementary contracts (Col. 5) 76. Credit life (Col. 6) (470.065) (144.980) (697.000) 214.398 (1.963.447)77. Group life (Col. 7) 78. Group annuities (Col. 8) 79. A & H-group (Col. 9) 80. A & H-credit (Col. 10) 81. A & H-other (Col. 11) 82. Aggregate of all other lines of business (Col. 12) .. 83. Total (Col. 1) (56,975,732)(56,244,128) (65, 427, 351) (54,603,103) (14,631,553)

23



DIRECT BUSINESS IN THE STATE OF lowa

DURING THE YEAR 2016

DIRECT PREMIUMS 1 2 3 4 AND ANNUITY CONSIDERATIONS 1 Credit Life (Group	000
1. Life insurance 2. Annuity considerations 3. Deposit-type contract funds 4. Other considerations 5. Totals (Sum of Lines 1 to 4) DIRECT DIVIDENDS TO POLICYHOLDERS Life insurance: 6.1 Paid in cash or left on deposit 6.2 Applied to provide paid-up additions or shorten the endowment or premium-paying period 6.4 Other 6.5 Totals (Sum of Lines 6.1 to 6.4) Annuities: 7.1 Paid in cash or left on deposit 7.2 Applied to provide paid-up annuities 7.3 Other 7.4 Totals (Sum of Lines 7.1 to 7.3) 8. Grand Totals (Lines 6.5 + 7.4) DIRECT CLAIMS AND BENEFITS PAID 9. Death benefits	5
1. Life insurance 2. Annuity considerations 3. Deposit-type contract funds 4. Other considerations 5. Totals (Sum of Lines 1 to 4) DIRECT DIVIDENDS TO POLICYHOLDERS Life insurance: 6.1 Paid in cash or left on deposit 6.2 Applied to pay renewal premiums 6.3 Applied to provide paid-up additions or shorten the endowment or premium-paying period 6.4 Other 6.5 Totals (Sum of Lines 6.1 to 6.4) Annuities: 7.1 Paid in cash or left on deposit 7.2 Applied to provide paid-up annuities 7.3 Other 7.4 Totals (Sum of Lines 7.1 to 7.3) 8. Grand Totals (Lines 6.5 + 7.4) DIRECT CLAIMS AND BENEFITS PAID 9. Death benefits	
2. Annuity considerations 3. Deposit-type contract funds 4. Other considerations 5. Totals (Sum of Lines 1 to 4) DIRECT DIVIDENDS TO POLICYHOLDERS Life insurance: 6.1 Paid in cash or left on deposit 6.2 Applied to pay renewal premiums 6.3 Applied to provide paid-up additions or shorten the endowment or premium-paying period 6.4 Other 6.5 Totals (Sum of Lines 6.1 to 6.4) Annuities: 7.1 Paid in cash or left on deposit 7.2 Applied to provide paid-up annuities 7.3 Other 7.4 Totals (Sum of Lines 7.1 to 7.3) 8. Grand Totals (Lines 6.5 + 7.4) DIRECT CLAIMS AND BENEFITS PAID 9. Death benefits	tal
3. Deposit-type contract funds 4. Other considerations 5. Totals (Sum of Lines 1 to 4) DIRECT DIVIDENDS TO POLICYHOLDERS Life insurance: 6.1 Paid in cash or left on deposit 6.2 Applied to pay renewal premiums 6.3 Applied to provide paid-up additions or shorten the endowment or premium-paying period 6.4 Other 6.5 Totals (Sum of Lines 6.1 to 6.4) Annuities: 7.1 Paid in cash or left on deposit 7.2 Applied to provide paid-up annuities 7.3 Other 7.4 Totals (Sum of Lines 7.1 to 7.3) 8. Grand Totals (Lines 6.5 + 7.4) DIRECT CLAIMS AND BENEFITS PAID 9. Death benefits	
4. Other considerations 5. Totals (Sum of Lines 1 to 4) DIRECT DIVIDENDS TO POLICYHOLDERS Life insurance: 6.1 Paid in cash or left on deposit 6.2 Applied to pay renewal premiums 6.3 Applied to provide paid-up additions or shorten the endowment or premium-paying period 6.4 Other 6.5 Totals (Sum of Lines 6.1 to 6.4) Annutities: 7.1 Paid in cash or left on deposit 7.2 Applied to provide paid-up annutites 7.3 Other 7.4 Totals (Sum of Lines 7.1 to 7.3) 8. Grand Totals (Lines 6.5 + 7.4) DIRECT CLAIMS AND BENEFITS PAID 9. Death benefits	
5. Totals (Sum of Lines 1 to 4) DIRECT DIVIDENDS TO POLICYHOLDERS Life insurance: 6.1 Paid in cash or left on deposit 6.2 Applied to pay renewal premiums 6.3 Applied to provide paid-up additions or shorten the endowment or premium-paying period 6.4 Other 6.5 Totals (Sum of Lines 6.1 to 6.4) Annuities: 7.1 Paid in cash or left on deposit 7.2 Applied to provide paid-up annuities 7.3 Other 7.4 Totals (Sum of Lines 7.1 to 7.3) 8. Grand Totals (Lines 6.5 + 7.4) DIRECT CLAIMS AND BENEFITS PAID 9. Death benefits	
DIRECT DIVIDENDS TO POLICYHOLDERS Life insurance: 6.1 Paid in cash or left on deposit 6.2 Applied to pay renewal premiums 6.3 Applied to provide paid-up additions or shorten the endowment or premium-paying period 6.4 Other 6.5 Totals (Sum of Lines 6.1 to 6.4) Annuities: 7.1 Paid in cash or left on deposit 7.2 Applied to provide paid-up annuities 7.3 Other 7.4 Totals (Sum of Lines 7.1 to 7.3) 8. Grand Totals (Lines 6.5 + 7.4) DIRECT CLAIMS AND BENEFITS PAID 9. Death benefits	
Life insurance: 6.1 Paid in cash or left on deposit 6.2 Applied to pay renewal premiums 6.3 Applied to provide paid-up additions or shorten the endowment or premium-paying period 6.4 Other 6.5 Totals (Sum of Lines 6.1 to 6.4) Annuities: 7.1 Paid in cash or left on deposit 7.2 Applied to provide paid-up annuities 7.3 Other 7.4 Totals (Sum of Lines 7.1 to 7.3) 8. Grand Totals (Lines 6.5 + 7.4) DIRECT CLAIMS AND BENEFITS PAID 9. Death benefits	
6.1 Paid in cash or left on deposit 6.2 Applied to pay renewal premiums 6.3 Applied to provide paid-up additions or shorten the endowment or premium-paying period 6.4 Other 6.5 Totals (Sum of Lines 6.1 to 6.4) Annuities: 7.1 Paid in cash or left on deposit 7.2 Applied to provide paid-up annuities 7.3 Other 7.4 Totals (Sum of Lines 7.1 to 7.3) 8. Grand Totals (Lines 6.5 + 7.4) DIRECT CLAIMS AND BENEFITS PAID 9. Death benefits	
6.2 Applied to pay renewal premiums 6.3 Applied to provide paid-up additions or shorten the endowment or premium-paying period 6.4 Other 6.5 Totals (Sum of Lines 6.1 to 6.4) Annuities: 7.1 Paid in cash or left on deposit 7.2 Applied to provide paid-up annuities 7.3 Other 7.4 Totals (Sum of Lines 7.1 to 7.3) 8. Grand Totals (Lines 6.5 + 7.4) DIRECT CLAIMS AND BENEFITS PAID 9. Death benefits	
6.2 Applied to pay renewal premiums 6.3 Applied to provide paid-up additions or shorten the endowment or premium-paying period 6.4 Other 6.5 Totals (Sum of Lines 6.1 to 6.4) Annuities: 7.1 Paid in cash or left on deposit 7.2 Applied to provide paid-up annuities 7.3 Other 7.4 Totals (Sum of Lines 7.1 to 7.3) 8. Grand Totals (Lines 6.5 + 7.4) DIRECT CLAIMS AND BENEFITS PAID 9. Death benefits	
endowment or premium-paying period 6.4 Other 6.5 Totals (Sum of Lines 6.1 to 6.4) Annuities: 7.1 Paid in cash or left on deposit 7.2 Applied to provide paid-up annuities 7.3 Other 7.4 Totals (Sum of Lines 7.1 to 7.3) 8. Grand Totals (Lines 6.5 + 7.4) DIRECT CLAIMS AND BENEFITS PAID 9. Death benefits	
6.4 Other 6.5 Totals (Sum of Lines 6.1 to 6.4) Annuities: 7.1 Paid in cash or left on deposit 7.2 Applied to provide paid-up annuities 7.3 Other 7.4 Totals (Sum of Lines 7.1 to 7.3) 8. Grand Totals (Lines 6.5 + 7.4) DIRECT CLAIMS AND BENEFITS PAID 9. Death benefits	
6.5 Totals (Sum of Lines 6.1 to 6.4) Annuities: 7.1 Paid in cash or left on deposit 7.2 Applied to provide paid-up annuities 7.3 Other 7.4 Totals (Sum of Lines 7.1 to 7.3) 8. Grand Totals (Lines 6.5 + 7.4) DIRECT CLAIMS AND BENEFITS PAID 9. Death benefits	
Annuities: 7.1 Paid in cash or left on deposit 7.2 Applied to provide paid-up annuities 7.3 Other 7.4 Totals (Sum of Lines 7.1 to 7.3) 8. Grand Totals (Lines 6.5 + 7.4) DIRECT CLAIMS AND BENEFITS PAID 9. Death benefits	
7.1 Paid in cash or left on deposit 7.2 Applied to provide paid-up annuities 7.3 Other 7.4 Totals (Sum of Lines 7.1 to 7.3) 8. Grand Totals (Lines 6.5 + 7.4) DIRECT CLAIMS AND BENEFITS PAID 9. Death benefits	
7.2 Applied to provide paid-up annuities 7.3 Other 7.4 Totals (Sum of Lines 7.1 to 7.3) 8. Grand Totals (Lines 6.5 + 7.4) DIRECT CLAIMS AND BENEFITS PAID 9. Death benefits	
7.3 Other	
7.4 Totals (Sum of Lines 7.1 to 7.3) 8. Grand Totals (Lines 6.5 + 7.4) DIRECT CLAIMS AND BENEFITS PAID 9. Death benefits	
8. Grand Totals (Lines 6.5 + 7.4) DIRECT CLAIMS AND BENEFITS PAID 9. Death benefits 9. Death benefits	
DIRECT CLAIMS AND BENEFITS PAID 9. Death benefits	
9. Death benefits	
10. Matured endowments	
11. Annuity benefits	
12. Surrender values and withdrawals for life contracts	
13. Aggregate write-ins for miscellaneous direct claims and	
benefits paid	
14. All other benefits, except accident and health	
15. Totals	
DETAILS OF WRITE-INS	
1301	
1302.	
1303.	
1398. Summary of remaining write-ins for Line 13 from overflow	
page	
1335. Tutal (Lilies 1301 tillough 1305 + 1396) (Lilie 13 above)	

	0	rdinary		edit Life nd Individual)	(Group	Inc	dustrial		Total
i i	1	2	3	4	5	6	7	8	9	10
DIRECT DEATH			No. of							
BENEFITS AND MATURED			Ind. Pols.							
ENDOWMENTS			&		No. of					
INCURRED	No.	Amount	Gr. Certifs.	Amount	Certifs.	Amount	No.	Amount	No.	Amount
16. Unpaid December 31,										
prior year										
17. Incurred during current										
year										
Settled during current										
year:										
18.1 By payment in full										
18.2 By payment on										
compromised claims.										
18.3 Totals paid										
18.4 Reduction by										
compromise										
18.5 Amount rejected										
18.6 Total settlements										
19. Unpaid Dec. 31, current										
year (16 + 17 - 18.6)										
					No. of					
POLICY EXHIBIT					Policies					
20. In force December 31,				(a)						
prior year			ļ							
21. Issued during year			ļ		ļ					
22. Other changes to in force										
(Net)			ļ	•••••	ļ					
23. In force December 31				(a)						
of current year										
(a) Includes Individual Credit L	ife Insurance	e: prior year \$,cu	rrent year \$					
Includes Group Credit Life	Insurance: L	oans less than o	r equal to 60	months at issue,	prior year \$, cui	rent year \$		
Loans greater than 60 mon	ths at issue	BUT NOT GREAT	TER THAN 1.	20 MONTHS pric	or year \$, curren	t year \$		

ACCIDENT AND HEALTH INSURANCE

,,,,,,,,,,,,,,,,,,,,,,,,,,,,,,,,,,,,,,,					
	1	2	3	4	5
			Dividends Paid or		
		Direct Premiums	Credited On Direct		Direct Losses
	Direct Premiums	Earned	Business	Direct Losses Paid	Incurred
24. Group policies (b)					
24.1 Federal Employees Health Benefits Plan premium (b)					
24.2 Credit (Group and Individual)					
24.1Federal Employees Health Benefits Plan premium (b)					
24.4 Medicare Title XVIII exempt from state taxes or fees					
Other Individual Policies:					
25.1 Non-cancelable (b)					
25.2 Guaranteed renewable (b)					
25.3 Non-renewable for stated reasons only (b)					
25.4 Other accident only					
25.5 All other (b).					
25.4 Other accident only					
26. Totals (Lines 24 + 24.1 + 24.2 + 24.3 + 24.4 + 25.6)					

(b) For he	ealth business on indicated lines report: Num	ber of perso	ons insured under PPC	managed care produc	cts	and number of per-	sons insured under
indomnit.	, anly products						



DIRECT BUSINESS IN THE STATE OF Consolidated

DURING THE YEAR 2016

NAIC (Group Code 00431	LIFE	INSURANC	E	NAIC Company	Code 00000
	DIRECT PREMIUMS	1	2	3	4	5
	AND ANNUITY CONSIDERATIONS		Credit Life (Group			
		Ordinary	and Individual)	Group	Industrial	Total
1.	Life insurance					
2.	Annuity considerations					
3.	Deposit-type contract funds		XXX		XXX	
	Other considerations					
5.	Totals (Sum of Lines 1 to 4)					
	DIRECT DIVIDENDS TO POLICYHOLDERS					
	Life insurance:					
	6.1 Paid in cash or left on deposit					
	6.2 Applied to pay renewal premiums					
	6.3 Applied to provide paid-up additions or shorten the					
	endowment or premium-paying period					
	6.4 Other				ļ	
	6.5 Totals (Sum of Lines 6.1 to 6.4)				ļ	
	Annuities:					
	7.1 Paid in cash or left on deposit				ļ	
	7.2 Applied to provide paid-up annuities				ļ	
	7.3 Other				·	
	7.4 Totals (Sum of Lines 7.1 to 7.3)				·	
8.	Grand Totals (Lines 6.5 + 7.4)					
۵	DIRECT CLAIMS AND BENEFITS PAID Death benefits					
	Matured endowments					
	Annuity benefits				·	
	Surrender values and withdrawals for life contracts.					
	Aggregate write-ins for miscellaneous direct claims and					
	benefits paid					
14.	All other benefits, except accident and health					
	Totals					
	DETAILS OF WRITE-INS					
1301.						
1302.						
1398.	Summary of remaining write-ins for Line 13 from overflow					
	page				ļ	
1399.	Total (Lines 1301 through 1303 + 1398) (Line 13 above)					

	0	rdinary		edit Life nd Individual)	(Group	In	dustrial		Total
	1	2	3	4	5	6	7	8	9	10
DIRECT DEATH			No. of							
BENEFITS AND MATURED			Ind. Pols.							
ENDOWMENTS			&		No. of					
INCURRED	No.	Amount	Gr. Certifs.	Amount	Certifs.	Amount	No.	Amount	No.	Amount
16. Unpaid December 31, prior year										
17. Incurred during current										
year										
Settled during current										
year:										
18.1 By payment in full			l		<u> </u>				l	
18.2 By payment on										
compromised claims .			l		<u> </u>				<u> </u>	
18.3 Totals paid										
18.4 Reduction by										
compromise			L							
18.5 Amount rejected										
18.6 Total settlements			L		<u> </u>				l	
19. Unpaid Dec. 31, current										
year (16 + 17 - 18.6)										
					No. of					
POLICY EXHIBIT					Policies					
20. In force December 31,				(a)						
prior year				(-)						
21. Issued during year										
22. Other changes to in force (Net)										
23. In force December 31			†	(a)	İ					
of current year				(4)						
(a) Includes Individual Credit L	ife Insurance	e: prior year \$,CU	rrent vear \$		<u> </u>			
Includes Group Credit Life	Insurance: I	oans less than o	r equal to 60	months at issue	prior year \$			rrent year \$		
Loans greater than 60 mor	ths at issue	BUT NOT GREA	TER THAN 1	20 MONTHS pric	or vear \$		Curren	t vear \$		
Loans greater than 00 mor	inio at ioode	DO. NOT OILLA		20 MONTHO PIN	γυαι ψ		, cuitei	ι γυαι ψ		•

ACCIDENT AND HEALTH INSURANCE

,,,,,,,,,,,,,,,,,,,,,,,,,,,,,,,,,,,,,,,					
	1	2	3	4	5
			Dividends Paid or		
		Direct Premiums	Credited On Direct		Direct Losses
	Direct Premiums	Earned	Business	Direct Losses Paid	Incurred
24. Group policies (b)					
24.1 Federal Employees Health Benefits Plan premium (b)					
24.2 Credit (Group and Individual)					
24.1Federal Employees Health Benefits Plan premium (b)					
24.4 Medicare Title XVIII exempt from state taxes or fees					
Other Individual Policies:					
25.1 Non-cancelable (b)					
25.2 Guaranteed renewable (b)					
25.3 Non-renewable for stated reasons only (b)					
25.4 Other accident only					
25.5 All other (b).					
25.4 Other accident only					
26. Totals (Lines 24 + 24.1 + 24.2 + 24.3 + 24.4 + 25.6)					

indemnity only products

ANNUAL STATEMENT FOR THE YEAR 2016 OF THE SOLBERG REINSURANCE COMPANY

EXHIBIT OF LIFE INSURANCE

	EXHIBIT OF LIFE INSURANCE									
	Indu	ıstrial		inary	Credit Life (Grou	ip and Individual)	Group		10	
	1	2	3	4	5	6	Numb		9	
	Number of Policies	Amount of Insurance (a)	Number of Policies	Amount of Insurance (a)		Amount of Insurance (a)	7 Policies	8 Certificates	(a)	Total Amount of Insurance (a)
In force end of prior year			144,905	55,329,238			1	1,998	859,175	(a) 56,188,413
Issued during year										
Reinsurance assumed						.				
Revived during year										
Increased during year (net)										
6. Subtotals, Lines 2 to 5										
7. Additions by dividends during year	XXX		XXX		XXX		XXX	XXX		
Aggregate write-ins for increases										
9. Totals (Lines 1 and 6 to 8)			144,905	55,329,238			1	1,998	859 , 175	56, 188, 413
Deductions during year:										
10. Death			222	62,286		 	XXX	2	250	62,536
11. Maturity							XXX			
12. Disability						ļļ.	XXX			
13. Expiry						ļļ.				
14. Surrender						ļļ.				
15. Lapse			6,981	2,309,035					26,061	2,335,095
16. Conversion							XXX	XXX	XXX	
17. Decreased (net)										
18. Reinsurance						ļļ.				
19. Aggregate write-ins for decreases										
20. Totals (Lines 10 to 19)			7 , 203			 		77	26,311	2,397,632
21. In force end of year (Line 9 minus Line 20)			137 , 702	52,957,916		 	1	1,921	832,865	53,790,781
22. Reinsurance ceded end of year	XXX		XXX		XXX		XXX	XXX		
23. Line 21 minus Line 22	XXX		XXX	52,957,916	XXX	(b)	XXX	XXX	832,865	53,790,781
DETAILS OF WRITE-INS 0801.										
0802.						ļļ.				
0803.						ļ				
0898. Summary of remaining write-ins for Line 8 from overflow page										
0899. Totals (Lines 0801 through 0803 plus 0898) (Line 8 above)										
1901.										
1902.										
1903.										
1998. Summary of remaining write-ins for Line 19 from overflow page										
1999. Totals (Lines 1901 through 1903 plus 1998) (Line 19 above)										

(a) Amounts of life insurance in this exhibit shall be shown in thousands (omit 000) (b) Group \$, Individual \$

ANNUAL STATEMENT FOR THE YEAR 2016 OF THE SOLBERG REINSURANCE COMPANY

EXHIBIT OF LIFE INSURANCE (Continued)

ADDITIONAL INFORMATION ON INSURANCE IN FORCE END OF YEAR						
	Industrial		Ordinary			
		2	3	4		
	1	Amount of Insurance		Amount of Insurance		
	Num er f Folic s	(a)	Number of Policies	(a)		
24. Additions by dividends	XX		XXX			
25. Other paid-up insurance						
26. Debit ordinary insurance	XXX	XXX				

ADDITIONAL INFORM	IATION ON ORDINARY I	NSURANCE		
		uring Year		nd of Year
	(Included	in Line 2)	(Included in Line 21)	
	1	Amount of Insurance	3	Amount of Insurance
Term Insurance Excluding Extended Term Insurance	Number of Policies	(a)	Number of Policies	(a)
27. Term policies-decreasing				
28. Term policies-other			137 , 702	52,957,916
29. Other term insurance-decreasing				
30. Other term insurance	XXX		XXX	
31. Totals, (Lines 27 to 30)			137 , 702	52,957,916
Reconciliation to Lines 2 and 21:				
32. Term additions	XXX		XXX	
33. Totals, extended term insurance	XXX	XXX		
34. Totals, whole life and endowment				
35. Totals (Lines 31 to 34)			137,702	52,957,916

CLASSIFICATION OF AMOUNT OF INSURANCE (a) BY PARTICIPATING STATUS Issued During Year (included in Line 2) In Force End of Year (included in Line 21) Non-Participating Participating Participating Non-Participating 36. Industrial .52,957,916 37. Ordinary 38. Credit Life (Group and Individual) 39. Group ... 832,865 40. Totals (Lines 36 to 39) 53,790,781

ADDITIONAL INFORMATION ON CREDIT LIFE AND GROUP INSURANCE							
	Cred	it Life	Gro	oup			
	1	2	3	4			
	Number of Individual						
	Policies and Group	mount of Insurance		Amount of Insurance			
	Ca tifica es	(a)	Number of Certificates	(a)			
41. Amount of insurance included in Line 2 ceded to other companies	XX		XXX				
42. Number in force end of year if the number under shared groups it southed	JINL						
on a pro-rata basis		XXX		XXX			
43. Federal Employees' Group Life Insurance included in Line 21							
44. Servicemen's Group Life Insurance included in Line 21							
45. Group Permanent Insurance included in Line 21							

ALPHOTAL ROODLETT LALE TO							
46. Amount of additional accidental death benefits in force end of year under ording yealing is a)							
BASIS OF <u>Calculation o</u> f o <u>rdinary</u> t <u>erm in</u> surance							
47. State basis of calculation of (47.1) decreasing term insurance conding (in Fa. liv), some Mc gage Protection, etc., policies and riders and of (47.2) term insurance on							

ADDITIONAL CCIDENT DEATH ENEETS

wife and children under Family, Parent and Children, etc 47 1 47.2

1 OLIGIES WITH DISABLETT I ROVIGIONS										
	Industrial		Ordinary		Credit		Group			
	1	2	3	4	5	6	7	8		
							Number of			
	Number of	Amount of Insurance	Number of	Amount of Insurance	Number of	Amount of Insurance	Certificate	Amount of Insurance		
Disability Provision	Policies	(a)	Policie	(a)	olicies	(a)	s	(a)		
48. Waiver of Premium										
49. Disability Income			\\							
50. Extended Benefits			ХХх	XXX						
51. Other										

POLICIES WITH DISABILITY PROVISIONS

52. Total (a) Amounts of life insurance in this exhibit shall be shown in thousands (omit 000)

(b)

(b) See Paragraph 9 of the Annual Audited Financial Reports in the General section of the annual statement instructions.

EXHIBIT OF NUMBER OF POLICIES, CONTRACTS, CERTIFICATES, INCOME PAYABLE AND ACCOUNT VALUES IN FORCE FOR SUPPLEMENTARY CONTRACTS, ANNUITIES, ACCIDENT & HEALTH AND OTHER POLICIES

SUPPLEMENTARY CONTRACTS								
	Ord	inary	Gr	oup				
	1	2	3	4				
	Involving Life	Not Involving Life	Involving Life	Not Involving Life				
	Contingencies	Contingencies	Contingencies	Contingencies				
In force end of prior year								
2. Issued during year								
3. Reinsurance assumed		—						
4. Increased during year (net)								
5. Total (Lines 1 to 4)								
Deductions during year:								
6. Decreased (net)								
7. Reinsurance ceded								
8. Totals (Lines 6 and 7)								
In force end of year								
10. Amount on deposit		(a)		(a)				
11. Income now payable								
12. Amount of income payable	(a)	(a)	(a)	(a)				

A	NNUITIES			
	Ord	inary	G	roup
	1	2	3	4
	Immediate	Deferred	Contracts	Certificates
In force end of prior year				
Issued during year Reinsurance assumed				
Reinsurance assumed				
Increased during year (net)				
5. Totals (Lines 1 to 4)				
Deductions during year:	1			
6. Decreased (net)				
Decreased (net) Reinsurance ceded				
8. Totals (Lines 6 and 7)				
9. In force end of year				
Income now payable:				
10. Amount of income payable	(a)	XXX	XXX	(a)
Deferred fully paid:				
11. Account balance	XXX	(a)	XXX	(a)
Deferred not fully paid:				
12. Account balance	XXX	(a)	XXX	(a)

		ACCIDENT AN	D HEALTH INSURANC	CE			
	Gr	oup	Cr	edit	Other		
	1	2	3	4	5	6	
	Certificates	Premiums in Force	Policies	Premiums in Force	Policies	Premiums in Force	
 In force end of prior year 							
Issued during year							
Reinsurance assumed							
4. Increased during year (net)		XXX		XXX		XXX	
5. Totals (Lines 1 to 4)		X		XXX		XXX	
Deductions during year:				 			
6. Conversions		XXX	XXX	XXX	XXX	XXX	
7. Decreased (net)		XXX		XXX		XXX	
8. Reinsurance ceded		XXX		XXX		XXX	
9. Totals (Lines 6 to 8)		XXX		XXX		XXX	
10. In force end of year		(a)		(a)		(a)	

DEPOSIT FUNDS AND DIVIDEND ACCUMULATIONS						
	1	2				
		Dividend				
	Deposit Funds	Accumulations				
	Contracts	Contracts				
1. In force end of prior year						
2. Issued during year						
3. Reinsurance assumed						
4. Increased during year (net)						
5. Totals (Lines 1 to 4)						
Deductions during year:						
6. Decreased (net)						
7. Reinsurance ceded						
8. Totals (Lines 6 and 7)						
9. In force end of year						
10. Amount of account balance	(a)	(a)				

⁽a) See Paragraph 9 of the Annual Audited Financial Reports in the General section of the annual statement instructions.

FORM FOR CALCULATING THE INTEREST MAINTENANCE RESERVE

Interest Maintenance Reserve	
	1 Amount
Reserve as of December 31, prior year	(96,528)
Current year's realized pre-tax capital gains/(losses) of \$	
Adjustment for current year's liability gains/(losses) released from the reserve	
4. Balance before reduction for amount transferred to Summary of Operations (Line 1 + Line 2 + Line 3)	462,830
5. Current year's amortization released to Summary of Operations (Amortization, Line 1, Column 4)	21,367
6. Reserve as of December 31, current year (Line 4 minus Line 5)	441,463

	Amortization						
		1	2	3	4		
	Year of Amortization	Reserve as of December 31, Prior Year	Current Year's Realized Capital Gains/(Losses) Transferred into the Reserve Net of Taxes	Adjustment for Current Year's Liability Gains/(Losses) Released From the Reserve	Balance Before Reduction for Current Year's Amortization (Cols. 1+2+3)		
1.	2016	(3,306)	24,673		21,367		
	2017		50,563		45,074		
3.	2018	(9,779)	52,899		43,120		
4.	2019		54,906		39,975		
5.	2020	(20,546)	57,011		36 , 465		
6.	2021	(20, 192)	59,676				
7.	2022	(15,371)	56,750				
	2023	, , ,	49,549				
	2024		41,691		37 , 163		
10.	2025	1,196	33,503		34,699		
	2026		24,889		27 ,881		
	2027		18,671				
	2028		14,983				
	2029		10,834				
	2030		6,454		6,615		
16.	2031		2,305		2,305		
	2032						
	2033						
	2034						
	2035						
	2036						
	2037						
	2038						
	2039						
	2040						
	2041						
	2042						
28.	2043						
	2044						
	2045						
	2046 and Later						
	Total (Lines 1 to 31)	(96,528)	559,358		462,830		

29

ANNUAL STATEMENT FOR THE YEAR 2016 OF THE SOLBERG REINSURANCE COMPANY

ASSET VALUATION RESERVE

	710011	Default Component	ITTEGETTE	<u> </u>	Equity Component		
	1 Other Than Mortgage Loans	2 Mortgage Loans	3 Total (Cols. 1+2)	4 Common Stock	5 Real Estate and Other Invested Assets	6 Total (Cols. 4+5)	7 Total Amount (Cols. 3+6)
Reserve as of December 31, prior year	271,770		271,770				271,770
Realized capital gains/(losses) net of taxes-General Account							
3. Realized capital gains/(losses) net of taxes-Separate Accounts							
4. Unrealized capital gains/(losses) net of deferred taxes-General Account							
5. Unrealized capital gains/(losses) net of deferred taxes-Separate Accounts							
6. Capital gains credited/(losses charged) to contract benefits, payments or reserves							
7. Basic contribution	57,701		57,701				57,701
8. Accumulated balances (Lines 1 through 5 - 6 + 7)	329,471		329,471				
9. Maximum reserve	343,802		343,802				
10. Reserve objective	244,944		244,944				244,944
11. 20% of (Line 10 - Line 8)	(16,905)		(16,905)				(16,905)
12. Balance before transfers (Lines 8 + 11)	312,565		312,565				
13. Transfers							
14. Voluntary contribution							
15. Adjustment down to maximum/up to zero							
16. Reserve as of December 31, current year (Lines 12 + 13 + 14 + 15)	312,565		312,565				312,565

ASSET VALUATION RESERVE BASIC CONTRIBUTION, RESERVE OBJECTIVE AND MAXIMUM RESERVE CALCULATIONS DEFAULT COMPONENT

					LI COIVII	OILLI						
			1	2	3	4	Basic	Contribution	Rese	erve Objective	Maxim	num Reserve
Line Num- ber	NAIC Designation	Description	Book/Adjusted Carrying Value	Reclassify Related Party Encumbrances	Add Third Party Encumbrances	Balance for AVR Reserve Calculations (Cols. 1+2+3)	5 Factor	6 Amount (Cols. 4x5)	7 Factor	8 Amount (Cols. 4x7)	9 Factor	10 Amount (Cols. 4x9)
	İ	LONG-TERM BONDS		,		1		,				,
1		Exempt Obligations		XXX	XXX							
2	1	Highest Quality		XXX	XXX	63,770,649	0.0004	25,508	0.0023	146,672	0 .0030	191,312
3	2	High Quality		XXX	XXX	16,943,374	0.0019	32,192	0 .0058	98,272	0 .0090	152,490
4	3	Medium Quality		XXX	XXX		0.0093		0 .0230		0 .0340	
5	4	Low Quality		XXX	XXX		0.0213		0 .0530		0.0750	
6	5	Lower Quality		XXX	XXX		0.0432		0 .1100		0 . 1700	
7	6	In or Near Default		XXX	XXX				0.2000		0.2000	
8		Total Unrated Multi-class Securities Acquired by Conversion		XXX	XXX		XXX		XXX		XXX	
9		Total Long-Term Bonds (Sum of Lines 1 through 8)	123,797,293	XXX	XXX	123,797,293	XXX	57,701	XXX	244,944	XXX	343,802
		PREFERRED STOCK										
10	1	Highest Quality		XXX	XXX		0.0004		0.0023		0 .0030	
11	2	High Quality		XXX	XXX		0.0019 .		0 .0058		0 .0090	
12	3	Medium Quality		XXX	XXX		0.0093		0.0230		0.0340	
13	4	Low Quality		XXX	XXX		0.0213		0 .0530		0 .0750	
14	5	Lower Quality		XXX	XXX		0.0432		0 . 1100		0 . 1700	
15	6	In or Near Default		XXX	XXX				0.2000		0.2000	
16		Affiliated Life with AVR		XXX	XXX							
17		Total Preferred Stocks (Sum of Lines 10 through 16)		XXX	XXX		XXX		XXX		XXX	
		SHORT-TERM BONDS										
18		Exempt Obligations		XXX	XXX							
19	1	Highest Quality		XXX	XXX		0.0004		0.0023		0 .0030	
20	2	High Quality		XXX	XXX		0.0019		0 .0058		0 .0090	
21	3	Medium Quality		XXX	XXX		0 .0093		0 .0230		0 .0340	
22	4	Low Quality		XXX	XXX		0.0213		0 .0530		0 .0750	
23	5	Lower Quality		XXX	XXX		0.0432		0 .1100		0 . 1700	
24	6	In or Near Default		XXX	XXX				0.2000		0.2000	
25		Total Short-Term Bonds (Sum of Lines 18 through 24)		XXX	XXX		XXX		XXX		XXX	
		DERIVATIVE INSTRUMENTS										
26		Exchange Traded		XXX	XXX		0.0004		0.0023		0 .0030	
27	1	Highest Quality		XXX	XXX		0.0004		0.0023		0 .0030	
28	2	High Quality		XXX	XXX		0 .0019		0 .0058		0.0090	
29	29 3 30 4 31 5	Medium Quality		XXX	XXX		0 .0093		0.0230		0 .0340	
		Low Quality		XXX	XXX		0 .0213		0 .0530		0.0750	
		Lower Quality		ХХХ	XXX		0.0432		0 .1100	ļ	0 . 1700	
32	6	In or Near Default		XXX	XXX	<u> </u>			0.2000		0.2000	
33		Total Derivative Instruments		XXX	XXX		XXX		XXX		XXX	
34		Total (Lines 9 + 17 + 25 + 33)	123,797,293	XXX	XXX	123,797,293	XXX	57,701	XXX	244,944	XXX	343,802

ASSET VALUATION RESERVE (Continued) BASIC CONTRIBUTION, RESERVE OBJECTIVE AND MAXIMUM RESERVE CALCULATIONS DEFAULT COMPONENT

			1	2	3	4	Basic	Contribution	Reser	rve Objective	Maxim	um Reserve
							5	6	7	8	9	10
Line						Balance for AVR						
Num-	NAIC		Book/Adjusted	Reclassify Related	Add Third Party	Reserve Calculations		Amount		Amount		Amount
ber	Designation	Description	Carrying Value	Party Encumbrances	Encumbrances	(Cols. 1+2+3)	Factor	(Cols. 4x5)	Factor	(Cols. 4x7)	Factor	(Cols. 4x9)
		MORTGAGE LOANS										
		In Good Standing:										
35		Farm Mortgages - CM1 - Highest Quality		ļ	XXX	ļ	0.0010		0.0050		0.0065	
36		Farm Mortgages - CM2 - High Quality			XXX		0.0035		0.0100		0.0130	
37		Farm Mortgages - CM3 - Medium Quality			XXX	ļ	0.0060		0 .0175		0.0225	
38		Farm Mortgages - CM4 - Low Medium Quality			XXX		0 .0105		0 .0300		0.0375	
39		Farm Mortgages - CM5 - Low Quality		ļ	XXX	ļ	0.0160		0 .0425		0.0550	
40		Residential Mortgages - Insured or Guaranteed			XXX		0.0003		0.0006		0.0010	
41		Residential Mortgages - All Other			XXX		0 .0013		0 .0030		0.0040	
42		Commercial Mortgages - Insured or Guaranteed		ļ	XXX		0.0003		0 .0006		0.0010	
43		Commercial Mortgages - All Other - CM1 - Highest Quality		ļ	XXX	ļ	0.0010		0 .0050		0.0065	
44		Commercial Mortgages - All Other - CM2 - High Quality		ļ	XXX		0.0035		0.0100		0.0130	
45		Commercial Mortgages - All Other - CM3 - Medium Quality			XXX		0.0060		0.0175		0.0225	
46		Commercial Mortgages - All Other - CM4 - Low Medium Quality		ļ	XXX		0.0105		0 .0300		0.0375	
47		Commercial Mortgages - All Other - CM5 - Low Quality		ļ	ХХХ	ļ	0 .0160 <u>.</u>		0.0425		0.0550	
		Overdue, Not in Process:										
48		Farm Mortgages			XXX		0.0420		0.0760		0.1200	
49		Residential Mortgages - Insured or Guaranteed			XXX		0.0005		0.0012		0.0020	
50		Residential Mortgages - All Other			XXX		0 .0025		0.0058		0.0090	
51		Commercial Mortgages - Insured or Guaranteed		ļ	XXX	ļ	0 .0005		0 .0012		0.0020	
52		Commercial Mortgages - All Other			XXX		0.0420		0.0760		0.1200	
		In Process of Foreclosure:										
53		Farm Mortgages			XXX				0.1700		0 . 1700	
54		Residential Mortgages - Insured or Guaranteed			XXX				0.0040		0.0040	
55		Residential Mortgages - All Other			XXX				0.0130		0.0130	
56		Commercial Mortgages - Insured or Guaranteed			XXX				0.0040		0.0040	
57		Commercial Mortgages - All Other			XXX				0.1700		0.1700	
58		Total Schedule B Mortgages (Sum of Lines 35 through 57)			XXX		XXX		XXX		XXX	
59		Schedule DA Mortgages			XXX		0.0030		0.0100		0.0130	
60		Total Mortgage Loans on Real Estate (Lines 58 + 59)			XXX		XXX	•	XXX	•	XXX	

AVR - Equity Component

NONE

Asset Valuation Reserve RSA

NONE

Schedule F - Claims

NONE

Schedule H - Part 1

NONE

Schedule H - Part 2

NONE

Schedule H - Part 3

NONE

Schedule H - Part 4

NONE

Schedule H - Part 5 - Health Claims

NONE

ANNUAL STATEMENT FOR THE YEAR 2016 OF THE SOLBERG REINSURANCE COMPANY

SCHEDULE S - PART 1 - SECTION 1

Reinsurance Assumed Life Insurance, Annuities, Deposit Funds and Other Liabilities
ife or Disability Contingencies, and Polyted Reposits Listed by Reinsured Company as of December 31. Current Ver-

Without Life or Disability Contingencies, and Related Benefits Listed by Reinsured Company as of December 31, Current Year											
1	2	3	4	5	6	7	8	9	10	11	12
NAIC			Name		Type of				Reinsurance	Modified	
Company	ID	Effective	of	Domiciliary	Reinsurance	Amount of In Force			Payable on Paid	Coinsurance	Funds Withheld
Code	Number	Date	Reinsured	Jurisdiction	Assumed	at End of Year	Reserve	Premiums	and Unpaid Losses	Reserve	Under Coinsurance
General Acc	count - Affiliate	es - U.S Captiv	re								
General Acco	ount - Affiliates	s - U.S Other									
66044	46-0164570	12/31/2011	MIDLAND NATL LIFE INS CO.	IA	COFW/I	32,034,082,683	456,240,745	78,601,135			111,040,464
66974	36-2428931		NORTH AMER CO LIFE & HLTH INS.	IA	COFW/I	21,756,698,271	327,185,907	55,910,954			
		- Affiliates - U.				53,790,780,954	783,426,653	134,512,088			200,079,365
		- Affiliates - U.				53,790,780,954	783,426,653	134,512,088			200,079,365
		s - Non-U.S Cap									
		s - Non-U.S Oth									
		- Affiliates - To				53,790,780,954	783,426,653	134,512,088			200,079,365
		ates – U.S. Non-Af									
		ates - Non-U.S. N									_
		- Total General A				53,790,780,954	783,426,653	134,512,088			200,079,365
		es – U.S. – Capti									
		es – U.S. – Other									
		es - Non-U.S 0									
		es - Non-U.S 0									
		lliates – U.S. Nor									
		liates - Non-U.S.									
2399999 -	lotal U.S. (Sum	of 0399999, 08999	99, 1499999 and 1999999)			53,790,780,954	783,426,653	134,512,088			200,079,365
		ļ							ļ		
	·····	 							 		
	· · · · · · · · · · · · · · · · · · ·	†							·		
		 							tt		
									İ		
	• • • • • • • • • • • • • • • • • • •	İ									
	· · · · · · · · · · · · · · · · · · ·	<u> </u>							ļ		
		ļ							ļ		
		ļ							ļ		
		ł				·····			ł		
		†							ł		
	·····	 							†		
		t							†		1
	• • • • • • • • • • • • • • • • • • •	İ							1		<u> </u>
	• • • • • • • • • • • • • • • • • • • •	1									
		ļ									
0000000	Total (Sum of 1	199999 and 229	9999)		•	53,790,780,954	783,426,653	134,512,088			200,079,365

Schedule S - Part 1 - Section 2

NONE

Schedule S - Part 2

NONE

Schedule S - Part 3 - Section 1

NONE

Schedule S - Part 3 - Section 2

NONE

Schedule S - Part 4

NONE

Schedule S - Part 5

NONE

Schedule S - Part 6

NONE

Schedule S - Part 7

NONE

ANNUAL STATEMENT FOR THE YEAR 2016 OF THE SOLBERG REINSURANCE COMPANY

SCHEDULE T—PREMIUMS AND ANNUITY CONSIDERATIONS

Allocated by States and Territories Direct Business Only Life Contracts Accident and Health Insurance Premiums, Including Policy, Membership and Other Fees Life Total Other Considerations Columns 2 through 5 Deposit - Type Contracts Annuity Considerations Active States, Etc. 2. Alaska AK 3. Arizona ΑZ Arkansas ΔR 5. California CA Colorado Connecticut СТ Delaware DE District of Columbia DC 10. Florida FL Georgia 12. Hawaii н Idaho. 14. Illinois IL 15. Indiana IN. 16. 17. Kansas KS 18. Kentucky KY. Louisiana 19. LA ME 20. Maine .. 21. Maryland . MD 22. Massachusetts MA Michigan 24. Minnesota MN 25. Mississippi MS 26. Missouri MΩ 27. Montana MT 28. NE 29. Nevada NV New Hampshire New Jersey 31. N.I New Mexico NM 32. 33. New York NY 34. North Carolina NC 35. ND North Dakota 36. Ohio ОН 37. Oklahoma OK Oregon . 38. OR 39. Pennsylvania PA Rhode Island RI 41 South Carolina SC 42. South Dakota . SD 43. Tennessee TN 44. Texas . TX 45. Utah . UT 46. Vermont VT 47. Virginia . VA 48. Washington WA wv 49. West Virginia 50 Wisconsi ۱۸/۱ 51. Wyoming WY 52. American Samoa AS 53. Guam GU Puerto Rico . PR. 55. US Virgin Islands VI 56. Northern Mariana Islands.. .MP Canada . 58 Aggregate Other Alien .. OT XXX 59. Subtotal. a) ... Subtotal
Reporting entity contributions for employee benefits plans
Dividends or refunds applied to purchase paid-up additions and annuities
Dividends or refunds applied to shorten endowment or premium paying period
Premium or annuity considerations waived under disability or other contract provisions
Aggregate other amounts not allocable by State 90. XXX 91. XXX. XXX. 93. XXX. 94. Aggregate other amounts not allocable by State XXX. Totals (Direct Business) . XXX 134.512.088 134.512.088 96. Plus reinsurance assumed XXX Totals (All Business) . ХХХ 134,512,088 98. Less reinsurance ceded XXX Totals (All Business) less Reinsurance Ceded ХХХ 134.512.088 134,512,088 99. (b) DETAILS OF WRITE-INS XXX 58002. XXX. XXX. 58003 58998. Summary of remaining write-ins for Line 58 from XXX 58999 XXX 58 above) 9401. ХХХ 9402. XXX 9498. Summary of remaining write-ins for Line 94 from XXX. 9499. XXX

above)
(L) Licensed or Chartered - Licensed Insurance Carrier or Domiciled RRG; (R) Registered - Non-domiciled RRGs; (Q) Qualified - Qualified or Accredited Reinsurer; (E) Eligible - Reporting Entities eligible or approved to write Surplus Lines in the state; (N) None of the above - Not allowed to write business in the state.

Explanation of basis of allocation by states, etc., of premiums and annuity considerations All premiums are reinsurance assumed and does not require an allocation by state.

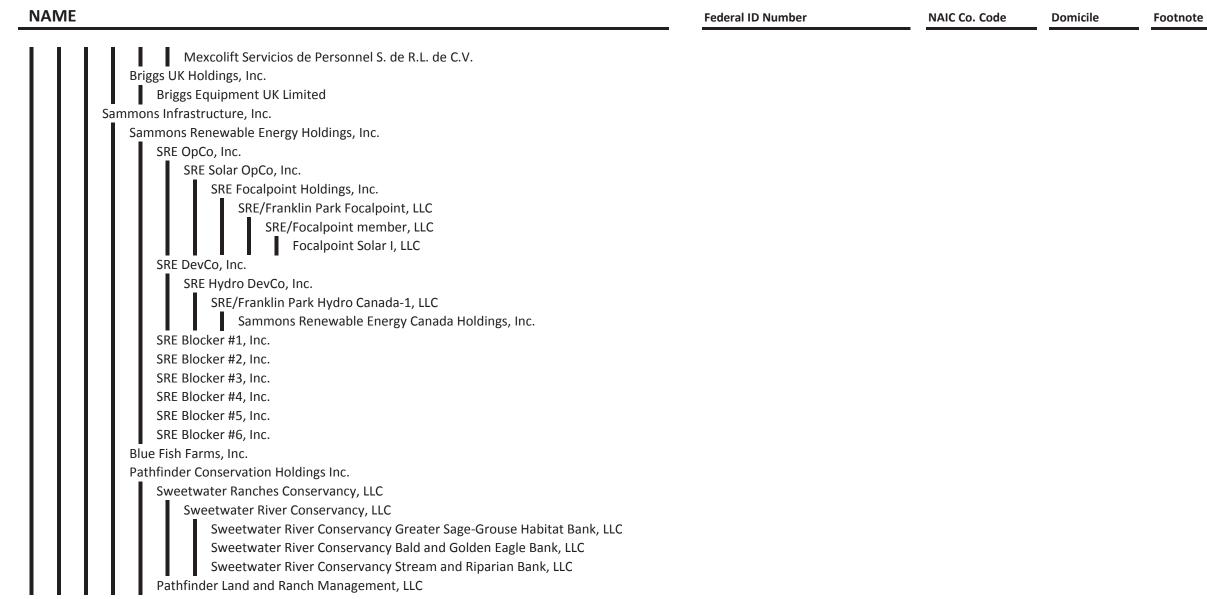
⁽a) Insert the number of L responses except for Canada and Other Alien.
(b) Column 4 should balance with Exhibit 1, Lines 6.4, 10.4 and 16.4, Cols. 8, 9 and 10, or with Schedule H, Part 1, Column 1, Line 1 indicate which; Exhibit 1, Lines 6.4, 10.4 and 16.4, Cols. 8, 9 and 10.

ANNUAL STATEMENT FOR THE YEAR 2016 OF THE SOLBERG REINSURANCE COMPANY

SCHEDULE T – PART 2 INTERSTATE COMPACT – EXHIBIT OF PREMIUMS WRITTEN Allocated By States and Territories

			î	Direct Bus	I .	-	
		1 Life	2	3 Disability Income	4 Long-Term Care	5	6
States, Etc.		(Group and Individual)	Annuities (Group and Individual)	(Group and Individual)	(Group and Individual)	Deposit-Type Contracts	Totals
1. Alabama	AL						
2. Alaska							
3. Arizona	AZ						
4. Arkansas	AR						
5. California	CA						
6. Colorado	CO						
7. Connecticut	CT						
8. Delaware	DE						
9. District of Columbia	DC						
10. Florida	FL						
11. Georgia							
12. Hawaii							
13. Idaho							
14. Illinois		• • • • • • • • • • • • • • • • • • • •					
15. Indiana							1
16. lowa							1
	KS		·			l	1
17. Kansas			-			l	1
18. Kentucky							-
19. Louisiana			-				-
20. Maine							-
21. Maryland							-
22. Massachusetts							
23. Michigan							
24. Minnesota							
25. Mississippi	MS						
26. Missouri	MO						
27. Montana	TM						
28. Nebraska	NE						
29. Nevada	NV						
30. New Hampshire	NH						
31. New Jersey	NJ						
32. New Mexico	NM						
33. New York							
34. North Carolina							
35. North Dakota							
36. Ohio	OH						
37. Oklahoma							
38. Oregon	OR						1
39. Pennsylvania	-						
40. Rhode Island							1
40. Knode Island 41. South Carolina			-	·····		l	1
			-	·····		l	1
42. South Dakota							-
43. Tennessee			-				-
44. Texas	TX					·	·
45. Utah			-			····	·
46. Vermont							-
47. Virginia			-			ļ	
48. Washington							.
49. West Virginia						ļ	.
50. Wisconsin						ļ	.
51. Wyoming	WY					ļ	
52. American Samoa	AS						
53. Guam							
54. Puerto Rico							
55. US Virgin Islands							
56. Northern Mariana Islands							
57. Canada		•				1	1
58. Aggregate Other Alien							
JU. AUGIEURIE VIIIEI AIIEII	U I	L	.1	L	L	1	

NAME		Federal ID Number	NAIC Co. Code	Domicile	Footnote
ammons Enterprises, Inc. ESOT					
Sammons Enterprises, Inc.					
Consolidated Investment Services, Inc.					
Asheville Resolution Corporation					
GPI Ventures, LLC					
Community Investments, Inc.					
Sammons Corporation					
Sammons Financial Group, Inc.					
Sammons Securities, Inc.					
Sammons Financial Network, LLC					
Midland National Life Insurance Company		46-0164570	66044	IA	
MNL Reinsurance Company		27-4013872		IA	
Solberg Reinsurance Company		61-1583842		IA	
Midland National Services Corporation, LLC					
North American Company for Life and Health Insurance		36-2428931	66974	IA	
Sammons Retirement Solutions, Inc.					
Property Disposition, Inc.					
Briggs International, Inc.					
Briggs Equipment, Inc.					
Controladora Briggs de Mexico S. de R.L. de C.V.					
Forklift Operations de Mexico, S.A. de C.V.					
Mexcolift Servicios de Personnel S. de R.L. de C.V.					
Montacargas Yale, de Mexico S.A. de C.V.					
Briggs Equipment, S.A. de C.V.					
Briggs Equipment Mexico, Inc.					
Controladora Briggs de Mexico S. de R.L. de C.V.					
Montacargas Yale, de Mexico S.A. de C.V.	р				
Briggs Equipment, S.A. de C.V.					
Forklift Operations de Mexico, S.A. de C.V.					



NAME		Federal ID Number	NAIC Co. Code	Domicile	Footnote
111	Sammons Equity Alliance, Inc.				
	Compatriot Capital, Inc.				
	JLB Chapman LP				
	CCE Funding LLC				
	SRI Ventures, LLC				
	1900 Capital, Inc.				
	ASG Mortgage Investors, LLC				
	DBI/ASG Mortgage Acquisition Fund I, LP				
	GASG Co-Investor Fund I, LP				
	Heights 2, LLC d/b/a WSGEV Holdings, LP				
	CCI Historic, Inc.				
	Village Green Consolidated LLC				
	Albion Residential LLC				
	VGH/Dallas LLC				
	Village Green Holding LLC				
	Village Green Management Company LLC				
	Village Green Construction LLC				
	Village Green Communications LLC				
	V-Suites LLC				
	Southside Works Holding LLC				
	Southside Works City Apartments LLC				
	Morrow Park Holding LLC				
	VG Morrow Park Capital LLC				
	Morrow Park City Apartments LLC				
	CCI/HTC, Inc.				
	VGH Credit LLC				
	SLBCA Holding LLC				
	Soo Line Building City Apartments LLC				
	SLBCA Developer LLC				

NAME		Federal ID Number	NAIC Co. Code	Domicile	Footnote
1.1.1	SLBCA Holding LLC				
111	Soo Line Building City Apartments LLC				
\mathbf{I}	E2M Holdings, LLC				
111	E2M Partners, LLC				
111	E2M General Partner II, LLC				
\mathbf{I}	E2M Fund II Holdco, LP				
\mathbf{I}	E2M/SRC Investment Company, LLC				
111	KDC Holdings, LLC				
111	E2M General Partner III, LLC				
111	E2M Strategic Fund (Fund A), LP				
111	E2M/CCI Grapevine II Holdings, LLC				
111	E2M Grapevine II, LLC				
111	E2M Villas at RPW, LLC				
111	E2M/CCI Villas at RPW Holdings, LLC				
111	Ann Arbor City Apartments LLC				
111	VG Morrow Park Capital LLC				
111	Morrow Park City Apartments LLC				
111	JHCCI Leasing LLC				
111	JLB Partners LLC				
111	JLB Chapman LP				
111	JLB BUILDERS LLC				
111	JLB REALTY LLC				
111	JLB RESIDENTIAL LLC				
111	RHDFJ Partners, LP				
111	JLB 2728 Cedar Springs, LP				
111	JLB McLean LLC				
	JLB Center Street, LP				
1	JLB Winhall, LP				
1 1 1	JLB Stafford Land LP				


NAME		Federal ID Number	NAIC Co. Code	Domicile	Footnote
111	JLB 99 West Paces Ferry LLC				
	Amicus Operating Partners LLC				
111	Amicus Investors LLC				
- 1 1 1	SLF II-McCarty Investors, LP				
	SLF II-McCarty Investors II, LP				
	Aureus Group, LLC				
	AFSP Fund I Partners, LLC				
111	CP Aureus FSP, LP				
	Eiger Partners, LP				
111	Eiger Fund I, LP				
	Longhorn Trail Ranch II, Ltd.				
	Ski Partners, LLC				
111	Ski Partners II, LLC				
	Sammons Capital, Inc.				
111	Enterhealth, LLC				
111	Sammons Power Development, Inc.				
111	Otter, Inc.				
111	Gila Bend Power Partners, LLC				
111	Pathfinder Renewable Wind Energy, LLC				
111	SAGE Assets, Inc.				
	Guggenheim Capital, LLC				
	Guggenheim Partners, LLC				
	Guggenheim Knights of Security, LLC				
	Guggenheim SBC Holdings, LLC				
	Security Benefit Corporation				
	CH Funding, LLC				
111	First Sec Bft Life Ins & Annuity Co of NY	13-3797548	60084	NY	
	Security Benefit Life Insurance Company	48-0409770	68675	KS	
1 1 1	SecBen GBM Investco, LLC				

5

STATEMENT AS OF December 31, 2016

NAME		Federal ID Number	NAIC Co. Code	Domicile	Footnote
	Security Distributors, LLC SAILES 2-0, LLC SAILES 2, LLC Gennessee Insurance Agency, LLC CF-G Funding, LLC CF-G Funding II, LLC				
	CF-G Funding III, LLC Dunbarre Insurance Agency, LLC DNBR Funding, LLC DNBR Funding II, LLC IDF investment entities Trigger Investco, LLC SB Funding 2016-2, LLC				
	Note Funding II, LLC Note Funding OHA, LLC DLSV 2015-1,LLC Note Funding OHA II, LLC Security Benefit Business Services, LLC				
	se2 Holdco, LLC se2 Holdings, Inc. SE2 Information Services Ireland Limited se², LLC Security Benefit Academy, Inc. Security Financial Resources, Inc.				
	N318MM, LLC SB Funding 2016-1, LLC NF - GPIM, LLC Note Funding 1892, LLC Cardamom RE HQ, LLC				

NAME	Federal ID Number	NAIC Co. Code	Domicile	Footnote
CH Kansas, LLC KAL Aircraft, LLC SBL Holdings, Inc. Maranon Senior Credit IV, LLC SB Custody, LLC Mayfair Portfolio Trust, LLC se² Holdings, LLC. SL Funding, LLC Padfield AH, LLC Corporate Funding VIII, LLC EL Funding, LLC Eldridge Services Inc. Eldridge Executive Services LLC Eldridge Business Services LLC Primary Issue Anchor Separate Account LLC EBSAM LLC Eldridge Aircraft Services LLC Vectura Services LLC Primary Issue Anchor Separate Account LLC EBSAM LLC Eldridge Aircraft Services LLC Onte Funding 1892-2, LLC Steamboat Portfolio Trust, LLC Sports Media Technology Corporation LSB Funding LLC Canon Portfolio Trust, LLC Four Six Four Aircraft LLC Four Six Four Aircraft LLC Four Six Four Aircraft LLC Four Six Four Aircraft LLC Four Six Four Aircraft LAK (Ireland) Parent Limited Four Six Four Aircraft LAK (Ireland) LLimited	Federal ID Number	NAIC Co. Code	Domicile	Footnote



NAME		Federal ID Number	NAIC Co. Code	Domicile	Footnote
NAME	Wanamaker Portfolio Trust, LLC RTF II, LLC SBC Civic Center LLC 9350 Civic Center JV, LLC 9350 Civic Center Drive, LLC CardCash Holdings, LLC Replay Technology Funding, LLC A24 Films, LLC SB Directional Aviation LLC MF Master Seed Co., LLC	Federal ID Number	NAIC Co. Code	Domicile	Footnote
	MF Seed Co., LLC Aurify Brands, LLC PD Holdings LLC 100 N. Cresent Holdings LLC 100 N. Crescent LLC Elliott Bay Healthcare Realty Holdings LLC Elliott Bay Healthcare Realty LLC Stone Secured investment entities Eldridge Equipment Finance LLC				
	Stonebriar Holdings LLC Stonebriar Finance Holdings LLC SCF Funding LLC SCF Rail Leasing LLC SCF Servicing Company LLC SCF Realty Capital LLC SCF RC Funding I LLC SCF RC Funding II LLC SCF RC Funding III LLC SCF RC Funding III LLC SCFRC-HW LLC				

NAME	Federal ID Number	NAIC Co. Code	Domicile	Footnote
	SCFRC-HW-V LLC SCF Realty Capital Trust LLC SCFRC Master Funding I LLC SCFRC-HW-1815 Quintard Avenue-Anniston LLC SCFRC-HW-2421 South MacArthur Drive-Alexandria LLC SCFRC-HW-3355 International Boulevard-Brownsville LLC SCFRC-HW-4555 West Forest Home Avenue-Greenfield LLC SCFRC-HW-528 South Broadway-Salem LLC SCFRC-HW-7434 North Vancouver Avenue-Portland LLC SCFRC-HW-7434 North Vancouver Avenue-Springfield LLC SCFRC-HW-839 North Glenstone Avenue-Springfield LLC SCFRC-HW-8584 West Dempster Street-Niles LLC SCFRC-HW-909 North Kingshighway Blvd-St. Louis LLC SCFRC-HW-909 North Kingshighway Blvd-St. Louis LLC Stonebriar Commercial Finance Canada Inc. Stonebriar Commercial Finance LLC SCF Equipment Trust 2016-1 LLC SCF Business Aviation LLC ACS Nextant Holdings LLC Nextant Aircraft, LLC Nextant Aircraft 9017, LLC Nextant Aircraft 9054, LLC FX Leasing, LLC GIV-X 4330, LLC GIV-X 4332, LLC 45-501, LLC 45-501, LLC 45-506, LLC BD-700-1A10 9147, LLC			

NAME		Federal ID Number	NAIC Co. Code	Domicile	Footnote
GF	BD-100-1A10 20084, LLC GIV-X 4334, LLC SA Leasing, LLC SA Leasing II, LLC PC-12/47E 1525, LLC PC-12/47E 1533, LLC SCF Maverick LLC SCF Goose LLC SCF Merlin LLC Epic Aero, Inc. Sojourn Aviation Company, LLC Everest Fuel Management, LLC One Sky Flight, LLC Flexjet Limited Volare Acquisitions, Limited Volare Acquisitions, Limited Flairjet Ltd. Flexjet, LLC Flight Options, LLC Sentient Holdings, LLC Sentient Holdings, LLC Sentient Jet, LLC GPFT Holdco, LLC Guggenheim Insurance Holdco, LLC				
	GFMH, LLC f/k/a Generation Financial Mortgage, LLC PLIC Holdings, LLC Paragon Life Insurance Co of Indiana	27-4549235	14029	IN	

	Federal ID Number	NAIC Co. Code	Domicile	Footnote
EquiTrust Manager, LLC Guggenheim Insurance Services, LLC EquiTrust Insurance Services, LLC GIS Administrative Services, LLC Guggenheim Holdco Sub, LLC Edison IS Holdings, LLC Juneau IS Holdings, LLC DLPG, LLC DLPG II, LLC DLPG II Executive, LLC Guggenheim-meZocliq Holdings, LLC GLAC Holdings, LLC GLAC Holdings, LLC GLAC Holdings, LLC GLAC Investment Holdings, LLC GLAC Investment Holdings II, LLC GLAC Investment Holdings III, LLC Elsmere Insurance Agency, LLC ELSL Funding entities Efland Funding Entities Efland Funding, LLC GLAC GBM Investco, LLC GLAC GBM Investco, LLC GLAC GBM Investco, LLC Green Lake Holdings, LLC	43-1380564 47-3023521	83607 15691	DE TX	Footnote

NAME		Federal ID Number	NAIC Co. Code	Domicile	Footnote
	Scottwell Funding, LLC Saxondale Funding, LLC Sifton Road Funding, LLC Sentry Funding entities Sudbourne Funding, LLC Stonefire Investors, LLC Retail Investors III, LLC Tomorrow, LLC Guggenheim Life 1099 Reporting Company, LLC Anchorage G Holdings, LLC Fashion Funding, LLC BCBG Max Azria Global Holdings, LLC Fashion Funding II, LLC Fashion Funding III, LLC Saadiyat GSTF IV, LLC Hesa GSTF V, LLC Hesa GSTF V, LLC Siscay GSTF III, LLC Venice GSTF I, LLC Corporate Funding VI, LLC AF V - VII entities LSFCA entities Kitts Hill Funding entities Corporate Funding V, LLC LCLF investment entities				
	Caprock Funding entities				
_	Guggenheim Fund Solutions, LLC GFS Management (Ireland) Limited				

NAME		Federal ID Number	NAIC Co. Code	Domicile	Footnote
	GFS Funds Public Limited Company GFS UCITS Fund Public Limited Company GFS MAP (Ireland) entities GFS Map (U.S.) entities SFVII GP, LLC Guggenheim Holdco Sub II, LLC Guggenheim Loan Agent, LLC Guggenheim Alternative Asset Management, LLC Guggenheim Management, LLC Guggenheim Advisors, LLC Guggenheim Advisors (Cayman) Ltd. GPC Portfolio Companies Guggenheim Advisors Funds				
	Aircraft Mgmt. Company, LLC				
	Guggenheim Commercial Real Estate Finance, LLC				
	Guggenheim Commercial Real Estate Finance (CA), Inc.				
	Guggenheim Partners India Holdings, LLC				
	Guggenheim Partners India Limited (Cayman) Guggenheim Partners Mauritius I, Ltd. Guggenheim Partners Mauritius II, Ltd. Guggenheim Capital Management (Asia) Private Limi Guggenheim Partners India GP, LLC Thomas Weisel India Opportunity Fund, LP GP India Opportunities Feeder Fund, LP	ited			
	Guggenheim Partners India Management, LLC				
	Guggenheim Real Estate LLC				
	GRE U.S. Property Fund GP LLC				
	GREI GP LLC Guggenheim Real Estate International Fund L.P.				

NAME	Federal ID Number	NAIC Co. Code	Domicile	Footnote
Guggenheim Plus II GP, LLC				
Guggenheim Plus II L.P.				
Guggenheim Plus GP LLC				
Guggenheim Plus L.P.				
Guggenheim Plus Leveraged LLC				
GRE property holding companies				
FMF Peakview LLC				
Guggenheim Plus Acquisition LLC				
Slauson Investors LLC				
Guggenheim Concourse GP LLC				
Guggenheim Concourse L.P.				
Tustin-Michelle Partners LLC				
Nominee Holding Company, LLC				
Channel Capital Group Holdings, LLC				
Channel Capital Group LLC				
Guggenheim Venture Partners, LLC				
GTVI Partners, LLC				
Guggenheim Technology Ventures I, L.P.				
ACEI Holdco, LLC				
RTF Holdings LLC				
Pillar Financial, LLC				
Pillar Multifamily, LLC				
Pillar Capital Finance, LLC				
Cohen Financial Services (DE), LLC				
GPBLK, Inc.				
Guggenheim Securities Holdings, LLC				
GI Holdco II LLC				
GI Holdco LLC				
Guggenheim Partners Investment Management Holdings,	LLC			

Domicile	Footnote
Domicile	Footnote

AME	Federal ID Number	NAIC Co. Code	Domicile	Footnote
	Guggenheim Aircraft Opportunity Master Funds GAOMF S/N 20272, LLC GX 9568 Holdings I, LLC GS 9568 Holdings II, LLC GS 9568 Holdings II, LLC GS 9568 Holdings II, LLC GOBOM 9568 9568 Limited LDC G650 2014 Holdings, LLC Guggenheim Concinnity Funds Guggenheim Global Investments Public Limited Company Guggenheim Partners Opportunistic Investment Grade Securities Funds Guggenheim Private Debt Fund 2.0 Managing Member, LLC Guggenheim Strategy Funds 2.0 entities Guggenheim Strategy Funds GW Ocean, LLC 1888 Fund, Itd 5180 CLO LP 5180-2 CLO LP Bingham LP Copper River CLO Ltd Energy Asset Holdings LLC GIM GP Ltd. GPM Center Court, LLC			
	Green Lane CLO Ltd Guggenheim Energy Opportunities Leveraged Fund, LP			
++++	Guggenheim High Yield Plus Funds			
11111	Guggenheim Investors Fund LLC			
11111	Guggenheim Private Debt Fund Managing Member, LLC			
	Guggenheim Private Debt Funds			
1111	Iron Hill CLO Limited			
1111	Kennecott Funding Ltd			
1111	Magma WCFF II Ltd			

NAME		Federal ID Number	NAIC Co. Code	Domicile	Footnote
	Minerva Holdings Ltd.				
	NZC Guggenheim Funds				
	GHW Holdco LLC				
	NZCG Funding				
	Orpheus Funding, LLC				
	Orpheus Holdings, LLC				
	Sands Point Funding Ltd				
	Seven Sticks CLO Ltd.				
	Stellar Funding Ltd				
	Wattage Finance LLC				
	Rydex Holdings, LLC				
	Security Investors, LLC				
	Advisor Research Center, LLC				
	Guggenheim Specialized Products, LLC				
	GS Gamma Management, LLC				
	GS Gamma Investments, LLC				
	GS Gamma Advisors, LLC				
	GPAM Holdings, Inc.				
	Guggenheim Apsley Holdings, LLC				
	Guggenheim Apsley Fund, L.P.				
	Guggenheim Corporate Funding, LLC				
	SAIL Finance LLC				
	Guggenheim International, LLC				
	Lionel Holdings, LLC				
	Minerva Holdings, LLC				
	GDCP Member, LLC				
_	Guggenheim Credit Services, LLC				
_	Guggenheim Energy LLC				
	Guggenheim Energy Opportunities Fund, LP				

NAME		Federal ID Number	NAIC Co. Code	Domicile	Footnote
	Guggenheim Partners Europe Limited Guggenheim Loan Services Company, LLC Guggenheim Loan Services Company, Inc. Guggenheim Transparent Value, LLC Transparent Value, L.L.C. Transparent Value Private Limited Transparent Value Advisors, L.L.C. Guggenheim Digital Media, LLC Guggenheim Media, LLC				
	GI Holdco II Sub LLC				
	Security Benefit Asset Management Holdings, LLC				
	GC Repo, LLC				
	Guggenheim Partners Advisory Company				
	SBTree, Inc.				
	South Blacktree Agency, LLC				
	Links Holdings, Inc.				
	Links Holdings LLC				
	Guggenheim Securities Credit Partners, LLC				
	Guggenheim Liquid Markets, LLC				
	Guggenheim KBBO Partners Limited				
	Guggenheim Securities International Ltd				
	Guggenheim Securities, LLC				
	Guggenheim Trust Assets, LLC				
	Guggenheim Partners Japan, Ltd.				
	GWM Holdco, LLC				
	Asset Consulting Group, LLC				
	GP Feeder Fund Management, LLC				
	Guggenheim Investor Services, LLC				
11111	GIA Europe Holdings, Ltd.				

NAME		Federal ID Number	NAIC Co. Code	Domicile	Footnote
NAME	Guggenheim Investment Advisors (Europe) Limited Guggenheim Investment Advisors, LLC Guggenheim Investment Advisors Equity Long/Short Fund, LLC Guggenheim Investment Advisors Multi-Strategy Fund, LLC Guggenheim Trust Company LLC Guggenheim Plus Leveraged LLC Guggenheim Real Estate PLUS Trust Guggenheim Plus Leveraged LLC GRE Net Lease property holding companies GRES GP LLC GRE U.S. Property Fund L.P. Guggenheim Partners Covered Call Fund GP, L.L.C. Guggenheim Partners Covered Call Fund, L.P. TEK Financial, LLC GPI3, LLC Guggenheim Aviation GP Holdco, LLC Guggenheim Aviation Services II, LLP Guggenheim Aviation Investment Fund II, LP GAIF II Aviation asset holding companies GAIF II Services Group, LLC GAIF II U.S. Source Fund, LP GAIF II Aviation U.S. Source asset holding companies GAIF II U.S. Source Services Group, LLC	Federal ID Number	NAIC Co. Code	Domicile	Footnote
	GAIF II U.S. Source Blocker, LP GAIF II FF Feeder Fund, L.P. GSFI, LLC				
	JLx3, LLC GSFI, LLC				

NAME	Federal ID Number	NAIC Co. Code	Domicile	Footnote
Generation Financial Group, LLC				
Generation Financial Group, LLC				
GFMH, LLC F/k/a Generation Finan				
	y, LLC f/k/a Generation Mortgage Company			
IPEX LLC				
IPEX Services, LLC				
GC Orpheus Investors, LLC				
Guggenheim Payroll Agent, LLC				
GC Parent Holdings, LLC				
GRREP Holdings, LLC				
Cainhoy Land & Timber, LLC				
Seven Sticks, LLC				
Guggenheim Capital International, Ltd.				
GC Deferred Compensation Offsho				
Guggenheim Proprietary Inves	tor investment entities			
GFPID, LLC				
GFPIC, L.P.				
GGIC, Ltd.				
GGIC KTI Holdings, Ltd.				
GFP Green Inc.				
GFP Peru Dunas Holdings	Inc.			
GGIC Greenbacker Fundir	ng Ltd.			
GGIC IIP Holdings LP				
Franklin Park (Cyprus) Limited			
GGIC IIP Holdings Ltd.				
GGIC Manager, LLC				
GC New York, LLC				
Guggenheim Golf Properties Investor, L	LC			
Guggenheim-Nicklaus Fund I, Ltd.				

NAME		Federal ID Number	NAIC Co. Code	Domicile	Footnote
	GNP property holding entities				
	Guggenheim Nicklaus Partners, LLC				
	GN property holding entities				
	GN Fund I, LLC				
	GDP-Pilara Lotes, LLC				
	GC Pilar Golf Investment, LLC				
	Pilar Holdings, LLC				
	Toledo-MNG, LLC				
	Toledo-SLS, LLC				
	Guggenheim Retail Real Estate Partners, Inc.				
	Guggenheim Development Services, LLC fka Terrabyte Development, LLC				
	Java Acquisition Company property holding entities				
	LS McKinney 707-1, LLC				
	SB real estate holding entities				
	TB Rochester 688, LLC				
	Stonebridge Investors III, LLC				
	Retail Investors III, LLc				
	AA-JL Plano 822, LLC				
	FD Orange Beach 859, LLC				
	TB-JL Biddeford 794, LLC				
	NE Lewiston 820, LLC				
	NC property holding entities				
	TB property holding entities				
	EPL property holding entities				
	JLI property holding entities				
	OR property holding entities				
	WB property holding entities				
	GM property holding companies				
1 1 1 1	GW Phoenix 799, LLC				

NAME		Federal ID Number	NAIC Co. Code	Domicile	Footnote
				_	
	RC property holding companies				
	JL property holding entities				
	Stonebridge Investors I, LLC				
	Guggenheim Aviation Services II, Ltd.				
	Guggenheim Aviation Offshore Investment Fund II, L.P.				
	Guggenheim Capital Enterprises, LLC				
	ACEIG, LLC				
	Guggenheim Services, LLC				
	Carco Services, LLC				
	Guggenheim Disbursement Agent, LLC				
	Guggenheim Receivable Financing, LLC				
	Guggenheim Manager, Inc.				
	GMI GPIM, LLC				
	GMI GPIMH, LLC				
	Guggenheim Aviation GM Holdco, LLC				
	Guggenheim Premises I, LLC				
	Guggenheim Partners London Premises Limited				
	GC Deferred Compensation I, LLC				
	Pilara Lotes II, LLC				
	Deferred Compensation investment entities				
	Liberty Hampshire Holdings, LLC				
	Guggenheim Treasury Services, LLC				
	The Liberty Hampshire Company, LLC				
	BFC Capital Company, LLC				
	Bound Brook Capital Corporation				
	Chelsea Creek Capital Company, LLC				
	Jasmine Asset Funding Limited				
	Kemps Landing Capital Company, LLC				
	Kips Bay Capital Company #1, LLC				

51.

STATEMENT AS OF December 31, 2016

NAME		Federal ID Number	NAIC Co. Code	Domicile	Footnote
NAME	Kips Bay Capital Company #2, LLC Kips Bay Capital Company #3, LLC Kips Bay Capital Company #4, LLC Kips Bay Capital Company #5, LLC Guggenheim Treasury Services International Limited Guggenheim Treasury Services (Europe) Limited Moore's Creek Capital Corporation Forrestal Portfolios, LLC Saratoga Springs Capital Company, LLC Saratoga Cayman Ltd. The Liberty Hampshire Capital Company, LLC Guggenheim Treasury Services Corporation (N.Y.) Bennington Stark Capital Company, LLC Cedar Springs Capital Company, LLC Cedar Springs (Cayman) Ltd. Concord Minutemen Capital Company, LLC Concord Minutemen (Cayman) Ltd. Crown Point Capital Company, LLC Crown Point Funding (Cayman), Ltd. Legacy Capital Company, LLC Optimus Funding Company, LLC	Federal ID Number	NAIC Co. Code	Domicile	Footnote
	Ridgefield Funding Company, LLC Sandy Point Capital Company, LLC Thomas Creek Capital Corporation Valcour Bay Capital Company, LLC White Plains Capital Company, LLC Relationship Funding Company, LLC				
	GIFS Capital Company, LLC GIFS (Cayman) Ltd.				

STATEMENT AS OF December 31, 2016

SCHEDULE Y - INFORMATION CONCERNING ACTIVITIES OF INSURER MEMBERS OF A HOLDING COMPANY GROUP PART 1 - ORGANIZATIONAL CHART

Federal ID Number

NAIC Co. Code

Domicile

Footnote

Lexington Parker Capital Company, L.L.C.

Lexington Parker (Cayman) Ltd.

Great Bridge Capital Company, LLC

Washington Lee Capital Company, LLC

Relationship Funding (Cayman) Ltd.

KLD Funding, LLC

Guggenheim Mortgage Capital, LLC

XONM LLC

XONM 2012, Inc.

Herakles Investments, Inc.

Briggs Construction Equipment, Inc.

Sammons Distribution Holdings, Inc.

Sammons BW, Inc.

Parkway Mortgage, Inc.

1																
Package Pack	1	2	3	4	5	6	7	8	9	10	11		13	14	15	16
Control Compare Control Compare Control Cont																
Composition Composition										D. L. C L			15000000			
Group Content Conten			NIAIO					Names of								
Colice Group Name Colice Number RSSD CIK International) or Affidiate Colice City Colice City Ci	Group			ID	Fodoral				Domicilian		Directly Controlled by			Liltimate Controlling		
Sample Enterprises, Inc. 507 00000 Sample Enterpris		Group Name				CIK										*
Sample Enterprises Inc. EST 0000 75-5627423 00132235 Sample Enterprises Inc. EST 0000 Sample Ente					1.002		toiational				(riamo or zmityri orodni)		. orosmago		N N	
Samors Enterprises Inc. 850 0000 75-8074/22 000132228 Samors Enterprises Inc. 850 0000 85-8214831 000132228 Advert Inc. 850 0000 Samors Enterprises Inc. 850 0000 85-8214831 000132228 Advert Inc. 850 0000 Samors Enterprises Inc. 850 0000 Samo														Sammons		
District Control Contr														Enterprises, Inc.		
Samons Enterprises, Inc. ESVI (2000)	00000	Sammons Enterprises, Inc. ESOT.	00000	75-6027423		0001332231			DE	UIP	ES0T	Ownership	100.0	ESOT (SEI ESOT)	N	
Samon Enterprises, Inc. EST 0000 Singers Enterprise																
Samons Enterprises, Inc. EST, 00000 59-125568 Corporation E MIA Services, Inc. Ownership 10.0 SE EST, N	00000	Sammons Enterprises, Inc. ESOT.	00000	88-0214301		0001332355			NV	UIP	Sammons Enterprises, Inc	Ownership	100.0	SEI ESOT	N	
Description Description	00000		00000	50 4075500					DE				400.0	051 5007	l ,,	
Samons Enterprises, Inc. EST 00000 25-564882 GF Ventures, LLC EE MIA Corporation Committy Investments, Inc. DE MIA Services, Inc. EST 0000 Memorship 100.0 SE EST M 00000 Samons Enterprises, Inc. EST 00000 75-664422 Samons Corporation CE MIA Services, Inc. EST 00000 Memorship 100.0 SE EST M 00000 Samons Enterprises, Inc. EST 00000 46-044748 Samons Enterprises, Inc. EST 00000 46-044748 Samons Securities Inc. EE MIA Memorship 100.0 SE EST M 000000 Memorship 100.0 SE EST M 000000 Memorship 100.0 SE EST M 000000 Memorship 100.0 SE	00000	Sammons Enterprises, Inc. ESUL	00000	59-12/5568				Corporation	DE	NIA	Services, Inc.	Ownersnip	100.0	SET ESUT	N	
December December	00000	Commons Enterprises Inc. ECOT	00000	20 5664002				CDI Ventures IIC	DE.	NIIA		Ownerchin	100.0	CEL ECOT	N N	
Samons Enterprises Inc. ESIT (0000) Samons Enterprises Inc. ESIT (00000	Janillons Enterprises, Inc. Eson	00000	20-3004002	-			lori ventures, LLC		JN I A		Ownership	100.0	SET ESUT	JN	
Samons Enterprises Inc. EST 00000 75-0804422 Samons Corporation DE NIA Services Inc. Consolidated Investment 00000 Services Inc. Consolidated Investment 00000 Services Inc. Consolidated Investment 00000 Services Inc. Consolidated Investment 00000 Services Inc. Consolidated Investment 00000 Services Inc. Consolidated Investment 00000 Services Inc. Consolidated Investment 00000 Services Inc. Consolidated Investment 00000 Services Inc. Consolidated Investment 000000 Services Inc. Consolidated Investment 000000 Services Inc. Consolidated Investment 000000 Services Inc. Consolidated Investment 000000 Services Inc. Consolidated Investment 0000000 Services Inc. Consolidated Investment 0000000 Services Inc. Consolidated Investment 0000000 S	00000	Sammons Enterprises Inc ESOT	00000					Community Investments Inc	DE	NΙΔ	Services Inc	Ownershin	100.0	SEL ESOT	N	
	00000	Joannions Enterprises, me. 2001.	00000		1			l dominantly myddinontd, md			Consolidated Investment	. O #1101 3111 P		OL1 L001		
	00000	Sammons Enterprises, Inc. ESOT	00000	75-0864422				Sammons Corporation	DE	NIA		Ownership	100.0	SEL ESOT	N	
								'								
	00000	Sammons Enterprises, Inc. ESOT.						Sammons Financial Group, Inc	DE	UIP	Services, Inc.	Ownership			N	
Number Company Compa		Sammons Enterprises, Inc. ESOT	00000	81-0569064									100.0	SET ESOT	N	
DOMONO Samons Enterprises, Inc. ESDT E	00000	Sammons Enterprises, Inc. ESOT.	00000	45-2586652		0001524665			DE	NIA	Sammons Securities, Inc	Ownership	100.0	SEI ESOT	N	
MMU Reinsurance Company 1A	00404		00044	40 0404570									400 0	051 5007	l	
D00000 Sammors Enterprises, Inc. EST, 000000 27-4013872 MIL Reinsurance Company, IA IA Insurance Company, IA IA Insurance Company, IA IA Insurance Company, IA IA IA IA IA IA IA I	00431	Sammons Enterprises, Inc. ESUL	66044	46-01645/0		0000909759		Company	I A	I A		Ownership	100.0	SET ES01	N	
00000 Sammors Enterprises, Inc. ESOT. 00000 Sammors Enterprises,	00000	Commons Enteresises Inc. FOOT	00000	07 4040070				MAIL Deinesses Comment	1.4	1.4		O	100 0	051 5001		
Solberg Reinsurance Company, J.A. FE Insurance Company, J.A. FE Insurance Company, J.A. FE Insurance Company, J.A. FE Insurance Company, J.A. FE Insurance Company, J.A. FE Insurance Company, J.A. FE J.A. J.A. J.A. Sammons Enterprises, Inc. ESDT J.A. Sammons Enterprises, Inc. ESDT J.A. J.A. Sammons Enterprises, Inc. ESDT J.A. J.A. Sammons Enterprises, Inc. ESDT J.A. J.A. Sammons Enterprises, Inc. ESDT J.A. J.A. Sammons Enterprises, Inc. ESDT J.A. Sammons Enterprises, Inc. ESDT J.A. J.A. Sammons Enterprises, Inc. ESDT J.A. Sammons Enterprises, Inc. E	00000	Sammons Enterprises, Inc. ESUL	00000	27 - 4013872				INNL Remsurance Company	I A	I A	Midland National Life	ownership	100.0	SET ESUI		
Midland National Services Corporation, LLC. DE NIA Insurance Company. Ownership. 100.0 SEI ESOT. Y	00000	Sammons Enterprises Inc ESAT	00000	61-1583842				Solberg Reinsurance Company	1.4	DE.		Ownerchin	100.0	SEL ESOT	N	
00000 Sammons Enterprises Inc. ESOT 00000 45-3569316 Corporation LLC DE NIA Insurance Company Ownership 100.0 SEI ESOT Y	00000	Joannions Enterprises, me. 2001.	00000	01-1000042							Midland National Life	. Owner 3111p	100.0	OL1 L001		
North American Company for Life and Health Insurance. IA JA Sammons Financial Group, Inc. Ownership. 100.0 SEI ES0T. N	00000	Sammons Enterprises. Inc. ESOT	00000	45-3569316				Corporation. LLC	DE	NIA		Ownership	100.0	SET ESOT	l y	
00431 Sammons Enterprises, Inc. ESOT 66974 36-2428931 Sammons Enterprises, Inc. ESOT 00000 45-3005562 Inc. Sammons Enterprises, Inc. ESOT 00000 45-3005562 Inc. Sammons Enterprises, Inc. ESOT 00000 45-3005562 Inc. Sammons Enterprises, Inc. ESOT 00000 45-3005562 Inc. Sammons Enterprises, Inc. ESOT 00000 45-3005562 Inc. Sammons Enterprises, Inc. ESOT 00000 45-3005562 Inc. Sammons Enterprises, Inc. ESOT 00000 45-3005562 Inc. Sammons Enterprises, Inc. ESOT 00000 45-3005562 Inc. Sammons Enterprises, Inc. ESOT 00000 45-3005562 Inc. Sammons Enterprises, Inc. ESOT 00000 45-3005562 Inc. Sammons Enterprises, Inc. ESOT 00000 00000 000000 0000000 000000								North American Company for Life]	, ,					
D0000. Sammons Enterprises, Inc. ESDT D0000. 45-3005562 D0000. 45-3005562 D0000. 45-3005562 D0000. 45-3005562 D0000. 45-3005562 D0000. 45-3005562 D0000. 45-3005562 D0000. 45-3005562 D0000. 45-3150950 D00000. 45-3150950 D00000. 45-3150950 D00000. 45-3150950 D00000. 45-3150950 D00000. 45-3150950 D000000. 45-3150950 D000000. 45-3150950 D00000. 45-3150	00431	Sammons Enterprises, Inc. ESOT.	66974	36-2428931				and Health Insurance	I A	I A	Sammons Financial Group, Inc.	Ownership	100.0	SET ESOT	N	
Dougle D																
00000 Sammons Enterprises, Inc. ESOT, 00000 36-4732426 Briggs International, Inc. DE. NIA. Briggs International, Inc. Ownership. 00.0 Ownership. 100.0 SEI ESOT N 00000 Sammons Enterprises, Inc. ESOT, 00000 75-2622734 Briggs Equipment, Inc. DE. NIA. Briggs International, Inc. Ownership. 0.0 Ownership. 100.0 SEI ESOT N 00000 Sammons Enterprises, Inc. ESOT, 00000 75-2659334 Briggs Equipment Mexico, Inc. DE. NIA. Briggs Equipment, Inc. Ownership. 0.0 Ownership. 100.0 SEI ESOT N 00000 Sammons Enterprises, Inc. ESOT, 00000 S. de R.L. de C.V. MEX. NIA. Briggs Equipment Mexico, Inc. Ownership. 99.0 SEI ESOT N 00000 Sammons Enterprises, Inc. ESOT, 00000 S. de R.L. de C.V. MEX. NIA. Briggs Equipment Mexico, Inc. Ownership. 1.0 SEI ESOT N 00000 Sammons Enterprises, Inc. ESOT, 00000 S. A. de C.V. MEX. NIA. Briggs Equipment Mexico, Inc. Ownership. 1.0 SEI ESOT N 00000 Sammons Enterprises, Inc. ESOT, 00000 S. A. de C.V. MEX. NIA. Briggs Equipment Mexico, Inc. Ownership. 1.0 SEI ESOT N 00000 Sammons Enterprises, Inc. ESOT, 00000 S. A. de C.V.		Sammons Enterprises, Inc. ESOT.	00000	45-3005562					DE				100.0	SEL ESOT	N	
00000 Sammons Enterprises, Inc. ESOT 00000 36-4732426. Briggs International, Inc. DE NIA Services, Inc. 100.0 Self ESOT NIA 100.0	00000	Sammons Enterprises, Inc. ESUL	00000	45-4150950				Property Disposition, Inc	DE	NIA	Sammons Financial Group, Inc.	Ownership	100.0	SET ES01	N	
Note	00000	Sammone Enterprises Inc ESOT	00000	26 4732426				Briggs International Inc	DE:	NIIA	Sorvices Inc	Ownerchin	100.0	GET EGUT	NI NI	
00000. Sammons Enterprises, Inc. ESOT. 00000. 75-2659334. Briggs Equipment Mexico, Inc. Controladora Briggs de Mexico S. de R.L. de C.V. Controladora Briggs de Mexico S. de R.L. de C.V. MEX. NIA. Briggs Equipment, Inc. Ownership		Sammons Enterprises, IIIC. ESUL	00000	75-2622731					DF		Brings International Inc		100.0	SEL ESOT		
Controladora Briggs de Mexico S. de R.L. de C.V. MEX. NIA Briggs Equipment, Inc. Ownership								Briggs Equipment Mexico Inc		1					N	
00000. Sammons Enterprises, Inc. ES0T. 00000. Sammons Ent	00000	Cammons Enterprises, 1110. E001.						Controladora Briggs de Mexico				5 51 OIII P	1	02. 2001		
Controladora Briggs de Mexico S. de R.L. de C.V. MEX. NIA Briggs Equipment Mexico, Inc. Ownership. Outlier of the controladora Briggs de Mexico S. de R.L. de C.V. Forklift Operations de Mexico, S.A. de C.V. Forklift Operations de Mexico, S.A. de C.V. Forklift Operations de Mexico, S.A. de C.V. Forklift Operations de Mexico, S.A. de C.V. Forklift Operations de Mexico, S.A. de C.V. MEX. NIA Briggs Equipment Mexico, Inc. Ownership. SEI ESOT. N Mexicolift Servicios de Outlier of the controladora Briggs de Mexico S. de R.L. de C.V. Outlier of the controladora Briggs de Mexico Controladora Briggs de Mexico S. de R.L. de C.V. Outlier of the controladora Briggs de Mexico Controladora Briggs de Mexico S. de R.L. de C.V. Outlier of the controladora Briggs de Mexico Controladora Briggs de Mexico S. de R.L. de C.V. Outlier of the controladora Briggs de Mexico Controladora Briggs de Mexico Controladora Briggs de Mexico S. de R.L. de C.V. Outlier of the controladora Briggs de Mexico S. de R.L. de C.V. Outlier of the controladora Briggs de Mexico S. de R.L. de C.V. Outlier of the controladora Briggs de Mexico S. de R.L. de C.V. Outlier of the controladora Briggs de Mexico S. de R.L. de C.V. Outlier of the controladora Briggs de Mexico S. de R.L. de C.V. Outlier of the controladora Briggs de Mexico S. de R.L. de C.V. Outlier of the controladora Briggs de Mexico S. de R.L. de C.V. Outlier of the controladora Briggs de Mexico S. de R.L. de C.V. Outlier of the controladora Briggs de Mexico S. de R.L. de C.V. Outlier of the controladora Briggs de Mexico S. de R.L. de C.V. Outlier of the controladora Briggs de Mexico S. de R.L. de C.V. Outlier of the controladora Briggs de Mexico S. de R.L. de C.V. Outlier of the controladora Briggs de Mexico S. de R.L. de C.V. Outlier of the controladora Briggs de Mexico S. de R.L. de C.V. Outlier of the controladora Briggs de Mexico S. de R.L. de C.V. Outlier of the controladora Briggs de Mexico S. de R.L. de C.V. Outlier of the controladora Briggs de Mexico S. de R.L. de C.V. Outlie	00000	Sammons Enterprises, Inc. ESOT.	00000		l			S. de R.L. de C.V.	MEX	NIA	Briggs Equipment, Inc	Ownership		SEI ESOT	N	
00000. Sammons Enterprises, Inc. ESOT. 00000. Set ESOT. Notes that the control address the c		' ' '						Controladora Briggs de Mexico				İ '			" "	
00000. Sammons Enterprises, Inc. ESOT. 00000. Sammons Enterprises, Inc. ESOT. 00000. Sammons Enterprises, Inc. ESOT. 00000. Sammons Enterprises, Inc. ESOT. 00000. Sammons Enterprises, Inc. ESOT. 00000. Sammons Enterprises, Inc. ESOT. 00000. Sammons Enterprises, Inc. ESOT. 00000. Sammons Enterprises, Inc. ESOT. 00000. Sammons Enterprises, Inc. ESOT. 00000. Sammons Enterprises, Inc. ESOT. 00000. Sammons Enterprises, Inc. ESOT. 00000. Sammons Enterprises, Inc. ESOT. 00000. Sammons Enterprises, Inc. ESOT. 00000. Sammons Enterprises, Inc. ESOT. 00000. Set ESOT. No. 00000. Sammons Enterprises, Inc. ESOT. 00000. Sammons Enterprises, Inc. ESOT. 00000. Set ESOT. No. 00000. Set ESOT. No. 00000. Set ESOT. No. 00000. Set ESOT. No. 00000. Set ESOT. No. 00000. Set ESOT. No. 00000. Set ESOT. No. 00000. Set ESOT. No. 00000. Set ESOT. No. 00000. Set ESOT. No. 00000. Set ESOT. No. 00000. Set ESOT. No. 00000. Set ESOT. No. 00000. Set ESOT. No. 00000. Set ESOT. No. 00000. Set ESOT. No. 00000. Set ESOT. No. 00000. Set ESOT. No. 00000. Set ESOT. No. 00000. Set ESOT. Set E	00000	Sammons Enterprises, Inc. ESOT.	00000		ļ			S. de R.L. de C.V.	MEX	NIA	Briggs Equipment Mexico, Inc.	Ownership	1.0	SEI ESOT	N	
00000. Sammons Enterprises, Inc. ESOT. 00000. Sammons Enterprises, Inc. ESOT. 00000. Sammons Enterprises, Inc. ESOT. 00000. Sammons Enterprises, Inc. ESOT. 00000. Sammons Enterprises, Inc. ESOT. 00000. Sammons Enterprises, Inc. ESOT. 00000. Sammons Enterprises, Inc. ESOT. 00000. Sammons Enterprises, Inc. ESOT. 00000. Sammons Enterprises, Inc. ESOT. 00000. Sammons Enterprises, Inc. ESOT. 00000. Seammons Enterprises, Inc. ESOT. 00000. Sammons En	1										Controladora Briggs de Mexico		1			
00000. Sammons Enterprises, Inc. ESOT. 00000. Sammons Enterprises, Inc. ESOT. 00000. S.A. de C.V. MEX. NIA. Briggs Equipment Mexico, Inc. Ownership. 1.0 SEI ESOT. N. Mexcolift Servicios de Personnel S. de R.L. de C.V. MEX. NIA. S. de R.L. de C.V. Ownership. 99.0 SEI ESOT. N. Mexcolift Servicios de	00000	Sammons Enterprises, Inc. ESOT.	00000						MEX	NIA	S. de R.L. de C.V	Ownership	99.0	SEI ESOT		
00000. Sammons Enterprises, Inc. ESOT. 00000. Semmons Enterprises, Inc. ESOT. 00000. Mexicolift Servicios de Personnel S. de R.L. de C.V. MEX. NIA. S. de R.L. de C.V. Ownership. 99.0 SEI ESOT. NIA. S. de R.L. de C.V. Ownership. 99.0 SEI ESOT. NIA. S. de R.L. de C.V. Ownership. SEI ESOT. NIA. S. de R.L. de C.V. Ownership. SEI ESOT. SEI	00000	Common Fatanasian In 5007	00000					Forklift Operations de Mexico,	MEV	NI A	Daises Ferringert Montes	Owen a mala i	1	051 5007	, ,	
00000. Sammons Enterprises, Inc. ESOT. 00000. Ownership 99.0 SEI ESOT. Next Servicios de	00000	Sammons Enterprises, Inc. ESUL	UUUUU		1			Moveelift Servicies de	JVIEX	N I A			· · · · · · · · · · · · · · · · · · ·	DE1 E001		
Mexcolift Servicios de	00000	Sammons Enterprises Inc ESAT	00000						MEX	NΙΔ	IS de R I de C V		99.0	SEL ESOT	N	
	00000	Commons Enterprises, Inc. ESUL			1)זוו∟/\			0 milor 3111 p		OL1 L001		
	00000	Sammons Enterprises, Inc. ESOT	00000						MEX	NIA	Briggs Equipment Mexico. Inc.	Ownership	1.0	SEI ESOT	N	

1	1 2	3	4	5	6	7	8	1 0	I 10	11	10	I 40	1 11	15	16
1	2	3	4	5	ь	/ Name of	8	9	10	11	12 Type of Control	13	14	15	16
						Securities					(Ownership.				
						Exchange if			Relationship		Board.	If Control is		Is an SCA	
		NAIC				Publicly	Names of		to		Management,	Ownership		Filina	
Group		Company	ID	Federal		Traded (U.S. or	Parent, Subsidiaries	Domiciliary	Reporting	Directly Controlled by	Attorney-in-Fact,	Provide	Ultimate Controlling	Required?	
Code	Group Name	Code	Number	RSSD	CIK	International)	or Affiliates	Location	Entity	(Name of Entity/Person)	Influence, Other)	Percentage	Entity(ies)/Person(s)	(Y/N)	*
							Montacargas Yale, de Mexico						051 5007	ll	
00000	Sammons Enterprises, Inc. ESOT.	00000					S.A. de Č.V.	MEX	NIA	Briggs Equipment, Inc	Ownership	99.0	SEI ESOT	N	
00000	Sammons Enterprises, Inc. ESOT	00000					Montacargas Yale, de Mexico S.A. de C.V.	MEX	N I A	Briggs Equipment Mexico, Inc.,	Ownerchin	1 1 0	SEI ESOT	N N	
00000	Sammons Enterprises, Inc. ESOT.			-			Briggs Equipment, S.A. de C.V	MEX	NIA	Briggs Equipment, Inc	Ownership	99 0	SEI ESOT	N	
00000	Sammons Enterprises, Inc. ESOT.	00000		1			Briggs Equipment, S.A. de C.V	MEX	NIA	Briggs Equipment Mexico, Inc.	Ownership	1 0	SET ESOT	N	
00000							I i i ggo zqu i pinont (o i i i ao o i i i i i i			Consolidated Investment	• o p	İ			
00000	Sammons Enterprises, Inc. ESOT.		20-5197776				Briggs UK Holdings, Inc	DE	NIA	Services, Inc.	Ownership	100.0	SET ESOT	N	
00000	Sammons Enterprises, Inc. ESOT	00000	75-3223561				Briggs Equipment UK Limited	GBR	NIA	Briggs UK Holdings, Inc	Ownership	100.0	SET ESOT.	N	
										Consolidated Investment					
00000	Sammons Enterprises, Inc. ESOT.	00000	04 0577004				Sammons Infrastructure, Inc	DE	NIA	Services, Inc	Ownership	100.0	SEI ESOT	N	
00000	Sammons Enterprises, Inc. ESOT. Sammons Enterprises, Inc. ESOT.	00000	81 - 2577924 81 - 4750081				SRE OpCo, IncSRE Solar OpCo, Inc	DE DE		Sammons Infrastructure, Inc	Ownership Ownership	100.0	SEI ESOTSEI ESOT		
00000	Sammons Enterprises, Inc. ESOT.	00000	81 - 4730061 81 - 4678378	-			SRE Focalpoint Holdings, Inc	DE		SRE Solar OpCo, Inc.	Ownership	100.0	SEI ESOT	NI	
00000	Joannions Enterprises, mc. 2001.	00000	01-40/03/0				SRE/Franklin Park Focalpoint.			ONE 30181 0000, 1110	Ownersinp	100.0	JL1 L001		
00000	Sammons Enterprises, Inc. ESOT	00000	81-4749765				LLC	DE	NIA	SRE Focalpoint Holdings, Inc.	Ownership.	99.5	SET ESOT	N	
	' '									SRE/Franklin Park Focalpoint,	,				
00000	Sammons Enterprises, Inc. ESOT	00000	81 - 4738175				SRE/Focalpoint member, LLC	DE	NIA	LLC	Ownership	100.0	SEI ESOT	N	
										Sammons Renewable Energy					
00000	Sammons Enterprises, Inc. ESOT.	00000	81-4721371				SRE DevCo, Inc	DE	NI A	Holdings, Inc.	Ownership	100.0	SEI ESOT	N	
00000	Sammons Enterprises, Inc. ESOT.	00000		-			SRE Hydro DevCo, IncSRE/Franklin Park Hydro Canada-	DE	NIA	SRE DevCo, Inc	Ownership	100.0	SEI ESOT		
00000	Sammons Enterprises, Inc. ESOT.	00000	81-4898487				11. LLC	DE	NIA	SRE Hydro DevCo, Inc	Ownership	99.5	SEI ESOT.	N	
00000	Commons Enterprises, The Econ.	00000	01 4000407				Sammons Renewable Energy Canada			SRE/Franklin Park Hydro	0 111 0 1 0 1 1 1 p				
00000	Sammons Enterprises, Inc. ESOT.	00000					Holdings. Inc.		NIA	Canada-1. LLC	Ownership	100.0	SET ESOT.	N	
00000	Sammons Enterprises, Inc. ESOT	00000	81 - 1476597				Blue Fish Farms, Inc	DE	NIA	Sammons Infrastructure, Inc	Ownership	100.0	SEI ESOT	N	
			.				Sammons Renewable Energy								
00000	Sammons Enterprises, Inc. ESOT.	00000	81-4744404				Holdings, Inc	DE	NIA	Sammons Infrastructure, Inc	Ownership	100.0	SEI ESOT	N	
00000	Sammons Enterprises, Inc. ESOT.	00000	81-4848700				SRE Blocker #1, Inc	DE	NIA	Sammons Renewable Energy Holdings, Inc	Ownership	100.0	SEI ESOT	N N	
00000	Janillons Litterprises, Inc. Loui.	00000	01-4040700				I SIL DIOCKET #1, IIIC		N I M	Sammons Renewable Energy	Owner strip	100.0	JL LJU	JN	
00000	Sammons Enterprises, Inc. ESOT	00000	81-4849495				SRE Blocker #2, Inc	DE	NIA	Holdinas. Inc.	Ownership	100.0	SEI ESOT	N	
	' ' '									Sammons Renewable Energy	,				
00000	Sammons Enterprises, Inc. ESOT.	00000	81-4858288				SRE Blocker #3, Inc	DE		Holdings, Inc.	Ownership	100.0	SEI ESOT	N	
			0.4 4050070				005 04 4 44 4	25		Sammons Renewable Energy			051 5007	ll	
00000	Sammons Enterprises, Inc. ESOT.	00000	81-4858370	-			SRE Blocker #4, Inc	DE	NIA	Holdings, Inc	Ownership	100.0	SEI ESOT	N	
00000	Sammons Enterprises, Inc. ESOT	00000	81-4877990				SRE Blocker #5. Inc.	DE	NIA	Sammons Renewable Energy Holdings, Inc	Ownership.	100.0	SEI ESOT	N N	
00000	Sammons Litterprises, Inc. Loui.	00000	01-40//990	-			I SILL DIOCKET #3, THE			Sammons Renewable Energy	Owner strip	100.0	SLI LOUI	JN -	
00000	Sammons Enterprises, Inc. ESOT	00000	81-4878045				SRE Blocker #6. Inc.	DE		Holdings, Inc.	Ownership	100.0	SEI ESOT	N	
	' '						Pathfinder Conservation			3 ,	- F				
00000	Sammons Enterprises, Inc. ESOT.	00000	81 - 1190748	.			Holdings, Inc	DE	NIA	Sammons Infrastructure, Inc	Ownership	100.0	SEI ESOT	N	
]						Sweetwater Ranches Conservancy,			Pathfinder Conservation			051 5007		
00000	Sammons Enterprises, Inc. ESOT.	000004	46-3173187				LLC.	WY	NIA		Ownership	100.0	SEI ESOT	N	
00000	Sammons Enterprises, Inc. ESOT	00000	46-3173187				Sweetwater River Conservancy,	WY	NIA	Sweetwater Ranches Conservancy, LLC	Ownerchin	100.0	SEI ESOT	M	
00000	Joannions Enterprises, Inc. ESUL	00000	40-31/310/				LLU	1	NIA	LOUIDET VALICY, LLG	Ownership	100.0	OLI EOUI		

1	2	3	4	5	6	7	8	9	10	11	12	13	14	15	16
						Name of					Type of Control				
						Securities					(Ownership,				
						Exchange if			Relationship		Board,	If Control is		Is an SCA	
_		NAIC				Publicly	Names of		to		Management,	Ownership		Filing	
Group		Company	ID.	Federal		Traded (U.S. or	Parent, Subsidiaries	Domiciliary		Directly Controlled by	Attorney-in-Fact,	Provide	Ultimate Controlling	Required?	
Code	Group Name	Code	Number	RSSD	CIK	International)	or Affiliates	Location	Entity	(Name of Entity/Person)	Influence, Other)	Percentage	Entity(ies)/Person(s)	(Y/N)	*
							Sweetwater River Conservancy			0tt B' 0					
00000	Commons Enteresions Inc. FCOT	00000	47 4000400				Greater Sage-Grouse Habitat	WY	NII A	Sweetwater River Conservancy,	O	100.0	SEI ESOT		
00000	Sammons Enterprises, Inc. ESOT.	00000	47 - 1868 169	-			Bank, LLC	WY	NIA	Sweetwater River Conservancy,	Ownership	100.0	SET ESUI		
00000	Commons Enteresions Inc. FCOT	00000	47 - 1894969				Sweetwater River Conservancy	WY	NIA	LLC	O	100.0	SEI ESOT		
00000	Sammons Enterprises, Inc. ESOT.	00000	47 - 1894909				Bald and Golden Eagle Bank, LLC. Sweetwater River Conservancy	WY		Sweetwater River Conservancy,	Ownership	100.0	SET ESUI		
00000	Sammons Enterprises, Inc. ESOT.	00000	47 - 1832295				Stream and Riparian Bank, LLC	WY	NIA	I sweet water kiver conservancy,	Ownership	100.0	SEI ESOT	N	
00000	Janinons Enterprises, Inc. Eson.	00000	47 - 1032293	-			Pathfinder Land and Ranch	W 1	N I A	Pathfinder Conservation	Ownership	100.0	OE1 E301		
00000	Sammons Enterprises, Inc. ESOT.	00000	90-0879029				Management, LLC	WY	NIA	Holdings, Inc.	Ownership.	100 0	SEI ESOT.	l M	
00000	. 10ammons Litterprises, IIIc. ESUI.	00000	JU-001 JUZJ				. manayement, LLO		NIV	Consolidated Investment	omilioi 3111 h	100.0	OLI LOVI	1	
00000	Sammons Enterprises, Inc. ESOT.	00000	45-2838232		0001599832		Sammons Equity Alliance, Inc	DE	NIA	Services. Inc	Ownership	100 0	SEI ESOT	NI NI	
00000	Sammons Enterprises, Inc. ESOT.	00000	75-2178848		0001599827		Compatriot Capital, Inc	DE	NIA	Sammons Equity Alliance, Inc.	Ownership	100.0	SET ESOT	N	
00000	Sammons Enterprises, Inc. ESOT.	00000	32-0507004		000 1000027		JLB Chapman LP	TX	NIA	Compatriot Capital, Inc	Ownership	70.0	SET ESOT	N N	
00000	Sammons Enterprises, Inc. ESOT.	00000	46-2093595				CCE Funding LLC.	DE	NIA	Compatriot Capital, Inc.	Ownership.	100.0	SEL ESOT	N	
00000	Sammons Enterprises, Inc. ESOT.	00000	20-5080281				SRI Ventures, LLC.	DE	NIA	Compatriot Capital, Inc.	Ownership	100.0	SEL ESOT	N	
00000	Sammons Enterprises, Inc. ESOT.	00000	87 - 0775228				1900 Capital, Inc.	DE	NIA	Compatriot Capital, Inc.	Ownership.	100.0	SEI ESOTSEI ESOT	N	
00000	Sammons Enterprises, Inc. ESOT.	00000	80-0299888				ASG Mortgage Investors, LLC	DE	NIA	1900 Capital, Inc.	Ownership.	35.3	SET ESOT.	N	
00000	Cammono Enterprised, The Eder	00000	00 0200000				DBI/ASG Mortgage Acquisition		1	1000 cap rear; 1110	о штот оттр		021 2001	1'	
00000	Sammons Enterprises, Inc. ESOT.	00000	80-0299393		0001457680		Fund I, LP	DE	NIA	1900 Capital, Inc	Ownership	55.4	SEI ESOT	l N	
00000	Sammons Enterprises, Inc. ESOT.		27 - 2032440		10001101000		GASG Co-Investor Fund I, LP	DF	NIA	1900 Capital, Inc.	Ownership.	50.0		N	
00000			2. 2002				Heights 2, LLC d/b/a WSGEV			1 1000 000 1001	0 0 p				
00000	Sammons Enterprises, Inc. ESOT.	00000	75-2178848				Holdings, LP	DE	NIA	Compatriot Capital, Inc	Ownership.	100.0	SEI ESOT	l N	
00000	Sammons Enterprises, Inc. ESOT.	00000	47 - 2566125				CCI Historic, Inc.	DE	NIA	Compatriot Capital, Inc	Ownership	100.0	SEL ESOT	N	
00000	Sammons Enterprises, Inc. ESOT.	00000	81-2775585				Village Green Consolidated LLC	DE	NIA	CCI Historic, Inc.	Ownership	100.0	SET ESOT.	N	
	· ·									Village Green Consolidated					
00000	Sammons Enterprises, Inc. ESOT.	00000	81-2775585				Albion Residential LLC	DE	NIA	LLC	Ownership	100.0	SET ESOT.	N	
	·									Village Green Consolidated	,				
00000	Sammons Enterprises, Inc. ESOT.	00000	32-0497080				VGH/Dallas LLC	DE	NIA	LLC	Ownership	70.0	SE1 ES0T	И	
00000	Sammons Enterprises, Inc. ESOT.	00000	45-3536429				Village Green Holding LLC	DE	NIA	VGH/Dallas LLC	Ownership	100.0	SET ESOT.	N	
İ	· ·						Village Green Management		İ						
00000	Sammons Enterprises, Inc. ESOT.		45-3536429				Company LLC	DE	NIA	Village Green Holding LLC	Ownership	100.0	SEI ESOT	N	
00000	Sammons Enterprises, Inc. ESOT	00000	45-3536429				Village Green Construction LLC	DE	NIA	Village Green Holding LLC	Ownership	100.0	SEI ESOT	N	
							Village Green Communications		1						
00000	Sammons Enterprises, Inc. ESOT.	00000	45-3536429				LLC	DE	NIA	Village Green Holding LLC	Ownership	100.0	SET ESOT	N	
00000	Sammons Enterprises, Inc. ESOT.		45-3536429	.			V-Suites LLC	DE		Village Green Holding LLC	Ownership	100 . 0	SEI ESOT	N	
00000	Sammons Enterprises, Inc. ESOT.	00000	36-4839030				Southside Works Holding LLC	DE	NIA	CCI Historic, Inc	Ownership	50.0	SET ESOT		
							Southside Works City Apartments								
00000	Sammons Enterprises, Inc. ESOT.	00000	30-0832966	.			LLC.	DE	NIA	Southside Works Holding LLC	Ownership	10.0	SEI ESOTSEI ESOTSEI ESOTSEI ESOT	N	
00000	Sammons Enterprises, Inc. ESOT.	00000	37 - 1829701		[Morrow Park Holding LLC	DE	NIA	CCI Historic, Inc.	Ownership	50.0	SEL ESOT	N	
00000	Sammons Enterprises, Inc. ESOT.	00000	81-2765840	.			CCI/HTC, Inc.	DE	NIA	CCI Historic, Inc.	Ownership	100.0	SET ESOT	N	
00000	Sammons Enterprises, Inc. ESOT.	00000	38-4005137	.	[VGH Credit LLC	DE	N I A	CCI/HTC, Inc	Ownership	100.0	SEI ESOT	N	
00000	Sammons Enterprises, Inc. ESOT.	00000	36-4740768				SLBCA Developer LLC	DE	NIA	VGH Credit LLC	Ownership	50.0	SE ES0		
00000	Sammons Enterprises, Inc. ESOT.	00000	36-4740768				SLBCA Developer LLC	DE	NI A	SLBCA Holding LLC	Ownership	50.0	SEI ESOT	<u>N</u>	
00000	Sammons Enterprises, Inc. ESOT.	00000	38-3885114				SLBCA Holding LLC	DE		CCI/HTC, Inc.	Ownership	90.0	SEI ESOT	N	
00000	Sammons Enterprises, Inc. ESOT.	UUUUU	38-3885114	-			SLBCA Holding LLC	DE	NIA	VGH Credit LLC	Ownership	10.0	SEI ESOT	N	
00000	0	00000	45 0070407				Soo Line Building City		l NIIA	01.004.11-1-11-1-11-0	0	05.0	051 5007		
00000	Sammons Enterprises, Inc. ESOT.	00000	45-3072487	-			Apartments LLC	DE	NIA	SLBCA Holding LLC.	Ownership	0.08	SEI ESOTSEI ESOT	<u>N</u>	
00000	Sammons Enterprises, Inc. ESOT.		20-1962246	-	[E'2M Holdings, LLC	DE	NIA	Compatriot Capital, Inc	Ownership			1N	
00000	Sammons Enterprises, Inc. ESOT.	UUUUU	20-1962023	.			E2M Partners, LLC	DE	NIA	E2M Holdings, LLC	Ownership	1100.0	SET ESOT	N	

									•						
1	2	3	4	5	6	7	8	9	10	11	12	13	14	15	16
						Name of Securities					Type of Control				
									Dolotionobin		(Ownership,	If Control in		Is an SCA	
		NAIC				Exchange if Publicly	Names of		Relationship to		Board, Management,	If Control is Ownership		Filing	
Group		Company	ID	Federal		Traded (U.S. or	Parent. Subsidiaries	Domiciliary		Directly Controlled by	Attorney-in-Fact,	Provide	Ultimate Controlling	Required?	
Code	Group Name	Code	Number	RSSD	CIK	International)	or Affiliates	Location	Entity	(Name of Entity/Person)	Influence, Other)		Entity(ies)/Person(s)	(Y/N)	*
00000	Sammons Enterprises, Inc. ESOT.	00000	26-2746954				E2M General Partner II, LLC	DE	NIA	Compatriot Capital, Inc	Ownership	17 /	SEL ESOT	N	
00000	Sammons Enterprises, Inc. ESOT.	00000	26-2747456		0001439213		E2M Fund II Holdco, LP	DE	NIA	Compatriot Capital, Inc	Ownership	47.8	SEI ESOT	N	
00000	Sammons Enterprises, Inc. ESOT.	00000	26-2747456		0001439213		E2M Fund II Holdco, LP	DE	NIA	E2M General Partner II, LLC	Ownership	25.0	SEI ESOTSEI ESOTSEI ESOT	N	
00000	Sammons Enterprises, Inc. ESOT.	00000	26-2782503				E2M/SRC Investment Company, LLC.	DE	NIA	Compatriot Capital, Inc	Ownership	37.0	SEI ESOT	N	
00000	Sammons Enterprises, Inc. ESOT.	00000	26 - 2782503				E2M/SRC Investment Company, LLC	DE	NIA	E2M Fund Holdco, LP	Ownership	60.0	SEI ESOT	N	
00000	Commono Enterprises Inc. FCOT	00000	26-2811198				KDC Holdinas. LLC	DE	NIA	E2M/SRC Investment Company,	Ownership	E0 0	SEI ESOT	M	
00000	Sammons Enterprises, Inc. ESOT. Sammons Enterprises, Inc. ESOT.		45-2790635				E2M General Partner III, LLC	DE	NIA	Compatriot Capital, Inc.	Ownership	30.0	SE ESU		
00000	Sammons Enterprises, Inc. ESOT.	00000	45-2762819		0001528394		E2M Strategic Fund (Fund A), LP.	DE	NIA	Compatriot Capital, Inc.	Ownership	80.5	SEI ESOTSEI ESOT	N.	
00000	Sammons Enterprises, Inc. ESOT.	00000	45-2762819		0001528394		E2M Strategic Fund (Fund A), LP.	DE	NIA	E2M General Partner III, LLC	Ownership		SET ESOT	Ň	
00000	Cammionio 2.11(0) p. 1000 ; 11101 2001;						E2M/CCI Grapevine II Holdings,				•				
00000	Sammons Enterprises, Inc. ESOT.	00000	37 - 1803026				LLC	TX	NIA	Compatriot Capital, Inc	Ownership	30.0	SEI ESOT	N	
00000	Sammons Enterprises, Inc. ESOT.	00000	35-2553163				E2M Grapevine II, LLC	TX	NIA	Compatriot Capital, Inc	Ownership	67.5	SET ESOT	N	
										E2M/CCI Grapevine II					
00000	Sammons Enterprises, Inc. ESOT.	00000	35-2553163				E2M Grapevine II, LLC	TX	NIA	Holdings, LLC	Management		SEI ESOT	N	
00000	0	00000	00 4007040				E2M/CCI Villas at RPW Holdings,	TV	NII A	0	O	20.0	051 5007	.,	
00000	Sammons Enterprises, Inc. ESOT		36-4837648 38-4004306				LLCE2M Villas at RPW, LLC	TX TX	NIA NIA	Compatriot Capital, Inc	Ownership Ownership		SEI ESOT	N	
00000	Sammons Enterprises, Inc. ESOT.	00000	30-4004300				EZW VIIIAS AL NEW, LLG	I A	NIA	Compatriot Capital, Inc E2M/CCl Villas at RPW	ownership	99.2	OE1 EOU1	JN	
00000	Sammons Enterprises, Inc. ESOT.	00000	38-4004306				E2M Villas at RPW. LLC	TX	NIA	Holdings, LLC	Management		SEI ESOT	N	
00000	Sammons Enterprises, Inc. ESOT.	00000	80-0781785				Ann Arbor City Apartments LLC	DE	NIA	Compatriot Capital, Inc	Ownership	25.0	SEL ESOT	N	
00000	Sammons Enterprises, Inc. ESOT	00000	35-2497885				VG Morrow Park Capital LLC	DE	NIA	Compatriot Capital, Inc.	Ownership.	84.8	SET ESOT	N	
00000	Sammons Enterprises, Inc. ESOT.	00000	35-2497885				VG Morrow Park Capital LLC	DE	NIA	Morrow Park Holding LLC	Ownership	15.2	SET ESOT	N	
00000	Sammons Enterprises, Inc. ESOT.	00000	32-0419928				Morrow Park City Apartments LLC	DE	NIA	VG Morrow Park Capital LLC	Ownership	65.7	SEI ESOT	N	
00000	Sammons Enterprises, Inc. ESOT.	00000	46-2950886				JHCCI Leasing LLC.	DE	NIA	Compatriot Capital, Inc	Ownership	100.0	SE ESOT. SE ESOT. SE ESOT. SE ESOT. SE ESOT.	N	
00000	Sammons Enterprises, Inc. ESOT.	00000	38-3880287				JLB Partners LLC.	DE	NIA	Compatriot Capital, Inc	Ownership	40.0	SET ESOT	N	
00000	Sammons Enterprises, Inc. ESOT.	00000	32-0507004 26-1997454				JLB Chapman LP	TX	NIA	JLB Partners LLC.	Ownership	30.0	SEI ESOT	N	
00000	Sammons Enterprises, Inc. ESOT. Sammons Enterprises, Inc. ESOT.	00000	26-0153203				JLB REALTY LLC	TX	NIA NIA	JLB Partners LLC JLB Partners LLC	Ownership Ownership	100.0	SE ESU		
00000	Sammons Enterprises, Inc. ESOT.	00000	36-4702578				JLB RESIDENTIAL LLC.	TX	NIA	JLB Partners LLC	Ownership	100.0	SEI ESOT	NI NI	
00000	Sammons Enterprises, Inc. ESOT.	00000	26-0903480				RHDFJ Partners, LP	TX	NIA	JLB Partners LLC.	Ownership	50.0	SEL ESOT	N	
00000	Sammons Enterprises, Inc. ESOT.	00000	26-0903480				RHDFJ Partners, LP	TX	NIA	Compatriot Capital, Inc.	Ownership.	50.0	ISEL ESOT	N	
00000	Sammons Enterprises, Inc. ESOT.	00000	35-2441843				JLB 2728 Cedar Springs, LP	TX	NIA	JLB Partners LLC	Ownership	30.0	SEL ESOT	N	
00000	Sammons Enterprises, Inc. ESOT	00000	35-2441843				JLB 2728 Cedar Springs, LP	TX	NIA	Compatriot Capital, Inc	Ownership	70.0	SET ESOT.	N	
00000	Sammons Enterprises, Inc. ESOT.	00000	90-0982090				JLB McLean LLC	DE	NIA	Compatriot Capital, Inc	Ownership	39.0	SEI ESOTSEI ESOT	N	
00000	Sammons Enterprises, Inc. ESOT.	00000	90-0982090				JLB McLean LLC	DE	NIA	JLB McLean Partners LP	Ownership	21.9	SEL ESOT	N	
00000	Sammons Enterprises, Inc. ESOT.	00000	90-0982090				JLB McLean Partners LP	DE	NIA	JLB Partners LLC	Ownership		SEI ESOTSEI ESOT	N	
00000	Sammons Enterprises, Inc. ESOT.	00000	37 - 1763066				JLB Center Street, LP	TX TX	NIA	Compatriot Capital, Inc	Ownership	70.0 30.0	SET ESOT	N	
00000	Sammons Enterprises, Inc. ESOT. Sammons Enterprises, Inc. ESOT.	00000	37 - 1763066 37 - 1763047				JLB Center Street, LP JLB Winhall. LP	TX	NIA NIA	JLB Partners LLC	Ownership Ownership	70 N	SEL ESUL		
00000	Sammons Enterprises, Inc. ESOT.	00000	37 - 1763047				JLB Winhall, LP	TX	NIA	JLB Partners LLC	Ownership	30.0	SEI ESOT	N	
00000	Sammons Enterprises, Inc. ESOT	00000	36-4817766				JLB Stafford Land LP	TX	NIA	Compatriot Capital, Inc	Ownership	70.0	ISEL ESOT	N	
00000	Sammons Enterprises, Inc. ESOT.	00000	36-4817766				JLB Stafford Land LP	TX	NIA	JLB Partners LLC	Ownership	30.0	SEL ESOT	N	
00000	Sammons Enterprises, Inc. ESOT.	00000	47 - 5455599				JLB 99 West Paces Ferry LLC	ТХ	NIA	Compatriot Capital, Inc	Ownership	70.0	SEL ESOT	N	
00000	Sammons Enterprises, Inc. ESOT	00000	47 - 5455599				JLB 99 West Paces Ferry LLC	TX	NIA	JLB Partners LLC	Ownership	30.0	SEL ESOT	N	
00000	Sammons Enterprises, Inc. ESOT	00000	47 - 3234292				Amicus Operating Partners LLC	DE	NIA	Compatriot Capital, Inc	Ownership	50.0	SEI ESOT.	N	
00000	Sammons Enterprises, Inc. ESOT	00000	47 - 3028266				Amicus Investors LLC.	DE	NIA	Amicus Operating Partners LLC		75.0	SEI ESOT	N	
00000	Sammons Enterprises, Inc. ESOT.		26-0298285				SLF II-McCarty Investors, LP	TX	NIA	Compatriot Capital, Inc.	Ownership	22.0	SEL ESOT	N	
00000	Sammons Enterprises, Inc. ESOT.	UUUUU	27 - 3312184				SLF II-McCarty Investors II, LP	ТХ	NIA	Compatriot Capital, Inc	Ownership		SEI ESOT	N	

1	2	3	4	5	6	7	8	9	10	11	12	13	14	15	16
						Name of					Type of Control				
						Securities					(Ownership,			, ,,,	
						Exchange if	No 6		Relationship		Board,	If Control is		Is an SCA	
Group		NAIC	ID	Federal		Publicly	Names of Parent, Subsidiaries	Damialian	to	Disastly Controlled by	Management,	Ownership	Ultimate Controlling	Filing	
Code	Group Name	Company Code	Number	RSSD	CIK	Traded (U.S. or International)	or Affiliates	Domiciliary Location	Reporting Entity	Directly Controlled by (Name of Entity/Person)	Attorney-in-Fact,	Provide	Entity(ies)/Person(s)	Required? (Y/N)	*
00000	Sammons Enterprises, Inc. ESOT.		75-2732311	ROOD	OIIC	international)	Aureus Group, LLC	DE	NIA	Compatriot Capital, Inc.	Ownership	29 9	SEL ESOT	(1/IV)	
00000	Sammons Enterprises, Inc. ESOT.	00000	27 - 5012235				AFSP Fund I Partners, LLC	DE	NIA	Compatriot Capital, Inc.	Ownership	53.6	SEI ESOTSEI ESOT	N	
00000	Sammons Enterprises, Inc. ESOT.	00000	45-2356005				CP Aureus FSP, LP	DE	NIA	AFSP Fund Partners, LLC	Ownership.	49.5	SEI ESOTSEI ESOT	Ň	
00000	Sammons Enterprises, Inc. ESOT.	00000	75-2793351				Eiger Partners, LP.	DE.	NIA	Compatriot Capital, Inc.	Ownership.	10.0	SEL ESOT	N	
00000	Sammons Enterprises, Inc. ESOT.	00000	75-2793352				Eiger Fund I, LP	DE	NIA	Compatriot Capital, Inc	Ownership	38.8	SEL ESOT	N	
00000	ISammons Enterprises, Inc. ESOT	100000	11-3732440				Longhorn Trail Ranch II, Ltd	TX	NIA	Compatriot Capital, Inc	Ownership	40.0	SET ESOT	N	
00000	Sammons Enterprises, Inc. ESOT.	00000	75-2885037				Ski Partners, LLC	DE	NIA	Compatriot Capital, Inc	Ownership	32.7	SEI ESOTSEI ESOT	N	
00000	Sammons Enterprises, Inc. ESOT. Sammons Enterprises, Inc. ESOT.	00000	20-8563569				Ski Partners II, LLC	DE	NIA	Compatriot Capital, Inc	Ownership	32 8	SEL ESOT	N	
00000	Sammons Enterprises, Inc. ESOT.	00000	. 75-1152016				Sammons Capital, Inc	DE	NIA	Sammons Equity Alliance, Inc.	Ownership	100.0	SEI ESOTSEI ESOT	N	
00000	Sammons Enterprises, Inc. ESOT.	00000	26-0460383				Enterhealth, LLC	ТХ	NIA	Sammons Capital, Inc	Ownership	21.3	SET ESOT	N	
00000	Sammons Enterprises, Inc. ESOT.	00000	75-2879653				Sammons Power Development, Inc	DE	NIA	Sammons Equity Alliance, Inc.	Ownership	100.0	SEI ESOT		
00000		00000	70 4400040				044	014	NII A	Sammons Power Development,	O	400 0	051 5007		
00000	Sammons Enterprises, Inc. ESOT.	00000	. 73-1186819				Otter, Inc	0K	NIA	IncSammons Power Development,	Ownership	100.0	SEI ESOT	N	
00000	Sammons Enterprises, Inc. ESOT.	00000	75-2880167				Gila Bend Power Partners. LLC	DE	NIA	1.	O	50.0	SEI ESOT	,	
00000	Jammons Enterprises, Inc. Esoi.	00000	/3-200010/				Pathfinder Renewable Wind	⊅⊏	NIA	IncSammons Power Development,	Ownership		SET ESUI	IN	
00000	Sammons Enterprises, Inc. ESOT.	00000	26-3181274		0001445423		Energy, LLC	WY	NIA	Inc.	Ownership	35.3	SEL ESOT	l N	
00000	Sammons Enterprises, Inc. ESOT.	00000	26-3960584		000 1443423		SAGE Assets, Inc.	DE	NIA	Sammons Equity Alliance, Inc.	Ownership	100 0	SEI ESOTSEI ESOT	N	
00000	Sammons Enterprises, Inc. ESOT.	00000	36-4358656		0001283072		Guggenheim Capital, LLC	DE	NIA	SAGE Assets. Inc	Ownership	3/ 0	SET ESOT	N	
00000	Sammons Enterprises, Inc. ESOT.	00000	36-4358656		000 120001 2		Guggenheim Partners, LLC	DE		Guggenheim Capital, LLC	Ownership	100 0	SET ESOT	N	
00000	Cammono Enterprised, me. 2001.	00000	100 1000000				Guggenheim Knights of Security,		1	caggorino niii cap rear, 'Ezc	о што то то гр		021 2001		
00000	Sammons Enterprises, Inc. ESOT.	00000					LLC	DE	NIA	Guggenheim Partners, LLC	Ownership	100.0	SET ESOT.	N	
	· ·			İ						Guggenheim Knights of	'			i i	
00000	Sammons Enterprises, Inc. ESOT.		27 - 1974054				Guggenheim SBC Holdings, LLC	DE	NIA	Security, LLC	Management		SEI ESOT	N	
00000	Sammons Enterprises, Inc. ESOT.	00000	. 48 - 1202239				Security Benefit Corporation	KS	NIA	Guggenheim SBC Holdings, LLC	Ownership	100.0	SET ESOT	N	
							First Security Benefit Life								
		l					Insurance and Annuity Company							ll	
00431	Sammons Enterprises, Inc. ESOT.	60084	. 13-3797548				of New York	NY	A	Security Benefit Corporation	Ownership	100.0	SEI ESOT		
00404	Commons Fotonssisse Inc. FCOT	00075	48-0409770				Security Benefit Life Insurance	I/O	1.4	Converte Donafit Commenting	O	100 0	SEI ESOT		
00431	Sammons Enterprises, Inc. ESOT.	00075	48-0409770				Company	KS	I A	Security Benefit Corporation Security Benefit Life	ownership	100.0	SET ESUI		
00000	Sammons Enterprises, Inc. ESOT.	00000	48-0409770				SecBen GBM Investco, LLC	DE.	NIA	Insurance Company	Ownership	100.0	SEI ESOT	N	
00000	100111110113 EIITETPI 1363, 1116. E301.	00000	. 70 70403110				TOCODON ODM HIVESTOO, LLO	⊅∟	NI /\	Security Benefit Life	O#1101 3111 P	100.0	OL1 LOV1	[]	
00000	Sammons Enterprises, Inc. ESOT.	00000	30-0764428				SAILES 2-0, LLC	DE	NIA	Insurance Company	Ownership	100 0	SEI ESOT	N	
00000	Sammons Enterprises, Inc. ESOT.	00000	35-2471241	1			SAILES 2, LLC	DE	NIA	SAILES 2-0, LLC	Ownership	100 0	SET ESOT	N	
30000	2]]	Security Benefit Life]	
00000	Sammons Enterprises, Inc. ESOT.	00000	. 48-6104423		0000200684		Security Distributors, LLC	KS	NIA	Insurance Company	Ownership	100.0	SEI ESOT		
	·									Security Benefit Life	,				
00000	Sammons Enterprises, Inc. ESOT.	00000	. 45-4662966				Gennessee Insurance Agency, LLC.	DE	NIA	Insurance Company	Ownership	100.0	SET ESOT	N	
			1	1]					Gennessee Insurance Agency,					
00000	Sammons Enterprises, Inc. ESOT.	00000	ļ				CF-G Funding, LLC	DE	NIA	LLC	Ownership	100.0	SEI ESOT	N	
			17 1017571				las a s	25		Gennessee Insurance Agency,			051 5007		
00000	Sammons Enterprises, Inc. ESOT.	00000	47 - 1917571				CF-G Funding II, LLC	DE	NIA	LLC	Ownership	100.0	SEI ESOT		
00000	Commons Enternalism Inc. 5007	00000	47 4000000				CE C Funding III II C	PE	NII A	Gennessee Insurance Agency,	Owas ask :	400.0	CEL FOOT		
00000	Sammons Enterprises, Inc. ESOT.	00000	. 47 - 1922620				CF-G Funding III, LLC	DE	NIA	LLC	Ownership	100.0	SEI ESOT	N	
00000	Sammons Enterprises, Inc. ESOT.	00000	46-3661691	1]		Dunbarre Insurance Agency, LLC	DE	NIA	Security Benefit Life	Ownership	100.0	SEI ESOT	, , , , , , , , , , , , , , , , , , ,	
00000	Joannons Enterprises, Inc. ESUL	00000	. 40 - 300 109 1				pumbatre insurance Agency, LLC	VE		Insurance Company	Ownership	1	OE1 EOU1	N	

1	2	3	4	5	6	7	8	9	10	11	12	13	14	15	16
						Name of					Type of Control				
						Securities			D. L. P L		(Ownership,	15 0			
		NAIO				Exchange if	No 6		Relationship		Board,	If Control is		Is an SCA	
0		NAIC	ID	Fadanal		Publicly	Names of	D : -: !!	to	Diagraphy Company land by	Management,	Ownership	Ultimate Controlling	Filing	
Group Code	Group Name	Company Code	Number	Federal RSSD	CIK	Traded (U.S. or International)	Parent, Subsidiaries or Affiliates	Domiciliary Location	Reporting Entity	Directly Controlled by (Name of Entity/Person)	Attorney-in-Fact, Influence, Other)	Provide	Entity(ies)/Person(s)	Required?	*
Code	Gloup Name	Code	Number	NOOD	CIK	international)	Of Affiliates	LUCATION	Littly	Dunbarre Insurance Agency.	iriliderice, Other)	Fercentage	Littity(les)/Feison(s)	(1/14)	
00000	Sammons Enterprises, Inc. ESOT.	00000					DNBR Funding, LLC.	KS	NIA	LLC	Ownership	100.0	SEI ESOT	N	
00000	Camillorio Enterprisos, mo. 2001.	00000					bribit rundring, ELO			Dunbarre Insurance Agency,	0 #1101 5111 p	100.0	021 2001		
00000	Sammons Enterprises, Inc. ESOT	00000	46-3661691				DNBR Funding II, LLC	DE	NIA	LLC	Ownership.	100 0	SEI ESOT	N	
00000			10 000 100 1				511511 Tanamig 11, 220			Security Benefit Life	0 0		02. 2001		
00000	Sammons Enterprises, Inc. ESOT.	00000					IDF investment entities	DE	NIA	Insurance Company	Ownership	100.0	SET ESOT	N	
										Security Benefit Life	, , , , , , , , , , , , , , , , , , , ,				
00000	Sammons Enterprises, Inc. ESOT.		45-2869667				Trigger Investco, LLC	DE	NIA	Insurance Company	Ownership	100.0	SEI ESOT	N	
00000	Sammons Enterprises, Inc. ESOT	00000	45-4077282				SB funding 2016-2, LLC	KS		Security Benefit Corporation		100.0	SET ESOT.	N	
00000	Sammons Enterprises, Inc. ESOT	00000	46-2918226				Note Funding II, LLC	KS	NIA	Security Benefit Corporation	Ownership	100.0	SET ESOT	N	
00000	Sammons Enterprises, Inc. ESOT.	00000	46-2995475				Note Funding OHA, LLC	KS	NIA	Security Benefit Corporation	Ownership	100.0	SET ESOT	И	
00000	Sammons Enterprises, Inc. ESOT.	00000	46-2647722				DLSV 2015-1, LLC	KS	NIA	Security Benefit Corporation	Ownership	100.0	SET ESOT	N	
00000	Sammons Enterprises, Inc. ESOT.	00000	46-2922927				Note Funding OHA II, LLC	KS	NIA	Security Benefit Corporation	Ownership	100.0	SEI ESOT	N	
00000	Sammons Enterprises, Inc. ESOT.	00000	46-3008187				KAL Aircraft, LLC	KS	NIA	Security Benefit Corporation	Ownership	100.0	SEI ESOT	N	
00000		00000	47 4005404				Security Benefit Business	1/0			0 1:	400.0	051 5007		
00000	Sammons Enterprises, Inc. ESOT.		47 - 1625121				Services, LLC.	KS	NIA	Security Benefit Corporation	Ownership	100.0	SEI ESOTSEI ESOT	N	
00000	Sammons Enterprises, Inc. ESOT Sammons Enterprises, Inc. ESOT	00000	46 - 3929563				CH Funding, LLCse2 Holdco, LLC	KS	NIA	Security Benefit Corporation	Ownership	100.0	SET ESUT	N	
00000	Sammons Enterprises, Inc. ESOT.	00000	46 - 3934827				se2 Holdings, Inc	KS		Security Benefit Corporation		100.0	SET ESOT	N	
00000	Sammons Enterprises, Inc. ESOT.	00000	20-2640636				se2, LLC	KS		se2 Holdco, LLCse2 Holdings, Inc	Ownership Ownership	100.0	SET ESUT	N	
00000	Janinons Enterprises, Inc. Eson.	00000	20-2040030				Se2Information Services Ireland	No	NIA	Sez norumys, mc	Owner Strip	100.0	SET ESUT		
00000	Sammons Enterprises, Inc. ESOT.	00000					Limited	IRL	NIA	se2 Holdings, Inc	Ownership	100.0	SEI ESOT	N	
00000	Sammons Enterprises, Inc. ESOT.	00000	48-1118137				Security Benefit Academy, Inc	KS		Security Benefit Corporation		100.0	SET ESOT	N.	
00000	Cammono Enterprised, me. 2001.	00000	10 1110101				Security Financial Resources,			Bonorre dorporation	о што то то тр		021 2001		
00000	Sammons Enterprises, Inc. ESOT.	00000	48 - 1033871				Inc.	KS	NIA	Security Benefit Corporation	Ownership	100.0	SEI ESOT	N	
00000	Sammons Enterprises, Inc. ESOT.		45-5399711				N318MM. LLC	KS.	NIA	Security Benefit Corporation		50.0	SEI ESOT	N	
00000	Sammons Enterprises, Inc. ESOT.	00000	47 - 1198137				SB Funding 2016-1, LLC	KS	NIA	Security Benefit Corporation		100.0	SEI ESOTSEI ESOT	Л	
00000	Sammons Enterprises, Inc. ESOT.	00000	46-5651598				NF - GPIM, LLC	KS	NIA	Security Benefit Corporation	Ownership	100.0	SET ESOT	N	
00000	Sammons Enterprises, Inc. ESOT	00000	47 - 2425642				SBL Holdings, Inc	KS	NIA	Security Benefit Corporation	Ownership	I 100 0	ISEL ESOT	N	
00000	Sammons Enterprises, Inc. ESOT.	00000	47 - 2615156				CH Kansas, LLC	KS	NIA	Security Benefit Corporation	Ownership	100.0	SEI ESOTSEI ESOT	N	
00000	Sammons Enterprises, Inc. ESOT.	00000					Maranon Senior Credit IV, LLC	KS		Security Benefit Corporation		100.0	SEI ESOT	N	
00000	Sammons Enterprises, Inc. ESOT.	00000	40 5500001	-			Cardamom RE HQ, LLC	DE		Security Benefit Corporation		100.0	SEI ESOT	<u>N</u>	
00000	Sammons Enterprises, Inc. ESOT.	00000	46 - 5500204				Note Funding 1892, LLC	KS		Security Benefit Corporation		100.0	SEI ESOT	<u>N</u>	
00000	Sammons Enterprises, Inc. ESOT.	00000	46-5763390				Canon Portfolio Trust, LLC	KS	NIA	EL Funding, LLC	Ownership	100.0	SEI ESOT	N	
00000	Sammons Enterprises, Inc. ESOT.	00000		-			SB Custody, LLC	DE	NIA		Ownership	100.0	SEI ESOTSEI ESOT	N	
00000	Sammons Enterprises, Inc. ESOT. Sammons Enterprises, Inc. ESOT.	00000		-			Mayfair Portfolio Trust, LLC se2 Holdings, LLC	DE DE	NIA	Guggenheim SBC Holdings, LLC	Ownership	100.0	SEL ESUL	N	
00000	Sammons Enterprises, Inc. ESUI.	00000		-			SL Funding, LLC	DE	NIA NIA		Ownership	100.0	SET ESUT	N	
00000	Sammons Enterprises, Inc. ESOT.	00000					Padfield AH, LLC	DE		SL Funding, LLC	Ownership Ownership	100.0	SET ESUT		
00000	Sammons Enterprises, Inc. ESOT	00000		1			Corporate Funding VIII, LLC	DE	NIA	SL Funding, LLC	Ownership	100.0	SET ESOT		
00000	Sammons Enterprises, Inc. ESOT.	00000		1			EL Funding, LLC	DE	NIA	SL Funding, LLC	Ownership	100.0	SET ESOT		
00000	Sammons Enterprises, Inc. ESOT.	00000		1			Four Six Four Aircraft LLC	DE	NIA	EL Funding, LLC	Ownership	100.0	SET ESOT	IN	
00000	Cammono Enterprisos, 1110. E001.						Four Six Four Aircraft LAK			LE Tanaring, LEO	0 110 0 11 P		021 2001	¹	
00000	Sammons Enterprises, Inc. ESOT.	00000					(Ireland) Parent Limited	IRL	NIA	Four Six Four Aircraft II LLC.	Ownership	100.0	SEI ESOT	N	
							Four Six Four Aircraft LAK			Four Six Four Aircraft LAK				· · · · · · · · · · · · · · · · · · ·	
00000	Sammons Enterprises, Inc. ESOT.	00000					(Ireland) III Limited	IRL	NIA	(Ireland) Parent Limited	Ownership	100.0	SET ESOT	N	
	i ' '						Four Six Four Aircraft LAK			Four Six Four Aircraft LAK	, , ,				
00000	Sammons Enterprises, Inc. ESOT.	00000					(Ireland) Limited	IRL	NIA	(Ireland) Parent Limited	Ownership	100.0	SEI ESOT	N	

1	2	3	4	5	6	7		8	9	10	11	12	13	14	15	16
						Name of						Type of Control				
						Securities						(Ownership,				
						Exchange if				Relationship		Board,	If Control is		Is an SCA	
_		NAIC				Publicly		Names of		to		Management,	Ownership		Filing	
Group		Company	, ID	Federal		Traded (U.S. or		t, Subsidiaries	Domiciliary		Directly Controlled by	Attorney-in-Fact,	Provide	Ultimate Controlling	Required?	
Code	Group Name	Code	Number	RSSD	CIK	International)		r Affiliates	Location	Entity	(Name of Entity/Person)	Influence, Other)	Percentage	Entity(ies)/Person(s)	(Y/N)	*
00000	0	00000						r Aircraft LAK	IDI	NII A	Four Six Four Aircraft LAK	O	400.0	051 5007		
00000	Sammons Enterprises, Inc. ESOT.	00000	27 - 1973901				(Ireland) II	LIMITEO	IRL DE	NIA	(Ireland) Parent Limited	Ownership	100.0	SEI ESOTSEI ESOT	N	il
00000	Sammons Enterprises, Inc. ESOT. Sammons Enterprises, Inc. ESOT.	00000	27 - 1973901					r Aircraft II LLC.	DE	NIA	Four Six Four Aircraft LLC	Ownership	100.0	SET ESUT	N	il
00000	Sammons Enterprises, Inc. ESUL	00000					Eldridge Ser			NIA	EL Funding, LLC	Ownership	100.0	SET ESOT	N	i
00000	Sammons Enterprises, Inc. ESOT. Sammons Enterprises, Inc. ESOT.	00000						cutive Services LL		NIA NIA	EL Funding, LLC	Ownership	99.0	SET ESOT	N	
00000	Sammons Enterprises, Inc. Eson.	00000					TETATTAGE bus	iness Services LLC	ν⊏		EL Funding, LLCEldridge Business Services	Ownership	99.0	SEI ESUI		
00000	Sammons Enterprises, Inc. ESOT.	00000					Vectura Serv	icos IIC	DE	NIA	LLC	Ownership	100.0	SEI ESOT.	l N	
00000	Sammons Enterprises, Inc. ESOT.	00000	46-5644928				Note Funding	1892-2, LLC	KS	NIA	EL Funding, LLC	Ownership	100.0	SEI ESOT		
00000	Joannions Litterprises, Inc. Looi.	00000	40-3044320					e Anchor Separate			LE runding, LEO	O#IIG13111P	100.0	OL1 L001		·
00000	Sammons Enterprises, Inc. ESOT.	00000					Account LLC.		DE	NIA	EL Funding, LLC	Ownership	100 0	SEI ESOT	l N	
00000	Sammons Enterprises, Inc. ESOT.	00000					EBSAM LLC		DE	NIA	EL Funding, LLC	Ownership	100.0	SET ESOT	N	
00000	Sammons Enterprises, Inc. ESOT.	00000					Eldridge Air	craft Services LLC	DE	NIA	EL Funding, LLC	Ownership	100.0	SET ESOT	N N	
00000	Sammons Enterprises, Inc. ESOT.	00000						rtfolio Trust, LLO		NIA	EL Funding, LLC	Ownership.	100.0	SET ESOT	N	·
00000	Cammono Enterprised, me. 2001.	00000				•••••	Sports Media			1	Steamboat Portfolio Trust.	0 11101 0111 p	İ			· · · · · · · · · · · · · · · · · · ·
00000	Sammons Enterprises, Inc. ESOT.	00000					Corporation.		DE	NIA	LLC	Ownership.	100 0	SEI ESOTSEI ESOTSEI ESOTSEI ESOTSEI ESOT	l N	
00000	Sammons Enterprises, Inc. ESOT.	00000					LSB Funding		DE	NIA	LSBF Holdings LLC	Ownership.	100.0	SEL ESOT	N	·
00000	Sammons Enterprises, Inc. ESOT.	00000					DSF Parent L	LC	DE	NIA	EL Funding, LLC.	Ownership	100.0	SEL ESOT	N	i
00000	Sammons Enterprises, Inc. ESOT	00000					DS Funding L		DE	NIA	DSF Parent LLC	Ownership	100.0	ISEL ESOT	N	
00000	Sammons Enterprises, Inc. ESOT	00000					Dark Star Me	dia LLC	DE	NIA	DS Funding LLC	Ownership	100 0	SEL ESOT	N	
00000	Sammons Enterprises, Inc. ESOT. Sammons Enterprises, Inc. ESOT.	00000					DS PGM Holdi		DE	NIA.	Dark Star Media LLC	Ownership.	100.0	SET ESOT.	N	
00000	Sammons Enterprises, Inc. ESOT.	00000					DS MB Holdin	gs LLC	DE	NIA	Dark Star Media LLC	Ownership.	100.0	SET ESOT.	N	
	' ´ ´			İ			Prometheus G	Ĭobal Media				'	İ			
00000	Sammons Enterprises, Inc. ESOT.	00000					Holdings, LL		DE	NIA	DS PGM Holdings LLC	Ownership	60.0	SET ESOT	N	
	i i										Prometheus Global Media	· ·				
00000	Sammons Enterprises, Inc. ESOT.	00000					Prometheus G	lobal Media, LLC	DE	NIA	Holdings, LLC	Ownership	100.0	SEI ESOT	N	ļ
											Prometheus Global Media					
00000	Sammons Enterprises, Inc. ESOT.	00000					The Hollywoo		DE	N I A	Holdings, LLC	Ownership	85.0	SEI ESOT	N	
00000	Sammons Enterprises, Inc. ESOT.	00000						nmen't Group LLC	DE	NIA	Prometheus Global Media, LLC	Ownership	100.0	SET ESOT	N	j
00000	Sammons Enterprises, Inc. ESOT.	00000					Spinmedia LL	C	DE	NIA	PGM Entertainment Group, LLC	Ownership	100.0	SET ESOT.	N	
00000	Sammons Enterprises, Inc. ESOT.	00000					Billboard I,		DE	NIA	PGM Entertainment Group LLC	Ownership	100.0	SEI ESOT	N	
00000	Sammons Enterprises, Inc. ESOT.	00000						Holdings LLC	DE	NIA	Billboard I, LLC	Ownership	50.0	SEI ESOTSEI ESOTSEI ESOTSEI ESOT	<u>N</u>	
00000	Sammons Enterprises, Inc. ESOT.	00000					MB Group Hol	aings LLC	DE	NIA	DS MB Holdings LLC	Ownership	60.0	SEL ESUL	<u>N</u>	ļ
00000	Sammons Enterprises, Inc. ESOT.	00000					Imediabistro	Holdings LLC	NY		MB Group Holdings.	Ownership	100.0	SET ESOTSET ESOT	<u>N</u>	
00000	Sammons Enterprises, Inc. ESOT.	00000					Film Expo Gr		DE	NI A	Mediabistro Holdings LLC	Ownership	1100.0	SET ESUI	N	
00000	Sammons Enterprises, Inc. ESOT.	00000					PGM-MB Holdi	ngs LLC	DE	NIA	Mediabistro Holdings LLC	Ownership	100.0	SEI ESOT	N	
00000	Sammons Enterprises, Inc. ESOT.	00000					CLIO Awards	oldingo II C	DE	NIA	Mediabistro Holdings LLC	Ownership	100.0	SEI ESOT	N	
00000	Sammons Enterprises, Inc. ESOT.	00000		····			DS Malecon H		DE	NIA	Dark Star Media LLC	Ownership	100.0	OE1 E001	N	·
00000	Sammons Enterprises, Inc. ESOT. Sammons Enterprises, Inc. ESOT.	00000					DS dcp Holdi	ngs LLCrtainment LLC	DEDE	NIA NIA	Dark Star Media LLC DS Malecon Holdings LLC	Ownership Ownership	100.0	SET ESUT	N	!
00000	Sammons Enterprises, Inc. ESOT.							investment entitie		NIA NIA	EL Funding, LLC	Ownership	100.0	SET ESUT		'
00000	Joannions Enterprises, Inc. ESUL	00000					Highland Pea		9.1	N I A	LL Funding, LLG	Owner 2111h	100.0	OLI EOUI	^N	
00000	Sammons Enterprises, Inc. ESOT.	00000					lentities	V 1111002 [11101][DE	NIA	EL Funding, LLC	Ownership	100.0	SEI ESOT	l N	i '
00000	Sammons Enterprises, Inc. ESOT.							s Services LLC	DE		EL Funding, LLC	Ownership	100.0	SEL ESOT		l
00000	Sammons Enterprises, Inc. ESOT.			[CBAM Funding	2016-1 C	DE	NIA	EL Funding, LLC	Ownership	100.0	SEI ESOT	IN	
00000	Sammons Enterprises, Inc. ESOT.	00000	27 - 1973902				McLean Fundi	na IIC	DE	NIA	CBAM Funding 2016-1 LLC	Ownership	100.0	SET ESOT	NI	
00000	Sammons Enterprises, Inc. ESOT.	00000	27 - 1973902				CPD Funding		DE	NIA	CBAM Funding 2016-1 LLC	Ownership	100.0	SEI ESOT	N N	
00000	Sammons Enterprises, Inc. ESOT.	00000	27 - 1973903				Bethesda Fun		DE	NIA	CBAM Funding 2016-1 LLC	Ownership	100.0	SET ESOT.	N N	
00000	Sammons Enterprises, Inc. ESOT.		27 - 1973904	[Rockville Fu		DE		CBAM Funding 2016-1 LLC	Ownership	100.0	SET ESOT	N N	
00000	Joanniono Entorprisos, mo. Loui.	· · · · · · · · · · · · · · · · · · ·					INDONVITTO TU	LLV		4 11 / //	1 000 mm 1 and my 2010-1 LLO	v 1101 0111 μ		UL LUV		,

1	2	3	4	5	6	7	8	9	10	11	12	13	14	15	16
						Name of					Type of Control				
						Securities					(Ownership,			l l	
						Exchange if			Relationship		Board,	If Control is		Is an SCA	
_		NAIC				Publicly	Names of		to		Management,	Ownership		Filing	
Group	0	Company		Federal	0114	Traded (U.S. or	Parent, Subsidiaries	Domiciliary	Reporting	Directly Controlled by	Attorney-in-Fact,	Provide	Ultimate Controlling	Required?	.
Code	Group Name	Code	Number	RSSD	CIK	International)	or Affiliates	Location	Entity	(Name of Entity/Person)		Percentage	Entity(ies)/Person(s)	(Y/N)	
00000	Sammons Enterprises, Inc. ESOT.		45 4000004				Monterra investment entities	DE		EL Funding, LLC	Ownership	100.0	SEI ÉSOT.	N	
00000	Sammons Enterprises, Inc. ESOT.	00000	45-4028321				Wanamaker Portfolio Trust, LLC	KS	NIA	Monterra Investment entities Wanamaker Portfolio Trust.	Ownership	100.0	SEI ESOT		
00000	Commono Entorprisos Inc. FCOT	00000					CD Directional Aviotion IIC	DE	NIA	LLC	Ownership	100.0	SEI ESOT	l M	
00000	Sammons Enterprises, Inc. ESOT.	00000					SB Directional Aviation LLC	⊅⊏	JN I A	Wanamaker Portfolio Trust.	Ownership	100.0	SET ESUI	JN	
00000	Sammons Enterprises, Inc. ESOT.	00000	90-0914139				MF Master Seed Co. LLC	DE	NIA	LLC	Ownership	100.0	SEI ESOT	M	
00000	Sammons Enterprises, Inc. ESOT.	00000	90-0914139				MF Seed Co., LLC	DE	NIA	MF Master Seed Co, LLC	Ownership	100.0	SET ESOT	NI	
00000	Joannions Enterprises, Inc. Loui.	00000						DL		Wanamaker Portfolio Trust.	Owner 3111p	100.0	JULI LUUI		
00000	Sammons Enterprises, Inc. ESOT.	00000					CardCash Holdings, LLC	DE	NIA	LLC	Ownership	87.5	SEI ESOT	l N	
00000	Commons Enterprises, me. Leer.	00000					l darabasii ilorariigo, EEb			Wanamaker Portfolio Trust.	ошногонтр		021 2001		
00000	Sammons Enterprises, Inc. ESOT.	00000	80-0785148				A24 Films. LLC	DE	NIA	II.C.	Ownership	35.0	SE1 ES0T	N	
00000	Commons Enterprises, me. Leer.	00000	00 0700140				7 T T T T T T T T T T T T T T T T T T T			Wanamaker Portfolio Trust.	0 #1101 5111 p		021 2001		
00000	Sammons Enterprises, Inc. ESOT.	00000	20-8734966				Replay Technology Funding, LLC	DE	NIA	IIC.	Ownership	100.0	SET ESOT	l N	
00000		00000	20 0, 0, 0, 000							Wanamaker Portfolio Trust.					
00000	Sammons Enterprises, Inc. ESOT.	00000					Aurify Brands, LLC	NY	NIA	LLC	Ownership.	56.7	SET ESOT.	lN	
										Wanamaker Portfolio Trust,	,				
00000	Sammons Enterprises, Inc. ESOT.	00000					PD Holdings LLC	DE	NIA	LLC	Ownership	100.0	SET ESOT	N	
										Wanamaker Portfolio Trust,	· ·				
00000	Sammons Enterprises, Inc. ESOT.	00000					100 N. Cresent Holdings LLC	DE	NIA	LLC	Ownership	100.0	SET ESOT	N	
	' '									Wanamaker Portfolio Trust,					
00000	Sammons Enterprises, Inc. ESOT.	00000					SBC Civic Center LLC	DE	NIA	LLC	Ownership	100.0	SEI ESOT	N	
00000	Sammons Enterprises, Inc. ESOT.	00000					9350 Civic Center JV, LLC	DE		SBC Civic Center LLC	Ownership	50.0	SET ESOT.	N	
00000	Sammons Enterprises, Inc. ESOT.	00000					9350 Civic Center Drive,LLC	DE	NIA	9350 Civic Center JV, LLC	Ownership	100.0	SEI ESOT	N	
										Wanamaker Portfolio Trust,				ll	
00000	Sammons Enterprises, Inc. ESOT.	00000					RTF , LLC	DE	NIA	LLC	Ownership	100.0	SEI ESOT	N	
00000	Sammons Enterprises, Inc. ESOT.	00000					100 N. Cresent LLC.	DE	NIA	100 N. Cresent Holdings LLC	Ownership	100.0	SEI ESOT	N	
00000	0	00000					Elliott Bay Healthcare Realty	DE	NII A	Wanamaker Portfolio Trust,	O	400.0	051 5007	١.,	
00000	Sammons Enterprises, Inc. ESOT.	00000					Holdings LLC	DE		LLC.	Ownership	100.0	SEI ESOT		
00000	Sammons Enterprises, Inc. ESOT.	00000					Elliott Bay Healthcare Realty	DE		Elliott Bay Healthcare Realty Holdings LLC	Ownership	100.0	SET ESOT	M	
00000	Sammons Enterprises, Inc. Eson.	00000					Stone Secured investment	⊅⊏	JN I A	HOTUTINGS LLC	Owner Strip	100.0	SET ESUT	JN	
00000	Sammons Enterprises, Inc. ESOT	00000					lentities	DE.	NIA	EL Funding, LLC	Ownership	100.0	SEI ESOT	l N	
00000	Sammons Enterprises, Inc. ESOT.	00000					Eldridge Equipment Finance LLC	DE DE	NIA	EL Funding, LLC	Ownership	100.0	SET ESOT	N	
00000	Sammons Enterprises, Inc. ESOT	00000					Stonebriar Finance Holdings LLC	DE	NIA	Stonebriar Holdings LLC	Ownership	85 7	SET ESOT	N N	
	Sammer Enterprise 110. E001.						Totalias rai i manoo noramgo EEO			Stonebriar Finance Holdings					
00000	Sammons Enterprises, Inc. ESOT.	00000]			SCF Funding LLC	DE	NIA	luc	Ownership	100.0	SET ESOT	N	
00000	Sammons Enterprises, Inc. ESOT.	00000					SCF Rail Leasing LLC.	DE	NIA	SCF Funding LLC	Ownership.	100.0	SEI ESOTSEI ESOT	N	
00000	Sammons Enterprises Inc FSOT	00000					SCF Servicing Company LLC	DE	NIA	SCF Funding LLC	Ownership	100.0	SEL ESOT	N	
00000	Sammons Enterprises, Inc. ESOT	00000					SCF Realty Capital LLC	DE	NIA	SCF Funding LLC	Ownership	100.0	SEL ESOT	N	
00000	Sammons Enterprises, Inc. ESOT	00000	81-4381351				SCF RC Funding LLC	DE	NIA	SCF Realty Capital LLC	Ownership	100.0	SET ESOT	N	
00000	Sammons Enterprises, Inc. ESOT.	00000	81-4402718				SCF RC Funding LLC	DE	NIA	SCF Realty Capital LLC	Ownership	100.0	SET ESOT	N	
00000	Sammons Enterprises, Inc. ESOT.	00000					SCF RC Funding III LLC	DE	NIA	SCF Realty Capital LLC	Ownership	100 0	SEL ESOT		
00000	Sammons Enterprises, Inc. ESOT.	00000					SCFRC-HW LLC	DE	NIA	SCF Realty Capital LLC	Ownership	100.0	SET ESOT		
00000	Sammons Enterprises, Inc. ESOT.	00000					SCFRC-HW-V LLC.	DE		SCFRC-HW ĹLC.	Ownership	100.0	SEI ESOT	N	
00000	Sammons Enterprises, Inc. ESOT.						SCF Realty Capital Trust LLC	DE	NIA	SCF Realty Capital LLC	Ownership	100.0	SEI ESOT	N	
00000	Sammons Enterprises, Inc. ESOT.	00000					SCF RC Master Funding LLC	DE	NIA	SCF Realty Capital Trust LLC	Ownership	100.0	SEI ESOT	N	
00000	[00000					SCFRC-HW-1815 Quintard Avenue-	55		005 B 11 0 11 F 110		400 0	051 5007	l	
00000	Sammons Enterprises, Inc. ESOT.	UUUUU					Anniston LLC	DE	NIA	SCF Realty Capital Trust LLC	uwnership	1100.0	SET ESOT	[N]	

1	2	3	4	5	6	7 Name of	8	9	10	11	12 Type of Control	13	14	15	16
		NAIC				Securities Exchange if Publicly	Names of		Relationship to		(Ownership, Board, Management,	If Control is Ownership		Is an SCA Filing	
Group Code	Group Name	Company	y ID Number	Federal RSSD	CIK	Traded (U.S. or International)	Parent, Subsidiaries or Affiliates	Domiciliary Location	Reporting Entity	Directly Controlled by (Name of Entity/Person)	Attorney-in-Fact,	Provide	Ultimate Controlling Entity(ies)/Person(s)	Required?	*
					-	, , , , , , , , , , , , , , , , , , , ,	SCFRC-HW-2421 South MacArthur			, , ,	,	Ĭ	, , ,	\	
00000	Sammons Enterprises, Inc. ESOT.	00000					Drive-Alexandria LLCSCFRC-HW-3355 International	DE	NIA	SCF Realty Capital Trust LLC	Ownership	100.0	SEI ESOT	N	
00000	Sammons Enterprises, Inc. ESOT.	00000					Boulevard-Brownsville LLC	DE	NIA	SCF Realty Capital Trust LLC	Ownership	100.0	SEI ESOT	N	
00000	Sammons Enterprises, Inc. ESOT.	00000					SCFRC-HW-4555 West Forest Home Avenue-Greenfield LLC	DE	NIA	SCF Realty Capital Trust LLC	Ownership	100.0	SEI ESOT	N	
00000	Sammons Enterprises, Inc. ESOT.	00000					SCFRC-HW-528 South Broadway- Salem LLC	DE	NIA	SCF Realty Capital Trust LLC	Ownership	100.0	SEI ESOT	N	
	·						SCFRC-HW-7434 North Vancouver	DE						NI NI	
00000	Sammons Enterprises, Inc. ESOT.	00000					Avenue-Portland LLCSCFRC-HW-755 Page Boulevard-			SCF Realty Capital Trust LLC	'		SEI ESOT	N	
00000	Sammons Enterprises, Inc. ESOT.	00000					Springfield LLCSCFRC-HW-839 North Glenstone	DE	NIA	SCF Realty Capital Trust LLC	Ownership	100.0	SEI ESOT	N	
00000	Sammons Enterprises, Inc. ESOT.	00000					Avenue-Springfield LLC	DE	NIA	SCF Realty Capital Trust LLC	Ownership	100.0	SEI ESOT	N	
00000	Sammons Enterprises, Inc. ESOT.	00000					SCFRC-HW-8584 West Dempster Street-Niles LLC	DE	NIA	SCF Realty Capital Trust LLC	Ownership	100.0	SEI ESOT	N	
00000	Sammons Enterprises, Inc. ESOT.	00000					SCFRC-HW-909 North Kingshighway Blvd-St. Louis LLC	DE	NIA	SCF Realty Capital Trust LLC	Ownership	100.0	SEI ESOT	N	
00000	Sammons Enterprises, Inc. ESOT.	00000					Stonebriar IFH LLC	DE	NIA	SCF Funding LLC	Ownership	100.0	SET ESOT	N	
00000	Sammons Enterprises, Inc. ESOT.	00000					Stonebriar Commercial Finance Canada Inc.		NIA	SCF Funding LLC	Ownership	100.0	SEI ESOT	N	
00000	Sammons Enterprises, Inc. ESOT.	00000					Stonebriar Commercial Finance	DE	NIA	SCF Funding LLC	Ownership	100.0	SEI ESOT	N	
		1	04 4040757				005 5			Stonebriar Commercial Finance	· '			A.	
00000	Sammons Enterprises, Inc. ESOT. Sammons Enterprises, Inc. ESOT.	00000	81 - 1649757				SCF Equipment Trust 2016-1 LLC SCF Business Aviation LLC	DE DE	NIA NIA	SCF Funding LLC	Ownership Ownership	100.0	SEI ESOTSEI ESOT		
00000	Sammons Enterprises, Inc. ESOT.	00000					ACS Nextant Holdings LLC	DE	NIA	SCF Business Aviation LLC	Ownership	100.0	SEL ESOT	NI	
00000	Sammons Enterprises, Inc. ESOT.	00000					Nextant Aircraft, LLC	DL	NIA	ACS Nextant Holdings LLC	Ownership	100.0	SE1 ESOT		
00000	Sammons Enterprises, Inc. ESOT.	00000					Nextant Aircraft 9017, LLC	OH.	NIA	Nextant Aircraft, LLC	Ownership	100.0	OET EONT		
00000	Sammons Enterprises, Inc. ESOT.	00000		1			Nextant Aircraft 907, LLC	OH	NIA	Nextant Aircraft, LLC	Ownership	100.0	SET ESOT	NI	
00000	Sammons Enterprises, Inc. ESOT.	00000					FX Leasing, LLC	DE	NIA	SCF Business Aviation LLC	Ownership	100.0	SET ESOT	NI	
00000	Sammons Enterprises, Inc. ESOT.	00000					GIV-X 4332, LLC	DE	NIA	FX Leasing, LLC	Ownership	100.0	SET ESOT		
	Commons Enterprises, Inc. ESUI.	00000					GIV-X 4332, LLC	DE	NIA	FX Leasing, LLC		100.0	SET ESOT	JN	
00000	Sammons Enterprises, Inc. ESOT.	00000							NIA	FX Leasing, LLC	Ownership	100.0	SEI ESUI		
00000	Sammons Enterprises, Inc. ESOT.	00000					45-501, LLC	DE	NIA	FX Leasing, LLC	Ownership	100.0	SEI ESOT	N .	
00000	Sammons Enterprises, Inc. ESOT.	00000					45-502, LLC	DE	NIA	FX Leasing, LLC	Ownership	100.0	SET ES01	N .	
00000	Sammons Enterprises, Inc. ESOT.	00000					45-506, LLC	DE	NIA	FX Leasing, LLC	Ownership	100.0	SEI ESOT	N .	
00000	Sammons Enterprises, Inc. ESOT.	00000					BD-100-1A10 20084, LLC	DE	NIA	FX Leasing, LLC	Ownership	100.0	SET ESOT.	lN.	
00000	Sammons Enterprises, Inc. ESOT.	00000]			BD-700-1A10 9147, LLC	DE	NIA	FX Leasing, LLC.	Ownership	100.0	SEL ESOT	lN	
00000	Sammons Enterprises, Inc. ESOT.	00000					GIV-X 4334, LLC	DE	NIA	FX Leasing, LLC.	Ownership	100.0	SEL ESOT	N	
00000	Sammons Enterprises, Inc. ESOT.	00000	1				SCF Maverick LLC	DE	NIA	SCF Business Aviation LLC	Ownership	100.0	SET ESOT.	N	
00000	Sammons Enterprises, Inc. ESOT.	00000	1	1			SCF Goose LLC.	DE	NIA	SCF Business Aviation LLC	Ownership	100.0			
	Sammons Enterprises, Inc. ESOT.	00000					ISCF Merlin LLC	DEDE	NIA	SCF Business Aviation LLC		100.0	SET ESUT		
00000	Commons Enterprises, IIIC. ESUI.	00000									Ownership	1	OF LEGUI	N -	
00000	Sammons Enterprises, Inc. ESOT.	00000					SA Leasing, LLC	DE	NIA	SCF Business Aviation LLC	Ownership		SEI ESOT	<u>N</u> .	
00000	Sammons Enterprises, Inc. ESOT.	00000					SA Leasing II, LLC	DE	NIA	SA Leasing, LLC	Ownership	100.0	SEI ESOT	N .	
00000	Sammons Enterprises, Inc. ESOT.						PC-12/47E 1525, LLC	DE		SA Leasing, LLC	Ownership	100.0	SET ESOT.	N .	
00000	Sammons Enterprises, Inc. ESOT.	00000		ļ			PC-12/47E 1533, LLC	DE	NIA	SA Leasing, LLCEldridge Equipment Finance	Ownership	100.0	SEI ESOT	N	
00000	Sammons Enterprises, Inc. ESOT.	00000					Stonebriar Holdings LLC	DE	NIA	LLC	Ownership	100 0	SEI ESOT	NI.	
										Ctopobrios Holdings II.C		100.0	SET ESOT	[]] \].	
00000	Sammons Enterprises, Inc. ESOT.	UUUUU					Epic Preferred Holdings LLC	DE	NIA	Stonebriar Holdings LLC	Ownership	100.0	DE E001	N .	

									10	- 44	40	10	1 44	15 1	40
1	2	3	4	5	6	/ Name of	8	9	10	11	12 Type of Control	13	14	15	16
						Securities					(Ownership,				
						Exchange if			Relationship		Board,	If Control is		Is an SCA	
		NAIC				Publicly	Names of		to		Management,	Ownership		Filing	
Group		Company	ID	Federal		Traded (U.S. or		Domiciliary		Directly Controlled by	Attorney-in-Fact,	Provide	Ultimate Controlling	Required?	
Code	Group Name	Code	Number	RSSD	CIK	International)	or Affiliates	Location	Entity	(Name of Entity/Person)	Influence, Other)	Percentage	Entity(ies)/Person(s)	(Y/N)	*
00000	Sammons Enterprises, Inc. ESOT.	00000					Epic Aero, Inc	DE	NI A	Epic Preferred Holdings LLC	Ownership	18.0	SEI ESOTSEI ESOT	N	
00000	Sammons Enterprises, Inc. ESOT.	00000					Sojourn Aviation Company, LLC	DE DE		Epic Aero, Inc.	Ownership	100.0	SET ESUT	N	
00000	Sammons Enterprises, Inc. ESOT. Sammons Enterprises, Inc. ESOT.	00000					Everest Fuel Management, LLC One Sky Flight, LLC	DE DE	NIA NIA	Epic Aero, Inc.	Ownership Ownership	100.0	SET ESUT	N N	
00000	Sammons Enterprises, Inc. ESOT.	00000					Flexiet Limited		NIA	One Sky Flight, LLC	Ownership	100.0	SEI ESOTSEI ESOT	N	
00000	Sammons Enterprises, Inc. ESOT.	00000					Volare Acquisitions, Limited	IRL	NIA	Flexiet, Limited	Ownership	1 / A A	SEL ESOT	NN	
00431	Sammons Enterprises, Inc. ESOT.	66044					Flairiet Ltd.			Volare Acquisitions, Limited	Ownership.	100.0	SEI ESOTSEI ESOT	N	
00000	Sammons Enterprises, Inc. ESOT.	00000					FlexJet IIC	DE	NIA	One Sky Flight, LLC	Ownership.	100.0	SET ESOT.	N	
00000	Sammons Enterprises, Inc. ESOT.	00000					Flight Options, LLC.	DE	NIA	One Sky Flight, LLC	Ownership	100 0	ISEL ESOT	N	
00000	Isammons Enterprises, Inc. ESOT	00000					Sentient Holdings, LLC	DE		One Sky Flight, LLC	Ownership	100.0	SEI ESOTSEI ESOT	N	
00000	Sammons Enterprises, Inc. ESOT.	00000					Sentient Jet, LLC	DE		Sentient Holdings, LLC	Ownership	100.0	SET ESOT	N	
00000	Sammons Enterprises, Inc. ESOT.	00000					Sentient Jet Charter, LLC	DE	NIA	Sentient Jet, LLC	Ownership	100.0	SET ESOT	N	
00000	Sammons Enterprises, Inc. ESOT.	00000 2	20-8734966				GP Holdco, LLC	DE	NIA	Guggenheim Partners, LLC	Ownership	99.5	SEI ESOT	N	
00000	Sammons Enterprises, Inc. ESOT.	00000 2	20 - 8735034				GPFT Holdco, LLC	DE	NIA	GP Holdco, LLC	Ownership	100.0	SEI ESOT	N	
00000	Sammons Enterprises, Inc. ESOT.	00000 /	27 - 4332886				Guggenheim İnsurance Holdco,	DE	NIA	GPFT Holdco, LLC	Ownership.	100 0	SEI ESOT	l N	
00000	Sammons Enterprises, Inc. ESUL	000002	27 -4332000				LLU	⊅⊏	N I A	Guggenheim Insurance Holdco.	ownership	100.0	SEI ESUI	N	
00000	Sammons Enterprises, Inc. ESOT.	00000	27 - 4333580				PLIC Holdings, LLC	DE	NIA	III C	Ownership	100 0	SEI ESOT.	N	
00000	Joannions Enterprises, me. Eoon.	000002	27 -4000000				Paragon Life Insurance Company			LLO	Owner 3111p	100.0	OL1 L001		
00431	Sammons Enterprises, Inc. ESOT.	14029	27 - 4549235				of Indiana	IN	IA	PLIC Holdings, LLC	Ownership	100 0	SEI ESOT	N	
00.0	1									Paragon Life Insurance	• o				
00000	Sammons Enterprises, Inc. ESOT.	00000					Paragon GBM Investco, LLC	DE	NIA	Company of Indiana.	Ownership	100.0	SEI ESOT	И	
İ							Guggenheim Insurance Services,			Guggenheim Insurance Holdco,					
00000	Sammons Enterprises, Inc. ESOT.	00000 2	27 - 2839662				LLČ	DE	NIA	LLČ	Ownership	100.0	SEI ESOT	N	
		l l.	-				EquiTrust Insurance Services,			Guggenheim Insurance					
00000	Sammons Enterprises, Inc. ESOT.	00000 3	36 - 4718339				LLC	DE	NIA	Services, LLC	Ownership	100.0	SEI ESOT	N	
00000	0	00000					GIS Administrative Services,	DE		Guggenheim Insurance	O	400.0	SEI ESOT		
00000	Sammons Enterprises, Inc. ESOT.	00000					LLU	DE	NIA	Services, LLC	Ownership	100.0	SET ESUI	N	
00000	Sammons Enterprises, Inc. ESOT.	00000					Guggenheim Holdco Sub, LLC	DE	NIA	Services, LLC	Ownership	100 0	SEI ESOT	N	
00000	Joannions Enterprises, Inc. Esor.						l daggerine ili floraco sab, ELC	DL		Guggenheim Insurance	Owner 3111p	100.0	JULI 1001		
00000	Sammons Enterprises, Inc. ESOT.	00000					Edison IS Holdings, LLC.	NJ	NIA	Services, LLC	Ownership.	100 0	SEI ESOT	N	
00000										Guggenheim Insurance	0 0				
00000	Sammons Enterprises, Inc. ESOT.	00000					Juneau IS Holdings, LLC	AK	NIA	Services, LLC.	Ownership	100.0	SEI ESOT	N	
	· ·									Guggenheim Insurance Holdco,	·				
00000	Sammons Enterprises, Inc. ESOT.	000009	90-0767834				EquiTrust Manager, LLC	DE	NIA	LLČ	Ownership	100.0	SEI ESOT		
										Guggenheim Insurance Holdco,					
00000	Sammons Enterprises, Inc. ESOT.	00000					DLPG, LLC	DE	NIA	LLC	Ownership	100.0	SEI ESOT	N	
00000	Sammons Enterprises, Inc. ESOT.	00000					DLPG II, LLC	DE	NIA	DLPG, LLC.	Ownership	100.0	SEI ESOT	N	
00000	Sammons Enterprises, Inc. ESOT.	00000					DLPG II Executive, LLC	DE	NIA	DLPG II, LLC	Management		SEI ESOT	N	
00000	Sammons Enterprises, Inc. ESOT.	00000					Guggenheim-meZocliq Holdings,	DE	NIA	GPFT Holdco, LLC	Ownership	100 0	SEI ESOT	NI NI	
00000	. 10ammons Litterprises, IIIC. E501.						LLU	Σ⊏		Guggenheim-meZoclig Holdings,	0#11619111P	100.0	ULI LUVI	N	
00000	Sammons Enterprises, Inc. ESOT.	00000					meZoclig LLC	DE	NIA	ITC	Ownership.	43.8	SEL ESOT	N	
00000	Sammons Enterprises, Inc. ESOT.	000000	27 - 1454227				GLAC Holdings, LLC	DE		GPFT Holdco, LLC	Ownership	100.0	SEI ESOTSEI ESOT	N	
00000	Sammons Enterprises, Inc. ESOT.	00000					Biscay GSTF III, LLC	DE	NIA	GLAC Holdings, LLC	Ownership	100.0	ISEI ESOT	N	
00000	Sammons Enterprises, Inc. ESOT.	00000					Fifth Ave GSTF II, LLC	DE	NIA	GLAC Holdings, LLC	Ownership	100.0	SEI ESOT	N	
00000	Sammons Enterprises, Inc. ESOT.	00000					Hesa GSTF V, LLC	DE	NIA	GLAC Holdings, LLC	Ownership	100.0	SEI ESOT	N	

1	2	3	4	5	6	7	8	9	10	11	12	13	14	15	16
						Name of					Type of Control				
						Securities					(Ownership,			1 1	
						Exchange if			Relationship		Board,	If Control is		Is an SCA	
_		NAIC				Publicly	Names of		to		Management,	Ownership		Filing	
Group	0	Company		Federal	Olle	Traded (U.S. or	Parent, Subsidiaries	Domiciliary		Directly Controlled by	Attorney-in-Fact,	Provide	Ultimate Controlling	Required?	
Code	Group Name	Code	Number	RSSD	CIK	International)	or Affiliates	Location	Entity	(Name of Entity/Person)			Entity(ies)/Person(s) SET ESOT	(Y/N)	
00000	Sammons Enterprises, Inc. ESOT.	00000					Saadiyat GSTF IV, LLC Guggenheim Life and Annuity	DE	NIA	GLAC Holdings, LLC	Ownership	100.0	SET ESUT	^N -	
00431	Sammons Enterprises, Inc. ESOT.	83607	43-1380564				Company	DE	LA	GLAC Holdings, LLC	Ownership	100.0	SEI ESOT	l M	
00431	Janimons Enterprises, Inc. Econ.	03007	. 43 - 1300304				GLAC Investment Holdings II,	DL		Guggenheim Life and Annuity	. Owner strip	100.0	JL1 L001	1	
00000	Sammons Enterprises, Inc. ESOT.	00000					IIIC	DE	NIA	Company	Ownership.	100.0	SEL ESOT	l N	
00000	Commons Enterprises, me. 2001.	00000					GLAC Investment Holdings III,			Guggenheim Life and Annuity	. o #1101 5111 p	100.0	021 2001	1	
00000	Sammons Enterprises, Inc. ESOT.	00000					LLC	DE	NIA	Company	Ownership	100.0	SEI ESOT	l N	
00000	Cammionio Enterprises, mer 2001.	00000					Clear Spring Life Insurance			Guggenheim Life and Annuity			021 2001]	
00431	Sammons Enterprises, Inc. ESOT.	15691	47 - 3023521				Company	TX	I A	Company	Ownership	100.0	SET ESOT	N	
	, ,						' '			Guggenheim Life and Annuity	· '			1 1	
00000	Sammons Enterprises, Inc. ESOT.	00000	47 - 466 1883				Conway Capital, LLC	DE	NIA	Company	Ownership	50.0	SEI ESOT	N	
	·									Guggenheim Life and Annuity					
00000	Sammons Enterprises, Inc. ESOT.	00000					Anchorage G Holdings, LLC	AK	NIA	Company	Ownership	100.0	SEI ESOT	. N .	
							<u></u>			Guggenheim Life and Annuity				l .l	
00000	Sammons Enterprises, Inc. ESOT.	00000	43-1380564				Elsmere Insurance Agency, LLC	DE	NIA	Company	Ownership	100.0	SEI ESOT	N.	
00000	Commons Enteresises Inc. ECOT	00000					Guggenheim Life 1099 Reporting	DE.	NII A	Guggenheim Life and Annuity	O	100.0	SEI ESOT	I	
00000	Sammons Enterprises, Inc. ESOT.	00000					Company, LLC	DE	NIA	Company	Ownership	100.0	SET ESUI		
00000	Sammons Enterprises, Inc. ESOT.	00000					GLAC Investment Holdings, LLC	DE	NIA	,	Ownership	100.0	SEI ESOT	l M	
00000	Sammons Enterprises, Inc. ESOT.	00000					Efland Funding entities	DE	NIA	CompanyElsmere Insurance Agency, LLC		100.0	SEL ESOT	. I	
00000	Sammons Enterprises, Inc. ESOT.	00000 00000		1			Eventine Funding, LLC	DE	NIA	Elsmere Insurance Agency, LLC		100.0	SEI ESOT		
00000	Sammons Enterprises, Inc. ESOT.						ELSL Funding entities	DE	NIA	Elsmere Insurance Agency, LLC		100.0	SET ESOT.	N	
00000	Comments Enterprised, The Eder	00000		1			LEGE randing offereroom		1	Guggenheim Life and Annuity	. o o r o r r p		021 2001	1	
00000	Sammons Enterprises, Inc. ESOT.	00000					GLAC GBM Investco, LLC	DE	NIA	Company	Ownership	100.0	SEI ESOT	l N	
										Guggenheim Life and Annuity					
00000	Sammons Enterprises, Inc. ESOT.	00000					Green Lake Holdings, LLC	DE	NIA	Company	Ownership	100.0	SET ESOT	N	
	· ·						IDF I and II investment			Guggenheim Life and Annuity				1 1	
00000	Sammons Enterprises, Inc. ESOT.	00000	. 43 - 1380564				entities	DE	NIA	Company	Ownership	100.0	SEI ESOT	. N .	
							l			Guggenheim Life and Annuity				ll	
00000	Sammons Enterprises, Inc. ESOT.	00000	43-1380564				Minerva Funding LLC	DE	NIA	Company	Ownership	100.0	SEI ESOT		
00000	0	00000	40 4000504				0	DE	ALL A	Guggenheim Life and Annuity	O	400.0	051 5007		
00000	Sammons Enterprises, Inc. ESOT. Sammons Enterprises, Inc. ESOT.	00000	43-1380564				Saganaw Insurance Agency, LLC	DE DE	NIA NIA	Company Incurance Agency II.C	Ownership	100.0	SEI ESOT		
00000	Sammons Enterprises, Inc. ESOT.	00000					Sentry Funding entities	DE	NIA	Saganaw Insurance Agency, LLC Saganaw Insurance Agency, LLC		100.0	SET ESOT		
00000	Sammons Enterprises, Inc. ESOT.	00000	1				Sudbourne Funding, LLC	DE	NIA	Saganaw Insurance Agency, LLC		100.0	SET ESOT		
00000	Sammons Enterprises, Inc. ESOT.	00000	1				Sifton Road Funding, LLC	DE	NIA	Saganaw Insurance Agency, LLC		100.0	SET ESOT		
00000	Sammons Enterprises, Inc. ESOT.	00000	1				Sibella Funding, LLC	DE	NIA	Saganaw Insurance Agency, LLC		100.0	SEI ESOT	N	
00000	Sammons Enterprises, Inc. ESOT.	00000					Scottwell Funding, LLC	DE	NIA	Saganaw Insurance Agency, LLC		100.0	SET ESOT	N	
00000	Sammons Enterprises, Inc. ESOT.]				Saxondale Funding, LLC.	DE	NIA	Saganaw Insurance Agency, LLC	Ownership.	100.0	SET ESOT.	N	
	' ' '									Guggenheim Life and Annuity				["[1
00000	Sammons Enterprises, Inc. ESOT.	00000	45-5391474				Stonefire Investors, LLC	DE	NIA	Company	Ownership	100.0	SEI ESOT	N	
	·									Guggenheim Life and Annuity					l
00000	Sammons Enterprises, Inc. ESOT.	00000					Tomorrow, LLC	DE	NIA	Company	Ownership	100.0	SEI ESOT	. N .	
00000	Sammons Enterprises, Inc. ESOT.	00000					Venice GSTF I, LLC	DE	NIA	GLAC Holdings, LLC	Ownership	100.0	SEI ESOT	N.	
00000	Sammons Enterprises, Inc. ESOT.	00000	99-0372310				Corporate Funding VI, LLC	DE	NIA	GPFT Holdco, LLC	Ownership	100.0	SEI ESOT		
00000	Sammons Enterprises, Inc. ESOT.	00000	99-0372311				AF V - VII entities.	DE	NIA	Corporate Funding VI, LLC	Ownership	100.0	SEL ESOT	N.	
00000	Sammons Enterprises, Inc. ESOT. Sammons Enterprises, Inc. ESOT.	00000	46-0883597				LSFC entities	DE DE	NIA	AF V - VII entities LSFC entities	Ownership	100.0	SEI ESOTSEI ESOT	N	
00000				-			Kitts Hill Funding entities		NIA		Ownership			N	
00000	Sammons Enterprises, Inc. ESOT.	UUUUU	61-1664380				Corporate Funding V, LLC	DE	NIA	GPFT Holdco, LLC	.Ownership	JIUU.U	SET ESOT		

1	2	3	4	5	6	7	8	9	10	11	12	13	14	15	16
						Name of					Type of Control				
						Securities					(Ownership,	l. .			
		NAIO				Exchange if	Newson		Relationship		Board,	If Control is		Is an SCA	
Group		NAIC Company	ID	Federal		Publicly	Names of Parent. Subsidiaries	Domiciliary	to Reporting	Directly Controlled by	Management, Attorney-in-Fact,	Ownership Provide	Ultimate Controlling	Filing	
Code	Group Name	Company	Number	RSSD	CIK	Traded (U.S. or International)	or Affiliates	Location	Entity	Directly Controlled by (Name of Entity/Person)			Entity(ies)/Person(s)	Required? (Y/N)	*
00000	Sammons Enterprises, Inc. ESOT.		Number	NOOD	OIIX	international)	LCLF investment entities	DE	NIA	Corporate Funding V. LLC	Ownership	100 0	SET ESOT	(1/1 1)	
00000	Sammons Enterprises, Inc. ESOT.	00000					Caprock Funding entities	DE	NIA	LCLF investment entities	Ownership	100.0	SET ESOT	N	
00000	Sammons Enterprises Inc FSOT	00000	35-2525124				Fashion Funding, LLC	DE		GLAC Holdings, LLC.	Ownership	100.0	SET ESOT	N	
00000	Sammons Enterprises, Inc. ESOT.	00000					Fashion Funding II, LLC.	DE	NIA	Fashion Funding, LLC	Management		SET ESOT.	N	
00000	Sammons Enterprises, Inc. ESOT.	00000					Fashion Funding III, LLC	DE	NIA	Fashion Funding, LLC	Management		SEI ESOT	N	
İ	, ,						BCBG Max Azria Global Holdings,							i i	
00000	Sammons Enterprises, Inc. ESOT.	00000					LLC	DE	NIA	Fashion Funding, LLC	Ownership	40.0	SEI ESOT	N .	
							GFMH, LLC f/k/a Generation								
00000	Sammons Enterprises, Inc. ESOT.	00000	20-5289665				Financial Mortgage, LLC	DE		GPFT Holdco, LLC	Ownership	83.3	SEI ESOT	N .	
00000	Sammons Enterprises, Inc. ESOT.	00000	36-4710131				Guggenheim Fund Solutions, LLC	DE	NIA	GPFT Holdco, LLC	Ownership	100.0	SEI ESOT	N .	
00000	Commons Enteresises Inc. ECOT	00000					GFS Management (Ireland)	IRL	NIA	Guggenheim Fund Solutions,	O	100.0	SET ESOT	l ,	
00000	Sammons Enterprises, Inc. ESOT.	00000					Limited GFS UCITS Fund Public Limited	IKL	N I A	GFS Management (Ireland)	Ownership	100.0	SET ESUI		
00000	Sammons Enterprises, Inc. ESOT.	00000					Compnay	IRL	NIA	Limited	Management		SEI ESOT.	l N	
00000	Joannillons Enterprises, Inc. 2001.	00000					GFS Funds Public Limited			GFS Management (Ireland)	. management		OLI LOUI	¹ \	
00000	Sammons Enterprises, Inc. ESOT	00000					Company	IRL	NIA	Limited	Management		SEI ESOT.	l N	
										Guggenheim Fund Solutions,					
00000	Sammons Enterprises, Inc. ESOT.	00000					GFS MAP (Ireland) entities	IRL	NIA	LLC	Management		SEI ESOT.	N	
	, ,						, ,			Guggenheim Fund Solutions,					
00000	Sammons Enterprises, Inc. ESOT.	00000					GFS MAP (U.S.) entities	DE	NIA	LLČ	Management		SEI ESOT	N .	
										Guggenheim Fund Solutions,					
00000	Sammons Enterprises, Inc. ESOT.	00000					SFVII GP, LLC	DE	NIA	LLC	Ownership	100.0	SEI ESOT	N .	
00000	Sammons Enterprises, Inc. ESOT.	00000	45-3137763				Guggenheim Holdco Sub II, LLC	DE		GPFT Holdco, LLC.	Ownership	100.0	SEI ESOTSEI ESOT	N .	
00000	Sammons Enterprises, Inc. ESOT.	00000	45-313//03				Guggenheim Loan Agent, LLC Guggenheim Alternative Asset	DE	NIA	GPFT Holdco, LLC	Ownership	100.0	SET ESUI	^{]N} .	
00000	Sammons Enterprises, Inc. ESOT	00000	01-0625839				Management, LLC	DE	NIA	GPFT Holdco. LLC	Ownership.	100.0	SEI ESOT	l N	
00000	Joannions Enterprises, me. 2001.	00000	01-0020000				managoment, LLo	DL		Guggenheim Alternative Asset	0 milor 3111 p	100.0	OL1 L001		
00000	Sammons Enterprises, Inc. ESOT.	00000	55-0787375				Guagenheim Management, LLC	DE	NIA	Management, LLC	Ownership	100 0	SEI ESOT	l N	
00000	Cammionio Enterprises, mer 2001.		00 0101010				auggement, 220			Guggenheim Alternative Asset			02. 200		
00000	Sammons Enterprises, Inc. ESOT.	00000	47 - 0877775				Guggenheim Advisors, LLC	DE	NIA	Management, LLC	Ownership	100.0	SET ESOT.	N .	
							Guggenheim Advisors (Cayman)				·				
00000	Sammons Enterprises, Inc. ESOT.						Ltd.	CYM	NIA	Guggenheim Advisors, LLC	Ownership	100.0	SEI ESOTSEI ESOT	N .	
00000	Sammons Enterprises, Inc. ESOT	00000		-			GPC Portfolio Companies	DE	NIA	Guggenheim Advisors, LLC	Management		SEL ESOT	<u>N</u> .	
00000	Sammons Enterprises, Inc. ESOT.		07 000 4405				Guggenheim Advisors Funds	CYM	NIA	Guggenheim Advisors, LLC	Management		SEI ESOT	<u>N</u> .	
00000	Sammons Enterprises, Inc. ESOT.	UUUUU	27 -0304125	-			Aircraft Mgmt. Company, LLC	DE	NIA	GPFT Holdco, LLC	Ownership	100.0	SEI ESOT	N .	
00000	Sammons Enterprises, Inc. ESOT.	00000	45-2348325				Guggenheim Commercial Real Estate Finance, LLC	DE	NIA	GPFT Holdco. LLC	Ownership	100.0	SEI ESOT	NI NI	
00000	Janimons Enterprises, Inc. ESUL	UUUUU	4J-ZJ40JZJ				Guggenheim Commercial Real	Σ⊏	N I A	Guggenheim Commercial Real	ownersinp	100.0	OLI EOUI		
00000	Sammons Enterprises, Inc. ESOT	00000					Estate Finance (CA), Inc.	DE	NIA	Estate Finance. LLC	Ownership	100.0	SEI ESOT	N	
00000	Commono Enterprises, 1116. E001.						Guggenheim Partners India	JL	1	Locato i manoo, LLo	σοτοιτρ	100.0	021 2001		
00000	Sammons Enterprises, Inc. ESOT.	00000	26-3419734	<u> </u>			Holdings. LLC	DE	NIA	GPFT Holdco, LLC	Ownership	100.0	SET ESOT	l N	
							Guggenheim Partners India			Guggenheim Partners India					
00000	Sammons Enterprises, Inc. ESOT.	00000	98-0603093				Limited (Cayman)	CYM	NIA	Holdings, LLC	Ownership	100.0	SEI ESOT	N .	
	·						Guggenheim Partners Mauritius			Guggenheim Partners India					
00000	Sammons Enterprises, Inc. ESOT.	00000	98-0604008				I, Ltd	MUS	NIA	Limited (Cayman)	Ownership	100.0	SEI ESOT	N .	
00000], , , , , , , , , , , , , , , , , , ,	00000	00 000 1000				Guggenheim Partners Mauritius	10.10		Guggenheim Partners Mauritius		400 -	051 5007	<u>, </u>	
00000	Sammons Enterprises, Inc. ESOT.	00000	98-0604009				Ltd	MUS	NIA	I, Ltd	Ownership	1100.0	SEI ESOT.	N .	

1	2	3	4	5	6	7	8	9	10	11	12	13	14	15	16
						Name of					Type of Control				
						Securities					(Ownership,				
						Exchange if			Relationship		Board,	If Control is		Is an SCA	
		NAIC				Publicly	Names of		to		Management,	Ownership		Filing	
Group		Company	ID	Federal		Traded (U.S. or	Parent, Subsidiaries	Domiciliary		Directly Controlled by	Attorney-in-Fact,	Provide	Ultimate Controlling		
Code	Group Name	Code	Number	RSSD	CIK	International)	or Affiliates	Location	Entity	(Name of Entity/Person)	Influence, Other)	Percentage	Entity(ies)/Person(s)	(Y/N)	*
							Guggenheim Capital Management			Guggenheim Partners Mauritius					
00000	Sammons Enterprises, Inc. ESOT.	00000	98 - 0602518				(Asia) Private Limited	IND	NIA	Ltd	Ownership	99.0	SEI ESOT	. N	
							Guggenheim Partners India GP,			Guggenheim Partners India					
00000	Sammons Enterprises, Inc. ESOT.	00000	26-3553951				LLC	DE	NIA	Holdings, LLC	Ownership	67.0	SEI ESOT	. N	
							Thomas Weisel India Opportunity			Guggenheim Partners India GP,					
00000	. Sammons Enterprises, Inc. ESOT.	00000	20-5637417				Fund, LP	DE	NIA	LLC	.Management		SEI ESOT	. N	
		l					GP India Opportunities Feeder			Guggenheim Partners India GP,				l	
00000	. Sammons Enterprises, Inc. ESOT.	00000	98-0635974				Fund, LP	CYM	NIA	LLC	Management		SEI ESOT	. N	
							Guggenheim Partners India	5-		Guggenheim Partners India			051 5007	l	
00000	Sammons Enterprises, Inc. ESOT.	00000	26-3553827				Management, LLC	DE	NIA	Holdings, LLC	Ownership		SEI ESOT	<u>N</u>	
00000	Sammons Enterprises, Inc. ESOT.	00000	36-4484309				Guggenheim Real Estate LLC	DE	NIA	GPFT Holdco, LLC	.Ownership	199.5	SEI ESOT	- <u>.</u> \	
00000	Sammons Enterprises, Inc. ESOT.	00000	36-4484309 45-2594382				GRE U.S. Property Fund GP LLC	DE	NIA	Guggenheim Real Estate LLC	Ownership	100.0	SEI ESOTSEI ESOT	- N	
00000	Sammons Enterprises, Inc. ESOT.	00000	45-2594382				GRE U.S. Property Fund LP	DE	NIA	GKES GP LLU	Management	400.0	SEL ESOT	- N	
00000	. Sammons Enterprises, Inc. ESOT.	00000	36-4484309				GREI GP LLC	DE	NIA	Guggenheim Real Estate LLC	Ownership	100.0	SET ESUI	- N	
00000	Sammons Enterprises, Inc. ESOT.	00000	26-2581269				Guggenheim Real Estate	CVM	ALLA	GREI GP LLC	Managanana		SEI ESOT.		
00000	Sammons Enterprises, Inc. ESOT.	00000	36-4484309				International Fund L.P Guggenheim Plus II GP, LLC	CYM DE	NIA NIA	Guggenheim Real Estate LLC	Management Ownership	100.0	SEL ESOT		
00000	Sammons Enterprises, Inc. ESOT.	00000	02-0681572				Guggenheim Plus II GP, LLC	DE	NIA	Guggenheim Plus II GP, LLC	Management	100.0	SET ESOT		
00000	Commons Enterprises, Inc. ESUI.	00000	36-4484309					DE	NIA	Guggenheim Real Estate LLC	Ownership	100.0	SET ESOT	NL	
00000	Sammons Enterprises, Inc. ESOT. Sammons Enterprises, Inc. ESOT. Sammons Enterprises, Inc. ESOT.	00000	22-3845748					DE	NIA	Guggenheim Plus GP LLC	Management	100.0	SEI ESOT	NL	
00000	Sammone Enterprises, Inc. ESUI.	00000	01-0644144					DE	NIA	Guggenheim Plus L.P	Ownership	20.7	SET ESOT	NIIN	
00000	Sammons Enterprises, Inc. ESOT.	100000	01-0044144				GRE property holding companies	DE	NIA	Guggenheim Plus Leveraged LLC		20.7	SEI ESOT		
00000	Sammons Enterprises, Inc. ESOT.	00000					FMF Peakview LLC	DE	NIA	Guggenheim Plus Leveraged LLC	Ownership	80 0	SEI ESOT	N	
00000	Sammons Enterprises, Inc. ESOT.	00000					Guggenheim Plus Acquisition LLC		NIA	Guggenheim Plus Leveraged LLC	Ownershin	100.0	SET ESOT	N	
00000	Sammons Enterprises, Inc. ESOT.	00000					Slauson Investors LLC	DE	NIA	Guggenheim Plus Leveraged LLC		96.0	SET ESOT.	N	
00000	Sammons Enterprises, Inc. ESOT.	00000		1			Guggenheim Concourse GP LLC.	DE	NIA	Guggenheim Plus Leveraged LLC	Ownership	100.0	SET ESOT.	Ň	
00000	Sammons Enterprises, Inc. ESOT.	00000					Guggenheim Concourse L.P	DE	NIA	Guggenheim Plus Leveraged LLC	Ownership	99 9	SET ESOT.	N	
00000	Sammons Enterprises, Inc. ESOT.	00000					Tustin-Michelle Partners LLC	DE	NIA	Guggenheim Plus Leveraged LLC	Ownership	100.0	SET ESOT	N	
00000	Sammons Enterprises, Inc. ESOT.	00000	13-4196055				Nominee Holding Company, LLC.	DE	NIA	GPFT Holdco, LLC	Ownership	100.0	SET ESOT.	N. N	
	1						Channel Capital Group Holdings.								
00000	. Sammons Enterprises, Inc. ESOT.	00000	45-2809805				LLC	DE	NIA	Nominee Holding Company, LLC	Ownership	38.3	SEI ESOT	N	
	i i									Channel Capital Group					
00000	Sammons Enterprises, Inc. ESOT.	00000	45-2809805		0001146309		Channel Capital Group LLC	DE	NIA	Holdings, LLC	Ownership	100.0	SEI ESOT	N	
							Guggenheim Venture Partners,								
00000	. Sammons Enterprises, Inc. ESOT.	00000	20 - 5094776				LLC	DE	NIA	GPFT Holdco, LLC	.Ownership	100.0	SEI ESOT	N	
1		l								Guggenheim Venture Partners,	1	l			
00000	. Sammons Enterprises, Inc. ESOT.	00000	26-3127266				GTVI Partners, LLC	DE	NIA	LLC	Ownership	44 . 4	SEI ESOT	N	
00000		00000	00 0000501				Guggenheim Technology Ventures			OTVI D	<u> </u>	1	051 5007		
00000	Sammons Enterprises, Inc. ESOT.	00000	26-3629581				1, L.P	DE	NIA	GTVI Partners, LLC	Management		SEI ESOT	. <u>N</u>	
00000	Sammons Enterprises, Inc. ESOT.	00000	80-0806610				ACEI Holdco, LLC	DE	NIA	GPFT Holdco, LLC	Ownership	1100.0	SEI ESOT	<u>N</u>	
00000	Sammons Enterprises, Inc. ESOT.	00000	07 0707400	 			RTF Holdings LLC	DE	NIA	ACEI Holdco, LLC	Ownership	1	SEL ESOT	- <u>N</u>	
00000	Sammons Enterprises, Inc. ESOT.	00000	27 - 2767496	[Pillar Financial, LLC	DE	NIA	GPFT Holdco, LLC	Ownership	1	SEI ESOT	- <u>N</u>	
00000	Sammons Enterprises, Inc. ESOT.	00000	27 - 2767591				Pillar Multifamily, LLC	DE DE	NIA	Pillar Financial, LLC	Ownership		SEL ESOT	- N	
00000	Sammons Enterprises, Inc. ESOT.	00000		····			Pillar Capital Finance, LLC Cohen Financial Services (DE),	VE	NIA	Pillar Financial, LLC	Ownership	100.0	SEI ESOT	- N	
00000	Sammons Enterprises, Inc. ESOT.	00000					LLC	DE	NIA	Pillar Financial, LLC	Ownership.	100.0	SEI ESOT	NI.	
00000	Sammons Enterprises, Inc. ESUI.	00000	20-8735079				GPBLK, Inc.	⊅⊑ DE	NIA	GP Holdco, LLC	Ownership		SEL ESOT	IJN	
00000	. Joannions Litterprises, 1116. E301.	00000	20-01 3301 3				Guggenheim Securities Holdings,	µ∟	NI M	OI HOTUGO, ELG	0#11019111h	100.0	OLI LOUI	- JN	
00000		00000	80-0647688				LLC	DE	NIA	GPFT Holdco, LLC	Ownership	100.0	SEI ESOT	N	
00000	. Journalis Littorprisos, IIIc. Loui.	00000	00-00 - 1 000				- LLV	الا	41 1 1 /\	O	1 0 milior 3111 p		UL LUU	-[· · · · · · · · · · · · · · · · · · ·	

1	2	3	4	5	6	. 7	8	9	10	11	12	13	14	15	16
						Name of					Type of Control				
						Securities			Dalationahin		(Ownership,	If Control is		Is an SCA	
		NAIC				Exchange if Publicly	Names of		Relationship to		Board, Management,	If Control is Ownership		Filing	
Group		Company	ID	Federal		Traded (U.S. or		Domiciliary		Directly Controlled by	Attorney-in-Fact,		Ultimate Controlling	Required?	
Code	Group Name	Collipariy	Number	RSSD	CIK	International)	or Affiliates	Location	Entity	(Name of Entity/Person)	Influence, Other)	Percentage	Entity(ies)/Person(s)	(Y/N)	*
00000	Sammons Enterprises, Inc. ESOT.		INGITIDE	ROOD	OIIX	international	GI Holdco II LLC	DE		Guggenheim Partners, LLC	Ownership	100 n	SET ESOT.	(1/1 1)	
00000	Sammons Enterprises, Inc. ESOT	00000					Guggenheim Digital Media, LLC	DE		GI Holdco II LLC	Ownership	100.0	SET ESOT	N	
00000	Sammons Enterprises, Inc. ESOT.	00000		1			Guggenheim Media. LLC	DE		GI Holdco II LLC	Ownership	100.0	SET ESOT	N	
00000							Security Benefit Asset								
00000	Sammons Enterprises, Inc. ESOT.	00000	27 - 3066 166				Management Holdings, LLC	KS	NIA	GI Holdco II LLC	Ownership	100.0	SET ESOT.	lN.	
00000	Sammons Enterprises, Inc. ESOT.	00000					GI Holdco II Sub LLC	DE	NIA	GI Holdco II LLC	Ownership	100.0	SEI ESOTSEI ESOT	N	
00000	Sammons Enterprises, Inc. ESOT.	00000					GI Holdco LLC	DE	NIA	GI Holdco II LLC	Ownership	100.0	SEI ESOT	N	
	,						Guggenheim Partners Investment				, i				
00000	Sammons Enterprises, Inc. ESOT.	00000	27 - 1566073				Management Holdings, LLC	DE		GI Holdco LLC	Ownership	99.5	SEI ESOT	N	
										Guggenheim Partners					
										Investment Management					
00000	Sammons Enterprises, Inc. ESOT.	00000	26-4637041				Accretive Asset Management LLC	WA	NIA	Holdings, LLC	Ownership	100.0	SEI ESOT	N	
										Guggenheim Partners					
00000		00000	00 0075004				OD INITION AND A LINE	DE.		Investment Management		400.0	051 5007	١., ا	
00000	Sammons Enterprises, Inc. ESOT.	00000	38-3975034				GPIMH Sub, LLC	DE		Holdings, LLC	Ownership	100.0	SEI ESOT	N	
							Guggenheim Partners Investment			Guggenheim Partners					
00000	Sammons Enterprises, Inc. ESOT.	00000	80-0644053		0001425852		Management LLC	DE	NIA	Investment Management Holdings, LLC	Ownership	00.0	SEI ESOT	l N	
00000	Janillions Enterprises, Inc. Eson.	00000	00-0044000		000 1423632		I Management, LLG	DE	NIA	Guggenheim Partners	. Ownership	99.9	SET ESUI		
00000	Sammons Enterprises, Inc. ESOT.	00000					I-SAIL, LLC	DE	NIA	Investment Management, LLC	Management		SEI ESOT.	l N	
00000	Joannions Enterprises, me. Loon.	00000						DL		Guggenheim Partners	. mariagomori		OL1 L001		
00000	Sammons Enterprises, Inc. ESOT.	00000					SAIL 4 VFN NOTE ISSUER, LLC	DE	NIA	Investment Management, LLC	Management		SEI ESOT.	l N	
00000										Guggenheim Partners	, managomorre		02. 200		
00000	Sammons Enterprises, Inc. ESOT.	00000					SAILS-3, LLC	DE	NIA	Investment Management, LLC	Management		SEI ESOT	N .	
	,									Guggenheim Partners	•				
00000	Sammons Enterprises, Inc. ESOT.	00000					SAILES 4-0, LLC	DE		Investment Management, LLC	Management		SEI ESOT	N	
										Guggenheim Partners					
							Guggenheim Partners Advisors,			Investment Management				ll	
00000	Sammons Enterprises, Inc. ESOT.	00000					LLC	DE		Holdings, LLC	Ownership	100.0	SEI ESOT	N .	
00000	0	00000	27 - 1566193				ODAM Halaffara III IIIO	DE	NII A	Guggenheim Partners	O	400.0	SEI ESOT.	١., ا	
00000	Sammons Enterprises, Inc. ESOT.	00000	27 - 1500 193				GPAM Holdings II, LLC	DE	NIA	Investment Management, LLC Guggenheim Partners	. Ownership	100.0	SET ESUI		
00000	Sammons Enterprises, Inc. ESOT	00000	80-0855897				GPIM Holdings V. LLC	DE	NIA	Investment Management, LLC	Ownerchin	100 0	SET ESOT	N	
00000	. Joanniona Enterprises, IIIC. E301.	00000	1800000-00	[Guggenheim Alpha Solutions	VL		Throstillett management, LLC	. O 41101 9111h	100.0	UL1 LUU1	JV -	
00000	Sammons Enterprises, Inc. ESOT.	00000					Fund, LLC	DE	NIA	GPIM Holdings V, LLC	. Management		SET ESOT.	N	
00000	Cammono Enterprisos, Inc. 2001.			1						Guagenheim Partners			<u></u>		
00000	Sammons Enterprises, Inc. ESOT.	00000]			GPIM Holdings VI, LLC	DE	NIA	Investment Management, LLC	Ownership	100.0	SEI ESOT	lN .	
	'									Guggenheim Partners					
00000	Sammons Enterprises, Inc. ESOT	00000		 			Wattage Finance LLC	DE	NIA	Investment Management, LLC	Management		SEI ESOT	N	
										Guggenheim Partners	•				
00000	Sammons Enterprises, Inc. ESOT.	00000					GPIM Holdings VII, LLC	DE	NIA	Investment Management, LLC	Ownership	100.0	SEI ESOT		
							Bandera Strategic credit								
00000	Sammons Enterprises, Inc. ESOT.	00000					Partners II, L.P.	DE	NIA	GPIM Holdings VII, LLC	. Management		SEI ESOT	N	
00000	Sammons Enterprises, Inc. ESOT.	00000					NZCG Feeder 1, L.P.	CYM	NIA	GPIM Holdings VIII, Ltd	Management			N .	
00000	Commons Enteresises Inc. 5007	00000					CDIM Haldings VIII 14d	CVM	NII A	Guggenheim Partners	O	400.0	051 5007		
00000	Sammons Enterprises, Inc. ESOT.	UUUUU		·			GPIM Holdings VIII, Ltd	CYM	NIA	Investment Management, LLC Guggenheim Partners	. ownersnip	100.0	SEI ESOT	N	
00000	Sammons Enterprises, Inc. ESOT.	00000	36-4747864				Guggenheim Äircraft Opportunity GP, LLC	DE	NIA	Juggennerm Partners Investment Management, LLC	Ownerchin	100 0	SEI ESOT.	NI NI	
00000	Joannions Enterprises, Inc. ESUL	00000	JU-41410U4				UF , LLU		NIA	IIIvestilletti Wattagelletti, LLU	Owner 2111h	100.0	OLI EOVI		

1	2	3	4	5	6	7 Name of	8	9	10	11	12	13	14	15	16
						Name of Securities					Type of Control (Ownership,				
						Exchange if			Relationship		Board,	If Control is		Is an SCA	
		NAIC				Publicly	Names of		to		Management,	Ownership		Filing	
Group	<u> </u>	Company	. ID	Federal		Traded (U.S. or	Parent, Subsidiaries	Domiciliary		Directly Controlled by	Attorney-in-Fact,	Provide	Ultimate Controlling		
Code	Group Name	Code	Number	RSSD	CIK	International)	or Affiliates	Location	Entity	(Name of Entity/Person)	Influence, Other)	Percentage	Entity(ies)/Person(s)	(Y/N)	*
00000	Sammons Enterprises, Inc. ESOT	00000					Guggenheim Aircraft Opportunity Fund. LP	DE	NIA	Guggenheim Aircraft Opportunity GP, LLC	Management		SEI ESOT	N	
00000	Janinons Litterprises, inc. Loui.	00000					Guggenheim Aircraft Opportunity	DL		Guggenheim Aircraft	management		OL1 LOUI		
00000	Sammons Enterprises, Inc. ESOT	00000					Master Fund, LP	DE.	NIA	Opportunity GP, LLC	Management		SEI ESOT	N	
	, , ,						·			Guggenheim Aircraft	Ü				
00000	Sammons Enterprises, Inc. ESOT.	00000					GAOMF S/N 20272, LLC	DE	NIA	Opportunity Master Fund, LP	Ownership	100.0	SEI ESOT	. N	
00000	Commono Entorprisos Inc. FCOT	00000					CV 0E60 Holdings I II.C	DE	NIA	Guggenheim Aircraft Opportunity Master Fund, LP	Ownorahin	100 0	SEI ESOT	N.	
00000	Sammons Enterprises, Inc. ESOT.	00000					. GX 9568 Holdings I, LLC		JN I A	Guggenheim Aircraft	ownership	100.0	SET ESUI	I	
00000	Sammons Enterprises, Inc. ESOT.	00000					GX 9568 Holdings II, LLC	DE	NIA	Opportunity Master Fund, LP	Ownership	100.0	SEI ESOT	l N	
00000	Sammons Enterprises, Inc. ESOT.	00000					Global 6000 9568 Limited LDC	CYM	NIA	GX 9568 Holdings I, LLC	Ownership	50.0	SET ESOT	N	
00000	Sammons Enterprises, Inc. ESOT.	00000					Global 6000 9568 Limited LDC	CYM	NIA	GX 9568 Holdings II, LLC	Ownership	50.0	SEI ESOT		
00000		00000					0050 0044 11 11	DE		Guggenheim Aircraft	0 1:	400.0	051 5007		
00000	Sammons Enterprises, Inc. ESOT.	00000					. G650 2014 Holdings, LLC	DE	NIA	Opportunity Master Fund, LP Guggenheim Partners	Ownership	100.0	SEI ESOT		
00000	Sammons Enterprises, Inc. ESOT.	00000					Guggenheim Concinnity Funds	CYM	NIA	Investment Management, LLC	Management		SEI ESOT	N	
00000	Commond Enterprised, The Eder	00000					Guggenheim Global Investments			Guggenheim Partners	•			1	
00000	Sammons Enterprises, Inc. ESOT.	00000					Public Limited Company	IRL	NIA	Investment Management, LLC	Ownership	100.0	SET ESOT	N	
							Guggenheim Partners								
00000	Commons Fatoronicos Inc. FCOT	00000					Opportunistic Investment Grade	CVM	NIA	Guggenheim Partners	Managanant		SEI ESOT	l N	
00000	Sammons Enterprises, Inc. ESOT.	00000					Securities Funds Guggenheim Private Debt Fund	CYM	JN I A	Investment Management, LLC Guggenheim Partners	wanagement		SET ESUI	- IIVI	
00000	Sammons Enterprises, Inc. ESOT.	00000	32-0466249				2.0 Managing Member, LLC	DE	NIA	Investment Management, LLC	Ownership	100.0	SET ESOT	l N	
	,						Guggenheim Private Debt Fund			Guggenheim Private Debt Fund					
00000	Sammons Enterprises, Inc. ESOT.	00000					2.0 entities	DE	NIA	2.0 Managing Member, LLC	Management		SEI ESOT		
00000	0	00000					0	OVM	NII A	Guggenheim Partners	M		SEI ESOT		
00000	Sammons Enterprises, Inc. ESOT.	00000					. Guggenheim Strategy Funds	CYM	NIA	Investment Management, LLC Guggenheim Partners	management		SET ESUI	-	
00000	Sammons Enterprises, Inc. ESOT.	00000	26-2427966				GW Ocean, LLC	DE	NIA	Investment Management, LLC	Ownership	50.0	SEI ESOT	N	
00000	Comment		20 2 12 1000							Guggenheim Partners	o o p				
00000	Sammons Enterprises, Inc. ESOT.	00000					. 1888 Fund, Ltd	CYM	NIA	Investment Management, LLC	Management		SEI ESOT		
00000	Commons Fotonssissas Las FOOT	00000	4F 0774700				5180 CLO LP	DE	NII A	Guggenheim Partners	Managanant		SEI ESOT	l N	
00000	Sammons Enterprises, Inc. ESOT.	00000	45-3771739				15180 CLU LP	JDE	NIA	Investment Management, LLC Guggenheim Partners	management		SET ESUI	- I	
00000	Sammons Enterprises, Inc. ESOT.	00000					5180-2 CLO LP	DE	NIA	Investment Management, LLC	Management		SEI ESOT	N	
00000								İ		Guggenheim Partners	•				
00000	Sammons Enterprises, Inc. ESOT.	00000					Bingham LP	DE	NIA	Investment Management, LLC	Management		SEI ESOT		
00000	[00000					0.000	0)///		Guggenheim Partners			051 5007]	
00000	Sammons Enterprises, Inc. ESOT.	00000					Copper River CLO Ltd	CYM	NIA	Investment Management, LLC Guggenheim Partners	Management		SEI ESOT	- N	
00000	Sammons Enterprises, Inc. ESOT.	00000					Energy Asset Holdings LLC	DE	NIA	Investment Management, LLC	Management		SEI ESOT	N	
00000	- Commons Enterprises, 1116. E001.	00000								Guggenheim Partners	•		OL1 L001	1	
00000	Sammons Enterprises, Inc. ESOT.	00000					.GIM GP Ltd	CYM	NIA	Investment Management, LLC	Ownership	100.0	SEI ESOT		
1	<u> </u>								l	Guggenheim Partners	,]	
00000	Sammons Enterprises, Inc. ESOT.	00000	45-2943395				GPM Center Court, LLC	DE	NIA	Investment Management, LLC	Management		SEI ESOT	N	
00000	Sammons Enterprises, Inc. ESOT.	00000					Green Lane CLO Ltd	CYM	N I A	Guggenheim Partners Investment Management, LLC	Management		SEI ESOT	N	
00000	Joannions Litterprises, Inc. ESVI.	00000					יוסו פפוז במוזכ טבט בנע		NIN	THIVESTHELL WALLAYELLELL, LLC	manayellierr		OLI LOVI	-[

						T									
1	2	3	4	5	6	7 Name of Securities	8	9	10	11	12 Type of Control (Ownership,	13	14	15	16
		NAIO				Exchange if	Name		Relationship		Board,	If Control is		Is an SCA	
Group		NAIC Company	ID	Federal		Publicly Traded (U.S. or	Names of Parent, Subsidiaries	Domiciliary	to Reporting	Directly Controlled by	Management, Attorney-in-Fact,	Ownership Provide	Ultimate Controlling	Filing Required?	
Code	Group Name	Code	Number	RSSD	CIK	International)	or Affiliates	Location	Entity	(Name of Entity/Person)			Entity(ies)/Person(s)	(Y/N)	*
00000	0	00000					Guggenheim Energy Opportunities	DE	ALLA	Guggenheim Partners	M		051 5007		
00000	Sammons Enterprises, Inc. ESOT.	00000					Leveraged Fund, LP Guggenheim High Yield Plus	DE	NIA	Investment Management, LLC Guggenheim Partners	Management		SEI ESOT	N	
00000	Sammons Enterprises, Inc. ESOT.	00000					Funds	DE	NIA	Investment Management, LLC	Management		SEI ESOT.	N	
1	l		.=							Guggenheim Partners				ll	
00000	Sammons Enterprises, Inc. ESOT.	00000	45-3336426				Guggenheim Investors Fund LLC Guggenheim Private Debt Fund	DE	NIA	Investment Management, LLC Guggenheim Partners	Management		SEI ESOT	N	
00000	Sammons Enterprises, Inc. ESOT	00000					Managing Member, LLC	DE	NIA	Investment Management, LLC	Ownership	100.0	SEI ESOT.	N	
	' ' '									Guggenheim Private Debt Fund	'				
00000	Sammons Enterprises, Inc. ESOT.	00000					Guggenheim Private Debt Funds	DE	NIA	Managing Member, LLC Guggenheim Partners	Management		SEI ESOT	N	
00000	Sammons Enterprises, Inc. ESOT.	00000					Iron Hill CLO Limited	CYM	NIA	Investment Management, LLC	Management		SEI ESOT	N	
	' ' '									Guggenheim Partners	•				
00000	Sammons Enterprises, Inc. ESOT.	00000					Kennecott Funding Ltd	CYM	NIA	Investment Management, LLC	Management		SEI ESOT	N	
00000	Sammons Enterprises, Inc. ESOT.	00000	47 - 3462254				KHCN LLC	DE	NIA	Guggenheim Partners Investment Management, LLC	Management		SEI ESOT	N	
00000	·		17 0 10220 1				THION ELO			Guggenheim Partners	•				
00000	Sammons Enterprises, Inc. ESOT.	00000					AMC Investor Holdings LLC	DE	NIA	Investment Management, LLC	Management		SEI ESOT	N	
00000	Sammons Enterprises, Inc. ESOT.	00000					Magma WCFF II Ltd	CYM	NIA	Guggenheim Partners Investment Management, LLC	Management		SEI ESOT	N	
00000	Janinons Enterprises, inc. 2001.	00000					magnia #orr rr Etu	1 1111		Guggenheim Partners	manayement				
00000	Sammons Enterprises, Inc. ESOT.	00000					Minerva Holdings Ltd	CYM	NIA	Investment Management, LLC	Management		SEI ESOT	N	
00000	Sammons Enterprises, Inc. ESOT.	00000					NZC Guggenheim Funds	DE	NIA	Guggenheim Partners Investment Management, LLC	Management		SEI ESOT	N	
00000	Sammons Enterprises, Inc. ESOT.		81-4074829				GHW Holdco LLC.	DE	NIA	NZC Guggenheim Funds	Ownership	66.7	SET ESOT.	N	
	' '									Guggenheim Partners	,				
00000	Sammons Enterprises, Inc. ESOT.	00000					NZCG Funding	DE	NIA	Investment Management, LLC Guggenheim Partners	Management		SEI ESOT	N	
00000	Sammons Enterprises, Inc. ESOT.	00000					Orpheus Funding, LLC	DE	NIA	Investment Management, LLC	Management		SEI ESOT	N	
	·						1	İ		Guggenheim Partners	•				
00000	Sammons Enterprises, Inc. ESOT.	00000					Orpheus Holdings, LLC	DE	NIA	Investment Management, LLC	Management		SEI ESOT	N	
00000	Sammons Enterprises, Inc. ESOT	00000					Sands Point Funding Ltd	CYM	NIA	Guggenheim Partners Investment Management, LLC	Management		SEI ESOT.	N	
	' '									Guggenheim Partners	0				
00000	Sammons Enterprises, Inc. ESOT.	00000					Seven Sticks CLO Ltd	CYM	NIA	Investment Management, LLC	Management		SEI ESOT		
00000	Sammons Enterprises, Inc. ESOT.	00000					Stellar Funding Ltd	CYM	NIA	Guggenheim Partners Investment Management, LLC	Management		SEI ESOT	N	
	Commons Enterprises, me. Loui.									Guggenheim Partners	Ü				
00000	Sammons Enterprises, Inc. ESOT.	00000		ļ			Paris Finance I, LLC	DE	NIA	Investment Management, LLC	Management		SEI ESOT	N	
00000	Sammons Enterprises, Inc. ESOT.	00000					Paris Finance II. LLC	DE	NIA	Guggenheim Partners Investment Management, LLC	Management		SEI ESOT	N	
00000	' ' '						Trains illiance II, LLC			Guggenheim Partners	manayement			JN	
00000	Sammons Enterprises, Inc. ESOT.	00000					Paris Finance III, LLC	DE	NIA	Investment Management, LLC	Management		SEI ESOT	N	
00000	Sammons Enterprises, Inc. ESOT.	00000					Guggenheim Corporate Opportunity Fund entities	DE	NIA	Guggenheim Partners Investment Management, LLC	Ownerchin	100 0	SEI ESOT.	NI NI	
00000	, Janinions Litterprises, Inc. ESUL	00000						ט⊏	N I W	Guggenheim Partners	ייייייייייייייייייייייייייייייייייייי				
00000	Sammons Enterprises, Inc. ESOT.	00000					SAIL 4 Finance, LLC	DE	NIA	Investment Management, LLC	Management		SEI ESOT.	N	

1	2	3	4	5	6	7 Name of Securities	8	9	10	11	12 Type of Control (Ownership,	13	14	15	16
		NAIC				Exchange if	Names of		Relationship to		Board,	If Control is Ownership		Is an SCA Filing	
Group		Company	ID	Federal		Publicly Traded (U.S. or	Parent. Subsidiaries	Domiciliary	Reporting	Directly Controlled by	Management, Attorney-in-Fact,	Provide	Ultimate Controlling	Required?	
Code	Group Name	Code	Number	RSSD	CIK	International)	or Affiliates	Location	Entity	(Name of Entity/Person)	Influence, Other)		Entity(ies)/Person(s)	(Y/N)	*
	·									Guggenheim Partners					
00000	Sammons Enterprises, Inc. ESOT.	00000	80-0955343	.			CardCash Holdings, LLC	DE	NIA		Management		SEI ESOT		
00000	Sammons Enterprises, Inc. ESOT	00000	47 - 3809007				Guggenheim Core Plus Fund, LLC	DE	NIA	Guggenheim Partners Investment Management, LLC	Management		SEI ESOT	l N	
00000	Saminoris Litterprises, inc. Loui.	00000	47 - 3009007	-			l buggerine iii core Frus Tunu, EEc			Guggenheim Partners	manayement		OLI LOUI		
										Investment Management					
00000	Sammons Enterprises, Inc. ESOT.	00000	80-0782975				Guggenheim Funds Services, LLC	DE	NIA	Holdings, LLC	Ownership	100.0	SEI ESOT	N	
00000	Common Fatanasiana Ina FOOT	00000	04 4004070		0001280782		Guggenheim Funds Investment	DE	ALLA	Guggenheim Funds Services,	Owen and in	100 0	SEI ESOT		
00000	Sammons Enterprises, Inc. ESOT.	00000	84-1631676	-	000 1280782		Advisors, LLC	DE	NIA	Guggenheim Funds Services.	Ownership	100.0	SET ESUI	JN -	
00000	Sammons Enterprises, Inc. ESOT.	00000	48-1175174		0001167303		LLC	DE	NIA	LLC	Ownership	100.0	SET ESOT	l N	
										Guggenheim Partners	, , , , , , , , , , , , , , , , , , , ,				
			00 0044050					140		Investment Management		400.0	051 5007		
00000	Sammons Enterprises, Inc. ESOT. Sammons Enterprises, Inc. ESOT.		26-0614356 48-1183041		0000791185		Rydex Holdings, LLC Security Investors, LLC	KS KS	NIA NIA	Holdings, LLCRydex Holdings, LLC	Ownership Ownership.	100.0	SEI ESOT	N .	
00000	Janinons Enterprises, Inc. Esoi.	00000	40-1103041		0000791103		Guggenheim Specialized		NI A	I I I I I I I I I I I I I I I I I I I	Owner Sirip			JN -	
00000	Sammons Enterprises, Inc. ESOT.	00000	38-3727010				Products, LLC	DE	NIA	Security Investors, LLC	Ownership	100.0	SEI ESOT	N .	
00000	Sammons Enterprises, Inc. ESOT	00000	04-3706302				Advisor Research Center, LLC	MD	NIA	Rydex Holdings, LLC	Ownership	100.0	SEI ESOT	N .	
										Guggenheim Partners Investment Management					
00000	Sammons Enterprises, Inc. ESOT.	00000	20-0751796				GS Gamma Management, LLC	DF	NIA	Holdings, LLC.	Ownership	50.0	SEI ESOT	l N	
00000	Sammons Enterprises, Inc. ESOT.	00000	20-0963388				GS Gamma Investments, LLC.	DEDE.	NIA	GS Gamma Management, LLC	Management		SET ESOT.	N .	
	' '				İ		Í			Guggenheim Partners	Ü				İ
00000	Common Fatanasiana Ina FOOT	00000	74 0000554				CC Commo Advisores 11.C	DE	ALLA	Investment Management	Owen and in	50.0	SEI ESOT		
00000	Sammons Enterprises, Inc. ESOT.	00000	71-0983554				GS Gamma Advisors, LLC)	NIA	Holdings, LLC	Ownership	50.0	SET ESUI	N	
										Investment Management					
00000	Sammons Enterprises, Inc. ESOT.	00000	27 - 1273264				GPAM Holdings, Inc	DE	NIA	Holdings, LLC	Ownership	100.0	SEI ESOT	N	
										Guggenheim Partners					
00000	Sammons Enterprises, Inc. ESOT.	00000	26-4756468				Guggenheim Apsley Holdings, LLC.	DE	NIA	Investment Management Holdings, LLC	Ownership	100 0	SEI ESOT	l N	
00000	Saminons Litterprises, Inc. Esoi.	00000	20-47 30400				l buggerine ili Apstey Hoturigs, ELC		JN I A	Guggenheim Apsley Holdings,	Owner Sirip	100.0	OLI LOUI	JN .	
00000	Sammons Enterprises, Inc. ESOT.	00000					Guggenheim Apsley Fund, L.P	CYM.	NIA	ILLČ	Management		SEI ESOT	N .	
										Guggenheim Partners					ļ
00000	Sammons Enterprises, Inc. ESOT.	00000	20-0399374		1		Guggenheim Corporate Funding,	DE	NIA	Investment Management Holdings, LLC	Ownership	100.0	SEI ESOT	, ,	
00000	Sammons Enterprises, Inc. ESUL	00000	20-0399374				LLU	νΕ	JN I A	Guggenheim Corporate Funding,	ownership	100 .0	SEI ESUI		
00000	Sammons Enterprises, Inc. ESOT.	00000	20-0399374				Guggenheim International, LLC	DE	NIA	LLČ	Ownership	100.0	SEI ESOT.	N.	
00055	· ·									Guggenheim Corporate Funding,					į
00000	Sammons Enterprises, Inc. ESOT.	00000	37 - 1706976		[SAIL Finance LLC	DE	NIA	LLCCorporate Funding.	Ownership	100.0	SEI ESOT	N .	
00000	Sammons Enterprises, Inc. ESOT.	00000	74-3258216		1		Lionel Holdings, LLC	DE	NIA	Touggermerm corporate runding,	Management		SEI ESOT	N	
00000	Joannalio Elitorpi 1303, Ilio. E001.	00000	0200210		1					Guggenheim Corporate Funding,	managomont				
00000	Sammons Enterprises, Inc. ESOT.	00000					GDCP Member, LLC	DE	NIA	LLČ	Ownership	100.0	SEI ESOT	N	
					1					Guggenheim Partners					
00000	Sammons Enterprises, Inc. ESOT.	00000	20-0570314				Guggenheim Credit Services, LLC.	DE	NIA	Investment Management Holdings, LLC	Ownership	100 0	SEI ESOT.	N	
00000	Tournione Enterprises, Inc. Edul.	00000	20 0010014				pouggormonii orourt oorvroos, LLO			Inorarings, LLU	omitor offip	100.0	OL: LOUI	JN	

1	2	3	4	5	6	7	8	9	10	11	12	13	14	15	16
						Name of					Type of Control				
						Securities					(Ownership,				
						Exchange if			Relationship	1	Board,	If Control is		Is an SCA	
		NAIC				Publicly	Names of		to		Management,	Ownership		Filing	
Group		Company		Federal		Traded (U.S. or	Parent, Subsidiaries	Domiciliary		Directly Controlled by	Attorney-in-Fact,	Provide	Ultimate Controlling	Required?	
Code	Group Name	Code	Number	RSSD	CIK	International)	or Affiliates	Location	Entity	(Name of Entity/Person)	Influence, Other)	Percentage	Entity(ies)/Person(s)	(Y/N)	*
										Guggenheim Partners					
										Investment Management					
00000	Sammons Enterprises, Inc. ESOT.	00000	26-0390543				Guggenheim Energy LLC	DE	NIA	Holdings, LLC	Ownership	100.0	SEI ESOT	N	
							Guggenheim Energy Opportunities								
00000	Sammons Enterprises, Inc. ESOT.	00000					Fund, LP	DE	NIA	Guggenheim Energy LLC	Management		SEI ESOT		
										Guggenheim Partners					
		00000					Guggenheim Partners Europe			Investment Management			051 5007	ll	
00000	Sammons Enterprises, Inc. ESOT.	00000	98-0530847				Limited	IRL	NIA	Holdings, LLC	Ownership	100.0	SEI ESOT	N	
										Guggenheim Partners					
		00000					Guggenheim Loan Services	5.5		Investment Management			051 5007	ll	
00000	Sammons Enterprises, Inc. ESOT.	00000					Company, LLC	DE	NIA	Holdings, LLC	Ownership	100.0	SEI ESOT	N	
		00000					Guggenheim Loan Services	0.1		Guggenheim Loan Services			051 5007	ll	
00000	Sammons Enterprises, Inc. ESOT.	00000					Company, Inc	CA	NIA	Company, LLC	Ownership	100.0	SEI ESOT	N	
										Guggenheim Partners					
00000	0	00000	00 0004040				Guggenheim Transparent Value,	DE	ALL A	Investment Management	O	00.5	051 5007	١., ا	
00000	Sammons Enterprises, Inc. ESOT.	00000	26-3304818				LLU	DE	NIA	Holdings, LLC	Ownership	99.5	SEI ESOT	N	
00000	0	00000	00.000004				T 1 1 0	DE		Guggenheim Transparent Value,	O	400 0	051 5007	١., ا	
00000	Sammons Enterprises, Inc. ESOT.	00000	30-0268934				Transparent Value, L.L.C.	DE	NIA	LLV	Ownership	100.0	SEI ESOT		
00000	0	00000					Transparent Value Private	IND	ALL A	Torono and Value III O	O	400 0	051 5007	١., ا	
00000	Sammons Enterprises, Inc. ESOT.	00000					Limited	IND	NIA	Transparent Value, L.L.C	Ownership	100.0	SEI ESOT		
00000	Sammons Enterprises, Inc. ESOT.	00000	20-5351722		0001441499		Transparent Value Advisors,	DE	NIA	Transparent Value, L.L.C	Ownership	100 0	SEI ESOT.		
00000	Sammons Enterprises, Inc. ESOT.	00000	20-8738558		000 144 1499		GC Repo, LLC	DE	NIA	Guggenheim Partners, LLC	Ownership	100.0	SET ESOT		
00000	Sammons Enterprises, Inc. Esoi.	00000	20-0730000				Guggenheim Partners Advisory	ν⊏	NTA	Guggennerm Partners, LLC	ownership	100.0	SET ESUI	JN	
00000	Sammons Enterprises, Inc. ESOT.	00000	46-0438962				Company	SD	NIA	Guggenheim Partners, LLC	Ownership.	100 0	SEI ESOT.	l N	
00000	Sammons Enterprises, Inc. ESOT.	00000	20-5833056				SBTree, Inc.	DE	NIA	Guggenheim Partners, LLC	Ownership	100.0	SEL ESOT		
00000	Sammons Enterprises, Inc. ESOT.	00000	20-1101914				South Blacktree Agency, LLC	DE	NIA	SBTree, Inc	Ownership	100.0	CEL ECOT	NI.	
00000	Sammons Enterprises, Inc. ESOT.	00000	20-8738804				Links Holdings, Inc	DE	NIA	Guggenheim Partners, LLC	Ownership	100.0	SEI ESOTSEI ESOT	NI NI	
00000	Sammons Enterprises, Inc. ESOT. Sammons Enterprises, Inc. ESOT.	00000	52-2144923				Links Holdings LLC	DE	NIA	Guggenheim Partners, LLC	Ownership	00.5	ISEL ESOT	N	
00000	Sammons Enterprises, Inc. ESOT.	00000	52-2144448				Guggenheim Securities, LLC	DE	NIA	Links Holdings LLC	Ownership	100 0	SEI ESOTSEI ESOT		
00000	Sammons Enterprises, Inc. ESOT.	00000	81-1559031	1			Guggenheim Liquid Markets, LLC	DE	NIA	Links Holdings LLC	Ownership	100.0	SET ESOT	N	
00000	Sammons Enterprises, Inc. ESOT	00000	20-5717564	1			Guggenheim Trust Assets, LLC	DE	NIA	Guggenheim Securities, LLC	Ownership	100.0	SEI ESOT	N	
00000	Commons Enterprises, IIIe. Edul.	00000	20 01 11 00	1			Guggenheim Securities	JL	1	Coaggoinio im Coodi i ti i to 3, LLC	o	1	021 2001		
00000	Sammons Enterprises. Inc. ESOT	00000					International Ltd		NIA	Links Holdings LLC	Ownership	100 0	SEI ESOT	N	
00000	Sammons Enterprises, Inc. ESOT.			1			Guggenheim Partners Japan, Ltd	JPN		Links Holdings LLC	Ownership		SEI ESOT	N	
00000	Littorpi 1909, 1110. LOUI.	00000		1			Guggenheim Securities Credit		1	Links Horarings LEG	o	1	OLI LOVI	IV	
00000	Sammons Enterprises, Inc. ESOT.	00000		1	1		Partners, LLC	DE	NIA	Links Holdings LLC	Ownership	100 0	SEI ESOT	N	
	Commons Enterprises, 1110. E001.			1			Guggenheim KBB0 Partners		1			1	02. 2001		
00000	Sammons Enterprises, Inc. ESOT	00000		1	1		Limited		NIA	Links Holdings LLC	Ownership	50.0	SEI ESOT	N	
00000	Sammons Enterprises, Inc. ESOT.	00000	26-0898051	1			GWM Holdco, LLC.	DE		Guggenheim Partners, LLC	Ownership	99.5	SET ESOT	Ň	
00000	Sammons Enterprises, Inc. ESOT.	00000	26 - 0887580	1			Asset Consulting Group, LLC	DE	NIA	GWM Holdco. LLC	Ownership.	100 0	SET ESOT	l N	
00000	Sammons Enterprises, Inc. ESOT.	00000	20-4095774				GP Feeder Fund Management, LLC	DE	NIA	GWM Holdco, LLC	Ownership	100 0	SET ESOT	N	
]				Guggenheim Investor Services.]			1			
00000	Sammons Enterprises, Inc. ESOT.	00000	30-0003311	l	0000885730		LLC.	DE	NIA	GWM Holdco, LLC	Ownership.	100.0	SEI ESOT	N	
00000	Sammons Enterprises, Inc. ESOT.	00000					GIA Europe Holdings, Ltd.	CYM	NIA	GWM Holdco, LLC.	Ownership.	100.0	SET ESOT	N	
				l			Guggenheim Investment Advisors			ĺ	* . * F]			
00000	Sammons Enterprises, Inc. ESOT.	00000					(Europe) Limited	GBR	NIA	GIA Europe Holdings, Ltd	Ownership	100.0	SET ESOT.	N	

1	2	3	4	5	6	7	8	9	10	11	12	13	14	15	16
						Name of Securities					Type of Control (Ownership.				
						Exchange if			Relationship		Board.	If Control is		Is an SCA	
		NAIC				Publicly	Names of		to		Management,	Ownership		Filing	
Group		Company	ID	Federal		Traded (U.S. or	Parent, Subsidiaries	Domiciliary		Directly Controlled by	Attorney-in-Fact,	Provide	Ultimate Controlling	Required?	
Code	Group Name	Code	Number	RSSD	CIK	International)	or Affiliates	Location	Entity	(Name of Entity/Person)	Influence, Other)	Percentage	Entity(ies)/Person(s)	(Y/N)	*
							Guggenheim Investment Advisors,			L				ll	
00000	Sammons Enterprises, Inc. ESOT.	00000	26 - 2634714		0001512586		LLC	DE	NIA	GWM Holdco, LLC	Ownership	100.0	SEI ESOT		
00000	Sammons Enterprises, Inc. ESOT	00000	45-2598925				Guggenheim Investment Advisors Equity Long/Short Fund, LLC	DE	NIA	Guggenheim Investment Advisors, LLC	Management		SEI ESOT	l M	
00000	Joannions Litterprises, inc. Loor.	00000	40-2090920				Guggenheim Investment Advisors	DL	NIA	Guggenheim Investment	manayement		OLI LOUI	1	
00000	Sammons Enterprises, Inc. ESOT.	00000	45-2636656				Multi-Strategy Fund, LLC	DE	NIA	Advisors. LLC	Management		SEI ESOT	l N	
00000	Sammons Enterprises, Inc. ESOT.	00000	73-1632078				Guggenheim Trust Company LLC	SD	NIA	Guggenheim Partners, LLC	Ownership	99.5	SET ESOT.	N	
00000	Sammons Enterprises, Inc. ESOT		01-0644144				Guggenheim Plus Leveraged LLC	DE	NIA	Guggenheim Trust Company LLC	Management		SEI ESOT	N	
								25		Guggenheim Real Estate			051 5007	ll	
00000	Sammons Enterprises, Inc. ESOT.	UUUUU	01-0644144	-			Guggenheim Plus Leveraged LLC	DE	NIA	Investment Trust Guggenheim Real Estate PLUS	Ownership	<u>.</u> 60.7	SEI ESOT	N	
00000	Sammons Enterprises, Inc. ESOT.	00000	01-0644144				Guagenheim Plus Leveraged LLC	DE	NIA	Trust	Ownership	18.6	SEI ESOT	l N	
00000	Commons Enterprises, Inc. Edul.	00000	0 I -00 11 I11				Guggenheim Real Estate			11401	οπιοιοιιμ	10.0			
00000	Sammons Enterprises, Inc. ESOT.	00000	56-6608702		0001229351		Investment Trust	MA	NIA	Guggenheim Trust Company LLC.	Management		SEI ESOT	N	
	' '						GRE Net Lease property holding			Guggenheim Real Estate	, and the second				
00000	Sammons Enterprises, Inc. ESOT.	00000					companies	DE	NIA	Investment Trust	Management		SEI ESOT	N	
00000	Commono Entorprises Inc. FCOT	00000					GRE Net Lease property holding	DE	NII A	Guggenheim Real Estate	Ownership		SEI ESOT	l M	
00000	Sammons Enterprises, Inc. ESOT. Sammons Enterprises, Inc. ESOT.						companies	DF	NIA NIA	Investment Trust	Ownership Ownership	100.0	SEL ESOT		
00000	Sammons Enterprises, inc. Eson.	00000		1			Guggenheim Real Estate PLUS	DL	NIA	Guggerine iii Trust Company LLC	Ownersinp	100.0	OL1 LOUI		
00000	Sammons Enterprises, Inc. ESOT.	00000					Trust			Guggenheim Trust Company LLC.	Management		SEI ESOT	N	
İ	' ´						Guggenheim Partners Covered				Ŭ				
00000	Sammons Enterprises, Inc. ESOT.	00000	20-5960944				Call Fund GP, L.L.C.	DE	NIA	Guggenheim Partners, LLC	Ownership	99.5	SEI ESOT		
00000	Commons Fatorini Inc. FCOT	00000	20-5960879				Guggenheim Partners Covered	חר	NII A	Guggenheim Partners Covered Call Fund GP. L.L.C.	Managana		SEI ESOT	, , , , , , , , , , , , , , , , , , ,	
00000	Sammons Enterprises, Inc. ESOT. Sammons Enterprises, Inc. ESOT.	00000	20-0900079				Call Fund, L.P TEK Financial, LLC	DE DE	NIA NIA	Guggenheim Partners, LLC	Management Ownership	90.5	SEL ESOT		
00000	Sammons Enterprises, Inc. ESOT.		20-0130141				GP13. LLC.	DE	NIA	TEK Financial. LLC	Management		SEI ESOT	N	
00000	, , ,						Guggenheim Aviation Services			Guggenheim Aviation GP	mariagomori c				
00000	Sammons Enterprises, Inc. ESOT.	00000	20-5179183					DE	NIA	Hoľďco, LLC	Ownership	39.5	SEI ESOT	N	
			00 5170150				Guggenheim Aviation Investment	25		Guggenheim Aviation Services			051 5007	ll	
00000	Sammons Enterprises, Inc. ESOT.	00000	20-5179456				Fund II, LP	DE	NIA	II, LLP	Management		SEI ESOT		
00000	Sammons Enterprises, Inc. ESOT.	00000					GAIF II Aviation asset holding companies	DE	NIA	Investment Fund II. LP	Ownership.	100.0	SEI ESOT	l N	
00000	Joannions Enterprises, me. 2001.	00000					Companies			Guggenheim Aviation	Ownersinp	100.0	JL1 L001		
00000	Sammons Enterprises, Inc. ESOT.	00000	26-4397264				GAIF II Services Group, LLC	DE	NIA	Investment Fund II, LP	Ownership	100.0	SEI ESOT		
	' ´									Guggenheim Aviation Services	'				
00000	Sammons Enterprises, Inc. ESOT.	00000	20-8117049				GAIF II U.S. Source Fund, LP	DE	NIA	II, LLP	Management		SEI ESOT		
00000	Commono Entornaissa Las 5007	00000					GAIF II Aviation U.S. Source	DE	NII A	CALE II II 6 Courses Found 15	Ownershi-	400.0	SEI ESOT	,	
00000	Sammons Enterprises, Inc. ESOT.	UUUUU		1			asset holding companiesGAIF II U.S. Source Services	DE	NIA	GAIF II U.S. Source Fund, LP.	ownersnip	1	DE1 E001	^N	
00000	Sammons Enterprises, Inc. ESOT.	00000	26-4397166				Group, LLC	DE	NIA	GAIF II U.S. Source Fund. LP.	Ownershin	100.0	SEI ESOT	l N	
00000	- Cammono Enterprisos, 1110. E001.						J. 50p, 225			Guggenheim Aviation Services	5				
00000	Sammons Enterprises, Inc. ESOT.	00000					GAIF II U.S. Source Blocker, LP.	DE	NIA	11, LLP	Management		SEI ESOT		
	<u></u>				ļ					Guggenheim Aviation Services	l				
00000	Sammons Enterprises, Inc. ESOT.		20-8272577				GAIF II FF Feeder Fund, L.P	DE	NIA	II, LLP.	Management	70.0	SEI ESOT	<u>N</u>	
00000	Sammons Enterprises, Inc. ESOT. Sammons Enterprises, Inc. ESOT.	00000	20-3577179 41-2218591	-			GSFI, LLC	DE DE	NIA NIA	Guggenheim Partners, LLC	Ownership		SEI ESOT		
00000	Sammons Enterprises, Inc. ESOT.	00000	20-3577179				GSF1, LLC	DE	NIA NIA	JLx3, LLC	Ownership Ownership	1.10	SET ESUT		
00000	Commons Litterprises, Inc. Loui.	00000	20 0011110	· ·····			1001 1, LLU	µ∟	······	ULAU, LLU	omitor offip		OL: LOUI		

1	2	3	4	5	6	7	8	9	10	11	12	13	14	15	16
	_	•	-	•		Name of	_				Type of Control			'-	
						Securities					(Ownership,				
						Exchange if			Relationship		Board.	If Control is		Is an SCA	
		NAIC				Publicly	Names of		to		Management,	Ownership		Filina	
Group		Company	ID	Federal		Traded (U.S. or	Parent, Subsidiaries	Domiciliary	Reporting	Directly Controlled by	Attorney-in-Fact,	Provide	Ultimate Controlling	Required?	
Code	Group Name	Code	Number	RSSD	CIK	International)	or Affiliates	Location	Entity	(Name of Entity/Person)	Influence, Other)	Percentage	Entity(ies)/Person(s)	(Ý/N)	*
00000	Sammons Enterprises, Inc. ESOT.	00000	74-3170540				Generation Financial Group, LLC.	DE	NIA	JLx3, LLC.	Ownership	50.0	SET ÉSOT.	N	
00000	Sammons Enterprises, Inc. ESOT.	00000	74-3170540				Generation Financial Group, LLC.	DE	NIA	Guggenheim Partners, LLC	Ownership	50.0	SET ESOT.	N	
	' '									Generation Financial Group,	· ·				
00000	Sammons Enterprises, Inc. ESOT.	00000	65-1276716				IPEX LLC.	DE	NIA	LLC	Ownership	100.0	SEI ESOT	N	
00000	. Sammons Enterprises, Inc. ESOT.	00000	74-3170540				IPEX Services, LLC	DE	NIA	IPEX LLC	Ownership	100.0	SET ESOT	N	
	·						GFMH, LLC F/k/a Generation			Generation Financial Group,	,				
00000	. Sammons Enterprises, Inc. ESOT.	00000	20-5289665				Financial Mortgage, LLC	DE	NIA	LLC	Ownership	12.9	SET ESOT	N	
	·						Generation Mortgage Company,				,				
							LLC f/k/a Generation Mortgage								
00000	Sammons Enterprises, Inc. ESOT.	00000	27 - 0016233	.			Company	CA	NIA	GFMH, LLC	Ownership		SEI ESOT	N	
00000	Sammons Enterprises, Inc. ESOT.	00000	90-0421378	.			GC Orpheus Investors, LLC	DE	NIA	Guggenheim Partners, LLC	Ownership	20.2	SET ESOT	N	
	· ·						Guggenheim Aviation GP Holdco,								
00000	. Sammons Enterprises, Inc. ESOT.	00000		ļ			LLC	DE	NIA	Guggenheim Partners, LLC	Ownership	100.0	SEI ESOT	N	
00000	Sammons Enterprises, Inc. ESOT.	00000	36-4482919	.			. Guggenheim Payroll Agent, LLC	DE	NIA	Guggenheim Capital, LLC	Ownership	100.0	SEI ESOT	N	
00000	Sammons Enterprises, Inc. ESOT. Sammons Enterprises, Inc. ESOT.	00000	26-0745813				GC Parent Holdings, LLC	DE	NIA	Guggenheim Capital, LLC	Ownership	100.0	SET ESOT.	N	
00000	Sammons Enterprises, Inc. ESOT.	00000					GRREP Holdings, LLC	DE	NIA	GC Parent Holdings, LLC	Ownership	100.0	SET ESOT.	N	
00000	Sammons Enterprises, Inc. ESOT.	00000	90-0593190				Cainhoy Land & Timber, LLC	DE	NIA	GC Parent Holdings, LLC	Ownership	65.5	SEI ESOT.	N	
00000	Sammons Enterprises, Inc. ESOT.	00000		ļ			Seven Śticks, LLC	SC	NIA	Cainhoy Land & Timber, LLC	Ownership	100.0	SEI ESOT.	N	
		l					Guggenheim Capital							ll	
00000	. Sammons Enterprises, Inc. ESOT.	00000		-			International, Ltd	CYM	NIA	GC Parent Holdings, LLC	Ownership	100.0	SEI ESOT	N	
00000		00000					GC Deferred Compensation	0)///		Guggenheim Capital		400.0	051 5007	ا., ا	
00000	. Sammons Enterprises, Inc. ESOT.	00000					Offshore, Ltd	CYM	NIA	International, Ltd	.Ownership	100.0	SEI ESOT	N	
00000	0	00000					Guggenheim Proprietary Investor	OVM	ALL A	GC Deferred Compensation	O	400.0	051 5007		
00000	Sammons Enterprises, Inc. ESOT.	00000	00 0040404				investment entities	CYM	NIA	Offshore, Ltd.	Ownership	100.0	SEI ESOTSEI ESOT	N	
00000	Sammons Enterprises, Inc. ESOT.	00000	20 - 8818434 98 - 0545986	-			GFPID, LLCGFPIC, L.P.	DE CYM	NIA	GC Parent Holdings, LLCGFPID, LLC	Ownership	40.0	SET ESUT	N	
00000	Sammons Enterprises, Inc. ESOT.	00000	98-0545986	-			GGIC, Ltd	GGY	NIA	GFPIC, L.P.	Ownership	34.5	SET ESOT	N	
00000	Sammons Enterprises, Inc. ESOT. Sammons Enterprises, Inc. ESOT.	00000	98-0545987				. GGIC KTI Holdings, Ltd	CYM	NIA NIA	GGIC, Ltd	Ownership	100.0	SET ESOT	N	
00000	. Sammons Enterprises, Inc. ESOT.	00000		-			GFP Green Inc	CYM	NIA	GGIC, Ltd.	Ownership	100.0	SET ESOT	N	
00000	Commons Enterprises, Inc. ESUI.	00000	26-1197465	-			.GFP Peru Dunas Holdings, Inc	CYM	NIA	GGIC, Ltd.	Ownership	100.0	SET ESOT	NIIN	
00000	Sammons Enterprises, Inc. ESOT. Sammons Enterprises, Inc. ESOT.	00000	20-1197400				GGIC Greenbacker Funding Ltd	CYM	NIA	CCIC 1+4	Ownership	100.0	SET ESOT	NN	
00000	Sammons Enterprises, Inc. LSOI.	00000		-			GGIC TIP Holdings LP	CYM	NIA	GGIC TIP Holdings Ltd	Management	100.0	SEI ESOT	NI	
00000	Sammons Enterprises, Inc. ESOT. Sammons Enterprises, Inc. ESOT.	00000		1			GGIC TIP Holdings LP	CYM	NIA	GGIC, Ltd.	Ownership	85.7	SET ESOT	N	
00000	Sammons Enterprises, Inc. ESOT.	00000		1			Franklin Park (Cyprus) Limited	CYP	NIA	GGIC TIP Holdings LP	Ownership	100.7	SET ESOT	N	
00000	. Sammons Enterprises, Inc. ESOT.	00000		1			GGIC IIP Holdings Ltd	CYM	NIA	GGIC, Ltd	Ownership	100.0	SEI ESOT	I	
00000	. Sammons Enterprises, Inc. ESOT.	00000		1			GGIC Manager, LLC	DE	NIA	GGIC, Ltd	Ownership	100.0	SET ESOT	N N	
00000	. Sammons Enterprises, Inc. ESOT.	00000	20-5190278	1			GC New York, LLC	DE	NIA	GC Parent Holdings, LLC	Ownership	99.5	SEI ESOT	N	
00000			20 0 1002 10				Guggenheim Golf Properties		1	os a sire noranigo, Ezo			02. 2001	1	
00000	Sammons Enterprises, Inc. ESOT	00000	20-3310881	1			Investor, LLC	DE	NIA	GC Parent Holdings, LLC	Ownership	99.5	SET ESOT	N	
	1		1 00 1000 1				Guggenheim-Nicklaus Fund I,		1	Guggenheim Golf Properties]	
00000	Sammons Enterprises, Inc. ESOT.	00000	20-4669817	.]			Ltd.	FL	NIA	Investor, LLC	Ownership	89.5	SEI ESOT	N	
]	1			1]]	Guggenheim-Nicklaus Fund I.	1]	
00000	. Sammons Enterprises, Inc. ESOT.	00000]	1			GNP property holding entities	DE	NIA	Ltd	Ownership	100.0	SEI ESOT	N	
							Guggenheim Nicklaus Partners,								
00000	. Sammons Enterprises, Inc. ESOT.	00000	20-3160999	.]			LLČ	DE	NIA	GC Parent Holdings, LLC	Ownership	70.0	SET ESOT	J	
	' ' '									Guggenheim Nicklaus Partners,	,			"	
00000	Sammons Enterprises, Inc. ESOT.	00000		1			GN property holding entities	DE	NIA	LLČ	Ownership	100.0	SET ESOT	N	
	·									Guggenheim Nicklaus Partners,					
00000	. Sammons Enterprises, Inc. ESOT.	00000	20-4669663	.			GN Fund I, LLC	FL	NIA	LLC	Ownership	100.0	SET ESOT	lN	

									_						
1	2	3	4	5	6	7	8	9	10	11	12	13	14	15	16
	_	•			ŭ	Name of					Type of Control		• • •	"	
						Securities					(Ownership,				
						Exchange if			Relationship		Board,	If Control is		Is an SCA	
		NAIC				Publicly	Names of		to		Management,	Ownership		Filing	
Group	Orania Nama	Company	/ ID Number	Federal RSSD	OUZ	Traded (U.S. or	Parent, Subsidiaries or Affiliates	Domiciliary		Directly Controlled by	Attorney-in-Fact,	Provide	Ultimate Controlling Entity(ies)/Person(s)	Required?	
Code 00000	Group Name Sammons Enterprises, Inc. ESOT.	Code 00000	27 - 1493411	KSSD	CIK	International)	GDP-Pilara Lotes, LLC	Location DE	Entity NIA	(Name of Entity/Person) GC Parent Holdings, LLC	Ownership		SET ESOT	(Y/N)	
00000	Sammons Enterprises, Inc. ESOT.		20-8716009				GC Pilar Golf Investment. LLC	DE	NIA	GC Parent Holdings, LLC	Ownership	100.0	SET ESOT	N	
00000	Sammons Enterprises, Inc. ESOT.	00000	20-8144136				Pilar Holdings, LLC	FL		GC Pilar Golf Investment, LLC	Ownership.	88.4	SET ESOT.	N	
00000	Sammons Enterprises, Inc. ESOT	00000]				Toledo-MNG, LLC	DE.	NIA	GC Pilar Golf Investment, LLC	Ownership.	90.6	SET ESOT	N	
00000	Sammons Enterprises, Inc. ESOT.	00000	l				Toledo-SLS, LLC	DE	NIA	GC Pilar Golf Investment, LLC.	Ownership	90.6	SEI ESOT	N	
							Guggenheim Retail Real Estate								
00000	Sammons Enterprises, Inc. ESOT.	00000	. 20-2035275				Partners, Inc	DE	NIA	GC Parent Holdings, LLC	Ownership	100.0	SEI ESOT	N	
							Guggenheim Development			Currents in Datail Deal Fatata					
00000	Sammons Enterprises, Inc. ESOT.	00000	80-0586065				Services, LLC fka Terrabyte Development, LLC	DE	NIA	Guggenheim Retail Real Estate Partners. Inc.	Ownership	100 0	SEI ESOT	l M	
00000	, Sammons Litterprises, The. LSOI.	00000	. 00-0300003				Java Acquisition Company			Guggenheim Retail Real Estate	Owner Sirip	100.0	OL1 LOUI	JN	
00000	Sammons Enterprises, Inc. ESOT.	00000					property holding entities	DE	NIA	Partners. Inc	Ownership	100 0	SEI ESOT	l N	
00000	Comments Enterprised, The Eden	00000					l			Guggenheim Retail Real Estate	0 III O I O I I P		021 2001		
00000	Sammons Enterprises, Inc. ESOT.	00000					LS Mc Kinney 707-01, LLC	DE	NIA	Partners, Inc	Ownership	100.0	SEI ESOT	N	
	·						•			Guggenheim Retail Real Estate	·				
00000	Sammons Enterprises, Inc. ESOT.	00000					SB real estate holding entities	DE	NIA	Partners, Inc.	Ownership	100.0	SEI ESOT	N	
00000	0	00000					TD Davidson COO LLO	DE	NII A	Guggenheim Retail Real Estate	O	400.0	051 5007	l ,,	
00000	Sammons Enterprises, Inc. ESOT.	00000					TB Rochester 688, LLC	DE	NIA	Partners, Inc Guggenheim Retail Real Estate	Ownership	100.0	SEI ESOT	N	
00000	Sammons Enterprises. Inc. ESOT.	00000					Stonebridge Investors III, LLC	DE	NIA	Partners. Inc	Ownership	100.0	SEI ESOT	l M	
00000	Sammons Enterprises, Inc. ESOT.		80-0586015				Stonebridge Investors III, ELC	DE	NIA	GC Parent Holdings, LLC	Ownership	99.5	SET ESOT	N	
00000	Sammons Enterprises, Inc. ESOT.	00000	. 00-03000 13				SB II property holding entities	DEDE	NIA	Retail Investors I, LLC	Ownership	100 0	SET ESOT	N N	
]									Stonebridge Investors III.					
00000	Sammons Enterprises, Inc. ESOT.	00000	46-4285653				Retail Investors III, LLC	DE	NIA	LLC	Management		SEI ESOT	N	
										Guggenheim Life and Annuity				ll	
00000	Sammons Enterprises, Inc. ESOT.	00000	46-4285653				Retail Investors III, LLC	DE	NIA	Company	Ownership	99.5	SEI ESOT	N	
00000	Sammons Enterprises, Inc. ESOT. Sammons Enterprises, Inc. ESOT.	00000	32-0507993 32-0508568				FD Orange Beach 859, LLC NE Lewiston 820, LLC	DE DE	NIA NIA	Retail Investors III, LLC Retail Investors III, LLC	Ownership Ownership.	100.0	SEL ESOT	N	
00000	Sammons Enterprises, Inc. ESOT.	00000	61-1806677				GW Phoenix 799, LLC	DE		Retail Investors III, LLC	Ownership	100.0	SEI ESOTSEI ESOT	IIN	
00000	Sammons Enterprises, Inc. ESOT.	00000	38-4006676				AA-JL Plano 822, LLC	DE	NIA	Retail Investors III, LLC	Ownership	100.0	SET ESOT	N	
00000	Sammons Enterprises, Inc. ESOT	00000	100 100001 0				SB property holding entities	DE	NIA	Retail Investors III, LLC	Ownership.	100.0	SET ESOT	N	
00000	Sammons Enterprises, Inc. ESOT.	00000					NC property holding entities	DE	NIA	Retail Investors III, LLC	Ownership	100 0	SEL ESOT	N	
00000	Sammons Enterprises, Inc. ESOT	00000					TB property holding entities	DE	NIA	Retail Investors III, LLC	Ownership	100.0	SEI ESOT.	N	
00000	Sammons Enterprises, Inc. ESOT.	00000					TB-JL Biddeford 794, LLC	DE	NIA	Retail Investors III, LLC	Ownership	100.0	SEI ESOT	N	
00000	Sammons Enterprises, Inc. ESOT.	00000		ļ			RC property holding entities	DE	NI A	Retail Investors III, LLC	Ownership	100.0	SEI ESOT	N	
00000	Sammons Enterprises, Inc. ESOT. Sammons Enterprises, Inc. ESOT.	00000					GM property holding companies	DE	NIA NIA	Retail Investors III, LLC	Ownership	100.0	SEI ESOTSEI ESOT	N	
00000	Sammons Enterprises, Inc. ESOT.	00000		1			JL property holding entities EPL property holding entities	DE	NIA	Retail Investors III, LLC Retail Investors III, LLC	Ownership Ownership.	100.0	SET ESOT	IIN	
00000	Sammons Enterprises, Inc. ESOT.	00000	1	l			JLI property holding entities	DE	NIA	Retail Investors III, LLC	Ownership	100.0	SET ESOT	NN	
00000	Sammons Enterprises, Inc. ESOT.	00000	1	l			OR property holding entities	DE	NIA	Retail Investors III, LLC	Ownership	100.0	SET ESOT	N N	
00000	Sammons Enterprises, Inc. ESOT.						WB property holding entities	DE	NIA	Retail Investors III, LLC	Ownership	100.0	SET ESOT.	N	
	, , ,						Guggenheim Aviation Services				·				l
00000	Sammons Enterprises, Inc. ESOT.	00000	. 98-0510682				II, Ltd	CYM	NIA	Guggenheim Capital, LLC	Ownership	100.0	SEI ESOT	N	
00000	5007	00000	00 0500045				Guggenheim Aviation Offshore	01/44	NI A	Guggenheim Aviation Services	Management		051 5007	[l	
00000	Sammons Enterprises, Inc. ESOT.	00000	. 98-0506315				Investment Fund II, L.P	CYM	NIA		Management		SEI ESOT	N	
00000	Sammons Enterprises, Inc. ESOT.	00000	42-1778655				Guggenheim Capital Enterprises,	DE	NIA	Guggenheim Capital, LLC	Ownership	90 5	SEI ESOT	N	
00000	Joannions Enterprises, Inc. ESUL	00000	74-1110000				LLU		1x1.\(\text{V}\)	Guggenheim Capital	omile i siti p		OLI LUVI	^{]N}	
00000	Sammons Enterprises, Inc. ESOT.	00000]	1			ACEIG, LLC	DE	NIA	Enterprises, LLC	Ownership	100.0	SEI ESOT	N	
							,						1		

1	2	3	4	5	6	7	8	9	10	11	12	13	14	15	16
						Name of					Type of Control				
						Securities					(Ownership,				
						Exchange if			Relationship		Board,	If Control is		Is an SCA	
		NAIC				Publicly	Names of		_ to		Management,	Ownership		Filing	
Group		Company	, ID	Federal	0114	Traded (U.S. or	Parent, Subsidiaries	Domiciliary		Directly Controlled by	Attorney-in-Fact,	Provide	Ultimate Controlling	Required?	
Code	Group Name	Code	Number	RSSD	CIK	International)	or Affiliates	Location	Entity	(Name of Entity/Person)		Percentage	Entity(ies)/Person(s)	(Y/N)	<u> </u>
00000	Sammons Enterprises, Inc. ESOT.	00000	36-4464896				Guggenheim Services, LLC	DE	NIA	Guggenheim Capital, LLC	Ownership	99.5	SET ESOT.	N	
00000	0	00000	07 4007500				Guggenheim Disbursement Agent,	DE	NII A	0	O	400.0	SEI ESOT	١., ا	
00000	Sammons Enterprises, Inc. ESOT.	00000	27 - 4297522				Guggenheim Receivable	DE	NIA	Guggenheim Services, LLC	Ownership	100.0	SET ESUT		
00000	Commons Fatoresises Inc. FCOT	00000						DE	NILA	Currente im Convince IIIC	O	100 0	SEI ESOT		
00000	Sammons Enterprises, Inc. ESOT. Sammons Enterprises, Inc. ESOT.						Financing, LLC Carco Services, LLC	DE	NIA NIA	Guggenheim Services, LLC Guggenheim Services, LLC	Ownership Ownership.	100.0	SET ESOT		
00000	Sammons Enterprises, Inc. ESOT.	00000	36-4406374				Guggenheim Manager, Inc	DE	NIA	Guggenheim Capital, LLC	Ownership	100.0	SET ESOT	NI	
00000	Sammons Enterprises, Inc. ESOT.	00000	30-44003/4				GMI GPIMH, LLC	DE	NIA	Guggenheim Manager, Inc	Ownership	100.0	SET ESOT	NI NI	
00000	Sammons Enterprises, Inc. ESOT.	00000					IGMI GPIM. LLC	DE	NIA	Guggenheim Manager, Inc	Ownership	100.0	SEI ESOT	N	
00000	Joannions Enterprises, me. 2001.	00000					Guggenheim Aviation GM Holdco,			ouggerneriii iiianager , me	owner sirip	100.0	OL1 L001		
00000	Sammons Enterprises, Inc. ESOT.	00000					III	DE	NIA	Guggenheim Manager, Inc	Ownership	100 0	SEL ESOT	l N	
00000	Sammons Enterprises, Inc. ESOT.		90-0135327				Guggenheim Premises I, LLC	DE	NIA	Guggenheim Capital, LLC	Ownership	99.5	SEI ESOTSEI ESOT	N	
00000	Commons Enterprises, The Econ.	00000	00 0100027				Guggenheim Partners London		1	l ouggorino iiii oup i tur , EEo	ошногонтр		OL1 L001		
00000	Sammons Enterprises, Inc. ESOT.	00000					Premises Limited		NIA	Guggenheim Capital, LLC	Ownership	100 0	SEL ESOT	l N	
00000	Sammons Enterprises, Inc. ESOT.		20-4863472	1			GC Deferred Compensation I, LLC.	DE	NIA	Guggenheim Capital, LLC.	Ownership.	100.0	SEI ESOTSEI ESOT	N	
							Deferred Compensation			GC Deferred Compensation I,	- · · · · · · · · · · · · · · · · · · ·				
00000	Sammons Enterprises, Inc. ESOT	00000					investment entities	DE	NIA	LLC	Ownership		SET ESOT	N	
]	GC Deferred Compensation I,	, , , , , , , , , , , , , , , , , , , ,				
00000	Sammons Enterprises, Inc. ESOT.	00000					Pilara Lotes II. LLC	DE	NIA	LLC	Ownership	100.0	SET ESOT	lN	
00000	Sammons Enterprises, Inc. ESOT.	00000	77 - 0709769				Liberty Hampshire Holdings, LLC.	DE	NIA	Guggenheim Capital, LLC	Ownership	99.5	SET ESOT.	N	
	' ´						Guggenheim Treasury Services,			Liberty Hampshire Holdings,	'				į
00000	Sammons Enterprises, Inc. ESOT.	00000					LLČ	DE	NIA	LLC	Ownership	100.0	SEI ESOT	N	
	·						Guggenheim Mortgage Capital,			Liberty Hampshire Holdings,	,				
00000	Sammons Enterprises, Inc. ESOT.	00000	20-0695169				LLC	DE	NIA	LLC	Ownership	80.0	SEI ESOT	N	
										Guggenheim Mortgage Capital,					
00000	Sammons Enterprises, Inc. ESOT.		52-2440953				XONM LLC	DE	NIA	LLC	Ownership	100.0	SEI ESOT	N	
00000	Sammons Enterprises, Inc. ESOT.	00000	20-8907400				XONM 2012, Inc	DE		XONM LLC	Ownership	100.0	SEI ESOT	N	
			00 1000105				The Liberty Hampshire Company,	5-		Guggenheim Treasury Services,		400.0	051 5007	ا.,	
00000	Sammons Enterprises, Inc. ESOT.	00000	36-4068485				LLC	DE	NIA	LLC	Ownership	100.0	SEI ESOT	N	
00000	0	00000	40 4074050				DEO 0'4-1 0 110	DE	NII A	The Liberty Hampshire	Owner and the first	400.0	051 5007	١.,	
00000	Sammons Enterprises, Inc. ESOT.	00000	13-4074350				BFC Capital Company, LLC	DE	NIA	Company, LLC	Ownership	100.0	SEI ESOT	N	
00000	Sammons Enterprises, Inc. ESOT	00000	13-3957679				Chelsea Creek Capital Company,	DE	NIA	The Liberty Hampshire Company. LLC	Ownership	100 0	SEI ESOT	M	
00000	Janimons Enterprises, Inc. ESUL	00000	10-090/0/9				LLU	⊅⊏	JN I A	The Liberty Hampshire	owner 2111b	100.0	OLI EOUI	^{JN} -	
00000	Sammons Enterprises, Inc. ESOT.	00000					Jasmine Asset Funding Limited	CYM.	NIA	Company, LLC	Ownership	100 0	SEI ESOT	N	
00000	Janimons Litterprises, Inc. ESUL	00000		1			Kemps Landing Capital Company.	I IVI	N I M	The Liberty Hampshire	0#1161 2111h	100.0	JLI LUUI	IN	
00000	Sammons Enterprises, Inc. ESOT.	00000	13-3957675				ITIC	DE	NIA	Company, LLC	Ownership	100 0	SEI ESOT	N	
00000	Joannions Litterprises, Inc. Loui.	00000	10-0001010				Kips Bay Capital Company #1,	⊅∟		The Liberty Hampshire	υπιτοι διτιμ	100.0	OL1 LOU1	JN -	
00000	Sammons Enterprises, Inc. ESOT	00000					IIIC	DE	NIA	Company, LLC	Ownership	100 0	SEI ESOT	N	
00000	- Commond Enterprison, 1110. E001.			1			Kips Bay Capital Company #2,			The Liberty Hampshire	•		0=1 =001		
00000	Sammons Enterprises, Inc. ESOT.	00000					III C	DE	NIA	Company, LLC	Ownership	100 0	SEI ESOT	N	
				1			Kips Bay Capital Company #3,]]	The Liberty Hampshire	p				
00000	Sammons Enterprises, Inc. ESOT.	00000		1			ILLC	DE	NIA	Company, LLC	Ownership	100.0	SEI ESOT	l N	
							Kips Bay Capital Company #4,]	The Liberty Hampshire	p				
00000	Sammons Enterprises, Inc. ESOT.	00000		<u> </u>			LLC	DE	NIA	Company, LLC	Ownership	100.0	SEI ESOT	N	
	' · · ·			1			Kips Bay Capital Company #5,		1	The Liberty Hampshire	,				
00000	Sammons Enterprises, Inc. ESOT.	00000		ļ			LLC	DE	NIA	Company, LLC	Ownership	100.0	SEI ESOT.	N	

	2	3	4	5	6	7	8	a	10	11	12	13	14	15	16
	-	J	-			Name of	Ŭ.		10		Type of Control	10	"		10
						Securities			L		(Ownership,	l			
		NAIC				Exchange if	Names of		Relationship		Board,	If Control is		Is an SCA	
Group		NAIC Company	ID	Federal		Publicly Traded (U.S. or	Names of Parent. Subsidiaries	Domiciliary	to Reporting	Directly Controlled by	Management, Attorney-in-Fact,	Ownership Provide	Ultimate Controlling	Filing Required?	
Code	Group Name	Code	Number	RSSD	CIK	International)	or Affiliates	Location	Entity	(Name of Entity/Person)			Entity(ies)/Person(s)		*
	·				-	,	Guggenheim Treasury Services			The Liberty Hampshire	,	Ĭ	*		
00000	Sammons Enterprises, Inc. ESOT.	00000	98-0519573				International Limited	CYM	NIA	Company, LLC	Ownership	100.0	SEI ESOT	N	
00000		00000					Guggenheim Treasury Services	ADD		Liberty Hampshire		400 0	051 5007	ا, ا	
00000	Sammons Enterprises, Inc. ESOT.	00000					(Europe) Limited Moore's Creek Capital	GBR	NIA	International Limited The Liberty Hampshire	Ownership	100.0	SEI ESOT		
00000	Sammons Enterprises, Inc. ESOT.	00000	71-0978028				Corporation	DE	NIA	Company, LLC	Ownership	100.0	SEI ESOT	l N	
00000	Commono Enterprisee, me. 2001.		7 7 007 0020							Moore's Creek Capital	0 11101 0111 p	İ			
00000	Sammons Enterprises, Inc. ESOT.	00000					Forrestal Portfolios, LLC	DE	NIA	Corporation	Ownership	100.0	SEI ESOT	N	
00000		00000					Saratoga Springs Capital	DE.		The Liberty Hampshire		400 0	051 5007	ا., ا	
00000	Sammons Enterprises, Inc. ESOT	00000					Company, LLC	DE	NIA	Company, LLCThe Liberty Hampshire	Ownership	100.0	SEI ESOT	N	
00000	Sammons Enterprises, Inc. ESOT.	00000					Saratoga (Cayman) Ltd	CYM	NIA	Company. LLC	Ownership	100.0	SEI ESOT	l N	
00000	Commono Enterprisee, me. 2001.						The Liberty Hampshire Capital			The Liberty Hampshire	0 11101 0111 p				
00000	Sammons Enterprises, Inc. ESOT.	00000	26-2310174				Company, LĹC	DE	NIA	Company, LĹC	Ownership	100.0	SEI ESOT	N	
00000	0	00000	13-3959215				Guggenheim Treasury Services	DE	NII A	The Liberty Hampshire	Owner and his	400.0	051 5007	١ ,,	
00000	Sammons Enterprises, Inc. ESOT.	00000	13-3959215				Corporation (N.Y.) Bennington Stark Capital	DE	NIA	Company, LLC The Liberty Hampshire	Ownership	100.0	SEI ESOT		
00000	Sammons Enterprises, Inc. ESOT	00000	26-2826279				Company, LLC	DE	NIA	Company. LLC	Ownership	100.0	SEI ESOT	l N	
	' · ·									The Liberty Hampshire					
00000	Sammons Enterprises, Inc. ESOT.	00000	46-2847694				Bound Brook Capital Corporation	DE	NIA	Company, LLC	Ownership	100.0	SEI ESOT	N	
00000	Sammons Enterprises, Inc. ESOT.	00000	42-1548166				Cedar Springs Capital Company,	DE	NII A	The Liberty Hampshire	Ownership	100.0	SEI ESOT		
00000	Sammons Enterprises, Inc. ESOI.	00000	42 - 1340 100				LLU		NIA	Company, LLC Cedar Springs Capital	ownership	100.0	SET ESUI		
00000	Sammons Enterprises. Inc. ESOT.	00000					Cedar Springs (Cayman) Ltd.	CYM	NIA	Company LLC	Ownership.	100.0	SEI ESOT	l N	
							Concord Minutemen Capital			The Liberty Hampshire	'				
00000	Sammons Enterprises, Inc. ESOT.	00000	36-4203696				Company, LLC	DE	NIA	Company, LLC	Ownership	100.0	SEI ESOT	N	
00000	Sammons Enterprises, Inc. ESOT.	00000	98-0438321				Concord Minutemen (Cayman) Ltd	CYM	NIA	Concord Minutemen Capital	Ownership	100.0	SEI ESOT	l N	
00000	Joannions Enterprises, Inc. Eson.	00000	90-0430321				Crown Point Capital Company,		NIA	The Liberty Hampshire	Owner strip	100.0	JLI LJUI	JN -	
00000	Sammons Enterprises, Inc. ESOT.	00000	13-4033531				LLC	DE	NIA	Company, LLC	Ownership	100.0	SEI ESOT	N	
	l						Crown Point Funding (Cayman),			Crown Point Capital Company,				ll	
00000	Sammons Enterprises, Inc. ESOT.	00000	98-0419840				Ltd	CYM	NIA	The Liberty Hampshire	Ownership	100.0	SEI ESOT	N	
00000	Sammons Enterprises, Inc. ESOT	00000	20-0240846				Legacy Capital Company, LLC	DE	NIA	Company, LLC	Ownership	100 0	SEI ESOT	l N	
00000	daminorio Errerpi 1909, Trio. 2001.	00000	20 0240040				Logdoy Supritur Somparry, E25			The Liberty Hampshire	0 1110 1 3111 p				
00000	Sammons Enterprises, Inc. ESOT.	00000	13-4074348				Optimus Funding Company, LLC	DE	NIA	Company, LĹC	Ownership	100.0	SEI ESOT	N	
									l	The Liberty Hampshire			051 5007	ll	
00000	Sammons Enterprises, Inc. ESOT.	UUUUU		-			Ridgefield Funding Company, LLC Sandy Point Capital Company,	DE	NIA	Company, LLCThe Liberty Hampshire	Ownership	1100.0	SEI ESOT	N	
00000	Sammons Enterprises, Inc. ESOT	00000					LLC	DE	NIA	Company, LLC	Ownership.	100 0	SEI ESOT	N	
							Thomas Creek Capital			The Liberty Hampshire]	
00000	Sammons Enterprises, Inc. ESOT.	00000	46 - 2685787				Corporation	DE	NIA	Company, LĹC	Ownership	100.0	SEI ESOT	N	
00000	Commons Enterprises Inc. FOOT	00000	20 424222				Valcour Bay Capital Company,	DE	NII A	The Liberty Hampshire	Ownorshin	100.0	SEI ESOT		
00000	Sammons Enterprises, Inc. ESOT.	UUUUU	20-4313228				White Plains Capital Company,	JE	NIA	Company, LLC The Liberty Hampshire	Ownership	100.0	OE1 EOU1	N	
00000	Sammons Enterprises, Inc. ESOT.	00000					LLC	DE	NIA	Company, LLC	Ownership	100.0	SEI ESOT	N	

1 1	1 2	3	4	5	6	7	8	9	10	11	12	13	14	15	16
	_	_		-	-	Name of	-				Type of Control				
						Securities Exchange if			Relationship		(Ownership, Board.	If Control is		Is an SCA	
		NAIC				Publicly	Names of		to		Management,	Ownership		Filing	
Group		Company	ID	Federal		Traded (U.S. or		Domiciliary	Reporting	Directly Controlled by	Attorney-in-Fact,	Provide	Ultimate Controlling		
Code	Group Name	Code	Number	RSSD	CIK	International)	or Affiliates	Location	Entity	(Name of Entity/Person)		Percentage	Entity(ies)/Person(s)	(Y/N)	*
							Relationship Funding Company,			The Liberty Hampshire					
00000	Sammons Enterprises, Inc. ESOT	00000	36-4357677				LLC	DE	NIA	Company, LLCRelationship Funding Company,	Ownership	100.0	SEI ESOT	N	
00000	Sammons Enterprises, Inc. ESOT.	00000	26-0419808				GIFS Capital Company, LLC	DE	NIA	Relationship Funding Company,	Ownership	100 0	SEI ESOT	l N	
00000	Sammons Enterprises, Inc. ESOT.		20-0413000				GIFS (Cayman) Ltd	CYM	NIA	GIFS Capital Company, LLC	Ownership		SET ESOT	N	
	Cammong 2.1(0) p. 1000; 11101 2001.						Lexington Parker Capital			The Liberty Hampshire					
00000	Sammons Enterprises, Inc. ESOT.	00000	36-4145892				Company, L.L.C	DE	NIA	Company, LLC	Ownership	100.0	SEI ESOT	N	
00000	0	00000					Lauriantes Barley (Orona) Ital	OVM	NII A	Lexington Parker Capital	O	400.0	051 5007	l ,,	
00000	Sammons Enterprises, Inc. ESOT.	00000					Lexington Parker (Cayman) Ltd Great Bridge Capital Company,	CYM	NIA	Company, L.L.CThe Liberty Hampshire	Ownership	100.0	SEI ESOT	N	
00000	Sammons Enterprises, Inc. ESOT.	00000					ITC	DE	NIA	Company, LLC	Ownership	100 0	SEI ESOT	l N	
00000	dammono Enterprisos, ino. 2001.	00000					Washington Lee Capital Company,			The Liberty Hampshire	0 #1101 5111 p				
00000	Sammons Enterprises, Inc. ESOT.	00000					LLC	DE	NIA	Company, LLC	Ownership	100.0	SEI ESOT	N	
							Relationship Funding (Cayman)	01/14		The Liberty Hampshire		400.0	051 5007	l "l	
00000	Sammons Enterprises, Inc. ESOT.	00000					Ltd	CYM	NIA	Company, LLCThe Liberty Hampshire	Ownership	100.0	SEI ESOT	N	
00000	Sammons Enterprises, Inc. ESOT	00000	36-4220553				KLD Funding, LLC	DE	NIA	Company	Ownership	100 0	SET ESOT	l N	
00000	Commons Enterprises, The Econ	00000	00 4220000				The Funding, ELO			Consolidated Investment	0 #1101 5111 P	100.0	021 2001		
00000	Sammons Enterprises, Inc. ESOT.	00000	37 - 1461244				Herakles Investments, Inc	DE	NIA	Services, Inc	Ownership	100.0	SEI ESOT	N	
							Briggs Construction Equipment,			Consolidated Investment					
00000	Sammons Enterprises, Inc. ESOT.	00000	74-2942374				Inc.	DE	NIA	Services, Inc.	Ownership	100.0	SEI ESOT	N	
00000	Sammons Enterprises, Inc. ESOT.	00000	75-2738314				Sammons Distribution Holdings,	DE	NIA	Consolidated Investment Services. Inc.	Ownership.	100 0	SET ESOT.	l N	
00000	Janimons Enterprises, inc. 2001.	00000	73-2730314				1116			Sammons Distribution	. Ownersinp	100.0	OL1 L001		
00000	Sammons Enterprises, Inc. ESOT.	00000	75-0155260				Sammons BW, Inc	DE	NIA	Holdings, Inc.	Ownership	100.0	SEI ESOT	N	
										Consolidated Investment	·			l i	
00000	Sammons Enterprises, Inc. ESOT.	00000	75-2766799				Parkway Mortgage, Inc	DE	NIA	Services, Inc	Ownership	100.0	SEI ESOT	N	

S

SCHEDULE Y

PART 2 - SUMMARY OF INSURER'S TRANSACTIONS WITH ANY AFFILIATES

1	2	3	4	5	6	7	8	9	10	11	12	13
NAIC					Purchases, Sales or Exchanges of Loans, Securities, Real Estate, Mortgage	Incurred in Connection with Guarantees or Undertakings for the		Income/ (Disbursements) Incurred Under		Any Other Material Activity Not in the Ordinary Course of		Reinsurance Recoverable/ (Payable) on Losses and/or Reserve
Company Code	ID Number	Names of Insurers and Parent, Subsidiaries or Affiliates	Shareholder Dividends	Capital Contributions	Loans or Other Investments	Benefit of any Affiliate(s)	Agreements and Service Contracts	Reinsurance Agreements	*	the Insurer's Business	Totals	Credit Taken/(Liability)
		SAMMONS FINANCIAL GROUP, INC	202,517,097	(138,622,896)	Investments	Allillate(5)	Service Contracts	Agreements	+	Dusiness	63,894,201	rakeri/(Liability)
	46-0164570	MIDLAND NATIONAL LIFE INSURANCE COMPANY	(202,517,097)	19,657,017				390,615,096	†		207,755,016	1,404,053,356
66974	36-2428931	NORTH AMERICAN CO FOR LIFE & HEALTH INS.	(202,317,097)	120,000,000				(390,615,096)			(270,615,096)	2,019,451,339
00000	75-6027423	SAMMONS ENTERPRISES , INC		(1,034,121)				(390,013,090)			(270,013,090)	2,019,431,339
00000	27 - 4013872	MNL RE		(1,004,121)					†	†	(1,004,121)	(1,508,564,172)
00000	61-1583842	SOLRERG RE			İ				†	† · · · · · · · · · · · · · · · · · · ·		(1,308,304,172)
68675	48-0409770	SOLBERG RE SECURITY BENEFIT LIFE INSURANCE COMPANY			İ				1	(2,915,551,376)	(2,915,551,376)	(765,420,035)
60084	13-3797548	FIRST SECURITY BENEFIT LIFE INS CO OF NY			†				†	(2,010,001,010)	(2,010,001,010)	185,945,977
00000	46-5500204	Note Funding 1892 IIC			†				†	402,876,168	402,876,168	100,040,011
00000	10 0000207	Note Funding 1892, LLC. CBAM Funding 2016–1, LLC.			† · · · · · · · · · · · · · · · · · · ·				1	545,400,000	545,400,000	
00000	61-1756749	Stonebriar Commercial Finance, LLC.			†				1	472,085,965	472,085,965	
00000	01-17-007-40	PD Holdings, LLC.							1	262,866,960	262.866.960	
00000	46-5644928	Note Funding 1892-2, LLC							1	358,322,283	358,322,283	
00000	27 - 1973903	CPD Funding 2016-1, LLC.							1	294,000,000	294,000,000	
00000	27-1973902	McLean Funding IIC							1	580,000,000	580,000,000	
	27 - 1454227	GLAC Holdings, LLC	100,000,000						1		100,000,000	
83607	43 - 1380564	GLAC Holdings, LLC GUGGENHEIM LIFE AND ANNUITY COMPANY.	(100,000,000)		†				1		(100,000,000)	(396,057,528)
00000	27 -4333580	PLIC Holdings IIC	31,085,781						1		31,085,781	(000,007,020)
14029	27 - 4549235	PLIC Holdings, LLC. PARAGON LIFE INSURANCE CO OF INDIANA	(31,085,781)		†				1	1	(31,085,781)	(1,164,030,420)
15691	47 - 3023521	CLEAR SPRING LIFE INSURANCE COMPANY	(01,000,701)	•••••					1		(01,000,101)	(223,212,125)
10001	17 0020021	SEEM STATIO ETTE THOSPINOE SOME ANT		•••••					1			(220,212,120)
				• • • • • • • • • • • • • • • • • • • •					1			
				• • • • • • • • • • • • • • • • • • • •					1			
									1			
									1			
				• • • • • • • • • • • • • • • • • • • •					1			
					Ī				I			
									I			
									L			
									L			
									L			
									L			
									1			
									1			
									L			
									ļ			
									I			
									1			
									1			
									ļ			
9999999	Control Totals								XXX			

SUPPLEMENTAL EXHIBITS AND SCHEDULES INTERROGATORIES

The following supplemental reports are required to be filed as part of your statement filing unless specifically waived by the domiciliary state. However, in the event that your domiciliary state waives the filing requirement, your response of **WAIVED** to the specific interrogatory will be accepted in lieu of filing a "NONE" report and a bar code will be printed below. If the supplement is required of your company but is not being filed for whatever reason enter **SEE EXPLANATION** and provide an explanation following the interrogatory questions.

	MARCH FILING						
1.	Will the Supplemental Compensation Exhibit be filed with the state of domicile by March 1?	YES					
2.	Will the confidential Risk-based Capital Report be filed with the NAIC by March 1?	SEE EXPLANATION					
3.	Will the confidential Risk-based Capital Report be filed with the state of domicile, if required, by March 1?	YES					
4.	Will an actuarial opinion be filed by March 1?	YES					
APRIL FILING							
5.	Will Management's Discussion and Analysis be filed by April 1?	YES					
6.	Will the Life, Health & Annuity Guaranty Association Model Act Assessment Base Reconciliation Exhibit be filed with the state of domicile and the NAIC by April 1?	SEE EXPLANATION					
7.	Will the Adjustment Form (if required) be filed with the state of domicile and the NAIC by April 1?	SEE EXPLANATION					
8.	Will the Supplemental Investment Risks Interrogatories be filed by April 1?	YES					
	JUNE FILING						
		VEO					
9.		YES					
10	Will Accountants Letter of Qualifications be filed with the state of domicile and electronically with the NAIC by June 1?	SEE EXPLANATION					
	AUGUST FILING						
11.	Will the regulator-only (non-public) Communication of Internal Control Related Matters Noted in Audit be filed with the state of domicile and electronically with the NAIC (as a regulator-only non-public document) by August 1?	SEE EXPLANATION					
for whi	lowing supplemental reports are required to be filed as part of your annual statement filing. However, in the event that your company does not trach the special report must be filed, your response of NO to the specific interrogatory will be accepted in lieu of filing a "NONE" report and a bar of splement is required of your company but is not being filed for whatever reason enter SEE EXPLANATION and provide an explanation following	ode will be printed below. If					
	MARCH FILING						
12.	Will Schedule SIS (Stockholder Information Supplement) be filed with the state of domicile by March 1?	SEE EXPLANATION					
13.	Will the Medicare Supplement Insurance Experience Exhibit be filed with the state of domicile and the NAIC by March 1?	N0					
14.	Will the Trusteed Surplus Statement be filed with the state of domicile and the NAIC by March 1?	NO					
15.	Will the actuarial opinion on participating and non-participating policies as required in Interrogatories 1 and 2 to Exhibit 5 be filed with the state of domicile and electronically with the NAIC by March 1?	N0					
16.	Will the actuarial opinion on non-guaranteed elements as required in interrogatory #3 to Exhibit 5 be filed with the state of domicile and electronically with the NAIC by March 1?	N0					
17.	Will the actuarial opinion on X-Factors be filed with the state of domicile and electronically with the NAIC by March 1?	YES					
18.	Will the actuarial opinion on Separate Accounts Funding Guaranteed Minimum Benefit be filed with the state of domicile and electronically with the NAIC by March 1?	N0					
19.	Will the actuarial opinion on Synthetic Guaranteed Investment Contracts be filed with the state of domicile and electronically with the NAIC by March 1?	NO					
20.	Will the Reasonableness of Assumptions Certification required by Actuarial Guideline XXXV be filed with the state of domicile and electronically with the NAIC by March 1?	N0					
21.	Will the Reasonableness and Consistency of Assumptions Certification required by Actuarial Guideline XXXV be filed with the state of domicile and electronically with the NAIC by March 1?	N0					
22.		N0					
23.	Will the Reasonableness and Consistency of Assumptions Certification required by Actuarial Guideline XXXVI (Updated Average Market Value) be filed with the state of domicile and electronically with the NAIC by March 1?	NO					
24.	Will the Reasonableness and Consistency of Assumptions Certification required by Actuarial Guideline XXXVI (Updated Market Value) be filed with the state of domicile and electronically with the NAIC by March 1?	NO					
25.	Will the C-3 RBC Certifications required under C-3 Phase I be filed with the state of domicile and electronically with the NAIC by March 1?	N0					
26.	Will the C-3 RBC Certifications required under C-3 Phase II be filed with the state of domicile and electronically with the NAIC by March 1?	NO					
27	Will the Actuarial Certifications Related to Annuity Nonforfeiture Ongoing Compliance for Equity Indexed Annuities he filed with the state of	NO					

SUPPLEMENTAL EXHIBITS AND SCHEDULES INTERROGATORIES

domicile and electronically with the NAIC by March 1?

11.Does not meet the threshold.

28.	Will the actuarial opinion required by the Modified Guaranteed Annuity Model Regulation be filed with the state of domicile and electronically with the NAIC by March 1?	NO					
29.	Will the Actuarial Certifications Related to Hedging required by Actuarial Guideline XLIII be filed with the state of domicile and electronically with the NAIC by March 1?	N0					
30.	Will the Financial Officer Certification Related to Clearly Defined Hedging Strategy required by Actuarial Guideline XLIII be filed with the state of domicile and electronically with the NAIC by March 1?	N0					
31.	Will the Management Certification That the Valuation Reflects Management's Intent required by Actuarial Guideline XLIII be filed with the state of domicile and electronically with the NAIC by March 1?	N0					
32.	Will the Actuarial Certification Related to the Reserves required by Actuarial Guideline XLIII be filed with the state of domicile and electronically with the NAIC by March 1?	NO					
33	Will the Actuarial Certification regarding the use of 2001 Preferred Class Tables required by the Model Regulation Permitting the Recognition of Preferred Mortality Tables for Use in Determining Minimum Reserve Liabilities be filed with the state of domicile and electronically with the NAIC by March 1?	N0					
34.	Will the Workers' Compensation Carve-Out Supplement be filed by March 1?	NO					
35.	Will Supplemental Schedule O be filed with the state of domicile and the NAIC by March 1?	N0					
36.	Will the Medicare Part D Coverage Supplement be filed with the state of domicile and the NAIC by March 1?	N0					
37.	Will an approval from the reporting entity's state of domicile for relief related to the five-year rotation requirement for lead audit partner be filed electronically with the NAIC by March 1?	N0					
38.	Will an approval from the reporting entity's state of domicile for relief related to the one-year cooling off period for independent CPA be filed electronically with the NAIC by March 1?	NO					
39.	Will an approval from the reporting entity's state of domicile for relief related to the Requirements for Audit Committees be filed electronically with the NAIC by March 1?	N0					
40.	Will the confidential Regulatory Asset Adequacy Issues Summary (RAAIS) required by Actuarial Opinion and Memorandum Regulation (Model 822), Section 7A(5), be filed with the state of domicile by March 15?	N0					
	APRIL FILING						
41.	Will the Long-Term Care Experience Reporting Forms be filed with the state of domicile and the NAIC by April 1?	NO					
42.	Will the Interest-Sensitive Life Insurance Products Report Forms be filed with the state of domicile and the NAIC by April 1?	NO					
43.	Will the Credit Insurance Experience Exhibit be filed with the state of domicile and the NAIC by April 1?	NO					
44.	Will the Accident and Health Policy Experience Exhibit be filed by April 1?	NO					
45.	Will the Analysis of Annuity Operations by Lines of Business be filed with the state of domicile and the NAIC by April 1?	NO					
46.	Will the Analysis of Increase in Annuity Reserves During the Year be filed with the state of domicile and the NAIC by April 1?	NO					
47.	Will the Supplemental Health Care Exhibit (Parts 1, 2 and 3) be filed with the state of domicile and the NAIC by April 1?	NO					
48.		N0					
49. 50.	, ,	N0N0					
AUGUST FILING							
51.	Will Management's Report of Internal Control Over Financial Reporting be filed with the state of domicile by August 1?	SEE EXPLANATION					
Explanation:							
2.As a captive reinsurer domiciled in lowa, the Company is not required to file any financial statements (including RBC) with the NAIC.							
6.Exhib	pit will be filed in lowa, but not the NAIC.						
7.Exhib	oit will be filed in lowa, but not the NAIC.						
10.Let t	ter will be filed with lowa, but not the NAIC.						

54.1

12.100% owned and controlled by one stockholder, therefore none of the disclosures in Schedule SIS are relevant.

SUPPLEMENTAL EXHIBITS AND SCHEDULES INTERROGATORIES


13.			
14.			
15.			
16.			
18.			
19.			
20.			
21.			
22.			
23.			
24.			
25.			
26.			
27 .			
28.			
29 .			
30 .			
31.			
32.			
33.			
34.			
35.			
36.			
37 .			
38.			
39.			
40 .			
41.			
42.			
43.			
44.			
45.			
46.			
47 .			

SUPPLEMENTAL EXHIBITS AND SCHEDULES INTERROGATORIES

49 50 51.As a captive reinsurer domiciled in lowa, the Company is not required to file any financial statements with the NAIC

48

SUPPLEMENTAL EXHIBITS AND SCHEDULES INTERROGATORIES



SUPPLEMENTAL EXHIBITS AND SCHEDULES INTERROGATORIES









OVERFLOW PAGE FOR WRITE-INS

SUMMARY INVESTMENT SCHEDULE

		Gross Inves		Admitted Assets as Reported in the Annual Statement			
	•	Holding 1	gs2	3	In the Annual S	Statement 5	6
	Investment Categories	Amount	Percentage	Amount	Securities Lending Reinvested Collateral Amount	Total (Col. 3+4) Amount	Percentage
1.	Bonds:						
	1.1 U.S. treasury securities	18,968,022	11.696	18,968,022		18,968,022	11.696
	1.2 U.S. government agency obligations (excluding mortgage-						
	backed securities):						
	1.21 Issued by U.S. government agencies 1.22 Issued by U.S. government sponsored agencies						
	1.3 Non-U.S. government (including Canada, excluding mortgage-	24,110,247	14.070	24,115,247		24,110,247	14.070
	backed securities)						
	1.4 Securities issued by states, territories, and possessions and political subdivisions in the U.S.:						
	1.41 States, territories and possessions general obligations 1.42 Political subdivisions of states, territories and possessions and political subdivisions general obligations						
	1.43 Revenue and assessment obligations						
	1.44 Industrial development and similar obligations						
	Mortgage-backed securities (includes residential and commercial MBS): 1.51 Pass-through securities:						
	1.511 Issued or guaranteed by GNMA						
	1.512 Issued or guaranteed by FNMA and FHLMC		1	1	1		I .
	1.513 All other		ı				
	1.52 CMOs and REMICs:						
	1.521 Issued or guaranteed by GNMA, FNMA, FHLMC or						
	VA	10,811,116	6.666	10,811,116		10,811,116	6 .666
	1.522 Issued by non-U.S. Government issuers and collateralized by mortgage-backed securities issued or guaranteed by agencies shown in Line 1.521						
	1.523 All other						
2.	Other debt and other fixed income securities (excluding short term):						
	2.1 Unaffiliated domestic securities (includes credit tenant loans and hybrid securities)	28.229.567	17.407	28.229.567		28.229.567	17.407
	2.2 Unaffiliated non-U.S. securities (including Canada)						
	2.3 Affiliated securities			, , , , , , , , , , , , , , , , , , , ,		, , , , , , , , , , , , , , , , , , , ,	
3.	Equity interests:						
	3.1 Investments in mutual funds						
	3.2 Preferred stocks: 3.21 Affiliated						
	3.22 Unaffiliated						
	3.3 Publicly traded equity securities (excluding preferred stocks): 3.31 Affiliated						
	3.32 Unaffiliated					-	
	3.4 Other equity securities:						
	3.41 Affiliated						
	3.5 Other equity interests including tangible personal property under lease: 3.51 Affiliated						
	3.52 Unaffiliated						
4.	Mortgage loans:						
	4.1 Construction and land development						
	4.2 Agricultural		l		l		
	4.3 Single family residential properties					-	
	4.4 Multifamily residential properties						
	4.5 Commercial loans		ı				
	4.6 Mezzanine real estate loans						
5.	Real estate investments:						
	5.1 Property occupied by company		ļ			-	
	5.2 Property held for production of income (including						
	\$of property acquired in satisfaction of debt)						
	5.3 Property held for sale (including \$		<u> </u>				
	property acquired in satisfaction of debt)						
6.	Contract loans		i				
	Derivatives		i				
	Receivables for securities		i				
	Securities Lending (Line 10, Asset Page reinvested collateral)						i e
	Cash, cash equivalents and short-term investments			38 , 380 , 353		38,380,353	
			I		i	İ	1
	Other invested assets						

SCHEDULE A – VERIFICATION BETWEEN YEARS

Real Estate

1.	Book/adjusted carrying value, December 31 of prior year.
2.	Cost of acquired:
	2.1 Actual cost at time of acquisition (Part 2, Column 6)
	2.2 Additional investment made after acquisition (Part 2, Column 9)
3.	Current year change in encumbrances:
	3.1 Totals, Part 1, Column 13
	3.2 Totals, Part 3. Column 11
4.	Total gain (loss) on disposals, Part 3, Column 18 Deduct amounts received on disposals, Part 3, Column 15
5.	Deduct amounts received on disposals, Part 3, Column 15
6.	Total foreign exchange change in book/adjusted carrying value
	6.1 Totals, Part 1, Column 15
_	6.2 Totals, Part 3, Column 13.
7.	Deduct current year's other-than-temporary impairment recognized:
	7.1 Totals, Part 1, Column 12
	7.2 Totals, Part 3, Column 10
8.	Deduct current year's depreciation:
	8.1 Totals, Part 1, Column 11
	8.2 Totals, Part 3, Column 9
	Book/adjusted carrying value at the end of current period (Lines 1+2+3+4-5+6-7-8)
10.	Deduct total nonadmitted amounts
11	Statement value at end of current period (Line 9 minus Line 10)

SCHEDULE B – VERIFICATION BETWEEN YEARS

Mortgage Loans

1.	Book value/recorded investment excluding accrued interest, December 31 of prior year
2.	Cost of acquired:
	2.1 Actual cost at time of acquisition (Part 2, Column 7)
	2.2 Additional investment made after acquisition (Part 2, Column 8)
3.	Capitalized deferred interest and other:
	3.1 Totals, Part 1, Column 12
	3.2 Totals, Part 3, Column 11
4.	Accrual of discount
5	Unrealized valuation increase (decrease):
	5.1 Totals, Part 1, Column 9 5.2 Totals, Part 3, Column 8 Total gain (loss) on disposals, Part 3, Column 18.
	5.2 Totals, Part 3, Column 8
6.	Total gain (loss) on disposals, Part 3, Column 18
7.	Deduct amounts received on disposals, Part 3, Column 15
8.	Deduct amortization of premium and mortgage interest points and commitment fees
9.	Total foreign exchange change in book value/recorded investment excluding accrued interest:
	9.1 Totals, Part 1, Column 13
	9.2 Totals, Part 3, Column 13
10.	Deduct current year's other-than-temporary impairment recognized:
	10.1 Totals, Part 1, Column 11
	10.2 Totals, Part 3, Column 10
11.	Book value/recorded investment excluding accrued interest at end of current period (Lines 1+2+3+4+5+6-7-8+9-10)
12.	Total valuation allowance
13.	Subtotal (Line 11 plus Line 12)
14.	Deduct total nonadmitted amounts
15.	Statement value of mortgages owned at end of current period (Line 13 minus Line 14)

SCHEDULE BA - VERIFICATION BETWEEN YEARS

Other Long-Term Invested Assets

1.	Book/adjusted carrying value, December 31 of prior year
	Cost of acquired:
	2.1 Actual cost at time of acquisition (Part 2, Column 8)
	2.2 Additional investment made after acquisition (Part 2, Column 9)
3.	Capitalized deferred interest and other:
	3.1 Totals, Part 1, Column 16
	3.2 Totals, Part 3, Column 12
4.	Accrual of discount
5	I Inrealized valuation increase (decrease):
	5.1 Totals, Part 1, Column 13. 5.2 Totals, Part 3, Column 9
	5.2 Totals, Part 3, Column 9
6.	Total gain (loss) on disposals, Part 3, Column 19.
	Deduct amounts received on disposals, Part 3, Column 16
8.	Deduct amortization of premium and depreciation.
9.	Total foreign exchange change in book/adjusted carrying value:
	9.1 Totals, Part 1, Column 17
	9.2 Totals, Part 3, Column 14
10.	Deduct current year's other-than-temporary impairment recognized:
	10.1 Totals, Part 1, Column 15
	10.2 Totals, Part 3, Column 11
11.	Book/adjusted carrying value at end of current period (Lines 1+2+3+4+5+6-7-8+9-10)
12.	Deduct total nonadmitted amounts
13	Statement value at end of current period (Line 11 minus Line 12)

SCHEDULE D - VERIFICATION BETWEEN YEARS

Bonds and Stocks

1.	Book/adjusted carrying value, December 31 of prior year	169 , 727 , 026
2.	Cost of bonds and stocks acquired, Part 3, Column 7	9,996,663
3.		
4.	Unrealized valuation increase (decrease):	,
	4.1 Part 1. Column 12	
	4.2 Part 2 Section 1 Column 15	
	4.3 Part 2, Section 2, Column 13	
	4.4 Part 4, Column 11	
5.		860 , 551
6.	Deduction consideration for bonds and stocks disposed of. Part 4. Column 7	
7.	Deduct amortization of premium.	719 , 187
8.		
	8.1 Part 1, Column 15	
	8.2 Part 2, Section 1, Column 19	
	8.3 Part 2, Section 2, Column 16	
	8.4 Part 4, Column 15	
9.	Deduct current year's other-than-temporary impairment recognized:	
	9.1 Part 1, Column 14	
	9.2 Part 2, Section 1, Column 17	
	9.3 Part 2, Section 2, Column 14	
	9.4 Part 4, Column 13	
10.	Book/adjusted carrying value at end of current period (Lines 1+2+3+4+5-6-7+8-9)	123 , 797 , 296
11.		
12.	Statement value at end of current period (Line 10 minus Line 11)	123 , /9/ , 296

SCHEDULE D - SUMMARY BY COUNTRY

		ng-Term Bonds and Stocks	1	2	3	4
			Book/Adjusted	2	J	7
Description			Carrying Value	Fair Value	Actual Cost	Par Value of Bonds
BONDS	1.	United States	43,083,269	43,517,114	44,889,221	41,160,000
Governments	2.	Canada				
(Including all obligations guaranteed	3.	Other Countries				
by governments)	4.	Totals	43,083,269	43,517,114	44,889,221	41,160,000
U.S. States, Territories and Possessions						
(Direct and guaranteed)	5.	Totals				
U.S. Political Subdivisions of States, Territories						
and Possessions (Direct and guaranteed)	6.	Totals				
U.S. Special revenue and special assessment						
obligations and all non-guaranteed						
obligations of agencies and authorities of						
governments and their political subdivisions	7.	Totals	49,690,278	50,954,898	50,593,833	48,055,120
	8.	United States	26,010,573	26,566,291	25,994,305	26 , 154 , 000
Industrial and Miscellaneous, SVO Identified	9.	Canada				
Funds and Hybrid Securities (unaffiliated)	10.	Other Countries	5,013,174	5,207,760	5,026,380	5,000,000
	11.	Totals	31,023,747	31,774,051	31,020,685	31,154,000
Parent, Subsidiaries and Affiliates	12.	Totals				
	13.	Total Bonds	123,797,294	126,246,063	126,503,739	120,369,120
PREFERRED STOCKS	14.	United States				
Industrial and Miscellaneous (unaffiliated)	15.	Canada				
	16.	Other Countries				
	17.	Totals				
Parent, Subsidiaries and Affiliates	18.	Totals				
	19.	Total Preferred Stocks				
COMMON STOCKS	20.	United States				
Industrial and Miscellaneous (unaffiliated)	21.	Canada				
	22.	Other Countries				
	23.	Totals				
Parent, Subsidiaries and Affiliates	24.	Totals				
	25.	Total Common Stocks				
	26.	Total Stocks				
	27.	Total Bonds and Stocks	123,797,294	126,246,063	126,503,739	

SCHEDULE D - PART 1A - SECTION 1

Quality and Maturity Distribution of All Bonds Owned December 31, at Book/Adjusted Carrying Values by Major Types of Issues and NAIC Designations

	1	2	3	4	5	6	7	8	9	10	11	12
NAIC Designation	1 Year or Less	Over 1 Year Through 5 Years	Over 5 Years Through 10 Years	Over 10 Years Through 20 Years	Over 20 Years	No Maturity Date	Total Current Year	Col. 7 as a % of Line 10.7	Total from Col. 6 Prior Year	% From Col. 7 Prior Year	Total Publicly Traded	Total Privately Placed (a)
1. U.S. Governments	i real of Less	J Teals	Tillough to reals	Tillough 20 Teals	Over 20 Tears	Date	Current real	/6 OI LINE 10.7	FIIOI Teal	Filor real	Haueu	Flaceu (a)
1.1 NAIC 1	9,998,792		18,968,022	24 , 115 , 247		XXX	53,082,061	39.7	97 , 327 , 444	53.3	53,082,061	
1.2 NAIC 2			10,000,022	24,110,247		XXX	00,002,001				00,002,001	
1.3 NAIC 3						XXX						
1.4 NAIC 4						XXX						
1.5 NAIC 5						XXX						
1.6 NAIC 6						XXX						
1.7 Totals	9,998,792		18,968,022	24,115,247		XXX	53,082,061	39.7	97,327,444	53.3	53,082,061	
2. All Other Governments	0,000,702		10,000,022	24,110,247		AAA	00,002,001	00.1	01,021,444	00.0	00,002,001	
2.1 NAIC 1						XXX						
2.2 NAIC 2						XXX						
2.3 NAIC 3						XXX						
2.4 NAIC 4						XXX						
2.5 NAIC 5						XXX						
2.6 NAIC 6						XXX						
2.7 Totals						XXX						
3. U.S. States, Territories an	nd Dossossions ata	Guarantood				AAA						
3.1 NAIC 1	iu russessions, etc., '	I				XXX						
3.2 NAIC 2						XXX						
3.3 NAIC 3						XXX						
3.4 NAIC 4						XXX						
3.5 NAIC 5						XXX						
3.6 NAIC 6						XXX						
3.7 Totals						XXX						
	(O) - (I D				۸۸۸						
4. U.S. Political Subdivisions	s of States, Territories I	and Possessions, Gua	aranteed I			VVV						
4.1 NAIC 1						XXX						
4.2 NAIC 2						XXX						
4.3 NAIC 3						XXXXXX						
4.4 NAIC 4						XXX						
4.5 NAIC 5						XXX						
4.6 NAIC 6												
4.7 Totals		1				XXX						
5. U.S. Special Revenue & S		obligations, etc., Non-G	Guaranteed	0 000 015		VVV	40,000,077	07 4	40 040 050	00.7	40, 000, 077	
5.1 NAIC 1	2,014,758	11,210,132	34,434,742	2,030,645		XXX	49,690,277	37 . 1	48,840,259	26.7	49,690,277	
5.2 NAIC 2						XXX			1,648,000	0.9		
5.3 NAIC 3						XXX						
5.4 NAIC 4						XXX						
5.5 NAIC 5		-				XXX						
5.6 NAIC 6						XXX						
5.7 Totals	2,014,758	11,210,132	34,434,742	2,030,645		XXX	49,690,277	37.1	50,488,259	27.6	49,690,277	

SCHEDULE D - PART 1A - SECTION 1 (Continued) Quality and Maturity Distribution of All Bonds Owned December 31, at Book/Adjusted Carrying Values by Major Types of Issues and NAIC Designations

	1	2	3	4	5	6	_7	8	9	10	11	12
NAIC Designation	1 Year or Less	Over 1 Year Through 5 Years	Over 5 Years Through 10 Years	Over 10 Years Through 20 Years	Over 20 Years	No Maturity Date	Total Current Year	Col. 7 as a % of Line 10.7	Total from Col. 6 Prior Year	% From Col.7 Prior Year	Total Publicly Traded	Total Privately Placed (a)
6. Industrial and Miscellane	eous (unaffiliated)											(2)
6.1 NAIC 1		3,569,252	10,511,121			XXX	14,080,373	10.5	18,294,915	10.0	6,529,633	7 , 550 , 740
6.2 NAIC 2		4, 195, 164	12,748,210			XXX	16,943,374	12.7	16,616,221	9.1	7 ,761 ,828	9, 181, 546
6.3 NAIC 3						XXX						
6.4 NAIC 4						XXX						
6.5 NAIC 5						XXX						
6.6 NAIC 6						XXX						
6.7 Totals		7,764,416	23,259,331			XXX	31,023,747	23.2	34,911,136	19.1	14,291,461	16,732,286
7. Hybrid Securities												
7.1 NAIC 1						XXX						
7.2 NAIC 2						XXX						
7.3 NAIC 3						XXX						
7.4 NAIC 4						XXX						
7.5 NAIC 5						XXX						
7.6 NAIC 6						XXX						
7.7 Totals						XXX						
8. Parent, Subsidiaries a	and Affiliates											
8.1 NAIC 1						XXX						
8.2 NAIC 2						XXX						
8.3 NAIC 3						XXX						
8.4 NAIC 4						XXX						
8.5 NAIC 5						XXX						
8.6 NAIC 6						XXX						
8.7 Totals						XXX						
9. SVO-Designated Seco	urities											
9.1 NAIC 1	ХХХ	ХХХ	XXX	XXX	XXX				XXX	ХХХ		
9.2 NAIC 2	XXX	ХХХ	XXX	XXX	XXX				XXX	ХХХ		
9.3 NAIC 3	XXX	XXX	ХХХ	XXX	XXX				XXX	XXX		
9.4 NAIC 4	XXX	XXX	XXX	XXX	XXX				XXX	ХХХ		
9.5 NAIC 5	XXX	XXX	XXX	XXX	XXX				XXX	ХХХ		
9.6 NAIC 6	XXX	XXX	XXX	XXX	XXX				XXX	XXX		
9.7 Totals	XXX	XXX	XXX	XXX	XXX				XXX	XXX		

SCHEDULE D - PART 1A - SECTION 1 (Continued)

Quality and	Maturity Distribution of	of All Bonds Owned De	ecember 31, at Book/A	djusted Carrying Value	es by Major Types of Is	sues and NAIC Design	ations
2	3	4	5	6	7	8	9

Quality and Maturity Distribution of All Bonds Owned December 31, at Book/Adjusted Carrying Values by Major Types of Issues and NAIC Designations 1 2 3 4 5 6 7 8 9 10 11 12													
	1		•	4	5			8					
NAIC Designation	1 Year or Less	Over 1 Year Through 5 Years	Over 5 Years Through 10 Years	Over 10 Years Through 20 Years	Over 20 Years	No Maturity Date	Total Current Year	Col. 7 as a % of Line 10.7	Total from Col. 6 Prior Year	% From Col. 7 Prior Year	Total Publicly Traded	Total Privately Placed (a)	
10. Total Bonds Current Year													
10.1 NAIC 1	^(d) 12,013,550	14,779,384	63,913,885	26 , 145 , 892			116,852,711	87.3	XXX	XXX	109,301,971	7 , 550 , 740	
10.2 NAIC 2	(d)	4,195,164	12,748,210				16,943,374	12.7	XXX	XXX	7 ,761 ,828	9,181,546	
10.3 NAIC 3	(d)								XXX	ХХХ			
10.4 NAIC 4	(d)						(A)		XXX	XXX			
10.5 NAIC 5	(d)						(c)		XXX	XXX			
10.6 NAIC 6	(d)						(C)		XXX	XXX			
10.7 Totals	12,013,550		76,662,095	26 , 145 , 892			(b)133,796,085	100.0	XXX	XXX	117,063,799	16,732,286	
10.8 Line 10.7 as a % of Col. 7	9.0	14.2	57.3	19.5			100.0	XXX	XXX	XXX	87.5	12.5	
11. Total Bonds Prior Year													
11.1 NAIC 1	14,835,465	9,117,570	74,923,823	65,585,760		XXX	XXX	XXX	164,462,618	90.0	154,898,903	9,563,714	
11.2 NAIC 2		2,182,781	16,081,440			LXXX	XXX	XXX	18,264,221	10.0	11,079,812	7 , 184 , 409	
11.3 NAIC 3						XXX	XXX	XXX					
11.4 NAIC 4						XXX	ХХХ	XXX					
11.5 NAIC 5						XXX	ХХХ	XXX	(c)				
11.6 NAIC 6						XXX	XXX	XXX	(c)				
11.7 Totals	14,835,465		91,005,263	65,585,760		ХХХ	ХХХ	ХХХ	(b)182,726,839	100.0	165,978,715	16,748,123	
11.8 Line 11.7 as a % of Col. 9	8.1	6.2	49.8	35.9		XXX	XXX	XXX	100.0	XXX	90.8	9.2	
12. Total Publicly Traded Bonds													
12.1 NAIC 1	12,013,550	11,210,132	59,932,397	26,145,892			109,301,971	81.7	154,898,903	84.8	109,301,971	XXX	
12.2 NAIC 2			7 ,761 ,828				7,761,828	5.8	11,079,812	6.1	7,761,828	XXX	
12.3 NAIC 3												XXX	
12.4 NAIC 4		ļ										XXX	
12.5 NAIC 5												XXX	
12.6 NAIC 6												XXX	
12.7 Totals	12,013,550	11,210,132	67,694,225	26,145,892			117,063,799	87.5	165,978,715	90.8	117,063,799	ХХХ	
12.8 Line 12.7 as a % of Col. 7.	10.3	9.6	57 .8	22.3			100.0	XXX	XXX	ХХХ	100.0	ХХХ	
12.9 Line 12.7 as a % of Line													
10.7, Col. 7, Section 10	9.0	8.4	50.6	19.5			87.5	XXX	XXX	XXX	87 . 5	XXX	
13. Total Privately Placed													
Bonds													
13.1 NAIC 1		3,569,252	3,981,488				7 , 550 , 740	5.6	9,563,714	5.2	XXX	7,550,740	
13.2 NAIC 2		4,195,164	4,986,382				9,181,546	6.9	7 , 184 , 409	3.9	XXX	9,181,546	
13.3 NAIC 3											XXX		
13.4 NAIC 4											XXX		
13.5 NAIC 5											XXX		
13.6 NAIC 6		7 704 :::	0.007.55				10.700.000		10.710 :==		XXX	40.700.555	
13.7 Totals		7,764,416	8,967,870				16,732,286	12.5	16,748,123	9.2	XXX	16,732,286	
13.8 Line 13.7 as a % Col. 7		46.4	53.6				100.0	XXX	XXX	XXX	XXX	100.0	
13.9 Line 13.7 as a % of Line							, , ,	VVV	VVV	, , , , , , , , , , , , , , , , , , ,	VVV		
10.7, Col. 7, Section 10		5.8	6.7				12.5	XXX	XXX	XXX	XXX	12.5	

(a) Includes \$.16,732,286 freely tradable under SEC Rule 144 or qualified for resale under SEC Rule 144A. (b) Includes \$... . current year, \$ prior year of bonds with Z designations and \$. current year, \$...

prior year of bonds with Z* designations. The letter "Z" means the NAIC designation was not assigned By the Securities Valuation Office (SVO) at the date of the statement. "Z*" means the SVO could not evaluate the obligation because valuation procedures for the security class is under regulatory review. prior year of bonds with 5* designations and \$. current year, \$ current year, \$ prior year of bonds with 6* designations. "5*" means the NAIC designation was assigned by the SVO in

reliance on the insurer's certification that the issuer is current in all principal and interest payments. "6*" means the NAIC designation was assigned by the SVO due to inadequate certification of principal and interest payments. (d) Includes the following amount of short-term and cash equivalent bonds by NAIC designation: NAIC 1\$.......................9,998,792 : NAIC 2\$....; NAIC 3 \$.; NAIC 4 \$; NAIC 5 \$; NAIC 6 \$

SCHEDULE D - PART 1A - SECTION 2

	Maturity Distribution of All Bonds Owned December 31, At Book/Adjusted Carrying Values by Major Type and Subtype of Issues													
Distribution by Type	1		a All Bonds Owned	December 31, At B	5	6	7	ο issues	9	10	11	12		
Distribution by Type	1 Year or Less	Over 1 Year Through 5 Years	Over 5 Years Through 10 Years	Over 10 Years Through 20 Years	Over 20 Years	No Maturity Date	Total Current Year	Col. 7 as a % of Line 10.6	Total from Col. 6 Prior Year	% From Col. 7 Prior Year	Total Publicly Traded	Total Privately Placed (a)		
1. U.S. Governments	0 000 700		40,000,000	04 445 047		VVV	F0 000 004	20. 7	07 007 444	50.0	F0 000 004			
1.1 Issuer Obligations	9,998,792		18,968,022	24 , 115 , 247		XXX XXX	53,082,061	39.7	97 , 327 , 444	53.3	53,082,061			
1.2 Residential Mortgage-Backed Securities						XXX								
1.3 Commercial Mortgage-Backed Securities 1.4 Other Loan-Backed and Structured Securities						XXX								
1.4 Other Loan-Backed and Structured Securities	9.998.792		18.968.022	24,115,247		XXX	53,082,061	39.7	97,327,444	53.3	53,082,061			
2. All Other Governments	9,990,192		10,300,022	24,113,247		۸۸۸	33,002,001	33.1	37,327,444	33.3	33,002,001			
2.1 Issuer Obligations						XXX								
2.2 Residential Mortgage-Backed Securities						XXX								
2.3 Commercial Mortgage-Backed Securities						XXX								
2.4 Other Loan-Backed and Structured Securities						XXX								
2.5 Totals						XXX								
U.S. States, Territories and Possessions, Guaranteed Issuer Obligations						XXX								
3.2 Residential Mortgage-Backed Securities						XXX								
3.3 Commercial Mortgage-Backed Securities						XXX								
3.4 Other Loan-Backed and Structured Securities						XXX								
3.5 Totals						XXX								
U.S. Political Subdivisions of States, Territories and Possessions, Guaranteed														
4.1 Issuer Obligations						XXX								
4.2 Residential Mortgage-Backed Securities						XXX								
4.3 Commercial Mortgage-Backed Securities						XXX								
4.4 Other Loan-Backed and Structured Securities						XXX								
4.5 Totals						XXX								
5. U.S. Special Revenue & Special Assessment Obligations,														
etc., Non-Guaranteed														
5.1 Issuer Obligations		5,608,780	31,261,387	2,008,994		XXX	38,879,161	29.1	39,677,395	21.7	38,879,161			
5.2 Residential Mortgage-Backed Securities	2,014,758	5,601,352	3,173,355	21,651		XXX	10,811,116	8.1	10,810,863	5.9	10,811,116			
5.3 Commercial Mortgage-Backed Securities						XXX								
5.4 Other Loan-Backed and Structured Securities	0.044.750	44 040 400	04 404 740	0.000.045		XXX	40,000,077	07.4	50 400 050	07.0	40,000,077			
5.5 Totals	2,014,758	11,210,132	34,434,742	2,030,645		XXX	49,690,277	37.1	50,488,258	27.6	49,690,277			
Industrial and Miscellaneous Susceptible 1. Industrial and Miscellaneous Industrial and Miscellaneous		7.764.416	23.259.331			XXX	31.023.747	23.2	34,911,136	19.1	14.291.461	16.732.286		
6.2 Residential Mortgage-Backed Securities		,,,,,,,,,,,,,,,,,,,,,,,,,,,,,,,,,				XXX		20.2						
6.3 Commercial Mortgage-Backed Securities						XXX								
6.4 Other Loan-Backed and Structured Securities						XXX								
6.5 Totals		7,764,416	23,259,331			XXX	31,023,747	23.2	34,911,136	19.1	14,291,461	16,732,286		
7. Hybrid Securities 7.1 Issuer Obligations						XXX								
7.2 Residential Mortgage-Backed Securities						XXX								
7.3 Commercial Mortgage-Backed Securities						XXX								
7.4 Other Loan-Backed and Structured Securities						XXX								
7.5 Totals						XXX								
Parent, Subsidiaries and Affiliates Issuer Obligations						XXX								
8.2 Residential Mortgage-Backed Securities						XXX								
8.3 Commercial Mortgage-Backed Securities						XXX								
8.4 Other Loan-Backed and Structured Securities						XXX								
8.5 Totals						XXX								

SCHEDULE D - PART 1A - SECTION 2 (Continued)

					Book/Adjusted Carry							
	1			ed December 31, at i	5	6	or Type and Subtype	8 of issues	9	10	11	10
	ı	2 Over 1 Year	3 Over 5 Years	Over 10 Years		No Maturity	Total	Col. 7 as a	Total from Col. 6	% From Col. 7	Total Publicly	12 Total Privately
Distribution by Type	1 Year or Less	Through 5 Years	Through 10 Years	Through 20 Years	Over 20 Years	Date	Current Year	% of Line 10.6	Prior Year	Prior Year	Traded	Placed (a)
9. SVO Identified Funds	1 1001 01 2000	Tillough o Touro	Through to rear	THOUGH 20 TOUR	07012010010	Bato	Current rear	70 01 2110 10:0	T HOL Tour	T HOL TOUR	Hadda	Tidoca (d)
9.1 Exchange Traded Funds Identified by the SVO	XXX	XXX	XXX	XXX	XXX				XXX	XXX		
9.2 Bond Mutual Funds Identified by the SVO	XXX	XXX	XXX	XXX	XXX				XXX	XXX		
9.3 Totals	XXX	XXX	XXX	XXX	XXX				XXX	XXX		
10. Total Bonds Current Year												
10.1 Issuer Obligations	9,998,792	13,373,196	73,488,740	26,124,241		XXX	122,984,969	91.9	XXX	XXX	106,252,683	16,732,286
10.2 Residential Mortgage-Backed Securities	2,014,758	5,601,352	3, 173, 355	21,651		XXX	10,811,116	8.1	XXX	XXX	10,811,116	
10.3 Commercial Mortgage-Backed Securities						XXX			XXX	XXX		
10.4 Other Loan-Backed and Structured Securities						XXX			XXX	XXX		
10.5 SVO Identified Funds	XXX	XXX	XXX	XXX	XXX				XXX	XXX		
10.6 Totals	12,013,550	18,974,548	76,662,095	26,145,892			133,796,085	100.0	XXX	XXX	117,063,799	16,732,286
10.7 Lines 10.6 as a % Col. 7	9.0	14.2	57.3	19.5			100.0	XXX	XXX	XXX	87.5	12.5
11. Total Bonds Prior Year												
11.1 Issuer Obligations	12,999,814	5 ,844 , 173	87 ,844 ,913	65,227,075		XXX	XXX	XXX	171,915,975	94.1	155 , 167 , 853	16,748,123
11.2 Residential Mortgage-Backed Securities	1,835,651	5 , 456 , 178	3,160,349	358,685		XXX	XXX	XXX	10,810,863	5.9	10,810,862	
11.3 Commercial Mortgage-Backed Securities						XXX	XXX	XXX				
11.4 Other Loan-Backed and Structured Securities						XXX	XXX	XXX				
11.5 SVO Identified Funds	XXX	XXX	XXX	XXX	XXX	XXX	XXX	XXX	XXX	XXX	XXX	XXX
11.6 Totals	14,835,465	11,300,351	91,005,262	65,585,760		XXX	XXX	XXX	182,726,838	100.0	165,978,715	16,748,123
11.7 Line 11.6 as a % of Col. 9	8.1	6.2	49.8	35.9		XXX	XXX	XXX	100.0	XXX	90.8	9.2
12. Total Publicly Traded Bonds												
12.1 Issuer Obligations	9,998,792	5,608,780	64,520,870	26,124,241		XXX	106,252,683	79.4	155 , 167 ,853	84.9	106,252,683	XXX
12.2 Residential Mortgage-Backed Securities	2,014,758	5,601,352	3, 173, 355	21,651		XXX	10,811,116	8.1	10,810,863	5.9	10,811,116	XXX
12.3 Commercial Mortgage-Backed Securities						XXX						XXX
12.4 Other Loan-Backed and Structured Securities	WWW					XXX						XXX
12.5 SVO Identified Funds	XXX	XXX	XXX	XXX	XXX		447 000 700	07.5	XXX	XXX	117 000 700	XXX
12.6 Totals	12,013,550	11,210,132	67 ,694 ,225	26,145,892			117,063,799	87 .5	165,978,715	90.8	117,063,799	XXX
12.7 Line 11.6 as a % of Col. 7	10.3	9.6	57.8	22.3			100.0	XXX	XXX	XXX	100.0	XXX
12.8 Line 11.6 as a % of Line 10.6, Col. 7, Section 10	9.0	8.4	50.6	19.5			87.5	XXX	XXX	XXX	87.5	XXX
13. Total Privately Placed Bonds		7.764.416	8.967.870			XXX	16.732.286	12.5	16.748.123	9.2	XXX	16.732.286
13.1 Issuer Obligations		1 , / 04 , 4 16				XXX	10,732,280	12.5	10,748,123	J9.2	XXX	10,732,280
13.2 Residential Mortgage-Backed Securities						XXX					XXX	····
13.3 Commercial Mortgage-Backed Securities						XXX					XXXXX	·····
13.4 Other Loan-Backed and Structured Securities	XXX	XXX	XXX	XXX	XXX	 			XXX	XXX	XXX	
13.5 SVO Identified Funds	۸۸۸	7,764,416	8,967,870	۸۸۸	^^^		16,732,286	12.5	16,748,123	9.2	XXX	16,732,286
13.7 Line 13.6 as a % of Col. 7			53.6				10,732,200	XXX	XXXXX	XXX9.2	XXX	10,732,200
13.7 Line 13.6 as a % of Col. 7		5.8	6.7				12.5	XXX	XXX	XXX	XXX	12.5
13.6 Line 13.6 as a % of Line 10.6, Col. 7, Section 10		Σ.δ	0.7	1	l .		12.5	Ι ΛΛΛ	<u>Ι</u> λλλ	Ι λλλ	1	12.5

Schedule DA - Verification Between Yrs

NONE

Schedule DB - Part A - Verification NONE

Schedule DB - Part B - Verification NONE

Schedule DB - Part C - Section 1

NONE

Schedule DB - Part C - Section 2

NONE

Schedule DB - Verification NONE

SCHEDULE E - VERIFICATION BETWEEN YEARS

(Cash Equivalents)

(Castr Equivalents)	1	2	3
	Total	Bonds	Other (a)
Book/adjusted carrying value, December 31 of prior year	12,999,814	12,999,814	
Cost of cash equivalents acquired	9,998,307	9,998,307	
Accrual of discount	671	671	
Unrealized valuation increase (decrease)			
5. Total gain (loss) on disposals			
Deduct consideration received on disposals	13,000,000	13,000,000	
7. Deduct amortization of premium			
Total foreign exchange change in book/adjusted carrying value			
Deduct current year's other-than-temporary impairment recognized			
10. Book/adjusted carrying value at end of current period (Lines 1+2+3+4+5-6-7+8-9)	9,998,792	9,998,792	
11. Deduct total nonadmitted amounts			
12. Statement value at end of current period (Line 10 minus Line 11)	9,998,792	9,998,792	

 $⁽a)\ Indicate\ the\ category\ of\ such\ investments,\ for\ example,\ joint\ ventures,\ transportation\ equipment$

Schedule A - Part 1

NONE

Schedule A - Part 2

NONE

Schedule A - Part 3

NONE

Schedule B - Part 1

NONE

Schedule B - Part 2

NONE

Schedule B - Part 3

NONE

Schedule BA - Part 1

NONE

Schedule BA - Part 2

NONE

Schedule BA - Part 3

NONE

SCHEDULE D - PART 1 Showing All Long-Term BONDS Owned December 31 of Current Year																				
			des	T 6	I	Fair		Showing All Lo			ember 31 of Current \ hange in Book / Adjuste			1		Interest				ites
1	2	3 4		6	'	8 Fair	yaiue 9	10	11	12	13	14	15	16	17	18	19	20	21	22
CUSIP		F o r e i	Bond	NAIC	Actual	Rate Used to Obtain Fair	Fair	Par	Book/ Adjusted Carrying	Unrealized Valuation Increase/	Current Year's (Amortization)/	Current Year's Other Than Temporary Impairment	Total Foreign Exchange Change In	Rate	Effective Rate	When	Admitted Amount Due &	Amount Rec. During		Stated Contractual Maturity
Identification	Description Governments - Issuer Obligation	Code n	CHAR	Designation	Cost	Value	Value	Value	Value	(Decrease)	Accretion	Recognized	B./A.C.V.	of	of	Paid	Accrued	Year	Acquired	Date
3130A0 - A2 - 6 3130A2 - AU - 0 3133EG - KV - 6 31358D - DR - 2 911759 - MK - 1 912810 - ET - 1 912810 - EY - 0	FHLB 4.0 04/28, FHLB 3.375 6/8/29, FFCB 2.5 07/27-07/17 (A) FNMA. HUD 3.25 8/28 - 8/25 (SB) US TREASURY. T 6.5 11/15/26. Bonds - U.S. Governments - Issu	@ uer Obligat		1 1 1 1 1 1 1 1 1 1 1 1 1 1 1 1 1 1 1	4,989,500 2,500,000 ,9,996,663 4,371,617 2,000,000 ,2,445,934 ,18,585,507 44,889,221	109.4390 102.9350 	5,471,950 2,573,375 9,418,700 4,848,650 2,020,920 2,153,699 17,029,820 43,517,114	5,000,000 2,500,000 10,000,000 7,540,000 2,000,000 11,545,000 12,575,000 41,160,000	4,991,342 2,500,000 9,996,787 4,627,118 2,000,000 2,137,798 16,830,224 43,083,269					4.000 3.375 2.500 3.250 7.625 6.500				200,000 84,375 	10/09/2013 08/11/2014 07/01/2016 06/10/2015 05/18/2015 01/23/2012 01/23/2012 XXX	04/10/2028 06/08/2029 07/12/2027 05/15/2030 08/01/2028 02/15/2025 11/15/2026
Bonds - U.S. Governments - Residential Mortgage-Backed Securities Bonds - U.S. Governments - Commercial Mortgage-Backed Securities Ends - U.S. Governments - Commercial Mortgage-Backed Securities																				
Bonds - U.S. Governments - Other Loan-Backed and Structured Securities																				
	0599999 - Bonds - U.S. Governments - Subtotals - U.S. Governments 44,889,221 XXX 43,517,114 41,160,000 43,083,269 (272,836) XXX XXX XXX XXX XXX XXX XXX XXX XXX X																			
	Other Governments - Commercial																			
	Other Governments - Other Loan																			
	States, Territories and Poss																			
	States, Territories and Posse																			
	States, Territories and Posse																			
	States, Territories and Posse																			
	Political Subdivisions of Sta	,				,														
	Political Subdivisions of Sta	,				,		<u>,</u>												
	Political Subdivisions of Sta																			
	Political Subdivisions of Sta																			
	Special Revenue and Special A	ssessment 0	bligations							r Political Subd		igations								
011770-U6-9	AK GO QSCB 2010B.	ļ		1FE	939,040	114.7900	918,320	800,000	907,744		(9,280)			5.242	3.570	FA	17,473	41,936	06/18/2013	08/01/2026
130795-6F-9	CA SUTTER HEALTH 2012A	@	1,2 1,2 1,2	1FE1FE	2,000,000 291,838 287,618	101 .0730 115 .1100 114 .5450	2,021,460 287,775 286,363	2,000,000 250,000	2,000,000 274,865 272,438		(3,995)			3.650	3.650 3.060 3.240	FA N/A FA	30,417 4,722 4,722	73,000 12,500 12,500	04/08/2015 06/21/2012 06/21/2012	08/01/2025 05/15/2023 05/15/2024
235036-F5-4	TX DFW 2013A (AMT) DETROIT MI CITY SCH DIST -	 	1,2	1FE	2,081,940	110 . 6870	2,213,740	2,000,000	2,054,918		(8,078)		-	5.000	4 . 460	MN	16,667	100,000	06/11/2013	11/01/2031
251130-EU-0	REF-ADETROIT MI CITY SCH DIST -		1,2	1FE	1,091,020	108.9330	1,089,330	1,000,000	1,052,452		(8,689)			5.000	3.900	MN	8,333	50,000	03/08/2012	05/01/2027
251130-EX-4_		ļ	1,2	1FE	1,074,600	107 .7440	1,077,440	1,000,000	1,043,156		(7, 106)			5.000	4.090	MN	8,333	50,000	03/08/2012	05/01/2030
25477G-CX-1 25477G-CZ-6	DC PIT BAB 2009E DISTRICT COLUMBIA INCOME TAX		11	1FE 1FE	1,035,126 1,938,287	111.3320	1,001,988	900,000	988,959		(13,523)			4.893	3.050	JD JD	3,670	44,037	06/11/2013	12/01/2022
382604-B4-7	TX GOOSE CREEK ISD 2012 GO		1,2	1FE	1,983,581	111.8940	1,846,251	1,650,000	1,814,637		(37,524)			5.000	2.440	FA	31,167	82,500	03/30/2012	02/15/2023
454624-7N-1	INDIANA ST BOND BANK REVENUE FL JACKSONVILLE SALES TAX			1FE	750,000	100 .9210	756,908	750,000	750,000		(5.740)			3.071	3.070	JJ	10,621	23,033	06/05/2013	01/15/2023
469495-CD-5 59334N-CT-7	2012A FL MIAMI CHILDRENS HOSP 2013 NJ NEW JERSEY MFH MTGE AGCY		1,2 1,2	1FE	963,018 1,064,770	112.0620 114.2550	1,008,558 1,142,550	900,000 1,000,000	937,831 1,045,588		(5,712) (5,898)			5.000 5.000	4.170 4.200	A0 FA	20,833	45,000 50,000	03/22/2012 07/24/2013	10/01/2030 08/01/2024
646108-PZ-7	2015E	 	1,2	1FE	735,000	102.2940	751,861	735,000	735,000					3.772	3.770	MN	4,621	27 ,724	03/06/2015	11/01/2025
	NY STATE GO 2013D-1		1,2 1,2	1FE1FE	265,000 2,362,196	97 .8340 116 .5780	259,260 2,442,309	265,000 2,095,000	265,0002,289,922		(25,996)			3.722 5.000	3.720 3.410	MN FA	1,64443,646	9,863 104,750	03/06/2015 02/12/2014	05/01/2025 08/01/2026
64971W-FL-9	NY NYC TFA PIT 2011B	ļ		1FE	2,505,275	100.3000	2,507,500	2,500,000	2,504,171		(480)			3.160	3.130	FA	32,917	79,000	08/07/2014	08/01/2024
	MI OAKLAND UNIV 2013A	ļ	1,2	1FE	1,000,000	99.0960	990,960	1,000,000	1,000,000					3.420	3.420	MN	4,370	34,200	05/23/2013	05/15/2024
	MI OAKLAND UNIV 2013A	ļ	1,2	1FE	750,000	100 . 1610	751,208	750,000	750,000					3.620	3.620	MN	3,469	27 , 150	05/23/2013	05/15/2025
	MI OAKLAND UNIV 2013A	ļ	1,2	1FE	220,000	100 . 6830	221,503	220,000	220,000				ļ	3.770	3.770	MN	1,060	8,294	05/23/2013	05/15/2026
	KY OWENSBORO ELECTRIC 2013A	ł	1,2	1FE	1,000,000	102.8800	1,028,800	1,000,000	1,000,000		(40, 040)			3.400	3.400	JJ	17,000	34,000	06/12/2013	01/01/2021
09 IUZ I - LF - 4.	KY OWENSBORO ELECTRIC 2013B	 	1,2	1FE	1,083,080	108.4270	1,084,270	1,000,000	1,040,621		(12,612)		· 	5.000	3.560	JJ	25,000	50,000	06/12/2013	01/01/2025

SCHEDULE D - PART 1

Showing All Long T	Term BONDS Owned Dece	mbor 31 of Current Voor

Showing All Long-Term BONDS Owned December 31 of Current Year																				
1	2	С	odes	6	7	Fair	Value	10	11	Ch	nange in Book / Adjuste	ed Carrying Value				Interes	st		Da	ites
		3 4 F	: ~			8	9			12	13	14 Current Year's	15 Total	16	17	18	19	20	21	22
CUSIP		e i g	Bond	NAIC	Actual	Rate Used to Obtain Fair	Fair	Par	Book/ Adjusted Carrying	Unrealized Valuation Increase/	Current Year's (Amortization)/	Other Than Temporary Impairment	Foreign Exchange Change In	Rate	Effective Rate	When	Admitted Amount Due &	Amount Rec. During		Stated Contractual Maturity
Identification		Code n	CHAR	Designation		Value	Value	Value	Value	(Decrease)	Accretion	Recognized	B./A.C.V.	of	of	Paid	Accrued	Year	Acquired	Date
	KY OWENSBORO ELECTRIC 2013B		1,2	1FE	1,099,560	108.4270	1,084,270	1,000,000	1,048,465		(15,129)			5.000	3.290	JJ	25,000	50,000	06/12/2013	01/01/2023
709223-2P-5.	PA TURNPIKE (SENIOR) 2012A	ļ	1,2	1FE	1,180,221	111 . 4170	1, 192, 162	1,070,000	1,143,299		(10,894)			5.000	3.700	JD	4,458	53,500	06/10/2013	12/01/2028
76221T-DD-8.	RI HOUSING AND MORTGAGE FIN CORPRI HOUSING AND MORTGAGE FIN		1,2	1FE	745,000	101.6550	757 , 330	745,000	745,000					3.836	3.830	AO	7 , 145	28,578	10/01/2014	04/01/2025
76221T-DE-6			1,2	1FE	825,000	100.2520	827,079	825.000	825,000					3.886	3.880	A0	8.015	32,060	10/01/2014	10/01/2025
	NJ RUTGERS UNIVERSITY 2013J CA SAN BERNARDINO CITY USD		1,2	1FE	1,432,548	114.3950	1,487,135	1,300,000	1,390,752		(12,478)			5.000	3.750		10,833	65,000	06/14/2013	05/01/2029
796711-VP-1.		ļ		1FE	500,000	102.7580	513,790	500,000	500,000					3.178	3.170	FA	6,621	15,890	05/23/2013	08/01/2019
796711-VS-5.				1FE	830,000	106.2070	881,518	830,000	830,000					3.910	3.910	FA	13,522	32,453	05/23/2013	08/01/2022
796711-WL-9.	. 2013A		1,2	1FE	639,760	115.6300	635,965	550,000	611,421		(8,286)			5.000	3.110	FA	11,458	27,500	05/23/2013	08/01/2025
796711-WN-5.	. 2013A		1,2	1FE	571,775	114.5100	572,550	500,000	549,276		(6,593)			5.000	3.320	FA	10,417	25,000	05/23/2013	08/01/2027
79770G-BZ-8.	CA SAN FRANCISCO REDEV AGENCY		1,2	1FE	1,210,000	100 .8410	1,220,176	1,210,000	1,210,000					4.080	4.080	FA	20,570	49,368	12/12/2014	08/01/2026
79770G-CA-2. 798186-YX-4.	CA SAN JOSE USD GO 2012B		1,2 1,2	1FE 1FE	1,010,960	100 .9410 103 .8870	1,009,410	1,000,000 1,000,000	1,008,994		(985)			4.410 3.924	4.260 3.920	FA	18,375 16,350	44 , 100 39 , 240	12/17/2014 01/17/2013	08/01/2029 08/01/2029
044050 87 0	IL UNIV OF ILLINOIS HEALTH		4.0	455	4 040 000	447 0070	4 470 070	4 000 000	4 000 400		(4.045)			0.000	5 400		45.000		00 100 100 10	40.404.40000
914353-D7-9. 914460-FS-4.	UNIVERSITY MINN		1,2	1FE	1,046,090	117 .0270	1,170,270 1,081,690	1,000,000	1,033,483		(4,015) (11,592)			6.000 4.455	5.400		15,000	60,000	08/23/2013	10/01/2029
	MI WAYNE STATE UNIV 2013A		1,2	1FE	1,145,980	114.0800	1,140,800	1,000,000	1,101,781		(12,979)			5.000	3.330	MN	6,389	50,000	06/11/2013	11/15/2026
2099999 -	Bonds - U.S. Special Revenue ar and all Non-Guaranteed Obliga Authorities of Governments an	ations of	Agencies and	ıd	39,784,313	vvv	40,143,160	27 240 000	38,879,162		(251,522)			XXX	XXX	XXX	F04_406	1,658,861	XXX	XXX
Danda II C	Issuer Obligations . Special Revenue and Special A		Obligations	and all Non		XXX		37,240,000		ir Dolitical Cubdi	(=+:)+==/	Martaga Dagkad (Paguritian	λλλ	XXX	λλλ	501,496	1,008,801	λλλ	XXX
	FNR 2011-144BA	SSESSIIIEIT	obrigations	and arr Non	7.182.645	99.8450	7,179,349	7.190.510	7.184.880	ir Political Subul	345	wortgage-backed s	becurrires	3.000	3.020	MON	3,595	215,715	01/24/2012	L01/25/2027
3137AJ-V7-6.		····		1	3.626.875	100 .2150	3.632.389	3,624,610	3 .626 .236		(91)		†	3.000	2.980		4.833	108.738	01/24/2012	12/15/2026
	Bonds - U.S. Special Revenue ar	nd Special	Assessment	Ohlinations		100.2130					(31)				2.300	พเบเง		100,730	01/24/2012	127 137 2020
2000000	and all Non-Guaranteed Obliga Authorities of Governments an	ations of nd Their F	Agencies and Political Sul	ıd																
	Residential Mortgage-Backed				10,809,520		10,811,738	10,815,120			254			XXX	XXX	XXX	8,428	324,453	XXX	XXX
	. Special Revenue and Special A																			
	. Special Revenue and Special A					igations of Ag	encies and Auth	orities of Gove	rnments and The	ır Political Subdi	visions - Other Loan-L	Backed and Structu	ured Securities	1						
3199999 -	Bonds - U.S. Special Revenue and all Non Cuarenteed Obliga																			
	and all Non-Guaranteed Obliga Authorities of Governments a																			
	Subtotals - U.S. Special Reve																			
	Obligations and all Non-Guara																			
	Governments and Their Politic				50,593,833	XXX	50,954,898	48,055,120	49,690,278		(251,268)			XXX	XXX	XXX	509,924	1,983,314	XXX	XXX
Bonds - Ind	ustrial and Miscellaneous (Unaf	filiated)	- Issuer Ob	oligations							, , , , , , , , , , , , , , , , , , , ,		•		•		,			
037833-AK-6		ļ	1	1FE	3,301,190	97 .7740	3,422,090	3,500,000	3,365,811		18,904			2.400	3.070		13,533	84,000	06/12/2013	05/03/2023
04015C-AA-6.		ļ	1,2	2FE	1,990,490	92.9770	1,859,540	2,000,000	1,992,474		794			4.000	4.050	A0	18,444	80,000	02/02/2015	10/08/2024
09256B-AB-3	BLACKSTONE HOLDINGS FINANCE		1	1FE	1,562,969	112.0590	1,680,885	1,500,000	1,533,186		(6,888)			5.875	5.280	MS	25,948	88 , 125	04/17/2012	03/15/2021
14309U-AA-0.		[]		2FE	1,999,320	100.9160	2,018,320	2,000,000	1,999,541				I	3.875	3.870	FA	32,292	77,500	01/15/2013	02/01/2023
26483E-AG-5.	DUN & BRADSTREET CORP		11	2FE	763,500	100.9010	756,758	750,000	758,769		(1,283)			4.375	4 . 150	JD	2,734	32,813	01/17/2013	12/01/2022
278642-AE-3.		ļ	1,2	2FE	958,510	97 .4710	974,710	1,000,000	967,689	ļ	5,245			2.600	3.240	JJ	11,989	26,000	03/20/2015	07/15/2022
29364D-AR-1.			1,2	1FE	2,068,693	100 . 1970	2,064,058	2,060,000	2,065,804		(836)			3.050	3.000	JD	5,236	62,830	05/28/2013	06/01/2023
46322V - AA - 3. 472319 - AL - 6		····		2FE 2FE	189,000	115.3490 105.1440	201,861 1,051,440	1,000,000	181,724 998.149		(1,706) 257		†	8.500 5.125	7 . 190 5 . 160	MN J J	1,901 L 22,920	14,875	02/07/2012 01/15/2013	05/15/2020 01/15/2023
	KKR GROUP FINANCE CO	<u> </u>	1	1FE	1,073,260	112.4200	1,124,200	1,000,000	1,036,066		(8,499)		t	6.375	5.300	MS	16,292	63,750	02/28/2012	09/29/2020
585055-BM-7.		İ	2	1FE.	1,980,840	102.5480	2,050,960	2,000,000	1,984,077		1,640		İ	3.500	3.610		20,611	70,000	12/01/2014	03/15/2025
	MOTOROLA SOLUTIONS INC.		11	2FE	494 , 135		493,830	500,000	496 , 138		549		I	3.500	3.640	MS	5,833	17,500	02/25/2013	03/01/2023

SCHEDULE D - PART 1

Showing All Long-Term BONDS Owned December 31 of Current Year Codes Fair Value Change in Book / Adjusted Carrying Value Interest Dates 15 17 18 19 20 21 22 Current Total Year's Other Foreign Rate Used Book/ Unrealized Than Exchange Admitted Amount Stated е to Obtain Current Year's Change Effective Adjusted Valuation Temporary Amount Rec. Contractual CUSIP Impairment Bond NAIC Actual Fair Fair Par Carrying Increase/ (Amortization)/ In Rate Rate When Due & During Maturity B./A.C.V. dentification Description CHAR Cost Value Value Value Value (Decrease) Accretion Recognized of Paid Accrued Year Acquired Date Designation 620076-BF-5. MOTOROLA SOLUTIONS INC. ..2FE.. .100.2910 1,000,000 .984.413 .08/12/2014.. ..09/01/2024. .980,540 .1,002,910 ...4.000 ..4.240 ..MS.. .13,333 .40,000 709599-AN-4 PENSKE TRUCK LEASING CO LP .991,400 .104.2480 ..1,042,480 .994,367 .799 4.250 .4.350 19,361 .01/14/2013... ...01/17/2023. 2FE ..1,000,000 ..JJ.. 42,500 SCOTTRADE FINANCIAL SERVICES 81014A-AA-9...I INC. .2FE. .991.140 .112.7610 .1.127.610 .1.000.000 .995.138 903 .6.125 .6.250 28.924 .61.250 .01/26/2012... ..07/11/2021. 87165B-AD-5. SYNCHRONY FINANCIAL 102.1220 ..817,729 4.270 .FA. 2FE. .817,411 836,379 819,000 .138 4.250 13,150 34,808 .08/06/2014. ..08/15/2024 87236Y-AE-8 TD AMERITRADE HOLDING CORP ..1,2... .1FE.. 1.097.415 .102.1600 1,123,760 1.100.000 1.098.018 344 2.950 2.980 ..AO... ..8,113 .32,450 03/04/2015 04/01/2022 891906-AB-5. TOTAL SYSTEM SERVICES INC. 2FE ..1.738.223 .99.8560 1.747.480 ..1.750.000 .1.741.942 ..1.088 .3.750 .3.830 ..JD... ..5.469 65.625 .05/23/2013. ...06/01/2023 VOLKSWAGEN GROUP OF AMERICA 928668-AB-8 FINANC 1,999,060 99.3510 1.987.020 ..2,000,000 ..1,999,537 .186 2.125 2.130 MN 4.486 42.500 .05/15/2014... ..05/23/2019... 256853-AB-8. DOLPHIN ENERGY LTD .110.4910 ..1FE.. .1,000,000 .1.104.910 ..1.000.000 ..1,000,000 .5.500 .5.500 ..JD.. ..2,444 .55.000 .02/07/2012 12/15/2021

248

439

(3.379)

33,778

.10,817

..5,278

80.000

29.500

.47.500

..07/23/2015...

..02/11/2013...

.02/06/2012...

...07/29/2025.

...11/21/2021.

....02/19/2023.

4.010

3.000

..4.320

4.000

2.950

..4.750

JJ

...FA...

...MN...

3299999 - Bonds - Industrial and Miscellaneous (Unattiliated) - Issuer												1			. ,	
Obligations	31,020,686	XXX	31,774,051	31,154,000	31,023,746		10,697			XXX	XXX	XXX	322,886	1,199,776	XXX	XXX
Bonds - Industrial and Miscellaneous (Unaffiliated) - Residential Mortgage-Backed Securities																
Bonds - Industrial and Miscellaneous (Unaffiliated) - Commercial Mortgage-Backed Securities																
Bonds - Industrial and Miscellaneous (Unaffiliated) - Other Loan-Backed and Structured Securities																
3899999 - Bonds - Industrial and Miscellaneous (Unaffiliated) - Subtotals																
 Industrial and Miscellaneous (Unaffiliated) 	31,020,686	XXX	31,774,051	31,154,000	31,023,746		10,697			XXX	XXX	XXX	322,886	1,199,776	XXX	XXX

1.997.410

.1.018.765

..996,999

2.000.000

1.000.000

..1.000.000

Bonds - Hybrid Securities - Issuer Obligations

55608P-AQ-7 MACQUARIE BANK LTD

92857W-BC-3. VODAFONE GROUP PLC

92936M-AA-5. WPP FIN 2010 4.75 21NOV21

Bonds - Hybrid Securities - Residential Mortgage-Backed Securities

Bonds - Hybrid Securities - Commercial Mortgage-Backed Securities

3299999 - Bonds - Industrial and Miscellaneous (Unaffiliated) - Issuer

Bonds - Hybrid Securities - Other Loan-Backed and Structured Securities

Bonds - Parent, Subsidiaries and Affiliates - Issuer Obligations

Bonds - Parent, Subsidiaries and Affiliates - Residential Mortgage-Backed Securities

Bonds - Parent, Subsidiaries and Affiliates - Other Loan-Backed and Structured Securities

1FE

..2FE..

.2FE

..1,997,060

..1.033.950

..995,370

102.6730

97.0110

.107.9280

2,053,460

.970,110

1.079.280

Bonds: SVO Identified Funds - Exchange Traded Funds - as Identified by the SVO Bonds - SVO Identified Funds - Bond Mutual Funds — as Identified by the SV

that of tack throat allow both matabal tallow as tack throat by the off											
7799999 - Bonds - Total Bonds - Subtotals - Issuer Obligations	115,694,220 XXX	115,434,325 109,554,000	112,986,177	(513,661)	XXX	XXX XXX	1,169,837 4,143,193	XXX XXX			
7899999 - Bonds - Total Bonds - Subtotals - Residential Mortgage-Backed											
Securities	10,809,520 XXX	10,811,738 10,815,120	10,811,116	254	XXX	XXX XXX	8,428 324,453	XXX XXX			
		L									
	ļ	ļ				ļ					
						ļ					
	l	ļ				 					
	ł	<u> </u>				 					
	†	ļ		<u> </u>		 					
	<u> </u>	·····				 					
	†	<u> </u>				†					
8399999 Subtotals - Total Bonds	126,503,740 XXX	126,246,063 120,369,120	123,797,293	(513,407)	ХХХ	XXX XXX	1,178,265 4,467,646	XXX XXX			

Schedule D - Part 2 - Section 1 NONE

Schedule D - Part 2 - Section 2

NONE

SCHEDULE D - PART 3

Showing All Long-Term Bonds and Stocks ACQUIRED During Current Year

4	2	3	4	nowing All Long-Term Bonds and Stocks ACQUIRED During Current Year	6	7	8	Ι ο
1	2	3	4	5	0	/	0	9
CUSIP					Number of	Actual		Paid for Accrued
Identification	Description	Foreian	Date Acquired	Name of Vendor	Shares of Stock	Cost	Par Value	Interest and Dividends
Bonds - U.S. Governmen		1 Oroigii	Date Acquired	Name of Vendor	Griares of Glock	COST	i di value	Interest and Dividends
	FFCB 2.5 07/27-07/17 (A)		07/01/2016	VARIOUS	XXX	9,996,663	10,000,000	
0599999 - Bonds - U						9,996,663	10,000,000	
Bonds - All Other Gove	ernments				•			
	Territories and Possessions (Direct and Guaranteed)							
Bonds - U.S. Politica	I Subdivisions of States, Territories and Possessions (D	irect and Guaranteed	1)					
Bonds - U.S. Special I	Revenue and Special Assessment and all Non-Guaranteed Ob	ligations of Agencie	es and Authorities o	f Governments and Their Political Subdivisions				
	d Miscellaneous (Unaffiliated)							
Bonds - Hybrid Securi								
	diaries, and Affiliates							
Bonds - SVO Identified					_			
	ubtotals - Bonds - Part 3					9,996,663	10,000,000	
8399999 - Bonds - St						9,996,663	10,000,000	
	dustrial and Miscellaneous (Unaffiliated)							
	rent, Subsidiaries, and Affiliates							
	trial and Miscellaneous (Unaffiliated)							
Common Stocks - Mutua	t, Subsidiaries, and Affiliates							
Common Stocks - Money								
COMMINION STOCKS - WONEY	market mutuar runus				1			1
						-		
								1
								ļ
9999999 Totals						9,996,663	XXX	

SCHEDULE D - PART 4

					Chauring all	II and Tarm			DEDEEMED •			Ouring Current	Vaar						
4		2 4	5		Snowing all	Long-Term	Bonds and Si		REDEEMED 0		ook/Adjusted Ca	During Current	Year	10	47	1 40 1	40	20	04
1	2	3 4	5	6	'	8	9	10		Change in E	ook/Adjusted Ca	Trying value		16	17	18	19	20	21
		F							11	12	13	14	15						
CUSIP	(1 6 i	o r e i		Number of				Prior Year Book/Adjusted	Unrealized Valuation	Current Year	Current Year's Other-Than- Temporary	Total Change in		Book/ Adjusted Carrying Value	Foreign Exchange Gain		Total Gain	Bond Interest/Stock Dividends	Stated Contractual
Identi-	[9	g Disposal	l <u></u> .	Shares of			l	Carrying	Increase/	(Amortization)/	Impairment	B/A. C.V.	Change in	at	(Loss) on	(Loss) on	(Loss) on	Received	Maturity
fication	Description r	n Date	Name of Purchaser	Stock	Consideration	Par Value	Actual Cost	Value	(Decrease)	Accretion	Recognized	(11+12-13)	B/A. C.V.	Disposal Date	Disposal	Disposal	Disposal	During Year	Date
Bonds - U.S.	Governments		SECURITY CALLED BY ISSUER										1						
3130A5-PT-0	FHLB 3.7 06/30-12/15 (A)		at 100.000. SECURITY CALLED BY ISSUER		5,000,000	5,000,000	4,997,500	4,997,566		15		15		4,997,580		2,420	2,420	24,667	06/24/2030
3130A5-Z9-3	FHLB 3.73 7/30-7/16 (A)		at 100.000		5,000,000	5,000,000	4,995,000	4,995,106		148		148		4,995,254		4,746	4,746	186,500	07/29/2030
3130A6-B8-9 313380-PG-6	FHLB 3.19 08/25-08/16 (A)		at 100.000		5,000,000 1,750,000	5,000,000 1,750,000	4,997,500 1,658,125	4,997,574 1.665,988		142		142		4,997,716 1,750,000		2,284	2,284	159,500 34,032	08/26/2025
1	FHLB 3.0 11/27-9/14 (A)		SECURITY CALLED BY ISSUER at 100.000		500.000	500,000	473.650	475.881		945				476.825		23.175	23,175	10.458	11/15/2027
313382-HX-4	FHLB 3.2 3/28.	1	SECURITY CALLED BY ISSUER at 100.000.		2,500,000	2,500,000	2,472,750	2,474,267		299		.299		2,474,566		25,434	25.434	34.889	03/27/2028
1	FFCB 2.98 8/26-8/14 (A)		SECURITY CALLED BY ISSUER at 100.000.		2,500,000	2,500,000	2,397,375	2,407,329		2,185		2,185		2,409,513		90,487			
3133EE-7F-1	FFCB 3.55 08/16-08/29 (A)		SECURITY CALLED BY ISSUER at 100.000		5,000,000	5,000,000	4,997,500	4,997,552		89		89		4,997,641		2,359	2,359	177,500	08/17/2029
3133EE-7K-0	FFCB 3.09 08/25-08/16 (A)	08/19/2016	SECURITY CALLED BY ISSUER at 100.000.		5,000,000	5,000,000	4,990,000	4,990,315		551		551		4,990,867		9,133	9,133	154,500	08/19/2025
3133EE-MY-3	FFCB 2.69 02/24-05/15.	03/28/2016	at 100.000		5,000,000	5,000,000	4,968,750	4,971,536		762		762		4,972,298		27,702	27,702		02/05/2024
3133EE-PG-9	FFCB 3.30 02/30-02/16	03/24/2016	SECURITY CALLED BY ISSUER at 100.000		2,000,000	2,000,000	1,996,000	1,996,186		49		49		1,996,235		3,765	3,765	40,883	02/11/2030
3133EE-VQ-0	FFCB 3.27 06/28-06/15 (A)	02/25/2016	SECURITY CALLED BY ISSUER at 100.000. SECURITY CALLED BY ISSUER		2,000,000	2,000,000	1,997,500	1,997,559		24		24		1,997,583		2,417	2,417	10,718	06/26/2028
3134G3-E4-8	FHLMC 3.0 8/27-2/13 (QB)	02/29/2016	at 100.000		3,000,000	3,000,000	2,671,740	2,712,789		3,107		3,107		2,715,896		284 , 104	284 , 104	45,000	08/27/2027
3135G0-SD-6	FNMA 2.26 12/22-9/14 (QB)	06/13/2016	at 100.000		2,500,000	2,500,000	2,361,670	2,384,607		6,768		6,768		2,391,376		108,625	108,625	28,250	12/12/2022
3135G0-SV-6	FNMA 2.12 12/22-3/15 (QB)	09/27/2016	at 100.000. SECURITY CALLED BY ISSUER		4,000,000	4,000,000	3,900,000	3,910,355		8,775		8,775		3,919,131		80,869	80,869	63,600	12/27/2022
	FNMA 3.00 06/27-06/13 (QB)	06/14/2016	at 100.000		1,000,000	1,000,000	992,000	993,576		214		214		993,790		6,210	6,210	15,000	06/14/2027
	onds - U.S. Governments				51,750,000	51,750,000	50,867,060	50,968,186		108,085		108,085		51,076,271		673,730	673,730	1,121,801	XXX
	ther Governments States, Territories and Possessions (D	Liroct and Guaran	atood)																
	Political Subdivisions of States, Terr			eed)															
Bonds - U.S.	Special Revenue and Special Assessment	and all Non-Gua	aranteed Obligations of Agen			ents and Their F	Political Subdiv	isions											
	IL CHICAGO WATERWORKS REV 2014		GOLDMAN SACHS & COBANK OF AMERICA	ļ	1,177,630 1,723,515	1,000,000	1,133,270	1,118,693		(4,471)		(4,471)		1,114,222		63,408	63,408 75,850	27,639	
	ionds - U.S. Special Revenue and Special Agencies and Authorities of Governm	al Assessment and	all Non-Guaranteed Obligat	tions of	2,901,145	2,570,000	2,818,665	2,766,693		(4,806)		(4,806)		2,761,887		139,258	139,258	49,663	XXX
	trial and Miscellaneous (Unaffiliated)									,									
	SYNCHRONY FINANCIAL		CITIGROUP GLOBAL MARKETS		1,725,765			1,678,106 1,678,106		96 96		96 96		1,678,202		47,563 47,563	47,563 47,563	51,399 51,399	08/15/2024 XXX
Bonds - Hybri		mai i i i i atouj			1,720,700	1,001,000	1,077,735	1,070,100		30		30		1,070,202	1	47,303	47,303	01,000	ллл
	t, Subsidiaries, and Affiliates																		
	dentified Funds																		
	onds - Subtotals - Bonds - Part 4 onds - Subtotals - Bonds				56,376,910 56,376,910	56,001,000 56,001,000		55,412,985 55,412,985		103,375 103,375		103,375 103,375		55,516,360 55,516,360		860,551 860,551	860,551 860,551	1,222,863 1,222,863	XXX
	cks - Industrial and Miscellaneous (Un	affiliated)			30,370,910	30,001,000	33,303,404	55,412,985		103,3/5		103,3/5		30,010,360		000,001	100,000	1,222,803	
	cks - Parent, Subsidiaries, and Affili																		
Common Stocks	- Industrial and Miscellaneous (Unaff	iliated)																	
	- Parent, Subsidiaries, and Affiliate	s																	
	- Mutual Funds - Money Market Mutual Funds																		
9999999 T					56.376.910	XXX	55.363.464	55.412.985		103.375		103.375	I	55.516.360		860.551	860,551	1,222,863	I XXX
	otaio				00,010,010	7/1/1	00,000,404	00,412,000		100,010		100,010		00,010,000	l	000,001	100,001	1,222,000	AAA

Schedule D - Part 5

NONE

Schedule D - Part 6 - Section 1

NONE

Schedule D - Part 6 - Section 2

NONE

Schedule DA - Part 1

NONE

Schedule DB - Part A - Section 1

NONE

Schedule DB - Part A - Section 2

NONE

Schedule DB - Part B - Section 1

NONE

Schedule DB - Part B - Section 2

NONE

Schedule DB - Part D - Section 1

NONE

Schedule DB - Part D - Section 2

NONE

Schedule DL - Part 1

NONE

Schedule DL - Part 2 NONE

SCHEDULE E - PART 1 - CASH 2 3 4 5 6 7

		ı			3	7	3	0	
	Dep	oository		Code	Rate of Interest	Amount of Interest Received During Year	Amount of Interest Accrued December 31 of Current Year	Balance	
1 (N V 1 M 11	OPEN DEPOSITORIES	N V I NV			0.004	5 070		00 004 504	_
nk of New York Mellon		New York, NY Sioux Falls,	en .		0.001	5,978		28,331,561)
			30						+
199998 Deposits in	l	depositories	that do not exceed the		VVV				١.
allowable I	limit in any one dep	ository - Open Depos	sitories	XXX	XXX				L
99999 Totals - Ope	n Depositories			XXX	XXX	5,978		28,381,561	L
									-
									-
									-
									1
									.
									-
									-
					ļ				-
					ļ				-
					ļ				1
									.
					ļ				.
					ļ				-
					ļ				-
					ļ				
									1
									.
									-
									-
									-
									-
									.
									-1
									-
									-
									.
									-
					ļ				-
									-
				1	ļ				1
									1
					ļ	ļ			-
									-
					ļ				-
					ļ				-
				vac:	1007	= 45.		00 001 5	4
99999 Total Cash o				XXX	XXX	5,978		28,381,561	1
99999 Cash in Con	npany's Office			XXX	XXX	XXX	XXX		1
99999 Total Cash				XXX	XXX	5,978		28,381,561	1
	TOTALS	OF DEPOSITORY	BALANCES ON THE LAS	ST DAY OF E	ACH MONT	TH DURING THE CU	RRENT YEAR		
anuary	21,164,621	4. April	51,296,587	7. July		58,848,595	10. October	6,498,2	254
		i i							

	TOTALS OF DEPOSITORY BALANCES ON THE LAST DAY OF EACH MONTH DURING THE CURRENT YEAR												
1. January	21,164,621	4. April	51,296,587	7. July	58,848,595	10. October	6,498,254						
2. February	29 , 175 , 599	5. May	56,749,435	8. August	74,598,436	11. November	7,239,528						
3. March	48,521,106	6. June	63,012,932	9. September	6,232,331	12. December	28,381,561						

SCHEDULE E - PART 2 - CASH EQUIVALENTS

Snow investments	Owned December 31	AT CHIPPONT YOAR

			w investments Owned Decemi				
1	2	3	4	5	6	7	8
		Date	Rate of	Maturity	Book/Adjusted	Amount of Interest	Amount Received
Description	Code	Acquired	Interest	Date	Carrying Value	Due & Accrued	During Year
Bonds - U.S. Governments - Issuer Obligations				•			
FHLB 0.0 1/11/17.		12/28/2016	0.4	40 01/11/2017	9.998.792		I 485
0199999 - Bonds - U.S. Governments - Issuer Obligations					9.998.792		485
Bonds - U.S. Governments - Residential Mortgage-Backed Securities					0,000,102		
Bonds - U.S. Governments - Commercial Mortgage-Backed Securities							
Bonds - U.S. Governments - Other Loan-Backed and Structured Securities							
0599999 - Bonds - U.S. Governments - Subtotals - U.S. Governments					9.998.792		1 485
Bonds - All Other Governments - Issuer Obligations					9,990,792		400
Bonds - All Other Governments - Residential Mortgage-Backed Securities							
Bonds - All Other Governments - Commercial Mortgage-Backed Securities							
Bonds - All Other Governments - Other Loan-Backed and Structured Securities							
Bonds - U.S. States, Territories and Possessions (Direct and Guaranteed) - Issuer Obligation							
Bonds - U.S. States, Territories and Possessions (Direct and Guaranteed) - Residential Morto	gage-Backed Secur	ities					
BondsS. States, Territories and Possessions (Direct and Guaranteed) - Commercial Mortgac	ge-Backed Securit	ies					
Bonds - U.S. States, Territories and Possessions (Direct and Guaranteed) - Other Loan-Backet	and Structured	Securities					
Bonds - U.S. Political Subdivisions of States, Territories and Possessions (Direct and Guara							
Bonds - U.S. Political Subdivisions of States, Territories and Possessions (Direct and Guara			ed Securities				
Bonds - U.S. Political Subdivisions of States, Territories and Possessions (Direct and Guara							
Bonds - U.S. Political Subdivisions of States, Territories and Possessions (Direct and Guara							
Bonds - U.S. Special Revenue and Special Assessment Obligations and all Non-Guaranteed Oblig				Al Cubdivisions Issuer Obligations			
Bonds - U.S. Special Revenue and Special Assessment Obligations and all Non-Guaranteed Oblig							
U.S. Special Revenue and Special Assessment Obligations and all Non-Guaranteed Obligations of							
Bonds - U.S. Special Revenue and Special Assessment Obligations and all Non-Guaranteed Oblig	gations of Agenci	es and Authorities	of Governments and Their Politica	al Subdivisions - Other Loan-Backed a	and Structured Securities		
Bonds - Industrial and Miscellaneous - Issuer Obligations							
Bonds - Industrial and Miscellaneous (Unaffiliated) - Residential Mortgage-Backed Securities	S						
Bonds - Industrial and Miscellaneous (Unaffiliated) - Commercial Mortgage-Backed Securities							
Bonds - Industrial and Miscellaneous (Unaffiliated) - Other Loan-Backed and Structured Secur	rities						
Bonds - Hybrid Securities - Issuer Obligations							
Bonds - Hybrid Securities - Residential Mortgage-Backed Securities							
Bonds - Hybrid Securities - Commercial Mortgage-Backed Securities							
Bonds - Hybrid Securities - Other Loan-Backed and Structured Securities							
Bonds - Parent, Subsidiaries and Affiliates Bonds - Issuer Obligations							
Bonds - Parent, Subsidiaries and Affiliates Bonds - Residential Mortgage-Backed Securities							
Bonds - Parent, Subsidiaries and Affiliates Bonds - Commercial Mortgage-Backed Securities	tion						
Bonds - Parent, Subsidiaries and Affiliates Bonds - Other Loan-Backed and Structured Securit	res						
Bonds - SVO Identified Funds - Bond Mutual Funds - as Identified by the SVO							
7799999 - Bonds - Total Bonds - Subtotals - Issuer Obligations					9,998,792		485
8399999 - Bonds - Total Bonds - Subtotals - Bonds					9,998,792		485
Sweep Accounts							
Other Cash Equivalents							
8699999 Total Cash Equivalents					9.998.792		485
5555555 Fotal Sasif Equivalents					5,330,732		1 40

SCHEDULE E - PART 3 - SPECIAL DEPOSITS

	1		2	Depos the Benefit of A	sits For All Policyholders		ecial Deposits	
	States, etc.		Type of	Purpose of	Book/Adjusted Carrying Value	4 Fair	5 Book/Adjusted	6 Fair Value
1	Alabama		Deposits	Deposits	Carrying value	Value	Carrying Value	value
2	Alabama	AL			†		-	
	Alaska							
	Arizona							
	Arkansas							
5.	California	CA						
	Colorado				ļ			
7.	Connecticut	CT						
8.	Delaware	DE						
9.	District of Columbia	DC						
10.	Florida	FI						
11.	Georgia	GA						
12.	Hawaii	ш						
	Idaho				ļ			
14	Idano	ייו						
	Illinois							
	Indiana							
	lowa					 		
	Kansas				ļ			
18.	Kentucky	KY			 			
19.	Louisiana	LA			<u> </u>			
20.	Maine	ме				L		
21.	Maryland	MD						
22.	Massachusetts	MΔ			1		1	
23	Michigan	MI			1		1	
24	Mina	IVII	·····························		†			
24.	Minnesota	MIN			†			
20.	Mississippi	MS			 			
26.	Missouri	MO						
27.	Montana	MT				 		
	Nebraska				ļ			
29.	Nevada	NV			ļ <u>.</u>			
30.	New Hampshire	NH						
31.	New Jersey	_{NJ}						
32.	New Mexico	NM						
	New York				Y			1
34	North Carolina	INT			† 			
35	North Dalar	INC			†			
20.	North Dakota	ND			†	 	+	†
36.	Ohio	OH			 	 		
	Oklahoma							
38.	Oregon	OR			ļ	ļ		
39.	Pennsylvania	PA						
40.	Rhode Island	RI			<u> </u>			
41.	South Carolina	sc						
42.	South Dakota	SD						
43.	Tennessee	TN			T			
	Texas				1		1	
					†			
	Utah				†			
	Vermont				 			ļ
47.		VA						
48.	Washington	WA				 		
49.	West Virginia	wv			ļ			
50.	Wisconsin	WI			ļ			
	Wyoming							
	American Samoa				L	L		
	Guam							
	Puerto Rico				T	l		
					†			
	US Virgin Islands				†			
	Northern Mariana Islands				†	 	+	†
	Canada			NAM.	ł		+	<u> </u>
	Aggregate Other Alien	от	XXX	XXX	-			
59.	Total		XXX	XXX				
DETAILS	OF WRITE-INS	1	T					
5801.					1		1	
5802.								
5803.					†		T	†
5898.	Sum of remaining write-ins for	Line			†		+	†
3090.	58 from overflow page	LIIIC	XXX	XXX				
5899.	Totals (Lines 5801 - 5803 + 58	398)			1		1	
	(Line 58 above)	′	XXX	XXX				
	,							